LOS ANGELES ANGELS



2022 LAA MEDIA GUIDE







SHOHEI OHTANI

2021 A.L. MOST VALUABLE PLAYER

ロスアンゼルス・エンゼルス



2022 LAA

メディア・ガイド





大谷翔平

2021 アメリカン・リーグ 最優秀選手





2022 MEDIA GUIDE

Researched, Written and Edited by: Matt Birch, Adam Chodzko, Grace McNamee, Lauren Pluim, Peggy Berroa-Morales, Adam Cali, Shane Demmitt, Brett Crane and Aaron Wiedeman

Graphic Design and Layout: Tricia Kami

Team Photography:
Blaine Ohigashi
Ricardo Zapata

Additional Photography:

V.J. Lovero, John Cordes, Getty Images, Major League Baseball, Associated Press, Sports Illustrated, Tom Donoghue, Scott Clarke, Jerald Gibbs, Ron Hastings, Howard Levine, Lou Sauritch and Jordan Murph

Statistical Information:

STATS LLC, Elias Sports Bureau, MLB Information Systems, Player Profiles, SABR, Major League Baseball, Fangraphs, ESPN Stats & Info, Baseball Reference, Baseball Sayant and Retrosheet

Copyright© 2022 ©Angels Baseball, L.P.



The information contained in this publication was compiled by the Angels and is provided as a courtesy to our fans and the media and may be used only for personal or editorial purposes. Any commercial use of this information is prohibited without the prior written consent of the Angels.

All MLB and team insignias depicted in this publication are the property of Major League Baseball and the respective teams and may not be reproduced for commercial purposes without the prior written consent of Major League Baseball.

All information published as of April 2022

TABLE OF CONTENTS



CONTENTS DIRECTORY	
ANGELS REMEMBER	
MEDIA INFO	
FRONT OFFICE	44
FRONT OFFICE FRONT OFFICE HEADSHOTS	Iš
UNDER THE HALO	39
TV & RADIO INFORMATION	40
TV & RADIO BROADCASTER INFORMATION	
NAME, LOGOS, & COLORS	
MANAGER & COACHES	5
40-MAN ROSTER	
HOW THE ANGELS WERE BUILT	
PRONUNCIATIONS/BIRTHDAYS	
MINOD LEAGUE	207
MINOR LEAGUE	221
MINOR LEAGUE STAFF. MINOR LEAGUE AFFILIATES	
MINOR LEAGUE MANAGERS AND STAFF.	
MINOR LEAGUE 2020 REVIEW	236
MINOR LEAGUE 2020 REVIEW	
MINOR LEAGUE AWARD WINNERS	
2020 DRAFT SELECTIONS	
ORGANIZATIONAL PLAYERS	
2021 YEAR IN REVIEW	270
ANGELS RECORDS	291
CLUB GENERAL - SEASON	
CLUB GENERAL - GAME	
CLUB GENERAL - CONSECUTIVE	
ANGELS IN THE POSTSEASON	
YEARLY POSTSEASON SUMMARIES	306
ANGELS ALL-TIME GAME-BY-GAME	
ANGELS ALL-TIME HIGHS AND LOWS	
CLUB HISTORY	335
START OF A FRANCHISE	
INAUGURAL GAME. YEAR BY YEAR RECORDS/STANDINGS.	
ALL-TIME ROSTER.	
OPENING DAY LINEUPS	
YEAR BY YEAR STATISTICAL REVIEW	
CAREER BATTING LEADERS	
SINGLE SEASON BATTING	
YEARLY LEADERS BATTING	
YEARLY LEADERS BATTING	
CLUB BATTING STATS BY YEAR	
CLUB DESIGNATED HITTERS	
CLUB PINCH HITTER CLUB LEADERS PITCHING	
CAREER LEADERS PITCHING	414
SINGLE SEASON PITCHING	
ROOKIE SEASON PITCHING	
YEARLY LEADERS PITCHING	
ANGELS MONTH BY MONTH TOTALS	
CLUB FIELDING YEAR BY YEAR	422
HIGHEST FIELDING PCT BY POSITION.	423

ANGELS.COM

LAAA

TABLE OF CONTENTS

DAY BY DAY BEST/WORST RECORDS	424
DAY OF THE WEEK TOTALS	
ANGELS MONTH BY MONTH TOTALS	426
ANGELS AWARD WINNERS	427
A.L. WEEKLY & MONTHLY AWARDS	431
ANGELS IN THE ALL-STAR GAME	432
LOW HIT GAMES BY ANGELS.	433
ANGELS MISC. HOME RUNS	435
ANGELS IN INTERLEAGUE PLAY	436
SERIES SWEEPS.	
MARATHONS IN ANGELS HISTORY	438
ANGELS IN EXTRA INNINGS	
1-0 WINS AND LOSSES	
ANGELS NOTABLE TRADES	
NOTABLE FREE AGENT SIGNINGS	
ANGELS FIRST ROUND DRAFT SELECTIONS	
THE LAST TIME	
ANGEL STADIUM	
THE BIG A	
ANGEL STADIUM FIRSTS	
ATTENDANCE	
ALL-STAR GAME	456
ANGELS HALL OF FAME 4	59
MAJOR LEAGUE BASEBALL 4	67
MLB OPPONENTS	
DIRECTORY	
MOST VALUABLE PLAYER AWARD	
CY YOUNG	
ROUNE OF THE YEAR	490
SPRING TRAINING	91
TEMPE DIABLO STADIUM	
CLUBHOUSE STAFF	
ANGELS SPRING TRAINING INFORMATION.	
SPRING TRAINING 2021 SCHEDULE	
2021 SPRING TRAINING 2021 SCHEDOLE.	
2013 Mile Manine State	730

INFORMATION BOX INDEX

A.L. West Division Clinching Dates323	Mara Forcey Award
All-Star Game Bests432	Memorial Uniform Markings325
Angels Baseball Foundation	Michelle Carew Community Courtyard485
Angels General Managers20	Minor League Affiliate History241
Angel Stadium, Quick Facts449	MLB Security Policies441
Angel Stadium Ground Rules	Most Walk-Off Wins in Franchise History65
Angel Stadium Pre-Game Schedules	Position Players Pitching210
Angel Stadium Policies	Postseason Attendance455
Angels Pressbox Online9	Presidents of the Angels16
Best Career Earned Run Averages, Starters 302	Radio Broadcasters, All-Time41
Big A Quick Facts	Radio Affiliates (2022)41
By the Decade420	Rally Monkey
Catching Up on Angels Catchers59	Retired Numbers
Fred Haney Memorial Award	Robert O. Fishel Award77
Gene Autry Memorial Statue	Starting Point
Hitting Streaks	Television Broadcasters, All-Time
HR, RBI in a Month294	Tempe Diablo Stadium Facts & Figures492
Hundred Home Run Halos	V.J. Lovero Photo Well
Ippei Mizuhara	Walk-Off Home Runs since 2000
Longest HR Hit at Angel Stadium66	What A Relief
Managerial Records, Angels All-Time 57	





ANAHEIM, CA 92806 • ANGELS.COM; @ANGELS ANGEL STADIUM • 2000 GENE AUTRY WAY

FOUNDED: 1960 **ADMINISTRATIVE OFFICES** (714) 940-2000 TICKET INFORMATION

(714) 634-2000/angels.com **HOME BALLPARK Angel Stadium of Anaheim** CAPACITY: 45.517

CONCESSIONS, CATERING **& MERCHANDISE Legends Hospitality TEAM COLORS** Red (PMS 200) Dark Red (PMS 202) Navy Blue (PMS 289)

Silver (PMS 877) **SPRING TRAINING FACILITY** Tempe Diablo Stadium 2200 W. Alameda Tempe, AZ 85282

CLUB AFFILIATES Salt Lake Bees (AAA) Rocket City Trash Pandas (AA) Tri-City Dust Devils (High-A) Inland Empire 66ers (Low-A) Tempe Angels (R) Dominican Angels (R)

EXECUTIVE MANAGEMENT

..... Arte & Carole Moreno Executive Vice President..... Dana Wells

BASEBALL OPERATIONS
General Manager
Assistant General Manager
Special Assistant to GM
Special Advisor to the GM
Director, Player Procurement
Director, Player Development
Assistant Director, Player Development
Assistant, Player Development
Director, Pro Scouting
Special Assignment Scout
Director, Advance Scout
MLB Advance Scout
Director, Amateur Scouting
Assistant Director, Amateur Scouting
Coordinator, Amateur Scouting
Special Assistant to Scouting
Senior Director, International Scouting
Assistant Director, International ScoutingBrian Cruz
Senior Director, Research and Development
Senior Analyst, Research and Development
Analysts, Research and Development
Senior Developer, Baseball Systems
Lead Data Architect, Baseball Systems
Baseball Systems Developers
Baseball Operations Analysts Joe Chemak, Dylan Mortimer, Jake Sauberman, Matt Spring, Andrew Zenner
Pitching Analyst, Baseball Operations
Senior Coordinator, Baseball Administration
Coordinator, Baseball Administration
Manager, Major League Video
Traveling Secretary Tom Taylor
Director, Equipment and Clubhouse Operations
Assistant Clubhouse Manager
Visiting Clubhouse Manager Brett Crane
Visiting Clubhouse Assistant Manager
Interpreter





MEDICAL & DEDECOMANCE STAFF
MEDICAL & PERFORMANCE STAFF Physician/Internal Medicine
MEDICAL & PERFORMANCE STAFF Physician/Internal Medicine Craig Milhouse, M.D. Orthopedic Physicians (Kerlan-Jobe Clinic) John Itamura, M.D.; Brian Schulz, M.D.; Director, Performance Integration Kenneth Smale Director, Sports Medicine & Head Athletic Trainer Mike Frostad Athletic Training Services Coordinator Rick Smith Assistant Certified Athletic Trainers Matt Biancuzzo, Eric Munson Head Strength & Conditioning Coach Matt Tenney Assistant Strength & Conditioning Coach Adam Auer Head Physical Therapist Marc Oceguera Assistant Physical Therapist Robbie Williams Massage Therapist Yoichi Terada Chiropractic Consultant Chuck Clark, DC Employee Assistance Program/Clinical Psychologist Erik Abell, PhD Registered Dietitian Becci Twombley
COMMUNICATIONS Director, Communications Adam Chodzko Senior Manager, Communications Matt Birch Manager, Communications Grace McNamee Digital Communications Manager Hannah Stange Senior Coordinator, Video Communications Ricardo Zapata Team Photographer Blaine Ohigashi
COMMUNITY RELATIONS Director, Corporate and Community Partnerships Nicole Provansal Manager, Foundation and Community Initiatives Scholarship Programs and Marketing Coordinator Lillea Acasio Authentications Supervisor Tyler Ogawa
CORPORATE SPONSORSHIP Vice President, Sponsorships Mike Fach Director, Partnership Services Bobby Kowan Senior Corporate Account Executive Drew Zinser Senior Manager, Partnership Services Andie Mitsuda Account Executives, Corporate Partnerships Jonathan Chodzko, Jared Florin Account Managers, Partnership Services Gabriella Cipolletti, Kyra Czyrklis, Vanessa Gilles
ENTERTAINMENT Director, Entertainment & Production Peter Bull, Davin Maske Manager, Video Productions Lizette Cabrera Cole Dragon Production Coordinator Cole Dragon Engineer .Zac Applegate Marketing and Entertainment Coordinator .Mandi Ortiz Public Address Announcer Michael Araujo
FINANCE Doug Mylowe Senior Director, Finance Sue Bassett Controller Sue Bassett Assistant Controller Jennifer Whynott Financial Operations Manager Jennifer Jeanblanc Payroll Manager Lorelei Schlitz Accountants Kylie McManus, Sarah Talamonte
HUMAN RESOURCESVice President, Human Resources.Deborah JohnstonDirector, Human ResourcesMayra CastroBenefits ManagerCecilia SchneiderManager, Risk Management.Ruth AguileraHuman Resources and Payroll AdministratorReyna Mancilla
INFORMATION SERVICES Senior Director, Information Services. Al Castro Director, Network Infrastructure Director, Network Engineer James Sheu Technical Services Manager Technical Services Manager Josh Schnoor Desktop Support Analyst
MARKETINGDirector, Ticket Marketing and Business AnalyticsRyan VanceDirector, Brand and Product MarketingAlex TinyoDirector, Community and Digital MarketingVanessa VegaManager, Business AnalyticsJulius "JJ" EvansBusiness AnalystNicole YamasakiGraphic DesignerTricia Kami

DIRECTORY



SALES & CLIENT SERVICES

Senior Director, Ticket Sales and Services	Jim Panetta
	s & Service
Senior Manager, Ticket Sales	David Neumann
Client Services Manager	Jennifer Moran
	Jeff Leuenberger
Premium Sales Manager	Eddie Gomez
Account Manager, Premium Sales	Nick Andre
Account Managers, Business Development	Robert Foster, Chris Young
Account Executive, Business Development	Eduardo Inarra
Group Sales Supervisor	Phil Gurule
	Angel Rodriguez
Client Services Manager	Abbi Newton
Client Services Representatives	
Account Executives, Group Sales	. Melissa Fombona, Keegan Forbes, Jon Leachman, Tucker McGarrity
• •	Mary Myers, Randy Rigali, Luis Vargas, Clare Wehan

STADIUM OPERATIONS

STADIONI OF ENATIONS	
Director, Special Events	
Director, Stadium Operations	
Director, Ballpark Operations and Development	Nathan Bautista
Manager, Special Events and Services	Eileen Prescott
Manager, Ballpark Operations and Events	Shanelle Stephens
Senior Manager, Facilities and Housekeeping	Jose Þadilla
Scheduling Manager	Antonio Flores
Senior Coordinator, Special Events	
Ballpark and Special Events Coordinators	Brett Halstead, An Pham
Senior Supervisor, Stadium Facilities	Pedro Del Castillo
Custodial Supervisors	
Purchasing Manager	
Purchasing and Facilities Assistant	
Administrative Assistant, Facilities	
Wardrobe Supervisor	Genaro Luna
Receptionist	Margie Walsh
Field/Ground Maintenance Manager	Barney Lopas
Assistant Groundskeeper	
Groundskeepers	Brett Maida, Travis Chapman
Lead HVAC Electrician	
Lead HVAC Technician	Tony Suruor
Electrician	Robert Macchiavello
Lead Painters	Jaime Merino
Painters	Daniel Angulo
Skilled Craftsmen	Alex Cervantes, Frank Stewart, Jonathan Martin
Equipment Mechanic	Ryan Mendoza
Senior Manager, Stadium Operations	
Manager. Ballpark Operations and Security	Jacqueline Urbanus
Security Manager	
Security Assistant Manager	
Security Hosts	Jose Andrade, James Haskins, Richard Schilpp

TICKETING	
Senior Director, Ticket Operations and Services	Tom DeTemple
Senior Manager, Ticket Operations	Sheila Brazelton
Ticket Operations Manager	Armando Reyna
Ticket Services Representative	Clancy Holligan

LAAA

IN MEMORY



JOE ALTOBELLI

MAY 26, 1932 - MARCH 3, 2021 (88)

- Played 3 Major League seasons for Cleveland and Minnesota
- Managed 7 years as a Major League Manager for San Francisco, Baltimore and Chicago Cubs
- · World Series Manager for the 1983 Baltimore Orioles



ED ARMBRISTER

JULY 4, 1948 - MARCH 17, 2021 (72)

- Played 5 Major League seasons for Cincinnati
- Two time World Series Champion (1975 and 1976)



KIMERA BARTEE

JULY 21, 1972 - DECEMBER 21, 2021 (49)

- Played 6 Major League seasons for Detroit, Cincinnati and Colorado
- · Coached 5 Major League seasons for Pittsburgh, Philadelphia and Detroit



EDDIE BASINSKI

NOVEMBER 4, 1922 - JANUARY 8, 2022 (99)

- Played 3 Major League seasons for Brooklyn and Pittsburgh
- · One time All-Star (1945)



LARRY BIITTNER

JULY 28, 1945 - JANUARY 2, 2022 (75)

 Played 17 Major League seasons for Washington Senators, Texas, Montreal, Chicago Cubs and Cincinnati



JOE BECKWITH

JANUARY 28, 1955 - MAY 22, 2021 (66)

- · Pitched 7 Major League seasons for Los
- Angeles Dodgers and Kansas City
 World Series Champion (1985)



CLOYD BOYER

SEPTEMBER 1, 1927 – SEPTEMBER 20, 2021 (94)

- Pitched 5 Major League seasons for St. Louis and Kansas City Athletics
- Pitching coach for the New York Yankees
- and Atlanta
 · World Series Champion (1977)



HAL BREEDEN

JUNE 28, 1944 - MAY 3, 2021 (76)

Played 5 Major League seasons for Chicago
 Cubs and Montreal



BOBBY BROWN

OCTOBER 25, 1924 - MARCH 25, 2021 (96)

- Played 8 Major League seasons for New York Yankees
- Four time World Series Champion (1947, 1949-51)
- · Interim president of the Texas Rangers
- · President of the American League



BILL BRYK

JANUARY 18, 1951 - APRIL 6, 2021 (70)

- Scout for San Diego, Pittsburgh and Arizona
 Special Assistant to the General Manager
 - for Arizona



JOE BUTTITTA

C. 1942 - JULY 25, 2021 (79)

· Los Angeles Angels play by play announcer



DUKE CARMEL

APRIL 23, 1937 - AUGUST 3, 2021 (84)

 Played 4 Major League seasons for St. Louis, New York Mets and New York Yankeess



RAFAEL CARMONA

OCTOBER 2, 1972 - AUGUST 2, 2021 (49)

· Pitched 4 Major League seasons for Seattle



TOM CARROLL

SEPTEMBER 17, 1936 – SEPTEMBER 21, 2021 (85)

- Played 3 Major League seasons for New
- York Yankee's and Kansas City Athletics
 Served the CIA for 26 years after retiring from baseball



AARON CHARLTON

1971-OCTOBER 12, 2021 (58)

- Vice President for Stats Perform
- Won four Emmy Awards, worked on 50 World Series games and two Super Bowls



GENE CLINES

OCTOBER 6, 1946 - JANUARY 27, 2022 (75)

- Played 10 Major League seasons for Pittsburgh, New York Mets, Texas and Chicago Cubs
- Coached 22 seasons with 5 Major League teams, including Chicago Cubs, Houston, Seattle, Milwaukee and San Francisco.
- · World Series Champion (1971)





BILLY CONIGLIARO

AUGUST 15, 1947 - FEBRUARY 10, 2021 (73)

- Played 5 Major Leagues season for Boston, Milwaukee and Oakland
- World Series Champion (1973)



RHEAL CORMIER

APRIL 23, 1967 - MARCH 8, 2021 (53)

Played 16 Major League seasons for St. Louis, Boston, Montreal, Philadelphia and Cincinnati



IIM CORSI

SEPTEMBER 9, 1961 - JANUARY 4, 2022 (60)

Pitched 10 Major League seasons for Oakland, Houston, Florida, Boston, Baltimore



DEL CRANDALL

MARCH 5, 1930 - MAY 5, 2021 (91)

- Played 16 Major League seasons for Boston/Milwaukee Braves, San Francisco, Pittsburgh, Cleveland
- Managed 6 Major League seasons for
 - Milwaukee and Seattle
- World Series Champion (1957)
- · Eleven time All-Star (1953-56, 1958-1960,
- · Four time Gold Glove Award winner (1958-60, 1962)



JOE CUNNINGHAM

AUGUST 27, 1931 - MARCH 25, 2021 (89)

- Played 12 Major League seasons for St. Louis, Chicago White Sox and Washington Senators
- Two time All-Star (1959 x 2)



DON DEMETER

JUNE 25, 1935 - NOVEMBER 29, 2021 (86)

- Played 11 Major League seasons for Brooklyn and Los Angeles Dodgers, Philadelphia, Detroit, Boston and Cleveland
- World Series Champion (1959)



DON DILLARD

JANUARY 8, 1937 - JANUARY 8, 2022 (85)

Played 8 Major League seasons for Cleveland and Milwaukee Braves



ART DITMAR

APRIL 3, 1929 - JUNE 11, 2021 (92)

- Played 9 Major League seasons for Philadelphia Athletics, Kansas City Athletics, New York Yankees
- World Series champion (1958)



CHUCK DOBSON

JANUARY 10. 1944 - NOVEMBER 30. 2021 (77)

Pitched 9 Major League seasons for Kansas City Athletics, Oakland and California



PEDRO FELICIANO

AUGUST 25, 1976 - NOVEMBER 7. 2021 (45)

Pitched 9 Major League Seasons with New York Mets



JIM FREGOSI JR.

APRIL 11, 1964 - DECEMBER 9, 2021 (57)

- Scouted for various Major Leagues teams including Kansas City and Philadelphia Former special assistant to the general manager with Kansas City
- · Son of Jim Fregosi Sr.



RAY FOSSE

APRIL 4, 1947 - OCTOBER 13, 2021 (74)

- Played 12 Major League seasons for Cleveland, Oakland, Seattle and Milwaukee
- Two time All-Star (1970, 1971)
- Two time World Series champion



PAUL FOYTACK

NOVEMBER 16, 1930 - JANUARY 23, 2021 (90) Pitched 11 Major League seasons with Detroit and Los Angeles Angels



BILL FREEHAN

NOVEMBER 29, 1941 - AUGUST 19, 2021 (79)

- Played 15 Major League seasons with Detroit Eleven time All-Star (1964-1973, 1975)
- World Series Champion (1968)
- Five time Gold Glove Award (1965-1969)



ADRIAN GARRETT

JANUARY 3, 1943 - APRIL 22, 2021 (78)

Played 8 Major League seasons with Atlanta, Chicago Cubs, Oakland and California



JEREMY GIAMBI

SEPTEMBER 30. 1974 - FEBRUARY 9, 2022 (47)

Played 6 Major League seasons with Kansas City, Oakland, Philadelphia and Boston



PEDRO GONZALEZ

DECEMBER 12, 1937 - JANUARY 10, 2021 (83) Played 5 Major League seasons with New York

Yankees and Cleveland

2022 **A**

IN MEMORY



JIM MUDCAT GRANT

AUGUST 13, 1935 - JUNE 11, 2021 (85)

- Pitched 14 Major League seasons with Cleveland, Minnesota, Los Angeles Dodgers, Montreal, St. Louis, Oakland and Pittsburgh
- · Two time All-Star (1963, 1965)



DAVID GREEN

DECEMBER 4, 1960 - JANUARY 25, 2022 (61)

- Played 6 Major Leagues seasons with St. Louis and San Fracisco
- · World Series Champion (1982)



JOHNNY GROTH

JULY 23, 1926 - AUGUST 7, 2021 (95)

- Played 15 Major Leagues seasons with Detroit, St. Louis Browns, Chicago White Sox, Washington Senators and Kansas City Athletics
- Worked as a scout for the Milwaukee and Atlanta Braves, as well as St. Louis Cardinals.



CHUCK HARTENSTEIN

MAY 26, 1942 – OCTOBER 2, 2021 (79)

- Pitched 6 Major League seasons with Chicago Cubs, Pittsburgh, St. Louis, Boston and Toronto
- · Scout for California



WYNN HAWKINS

FEBRUARY 20, 1936 - FEBRUARY 11, 2021 (84)

- Pitched 3 Major League seasons for Cleveland
- Worked as a scout and traveling secretary for Cleveland



ROLAND HEMOND

OCTOBER 26, 1929 - DECEMBER 13, 2021 (92)

- The first farm and scouting Director for the Angels (1961-70)
- Former general manager and executive advisor for Chicago White Sox and Baltimore
- Former senior executive vice president and special assistant to the president for Arizona
- Served as the president of the Association of Professional Baseball Players of America and helped found the Professional Baseball Scouts Foundation



TOM HILGENDORF

MARCH 10, 1942 - MARCH 25, 2021 (79)

Pitched 6 Major League seasons for St. Louis, Cleveland and Philadelphia



LAMARR HOYT

JANUARY 1, 1955 - NOVEMBER 30, 2021 (66)

- Pitched 8 Major League seasons for Chicago White Sox and San Diego
 - One time All-Star (1985)
- · AL Cy Young Award (1983)



JEFF INNIS

JULY 5, 1962 - JANUARY 30, 2022 (59)

 Pitched 7 Major League seasons for New York Mets



GRANT JACKSON

SEPTEMBER 28, 1942 - FEBRUARY 2, 2021 (78)

- Pitched 18 Major League seasons with Philadelphia, Baltimore, New York Yankees, Pittsburgh, Montreal, Kansas City
- · One time All-Star (1969)
- · World Series champion (1979)
- Coached 5 Major League seasons for Pirates and Cincinnati



RON JOHNSON

MARCH 23, 1956 - JANUARY 26, 2021 (64)

- Played 3 Major League seasons with Kansas City and Montreal
- · Coached 2 Major League seasons for Boston



JERRY JOHNSON

DECEMBER 3, 1943 - NOVEMBER 15, 2021 (77)

Pitched 10 Major League seasons with Philadelphia, St. Louis, San Francisco, Cleveland, Houston, San Diego and Toronto



DOUG JONES

JUNE 24, 1957 - NOVEMBER 22, 2021 (64)

- Pitched 16 Major League seasons with Milwaukee, Cleveland, Houston, Philadelphia, Baltimore, Chicago Cubs and Oakland
- · Five time All-Star (1988-1990, 1992, 1994)



LEW KRAUSSE

APRIL 25, 1943 - FEBRUARY 16, 2021 (77)

Pitched 12 Major League seasons with Kansas City Athletics, Oakland, Milwaukee, Boston, St. Louis and Atlanta



DICK LAWLOR

JULY 19, 1932 - DECEMBER 28, 2021 (89)

· Scout for Philadelphia from 1977-2011



RICHIE LEWIS

JANUARY 25, 1966 - DECEMBER 7, 2021 (55)

Pitched 7 Major League seasons with Baltimore, Florida, Detroit, Oakland, Cincinnati and Baltimore





JULIO LUGO

NOVEMBER 16, 1975 – NOVEMBER 15, 2021 (45)

- Played 12 Major League seasons with Houston, Tampa Bay, Los Angeles Dodgers, Boston, S. Louis, Baltimore and Atlanta
- · One time World Champion (2007)



ÄNGEL MANGUAL

MARCH 19, 1947 - FEBRUARY 16, 2021 (73)

- Played 7 Major League seasons with Pittsburgh an Oakland
- Three time World Series champion (1972-1974)



MIKE MARSHALL

JANUARY 15, 1943 - MAY 31, 2021 (78)

- Pitched 14 Major League seasons with Detroit, Seattle Pilots, Houston, Montreal, Los Angeles Dodgers, Atlanta, Texas, Minnesota, New York Mets
- · Two time All-Star (1974, 1975)
- · National League Cy Young (1974)



TOM MATCHICK

SEPTEMBER 7, 1943 – JANUARY 4, 2022 (78)

- Played 6 Major League seasons with Detroit, Boston, Kansas City, Milwaukee, Baltimore
- · World Series Champion (1968)



BILLY MORAN

NOVEMBER 27, 1933 - OCTOBER 21, 2021 (87)

- Played 7 Major League seasons for Cleveland and Los Angeles Angels
- · Two time All-Star (twice in 1962)



MIKE OVERY

JANUARY 27, 1951 - SEPTEMBER 22, 2021 (70)

· Played 1 Major League season for California



JUAN PIZARRO

FEBRUARY 7, 1937 - FEBRUARY 18, 2021 (84)

- Pitched 18 Major League seasons for Milwaukee Braves, Chicago White Sox, Pittsburgh, Boston, Cleveland, Oakland, Chicago Cubs and Houston
- Two time All-Star (1963, 1964)
 World Series champion 1957
- 3

TOM REICH

MARCH 15, 1939 – JULY 2, 2021 (82)

Baseball agent who represented Dock Ellis, George Foster, Ken Griffey, Sammy Sosa, Chili Davis and Mo Vaughn



SCOTT REID

JANUARY 7, 1947 - JUNE 29, 2021 (74)

- Played 2 Major League seasons with Philadelphia
- Scouted for Philadelphia, Chicago Cubs, Florida and Detroit
- Vice president of player personnel for Detroit



KEN REITZ

JUNE 24, 1951 - MARCH 31, 2021 (69)

- Played 11 Major League seasons with St. Louis, San Francisco, Chicago Cubs and Pittsburgh
 - · One time All-Star (1980)
 - Gold Glove Award winner (1975)



JERRY REMY

NOVEMBER 8, 1952 - OCTOBER 30, 2021 (68)

- Played 10 Major League seasons with California and Boston
- · One time All-Star (1978)
- Color commentator for the Red Sox TV for 33 years



J.R. RICHARD

MARCH 7, 1950 - AUGUST 4, 2021 (71))

- Pitched 10 Major League season with Houston
- One time All-Star (1980)
 Member of the Houston Astros Hall of Fame



EDDIE ROBINSON

DECEMBER 15, 1920 - OCTOBER 4, 2021 (100)

- Played 13 Major League seasons for Cleveland, Washington Senators, Chicago White Sox, Philadelphia Athletics, New York Yankees, Kansas City Athletics, Detroit and Baltimore
 Four time All-Star (1949, 1951-53)
- · World Series champion (1948)
- Front office staff for Baltimore, Houston,
- Kansas City Athletics, Atlanta and Texas
- General Manager of the Atlanta Braves and
 Texas Rangers



VIC ROZNOVSKY

OCTOBER 19, 1938 – JANUARY 18, 2022 (83)

Played 5 Major League season with Chicago Cubs, Baltimore and Philadelphia



MIKE SADEK

MAY 30, 1946 - JANUARY 20, 2021 (74)

 Played 8 Major League seasons for San Francisco



RICHIE SCHEINBLUM

NOVEMBER 5, 1942 - MAY 10, 2021 (78)

- Played 8 Major League seasons for Cleveland, Washington Senators, Kansas City, Cincinnati, California and St. Louis
- · One time All-Star (1972)

LAAA

IN MEMORY



BILL SCHUDLICH

OCTOBER 16. 1939 - SEPTEMBER 19. 2021

Longtime scout for Montreal, Detroit and Cleveland



JIM SNYDER

AUGUST 15, 1932 - MARCH 9, 2021 (88)

- Played 3 Major League seasons with Minnesota
- · Managed Seattle Mariners (1988)



RENNIE STENNET

- APRIL 5, 1949 MAY 18, 2021 (72)
- Played 11 Major League seasons with Pittsburgh and San Francisco
- · World Series champion (1979)



ART STEWART

FEBRUARY 6, 1927 - NOVEMBER 11, 2021 (94)

- Former scout for New York Yankees and front office executive with the Kansas City Royals, serving as Senior Advisor to the General Manager
- Served 52 season with the Royals



BILL SUDAKIS

MARCH 27, 1946 – SEPTEMBER 15, 2021 (75)

Played 8 Major League seasons with Los Angeles Dodgers, New York Mets, Texas, New York Yankees, California and Cleveland



WAYNE TERWILLIGER

JUNE 27, 1925 - FEBRUARY 3, 2021 (95)

- Played 9 Major League seasons with Chicago Cubs, Brooklyn, Washington Senator, New York Giants, Kansas City Athletics
 Coached 14 Major League seasons for Texas
- and Minnesota

 Two time World Series champion (1987,
- Two time World Series champion (1987, 1991)



TIM THOMPSON

MARCH 1, 1924 – OCTOBER 25, 2021 (97)

- Played 4 Major League seasons with Brooklyn, Kansas City Athletics and Detroit
- Coached 1 Major League season for St.
- Louis
- · Scouted for St. Louis, Los Angeles Dodgers and Baltimore



DICK TIDROW

MAY 14. 1947 - JULY 10. 2021 (74)

- Pitched 13 Major League seasons with Cleveland, New York Yankees, Chicago Cubs, Chicago White Sox and New York Mets
- Two time World Series champion (1977 and 1978)
- Scouted for the New York Yankees and San Francisco
- Special assistant to the general manager and director of player personnel for San Francisco



TIM TOLMAN

APRIL 20, 1956 - JUNE 3, 2021 (65)

- Played 7 Major League seasons for Houston and Detroit
- Scouted for Houston and was part of the player development department for Cleveland and Seattle
- Coached for Washington Nationals and Cleveland



VITO VALENTINETTI

SEPTEMBER 16, 1928 - AUGUST 5, 2021 (92)

Pitched 5 Major League seasons with Chicago White Sox, Chicago Cubs, Cleveland, Detroit and Washington Senators



COOT VEAL

JULY 9, 1932 - MARCH 14, 2021 (88)

Played 6 Major League seasons with Detroit, Washington Senators and Pittsburgh



WILLIAM VIRDON

JUNE 9. 1931 - NOVEMBER 23. 2021 (90)

- · Played 12 Major League seasons with St.
- Louis and Pittsburgh
- Managed 13 seasons with Pittsburgh, New York Yankees, Houston Astros and Montreal Expos
- Two time World Series champion (1960 and 1971)
- NL Rookie of the Year (1955)
- Gold Globe Award winner (1962)



GERALD WILLIAMS

AUGUST 10, 1966 - FEBRUARY 8, 2022 (55)

Played 14 Major League seasons with New York Yankees, Milwaukee, Atlanta, Florida and New York Mets



STAN WILLIAMS

SEPTEMBER 14, 1936 - FEBRUARY 20, 2021 (84)

- Pitched 14 Major League seasons with Los Angeles Dodgers, New York Yankees, Cleveland, Minnesota, St. Louis and Boston
- Pitching coach for 14 Major League seasons with Boston, Chicago White Sox, New York Yankees, Cincinnati, and Seattle
- Scouted for Tampa Bay and Washington Nationals
- Two time All-Star (1960 twice)
- · Two time World Series champion (1959, 1990)

MEDIA INFORMATION GUIDELINES





ANGELS COMMUNICATIONS DEPARTMENT 2000 GENE AUTRY WAY • ANAHEIM, CA 92806

2000 GENE AUTRY WAY • ANAHEIM, CA 92 (714) 940-2014 • @LAANGELSPR







Adam Chodzko

Matt Birch Grace

Grace McNamee

ADMISSION TO ANGEL STADIUM: Media will need to enter the ballpark through **Gate 3**, located to the left of the Angels executive offices in the right field corner. The Media Entrance opens four hours prior to game time (three hours prior to day games).

CREDENTIALS: To obtain season-long and daily media credentials, an application must be submitted via the MLB credentialing website, **credentials.mlb.com** by the outlet affiliation manager. Credentials will be issued only to legitimate news-gathering agencies. For daily credentials, requests, which also must be made through MLB's credential website are required to be made at least 24 hours in advance of weekday games and by 5 p.m. on the previous Friday for weekend games.

Credentials will be available for pickup at Gate 3 security checkpoint, which opens four hours prior to game time (three hours before day games). Please make certain all credential requests are confirmed by the Communications office prior to arrival at the stadium. Identification will be required to claim the passes. Media members with BBWAA credentials should notify Angels Communications when planning to cover a contest to reserve a seat in the press box. ALL CREDENTIALS ARE NON-TRANSFERABLE; ANY UNAUTHORIZED USE WILL BE CAUSE FOR CONFISCATION OF CREDENTIAL AND EJECTION FROM ANGEL STADIUM.

PARKING: Media must enter Angel Stadium through the Orangewood Media/VIP/Bus entrance and park in the designated media parking lot, as directed by the Angels parking attendants. Parking is free of charge with valid credentials. Season credential holders will be required to present their Angels season credentials or BBWAA season credentials at the entrance of the media parking lot. If attending on a single game basis, parking is included with approval of your daily credential request. Media members attending on a daily credential basis will have their names placed on the club's media parking list. If arrangements are not made, a parking fee may be charged and no refunds can be given.

PRESS BOX: The Press Box is located on the Club Level. After entering through Gate 3, proceed to the elevators located behind the Red Awning on your left or utilize the ramps to access the Club Level. If using the elevator, ride up to the Club Level (number 4), make a right out of the elevator and proceed down the 1st base side concourse to the Press Box at sections 344-345.

ANGELS PRESSBOX ONLINE

In an effort to make Angels information more accessible to the media while also protecting our environment, the Angels Communications department provides all season and game information online at angelspressbox.com and on Twitter, @LAAngelsPR.

You can also follow the Angels on Instagram, Twitter and Facebook: Instagram: @Angels Twitter: @Angels facebook.com/angels



MEDIA INFORMATION GUIDELINES

PRESS CLUB (MEDIA DINING): After entering through Gate 3, proceed to your left to the elevators located at the Red Awning. Take the elevator up to the Club Level (number 4), make a right out of the elevator and proceed through the glass doors and into the Press Club. Prior to each home game, media with season, MLB, or single game credentials are welcome to dine in the Press Club. There will be a \$12.00 fee charged for each meal. Refreshments are also available during the game through the seventh inning. Press Club usage is limited to those with proper credentials. The Club is not able to accommodate family members, friends or guests. NO ONE UNDER 18 years of age will be permitted in the Press Club. As a professional courtesy, we ask that you dress in appropriate business attire. Any abuse of these privileges may cause forfeiture of credentials.

The Press Club will also serve as an overflow press working area.

CLUBHOUSE AND FIELD ACCESS FROM CLUB LEVEL: The following is subject to change based on MLB's 2022 Health and Safety protocols and current CBA. Ramp #5, located on the first base side of the Club Level by the escalator at section 335 can be used for Field/Clubhouse access via the stairwell. The Angels clubhouse is open 3-1/2 hours prior to game time and will remain open until one hour before game time. The clubhouse will also open approximately 10 minutes following the conclusion of the game. The visiting clubhouse is governed by the visiting club. The Umpires Dressing Room is off-limits to the media. If a comment or interpretation from the umpire crew chief is needed, a pool reporter may be assigned.

INTERVIEW ROOM: Following each home game, the Angels manager is scheduled to meet with the media approximately 10 minutes after the final out in the club's interview room. Media wishing to participate should enter through the doors directly across from the clubhouse elevators. The proceeding is subject to change based on MLB's 2022 Health and Safety protocols and current CBA.

PHOTOGRAPHY: Photo credentials are issued in the same manner as media credentials. Due to limited photo locations, it is impossible to allow freelance photographers or photo wire services access unless assigned by a legitimate newsgathering agency.

INTERVIEWS: Requests for interviews needing advance preparation or special accommodation by an Angels player or staff member are to be directed to the Angels Communications Department. This includes all live television interviews for pre-game and post-game as well as all on-field requests prior to batting practice.

NO AUTOGRAPHS: ANY MEMBER OF THE MEDIA REQUESTING AUTOGRAPHS OR PERSONAL PHOTOGRAPHS FROM PLAYERS OR COACHES WILL HAVE PRESS ACCESS REVOKED.

We hope these guidelines will assist you in your coverage of the Angels and Major League Baseball at Angel Stadium. Please do not hesitate to contact us if you need additional assistance.

		HEDULES
		_ _ _

1:07 GAME TIME		4:07 GAME TIME 5:0		5:05 GAM	05 GAME TIME	
Angels Stretch	10:45 - 11:00	Visitor's Early BP	11:00 - 12:00	Visitor's Early BP	12:00 - 1:00	
Angels BP	11:00 - 11:45	Angels Early BP	12:00 - 1:00	Angels Early BP	1:00 - 2:00	
Visitors BP	11:45 - 12:25	Angels Stretch	1:15 - 1:30	Angels Stretch	2:15 - 2:30	
Grounds Crew	12:30 - 1:00	Angels BP	1:30 - 2:20	Angels BP	2:30 - 3:20	
		Visitors BP	2:25 - 3:25	Visitors BP	3:25 - 4:25	
		Grounds Crew	3:25 - 4:00	Grounds Crew	4:25 - 5:00	
6:07 GAM	E TIME	6:38 GAME TIME		7:07 GAME TIME		
Visitor's Early BP	1:00 - 2:00	Visitor's Early BP	1:30 - 2:30	Visitor's Early BP	2:00 - 3:00	
Angels Early BP	2:00 - 3:00	Angels Early BP	2:30 - 3:30	Angels Early BP	3:00 - 4:00	
Angels Stretch	3:15 - 3:30	Angels Stretch	3:45 - 4:00	Angels Stretch	4:15 - 4:30	
Angels BP	3:30 - 4:20	Angels BP	4:00 - 4:50	Angels BP	4:30 - 5:20	
Visitors BP	4:25 - 5:25	Visitors BP	4:55 - 5:55	Visitors BP	5:25 - 6:25	
Grounds Crew	5:25 - 6:00	Grounds Crew	5:55 - 6:30	Grounds Crew	6:25 - 7:00	

MEDIA INFORMATION GUIDELINES



メディア情報の案内

エンゼルス・スタジアムへの入場:

メディアはエンゼルスのエグゼクティブ・オフィス左横にあるゲート5から入場 して下さい。メディア用入り口は試合開始4時間前に開きます。 (デイ・ ゲームは3時間前)

メディア・パス:

シーズン・パス、またはデイ・パスを取得するには各メディア媒体のマネージ ャーが MLB メディア・パス申請サイト credentials.mlb.com にて申請書を 提出する必要があります。メディア・パスは合法的なニュース収集機関の みに発行されます。デイ・パスの申請は 同サイト (https://credentials.mlb.com)で申込みが出来ますが、週日の試合は 最低試合開始24時間前、週末の試合は金曜日の午後5時までに 申請書を提出する必要があります。球場に到着する前にメディア・パスの 申請が球団広報部によって受理されている事を確認して下さい。パスの 受け取りには身分証明書が必要です。BBWAA 資格を持つメディアの方 は記者席に座席を確保する為 Angels Communications に通知する必 要があります。全てのメディア・パスは他人へ譲渡する事は出来ません。 不正な使用をした場合、メディア・パスの没収と球場退場の原因となり ます。

駐車場:

メディアは Orangewood Media / VIP / Bus Entrance の入口から入場し、 指定された駐車場に車を駐車して下さい。メディア駐車場はゲート5近 くの3Aと4Aになります。有効なメディア・パスをお持ちの方には駐車場 け無料です

駐車場の入場と共にシーズン・パスがスキャンされます。試合毎に来場さ れる方はデイ・パスの申請許可と共に駐車場の入場が可能です。(駐 車場のゲートにリストがあります。) 申請がされていない場合、またはパス の許可が下りていない場合、駐車料金を支払う場合もあります。その際、 駐車料金の払い戻しはありません。

PRESS BOX (記者席):

記者席はクラブ・レベルに設置されています。ゲート5から入場後、スロー プを利用しクラブ・レベル (4階) まで上がります。 記者席はセクション 3 4 4 - 3 4 5 にあります。ゲート 5 近くにエレベーターがありますが MLB の安全規約によってスロープの使用を勧めています。

PRESS CLUB (記者クラブ・メディア食堂):

記者クラブはクラブ・レベルに設置されています。ゲート5から入場後、ス ロープを利用しクラブ・レベル (4階) まで上がり、ホーム裏に向かってコ ンコースを進み左側にあるガラス扉を通ってプレス・クラブに入ります。地元 での試 合前、シーズン・パス、MLB パス、またはデイ・パスのメディ アはプレ ス・クラブを利用しての食事が出来ます。 プレス・ク ラブの利用料金は \$12 です。試合の7回までは軽食(スナック等)や飲み物が用意され ています。プレス・クラブの利用はメディア・パス保持者のみに限定されま す。家族、友人、お客様はお断りさせて頂いています。18歳未満の入室 は禁止されています。また他の方々への礼儀として適切な服装(ビジネ ス・アタイア)での入室をお願い致します。尚、これらの特権を乱用した 場合にはメディア・パスの没収となります。記者席が満席となった場合、 プレス・クラブは臨時の記者席となります。

クラブ・レベルからクラブハウスとフィールドへのアクセス:

階段を利用される方は 1 塁側クラブ・レベルのセクション 335 近くにある エスカレーター横の 5 番ランプを利用してフィール ドまたはクラブハウスにア クセス出来ます。エンゼルスのクラ ブハウスは試合開始 3 時間半前から 1 時間前まで開いています。また、両クラブハウスは試合終了 10 分後に 開きます。ビジター・クラブハウスはビジター・チームの管理下にあります。審 判室はメディアの立入禁止となっています。主審判(クルー・チーフ)か らコメント等が必要な場合はプール記者が代表となります。尚、MLB の安全規約に基づき変更される場合があります。

インタビュー・ルーム:

エンゼルス・スタジアムでの試合終了後(最終アウト後)ブラッド・オース マス監督はメディアと 10 分間の会見を球団のインタビュー・ルームで行い ます。出席されるメディアはクラブハウスのエレベーター前のドアから入って 下さい。MLB の安全規約に基づき変更される場合があります。

写首:

カメラマンのパスはメディア・パスと同様に https://credentials.mlb.com に て申請して下さい。カメラ位置は限られている為フリーのカメラマンや写真 通信社は合法的なニュース収集機関からの取材依頼が必要です。

インタビュー:

エンゼルスの選手またはスタッフから事前に準備が必要なインタビューま たは特別な依頼は球団広報部にご連絡ください。試合前後のインタビ ューの生中継、またはバッティング練習前の フィールドでのリクエストも含ま れます。

選手からのサイン:

ANGELS.COM

選手からのサイン: 個人用の写真やサインを選手やコーチに依頼するメ ディア はパスを没収されます。これらのガイドラインによってメディアの方々 のエンゼルスの 取材、またメジャー・リーグ・ベースボールの取材に役立てる 事を願っています。助力が必要な場合にはご連絡ください。

エンゼルスのオンライン記者席

メディアの皆様がエンゼルスの情報をアクセスしやすい様に、そして環境に も優しい様にエンゼルスのコミュニケーションズ部はシーズンや試合情報を オンラインで利用可能にしています。angelspressbox.com または Twitter で@LAAngelsPR でアクセス出来ます。他に Instagram や Twitter、 Facebook でもエンゼルス情報をフォロー出来ます。



MAJOR LEAGUE BASEBALL **2022 IMPORTANT DATES CALENDAR**

JANUARY

Beginning of the 2021 - 2022 International Signing Period

- 10 Ratification of new Collective Bargaining Agreement - Transaction Freeze Lifted
- The voluntary date on which all players on a Major League roster may be invited to Spring Training workouts

First date Clubs may ask for waivers

First date players maybe placed on the 60-day Injured List

- First date weekend waivers will be processed; continues through end of season
- Mandatory date all players must report to report to Spring Training
 - First date Clubs may ask waivers on selected Rule 5 or draft-excluded players First date to renew Major League contracts (through March 23)
- 17 Anticipated start of spring training games among Major League Clubs
- 18 First date Clubs may assign draft-excluded players
- Opening of the 2022 2023 International Player Registration Period
- 22 Salary arbitration exchange date
- 23 Last date to renew Major League contracts
- Last date to request UR Waivers to owe 30 days' termination pay (before 2 pm ET)
- 27 UR Waivers requested today thru 4/4. Club will owe player 45 days' termination pay Last date to assign an injured player to a Minor League club, if applicable
- Last date a XX(B) player signed to a Minor League UPC qualifies for opt-outs

APRIL

- XX(B) player may require release if not agreement to add to 26-man rost
- The earliest date that a Club may backdate a placement on the 7-day Injured List
- The earliest date that a Club may backdate a placement on the 10-day Injured List Last date to request UR Waivers to owe 45 days' termination pay (before 2 pm ET)
- Official opening of 2022 Season rosters reduced to 28 by 12:00 pm ET Noon
- First date 7-day Injured List players may be reinstated, if applicable
- First date 10-day Injured List players may be reinstated, if applicable
- First date optioned position players (or pitchers, if applicable) may be recalled
- First date 15-day Injured List players may be reinstated, if applicable
- First date optioned pitchers may be recalled, if applicable

- XX(B) player may require release if not added to Active roster
- Rosters reduced to 26 / 13 pitchers by 12:00 pm ET Noon Pitchers now placed on 15-day Injured List and if optioned, require 15 days before a recall
- Regin counting optional assignments toward limit of 5
- Earliest date Clubs may re-sign Major League players they released after August 31, 2021

- XX(B) player may require release if not added to 26-man roster
- First date that players on the 60-day Injured List may be reinstated if nermissible 14-20 MLB Draft Combine
- First date Clubs may trade a XX(B) player without his consent

JULY

- Start of the Closed Period First-Year Player Draft
- Rule 4 Draft, Los Angeles, CA
- All-Start Game Dodger Stadium, Los Angeles, CA

AUGUST

- Signing deadline for Rule 4 drafted players 5:00 pm ET
- Trade Deadline 6:00 pm ET
- Last date to select player to avoid draft-excluded status
- Unconditional Release waivers must be requested by 2:00 pm ET to avoid May 15, 2023
- Post-season eligibility lists are established at 11:59 pm ET

SEPTEMBER

- Active Major League player limit increased from 26 to 28 and 14 pitchers
- Players optioned today through end of season accrue MLS while optioned
- Last date to trade any Minor League UPC until end of championship season at 12pm ET - Noon

OCTOBER

- Last weekend date waivers will be processed until next spring training
- Last day of the 2022 championship season
- All players on optional assignment must be recalled All players on the 7-day, 10-day and 15-day Injured Lists must be reinstated Minor League UPC's may now be traded between Major League Clubs Injured players now may be assigned to the Minor Leagues until November 15,
- 6-15+ Article XX(D) Free Agency period. 48 hours following last game for post-season teams

TBD DATES (Based on the end of the World Series)

1st Day After Eligible XX(B) players become free agents (start of the Quiet Period) First date players may be traded between Major League Clubs

4th Day After Last date to request waivers on draft-excluded players until next spring 5th Day After Last date to outright potential Minor League free agent without Major

League contract, if applicable Last date for former Club to tender qualifying offer to XX(B) players, if applicable

Domestic Minor League Player Limit Increases to 190 Players Minor League players become free agents at 5:00 pm ET, if applicable End of the Quiet Period (XX(B) player can negotiate and sign with any Club)

NOVEMBER

- Deadline for the 2022-2023 International Player Registration Period
- Last date to ask Outright Waivers on an injured player, if permissible
- Last date to outright an injured player to the Minor Leggues, if applicable XX(B) players decide to accept qualifying offer from former Club by 4:00 pm ET,
 - Reserve lists for all Major and Minor League levels filed by 6:00 pm ET
- 30 Last date to request outright waivers to assign player prior to Rule 5 Draft

DECEMBER

- Release of the 2022 2023 Registered Players List
- Last date to outright a player prior to the Rule 5 Draft
- Major League Rule 5 Draft Winter Meetings, San Diego, CA
- End of 2021 2022 International Signing Period







ARTE & CAROLE MORENO OWNERSHIP

In May of 2003, Arte and Carole Moreno were introduced as the third owners in Angels franchise history and their impact was immediate. The Morenos have guided the franchise to six A.L. West Division titles and 17 seasons drawing over three million fans, resulting in a total home attendance of over 53 million fans. In July of 2018, Arte received the distinct honor of being elected to the Board of Directors for the National Baseball Hall of Fame and Museum in Cooperstown, NY.

Arte and Carole's focus is balanced between baseball, business operations and fan experience. In 2009, the Halos were voted the top franchise in professional sports in "Fan Value and Experience" in a fan

poll by ESPN the Magazine. In the poll, the Angels ranked in the top three among Major League teams for 10 consecutive seasons (2003-2012).

During their tenure, Arte and Carole's support of the baseball operations department has resulted in the acquisition of many key players, including perennial MVP candidate Anthony Rendon, three-time N.L. MVP Albert Pujols, nine-time Gold Glover Torii Hunter, 2009 World Series MVP Hideki Matsui, 2005 A.L. Cy Young Award winner Bartolo Colon, Hall of Famer Vladimir Guerrero and several others. In 2019, the Morenos signed three-time A.L. MVP Mike Trout to a record-setting 12-year contract extension effectively keeping the eight-time All-Star a member of the Halos for the remainder of his historic career. Additionally, in December of 2017, the Moreno's oversaw the successful recruitment of two-way player and future Rookie of the Year and MVP Shohei Ohtani, the offseason's most highly sought-after free agent.

Since purchasing the Club on May 22, 2003, the Angels have logged a 1,547-1,385 record (.528 winning pct.) while boasting a Top 10 payroll in 17 of their 20 seasons, including seven campaigns in the Top 5. During the family's tenure, the organization has continued to cultivate players from its farm system. Their dedication has paid dividends in the development of significant current players such as Trout, David Fletcher, Jared Walsh, Brandon Marsh, Reid Detmers and Jo Adell with prospects Sam Bachman, Ky Bush and Jordyn Adams on the Major League horizon.

Over the past 19 years, Arte and Carole have strengthened the Club's commitment to local communities and beyond. In 2004, the Morenos established the Angels Baseball Foundation concentrating on investments in education, health care, arts & sciences and community-related youth programs to experience the positive attributes of baseball. The Foundation distributes annual grants to various youth programs within Southern California. The Angels Scholars program works with the Orange County Office of Education and the college preparatory AVID program to award several annual college scholarships. Since purchasing the Club in 2003, the Morenos, Angels and Angels Baseball Foundation have contributed over \$20 million to various charitable efforts with a primary focus in the Orange County area.

In 2010, the Angels were privileged to host their third All-Star Game (also 1967 & 1989). In conjunction with MLB's All-Star Legacy Fund, the foundation funded renovation of softball fields at Anaheim's Pioneer Park (into the MLB Angels All-Star Complex) as well as the special-surfaced field for the Miracle League of Orange County for disabled youth. The Foundation regularly donates tickets, memorabilia and ballpark experiences to the various groups and fundraisers.

In addition to their responsibilities with the Angels and various committees within MLB, the Morenos were part of ownership of the former Single-A Salt Lake Trappers of the Pioneer League. Under their leadership, the Trappers won three championships. Arte and Carole were also original investors in the Arizona Diamondbacks (including their 2001 World Series championship) and in a partnered ownership of the NBA's Phoenix Suns.

The Moreno family is also active in their own philanthropic efforts. In 1997, they established the Moreno Family Foundation to support nonprofit organizations focusing on youth and education as well as investing in educational scholarships in K-8, high school and college. Their favorite charities include St. Vincent de Paul, St. Mary's Food Bank, the Barrow Neurological Institute, Boys & Girls Clubs, UMOM Homeless Shelters, American Heart Association and Fresh Start Women's Foundation. The Morenos were previously members of the Little League Foundation's Board of Trustees, which assists Little Leagues in every state and more than 70 other countries. For her continued philanthropic efforts, Carole Moreno was honored by the Girl Scouts of Orange County as their 2019 G.I.R.L. (Go-Getter, Innovator, Risk-Taker, Leader) honoree.

Carole was born in Reno, NV, and moved often as the daughter of a career Air Force man. She spent much of her youth in Fredonia, KS, and went on to earn a degree in journalism from the University of Kansas. Arte is a native of Tucson, AZ, and served his country in Vietnam as a member of the U.S. Army. After his tour of duty, he attended the University of Arizona, graduating with a degree in marketing. In 2005, Time Magazine selected Moreno as one of the '25 Most Influential Hispanics in America.' Arte and Carole are the parents of three children.





DENNIS KUHL

CHAIRMAN

Dennis Kuhl begins his 19th season with the Angels after joining the Club on November 10, 2003. He was initially appointed as the Angels' seventh President before a promotion to Chairman on November 14, 2009. Kuhl's focus centers on renewed efforts in the area of civic affairs and community outreach. Kuhl also oversees the Angels' flagship radio station KLAA AM830 and was recently named the President of the Angels Baseball Foundation.

Under his leadership, the Angels have shown tremendous growth and advancement in key business initiatives, including sponsorship and marketing revenues, as well as nationwide expansion and promotion of the Angels' brand. Kuhl also played a key role in working with Major League Baseball in hosting of the 2010 All-Star Game.

Kuhl is actively involved in several Southern California charities. He serves as president of the "Light the Night" event which supports the Leukemia and Lymphoma Society and is a founding board member of The Pacific Club IMPACT Foundation/Lott Trophy. Kuhl works with Susan G. Komen for the Cure serving as one of the "Pink Tie Guys," a select group of advocates speaking out to find a cure for breast cancer. Additionally, he is a member of the President's Advisory Committee for Cypress College and serves on the advisory boards for the South County Outreach, Anaheim YMCA, Rivals For The Cure, Irvine Public School Foundation, Kindervision, and the Angels Baseball Foundation Board of Directors.

A champion of community involvement, Kuhl's efforts span across Orange County and beyond. He is a member of the Board of Governors at Chapman University and on the board of directors for several nonprofits: The Los Angeles Sports Council, Boys and Girls Clubs of Greater Anaheim-Cypress, The Tiger Woods Foundation, the Noble Vikings Charity of Orange County, the Literacy Project Foundation the Alzheimer's Association of Orange County & Newport Beach and the Angels RBI (Reviving Baseball in Inner Cities) program.

In 2014, Kuhl served as a co-chairperson for the United Cerebral Palsy Golf Classic and a co-chairperson for the annual Red, White & Greens Golf Tournament to benefit the Susan G. Komen Foundation.

A Boonton, NJ native, Kuhl graduated from the University of Arizona in 1970 with a degree in business administration. In honor of his late father, he established the Bud Kuhl Wood Bat Invitational in 2007 with annual proceeds donated to local charities. Kuhl also initiated scholarships in his father's name to the Eller School of Management at the University of Arizona. In 2009, he was named the "Business Man of the Year" by the Anaheim Chamber of Commerce. Kuhl currently resides in Newport Beach.





JOHN CARPINO

PRESIDENT

John Carpino was named the eighth president in Angels' history November 14, 2009. He oversees all areas of business, sales, marketing, finance and communications. Carpino's top priority is fan value and experience in all areas of the game including concessions, merchandise, promotions and ticketing. As the principal executive in charge of business operations, he helped welcome over three million fans through Angel Stadium turnstiles for 17 seasons. He was also an integral part of Angel Stadium hosting the 2010 MLB All-Star Game, a key member in the Club's efforts to keep the Angels

in the City of Anaheim through 2050 and oversaw the negotiations for the extension of the Club's television agreement with FOX Sports West, now known as Bally Sports West. *ESPN The Magazine* rated the Angels as the #1 MLB franchise in nine of Carpino's first 11 years with the organization.

The Chicago native continues to create value for fans, focusing not only on the game inside the lines, but on the entire ballpark experience. He has guided the Angel brand with a focus on affordable pricing while providing a quality family environment, including continual stadium improvements and enhancements. Under his leadership, Carpino's staff has established Angel Stadium as one of the premiere destinations in California for non-baseball events such as concerts, Supercross, Monster Jam and corporate events.

As one of the initial executives appointed by Owner Arte Moreno after purchasing the Club, the 2022 season marks Carpino's 19th with the team, having previously held the post of Senior Vice President. Carpino has led the Angels to unprecedented financial growth in sponsorship, marketing and ticketing. He also assisted in the acquisition of high-profile players such as 2021 A.L. MVP Shohei Ohtani, 3-time MVP Albert Pujols and Anthony Rendon as well as the historic 12-year contract extension for three-time MVP Mike Trout.

He has created a stronger, more viable partnership with Los Angeles-based radio and television partners. His vision and creativity have brought an emphasis on the Angels' heritage with a reintroduction of the Club's Hall of Fame with yearly inductees and hosting of fan events and celebration of team history. Popular giveaways have included several world record-breaking items and those showcasing the popularity of the Rally Monkey. His efforts continue to create a brand that connects socially and in sync with current cultural trends.

Carpino's promotion followed six seasons as the Angels Senior Vice President of Sales and Marketing during which he oversaw all aspects of marketing, promotions and ticket sales. He began his professional career in 1982 in the billboard industry, including stints in Tucson, Chicago, Phoenix and Los Angeles. In 1985, he joined Moreno at Outdoor Systems, a billboard company (which later became Viacom Outdoor in 2000 and CBS Outdoor in 2005) and spent 18 years in the Phoenix and Los Angeles markets. Carpino oversaw \$200 million in sales for the western region.

Carpino is a 1982 graduate of the University of Arizona with a degree in business administration. He has served on CHOC Children's Foundation Board of Directors as well as the Executive Board for the Orange County United Way. In 2017, he was inducted into the National Italian American Sports Hall of Fame.

He and wife Elizabeth are involved in numerous charitable efforts throughout Southern California and support the Angels Baseball Foundation. John and Elizabeth have three children and reside in Laguna Beach.

PRESIDENTS OF THE ANGELS

John Carpino	2009 -
Dennis Kuhl	2003-2009
Paul Pressler	2002
Tony Tavares	1996-2001
Richard Brown	1990-1996
Gene Autry	1978-1990
Red Patterson	1975-1977
Robert (Bob) Reynolds	1961-1974





DANA WELLS

EXECUTIVE VICE PRESIDENT

Dana Wells joined the Angels in late 2019 as Executive Vice President, a role which focuses on all aspects of the Club's business efforts, including, business development, sponsorship, ticket sales and special projects.

Wells brings with him a successful track record of over 27 years of sales experience in the outdoor advertising industry. Starting in 1992 as an Account Executive with Outdoor System, he quickly grew through the ranks making stops as the Sales Manager and General Manager of the

Kentucky, Florida and New York markets. Following an impressive tenure in New York, he was promoted to National Sales Director in which he managed not only the company's national sales efforts but also the day-to-day business operations of the New York market.

As the company's ownerships changed hands over the years, Wells continued to climb the corporate ladder. In 2003, under the Infinity and Viacom ownership groups, Wells moved back to Atlanta where he was named Vice President of the South East region. In 2007, the Phoenix native was promoted to President of the Outdoor Division for CBS Outdoor, a position he held until 2013.

CBS Outdoor would go on to take their billboard division public in 2014, where Wells would play a key role in the company's transition. The newly formed Outfront Media would name Wells their Executive Vice President of National Sales and Western Region, a title he held until joining the Angels this winter.

A former NFL player for the Cincinnati Bengals and the Arizona Cardinals, Wells was Pac-10 Defensive Player of the Year his senior year at University of Arizona and is a two-time Morris Trophy Defensive Lineman of the Year, an award selected by the opposing players annually for the best offensive and defensive linemen in the conference. Wells has won this prestigious award twice, making him one of three to ever win the award multiple times.

Wells and his wife, Susie, reside in Newport Beach.







MOLLY JOLLY

SENIOR VICE PRESIDENT, FINANCE & ADMINISTRATION

Molly Jolly became the highest ranking woman in the Angels organization in just her third year with the team (2003) and remains an integral part of the primary operations of the Club. She is in her 22nd season with the Angels as Senior Vice President, Finance & Administration. Molly spent three years (2001-03) as Director of Finance for the Angels and Anaheim Ducks before her current appointment.

A native of Naples, Florida, Molly oversees all financial matters, including strategic initiatives, reporting and planning, budgeting, accounting and

payroll. She is also responsible for office administration, including legal and risk management, human resources and information services. Additionally, she oversees financial operations at Angel Stadium for non-baseball events such as Supercross, Monster Jam and concerts and has played a vital role in the Club's efforts to keep its home in Anaheim until at least 2050 .

Before joining the Angels and Ducks in 2001, Molly spent 11 years working for the Atlantic Richfield Company (ARCO), including six years (1989-94) at ARCO Alaska in Anchorage, serving as an Inventory Accountant, Financial Analyst and Electronic Commerce Manager. In 1994, Molly was transferred to ARCO Corporate in Los Angeles where she worked as an Internal Control Advisor and Project Manager. She was promoted in 1996 to Financial Manager and Strategic Planning Senior Consultant for the ARCO Products Company. Molly began her career in 1988 as an auditor for Arthur Anderson LLP in Boston, MA.

A 1988 graduate of Holy Cross with a Bachelor of Arts degree in Economics/Accounting, Molly graduated from the Anderson School at UCLA with a master's degree in Business Administration in 1999. Molly is the Chair of the Board of Directors for the Girl Scouts of Orange County and a past Board Member and Treasurer for CASA (Court Appointed Special Advocates) and Friends of CASA, as well as a sustaining member of the Junior League of Orange County. In 2016, Molly chaired the Friends of CASA Holiday Luncheon and Fashion Show and in 2011, she was nominated as "Chief Financial Officer of the Year in Orange County" by the Orange County Business Journal. She and husband Burt reside in Villa Park.







BRIAN SANDERS

VICE PRESIDENT, **BALLPARK OPERATIONS**

The Club proudly elevated Brian Sanders to Vice President, Ballpark Operations on July 16, 2021. In his current role, he oversees all aspects of guest facing ballpark and employee services including, maintenance, electrical and mechanical operations, capital projects, staffing and scheduling, grounds keeping, guest services, security, parking, housekeeping operations and special events.

Sanders' promotion followed 13 years working in various roles throughout the organization. The Southern California native joined the

Angels in 2007 as a Client Services Manager and, following two short years, he was promoted to Director, Client Services. In 2012, his knowledge, passion and strategic vision for the stadium resulted in his role being expanded to Senior Director of Ballpark Operations, a title he held until his most recent promotion.

Prior to the Angels, Sanders spent parts of seven years working for the Disneyland Resort in different capacities, most notably as Guest Service Manager for Front of House Operations at the Grand Californian Hotel from 2006 to 2007.

A 2003 graduate of Chapman University with a degree in Business Administration, Sanders spent five seasons playing collegiate baseball for the Panthers. The three-time All-Region selection and Academic All-American still holds Chapman's Division III career records in home runs, RBI and assists. As team captain in 2003, he played an integral role in the university's 2003 Division III National Championship, it's first baseball title since 1968. The shortstop went 4-for-6 with a run scored and two RBI in the championship game against Christopher Newport University. Sanders was inducted into the university's Athletic Hall of Fame in 2017.

Sanders and his wife Candice reside in Anaheim Hills with their daughter Brooke and son Austin.



ANGELS.COM





FRONT OFFICE BASEBALL OPERATIONS



PERRY MINASIAN

GENERAL MANAGER

Perry Minasian became the 13th General Manager in franchise history on Nov. 12, 2020 when he agreed to a four-year pact through the 2024 season. In his current role, oversees all aspects of the Club's baseball operations efforts.

Minasian, 41, joined the Angels

after a three-year stint (2018-2020) with the Atlanta Braves. Over his final two season in Atlanta, he held the title of Senior Vice President of Baseball Operations and Assistant General Manager where he oversaw the day-to-day responsibilities of the Baseball Operations staff. His primary focus during that time surrounded contract negotiations, pro and international scouting and analytics. He was originally hired

ON THE MOVE

Some noteable transactions made by Perry Minasian during his tenure as Angels General Manager...

Dec. 7, 2020 Acquired RHP Raisel Iglesias and cash from Cincinnati

Feb. 2, 2021 Acquired RHP Alex Cobb and

Nov. 16, 2021 Signed RHP Noah Syndergaard to a one-year contract

cash from Baltimore

Nov. 16, 2021 Signed LHP Aaron Loup to a two-year contract

Dec. 1, 2021 Signed RHP Raisel Iglesias to a four-year contract

by Atlanta in September of 2017 as Director of Player Personnel before quickly being promoted.

Prior to his time with the Braves, Minasian spent nine seasons (2009-2017) with the Toronto Blue Jays, originally joining the organization as a Major League scout. He also served six seasons (2011-2016) as Director of Professional Scouting and was a Special Assistant to General Manager Ross Atkins in 2017.

Minasian was born in Chicago, IL and grew up in Arlington, TX. He attended the University of Texas-Arlington and has been around professional baseball since his childhood, when he was a batboy for the Texas Rangers from 1988-96. He then worked as a Rangers Clubhouse Attendant from 1997-2002 and transitioned into a scouting role in 2003. Minasian served as a staff assistant to Rangers manager Buck Showalter and the Major League coaching staff from 2003-06 before becoming a Major League advance scout during the 2007-08 seasons.

Perry and his wife, Michelle, have four children, Lola, Minka, Gemma and Cash. His father, Zack, worked in professional baseball for over 30 years, including 22 seasons as the Rangers Clubhouse Manager. His brother, Calvin, is the Clubhouse Coordinator for the Washington Nationals and brother, Zack, is the San Francisco Giants Pro Scouting Director.

MINASIAN'S CAREER TIMELINE

2020-	Angels General Manager	2017	Blue Jays Special Assistant to GM
2019-2020	Braves Senior Vice President &	2011-2016	Blue Jays Director of Professional Scouting
	Assistant General Manager	2009-2010	Blue Jays Pro Scout
2018	Braves Assistant General Manager	2007-2008	Rangers Major League Advance Scout
2018	Braves Director of Player Personnel	2003-2006	Rangers Staff Assistant
	(promoted after two months)	1997-2002	Rangers Clubhouse Attendant

ANGELS GENERAL MANAGERS

Perry Minasian	Nov. 12, 2020 - Present	Whitey Herzog	Sept. 18, 1993 - Jan. 11, 1994
Billy Eppler	Oct. 4, 2015 - Sept. 27, 2020	Dan O'Brien	May 1, 1991 - Sept. 17, 1993
Bill Stoneman	July 1, 2015 - Oct. 4, 2015	Mike Port	Sept. 1, 1984 - Apr. 30, 1991
Jerry Dipoto	Oct. 29, 2011 - July 1, 2015	E.J. "Buzzie" Bavasi	Oct. 24, 1977 - Sept. 1, 1984
Tony Reagins	Oct. 16, 2007 - Sept. 30, 2011	Harry Dalton	Oct. 27, 1971 - Oct. 24, 1977
Bill Stoneman	Nov. 1, 1999 - Oct. 16, 2007	Dick Walsh	Oct. 1, 1968 - Oct. 27, 1971
Bill Bavasi	Jan. 12, 1994 - Oct. 1, 1999	Fred Haney	Dec. 8, 1960 - Oct. 1, 1968

FRONT OFFICE BASEBALL OPERATIONS





ALEX TAMIN

ASSISTANT GENERAL MANAGER

Alex Tamin enters his second season with the Angels organization after spending the previous three seasons with the Atlanta Braves as Assistant General Manager, Major League Operations and six prior seasons with the Los Angeles Dodgers as Director, Baseball Operations.

In his role with the Angels, Tamin will assist General Manager Perry Minasian in all aspects of baseball operations including player evaluation and acquisition, contract negotiations, payrolls, research and development, rules and regulations and day to day operations of the Major League team.

Tamin and his wife Jennifer reside in Stevenson Ranch, CA with their sons, Brandon and Matthew, and daughter, Brooke.



BILL STONEMAN

SENIOR ADVISOR TO THE GENERAL MANAGER

On October 16, 2007, Bill Stoneman stepped down as Angels Vice President & General Manager to assume the role of Senior Advisor.

Stoneman's eight-year tenure as Angels' Vice President & General Manager was the longest and most successful in club history. Under Stoneman's administration, the Angels captured a World Series championship in 2002, the franchise's first A.L. West crown in 18 years in 2004, the club's first-ever back-to-back titles (2004-05) and another division championship in 2007.

Some highlights during his tenure as General Manager include: the appointment of Mike Scioscia as Manager in 1999, the acquisition of Adam Kennedy via trade with St. Louis in 2000, the acquisition of Chone Figgins via trade in 2000 and the claiming of David Eckstein off waivers in 2000. Prior to the 2004 season, Stoneman and the Angels landed 2004 AL MVP Vladimir Guerrero and 2005 Cy Young Award winner Bartolo Colon.

As a player, Stoneman pitched for eight seasons in the major leagues, compiling a 54-85 record with 46 complete games, 15 shutouts, five saves and a 4.08 ERA in 245 games (170 starts). He began his professional career in 1966 and appeared in the Major Leagues with the Chicago Cubs (1967-68), Montreal (1969-73) and California (1974). Stoneman was selected to the 1972 National League All-Star team, pitching two innings at the ASG in Atlanta.

Stoneman was the 10th selection by Montreal from Chicago in the 1968 expansion draft. While with the Expos, he pitched two no-hitters: against the Philadelphia Phillies at Connie Mack Stadium, April 17, 1969, and the New York Mets at Jarry Park, Oct. 2, 1972. Stoneman had his contract sold to the Angels April 4, 1974, and posted a 1-8 record and 6.14 ERA in 13 games (11 starts) with California, before retiring as a player during that season.

Following his retirement from baseball in 1974, Stoneman joined Royal Trust, a Canadian financial institution, first working in Montreal and then in Toronto. He returned to baseball Nov. 14, 1983, joining the Expos as Assistant to the President. Stoneman was then appointed Vice President, Baseball Administration, Sept. 8, 1984.

A native of Oak Park, Ill., and raised in West Covina, Calif., Stoneman attended Mt. San Antonio Junior College in Walnut, Calif. He received a Bachelor of Science (Education) degree from the University of Idaho and a Master's degree in Physical Education from the University of Oklahoma. Stoneman was inducted into the University of Idaho Alumni Hall of Fame in Feb. 1998 and, along with his wife Diane, endowed a University scholarship for physical education majors in 2005.

Stoneman and his wife Diane reside in Orange and have two children (Jill and Jeff).



FRONT OFFICE BASEBALL OPERATIONS



BEN FRANCISCO

SPECIAL ASSISTANT TO THE GENERAL MANAGER

Francisco enters his sixth season in the Angels organization in 2021 and second as Special Assistant to the General Manager. In his current position, he continues to focus on all scouting elements for the organization with a special focus on the Club's efforts in the upcoming draft. Francisco is also involved with the Club's minor league development efforts as well as international scouting. Prior to his promotion, Francisco spent his first four years (2016-19) in the Angel organization as a pro scout.

A Southern California native, Francisco, 39, was drafted by the Indians in the fifth round of the 2002 draft out of the University of California, Berkley. He made his debut May 1, 2007 and would go on to enjoy a seven-year big league career with the Indians, Phillies, Blue Jays, Astros, Rays and Yankees. Over the course of 563 Major League games, Francisco hit .253 (400/1579) with 50 home runs and 190 RBI, including consecutive 30 doubles/15 home run seasons in 2008 and 2009 . The former outfielder would also made three different trips to the postseason, including the 2009 World Series with the Phillies (Yankees would win the series in six games).

Francisco prepped at Servite High School (Anaheim, CA), which sits less than 10 miles from Angel Stadium.



MARCEL LACHEMANN SPECIAL ASSISTANT TO THE GENERAL MANAGER

Marcel Lachemann enters his 55th season in baseball, 27th season with the Angels organization and 11th in his current role as a Special Assistant to the General Manager. He rejoined the Club prior to the 2012 campaign. Lachemann was the Club's pitching coach from 1984-92 & 1997-98 and spent two-plus seasons as manager (1994-96).

Prior to rejoining the Angels, Marcel worked in the Colorado Rockies organization, including eight seasons (2004-2011) as a special assistant to the GM. He was also the Rockies Pitching Coach from 2000-01.

The Los Angeles native began his coaching career with the Montreal Expos (1973-75), and then worked as an assistant coach at his alma mater, University of Southern California, before joining the Angels in 1982. He served as pitching coach with the Halos until 1993 when he was named pitching coach of the newly formed Florida Marlins where his brother Rene was managing. In 1994, Lachemann came back to the Angels, replacing Buck Rodgers as manager. Lachemann held the Halos' managerial post until resigning in August 1996 and returned as Angels Pitching Coach under Manager Terry Collins from 1997-98.

Lachemann lettered at USC as a pitcher from 1960-62, helping the Trojans to the 1961 College World Series title. He pitched in parts of three seasons with Oakland (1969-71), going 7-4 with a 3.44 ERA in 70 appearances. Additionally, Lachemann has been with USA Baseball since 1999, serving as pitching coach on the 2006, 2009 and 2013 World Baseball Classic teams. During the 2013 offseason, Lachemann was named Team USA's bullpen and co-pitching Coach for the 2013 World Baseball Classic by manager Joe Torre. The former Halo manager teamed up with four-time Cy Young Award winner Greg Maddux to handle the Team USA pitching staff.

His brother Bill is the Angels Special Assignment Catching Coordinator. Marcel and his wife, Sue, live in Nipomo, CA.

FRONT OFFICE BASEBALL OPERATIONS





MICHAEL LORD

SENIOR DIRECTOR. RESEARCH AND DEVELOPMENT

Michael Lord begins his second season with the Angels as Senior Director, Research and Development after working for the Atlanta Braves from 2018-20. With the Braves, he most recently worked as a Research and Development Coordinator after starting with the department as an Analyst in 2018.

Prior to his time with the Braves, Lord began his front office career as a Baseball Analytics Intern with the Miami Marlins in 2016 and later served as a Baseball Operations Analyst for the Marlins during the 2017 season.

A native of Ashburn, VA, Lord is a 2016 graduate of the University of Virginia.



BRIAN PARKER

SENIOR DIRECTOR, INTERNATIONAL SCOUTING

Brian Parker joins the Angels organization in 2022 with over 20 years of professional baseball experience. Parker was named Senior Director, International Scouting for the Angels following four years with the Los Angeles Dodgers as an international crosschecker.

Prior to his time in Los Angeles, Parker worked for the Toronto Blue Jays from 2009-16, including a four-and-a-half year stint as Director, Amateur Scouting and three years as a Pro Scout and Pro Crosschecker. He joined Toronto after working seven years (2003-09) for the Washington Nationals/

Montreal Expos organization as Director, Baseball Operations and Assistant Director, Scouting. In those roles, he assisted the GM in all baseball operations matters including player personnel moves, major league roster management, MLB rules, contract negotiations and arbitration. He also spent one year in minor league operations with the Expos.

A graduate of Indiana State University, Parker began his major league career in baseball operations with the Colorado Rockies before spending two years working for the Arizona Fall League (MLB).



DAVID HAYNES

DIRECTOR. PLAYER PROCUREMENT

David Haynes joined the Angels in 2021 as Director, Player Procurement, after working for the Toronto Blue Jays for eight seasons, including the last three as Manager, Baseball Operations & Professional Scouting. In his role with the Blue Jays, he was responsible for working closely with the front office and professional scouting department to support the decision-making process for all player acquisitions and Major League transactions. He started with Toronto as an intern in 2013 and was hired full-time as Coordinator, Professional Scouting in 2014.

Before being hired by the Blue Jays, he held internships with the Washington Nationals, Atlanta Braves and MLB Commissioner's Office. Haynes is a 2012 graduate of the University of Massachusetts Amherst with a degree in Sports Management.

ANGELS.COM



FRONT OFFICE BASEBALL OPERATIONS



JOHN PRATT

DIRECTOR,
ADVANCE SCOUTING

Pratt, 35, begins his first season with the Angels in 2022 as the Club's Director of Advance Scouting. The New Hampshire native joins the Angels following 10 years with the Los Angeles Dodgers.

Over the last two seasons (2020-21), Pratt served as the Dodgers Game-Planning Strategist and Professional Scout, a role that saw him engulfed in advanced scouting of opposing pitchers. From 2012-18, Pratt held three different positions within the Dodgers' Video Operations: Manager, Video Operations (2019), Major League Video Replay Coordinator (2014-18) and

Major League Video Coordinator (2012-13). Pratt joined the Dodger Organization in 2011 when he worked in Minor League Video Operations for the Club's Triple-A affiliate in Albuquerque, NM. A 2008 graduate from Emerson College, Pratt's first stint in professional baseball came during the 2009 season when he worked for Major League Baseball as a Pitch f/x Operator.



JOEY PREBYNSKI

DIRECTOR, PLAYER DEVELOPMENT

Joey Prebynski, 39, enters his second season with the Angels after a twoyear stint with the St. Louis Cardinals as Run Prevention Coach. In his current role, he oversees all aspects of the Club's minor league operations.

During his time as Run Prevention Coach with the Cardinals, he worked closely with the Cardinals Major League coaching staff in game day preparation throughout the season and also conducts projects and studies aimed at enhancing player development processes.

Prior to his work with the Cardinals, he spent three seasons as a professional scout for the Milwaukee Brewers (2016-18) and seven seasons with the Texas Rangers, where he served as instant replay consultant, wrote Major League Advance Scouting reports, conducted statistical studies for the baseball operations department, and oversaw the use of video at the Major League level and in the Player Development system as well as within the Amateur, Pro, and International Scouting departments.

Prebynski previously served as Director of Baseball Operations at the University of Texas at Arlington, where he earned his undergraduate degree, Masters and an MBA. A native of Mansfield, OH, he is actively involved with the Miracle League, Junior Achievement, & Big Brothers-Big Sisters organizations.



DEREK WATSON

DIRECTOR, PRO SCOUTING

Derek Watson joined the Angels as Director of Pro Scouting prior to the 2022 season, bringing with him 13 years of experience in Major League Baseball front offices.

Watson spent the last two seasons (2020-21) as a pro scout for the San Francisco Giants. Prior to his stint in the Bay, he spent nearly 11 years working with the Milwaukee Brewers, most notably as Crosschecker, Pro/Amateur/International Scouting (2018-19) where he evaluated players of all levels. Prior to his promotion, Watson served as a pro scout for eight seasons (2010-2017) with Milwaukee. A

Wisconsin native, Watson broke into baseball with the Brewers as a baseball ops intern in 2009.

A high school All-State quarterback, Watson played collegiate football at Northern Illinois University for two seasons (2006-06) before finishing his bachelor's degree at the University of Wisconsin-Milwaukee.





TIM MCILVAINE

DIRECTOR, AMATEUR SCOUTING

Tim McIlvaine, 40, joined the Angels during the offseason as Director of Amateur Scouting after a 16-year career with the Milwaukee Brewers.

McIlvaine spent the past five seasons (2017-21) as Milwaukee's Assistant Director - Domestic Scouting. He previously spent three years (2014-16) as a supervisor of scouting following an eight-year run as a Brewers area scout in Central Florida (2008-13) and the Mid-Atlantic Region (2006-07).

A 2003 graduate from Spring Hill College, McIlvaine played professionally in 2004 with the Minnesota Twins Gulf Coast League affiliate. After the season he returned

to his alma mater as a graduate assistant in 2005 before joining the Brewers organization.

McIlvaine is the son of Joe McIlvaine who was the general manager of the New York Mets (1993-97) and San Diego Padres (1990-93) and a former Angels scout. Tim and his wife Janine live in Nashville, Tennessee with their two daughters.



MIKE FROSTAD

DIRECTOR SPORTS PERFORMANCE & HEAD ATHLETIC TRAINER

Mike Frostad, 49, begins his first season with the Los Angeles Angels as the Director of Sports Medicine and Head Athletic Trainer after spending the previous four seasons as the assistant athletic trainer with the Atlanta Braves. Frostad is entering his 11th Major League season and 27th season overall in professional baseball. He spent 22 seasons with the Toronto Blue Jays, six as the Major League assistant athletic trainer.

A Calgary native, Mike earned his undergraduate degree from the University of Calgary and is certified by the NATA in the U.S. and the CATA in Canada. He

started his baseball career in 1996 with the St. Catharines Stompers (Short A) and made stops along the way in Medicine Hat Alberta, Hagerstown Maryland, and Dunedin Florida. Mike was named to the position of Minor League Medical Coordinator in 2005, a position he held until the 2010 season when he was appointed to Toronto as the Assistant Athletic Trainer. He returned to the role of Medical Coordinator in 2011 and 2012 before returning to Toronto. In 2004 and 2005 he won the Athletic Trainer of the Year Award for the Florida State League. In 2005 he was also the recipient of the Minor League Athletic Trainer of the Year Award. Mike was a member of the 2021 MLB Athletic Training Staff of the Year in Atlanta that also won the World Series.

During the offseason, Mike resides in Redcliff, Alberta with his wife, Candice.



KENNETH SMALE

DIRECTOR, PERFORMANCE INTEGRATION

2022 represents Kenneth Smale's fourth year with the Angels and first as Director, Performance Integration. Smale spent the previous three seasons (2019-21) as Assistant Director, Performance Integration.

Smale joined the Angels with a background in blending science and technology with global athlete performance. In addition to his role with the Angels, he is also the Director of Research and Development at Apex Skating.

A PhD in Biomechanics from the University of Ottawa, Smale's current research interests centers around applying computational skills to human performance analysis with the goal of improving coaching techniques. His

ANGELS.COM

baseball career began in 2018 as a Biomechanics and Data Consultant for the Cincinnati Reds.

A four-time Academic All-Canadian in soccer, Smale attended the University of Guelph for undergrad before completing his doctoral studies at the University of Ottawa.





MATT TENNEY HEAD STRENGTH & CONDITIONING COACH

Tenney joins the Angels in 2022 as Head Strength and Conditioning Coach after spending 11 seasons (2011-21) working in the Arizona Diamondbacks Organization.

For the past four seasons (2018-21) Tenney worked as the DBacks Assistant Major League Strength and Conditioning Coach, focusing on all aspects of strength and conditioning at the Major League level. Tenney was elevated following a seven-season stint as a minor league Strength and Conditioning coach, making stops at Single-A Kane County, Triple-A Reno, Double-A

Mobile, High-A Visalia, rookie level Missoula and the Arizona League rookie Club.

A 2009 graduate from Arizona State University, Tenney received his bachelor's degree in Kinesiology and Exercise Science.



ADAM AUER

ASSISTANT STRENGTH & CONDITIONING COACH

Adam Auer (pronounced like 'hour') enters his fourth season with the Angels as Assistant Strength & Conditioning Coach at the Major League level. Over the previous five campaigns, he served in the same capacity in the Club's minor league system. Auer worked with the Salt Lake Bees (AAA) in 2018 and the Mobile BayBears (AA) for 2017. He has also spent time in the LAA system in Arkansas (AA) in 2016 and two years (2014-15) with Burlington (A).

Prior to joining the Angels, Auer was a teacher and coach for five years at the high school and college levels. He was a catcher at Cerro Coso Community

College (CA), and Colorado State University – Pueblo where he completed BS degrees in Exercise Science & Health Promotion, as well as in Sociology.

A native of Waterloo, Ontario, Canada, Auer is a Certified Strength and Conditioning Specialist (CSCS), a Registered Strength and Conditioning Coach (RSCC) and earned his USA Weightlifting Certification (USA-W) during the off-season. He is currently working to become a Registered Dietician (RD).



MATT BIANCUZZO

ASSISTANT CERTIFIED ATHLETIC TRAINER

Matt Biancuzzo, joins the Angels Organization in 2022 as Assistant Athletic Trainer following four years (2018-21) in the same role with the Minnesota Twins.

A 13-year veteran in athletic training, Biancuzzo's resume includes a 10-year stint (2010-20) working in various athletic training capacities for Cirque de Solei, an assistant athletic trainer for Georgia Southern University (2008-10) and a graduate assistant athletic trainer for Florida State University (2006-08).

The Las Vegas, NV resident received his Bachelor's degree in Health Science: Athletic Training from the University of Central Florida before completing his Masters of Science at Florida State University.





ERIC MUNSON

ASSISTANT CERTIFIED ATHLETIC TRAINER

Eric Munson, 42, joined the Angels Major League Athletic Training Staff in 2017 as an Assistant Athletic Trainer. He spent seven seasons with the Angels' affiliates and served as the Minor League Rehabilitation Coordinator for five years prior to joining the big league club.

Munson served as the head athletic trainer in Double-A Arkansas (2008-10), Single-A Rancho Cucamonga (2007), Single-A Cedar Rapids (2005-06, 2011) and has served as the Angels Minor League Rehab Coordinator based in Tempe (2012-16). Prior to joining the Angels organization, he worked as

the Head Athletic Trainer and Strength & Conditioning Coach for the Cedar Rapids Roughriders for the 2004-05 season as part of the United States Hockey League.

A native of Kenmare, ND, Munson, received his Bachelor of Science degree in Athletic Training from North Dakota State University in 2004. Eric, his wife, Leslie, and daughter, Nora, reside in Arizona.



MARC OCEGUERA

HEAD PHYSICAL THERAPIST

Marc Oceguera, 49, beings his first season as the Club's Head Physical Therapist, returning to baseball after spending the last five years in the private sector.

Oceguera, a board certified physical therapist in sports and orthopedics and a certified strength and conditioning specialist, spent the last three years working as a Sports rehab Coordinator with Oshner Health System in New Orleans. In additional to his role with Oshner, he also has spent the last five years working as a Physical Therapist at EXOS (2017-21).

Oceguera is entering his third stint in Major League Baseball. From 2014-16, the California native was a minor league physical therapist for the Atlanta Braves. Prior to joining Atlanta, he spent three years (2011-13) as a physical therapist with the 7th Special Forces Group, United States Army. Oceguera broke into Major League Baseball with the Pittsburgh Pirates (2006-08) as a rehabilitation coordinator which came on the heels of working as a physical therapist for Cirque du Solei.



ROBBIE WILLIAMS ASSISTANT PHYSICAL THERAPIST

Robbie Williams joins the Angels in 2022 as the Club's assistant physical therapist. He returns to Major League Baseball after working the last two years as a physical therapist for Orthopedic Rehab Specialists (ORS).

Williams previously spent three seasons (2017-19) working in baseball as a physical therapist for the Detroit Tigers. Prior to his time in Detroit, he worked for Michigan Medicine: MedSport -Domino's Farm in Ann Arbor, MI from June, 2016 to January 17. During 2015 and 2016, he completed a physical therapy fellowship at Champion Sports Medicine in Birmingham, AL

which came on the heels of a year and half run with ORS.

Williams received his bachelor's degree in health fitness in preventative and rehabilitative programs and a doctorate of physical therapy from Central Michigan University.



YOICHI TERADA

MASSAGE THERAPIST

Yoichi (yo-EACH-ee) Terada (ter-AH-duh) enters his 11th season with the Halos in 2021. In his role, Terada works daily with players and staff using touch to manipulate the soft tissues of the body. In 2016, Terada was selected to work on the A.L. training staff for the All-Star Game at Petco Park in San Diego.

With massage therapy, he relieves pain, assists in rehabilitation of injuries, improves circulation and aids in the general wellness of players. Additionally, he assists with English translation during Japanese media interviews with the Angels.

Terada joined the Club in 2011 as a Japanese interpreter/personal massage therapist for pitcher Hisanori Takahashi. In 2013, he was named as the team's massage therapist.

Born and raised in Shizuoka, Japan, Terada graduated from Fresno State University with a degree in sports medicine. Yoichi and wife, Maki, have three children and reside in Fountain Valley.



RICK SMITH

ATHLETIC TRAINING SERVICES COORDINATOR

Rick Smith begins his 47th season with the organization, 45th at the big league level. Smith enters his sixth campaign in his role after 39 years as an Angels Certified Athletic Trainer. Smith previously served as the

Head Athletic Trainer for the El Paso Diablos, an Angels' Double-A affiliate, before moving to the Major Leagues in 1978.

On August 3, 2002, Smith was honored in a pregame ceremony for his 25 years of service

RICK SMITH BY THE NUMBERS

Some interesting figures during Rick Smith's tenure with the Angels...

800+ - Number of Angels players

16 - Number of Angels managers

78 - Number of Angels coaches

Smith has worked approx. 7,500 games in his career (includes spring training, regular season and playoffs)

with the Angels. He has served as an American League Athletic Trainer for the All-Star Games in 1984, 1989 and 1997. Smith was also an integral part of the group honored with the Major League Athletic Training Staff of the Year Award for the 1998 season. The award is voted on by the Professional Baseball Athletic Trainers Society (PBATS).

The El Paso, TX native was inducted into the El Paso Baseball Hall of Fame on November 6, 2007 as part of the 20-year anniversary of the Hall of Fame. Former Angels Larry "Moose" Stubing, Ken Schrom and Jack Harris are also members of the El Paso Hall of Fame.

Smith began his career as a Student Athletic Trainer for the University of Texas-El Paso athletic teams from 1971 until graduating in 1975. He is a member of the Professional Baseball Athletic Trainers Society (PBATS), National Athletic Trainers' Association (NATA) and the California and Texas State Trainers Associations. Smith is a regular supporter of the Child Abuse Prevention Center in Orange, CA.

Smith, 68, attended Eastwood High School in El Paso, TX. He and his wife, Janell, have one son, Karcher, and reside in Santa Ana, CA. The family welcomed grandson, Rocco, in 2017.





JOHN ITAMURA, M.D.

TEAM ORTHOPEDIC SURGEON

John Itamura, M.D., is a Board Certified Orthopaedic Surgeon at the Kerlan Jobe Institute/ Cedars Sinai Medical Center at The White Memorial Medical Center. He specializes in open and arthroscopic reconstruction of the shoulder for shoulder instability and the rotator cuff, disorders of the sternoclavicular and acromioclavicular joints, pathology of the biceps, primary and revision arthroplasty of the shoulder and elbow and the treatment of complex periarticular fractures of the shoulder and elbow.

Dr. Itamura is a native of Los Angeles and earned his Bachelor of Science from the University of Southern California in 1985. He graduated from the University of Southern California School of Medicine in 1989. He completed his Residency in Orthopaedic Surgery in 1989 at the University of Southern California. In 1995 he completed a Fellowship in Shoulder and Elbow Surgery at the WB Carrell Clinic in Dallas, Texas. In 1995 he was full-time faculty on the Upper Extremity Trauma and Sports Services at Keck School of Medicine at the University of Southern California. In the fall of 1997, he took a sabbatical in Upper Extremity Reconstruction at the Massachusetts General Hospital. He was an active member of the Sports and Hand and Upper Extremity Fellowship Program. In 2011, Dr. Itamura joined the Kerlan Jobe Institute. He is the Director of the Shoulder and Elbow Fellowship, and an active member of the Sports Fellowship faculty. He is an active researcher and has published numerous peer and non-peer reviewed papers and book chapters. He regularly lectures locally, regionally, nationally and internationally, and serves as a peer reviewer for numerous Orthopedic journals.

He is a member of the American Academy of Orthopaedic Surgeons (AAOS), The Wilson Bost Society, and the American Shoulder and Elbow Surgeons (ASES). He has also served a number of professional, collegiate and high school athletic teams, including the Los Angeles Dodgers, University of Southern California and California State University, Los Angeles.



CRAIG MILHOUSE, M.D. TEAM PHYSICIAN

2022 represents the 28th season as the Angels Team Physician for Dr. Craig Milhouse. Dr. Milhouse's current professional duties also include his private practice in internal and athletic medicine in Orange, CA and as a medical consultant/physician for the Fullerton Junior College Athletic Department. He previously worked for 10 years at the Kerlan-Jobe Orthopedic Clinic in Anaheim, CA.

A native of Detroit, MI, Dr. Milhouse received his bachelor of science degree from the University of Michigan in 1976 and medical degree from

Wayne State University School of Medicine in 1980. He completed his medicine/surgery internship at St. John's Hospital in Detroit (1980-81) and his internal medicine residency at Huntington Memorial Hospital in Pasadena, CA (1981-84). Dr. Milhouse served his sports medicine fellowship at the Kerlan-Jobe Orthopedic Clinic in Inglewood, CA (1990-91) and received his board certification in internal medicine in 1984.

Dr. Milhouse has worked as a team physician/medical consultant for several local sports organizations, including the Anaheim Ducks & Honda Center (1993-2015), Los Angeles Rams (1993-95), University of Southern California (1988-93), Occidental College (1992-93), Anaheim Bullfrogs, Anaheim Piranhas and Anaheim Splash. In 2003, Dr. Milhouse served as the Medical Director for the World Gymnastics Championships and was a voluntary member of the Tournament of Roses for over 25 years. He and wife, Pamela, have two sons, Jonathan and Alex. In 2016, they became grandparents with the birth of grandson, Jaxon Ryan.





BRIAN SCHULZ, M.D. ORTHOPEDIC PHYSICIAN

Brian Schulz, M.D. is an orthopedic surgeon out of the Kerlan-Jobe Clinic specializing in ligament, meniscus, and cartilage injuries of the knee, shoulder instability and labral tears, rotator cuff injuries, Tommy John surgery, shoulder reconstruction, upper and lower extremity fracture management, and advanced arthroscopic and open surgical techniques for sports-related injuries of the shoulder, elbow, hip and knee.

Dr. Schulz began his studies at the University of Kentucky and earned a bachelor of science degree in biology, before going on to medical school at the

University of Louisville School of Medicine in Louisville, KY. He completed his residency at Columbia University Medical Center/New York-Presbyterian Hospital, where he was Administrative Chief Resident. Dr. Schulz went on to train as a Kerlan-Jobe Sports Medicine Fellow and is an active researcher, publishing multiple papers and book chapters.

He is a member of the American Academy of Orthopedic Surgeons (AAOS), American Orthopedic Society for Sports Medicine (AOSSM), Arthroscopy Association of North America (AANA), and the American Orthopedic Association (AOA) Emerging Leaders Program.

2022 marks the sixth season with the Angels for Dr. Schulz. He has been a consultant for a variety of professional, collegiate and high school athletic teams, including the Los Angeles Dodgers, Anaheim Ducks, Los Angeles Kings, Los Angeles Lakers, Los Angeles Sparks, Los Angeles KiSS, West Los Angeles College and Fullerton College.



STEVE YOON, M.D. ORTHOPEDIC PHYSICIAN

Steve Yoon, M.D. joined the Angels in 2017 as a Team Orthopedic Physician. He is the Director of Orthobiologics at the Kerlan-Jobe Orthopaedic Clinic and specializes in advanced non-surgical biologic treatments for sports injuries and degenerative joint disease. He also specializes in the use of image-guided and minimally invasive techniques for many orthopedic conditions.

Dr. Yoon is a consultant to many athletes throughout the NBA, MLB, NFL and NHL in addition to other organizations including the United States Tennis Association (USTA), PGA and LPGA tour, and Team USA for both the Summer

and Winter Olympics. He is also a consultant with several local teams including the Los Angeles Lakers, Los Angeles Clippers, Los Angeles Rams, Los Angeles Dodgers, Los Angeles Kings, Anaheim Ducks, Los Angeles Sparks and the Loyola Marymount University Athletic Department.

Upon earning his medical doctorate within his home state at the University of Alabama, Dr. Yoon completed his residency at the NYU Medical Center and Hospital for Joint Disease, where he was named Chief Resident. He followed his residency with a subspecialty fellowship and board certification in interventional pain medicine at the UCLA Medical Center.

Dr. Yoon's work with professional athletes has been recognized in many media outlets including the Los Angeles Times, Sports Illustrated, CNN and ESPN. He is a member of the Major League Baseball Team Physicians Association (MLBTPA), American Orthopedic Society for Sports Medicine (AOSSM) and American Academy of Physical Medicine and Rehabilitation (AAPMR). Dr. Yoon continues to be published in journals and book chapters as well as lecture regionally and nationally.

FRONT OFFICE TRAINING & MEDICAL/CLUBHOUSE STAFF





TEAM CARLOS UQUILLAS, M.D. ORTHOPEDIC PHYSICIAN

Carlos Uquillas, M.D. who joined the Angels in 2020, is an orthopedic surgeon out of the Kerlan-Jobe Clinic specializing in Adult and Pediatric Sports Medicine. He specializes in injuries of the knee, shoulder and elbow, joint preservation surgery and fracture care. He uses advanced arthroscopic and open surgical techniques for sports-related injuries of the shoulder, elbow, hip and knee. He is an expert among his peers in musculoskeletal injuries in children as it relates to the knee, hip, elbow and shoulder as well as the surgical and nonsurgical treatment options for these conditions. Dr. Uquillas has previously served as

team physician and consultant for the Los Angeles Dodgers and Los Angeles Kings.

Dr. Uquillas is a regular contributor to medical research and education, having authored multiple publications, book chapters and lectures. He is a member of the American Academy of Orthopedic Surgeons, American Orthopedic Society for Sports Medicine, Pediatric Research in Sports Medicine Society and the Arthroscopy Associations of North America. He currently teaches residents and fellows on best practices within Sports Medicine.

After graduating Magna Cum Laude and receiving his undergraduate degree in Biochemistry and Molecular Biology from the University of Maryland-Baltimore County, Dr. Uquillas earned his medical degree from Stanford University School of Medicine. He completed a residency in Orthopedic Surgery at New York University Langone Medical Center and Hospital for Joint Diseases, where he received the Eleanor Kauffman Award for Research in Pediatric Orthopaedic Surgery. He then completed two fellowships, one in Sports Medicine through the Kerlan Jobe Orthopaedic Clinic and another in Pediatric Orthopedic Surgery through the Children's Hospital in Los Angeles.



GUY GALLAGHER

DIRECTOR, EQUIPMENT & CLUBHOUSE OPERATIONS


Guy Gallagher enters second first year with the Angels after spending the previous 23 seasons as the Tampa Bay Rays Visiting Clubhouse Manager. He originally joined the Tampa Bay organization in 1996 as a minor league equipment and clubhouse manager.

Gallagher has also served on the clubhouse staffs at eight All-Star Games and for the MLB Japan All-Star Series. He is the 2017 winner of the Pete Sheehy Clubhouse Award, given annually to the MLB's top home and visiting clubhouse manager, as voted by the MLB Clubhouse Manager's Association. Before joining

the Rays, he spent 12 years with the Florida State University baseball program as a student assistant and equipment and clubhouse manager.

Gallagher is a native of St. James, NY and is married to his wife, Michelle.





ANGELS.COM



FRONT OFFICE CLUBHOUSE STAFF



BRETT CRANE

VISITING CLUBHOUSE MANAGER

Brett Crane enters his 22nd season in the Angels organization and third as Visiting Clubhouse Manager where he oversees clubhouse accommodations for opponents at Angel Stadium.

Prior to his promotion in 2020, Crane spent the previous seven seasons as the Club's Manager of Arizona Operations and Minor League Equipment. In that role, he oversaw the day to day operations of the Club's Tempe facility. He joined the Tempe staff following five seasons (2008-12) working in various capacities with the organization's Single-A affiliate in Orem, UT, including two

seasons (2011-12) as the General Manager. During the 2006 and 2007 seasons, Crane would oversee the visiting clubhouse for Triple-A Salt Lake. He would initially join the Angels organization in 2001 and worked for the former Provo Angels and Orem Owlz in different roles up through the 2005 campaign.

A Springville, Utah native, Crane and his wife, Kami, have one son, Bennett and reside in Chandler, Arizona.



SHANE DEMMITT

ASSISTANT EQUIPMENT MANAGER

Shane Demmitt began a career in baseball in 1995 working in stadium operations for the Toronto Blue Jays' Class-A affiliate in the South Atlantic League (SAL). He then joined stadium operations at Tempe Diablo Stadium (AZ) in 1997 and the Angels Major League Club as a Clubhouse Attendant in 2004. Demmitt was promoted to Angels Assistant Equipment Manager after the 2009 campaign.

A native of Maryland, he has a Bachelor of Science degree in sports management from West Virginia University and a Juris Doctor degree from

Loyola Law School. In February 2012, Demmitt was a contestant on MLB Network's game show *Baseball IQ* and ultimately won the competition, raising \$45,000 in prize money for the Angels Baseball Foundation. He resides in Irvine, CA and has been a member of the California State Bar since 2002.



T.J. JARA

UMPIRES ATTENDANT

T.J. Jara begins his 19th season with the Angels organization and third as Umpires Attendant. He worked on the Angels grounds crew from 2004-07 and has been a member of the Angels clubhouse staff since 2008.

The Anaheim native attended Katella HS (Anaheim, CA) and was an infielder during his time at Vanguard University (Costa Mesa, CA).

 $\ensuremath{\mathsf{T.J.}}$ and his wife, Michelle, reside in Placentia, CA with their two sons, Luke and Beau.

2022 LOS ANGELES ANGELS





LILLEA ACASIO Scholarship Programs and Marketing Coordinator



RUTH AGUILERA Manager. Risk Management



JOSE ANDRADE Security Host



Account Manager, Premium Sales



Painter



Engineer



LUIS BARRANCO Assistant, Player Development



Controller



NATHAN BAUTISTA Director, Ballpark Ops and Development



PEGGY BERROA-MORALES Coordinator, Baseball Administration



Senior Manager, Communications



Senior Manager, **Ticket Operations**



PETER BULL Director, Entertainment and Production



LIZETTE CABRERA Manager, Video Productions



ADAM CALI Manager, Foundation and Community Initiatives



CARLOS CAMPOS Senior Manager, Stadium Operations



Director. Human Resources



Senior Director, Information Services



ALEX CERVANTES Skilled Craftsman



TRAVIS CHAPMAN Groundskeeper



CALVIN CHING Director, Stadium Operations



ADAM CHODZKO Director, Communications



Account Executive, Corporate Partnerships



Account Manager, Partnership Services



KYRA CZYRKLIS Account Manager, Partnership Services



Desktop Support Analyst



PEDRO DEL CASTILLO Senior Supervisor, Stadium Facilities



TOM DETEMPLE Senior Director, Ticket Operations and Services



Coordinator, Amateur Scouting



Director, Premium Sales and Services



COLE DRAGON Production Coordinator



RYAN DUNDEE Manager, Major League Video



RENE ESCARCEGA Purchasing and Facilities Assistant



JJ EVANS Manager, **Business Analytics**



MIKE FACH Vice President, Sponsorships



NEIL FARISS Director, Network Infrastructure

2022 **A**

2022 LOS ANGELES ANGELS



TONY FERREIRA Assistant Director, Player Development



ANTONIO FLORES
Scheduling Manager



JARED FLORIN
Account Executive,
Corporate Partnerships



MELISSA FOMBONA Account Executive, Group Sales



KEEGAN FORBES
Account Executive,
Group Sales



ROBERT FOSTER
Account Manager,
Business Development



VANESSA GILLES
Account Manager,
Partnership Services



EDDIE GOMEZ Premium Sales Manager



PHIL GURULE Group Sales Supervisor



CHET GUTWEIN
Senior Analyst, Research
and Development



BRETT HALSTEAD
Ballpark and Special
Events Coordinator



JAMES HASKINS Security Host



CONNOR HINCHLIFFE
Pitching Analyst,
Baseball Operations



CLANCY HOLLIGAN

Ticket Services
Representative



JARED HUGHES
Coordinator, Pitching
Analysis



ROBERT IGLESIAS
Custodial Supervisor



EDUARDO INARRA Account Executive, Business Development



JB JASO Security Assistant Manager



JENNIFER JEANBLANC Financial Operations Manager



MATTHEW JOHNSON Analyst, Research and Development



DEBORAH JOHNSTON Vice President, Human Resources



TRICIA KAMI Graphic Designer



BOBBY KOWAN
Director,
Partnership Services



AMANDA KROPP
Senior Coordinator,
Baseball Administration



JOSH KROWIORZ Senior Developer, Baseball Systems



GREG LAESCHAssistant Groundskeeper



JON LEACHMAN
Account Executive,
Group Sales



JEFF LEUENBERGER Business Development Manager



BARNEY LOPAS Field/Ground Maintenance Manager



Wardrobe Supervisor



ROBERT MACCHIAVELLO
Electrician



MARK MACIAS Security Manager



BRETT MAIDAGroundskeeper



REYNA MANCILLA
Human Resources and
Payroll Administrator



DAVIN MASKE
Director, Entertainment
& Production



Account Executive, Group Sales

2022 LOS ANGELES ANGELS





KYLIE MCMANUS Accountant



GRACE MCNAMEE Manager, Communications



RYAN MENDOZA Equipment Mechanic



JAIME MERINO Lead Painter



CARMEN MISPAGEL Administrative Assistant, Facilities



ANDIE MITSUDA Senior Manager, Partnership Services



CONNOR MOFFATT Analyst, Research and Development



IFNNIFFR MORAN Client Services Manager



NVI AN MORTIMER Baseball Operations Analyst



Account Executive, **Group Sales**



DOLLG MYLOWE Senior Director, Finance



RAY NELLS **Custodial Supervisor**



DAVID NEUMANN Senior Manager, Ticket Sales



ABBI NEWTON Client Services Manager



Authentications



BLAINE OHIGASHI Team Photographer



MANDI ORTIZ Marketing and Entertainment Coordinator



Senior Manager, Facilities and Housekeeping



JIM PANETTA Senior Director. Ticket Sales and Services



SUZANNE PETERS Purchasing Manager



Ballpark and Special **Events Coordinator**



Manager, Special Events and Services



NICOLE PROVANSAL Director, Corporate and Community Partnerships



CHEYENNE RETA Client Services Representative



ARMANDO REYNA **Ticketing Operations** Manager



RANDY RIGALI Account Executive, **Group Sales**



ANGEL RODRIGUEZ Senior Group Sales Specialist



BOB ROSS Lead HVAC Electrician



MLB Advance Scout



Senior Coordinator, Special Events



JAKE SAUBERMAN **Baseball Operations** Analyst



LORELEI SCHLITZ

Payroll Manager



Benefits Manager



Technical Services Manager



Baseball Systems Developer

LAA A

2022 LOS ANGELES ANGELS



NEEKETH SHETH Lead Data Architect, Baseball Systems



JAMES SHEU Senior Network Engineer



MATT SPRING
Baseball Operations
Analyst



HANNAH STANGE
Digital Communications
Manager



CONNOR STEER
Client Services
Representative



SHANELLE STEPHENS Manager, Ballpark Operations and Events



FRANK STEWART Skilled Craftsman



TONY SURUOR Lead HVAC Technician



SARAH TALAMONTE Accountant



TOM TAYLORTraveling Secretary



ALEX TINYO
Director, Brand and



BECCI TWOMBLEY
Registered Dietitian



JACQUELINE URBANUS Manager. Ballpark Operations and Security



NICK USOFF Baseball Systems Developer



RYAN VANCE Director, Ticket Marketing and Business Analytics



LUIS VARGASAccount Executive,
Group Sales



VANESSA VEGA
Director, Community
and Digital Marketing



COURTNEY WALLACE
Director, Special Events



MARGIE WALSH Receptionist



CLARE WEHAN
Account Executive,
Group Sales



JENNIFER WHYNOTT
Assistant Controller



JAKE WILSON Client Services Representative



Business Analyst



CHRIS YOUNG
Account Executive,
Business Development



RICARDO ZAPATA Senior Coordinator, Video Communications



ANDREW ZENNER

Baseball Operations

Analyst



DREW ZINSER
Senior Corporate
Account Executive

NOT PICTURED

JOE CHERNAK
Baseball Operations
Analyst

JONATHAN MARTIN Skilled Craftsman



SCOUTING STAFF





MATT BISHOFF



JOHN BURDEN



JOCHY CABRERA



RUSBELL CABRERA



JOEL CHICARELLI





DREW DOMINGUEZ



JAYSON DUROCHER



DOMINGO GARCIA



ENDER GONZALEZ



RAIII GONZALEZ





NICK GORNEAULT





BILLY LIPARI



CHRIS MCALPIN



BRANDON MCARTHUR



GRACE MERCEDES



JOEL MURRIE



RUBYLIN NICASIA



SCOTT RICHARDSON





JASON SMITH



MATT SWANSON



FRANK TEJADA



MARLON URDANETA





STFFFAN WII SON



RIC WILSON



DOLLG WITT



JONATHAN GENAO

BO HUGHES VICENTE LUPO RAFAEL REYES **COSME VALLE**

GENE AUTRY MEMORIAL STATUE

Dedicated April 1, 1998

The Gene Autry statue is a life-size bronze piece depicting the longtime Angels owner, who became a legend in the entertainment industry in a career that spanned seven decades. Autry's first steps toward becoming a sports legend came when he took over the ownership of the Los Angeles Angels expansion team in 1960, a position he has held for over three decades.

At the base of the statue lay five of Autry's replica stars from the Hollywood Walk of Fame. The statue is placed in the Angel Stadium perimeter plaza, located just inside Gate 2.

INSCRIPTION: GENE AUTRY - Founder of California Angels, 1961, His uniform number 26 was retired in 1982 by the players.

Singing Cowboy. Actor. Composer. Air Force Pilot. Entrepreneur. Baseball Fan. Philanthropist. 88th Degree Mason. Best Friend.





FRONT OFFICE **SCOUTING**

AMATEUR SCOUTING STAFF DOMESTIC SCOUTING STAFF

TIM MCILVAINE - DIRECTOR, AMATEUR SCOUTING JEREMY SCHIED - ASST. DIRECTOR, AMATEUR SCOUTING AIDAN DONOVAN - COORDINATOR, AMATEUR SCOUTING MATT SWANSON – SPECIAL ASSISTANT TO SCOUTING

<u>Crosscheckers</u>	<u>Territory</u>
Jason Smith, Steffan Wilson	al Crosscheckers
Jason Baker, Jasyon Durocher, Nick Gomeault, Brandon McArthur, Scott Richardson, Doug Witt	Crosscheckers

Area Supervisors

John Burden, Drew Dominguez, Brian Gordon, KJ Hendricks,

INTERNATIONAL SCOUTING STAFF

BRIAN PARKER – SENIOR DIRECTOR, INTERNATIONAL SCOUTING BRIAN CRUZ - ASST. DIRECTOR, INTERNATIONAL SCOUTING GRACE MERCEDES – DOMINICAN REPUBLIC. SCOUTING ADMINISTRATOR

International Crosscheckers/Supervisors

Jean Carlos Alvarez	Latin America Crosschecker
Matt Bishoff	
Frank Tejeda	Dominican Republic Crosschecker
Felix Feliz	Dominican Republic Supervisor
Marlon Urdaneta	

International Scouts

Jochy Cabrera, Rusbell Cabrera, Domingo Garcia, Jonathan Genao	. Dominican Republic
Cosme Valle	Mexcio
Raul Gonzalez	Panama
Joel Chicarelli, Melvin Dorta, Ender Gonzalez, Vicente Lupo	Venezuela
Rubylin Nicasia	
Rafael Reyes	, Dominican Republic
Jesus Colína Vi	deo Scout, Venezuela

PROFESSIONAL SCOUTING STAFF

DEREK WATSON - DIRECTOR, PRO SCOUTING BEN FRANCISCO - SPECIAL ASSISTANT TO THE GM RIC WILSON - SPECIAL ASSIGNMENT SCOUT

Professional Scouts Residence Jeff Cirillo Medina. WA Jim Miller . . Andrew Schmidt Los Angeles. CA Sarasota, FL













UNDER THE HALO







Bally Sports West, formerly FOX Sports West, enters its 31st year as telecast partner with the Los Angeles Angels and will produce approximately 150 games during the 2022 regular season.

"Angels Live" returns to provide

unmatched access to the Angels. Featuring a 30-minute pre-game and full post-game coverage, "Angels Live" is a true extension of the game that keeps Angels fans entertained and informed.

Live game coverage of the Angels on Bally Sports West will also feature the Grass Valley super slow-mo camera system to create opportunities for analysts to share perspective and expertise with an up-to-the-moment illustration. Additional technological enhancements include Statcast which provides high-speed, high-accuracy, automated tool developed to analyze player movements and Pitchcast which tracks the speed and trajectory of pitched baseballs.

In addition to the Los Angeles Angels game telecasts on Bally Sports West, "Angels Weekly" delivers unique stories, exclusive interviews and behind the scenes footage, providing fans with unmatched coverage of the Halos. The half-hour show airs every Friday on Bally Sports West throughout the season.

Together, Bally Sports West and Bally Sports SoCal present more live, local sports programming than any other network or broadcast system in Southern California, Nevada and Hawaii. For complete regional sports news, telecast schedules, original features and more, visit www.ballysportswest.com.

ALL-TIME ANGELS TELEVISION BROADCASTERS

1961 - Don Wells, Bob Kelley, Steve Bailey (KTLA) 1962 - Buddy Blattner, Don Wells (KTLA) 1963 - Buddy Blattner, Don Wells (KTLA) 1964 - Buddy Blattner, Don Wells (KTLA) 1965 - Buddy Blattner, Don Wells (KTLA) 1966 - Buddy Blattner, Don Wells (KTLA) 1966 - Buddy Blattner, Don Wells (KTLA) 1967 - Buddy Blattner, Don Wells (KTLA) 1968 - Dick Enberg, Don Wells (KTLA) 1970 - Dick Enberg, Don Wells (KTLA) 1971 - Dick Enberg, Don Wells (KTLA) 1972 - Dick Enberg, Don Wells (KTLA) 1973 - Dick Enberg, Don Drysdale (KTLA) 1974 - Dick Enberg, Don Drysdale (KTLA) 1975 - Dick Enberg, Don Drysdale (KTLA) 1976 - Dick Enberg, Don Drysdale (KTLA) 1977 - Dick Enberg, Don Drysdale (KTLA) 1978 - Dick Enberg, Don Drysdale (KTLA) 1979 - Don Drysdale, Mysk (KTLA) 1979 - Don Drysdale, Al Wisk (KTLA) 1980 - Don Drysdale, Ron Fairly (KTLA) 1981 - Don Drysdale, Ron Fairly (KTLA) 1982 - Bob Starr, Ron Fairly (KTLA) 1983 - Bob Starr, Ron Fairly (KTLA) 1984 - Bob Starr, Joe Torre (KTLA) 1987 - Bob Starr, Joe Torre (KTLA) 1988 - Bob Starr, Doe Torre (KTLA) 1989 - Bob Starr, Doe Torre (KTLA) 1989 - Bob Starr, Doe Torre (KTLA) 1989 - Bob Starr, Doe Torre (KTLA)	1991 - Ken Wilson, Ken Brett (KTLA) 1993 - Ken Wilson, Ken Brett (KTLA) 1993 - Ken Wilson, Ken Brett (KTLA) 1993 - Ken Wilson, Ken Brett (KTLA Prime Ticket) 1995 - Ken Wilson, Ken Brett (KTLA Prime Ticket) 1995 - Ken Wilson, Ken Brett (KTLA Prime Ticket) 1995 - Steve Physioc, Jerry Reuss, Sparky Anderson (KCAL And Fox Sports West) 1999 - Steve Physioc, Jerry Reuss, Sparky Anderson (KCAL & Fox Sports West) 1999 - Steve Physioc, Perry Reuss, Sparky Anderson (KCAL & Fox Sports West) 1999 - Steve Physioc, Rex Hudler (KCAL & Fox Sports West) 2000 - Steve Physioc, Rex Hudler (KCAL & Fox Sports West) 2011 - Steve Physioc, Rex Hudler (KCAL & Fox Sports Net) 2020 - Steve Physioc, Rex Hudler (KCAL & Fox Sports Net) 2030 - Steve Physioc, Rex Hudler (KCAL & Fox Sports Net) 2040 - Steve Physioc, Rex Hudler (KCAL & Fox Sports Net) 2050 - Steve Physioc, Rex Hudler (KCAL & Fox Sports Net) 2070 - Steve Physioc, Rex Hudler (KCAL & Fox Sports Net) 2070 - Steve Physioc, Rex Hudler, Jose Mota (Fox Sports Net) 2070 - Steve Physioc, Rex Hudler, Jose Mota (Fox Sports Net) 2070 - Steve Physioc, Rex Hudler, Jose Mota (Fox Sports Net) 208 - Steve Physioc, Rex Hudler, Jose Mota (Fox Sports Net) 2098 - Steve Physioc, Rex Hudler, Rory Markas, Mark Gubicza (Fox Sports Net and KCOP)	2009 - Steve Physico, Rex Hudler, Rory Markas, Mark Gubicza (Fox Sports West and KCOP) 2010 - Victor Rojas, Mark Gubicza (Fox Sports West and KCOP) 2011 - Victor Rojas, Mark Gubicza (Fox Sports West and KCOP) 2012 - Victor Rojas, Mark Gubicza (Fox Sports West and Prime Ticket) 2013 - Victor Rojas, Mark Gubicza (Fox Sports West) 2014 - Victor Rojas, Mark Gubicza (Fox Sports West) 2015 - Victor Rojas, Mark Gubicza (Fox Sports West) 2016 - Victor Rojas, Mark Gubicza (Fox Sports West) 2017 - Victor Rojas, Mark Gubicza (Fox Sports West) 2017 - Victor Rojas, Mark Gubicza (Fox Sports West) 2018 - Victor Rojas, Mark Gubicza (Fox Sports West) 2019 - Victor Rojas, Mark Gubicza (Fox Sports West) 2019 - Victor Rojas, Mark Gubicza (Fox Sports West) 2020 - Victor Rojas, Mark Gubicza (Fox Sports West) 2021 - Matt Vasgersian, Mark Gubicza (Fox Sports West) 2022 - Matt Vasgersian, Mark Gubicza , Patrick O'Neal, (Bally Sports West)
--	---	---



AM830 KLAA enters its 15th year as the English language radio flagship station of the Los Angeles Angels. The broadcast team of Terry Smith and Mark Langston returns for their tenth full season in the Angels radio booth. 2022 marks Smith's



21st season with the club and the eleventh for Langston as a broadcaster. AM830 is owned by Angels owner Arte Moreno.

In addition to all Spring Training, regular season and postseason broadcasts, AM830 airs Angels On Deck (pregame programming starting 90 minutes prior to each game), the Angels Pregame Show (beginning 30 minutes prior to the game), and the Angels Postgame Show plus Angel Talk after every home game broadcast. AM830 is home to The Sports LODGE with Roger Lodge, Greeny and Bart & Hahn from ESPN

AM830 is also the Southern California home for the Anaheim Ducks, Las Vegas Raiders, UC Irvine Men's Basketball and many other live professional and college football, basketball and hockey games, plus breaking Angels news and many other interesting hours of local and network programming.

2022 RADIO AFFILIATES

CALL LETTER	RS FREQUENCY	LOCATION
KLAA	830 AM	Los Angeles/Orange County, CA
KSPN	710 AM	Los Angeles, CA
KLOA	1240 AM	Ridgecrest, CA
KXPS	1010 AM/102.7 FM	Palm Springs, CA
KMET	1490 AM	Riverside/Banning, CA
KTOX	1340 AM	Needles, CA
KSPF	1200 AM/100.9 FM	Cathedral City, CA
KGU	, 760 AM	Honolulu, HI
KAOI	1110 AM	Maui, HI

ALL-TIME ANGELS RADIO BROADCASTERS ENGLISH FLAGSHIP

1961 - Don Wells, Bob Kelley, Steve Bailey
(KMPC)
1962 - Don Wells, Steve Bailey,
Buddy Blattner (KMPC)
1963 - Don Wells, Buddy Blattner (KMPC)
1964 - Don Wells, Buddy Blattner (KMPC)
1965 - Don Wells, Buddy Blattner (KMPC)
1966 - Don Wells, Buddy Blattner (KMPC)
1967 - Don Wells, Buddy Blattner (KMPC)
1968 - Don Wells, Buddy Blattner (KMPC)
1969 - Dick Enberg, Don Wells (KMPC)
1970 - Dick Enberg, Don Wells,
Dave Niehaus (KMPC)
1971 - Dick Enberg, Don Wells,
Dave Niehaus (KMPC)
1972 - Dick Enberg, Don Wells,
Dave Niehaus (KMPC)

1973 - Dick Enberg, Don Drysdale, Dave Niehaus (KMPC) 1974 - Dick Enberg, Don Drysdale,

Dave Niehaus (KMPC) 1975 - Dick Enberg, Don Drysdale, Dave Niehaus (KMPC) 1976 - Dick Enberg, Don Drysdale, Dave Niehaus (KMPC)

1984 - Bob Starr, Al Conin, Ron Fairly (KMPC) 1985 - Dick Enberg, Al Conin, Ron Fairly (KMPC) 1986 - Al Conin, Ron Fairly (KMPC) 1987 - Al Conin, Ken Brett (KMPC) 1988 - Al Conin, Ken Brett (KMPC) 1989 - Al Conin, Ken Brett (KMPC) 1990 - Al Conin, Ken Brett (KMPC) 1991 - Al Conin, Bob Jamison, Paul Olden (KMPC) 2009 - Rory Markas, Terry Smith, 1992 - Al Conin, Bob Jamison, Paul Olden (KMPC) 1993 - Bob Starr, Billy Sample (KMPC) 1994 - Bob Starr, Billy Sample (KMPC) 1995 - Bob Starr, Mario Impemba (KMPC) 1996 - Bob Starr, Mario Impemba (KMPC)

1977 - Dick Enberg, Don Drysdale,

1978 - Dick Enberg, Don Drysdale,

1981 - Bob Starr, Don Drysdale,

Ron Fairly (KMPC)

Ron Fairly (KMPC)

1983 - Bob Starr, Al Conin,

1979 - Don Drysdale, Al Wisk (KMPC)

1982 - Bob Starr, Ron Fairly (KMPC)

1980 - Bob Starr, Steve Shannon (KMPC)

Al Wisk (KMPC)

Al Wisk (KMPC)

1997 - Bob Starr, Mario Impemba (KTZN) 1998 - Mario Impemba, Brian Barnhart (KRLA) 1999 - Mario Impemba, Brian Barnhart (KLAC) 2012- Terry Smith, Jose Mota 2000 - Mario Impemba, Daron Sutton (KLAC) 2001 - Mario Impemba, Daron Sutton (KLAC) 2013- Terry Smith, Mark Langston 2002 - Rory Markas, Terry Smith (KLAC) 2003 - Rory Markas, Terry Smith (ESPN Radio) 2004 - Rory Markas, Terry Smith (ESPN Radio) 2005 - Rory Markas, Terry Smith (ESPN Radio) 2006 - Rory Markas, Terry Smith

(ESPN Radio)
2007 - Rory Markas, Terry Smith
(ESPN Radio) Steve Physioc, Rex Hudler (AM 830 KLAA)

Steve Physioc, Rex Hudler (AM 830 KLAA) 2010 - Terry Smith, Jose Mota (AM 830 KLAA)

2011- Terry Smith, Jose Mota (AM 830 KLAA)

(AM 830 KLAA) (AM 830 KLAA) 2014- Terry Smith, Mark Langston (AM 830 KLAA)

2015- Terry Smith, Mark Langston (AM 830 KLAA) 2016- Terry Smith, Mark Langston

(AM 830 KLAA) 2017- Terry Smith, Mark Langston (AM 830 KLAA)

2018- Terry Smith, Mark Langston (AM 830 KLAA) 2019- Terry Smith, Mark Langston

(AM 830 KLAA) 2020- Terry Smith, Mark Langston (AM 830 KLAA)

2021- Terry Smith, Mark Langston (AM 830 KLAA)

2022- Terry Smith, Mark Langston (AM 830 KLAA)









MATT VASGERSIAN

TELEVISION PLAY BY PLAY

Matt Vasgersian returns to the television booth as the play-by-play voice of the Angels for 2022. In addition to the Angels broadcasts, Matt maintains a national profile with the MLB Network Showcase including play-by-play in the Division Series in October. During the 2021 season, he also announced two games for the "MLB Game of the Week Live on YouTube" on April 22 (Angels at Houston) and June 17th (Angels vs. Detroit) with Mark Gubicza.

The veteran broadcaster has called various regular season and playoff baseball telecasts for Fox Sports, including the Saturday "Game of the Week from 2014-17 and was the play-by-play voice of ESPN's Sunday Night Baseball for four seasons.

He was the voice of the San Diego Padres for seven seasons, and prior to that held the same role with the Milwaukee Brewers for five seasons. Matt called baseball and softball, among other events, for NBC Sports during the 2004 Summer Olympics, his first of five Summer/Winter Olympic assignments with NBC.

In addition to his play-by-play career, Vasgersian is widely known for his 16-year run as the voice of the *MLB*: *The Show* video games from 2006-2021.

Vasgersian was the first host hired with launch of MLB Network in 2009. His continuing position with MLB includes various programming such as "Hot Stove" and "MLB Tonight," roles for which in 2015 he was nominated for a National Sports Emmy.

Between 2005-2008, Vasgersian handled weekly NFL play-by-play with Fox Sports, and called College Football with their BCS Bowl Package for three seasons. Close to home, Matt served as lead play-by-play announcer with NBC's coverage of the XFL in 2001, and close to home was micside for USC Basketball on Fox Sports West between 2004-06.

Vasgersian began his baseball broadcasting career with the Huntington Cubs in the Appalachian League in 1991, before moving up to the Adv.-A High Desert Mavericks (San Diego), El Paso Diablos (Milwaukee), Syracuse Chiefs (Toronto) and Triple-A Tucson Toros (Houston).

A California native, Vasgersian is a graduate of the University of Southern California and was an actor in his childhood, appearing on several television shows and films. Vasgersian and his wife, Kimberly, reside in New Jersey with their three children.







MARK GUBICZA

Former Major League Baseball veteran Mark Gubicza is entering his 21st year with Bally Sports West (previously FOX Sports West). This season will mark his 16th year of providing color commentary for Angels broadcasts. Gubicza will also continue as an analyst for the Angels' pre- and post- game shows, "Angels Live", which he has done for the past 17 seasons.

During the 2021 season, announced two games for the "MLB Game of the Week Live on YouTube" on April 22 (Angels at Houston) and June 17th (Angels vs. Detroit) with Matt Vasgersian.

Gubicza previously co-hosted the FS Baseball Report, which aired nationally on Fox Sports, previewing future matchups and breaking down current standings in the league. In 2004, Gubicza provided analysis for Minnesota Twins games from Los Angeles. He made his first television appearance as an analyst for FSN in April 2000 on Baseball Today and the National Sports Report. He also hosted the Southern California Baseball Report on AM570 for three years.

In his professional baseball career, Gubicza spent 14 seasons in the Major Leagues. Drafted in 1981, he went on to spend 13 seasons with the Kansas City Royals, winning a World Championship in 1985 and 20 games in 1988. In both 1988 and 1989, he was named to the AL All-Star team. He finished his career with the Angels in 1997. To honor his many accomplishments on the field, he was named to the Kansas City Royals Hall of Fame as well as the Pennsylvania Hall of Fame in 2006. He was also named to the Missouri Sports Hall of Fame, class of 2010.

Gubicza and his wife. Lisa, live in Chatsworth, Calif. and have three children. Nicolette. Chad and Ashlev.





PATRICK O'NEAI

TELEVISION PLAY BY PLAY

Patrick O'Neal joins the Angels booth as a television play-by-play broadcaster for the 2022 season.

O'Neal, a longtime fixture in Southern California sports for over 20 years, will enter his ninth season covering the Angels on Bally Sports West. In 2021, he called nine Angels games alongside Mark Gubicza and hosted the pre- and postgame shows that originate live from Angel Stadium to provide sports fans with in-depth coverage of

the game.

In addition to his network baseball assignments, O'Neal also covers the Los Angeles Kings for Bally Sports West. He has worked the sidelines for NFL games on FOX and also provided NFL and College Football game breaks in 2013 and 2014.

Prior to joining FOX Sports West and the "Southern California Sports Report" team in 2005, O'Neal served as the host of the national FOX Sports Network shows, "Totally Football" and "Ultimate Fantasy Football Show." In 2005, the FOX network tabbed O'Neal as host of their "FOX Saturday Baseball" studio show for consecutive weeks, as well as the field reporter for the National League Championship Series.

O'Neal joined FOX Sports in 2000 when he was hired by FOX Sports Radio to serve as their "National Update" anchor which led him to various roles within the FOX group such as the anchor for "Headline News Service" on FOX Sports West, hosting "NCAA on Campus," "FOX Sports One" and as a sideline reporter for the Mercedes-Benz Cup for FOX Sports Net, and the Women's Acura Classic for FOX Sports.

Throughout his career, O'Neal has been recognized with six LA Area Emmy Award nominations for Outstanding Sports Reporting, taking home wins in 2018 and 2006. In 2018, O'Neal was also named by the SoCal Sports Broadcasters Association as the Top Pre- and Postgame Host, an award he has won five times. He attended the University of La Verne in Southern California, where he studied communications and journalism. He currently lives in Los Angeles with his wife, Summer, and is the proud father of two daughters, Veronica and Sophia.

ANGELS.COM





TERRY SMITH

RADIO PLAY BY PLAY

Terry Smith enters his 21st season on the Angels flagship radio station. The 2022 season marks his 13th season as the Angels lead play-by-play announcer. His 21 seasons in the booth make Smith the longest tenured broadcaster (radio or TV) in club history.

Smith joined the Angels in 2002 after serving as the radio voice of the New York Yankees Triple-A affiliate Columbus Clippers for 19 seasons. From 1983-97, Smith also served as Sports Director on WBNS AM in Columbus, Ohio and was simply known as "The Voice" serving as playby-play announcer for the Ohio State University Football and Basketball Radio Network from

1986-97. Smith was recognized three times by the Ohio Associated Press for his sportscasts and WBNS AM was named the Outstanding Sports Operation in Ohio six times by the Associated Press.

Smith started his baseball broadcasting career in 1978, calling games for the Jacksonville Suns and later called games for the Memphis Chicks from 1981-82. At Memphis, Smith also worked as the Sports Director on WHBQ AM, anchoring sports on the morning and afternoon drive shows.

The Philadelphia native attended Temple University, where he played collegiate club hockey, as well as Jones College in Jacksonville, Fla. which has produced the likes of actors Joe Piscapo and Jay Thomas. In February 2002, Smith made his on-screen debut as a broadcaster in the baseball movie A Little Inside, which aired on HBO and Showtime. He assists in Angels Community Relations with appearances and has served as Honorary Chair of the Orange County Learning for Life's Exploring program. Smith and his wife, Sonia, have one son Jordan and a daughter-in-law Natalia. The Smiths reside in Queen Creek, AZ.



MARK LANGSTON

RADIO COLOR ANALYST

Mark Langston enters his tenth full season on the Angels broadcast team after joining Terry Smith on the air as an analyst on a part-time basis during the 2012 regular season. During the 2019 season, Langston announced two games for the "MLB Game of the Week Live on YouTube" on July 29th (Angels vs Detroit) and September 10th (Angels vs Cleveland).

Langston pitched 16 seasons at the Major League level, including eight with the Angels. He was originally drafted by Seattle in the 1981 draft and pitched for the Mariners (1984-89) and Montreal Expos (1989) before joining the Angels prior to the 1990 season. On Apr. 11, 1990 Langston and

Mike Witt combined to pitch the eighth no-hitter in Angels history and the first combined no-hitter in club history. He pitched to an 88-74 record with a 3.97 ERA in his eight seasons with the Angels before finishing his career with the San Diego Padres (1998) and Cleveland Indians (1999). A four-time All-Star, Langston also won seven Gold Glove Awards, including five straight from 1991-95 with the Angels.

After retiring, Langston became the head baseball coach at Orange Lutheran High School where he guided the Lancers to a playoff berth in 2002. In Nov. 2018, Langston was inducted into the San Jose Sports Hall of Fame.

A native of San Diego, Langston resides in Laguna Beach with his wife, Michelle. The couple has two daughters, Katie and Gabrielle.







JOSÉ TOLENTINO

SPANISH RADIO BROADCASTER

José Tolentino will return as the Angels Spanish radio broadcaster in 2022 on KWKW. He has also worked as a television broadcaster for Fox Deportes, Fox Sports International, DirecTV and ESPN and has covered multiple World Series in addition to calling Caribbean Series and Little League World Series games.

Prior to announcing, Tolentino played 15 seasons professionally after being drafted by the Oakland Athletics in the seventh round of the 1983 First-Year Player

Draft out of the University of Texas. He was a member of the Longhorns 1983 College World Series championship team and was a nominee for the Golden Spikes Award, which is presented annually to the college baseball player of the year. His Longhorns teammates that season included Roger Clemens, Calvin Schiraldi and Bruce Ruffin. Tolentino made his Major League debut with the Houston Astros on July 28, 1991.

A native of Mexico City, Tolentino had the honor of managing Team Mexico at the 2007 Pan-American Games in Rio de Janeiro, Brazil and at the 2008 Summer Olympics in Beijing, China. He also served as bench coach for Mexico's World Baseball Classic teams in 2006 and 2009.

In 1999, he founded the José Tolentino Professional School of Baseball which teaches young athletes baseball fundamentals as well as the mental and psychological aspects of the game. He was honored in 2000 with the Orange County United Way Hispanic Influential Sports and Entertainment Award.

Tolentino and his family reside in Mission Viejo, California.

KWKW ESPN Deportes (1330 AM) is in its 15th year as the Spanish-language play-by-play home of the Los Angeles Angels.

In 1941, at the beginning of World War II, the Federal Communications Commission awarded KWKW its license to broadcast and inform the Hispanic population of Los Angeles the news about the war. This took place from the basement of a hotel on Colorado Street in Pasadena. At a later date KWKW moved to 800 Sierra Madre Villa in Pasadena, where many of today's famous announcers began their careers in Spanish radio.



In 1962 Lotus Communications Corporation bought KWKW. Since that time Howard Kalmenson, owner and founder of Lotus Communications, has been able to acquire 24 radio stations which broadcast in English and Spanish as well as Lotus Hispanic Reps, a National Rep firm with offices across the country. All this was possible because of KWKW.

In January 1989, when KWKW switched from 1300 to 1330 on the AM dial, the broadcast coverage area more than doubled. KWKW is one of the leading Spanish language radio stations in the United States. An excellent signal, popular personalities, outstanding news, sports and in-depth public service and community involvement guarantee KWKW's long-term success in the dominant Mexican and Latino communities of Los Angeles.

UNDER THE HALO THE NAME. LOGO AND COLORS

The Los Angeles Angels baseball team was created in 1960 as an expansion franchise, and played their first game in 1961. Named "Angels" for the English translation and nickname ("The City of Angels") of the city, the club remained in Los Angeles from 1961-65, before moving to Anaheim in 1966. The organization officially became the California Angels in Sept. 1965 to coincide with a uniform change the following season, and has remained in Anaheim since the move in 1966. On Nov. 19, 1996, the California Angels were renamed the Anaheim Angels in a press conference held at Anaheim Stadium to also announce a uniform change. On Jan. 3. 2005, the team announced its official name to be the Los Angeles Angels of Anaheim. The inclusion of Los Angeles reflects the original expansion name and returns the Angels as Major League Baseball's American League representative in the Greater Los Angeles territory. The team is now known as the Los Angeles Angels.

On Jan. 9, 2002, the Angels unveiled their new official team colors and logos featuring red as the dominant color for the first time in club history. The announcement represented the seventh uniform change in franchise history. The look to the Angels logo and uniforms captures the tradition of Angels baseball and a contemporary "back to basics" flare. The logo features the signature halo surrounding the 'A,' while the uniforms are reminiscent of decades past.

The Angels selected red, dark red, navy and silver as their colors. The red and navy that have been the team's official colors since the inaugural season have been maintained. The official Angels logo consists of the block letter 'A' in red, including dark red shading along the outside of the left side, inside the right side and bottom of the cross of the 'A.' A silver halo circles the top of the 'A,' filled with navy. The same navy outlines the 'A' as well as the halo.

Both home and road uniforms follow the traditional look of jerseys past. The club wears red belts, red stirrups and red shoes. Helmets are similar in color and logo to the home and road cap. Large numerals in red outlined in blue and silver with the players last name in red outlined in blue and silver will appear on the back of all jerseys. A smaller number in red outlined in blue and silver appears below the script on the left side of all jerseys, except for the Spring Training jersey.

The Angels' home uniforms include a red cap and bill, official club logo and red button. Jersey is button down, white in color, with red piping around neck and arms. Red ANGELS script appears on front, with silver halo circling top of the 'A'. Script is outlined in blue and silver. Pants are white with red piping down each leg.

The Angels' road uniforms include a red cap and bill, official club logo and red button. Jersey is button down, gray in color, with red piping around neck and sleeves. Red ANGELS appears on front, with silver halo circling top of the 'A'. Script is outlined in blue and silver. Pants are gray with red piping down each leg.

The Angels' alternate uniform used for home or road games includes a red cap and bill, official club logo and red button. Jersey is button down, red in color, with silver piping around neck and arms. Red ANGELS script will appear on front, with silver halo circling top of 'A'. Script is outlined in blue and silver.





HOME UNIFORM



ROAD UNIFORM



ALTERNATE UNIFORM



SPRING TRAINING UNIFORM

UNDER THE HALO COMMUNITY





The Angels are proud to support many local charitable organizations and community groups throughout Orange County and the Greater Los Angeles region. Through the combined efforts of the Angels and the Angels Baseball Foundation, the team has been able to impact many people in our community, specifically children, with life-changing opportunities for them to thrive. Among the Angels' notable beneficiaries are the Angels RBI Program, the Boys & Girls Clubs of Orange County, Anaheim Family YMCA, the AVID Program and Southern California Little Leagues.

The Angels have served more than 5,000 organizations, providing them with positive experiences and resources, as well as allowing children to

experience the remarkable game of baseball during each regular season. For more information, please visit www.angels.com/community

ANGELS BASEBALL FOUNDATION:

The Angels Baseball Foundation was established in 2004 under Arte and Carole Moreno. Together with the Los Angeles Angels, the two organizations have contributed more than \$24 million in value toward local causes. Each year, the Angels Baseball Foundation rewards community organizations with grants to benefit the individual needs, and to support programs that impact our youths. The Foundation focuses on improving education, healthcare, arts and sciences, as well community related youth programs throughout the region.



Angels Baseball Foundation Gala

In 2019, the Angels hosted the third Angels Baseball Foundation Gala at Pelican Hill Golf Club in Newport Coast. The Gala included a casino night and provided the opportunity to be joined by a current Angels player or an alumni for dinner. Additionally, attendees had the opportunity to bid on a variety of items including memorabilia and experiences during a silent and live auction. All proceeds from the Gala benefited the Foundation.

Due to the pandemic, the Angels Baseball Foundation did not host a gala during the 2020 and 2021 seasons

Angels 5K & Fun Run presented by Lexus

The Foundation's 12th Annual 5K & Fun Run is scheduled during the summer months of the season. Last year, over 2,000 Angels fans participated in the 5K race on the newly designed course route. Participants earn a commemorative shirt and medal to honor the occasion while also receiving the opportunity to pick up goodies and resources at the Race Expo. The 2021 event raised over \$100,000 for the Angels Baseball Foundation. The twelfth annual event is scheduled to take place on July 30, 2022 before the Angels host the Texas Rangers.





UNDER THE HALO COMMUNITY

Bank of America Challenger Classic

In years past, the Angels Baseball Foundation has teamed up with Bank of America to host the Bank of America Orange County Little League® Challenger Classic. At each of these events, more than 600 children, most of whom are living with physical and mental challenges, have received the chance to play baseball on the field at Angel Stadium with the help from Angels players, coaches and alumni. The 2019 classic included the "Friday Night Lights" for the first time, in which older Challenger players participated in



an on-field clinic at the stadium. In addition, the 2019 event hosted the third annual Fall Festival Resource Fair to share potential resources with participants and their families.

***Due to the pandemic, the Angels Baseball Foundation did not host this event during the 2020 and 2021 seasons

Angels Canned Food Drive

During the holiday season, the Angels hosts a Canned Food Drive to benefit Second Harvest Food Bank of Orange County. Donors are given an opportunity to step up to the plate at Angel Stadium to take a swing for the fences, shag a ball in the outfield or test their pitching skills with a radar gun in the bullpens. Over 500 people participated in this event in 2019.



Angels Baseball Foundation Children's Holiday Party

Each year the Angels Baseball Foundation aims to make the holiday season brighter for nearly 300 underprivileged kids by hosting a Holiday Party for non-profit organizations in the Southern California area. The 2021 event was held at Angel Stadium where kids were able to walk through a winter wonderland in the ballpark. Children in attendance received Angels shirts, promotional items, holiday crafts, and played games at the stadium. At the end of the night, each child received a toy from Santa, a pair of pajamas, a ticket to the drive-thru Magic of Lights event and warm holiday wishes from the Angels.

Adopt-A-School

In 2022, the Angels will select their 14th class of adopted elementary schools for the Adopt-A-School program. As a part of the Adopt-A-School program, each student receives an Angels gift and each school will be given an allotment of tickets to be used in their school incentive programs. Each year, Angels Baseball Foundation presents each elementary school with a \$2,000 grant to go toward the education program of their choice. Additionally in 2022, the Angels are hosting an Art Contest during Black History Month to help students learn more about baseball's history and the Negro Leagues.

Angels AVID 8th Grade Standout Award

The Angels 8th Grade AVID Scholarship was founded in 2006 by the Angels Baseball Foundation in conjunction with the Orange County Department of Education and non-profic organization Advancement Via Individual Determination (AVID). A total of 94 outstanding students in Orange County have been awarded \$4,000-\$10,000 as a onetime lump-sum college scholarship. Funds are held for the scholars in a trust until they graduate from high school and are accepted into an accredited university. As part of the program, the Angels Baseball Foundation has also donated laptops to over 350 nominees in Orange County for their exceptional achievements.



UNDER THE HALO COMMUNITY



Angels Scholars

Over the last seven years, the Angels Baseball Foundation has awarded four-year scholarships to 103 exceptional high school seniors from the Orange County and Los Angeles area. The Angels College Scholarship funds are applied to tuition, room & board, textbooks, and more. Scholars are selected based on merit, leadership, strong academic performance,



financial need, and the desire to achieve a higher education. Funding is awarded for a maximum of four years, with the expectation that a bachelor's degree will be obtained during this period. The Angels Baseball Foundation takes the time to assess the individual needs of each student once other scholarships and grants have been applied. The Foundation strives to empower students to overcome adversity and develop skills that allow them to achieve their career and long-term goals.

Angels Youth Baseball/Softball and the Angels RBI League



The Angels Baseball Foundation, the Boys & Girls Clubs of Orange County and Major League Baseball partner together to create the Angels Reviving Baseball in Inner Cities (RBI) League. This free youth program, offered to Orange County Boys & Girls Club members, provides an opportunity for 8-to-18-year-olds to play baseball or softball as they learn important life skills. The Angels RBI League concentrates on fundamentals and teamwork, while stressing the importance of citizenship and academics off the field.

Participants are provided with catcher's gear, bats, balls and helmets. The RBI League athletes also have an opportunity to attend the Angels RBI Clinic, a special baseball and softball clinic in the outfield of Angel Stadium.

**In addition, the Angels annually host Angels Youth Clinics that are open to the public in the outfield at Angel Stadium or local park facilities. These events benefit the Angels RBI program as the goal is to teach not only the proper fundamentals of the game of baseball and softball, but also the enjoyment that participating in the game can provide. These include events such as the JR42 and Clemente Clinics to celebrate the work done by these baseball legends.

In 2022, the Angels will also be participating in Play Ball Weekend (June 10-12, 2022) by hosting an all day clinic for over 1,000 kids in Southern California.

***Youth clinics and camps will be available based upon local COVID-19 guidelines due to the pandemic.

Back-2-School Event

In August 2021, the Angels Baseball Foundation hosted a Back-2-School Event at Angel Stadium. Over 800 children attended the event in which each student received Angels t-shirts, hoodies, new shoes and school supplies to get them ready for the upcoming school year. Additionally, Rainbow Sandals provided new flip flops for evey child in attendance.





UNDER THE HALO COMMUNITY

Mystery Grab Bag

The "Mystery Grab Bag" is a unique event that benefits the Angels Baseball Foundation. Fans can purchase a mystery ball that is autographed by an Angels player. Angels players wives and girlfriends attend the event to meet and take photo with fans as well. Funds raised from the initiative benefit the Angels Baseball Foundation and non-profit organizations supported by our Angels Wives and Families.

Making Wishes Come True

The Make-A-Wish Foundation and the Angels have joined forces to help grant the wishes of children with life-threatening medical conditions. Throughout the season, the Angels are pleased to have Wish Kids and their families as guests to enjoy an experience that uses baseball to provide an opportunity for these children and their families to remove themselves from the difficult journey they are facing.



Going to Bat Against Breast Cancer

The Angels annually join Major League Baseball and Susan G. Komen for the Cure on Mother's Day to raise awareness and funding for the fight against breast cancer. Players, coaches and umpires throughout the league support the cause by wearing pink wristbands and pink ribbons on their uniforms. Many players also choose to play with special pink bats on Mother's Day and the Angels celebrate a survivor on the field during the pre-game ceremony.

Father's Day Home Run Challenge

The Angels and Major League Baseball are committed to the fight against prostate cancer. 2022 will mark the 23rd year of the Home Run Challenge to raise money for the cure of prostate cancer and will take place on Father's Day weekend with events scheduled at stadiums across the nation.

Hospital Visits

Throughout the season, Angels players and their significant others make visits to children's hospitals in the community to lift the spirits of the patients and their families. The players and coaches make special appearances to distribute Angels items, sign autographs and spend time with the children and their families.

During the pandemic, the Angels have continued their commitment by organizing Zoom calls with the children's hospitals to host Q&A sessions and play games with the patients.

Strike Force Visits

The Angels Strike Force is an interactive group that contributes to fan experience at Angels Baseball home games. In addition to their game day presence, members of the Angels Strike Force helps with Angels community efforts by making special appearances at various events. Some of these appearances include Angels RBI, Angels Baseball Foundation events, Read Across America, library visits, hospital visits and Adopt-A-School assemblies.



Furthermore, the Angels work together with numerous community partners including: The Leukemia & Lymphoma Society, Rally Readers, Read Across America, and Pitch Hit and Run. The Angels Wives have also taken an active role in the community throughout the season by contributing their time and efforts toward numerous charitable organizations. Many of the players and wives organize their own events as well to benefit both the Angels Baseball Foundation and causes personal to them.

UNDER THE HALO COMMUNITY



GET INVOLVED WITH THE ANGELS AND THE ANGELS BASEBALL FOUNDATION:



Personalized Bricks

Imagine walking up to one of the most beautiful ballparks in the country with family, friends or co-workers. Now imagine looking down and seeing your name or message on a brick paved into the giant diamond at the Home Plate entrance. Fans can purchase a brick, inscribe their name or a message on it and become a permanent fixture of Angel Stadium. All proceeds from the bricks go directly to the Angels Baseball Foundation.

Visit angels.com/bricks for more information.

Scoreboard Messages

The Angels post birthday, anniversary, congratulations, welcome, and in remembrance of messages during games on the Angel Stadium scoreboards. With a donation per message, fans have the opportunity to share their messages with all those in attendance. All donations go to the Angels Baseball Foundation. Visit angels.com/scoreboard for more information.

Stadium Tours

The "Behind-The-Scenes" tour of Angel Stadium is both an enjoyable and educational experience. Attendees are invited to view areas that are normally restricted to the public. The complete tour includes a visit to the press box, visitor's clubhouse, bullpen, dugout and Angel Stadium's suites. Tours of the stadium are available year round and all donations support the Angels Baseball Foundation. Visit angels.com/tours for more information.

Angels Online Donations

The Angels are happy to help numerous charitable organizations in Southern California that are dedicated to making a difference in our community. To help support these organizations, the Angels regularly donate various autographed items to be used for fundraising auctions. Through the Community Ticket Program, the Angels also distribute thousands of free tickets to non-profits in our region. To request a donation from the Angels please visit angels.com/donations.

ANGELS BASEBALL FOUNDATION

The Angels Baseball Foundation, together with the Los Angeles Angels, are responsible for the distribution of over \$24 million since its inception in 2004. The Foundation is comprised of President Dennis Kuhl, Vice President Nicole Moreno, Arte & Carole Moreno, Bobby Grich, Mark Merhab and Secretary and Treasurer Molly Jolly.



ANGELS.COM



MAJOR LEAGUE BASEBALL **2022 IMPORTANT DATES CALENDAR**

JANUARY

Beginning of the 2021 - 2022 International Signing Period

MARCH

- Ratification of new Collective Bargaining Agreement Transaction Freeze Lifted The voluntary date on which all players on a Major League roster may be invited
- to Spring Training workouts

First date Clubs may ask for waivers

- First date players maybe placed on the 60-day Injured List
- First date weekend waivers will be processed; continues through end of season
- Mandatory date all players must report to report to Spring Training First date Clubs may ask waivers on selected Rule 5 or draft-excluded players
- First date to renew Major League contracts (through March 23)
- Anticipated start of spring training games among Major League Clubs First date Clubs may assign draft-excluded players
- 21 Opening of the 2022 - 2023 International Player Registration Period
- Salary arbitration exchange date
- Last date to renew Major League contracts
- 26 Last date to request UR Waivers to owe 30 days' termination pay (before 2 pm ET)
- UR Waivers requested today thru 4/4, Club will owe player 45 days' termination pay
- Last date to assign an injured player to a Minor League club, if applicable Last date a XX(B) player signed to a Minor League UPC qualifies for opt-outs

APRIL

- XX(B) player may require release if not agreement to add to 26-man roste
- The earliest date that a Club may backdate a placement on the 7-day Injured List
- The earliest date that a Club may backdate a placement on the 10-day Injured List Last date to request UR Waivers to owe 45 days' termination pay (before 2 pm ET)
- Official opening of 2022 Season rosters reduced to 28 by 12:00 pm ET Noon
- First date 7-day Injured List players may be reinstated, if applicable
- First date 10-day Injured List players may be reinstated, if applicable
- First date optioned position players (or pitchers, if applicable) may be recalled
- First date 15-day Injured List players may be reinstated, if applicable
- First date optioned pitchers may be recalled, if applicable

ΜΔΥ

- XX(B) player may require release if not added to Active roster
- Rosters reduced to 26 / 13 pitchers by 12:00 pm ET Noon Pitchers now placed on 15-day Injured List and if optioned, require 15 days before a recall Begin counting optional assignments toward limit of 5
- Earliest date Clubs may re-sign Major League players they released after August 31, 2021

JUNE

- XX(B) player may require release if not added to 26-man roster
- First date that players on the 60-day Injured List may be reinstated, if permissible
- 14-20 MLB Draft Combine
- First date Clubs may trade a XX(B) player without his consent

JULY

- Start of the Closed Period First-Year Player Draft
- 17-19 Rule 4 Draft, Los Angeles, CA
- All-Start Game Dodger Stadium, Los Angeles, CA

AUGUST

- Signing deadline for Rule 4 drafted players 5:00 pm ET
- Trade Deadline 6:00 pm ET
- Last date to select player to avoid draft-excluded status
- Unconditional Release waivers must be requested by 2:00 pm ET to avoid May 15, 2023 signing restriction
- Post-season eligibility lists are established at 11:59 pm ET

SFPTFMRFR

- Active Major League player limit increased from 26 to 28 and 14 pitchers
- Players optioned today through end of season accrue MLS while optioned
- Last date to trade any Minor League UPC until end of championship season

OCTOBER

- Last weekend date waivers will be processed until next spring training
- Last day of the 2022 championship season
- All players on optional assignment must be recalled All players on the 7-day, 10-day and 15-day Injured Lists must be reinstated Minor League UPC's may now be traded between Major League Clubs Injured players now may be assigned to the Minor Leagues until November 15,
- Article XX(D) Free Agency period, 48 hours following last game for post-season teams

TBD DATES (Based on the end of the World Series)

1st Day After Eligible XX(B) players become free agents (start of the Quiet Period) First date players may be traded between Major League Clubs

4th Day After Last date to request waivers on draft-excluded players until next spring

5th Day After Last date to outright potential Minor League free agent without Major League contract, if applicable

Last date for former Club to tender qualifying offer to XX(B) players, if applicable

Domestic Minor League Player Limit Increases to 190 Player Minor Legaue players become free agents at 5:00 pm ET, if applicable End of the Quiet Period (XX(B) player can negotiate and sign with any Club)

NOVEMBER

- Deadline for the 2022-2023 International Player Registration Period
- Last date to ask Outright Waivers on an injured player, if permissible
- Last date to outright an injured player to the Minor Leagues, if applicable XX(B) players decide to accept qualifying offer from former Club by 4:00 pm ET, if applicable
- Reserve lists for all Major and Minor League levels filed by 6:00 pm ET
- Tender deadline
- 30 Last date to request outright waivers to assign player prior to Rule 5 Draft

DECEMBER

- Release of the 2022 2023 Registered Players List
- Last date to outright a player prior to the Rule 5 Draft Major League Rule 5 Draft - Winter Meetings, San Diego, CA
- End of 2021 2022 International Signing Period

MANAGER & COACHES







JOE MADDON

BORN: FEB. 8, 1954 BIRTHPLACE: WEST HAZLETON, PA APPOINTED: OCT. 16, 2019



OPENING DAY AGE: 68 RESIDES: MESA, AZ

MANAGERIAL OVERVIEW

◆ 2022 marks 33rd season with the Angels and third since returning as manager prior to 2020...Named the 18th manager in franchise history Oct. 16, 2019, replacing Brad Ausmus...Owns a 1,355-1,187 (.533) managerial record with eight postseason berths, two pennants (2008 and 2016) and one World Series title (2016)...1,355 wins rank fourth by active managers trailing only Tony La Russa (2,821), Dusty Baker (1,987) and Terry Francona (1,782)...Named Manager of the Year on three different occasions, earning the honors with Tampa Bay in 2008 and 2011 and in 2015 with the Cubs...Is one of only three managers in Major League history to go to the postseason at least eight times and not play in the Majors: Joe McCarthy (nine times) and Jim Leyland (eight times)...Posted a 471-339 (.581) record with four postseason appearances (2015-18) with the Cubs, culminating in a World Series championship in 2016, the franchise's first title in 108 years...471 wins rank fifth all-time in Cubs franchise history...Became the first Cubs manager to lead the Club to four straight postseason appearances...Tabbed as the fourth manager in

COACHING HISTORY

Angels Manager
 Chicago Cubs Manager
 Chicago Cubs Manager
 Rampa Bay Rays Manager
 Angels Bench Coach*
 Major League First Base Coach
 Angels Major League Bullpen Coach
 Angels Minor League Roving Hitting Instructor
 Angels Minor League Manager

* Interim Manager in 1996 & 1999

Tampa Bay Rays history after taking over for Lou Piniella prior to the 2006 season...During nine-year tutelage, the Rays (2006-14) went 754-705 (.517) and made four trips to the playoffs (2008, 2010, 2011, 2013)...His 754 wins are most in Rays history...Led the franchise to their first ever postseason appearance in 2008 and guided the Rays to a World Series appearance against the Philadelphia Phillies...Following the season, would receive the first of three Manager of the Year honors...Spent the first 30 years of his professional baseball career playing and working in various capacities of the Angels organization...After playing four minor league seasons (1976-79) for the Halos organization, would move into a scouting and coaching role for the Halos...From 1981-86, managed at three different levels of the Club's farm system and then transitioned to be the franchise's roving hitting instructor from 1987-93...In 1994, after starting the year as the Club's player development manager, was named the Angels' bullpen coach in May...Elevated to first base coach on manager Marcel Lachemann's staff in 1995...Served as bench coach for most of the final 10 years (1996-2005) of his Angels career, including six seasons (2000-05) under Mike Scioscia...Additionally, made two stints as interim manager for the Halos in 1996 and 1999, posting a 27-24 record (.529).

MANAGERIAL YEARLY SUMMARY

2021

- Halos finished with a 77-85 (.475) record during second season as manager...Finished 18 games back of the Houston Astros.
- Club used a franchise-record 64 different players, surpassing the previous mark of 60 set in 2018.
- Recorded 1,300th managerial win May 26th vs. Texas to become the 34th manager all-time to reach the mark.

2020

- ◆ In first season back with the Angels, team posted a 24-36 (.433) record...Finished 10 games behind Oakland for the division title.
- Club remained in playoff contention until the final series of the season... Finished three games behind Houston for the final playoff berth

2019

- ◆ In final season with the Cubs, team posted a 84-78 (.519) record...Team finished in third place in the A.L. Central (-7).
- ◆ Logged 1,200th win as a manager June 3rd vs. the Angels...Was the 44th manager ever to reach the 1,200-win mark.

2010

In fourth season with Chicago, Club finished the season with a 95-68 (.583) record, finishing just one game back of Milwaukee for the division title...Marked fourth straight 90-win season and ninth time in managerial career...Won the top Wild Card spot for the N.L.. Marked fourth consecutive trip to the postseason for the Cubs...Team would fall 2-1 in the N.L. Wild Card game at Wrigley Field vs. the Rockies.

2022 LOS ANGELES ANGELS



2017

- Compiled a 92-70 (.568) record in third season as manager of the Cubs, capturing the division title for the second consecutive season (+6.0)...Defeated the Washington Nationals in the NLDS in five games to advance to the NLCS...Fell to the Dodgers 4-1 to miss their second consecutive trip to the World Series.
- Recorded 1000th managerial victory May 16th.

2016

- Went 103-58 (.640) en route to capturing Chicago's first championship in 108 years...Snapped the longest championship drought
 in North American sports history...103 regular season wins in 2016 were the franchise's most since 1910 when the club went
 104-50.
- Captured the first division title since 2008...Defeated San Francisco in the NLDS 3-1...Eliminated the Dodgers four games to two
 in the NLCS...Marked organization's first N.L. pennant since 1945...Defeated the Cleveland Indians in World Series...Won dramatic
 Game 7 at Progressive Field.

2015

- ◆ In 2015, guided the Cubs to 97 regular season wins and a trip to the NLCS...The 97 victories set the franchise mark for most wins in a manager's first year with Chicago, surpassing Jim Frey's 96 wins in 1984...Named the N.L. Manager of the Year.
- Club advanced to the N.L. Wild Card Game and defeated the Pittsburgh Pirates...Took the NLDS in four games (3-1) over the St. Louis Cardinals..Lost to the Mets if four games of the NLCS...Marked first trip to the NLCS for the Cubs in 12 years.

2014

During final season at the helm of Tampa Bay, team posted a 77-85 record (.475), good for fourth place in the A.L. East (-19)...Club
missed the postseason for just the third time in previous seven seasons.

2013

Tallied fourth straight 90 win season and fifth overall during his eighth season with the Rays...Club finished second in the A.L. East (-5.5)...Rays advanced to the postseason for the third time in previous four years...Club defeated the Cleveland Indians in the Wild Card Game...Fell to division rival Boston 3-1 in the ALDS.

2012

 Guided the Rays to a 90-72 (.556) record, his second consecutive and third ever 90-win campaign...Club finished in third place in the division (-5) and three games back of the Orioles and Rangers for the Wild Card Game.

2011

- Rays posted a 91-71 (.562) record, good for a second place finish in the division (-6)...Honored with second career A.L. Manager of the Year award...Captured the A.L. Wild Card and Club advanced to the postseason for the second straight season...Tampa Bay would fall to the Rangers in the four games (3-1) of the ALDS.
- Notched 500th career win Aug. 21 vs. Seattle.

2010

In fifth season managing the Rays, team posted 96-66 (.593) record and captured their second A.L. East title (+1) and second in previous three years...Rays would fall to the Rangers in the ALDS 3-2.

2009

 Saw Rays finish the season with a 84-78 (.519) record, finishing above .500 for the second straight year...Club finished third in the division.

2008

Guided the Rays to a franchise record 97 wins (.599), captured the organization's first A.L. East title (+2) and eventually advance to
the World Series...Tabbed as the A.L. Manager of the Year...Defeated the White Sox (3-1) in the ALDS...Defeated Boston in seven
games of the ALCS...Club was defeated by the Philadelphia Phillies in the World Series (4-1).

2007

In second season at the helm of Tampa, Club finished with a 66-96 (.407) record and a fifth place finish in the A.L. East (-30).

2006

 Left the Angels organization to become the fourth manager in Rays history, taking over for Lou Pinella...Club would finish the season with a 61-101 (.377), 36 games back of the New York Yankees.

PLAYING CAREER

Signed with the Angels as a minor league free agent catcher in 1975...Hit .267 (137/514) with 27 doubles, two triples, five home runs and 69 RBI across four minor league seasons...Played the 1976 season with Single-A Quad Cities, 1977 and 1978 in Single-A Salinas and the 1979 season with Single-A Santa Clara before shifting to a coaching role.

PERSONAL/MISC

- Joseph John Maddon...On Twitter: @MaddHalos...Married Jaye, Nov. 8, 2008...Has two children, Sarah and Joey.
- ◆ Is an avid cyclist...Bikes anywhere from 60 to 100 miles per week.
- Favorite sports team is the Arizona Cardinals.
- Created Thanksmas in 2006...The annual program has turned into a week-long event in which he and numerous volunteers serve
 meals and provide gifts to needy citizens throughout the Orange County and Tampa Bay areas.
- On May 12, 2009 was honored at the Pennsylvania State House of Representatives after they unanimously voted in favor of H.R. 303 highlighting Maddon's accomplishments on the baseball diamond and his continued ties to his hometown of Hazleton, Pa... Hazleton (population: 25,000) is located approximately 80 miles north of Philadelphia.







2022 LOS ANGELES ANGELS

- In December 2011, introduced his Hazleton Integration Project (HIP), created to help develop and maintain an atmosphere that will serve to unify the varied cultures of his Hazleton, PA hometown.
- ◆ In November 2012, received the Ted Williams Award from the Pediatric Cancer Foundation for making a difference in the community...The Tampa Bay Sports Commission in June of 2012 named him the Tampa Bay Area Philanthropic Player/ Coach of the Year.
- In June 2013, HIP opened its Hazleton Community One Center...Since its opening, more than 1,000 people (mostly children) from the Hazleton area signed up for a variety of classes and activities...The center features over 30 programs as diverse as basketball camps, archery lessons, arts and crafts, guitar instruction and family yoga ... Has worked closely with the Board of Directors of HIP to ensure the Center will be able to serve the needs of the economically disadvantaged.
- Received his honorary degree from Lafayette College (Easton, Pa.), September 2, 2010...Inducted into Lafayette's Hall of Fame in 2009...Played three years of varsity baseball and one season of freshman football...Initially recruited by Lafayette as a shortstop and pitcher but switched to catcher midway through his freshman season when he volunteered despite having never caught before.
- Family home growing up was above his father, Joe Sr.'s plumbing shop...Joe Sr. passed away in 2002, six months before the Angels won the World Series...Mother, Beanie, was a long-time waitress as the Third Base Dugout restaurant in Hazleton,

MADDON'S MANAGERIAL RECORD

Year	Club	League	Won	Lost	Pct.	Position
1981	Idaho Falls-R	Pioneer	27	43	.386	3rd (South Division)
1982	Salem-A	Northwest	34	36	.486	*1st (North Division)
1983	Salem-A	Northwest	31	39	.443	4th (North Division)
1984	Peoria-A	Midwest	66	73	.475	2nd (South Division)
1985	Midland-AA	Texas	59	77	.434	8th (West Division)
1986	Midland-AA	Texas	62	71	.466	6th (West Division)
1996	Angels	American	8	14	.364	Interim
1999	Angels	American	19	10	.655	Interim
2006	Tampa Bay	American	61	101	.377	5th (East Division)
2007	Tampa Bay	American	66	96	.407	5th (East Division)
2008	Tampa Bay	American	97	65	.599	*1st (East Division)
2009	Tampa Bay	American	84	78	.519	3rd (East Division)
2010	Tampa Bay	American	96	66	.593	*1st (East Division)
2011	Tampa Bay	American	91	71	.562	*2nd (East Division)
2012	Tampa Bay	American	90	72	.556	3rd (East Division)
2013	Tampa Bay	American	92	71	.564	*2nd (East Division)
2014	Tampa Bay	American	77	85	.475	4th (East Division)
2015	Chicago (N.L.)	National	97	65	.599	*3rd (Central Division)
2016	Chicago (N.L.)	National	103	58	.640	*1st (Central Division)
2017	Chicago (N.L.)	National	92	70	.568	*1st (Central Division)
2018	Chicago (N.L.)	National	95	68	.583	*2nd (Central Division)
2019	Chicago (N.L.)	National	84	78	.519	3rd (Central Division)
2020	Angels	American	26	34	.433	3rd (West Division)
2021	Angels	American	77	85	.475	3rd (West Division)
MAJOR LEAGUE TOTALS (18 seasons)			1,355	1,187	.533	

^{*}Indicates made playoffs



MADDON'S MANAGERIAL RECORD IN PLAYOFFS

Year	Club	Series	Won	Lost	Pct.
1982 —	IF vs. MED	Finals	2	0	1.000
2008 —	TB vs. CWS	ALDS	3	1	.750
	TB vs. BOS	ALCS	4	3	.571
	TB vs. PHI	WS	1	4	.200
2010 —	TB vs. TEX	ALDS	2	3	.400
2011 —	TB vs. TEX	ALDS	1	3	.250
2013 —	TB vs. CLE	ALWC	1	0	1.000
	TB vs. BOS	ALDS	1	3	.250
2015 —	CHC vs. PIT	NLWC	1	0	1.000
	CHC vs. STL	NLDS	3	1	.750
	CHC vs. NYM	NLCS	0	4	.000
2016 —	CHC vs. SF	NLDS	3	1	.750
	CHC vs. LAD	NLCS	4	2	.667
	CHC vs. CLE	WS	4	3	.571
2017 —	CHC vs. WAS	NLDS	3	2	.600
	CHC vs. LAD	NLCS	1	4	.200
2018 —	CHC vs. COL	NLWC	0	1	.000
Playoff '	Totals		34	35	.493

ANGELS MANAGERIAL RECORDS

Years	Manager	w	L	PCT	Years	Manager	W	L	PCT
1961-69	Rigney, Bill	625	707	.469	1989-91	Rader, Doug	232	216	.518
1969-71	Phillips, Lefty	222	225	.497	1991-94	Rodgers, Buck	140	173	.447
1972	Rice, Del	75	80	.484	1992	Wathan, John#	39	50	.438
1973-74	Winkles, Bob	109	127	.462	1992	Lachemann, Marcel#	3	1	.750
1974	Herzog, Whitey#	2	2	.500	1994	Knoop, Bobby#	1	1	.500
1974-76	Williams, Dick	147	194	.431	1994-96	Lachemann, Marcel	160	170	.485
1976-77	Sherry, Norm	76	71	.517	1996	McNamara, John#	10	18	.357
1977-78	Garcia, Dave	60	67	.472	1996	Maddon, Joe#	8	14	.364
1978-81	Fregosi, Jim	237	248	.489	1997-99	Terry Collins	214	235	.477
1981-82	Mauch, Gene	122	103	.542	1999	Maddon, Joe#	19	10	.655
1983-84	McNamara, John	151	173	.466	2000-18	Scioscia, Mike	1650	1428	.536
1985-87	Mauch, Gene	257	229	.529	2019	Ausmus, Brad	72	90	.444
1988	Rojas, Cookie	75	79	.487	2020-	Maddon, Joe	103	119	.464
1988	Stubing, Moose#	0	8	.000	# - Interim Ma	nager			







JASON BROWN

#93

BORN: MAY 22, 1974 OPENING DAY AGE: 47
BIRTHPLACE: LONG BEACH, CA RESIDES: PALOS VERDES, CA

APPOINTED: NOV. 6, 2019

COACHING HIGHLIGHTS

◆ 2022 marks Southern California native's third season with Angels as a bullpen catcher...Prior to joining Halos, spent prior two seasons (2018-19) as Yankees catching coach...In 2017, was New York's Major League Coaching Assistant and Bullpen Catcher...Made professional coaching debut as Bullpen and Catching Coach for Triple-A Scranton/Wilkes-Barre in 2015 and 2016...Was an assistant coach for Orleans Firebirds of the Cape Cod League from 2009-14...Returned to alma mater, USC, in 2012 as an assistant coach...Spent three seasons (2009-11) as a varsity assistant coach at Palos Verdes High School (40 miles from Angel Stadium).

PLAYING CAREER & MISC

◆ Signed by Dodgers as a non-drafted free agent in May 1997 and went on to play 12 minor league seasons (1997-08)...Saw action in Dodgers, Devil Rays, Marlins, Pirates, Expos and Yankees systems, reaching as high as Triple-A...Spent majority of playing time at catcher...Attended University of Southern California...Posted a career .311 average with the Trojans with 14 home runs and 77 RBI... Earned All-Pac 10 honorable mention as a senior in 1997...Was member of 1995 Trojans team that made its first trip to College World Series since 1978.

MINOR I FAGUE PLAYING RECORD

Years	AVG	G	AB	R	н	2B	3B	HR	RBI	ВВ	so	SB
12	.239	609	1899	200	454	105	6	44	240	152	509	2

STARTING POINT							
Notable Angels Starting Rotations (min. 100 G)							
CATEGORY	TOTAL	YEAR					
Lowest ERA	2.85	1964					
Most Strikeouts	855	1973					
Fewest Hits	662	1981					
Lowest BAA	.217	1972					
Opponent OPS	.614	1972					
WHIP	1.20	1968					
Innings Pitched	1,170	1973					
K/BB	2.73	2018					
K/9	8.75	2018					





TIM BUSS

BORN: AUG. 28, 1972 BIRTHPLACE: DODGEVILLE. WI APPOINTED: NOV. 6, 2019



OPENING DAY AGE: 49 RESIDES: CHANDLER, AZ

COACHING HIGHLIGHTS

◆ 2022 marks third season with the Angels and first as Coaching Assistant...Held the title of Quality Assurance Coach during the 2020 and 2021 seasons...Joined the Angels following 18 seasons (2001-19) as the Head Strength and Conditioning Coach for the Cubs...During his 18-year tenure, worked under Cubs managers Don Baylor, Dusty Baker, Mike Quade, Dale Sveum, Rick Renteria and Joe Maddon...Spent the 2000 season working in the Dodgers organization as Strength and Conditioning Coach for Single-A San Bernardino and the Club's' Instructional League team... Began his career in professional baseball in the 1998 and 1999 seasons with the Cubs spring and Instructional League camps as well as strength and conditioning coach at Triple-A lowa.

MISC

 Member of the National Strength and Conditioning Association and the International Fitness Professionals Association...Received his associate degree from Ellsworth Community College in Iowa Falls, IA and a bachelor's degree in physical education from Iowa Wesleyan College.

CATCHING UP ON ANGELS CATCHERS

Games Caught		Hits as a Catcher*		Home Runs as a Catch	er*	RBI as a Catcher*				
1. Bob Boone	961	1. Bob Boone	735	1. Mike Napoli	75	1. Bengie Molina	348			
2. Bob Rodgers	895	2. Bengie Molina	656	T2. Bengie Molina	61	2. Bob Boone	314			
3. Bengie Molina	685	3. Lance Parrish	320	Lance Parrish	61	Mike Napoli	197			
4. Jeff Mathis	411	Mike Napoli	307	4. Bob Boone	39	4. Lance Parrish	173			
5. Mike Napoli	406	5. Brian Downing	279	5. Chris lannetta	36	5. Chris Iannetta	139			
6. Lance Parrish	386	6. Chris lannetta	249	6. Jeff Mathis	26	6. Jeff Mathis	138			
7. Chris Iannetta	380	7. Jeff Mathis	231	7. Max Stassi	20	7. Brian Downing	124			
8. José Molina	348	8. José Molina	220	Brian Downing	20	T8. Jorge Fábregas	89			
9. Brian Downing	310	Jorge Fábregas	212	8. Martín Maldonado	19	José Molina	89			
10. Jorge Fábregas	309	10. Matt Walbeck	179	10. Hank Conger	16	10. Matt Walbeck	80			
Doubles as a Catcher*	Doubles as a Catcher*		Fielding Percentage (min. 200 G)		Caught Stealing Percentage		Catcher Pickoffs			
1. Bob Boone	115	1. Martín Maldonado	.997	1. Bob Boone	46.8	1. Bob Boone	31			
2. Bengie Molina	103	2. Chris lannetta	.996	2. José Molina	41.5	2. José Molina	15			
Mike Napoli	62	3. Bengie Molina	.994	3. Martín Maldonado	40.2	3. Jeff Mathis	14			
4. Chris Iannetta	52	4. Lance Parrish	.993	4. Lance Parrish	38.9	4. Chris lannetta	9			
5. José Molina	49	Jeff Torborg	.992	5. Ellie Rodriguez	38.5	Bengie Molina	5			
6. Jeff Mathis	48	6. Ellie Rodriguez	.991	6. Bengie Molina	36.3	T6. Martín Maldonado	4			
7. Brian Downing	45	7. José Molina	.990	7. Terry Humphrey	34.8	Ellie Rodriguez	4			
8. Lance Parrish	35	8. Brian Downing	.990	8. Andy Etchebarren	33.5	T8. Brian Downing	3			
9. Hank Conger	34	9. Matt Walbeck	.990	9. Greg Myers	32.4	Jorge Fábregas	3			
10. Martín Maldonado	33	10. Tom Satriano	.990	10. Matt Walbeck	31.9	Lance Parrish	3			
*Since 1974Data is co	*Since 1974Data is courtesy of STATS LLC									

ANGELS.COM





DOM CHITI

BORN: DEC. 10, 1958 BIRTHPLACE: INDEPENDENCE, MO APPOINTED: FEB. 17, 2021 #84

OPENING DAY AGE: 63 RESIDES: AUBURNDALE, FL

COACHING HIGHLIGHTS

◆ Enters his second season with Angels in 2022...Chiti has been involved in professional baseball since 1976 as a player, coach, scout and baseball operations official...He was named Interim Bullpen Coach prior to the start of the 2021 Spring Training after initially joining organization as a Special Assistant to the General Manager...Tabbed as the full time bullpen coach midway through the 2021 season... In 2021, Raisel Iglesias notched 34 saves, good for second in the American League and the most by a Halo reliver since Huston Street in 2015 (40 saves)...Iglesias was just the fifth Halo reliever to post a sub 2.60 ERA with at least 30 saves, joining Donnie Moore, Bryan Harvey, Troy Percival and Francisco Rodriguez...Prior to joining the Angels, he completed his third stint with Braves organization where he most recently served as Special Assistant, Scouting for 2020 season after working as Atlanta's Director of Pitching (2016-17) and Director of Player Development (2017-19)...He served as Orioles Bullpen Coach from 2014-16...In his second stint with Braves, he was a Special Assistant to General Manager Frank Wren from 2009-13... During a seven-year stretch with Rangers, he was Bullpen Coach (2006-08), Director of Player Development (2004-05), Major League Advance Scout (2004), and a Special Assistant (2002-03)...His first stint with Braves was as a Major League Advance Scout (1996-2001)...He also spent seven seasons with Indians organization; he was pitching coach for Triple-A Buffalo in 1995, Major League Advance Scout in 1994, Bullpen Coach from 1992-93 and was a minor league roving instructor from 1989-91...Chiti began his coaching career in Orioles organization as a minor league pitching coach (1982-88).

PLAYING CAREER & MISC

Played six minor league seasons in Braves (1976-80) and Orioles (1981) organizations after being selected by Atlanta in second round of 1976 Draft...Attended Raleigh-Egypt HS (Memphis, TN) and New River Community College (Dublin, VA) where he majored in accounting...Is the son of Harry Chiti, who played 10 Major League seasons as a catcher with Chicago Cubs (1950-52, '55-56), Kansas City Athletics (1958-60), Detroit Tigers (1960-61) and New York Mets (1962)...Dom and his wife, Jennifer, have two children, Morgan and John, and three stepchildren, Kira, Kassie and Krista.

MINOR LEAGUE PITCHING RECORD

Years	W-L	ERA	G	GS	CG	SHO	SV	IP	н	R	ER	ВВ	SO
- 6	30-42	4.13	115	87	20	2	4	567.0	583	326	260	249	240







MANNY DEL CAMPO

OPENING DAY AGE: 38

BORN: MAY 11, 1983 OPENING DAY AGE: 38
BIRTHPLACE: RIITO, MEXICO
APPOINTED: FEB. 1, 2019

COACHING HIGHLIGHTS

◆ 2022 marks seventh season in Angels organization and fourth with Major League staff as a bullpen catcher...Additionally, he also will serve as the Angels Spanish Interpreter for the 2022 season... From 2017-18, was hitting coach for Orem in the Pioneer League and also served as a defensive coach during 2016 season...In 2015, was a catching instructor for Águilas de Mexicali in Mexican League...Has also assisted coaching staff for Mexico's World Baseball Classic team.

PLAYING CAREER & MISC

 Played two seasons as a catcher in Diamondbacks organization (2004-05) after signing as a free agent in 2003...Also played professionally in Mexico from 2007-12...Attended Cibola HS in Yuma, AZ and St. Petersburg Junior College in Florida.

MINOR LEAGUE PLAYING RECORD

Years	AVG	G	AB	R	н	2B	3B	HR	RBI	BB	so	SB
2	.180	54	150	13	27	8	0	2	13	9	35	0
MEXICAN	LEAGUE	PLAYIN	NG RECO	ORD								
Years	AVG	G	AB	R	H	2B	3B	HR	RBI	BB	SO	SB
5	.246	144	313	19	77	9	2	4	36	22	60	2







MIKE GALLEGO

BORN: OCT. 31, 1960 Birthplace: Whittier, Ca Appointed: Dec. 3, 2018



OPENING DAY AGE: 61 RESIDES: SCOTTSDALE, AZ

COACHING HIGHLIGHTS

◆ 2022 represents seventh season with Angels organization and first as field coordinator following two seasons (2020-21) as Bench Coach (replacing Josh Paul)...Served as the Club's third base and Infield Coach in 2019... From 2016-18 was the Angels Director, Baseball Development...In 2009-15, served as Athletics third base coach, which included three trips to the postseason (2012, 2013 & 2014)... Joined the A's following nine seasons (2000-08) working in the Rockies organization... From 2005-08, served on the Rockies' Major League staff as third base and infield coach...



Under his tutelage, Colorado set a Major League record for fielding percentage with a mark of .989 in 2007... Troy Tulotwitzki led Major League shortstops with a .987 fielding percentage that year and Todd Helton topped all N.L. first basemen with a .999 fielding percentage...Spent majority of 2000-04 seasons as Colorado's roving infield coordinator...Joined Major League coaching briefly in 2002 before returning to minor league coaching ranks for the '03 and '04 seasons...Began coaching career as Red Sox minor league infield instructor in 1999.

PLAYING CAREER & MISC

- ◆ Played 13 Major League seasons with A's (1985-91, '95), Yankees (1992-94) and Cardinals (1996-97), compiling a .239 (700/2931) average with 111 doubles, 12 triples, 42 home runs and 282 RBI...Fashioned a .986 career fielding percentage at second base over 2,642 total chances...Played in four career postseasons, including trips to three straight World Series with Oakland (1988-90)...Was a member of 1989 World Series Champion A's... Returned to postseason with Cardinals in 1996...Originally drafted by Oakland in second round of 1981 First-Year Player Draft...Played collegiately at University of California, Los Angeles (UCLA) for three years before after prepping at St. Paul High School (Santa Fe Springs. CA 17 miles from Angel Stadium).
- ♦ He and wife, Caryn, have twin sons, Joe and Nicholas "Niko" and a daughter, Ali, and reside in Scottsdale, AZ... Son, Niko, also played college baseball at UCLA and played in 2010 College World Series Finals against South Carolina...Niko was selected by Diamondbacks in 27th round of 2010 First-Year Player Draft and went on to play five seasons of professional baseball...Uncle of Dodgers catcher Austin Barnes...Full name is Michael Anthony Gallego...Married to Caryn and has three children, Niko, Joe and Ali.

GALLEGO'S LIFFTIME PLAYING RECORD

CII E I IIIIE	LATING	INCOUND	•								
AVG	G	AB	R	н	2B	3B	HR	RBI	BB	SO	SB
.239	1111	2931	374	700	111	12	42	282	326	465	24
ERIES PLA	YING REC	ORD									
AVG	G	AB	R	H	2B	3B	HR	RBI	BB	SO	SB
.000	2	1	0	0	0	0	0	0	0	1	0
IAMPIONSH	IIP SERII	S PLAYII	NG RECO	RD							
AVG	G	AB	R	H	2B	3B	HR	RBI	BB	SO	SB
.213	19	47	6	10	2	0	0	3	2	9	0
RIES PLAYI	NG RECO	IRD									
AVG	G	AB	R	н	2B	3B	HR	RBI	BB	SO	SB
	.239 ERIES PLAY AVG .000 IAMPIONSH AVG .213 RIES PLAYI	AVG G .239 1111 ERIES PLAYING REC AVG G .000 2 IAMPIONSHIP SERIE AVG G .213 19 RIES PLAYING RECO	AVG G AB 239 1111 2931 ERIES PLAYING RECORD AVG G AB .000 2 1 IAMPIONSHIP SERIES PLAYING AVG G AB .213 19 47 RIES PLAYING RECORD	.239 1111 2931 374 ERIES PLAYING RECORD AVG G AB R .000 2 1 0 IAMPIONSHIP SERIES PLAYING RECO AVG G AB R .213 19 47 6 RIES PLAYING RECORD	AVG G AB R H .239 1111 2931 374 700 EERIES PLAYING RECORD AVG G AB R H .000 2 1 0 0 IAMPIONSHIP SERIES PLAYING RECORD AVG G AB R H .213 19 47 6 10 RIES PLAYING RECORD	AVG G AB R H 2B 239 1111 2931 374 700 111 EERIES PLAYING RECORD AVG G AB R H 2B .000 2 1 0 0 0 IAMPIONSHIP SERIES PLAYING RECORD AVG G AB R H 2B .213 19 47 6 10 2 RIES PLAYING RECORD	AVG G AB R H 2B 3B 239 1111 2931 374 700 111 12 EERIES PLAYING RECORD AVG G AB R H 2B 3B .000 2 1 0 0 0 0 IAMPIONSHIP SERIES PLAYING RECORD AVG G AB R H 2B 3B .213 19 47 6 10 2 0 RIES PLAYING RECORD	AVG G AB R H 2B 3B HR 239 1111 2931 374 700 111 12 42 EERIES PLAYING RECORD AVG G AB R H 2B 3B HR .000 2 1 0 0 0 0 0 0 IAMPIONSHIP SERIES PLAYING RECORD AVG G AB R H 2B 3B HR .213 19 47 6 10 2 0 0 RIES PLAYING RECORD	AVG G AB R H 2B 3B HR RBI 239 1111 2931 374 700 111 12 42 282 EERIES PLAYING RECORD AVG G AB R H 2B 3B HR RBI .000 2 1 0 0 0 0 0 0 0 IAMPIONSHIP SERIES PLAYING RECORD AVG G AB R H 2B 3B HR RBI .213 19 47 6 10 2 0 0 3 RIES PLAYING RECORD	AVG G AB R H 2B 3B HR RBI BB 239 1111 2931 374 700 111 12 42 282 326 EERIES PLAYING RECORD AVG G AB R H 2B 3B HR RBI BB .000 2 1 0 0 0 0 0 0 0 0 IAMPIONSHIP SERIES PLAYING RECORD AVG G AB R H 2B 3B HR RBI BB .213 19 47 6 10 2 0 0 3 2 RIES PLAYING RECORD	AVG G AB R H 2B 3B HR RBI BB SO 239 1111 2931 374 700 111 12 42 282 326 465 EERIES PLAYING RECORD AVG G AB R H 2B 3B HR RBI BB SO .000 2 1 0 0 0 0 0 0 0 1 IAMPIONSHIP SERIES PLAYING RECORD AVG G AB R H 2B 3B HR RBI BB SO .213 19 47 6 10 2 0 0 3 2 9 RIES PLAYING RECORD





BENJI GIL

BORN: OCT. 6, 1972 BIRTHPLACE: TIJUANA, MX APPOINTED: MARCH 13, 2022



OPENING DAY AGE: 49 RESIDES: KELLER. TX



COACHING HIGHLIGHTS

◆ Returns to the Angels organization in 2022, his first in a coaching role...Gil joins the organization following several years of managing in the Mexican Leagues...In March of 2021, named the first manger in franchise history of the newly minted Maricahis de Guadalajara...Named Manager of the Year after leading the Club to a league-best 46-17 record...Team fell to the Toros de Tijuana in the Championship Series (considered semifinals)...Also spent five seasons at the helm of the Tomateros de Culiacán (2014-15, 2017, 2019-21) in the Mexican Pacific League (Winter League), winning four league championships and amassing



a 171-157 (.521) record...Reached the semi finals of the Caribbean Series in both 2020 and 2021... Managed Team Mexico during the 2020 Olympics in Tokyo...Team went 0-3 during tournament play.


PLAYING CAREER & MISC

◆ Former first-round pick by Rangers in 1991 (19th overall) went on to play in parts of eight seasons with the Rangers (1993, 1995-97) and Angels (2000-03)...Enjoyed finest professional seasons with the Angels, where he combined to hit .257 (210/816) with 42 doubles, seven triples, 18 home runs, 91 RBI and 20 stolen bases across 337 games...Went 8-for-12 (.667) with a doubles, RBI and two runs scored during the 2002 championship run, including a 4-for-5 showing during the World Series...Also spent time in the minor leagues with the Indians, Rockies, Cubs, Tigers, Mariners and Mets...Following the 2005 season, played with the New Jersey Jackals of the Canadian-American Association and six seasons in Mexico where he won the 2007 Mexican League championship with the Sultanes de Monterrey.

MAJOR LEAGUE PLAYING RECORD

Years	AVG	G	AB	R	Н	2B	3B	HR	RBI	BB	SO	SB
8	.237	604	1610	158	381	75	12	32	171	102	448	24





BILL HASELMAN

BORN: MAY 25, 1966 BIRTHPLACE: LONG BRANCH, NJ APPOINTED: MARCH 13, 2022

OPENING DAY AGE: 55 RESIDES: NEWCASTLE, WA

COACHING HIGHLIGHTS

◆ Returns to the Angels organization in 2022 as Catching Coach after spending previous eight seasons (2014-21) in various roles with the Dodgers...For a full listing of coaching history, see chart to the right...In 2018, led Triple-A Oklahoma City to a 75-65 record and captured the division title...Dodgers advanced to the postseason but lost in first round...During 2016 campaign, led the OKC Dodgers to a division title before advancing to the Pacific Coast League championship...Club would drop the series in four games to El Paso (SD)...During first season as at the helm of Single-A Rancho Cucamonga in 2015, captured the California League title following a 78-62 regular season record... In the 2013 campaign, managed Single-A Inland

COACHING HISTORY

2022	Angels Catching Coach
2021	Triple-A Oklahoma City Bench Coach (LAD)
2019-20	Dodgers Player Development Managers Coordinator
2016-18	Triple-A Oklahoma City Manager
2015	Single-A Rancho Cucamonga Manager (LAD)
2014	Single-A Great Lakes Manager (LAD)
2012-13	Single-A Inland Empire Manager (LAA)
2010	Single-A Bakersfield Manager (TEX)
2006	Red Sox First Base Coach
2005	Red Sox Bullpen Coach
2004	Red Sox Interim First Base Coach

Empire to a postseason berth and captured the California League title...In 2012, joined the Angels organization as manager of Single-A Inland Empire...In 2010, rejoined coaching ranks after a threeyear stint away from professional baseball...From 2004-06, held various coaching positions at the Major League level with the Red Sox...Was named interim First Base Coach for Boston during their 2004 World Series championship.

PLAYING CAREER & MISC

 ◆ 13-year Major League vet, compiled a .259 (416/1,606) lifetime average with 47 home runs and 210 RBI with the Rangers, Mariners, Red Sox and Tigers primarily as a catcher...Selected 23rd overall in 1987 by the Texas Rangers out of UCLA where he was a dual-sport athlete, playing both baseball and football...Was the backup quarterback for the Bruins behind Troy Aikman...Was a walk on to the baseball team...Prepped at Saratoga High School (Saratoga, CA).

MAJOR LEAGUE PLAYING RECORD

Years	AVG	G	AB	R	н	2B	3B	HR	RBI	BB	so	SB
13	.259	589	1606	185	416	94	3	47	210	114	300	9

HASELMAN'S MANAGERIAL RECORD

Year	Club	League	Won	Lost	Pct.	Finish
2010	Bakersfield	California	67	73	.479	8th
2012	Inland Empire	California	66	74	471	8th
2013	Inland Empire	California	69	71	.493	5th*#
2014	Great Lakes	Midwest	66	73	.475	10th
2015	Rancho Cucamonga	California	78	62	.557	2nd*#
2016	Oklahoma City	Pacific Coast	81	60	.574	2nd*
2017	Oklahoma Citý	Pacific Coast	72	69	.511	6th
2018	Oklahoma Citý	Pacific Coast	75	65	.536	4th*
MINOR	EAGUE TOTALS (8 seaso	ns)	574	547	.512	

MINOR LEAGUE TOTALS (8 seasons)

* Advanced to Postseason

Won League Title





JOHN MALLEE

BORN: MAY 5, 1969 Birthplace: Chicago, IL Appointed: Nov. 6, 2019



OPENING DAY AGE: 52 RESIDES: SCHEREVILLE, IN

COACHING HIGHLIGHTS

◆ 2022 represents third season with Angels as assistant hitting coach after serving parts of previous two seasons (2018-19) as Phillies hitting coach...Saw several Halos make offensive strides in second season with the Club including, Shohei Ohtani (.257/.372/.592) and Jared Walsh (.277/.340/.509)...In first season with the Halos (2020), Club finished the year ranking second in the A.L. with a .332 OBP and record the third-fewest strikeouts in the junior circuit with 490...During 2019, saw Rhys Hoskins' walk total go from 87 in 2018 to a league-leading 116 in 2019...In first year as hitting coach, Phillies batters increased their home runs from 174 to 186 and drew 88 more walks on the season...From 2015-17 served on Joe Maddon's staff as Cubs hitting coach...During 2016 World Series run, Cubs hitters ranked second in Majors in OBP (.343) and third in runs scored (808)...Under his tutelage, saw Kris Bryant win the 2015 N.L. Rookie of the Year and 2016 N.L. MVP Award, while Anthony Rizzo and Jake Arrieta won Silver Slugger Awards...Before joining the Cubs, was hitting coach for Astros in 2013 and 2014 and the hitting coach for the Marlins in 2010 and 2011...From 2002-10, served as minor league hitting coordinator for Marlins before being named interim Major League hitting coach for Florida in 2010...In 2001, was the minor league hitting coach for Triple-A Ottawa (Expos)...Began coaching career in Brewers organization as hitting coach for Single-A Beloit (1996-97 & 1999), Single-A Stockton (1998) and Double-A Huntsville (2000).

PLAYING CAREER & MISC

Selected by Phillies in 12th round of 1991 First-Year Player Draft...Played two season of minor league ball with Rookie-Level Martinsville and Single-A Spartanburg...Combined to hit .208 (68/327) with 10 doubles, three triples and 28 RBI across 115 minor league games...Attended Chicago State University and the University of Illinois at Chicago, majoring in Kinesiology...With UIC, earned All-League and All-Tournament honors in both 1990 and 1991...Married Candy Wiedeman (Mar. 11, 1995) and has two children, John III and Austin.

MINOR LEAGUE PLAYING RECORD


Years	AVG	G	AB	R	Н	2B	3B	HR	RBI	ВВ	SO	SB
2	.208	115	327	49	68	10	3	0	28	45	74	8

Number of walk-offs	Season	Players
14	1985	Boone, Schofield, Beniquez, Jones, Jackson, Jones, DeCinces, Beniquez, Boone, Downing, DeCinces, Boone, Downing, Carew
13	1972	Spencer, Rivers, Stanton, Oliver, McMullen, Llenas, Alomar, Cardenas, Oliver, Llenas, Berry, Cardenas, Stephenson
12	1967	Fregosi, Rodgers, Reichardt, Fregosi, Rodgers, Mincher, Skowron, Hall, Morton, Rodgers, Reichardt, Reichardt,
12	1990	Bichette, Parrish, Ray, Joyner, Parrish, Winfield, Downing, Ray, Winfield, Parrish, Anderson, White
12	1989	Ray, Parrish, Joyner, Armas, Joyner, Joyner, Davis, Joyner, Washington, Downing, Joyner, Joyner
12	1971	Repoz, McMullen, Gonzalez, O'Brien, Cowan, McMullen, Berry, McMullen, Spencer, Parker, Fregosi
12	1997	Salmon, DiSarcina, Erstad, Edmonds, Edmonds, Anderson, DiSarcina, Hollins, Phillips, Salmon, Anderson, Salmon

 $\ensuremath{^{*}}$ Club record for career walk off hits as an Angel is 11 by Tim Salmon







DAMON MASHORE

APPOINTED: MAR. 18, 2022

BORN: OCT. 31, 1969 **OPENING DAY AGE: 52 BIRTHPLACE: PONCE. PR RESIDES: EAGLE. ID**

COACHING HIGHLIGHTS

 Former Angels outfielder and minor league coach enters his first season on Major League staff and eighth in Angels organization as a coach...Was Angels Minor League Hitting Coordinator from 2019-21...During 2017 and 2018 campaigns, was the Rangers minor league baserunning coordinator...Worked in Dodgers organization from 2012-16, as the organization's roving hitting instructor (2015-16) and baserunning coordinator (2012-14)... Coached for Angels organization from 2008-11 in various capacities...Served as interim manager for Single-A Inland Empire in 2011 replacing Tom Gamboa...Was the Inland Empire hitting coach from 2009-11 after holding the same role with



Single-A Cedar Rapids in 2008...Made managerial debut with D-backs Single-A affiliate Missoula in 2007... Club finished with a 26-50 record...Began coaching career with Arizona, working as a hitting coach with Single-A High Desert in 2003, Double-A El Paso in 2004 and Single-A Lancaster in 2005 and 2006.

PLAYING CAREER & MISC

◆ A former ninth round draft pick by the Oakland A's in 1991, went on to play three big league seasons with the A's (1996-97) and Angels (1998), batting a combined .249 (120/482) with 23 doubles, three triples, eight home runs and 41 RBI...Resides in Eagle, ID and has two children Tevis and Dalton...Brother Justin was the assistant hitting coach for the Rangers in 2018...Father Clyde played in 241 big league games with the Reds and Expos from 1969-73.

MAJOR LEAGUE PLAYING RECORD

Years	AVG	G	AB	R	н	2B	3B	HR	RBI	ВВ	so	SB
3	.249	185	482	88	120	23	3	8	41	75	135	10

LONGEST HOME RUNS HIT AT ANGEL STADIUM SINCE 2015

Player	Date	Distance (ft.)
Joey Gallo	Sept. 17, 2017	490
Mike Trout	May 18, 2019	473
Mike Trout	July 12, 2019	471
Shohei Ohtani	June 8, 2021	470
Carlos Correa	Sept. 12, 2015	469
Jonathan Schoop	May 23, 2019	467
Mike Trout	April 6, 2021	464
Shohei Ohtani	July 27, 2021	463
C.J. Cron	July 19, 2017	461
Carlos Correa	Sept. 6, 2020	461
		Courtesy of MLB Statcast





RAY MONTGOMERY

#81

BORN: AUG. 8, 1969 BIRTHPLACE: BRONXVILLE, NY APPOINTED: JAN. 6, 2022 OPENING DAY AGE: 52 RESIDES: SIMSBURY, CT

COACHING HIGHLIGHTS


◆ 2022 represents second season in the Angels organization and first as bench coach (replacing Mike Gallego who was reassigned on the Major League coaching staff)...Served as the Club's Director, Player Personnel in 2021...2022 marks first season in a coaching role...Spent six seasons (2015-20) with the Milwaukee Brewers, his second stint with the organization...Held title of Vice President and Special Assistant to the General Manager...Served as lead evaluator across the entire spectrum of baseball operations, including professional, international and amateur scouting...From 2011-14, was the Arizona Diamondbacks Director of Scouting...Originally joined the Brewers organization in 2002 as an area scout until he was named Milwaukee's Midwest region crosschecker (2007-10).

PLAYING CAREER & MISC

• Veteran of 12 professional seasons (1990-21) which included parts of three Major League campaigns with the Astros (1996-98)...Originally selected in the 13th round by Houston in the 1990 Draft...Former outfielder also also played in the Pirates (1999-2000) and Mets (2001) organizations...Was a First-Team All-American at Fordham University in 1990...Inducted into the university's Hall of Fame in 1999...He and wife, Daniela, have two children: Jack and Emma.

MAJOR LEAGUE PLAYING RECORD

Years	AVG	G	AB	R	н	2B	3B	HR	RBI	BB	SO	SB
3	.241	47	87	14	21	5	1	1	8	6	23	0









PHIL NEVIN

BORN: JAN. 19, 1971 BIRTHPLACE: FULLERTON, CA APPOINTED: JAN. 6, 2022



OPENING DAY AGE: 51 RESIDES: POWAY, CA

COACHING HIGHLIGHTS

◆ Embarks on first season as Angels third base coach following appointment on Jan. 6, 2022...Joined Joe Maddon's staff following four seasons (2018-21) as the Yankees third base coach...In 2017, made Major League coaching debut as the third base coach for the San Francisco Giants...Added to the Detroit Tigers coaching staff during the 2011 postseason run...Spent seven seasons (2010-16) as a minor league manager in the Tigers (Double-A in 2010 and Triple-A in 2011-13) and Diamondbacks (Triple-A in 2014-16), compiling a 481-525 (.478) record...In 2014, during first season at the helm of Triple-A Reno, led the Club to an 81-63 clip and a trip to the PCL Championship...Club eventually lost series to Omaha... Entered coaching ranks in 2009 after being named manager of the Orange County Flyers in the independent Golden Baseball League.



PLAYING CAREER & MISC

Played in 12 Major League seasons, posting a .270 (1131/4188) with 209 doubles, 208 home runs and 743 RBI in 1,217 games with the Astros (1995), Tigers (1995-97), Angels (1998), Padres (1999-

05), Rangers (2005-06), Cubs (2006) and Twins (2006)...Tabbed as a National League All-Star in 2001 with San Diego, a season where he finished with a .306 average, a .976 OPS and posted career bests in home runs (41), RBI (126), runs (97) and walks (71)...Appeared in one postseason game in 2006 with the Twins...Went 0-for-3 as the Twins DH...Originally drafted first overall by the Astros in 1992.

- Grew up in Orange County, CA attending El Dorado HS (less than eight miles from Angel Stadium) and Cal State Fullerton University (less than six miles from Angel Stadium)...Played football and baseball at Cal State Fullerton...Winner of the 1992 Golden Spokes Award and received National Player of the Year honors by Baseball America.
- Son Tyler made Major League debut with Baltimore this season (did not play against the Yankees)...Tyler
 was originally drafted by the Rockies in the first round in 2015 from Poway HS.

MAJOR LEAGUE PLAYING RECORD

Years	AVG	G	AB	R	Н	2B	3B	HR	RBI	BB	SO	SB
12	.270	1217	2928	584	1131	158	209	208	743	449 1	1019	18

NEVIN'S MANAGERIAL RECORD

Year	Club	League	Won	Lost	Pct.	Finish
2010	Erie	Eastern	66	76	.465	6th
2011	Toledo	International	67	77	.465	4th
2012	Toledo	International	60	84	.417	3rd
2013	Toledo	International	61	83	.424	4th
2014	Reno	Pacific Coast	81	63	.563	1st
2015	Reno	Pacific Coast	70	74	.468	3rd
2016	Reno	Pacific Coast	76	68	.528	2nd
MINOR	LEAGUE TOTALS (7 seasons)	481	525	.478	



JEREMY REED

BORN: JUNE 15, 1981 OPENING DAY AGE: 40 BIRTHPLACE: SAN DIMAS, CA RESIDES: PHOENIX, AZ

APPOINTED: DEC. 3, 2018



COACHING HIGHLIGHTS

◆ Embarks on fourth season as Angels hitting coach following appointment on Dec. 3, 2018 (replacing Eric Hinske)...Durin 2021, saw Jared Walsh (.277/.340/.509) named to his first All-Star team and Shohei Ohtani (.257/.372/.592) win the organization's sixth MVP award...In 2020, Angels hitters ranked second in the A.L. in OBP (.332), third in walks (239), third in total bases (892), fourth in runs scored, fourth in RBI, fourth in exit velocity (88.7 MPH) and boasted the second-lowest strikeout rate (21.2%)...In 2019, saw Halos hit 220 home runs, the second-most in franchise history behind only the 2000 Angels (236)...Halos offense also improved over 2018 numbers in hits, runs, home runs, RBI, walks, team average, OBP and slugging while the team's overall strikeout totals fell...Promoted after serving as the organization's minor league hitting coordinator in 2017 and 2018...Worked extensively with several current Angels Major Leaguers during tenure...Prior to joining Angels, was minor league hitting coordinator from 2014-16 for Brewers.

PLAYING CAREER & MISC

Played in parts of eight seasons at Major League level for Mariners (2004-08), Mets (2009), Blue Jays (2010) and Brewers (2011)...Posted a career .252 (315/1250) average with 141 runs scored, 67 doubles, 12 triples, 12 home runs and 110 RBI in 483 games...Was originally drafted by Chicago White Sox in second round of the 2002 First-Year Player Draft...Traded by White Sox to the Mariners in 2004 with Mike Morse and Miguel Olivo in exchange for Ben Davis and Freddy Garcia...Was part of a three-team trade Dec. 11, 2008 between Mariners, Mets and Indians which also involved former Angels Luis Valbuena, Jason Vargas and Joe Smith... Played for USA Summer National Team in 2001 and 2002...Played collegiately at Long Beach State University (17 miles from Angel Stadium)...Was college teammates with Jered Weaver...Prepped at Bonita High School (La Verne, CA - 26 miles from Angel Stadium)...Married Lilyanna, during 2020-21 offseason.

MAJOR LEAGUE PLAYING RECORD

Years	AVG	G	AB	R	н	2B	3B	HR	RBI	BB	SO	SB
8	.252	483	1250	141	315	67	12	12	110	100	196	20







PAUL SORRENTO

BORN: NOV. 17, 1965 Birthplace: Somerville, Ma Appointed: Dec. 3, 2018 #87

OPENING DAY AGE: 55 RESIDES: BELLEVUE, WA

COACHING HIGHLIGHTS

◆ Enters 11th season with Angels in 2022 and fourth as hitting instructor (2019-22)...Appointed to current position Dec. 3, 2018... Spent previous three years (2016-18) as Angels assistant hitting coach...During 2021 campaign, Angels offense put 37.1% of swings in play, good for fourth in the American League...In 2020, Halo hitters ranked fourth in the junior circuit in runs scored (294) and fourth in WOBA (.324) In 2020, Halo hitters ranked fourth in the junior circuit in runs scored (294) and fourth in WOBA (.324)... In 2019, saw Mike Trout win his third career MVP award after posting career highs in home runs and slugging percentage...2018 saw Angels improve team OPS 14 points compared to 2017 (.712 OPS/.726 OPS)...In 2017, Martín Maldonado improved batting average by over 20 points and Andrelton Simmons improved home runs (14 HR/4 HR) and RBI (69 RBI/44 RBI) compared to 2016



marks...2016 saw several Angels batters hit above their career averages including Kole Calhoun, Yunel Escobar and Mike Trout...Held the title of Minor League Hitting Coordinator for the Club from 2013-15... Assisted Dave Hansen with hitting coach duties during 2014 campaign while Don Baylor recovered from a broken thigh bone...Held first professional coaching role in 2012 as hitting coach for Adv.-A Inland Empire.

PLAYING CAREER & MISC

Played 11 big league seasons with Minnesota (1989-91), Cleveland (1992-95), Seattle (1996-97) and Tampa Bay (1998-99), compiling a .257 (876/3412) career average with 176 doubles, five triples, 166 home runs and 565 RBI...Tallied three straight 20+ home run seasons from 1995-97, including a career-best 31 in 1997 with Seattle...Played in postseason three different times, including two trips to World Series...Was member of 1991 World Series champion Minnesota Twins...Played in opening game at Camden Yards, Apr. 6, 1992 and logged first hit in ballpark's history...Signed with Tampa Bay Devil Rays during their inaugural season in 1998...With his Opening Day start, became first designated hitter in franchise history...Originally drafted by Angels in fourth round of the 1986 First-Year Player Draft...Traded the following season to Twins along with two other players for Kevin Trudeau and Bert Blyleven...Has a son named Ashton.

MAJOR LEAGUE PLAYING RECORD

Years	AVG	G	AB	R	н	2B	3B	HR	RBI	BB	SO	SB
11	.257	1093	3412	454	876	176	5	166	565	426	844	8





MATT WISE

BORN: NOV. 18, 1975 BIRTHPLACE: MONTCLAIR, CA APPOINTED: NOV. 6, 2019



OPENING DAY AGE: 45 RESIDES: CHANDLER, AZ

COACHING HIGHLIGHTS

◆ 2022 represents 17th season in Angels organization, 11th in a coaching capacity and second as pitching coach...Was originally tabbed as the bullpen coach for the 2021 season before being named interim pitching coach prior to Spring Training...Named full-time pitching coach in May...In 2021, saw the Club utilize 40 different pitchers...On the mound, Shohei Ohtani posted his best pitching statistics as a major leaguer, going 9-2 with a 3.18 ERA and 156 strikeouts...Served as the Bullpen Coach in 2020...Spent the 2018 and 2019 as Club's minor league pitching coordinator...In 2017, was minor league pitching program coordinator, 2016 was the Rookie-Level AZL Angels' Pitching Coach (also held this position in 2012-13)...Spent 2014-15 campaigns as Pitching Coach for Adv.-A Inland Empire.

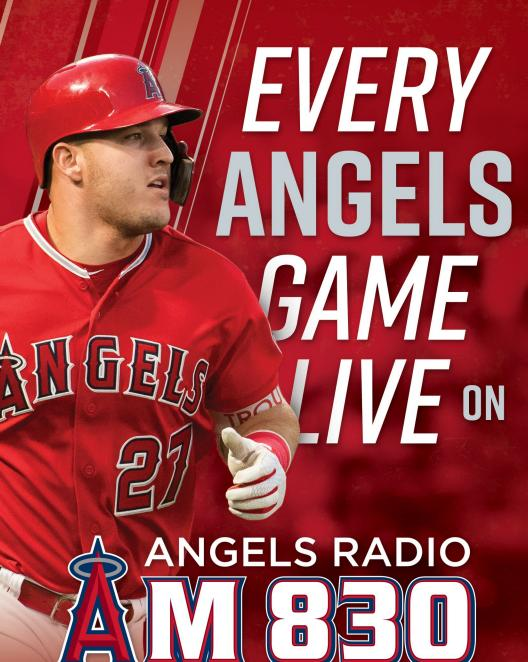
PLAYING CAREER & MISC

◆ Former sixth-round draft pick by Angels in 1997, went on to play eight season of professional baseball for Angels (1997-02), Brewers (2004-07) and Mets (2008)...Made Major League debut for Halos Aug. 2, 2000 vs. Tigers...Went on to pitch in 209 career games at big league level, amassing a career 17-22 record with a 4.23 ERA (317 IP - 149 ER)...Was a part of 2002 Angels World Series team...Enjoyed finest season in 2005 with Milwaukee, appearing in 49 games as a relief pitcher and posting a career-best 3.36 ERA (64.1 IP - 24 ER) with a 0.96 WHIP...Prepped at Bonita High School (La Verne, CA) - same high school as Jeremy Reed (did not attend at same time) - located just under 30 miles from Angel Stadium... Played collegiate ball at Pepperdine University (Malibu, CA) and Cal State Fullerton...Married to Amy, and has four children: Ashley, Hayden, Brady and Luke.

MAJOR LEAGUE PITCHING RECORD

Years	W-L	ERA	G	GS	CG	SHO	SV	IP	Н	R	ER	BB	SO
8	17-22	4.23	209	18	0	0	2	317.0	298	164	149	106	244

WHAT A RELIE	F	
Notable Angels Bullpens		
<u>CATEGORY</u>	TOTAL	<u>YEAR</u>
Lowest ERA	2.67	1971
Most Strikeouts	764	2019
Fewest Hits	282	1972
Lowest BAA	.219	2002
Opponent OPS	.619	1971
WHIP	1.20	2002
Saves	66	2008
Save Percentage	84.8%	1969
К/9	9.51	2017



FOLLOW US:







@angelsradioklaa











JO ADELL

BORN: APRIL 8, 1999 BIRTHPLACE: SHELBY, NC MLB SERVICE: 1 YEAR, 44 DAYS **OPENING DAY AGE: 22**

RESIDES: PROSPECT, KY

ACQUIRED: SELECTED IN FIRST ROUND (10TH OVERALL)

OF 2017 FIRST-YEAR PLAYER DRAFT

SIGNED THRU: 2022; UNDER CLUB CONTROL; 1/3 OPTIONS USED

HEIGHT: 6-3 WEIGHT: 215 BATS: R THROWS: R

ADELL'S LIFETIME PLAYING RECORD

Year Club	AVG	G	AB	R	Н	2B	3B	HR	RBI	SH	SF	НВР	ВВ	IBB	so	SB	CS	GDP	SLG	OBP	E
2017— Angels (AZL)	.288	31	118	18	34	6	6	4	21	1	1	2	10	1	32	5	0	0	.542	.351	-
Orem	.376	18	85	25	32	5	2	1	9	0	0	1	4	0	17	3	2	3	.518	.411	-
2018 — Burlington	.326	25	95	23	31	7	1	6	29	0	1	1	11	0	26	4	1	5	.611	.398	2
Inland Empire	.290	57	238	47	69	19	3	12	42	0	2	6	15	0	63	9	2	2	.546	.345	3
Mobile	.238	17	63	14	16	6	0	2	6	0	0	2	6	0	22	2	0	0	.429	.324	1
2019— Inland Empire	.280	6	25	4	7	1	0	2	5	0	0	1	1	0	10	0	0	0	.560	.333	1
Mobile	.308	43	159	28	49	15	0	8	23	0	1	3	19	0	41	6	0	7	.553	.390	4
Salt Lake	.264	27	121	22	32	11	0	0	8	0	0	0	10	0	43	1	0	0	.355	.321	1
2020— LAA	.161	38	124	9	20	4	0	3	7	0	0	1	7	0	55	0	1	3	.266	.212	3
2021 — Salt Lake	.289	73	311	57	90	17	4	23	69	0	2	4	22	0	99	8	2	5	.592	.342	3
LAA	.246	35	130	17	32	5	2	4	26	1	0	1	8	0	32	2	1	3	.408	.295	0
MAJOR TOTALS	.205	73	254	26	52	9	2	7	33	1	0	2	15	0	87	2	2	6	.339	.255	3
MINOR TOTALS	.295	297	1215	237	359	87	16	58	212	1	7	20	98	1	353	38	7	22	.537	.356	15

2021 SEASON

- ♦ In sophomore season with the Angels, improved in nearly every offensive category including hits, runs, average, doubles, triples, home runs, RBI, walks and runs scored...Cut strikeout rate from 41.7% in 2020 to 22.9% in 2021...Did not commit an error in 84 chances...Improved UZR in right field from -3.5 to 1.3...Recalled by the Angels Aug. 2nd...Placed on the IL with a left abdominal strain Sept. 15 and missed the remainder of the season.
- Began the season at the Alternate Training Site before being assigned to Triple-A in May...In 73 games with Salt Lake, slashed .289/.342/.592 with 23 home runs and 69 RBI...At the time of his promotion to the Majors, led all of minor league baseball in RBI and ranked second in extra-base hits (44) and total bases (184)...The 23 home ranked second in Triple-A.



NOTABLE MINOR LEAGUE AWARDS AND HONORS

- 2021 Milb Organizational All-Star
- 2019 MiLB Organizational All-Star...Angels Organizational Player of the Month for June...MLB Futures Game Selection...Participated in the Arizona Fall League...Arizona Fall League Player of the Week (Oct. 6)...Arizona Fall League Rising Stars Game
- 2018 MiLB Organizational All-Star...MLB Futures Game Selection...Baseball America Minor League All-Star... MiLB.com Cal Player of the Month (June)...California League Player of the Week (June 17)... California League Player of the Week (May 20)
- ◆ 2017 MiLB Organizational All-Star

CAREER TRANSACTIONS

◆ June 12, 2017...Selected by the Angels in the first round (10th overall) of the First-Year Player Draft.



PERSONAL/MISC

- ◆ Jordon 'Jo' Scott Adell (Uh-DEL)...On Instagram: @adell7..Signed by Angels scout John Burden.
- Hosts annual 'Jo Adell Turkey Drive' providing Thanksgiving dinners to those in need and annual 'Jo Adell Baseball Camp' for youth at his former high school (Ballard HS) in Louisville, KY.
- ◆ In January 2019, partnered with Reds' top prospect Hunter Greene for for Inaugural Baseball and Leadership Camp in Inglewood, CA...Over 400 current/former professional baseball players, campers and coaches gathered for a free day of baseball, leadership and development for local youths.
- In first off-season as a professional in 2017, took 'Intro to Communications' at University of Louisville.
- As high school senior in 2017, batted .562 with 25 home runs, 61 RBI, 22 stolen bases and 53 runs...25 HR led nation and fell four shy of the all-time Kentucky High School record (was highest single-season total in state since introduction of BBCOR bats in 2012)...Ranked fourth in nation in slugging percentage (1.437) and seventh in RBI
- Named Gatorade Kentucky Baseball Player of the Year...Ranked #14 prospect in nation for 2017 Amateur Draft by MLB.com, which also listed him under best tools of any outfielder/RHP in country...Became first player drafted directly out of a Louisville high school in first round since 2001...Had verbally committed to University of Louisville...Named a two-time Under Armour All-American...Fastball clocked in mid-90s range as a prep.
- ◆ Father, Scott, was an offensive lineman drafted in 12th round by New Orleans Saints in 1992...Mother, Nicole, is principal at Newburg Junior High School (Louisville, KY) where Jo has spoken to students on multiple occasions... Sister, Jessica, played softball at the University of Louisville and University of Tennessee (freshman year).

MISCELLANEOUS STATS

TWO-HR GAMES (2)

Sept. 5, 2021 vs. Texas

Aug. 29, 2020 vs. Seattle

CAREER GRAND SLAMS (1)

Aug. 17, 2021 at Detroit

CAREER FIELDING

POS	PCT	G	PO	Α	E	TC	DP
OF	.981	82	154	4	3	161	1



OPENING DAY AGE: 31





KYLE BARRACLOUGH

BORN: MAY 23, 1990 BIRTHPLACE: SANTA CLARA. CA

MLB SERVICE: 4 YEARS, 50 DAYS

RESIDES: JUPITER. FL ACQUIRED: SIGNED AS MINOR LEAGUE FREE AGENT. NOV. 30. 2021

HEIGHT: 6-3 WEIGHT: 230 BATS: R THROWS: R

SIGNED THRU: 2022; SIGNED ONE-YEAR CONTRACT; 1/3 OPTIONS USED

NON-ROSTER INVITEE

BARRACLOUGH'S LIFETIME PITCHING RECORD

571							••••		0	0110											
Year	Club	W-L	ERA	G	GS	CG	GF	SHO	SV	IP	Н	R	ER	HR	НВ	BB	IBB	SO	WP	ВК	BAA
2012	—Batavia	0-1	2.00	4	3	0	0	0	0	18.0	13	6	4	2	1	0	0	12	2	0	.200
	Quad Cities	0-2	4.15	11	0	0	5	0	2	17.1	13	9	8	0	1	13	1	21	3	0	.210
2013	—Cardinals (GC	CL) 0-1	13.50	3	0	0	0	0	0	3.1	7	5	5	0	0	2	0	5	1	0	.438
2014	— Peoria	1-1	1.13	32	0	0	16	0	10	40.0	21	9	5	0	0	23	0	60	4	0	.152
	Palm Beach	1-1	5.30	16	0	0	2	0	1	18.2	28	13	11	0	1	11	0	18	4	0	.354
2015	—Palm Beach	1-0	0.60	11	0	0	7	0	4	15.0	9	4	1	0	0	9	0	23	3	0	.167
	Springfield	2-0	3.28	23	0	0	16	0	8	24.2	19	9	9	0	2	20	0	28	5	0	.211
	Jacksonville	0-0	0.00	4	0	0	3	0	2	4.0	1	0	0	0	0	1	0	9	0	0	.077
	MIAMI	2-1	2.59	25	0	0	5	0	0	24.1	12	8	7	1	0	18	2	30	1	0	.154
2016	New Orleans		1.50	3	0	0	1	0	1	6.0	2	1	1	0	0	1	0	9	0	0	.100
	MIAMI	6-3	2.85	75	0	0	6	0	0	72.2	45	24	23	1	2	44	1	113	8	0	.176
2017	-MIAMI	6-2	3.00	66	0	0	12	0	1	66.0	53	25	22	5	2	38	3	76	6	1	.222
	Marlins (GCL)	. ,	0.00	1	0	0	0	0	0	1.0	1	0	0	0	0	0	0	1	0	0	.250
	Jupiter (1)	0-0	0.00	1	1	0	0	0	0	1.0	0	0	0	0	1	1	0	2	0	0	.000
	-MIAMI	1-6	4.20	61	0	0	25	0	10	55.2	40	27	26	8	5	34	3	60	4	0	.197
2019	-WASHINGTO		6.66	33	0	0	6	0	0	25.2	33	21	19	8	2	12	2	30	2	1	.303
	Nationals (GCL)	(1)0-0	0.00	1	1	0	0	0	0	1.0	2	0	0	0	0	0	0	1	0	0	.500
	Potomac (1)	0-0	9.00	2	0	0	0	0	0	2.0	2	2	2	2	0	0	0	5	0	0	.250
	Harrisburg	0-1	1.86	7	0	0	3	0	0	9.2	4	2	2	0	0	5	0	14	0	0	.125
	Sacramento	0-1	11.12	7	0	0	0	0	0	5.2	6	9	7	0	0	6	0	9	1	0	.273
	SAN FRANCISO	0-0	2.25	10	0	0	3	0	0	8.0	5	3	2	1	0	9	0	10	1	0	.167
2020										T PLAY											
2021	—Scranton/WE		3.21	11	0	0	1	0	0	14.0	5	5	5	2	0	11	0	24	3	0	.114
	St. Paul	4-1	2.49	21	0	0	7	0	0	25.1	15	7	7	4	1	10	0	38	1	0	.172
	MINNESOTA	2-0	5.54	10	0	0	2	0	0	13.0	12	8	8	4	2	8	0	18	0	0	.245
	OR TOTALS	18-14	3.63	280	0	0	59	0	11	265.1	200	116	107	28	13	163	11	337	22	2	.207
	OTALS	16-14	3.53		0	0	57	0	11	252.1	188	108	99	24	11	155	11	319	22	2	.205
MINO	OR TOTALS	14-9	2.92	158	5	0	61	0	28	206.2	148	81	67	10	7	113	1	279	27	0	.200

(1) rehab assignment

Disabling Injuries: 2019 — Radial nerve irritation; disabled June 16 - July 27

2018 - Lower back stiffness; disabled Aug. 10 - Aug. 24

2017 — Right shoulder impingement; disabled July 26 (retro to July 25) - Aug. 15

2021 SEASON

- Signed a minor league contract with Yankees, with a non-roster invitation to spring training...Began season at Yankees Alternate Training Site and was assigned to Triple-A Scranton/Wilkes-Barre.
- Went 4-0 with a 3.21 ERA (14.0 IP 5 ER) and 24 strikeouts in 11 relief appearances for RailRiders, but was released by Yankees June 18.
- Signed a minor league contract with Minnesota, June 20, and was assigned to Triple-A St. Paul...Overall, was 4-1 with a 2.49 ERA (25.1 IP - 7 ER), 38 strikeouts and a .172 (15/87) opponent batting average for Saints.
- Had contract selected by the Twins Aug. 19...Was 2-0 with a 5.54 ERA (13.0 IP 8 ER), eight walks and 18 strikeouts in 10 relief appearances for Minnesota across two stints (August 19-27, September 13-end of season).
- Five of 10 outings for Twins were scoreless and struck out multiple batters in six of 10...worked 1.2 scoreless innings (1 H, 1 BB) in his final outing of the year on October 3 at Kansas City, matching his career high with four strikeouts.



CAREER HIGHLIGHTS

- ◆ In 280 career appearances over six Major League seasons with the Marlins (2015-18), Nationals (2019), Giants (2019) and Twins (2021), is 18-14 with 11 saves, a 3.63 ERA (265.1 IP - 107 ER) and 337 strikeouts.
- Was National League Reliever of the Month for June 2018, recording seven saves and tossing 12 scoreless appearances (12.0 IP, 1 H, 0 R, 2 BB, 12 SO) over that span.
- In 2016, was named José Fernández "Rookie of the Year" by the South Florida chapter of the BBWAA.
- Has posted a 11.38 strikeouts per nine innings ratio in his big league career.
- From 2016-19, ranked among N.L. relievers in strikeouts (6th, 289), games (9th, 245), innings pitched (10th, 228.0), K/9.0IP ratio (11th, 11.41) and wins (T11th, 14).
- Made Major League debut with Marlins, Aug. 7, 2015 at Atlanta and worked 1.0 scoreless inning in relief.

CAREER TRANSACTIONS

- June 9, 2011...Selected by Twins in 40th round of First-Year Player Draft (did not sign).
- June 5, 2012...Selected by Cardinals in seventh round of First-Year Player Draft (signed June 13, 2012).
- July 24, 2015...Traded by Cardinals to Marlins for RHP Steve Cishek.
- Oct. 10, 2018...Traded by Marlins to Nationals for international bonus slot money.
- Aug. 9, 2019...Claimed off waivers from Nationals by Giants.
- Dec. 17, 2019...Signed with Padres as a free agent.
- Feb. 5, 2021...Signed with Yankees as a free agent.
- ◆ June 20, 2021...Signed with Twins as minor league free agent.
- ◆ Nov. 30, 2021...Signed with Angels as minor league free agent.

PERSONAL/MISC

- ◆ Kyle David Barraclough...Last name is pronounced bear-claw.
- ◆ Kyle and wife, Krista, welcomed daughter Blair Claudine in October 2021.
- Did not pitch during 2020 season...Attended Spring Training with San Diego but elected free agency in July after not being selected to Padres Player Pool for Summer Camp.
- Was a Texas League Mid-Season All-Star with Springfield in 2015.
- In 2013, was limited to three games with Rookie-level GCL Cardinals due to right rotator cuff surgery.
- Played four seasons (2009-12) collegiately at Saint Mary's College of California...Went 18-25 with two complete games, a 4.36 ERA (332.2 IP - 161 ER) and 290 strikeouts in 63 games (52 starts) with Gaels...Named to All-West Coast Conference First Team as a junior in 2011 and the WCC All-Freshman Team in 2009.
- Graduated from Wilcox HS (Santa Clara, CA) in 2008.

ROBERT O. FISHEL AWARD

The Robert O. Fishel Award, named after the longtime baseball executive, goes to the "active, non-uniformed representative of MLB whose ethics, character, dedication, service, professionalism and humanitarianism best represent the standards propounded by Robert O. Fishel." Fishel, an executive with the Cleveland Indians, St. Louis Browns, New York Yankees and A.L. Office, was the inaugural Award winner in 1981. All-time honorees are:

1981 - Robert O. Fishel, American League

1982 - Robert W. Brown, Baltimore Orioles

1983 - Larry Shenk, Philadelphia Phillies

1984 - Arthur E. (Red) Patterson, Angels

1985 - Jim Ferguson, Cincinnati Reds

1986 - Fred Claire, Los Angeles Dodgers

1987 - Jim Toomey, St. Louis Cardinals

1988 - Tom Mee, Minnesota Twins

1989 - Donald Davidson, Houston Astros

1990 - Ned Colletti, Chicago Cubs

1991 - Phyllis K. Merhige, American League

1992 - Richard Griffin, Montreal Expos

1993 - John Blake, Texas Rangers

1994 - Katy Feeney, National League

1995 - Howard Starkman, Toronto Blue Jays

1996 - Bill Guilfoile, Baseball Hall of Fame

1997 - Dick Bresciani, Boston Red Sox

1998 - Jay Horwitz, New York Mets 1999 - Bob DiBiaso, Cleveland Indians

2000 - Tim Mead, Angels

2001 - Rob Matwick, Houston Astros

2002 - Mike Swanson, Arizona Diamondbacks

2003 – Rick Vaughn, Tampa Bay Devil Rays

2004 - Jeff Idelson, Baseball Hall of Fame

2005 - Randy Adamack, Seattle Mariners

2006 - Rob Butcher, Cincinnati Reds

2007 - Richard Levin, Major League Baseball

2008 - Scott Reifert, Chicago White Sox

2009 - Pat Courtney, Major League Baseball

2010 - Jay Alves, Colorado Rockies

2011 - Jim Trdinich, Pittsburgh Pirates

2012 – Staci Slaughter, San Francisco Giants

2013 - Tim Hevly, Seattle Mariners

2014 – Jason Zillo, New York Yankees

2015 - Brian Bartow, St. Louis Cardinals

2016 – Bart Swain, Cleveland Indians 2017 – Gene Dias, Houston Astros

2018 - Josh Rawitch, Arizona Diamondbacks

2019 - Tyler Barnes, Milwaukee Brewers


2020 - Dustin Morse, Minnesota Twins

2021 - Mike Teevan, Major League Baseball





ANGELS.COM



JAIME BARRIA

#51

BORN: JULY 18, 1996 OPENING DAY AGE: 25
BIRTHPLACE: PANAMA CITY. PANAMA RESIDES: PANAMA CITY. PANAMA

MLB SERVICE: 2 YEARS, 35 DAYS

ACQUIRED: SELECTED AS INTERNATIONAL FREE AGENT, APRIL 11, 2013 Signed Thru: 2022; Under Club Control; 4/4 options used

HEIGHT: 6-1 WEIGHT: 210 BATS: R THROWS: R

BARRIA'S LIFETIME PITCHING RECORD

Year Club	W-L	ERA	G	GS	CG	GF	SHO	sv	IP	н	R	ER	HR	НВ	ВВ	IBB	so	WP	ВК	BAA
2013— Angels (DSL)	0-1	10.80	4	0	0	0	0	0	5	13	8	6	0	1	1	0	4	1	0	.481
2014— Angels (DSL)	4-4	3.03	16	8	0	2	0	1	59.1	57	27	20	1	2	11	0	55	1	0	.252
2015— Angels (AZL)	3-0	2.00	7	6	0	0	0	0	36	40	12	8	0	0	3	0	31	3	1	.280
Orem	2-4	6.21	8	8	0	0	0	0	33.1	45	27	23	4	1	7	0	30	5	0	.324
2016— Burlington	8-6	3.85	25	25	0	0	0	0	117	133	58	50	6	3	21	0	78	10	0	.282
2017— Inland Empire	4-3	2.48	11	11	0	0	0	0	65.1	48	20	18	6	3	13	0	57	3	1	.202
Mobile	1-6	3.21	12	12	1	0	1	0	61.2	62	27	22	8	0	15	0	47	8	0	.256
Salt Lake	2-0	2.45	3	3	0	0	0	0	14.2	11	5	4	0	1	3	0	13	0	0	.208
2018 — Salt Lake	0-0	3.50	5	5	0	0	0	0	18	20	7	7	2	1	5	0	19	0	0	.282
LAA	10-9	3.41	26	26	0	0	0	0	129.1	117	50	49	17	6	47	0	98	3	1	.242
2019— Salt Lake	3-3	9.68	10	10	1	0	0	0	48.1	73	53	52	16	2	10	0	44	0	1	.343
LAA	4-10	6.42	19	13	0	1	0	0	82.2	92	61	59	24	2	27	0	75	1	0	.275
2020— LAA	1-0	3.62	7	5	0	2	0	0	32.1	27	13	13	3	1	9	1	27	0	0	.223
2021— LAA	2-4	4.61	13	11	0	0	0	0	56.2	70	29	29	8	2	19	0	35	0	0	.307
Salt Lake	3-2	4.41	10	10	1	0	0	0	49.0	54	30	24	10	1	8	0	34	0	0	.270
MAJOR TOTALS	17-23	4.49	65	55	0	3	0	0	301.0	306	153	150	52	11	102	1	235	4	1	.262
MINOR TOTALS	30-29	4.15	111	98	3	2	1	1	507.2	556	274	234	53	15	97	0	412	31	3	.290

Disabling Injuries: 2021 — Right shoulder impingement; disabled Sept. 26 - end of season

2021 SEASON

- Appeared in 13 games (11 starts) for Angels in his fourth Major League season...Began season at Alternate Training Site before making season debut in relief Apr. 10 at Toronto (Dunedin, FL) in only appearance of first big league stint of year.
- Worked 4.0 scoreless innings in relief May 18 vs. Cleveland before returning to Triple-A Salt Lake and rejoining starting rotation.
- ◆ After nine starts for Salt Lake from May 29-July 20, returned to Angels rotation July 25 and earned wins in each of his first two starts after allowing just two total runs in 13.2 innings pitched.
- ◆ Pitched to a 2.78 ERA (32.1 IP 10 ER) at Angel Stadium across seven games (six starts)...Made four starts in day games and went 2-0 with a 1.71 ERA (21 IP 4 ER).
- Missed final seven games of season on injured list (right shoulder impingement).

MAJOR LEAGUE SUMMARY

2020

- ◆ Totaled seven games (five starts) for Angels throughout three Major League stints...Pitched out of bullpen in first two appearances (Aug. 18 & Aug. 25-Game 1) before joining starting rotation for remainder of regular season.
- Allowed three-or-fewer runs in all seven appearances and two-or-fewer runs in six of seven contests.
- Angels were victorious in each of his four September starts
- Held opponents to a .211 (19/90) average against off-speed pitches, including a .188 (12/64) mark against his slider.



2019

- Made 19 appearances (13 starts) for Angels across eight stints in Majors...Four of six relief appearances were as "primary" pitcher following an Opener.
- ◆ Earned win in first career relief appearance April 10 vs. Milwaukee (2.2 IP, 4 H, 1 ER, 0 BB, 3 SO)...Had pitched exclusively as a starter in Angels organization since July 2015, encompassing previous 96 combined MLB/ MiLB outings.
- Pitched to a 2-2 record with a 3.06 ERA (32.1 IP 11 ER) at Angel Stadium compared with a 2-8 record and 8.58 ERA (50.1 IP - 48 ER) on the road.
- Had streak of three straight appearances with 6+ strikeouts June 6 July 3, which tied for longest such streak by an Angels pitcher in 2019.
- In 10 games for Triple-A Salt Lake, was 3-3 with an 9.68 ERA (48.1 IP 52 ER) and 44 strikeouts.

2018

- ◆ Entered 2018 ranked by Baseball America as #6 prospect in Angels organization and the top pitching exclusive prospect (RHP/DH Shohei Ohtani was ranked #1)...Ranked #7 by MLB.com in the Halos system.
- After opening season with Triple-A Salt Lake, made Major League debut with Angels April 11 at Texas and earned win after tossing five innings and allowing one run on one hit (HR by Ryan Rua)...At 21 years, 267 days, was youngest A.L. pitcher to earn a win during 2018 season...Became youngest Angels player to make his Major League debut since Mike Trout (19 years, 335 days), July 8, 2011.
- Ranked third among American League rookies in wins, innings pitched, ERA (min. 75 IP) and batting average against...First Angels pitcher to record 10+ wins in his debut season since Jose Arredondo (10 wins in 2008).

GENERATION GAP

When they faced off on June 1, 2018 at Angel Stadium, the 23 years, 55 days difference in age (8,456 total days) between Bartolo Colon (45 years, 8 days) and Jaime Barria (21 years, 318 days) was the largest in any Angels game in franchise history. The duo matched that record when they faced off again on Sept. 5 at Globe Life Park.

- ◆ Pitched to a 2.47 ERA (62 IP 17 ER) on the road, which ranked fourth in American League (min. 50 IP).
- Was first Angels rookie to make 26+ starts in a season since Scott Schoeneweis (27) in 2000.
- Carried no-hitter through first 5.1 innings of start on May 3 vs. Baltimore before allowing a single to Trey Mancini.
- Set career high with 12 consecutive scoreless innings pitched between Aug. 31 Sept. 10.
- During start on April 22 vs. San Francisco, tossed 49 pitches in a scoreless first inning, including a Major League record 21-pitch at-bat vs. Brandon Belt (previous record was 20 pitches seen by Houston's Ricky Gutierrez vs. Cleveland RHP Bartolo Colon on June 26, 1998).

NOTABLE MINOR LEAGUE AWARDS AND HONORS

- 2017 Futures Game Selection...California League Mid-Season All-Star...Angels Organizational Pitcher of the Month for May and June... Angels Pitching Prospect of the Year (MLBPipeline.com).
- 2016 Midwest League Mid-Season All-Star.

CAREER TRANSACTIONS

◆ Apr. 11, 2013...Signed by Angels as international free agent.

PERSONAL/MISC

- Jaime Jonathan Barria Soto.
- Pitched for Tigres del Licey in Dominican Winter League during 2020-21 offseason.
- Married his wife Adrianys Rodriguez following the 2020 season...Welcomed first child, Oct. 15, 2020 with birth of daughter April.
- First Panama-born pitcher in Angels history...The only other player in franchise history who was born in Panama is Hall of Famer Rod Carew.
- Originally signed by Angels scout Roman Ocumarez.



MAJOR LEAGUE HITTING TOTALS


	AVG	AB	R	Н	2B	3B	HR	RBI	SH	SF	HBP	BB	IBB	SO	SB	CS	GDP	SLG	OBP
CAREER	.000	10	0	0	0	0	0	0	0	0	0	0	0	5	0	0	1	.000	.000

CAREER FIELDING

POS	PCT	G	PO	Α	E	TC	DP
P	1.000	65	17	16	0	33	1

BARRIA'S CAREER HIGHS

	SEASON		GAME
Wins	10 — 2018	SO	8 — Twice; 9/18/20 vs. TEX & 7/3/19 at TEX
Losses	10 — 2019	IP	7 — 3 times; last, 9/6/21 vs. TEX
ERA	3.41 — 2018	R & ER	10 — 7/19/19 at SEA
IP	129.1 — 2018	BB	6 — 9/28/18 vs. OAK
SO	98 — 2018	Н	10 — Twice; 9/20/21 vs. HOU & 4/27/19 at KC





ARCHIE BRADLEY



BORN: AUG. 10, 1992 BIRTHPLACE: MUSKOGEE. OK **OPENING DAY AGE: 29 RESIDES: TULSA. OK**

MLB SERVICE: 6 YEARS, 112 DAYS

ACQUIRED: SIGNED AS FREE AGENT, MAR. 18, 2022

SIGNED THRU: 2022; SIGNED ONE-YEAR CONTRACT, MAR. 18, 2022

HEIGHT: 6-4 WEIGHT: 225 BATS: R THROWS: R

BRADLEY'S LIFETIME PITCHING RECORD

Year	Club	W-L	ERA	G	GS	CG	GF SI	ю	sv	IP	Н	R	ER	HR	НВ	ВВ	IBB	so	WP	ВК	BAA
2011-	- Missoula	0-0	0.00	2	1	0	0	0	0	2.0	1	0	0	0	0	0	0	4	0	0	.143
2012-	South Bend	12-6	3.84	27	27	0	0	0	0	136.0	87	64	58	6	15	84★	0	152	17	2	★.181
2013-	· Visalia	2-0	1.26	5	5	0	0	0	0	28.2	22	5	4	1	2	10	0	43	1	0	.218
	Mobile	12-5	1.97	21	21	2	0	0	0	123.1	93	35	27	5	4	59	2	119	1	0	.214
2014-	Reno	1-4	5.18	5	5	0	0	0	0	24.1	26	14	14	0	4	12	0	23	2	1	.277
	D-backs (AZL)	0-0	4.50	1	1	0	0	0	0	4.0	5	2	2	0	0	1	0	6	0	0	.278
	Mobile	2-3	4.12	12	12	1	0	0	0	54.2	45	27	25	2	5	36	1	46	3	0	.231
2015-	ARIZONA	2-3	5.80	8	8	0	0	0	0	35.2	36	23	23	3	2	22	1	23	0	0	.267
	Reno (1)	1-0	2.95	4	4	0	0	0	0	21.1	26	7	7	3	0	5	0	20	2	0	.302
	D-backs (AZL) (1	0-0	0.00	1	1	0	0	0	0	4.0	2	0	0	0	1	3	0	6	0	0	.143
	Visalia (1)	0-0	4.50	1	1	0	0	0	0	4.0	3	4	2	2	0	2	0	6	0	0	.200
2016-	Reno	5-1	1.99	7	7	0	0	0	0	40.2	26	9	9	0	2	18	0	47	3	0	.191
	ARIZONA	8-9	5.02	26	26	0	0	0	0	141.2	154	84	79	16	4	67	8	143	7	2	.276
2017-	ARIZONA	3-3	1.73	63	0	0	13	0	1	73.0	55	14	14	4	1	21	2	79	0	1	.207
2018-	ARIZONA	4-5	3.64	76	0	0	8	0	3	71.2	62	30	29	9	4	20	1	75	2	1	.229
2019-	ARIZONA	4-5	3.52	66	1	0	32	0	18	71.2	67	30	28	5	5	36	2	87	0	0	.246
2020-	ARIZONA	1-0	4.22	10	0	0	9	0	6	10.2	13	5	5	0	1	3	0	12	0	0	.317
	CINCINNATI	1-0	1.17	6	0	0	1	0	0	7.2	4	1	1	1	0	0	0	6	0	0	.143
2021-	PHILADELPHIA	7-3	3.71	53	0	0	11	0	2	51.0	51	24	21	5	3	22	1	40	1	0	.258
	Lehigh Valley (1)	0-0	4.50	2	0	0	0	0	0	2.0	2	1	1	0	0	1	0	1	0	0	.250
MAJOR	R TOTALS	30-28	3.89	308	35	0	74	0	30	463.0	442	211	200	43	20	191	15	465	10	4	.250
MINOF	R TOTALS	35-19	3.01	88	85	3	0	0	0	445.0	338	168	149	19	33	231	3	473	29	3	.213

led or tied for league lead

rehab assignment

Disabling Injuries: 2021 — Right oblique strain; disabled Sept. 25 - Oct. 5

Left oblique strain; disabled Apr. 11 - May 18

2015 - Right shoulder tendinitis; disabled June 4 (retro to June 2) - Aug. 24

Right sinus fracture; disabled Apr. 29 - May 16

2021 SEASON

- In only season with Phillies ranked T-fifth among N.L. relievers in wins (7) and T-10th in opponent GIDP (8).
- Was on 10-day IL, Apr. 11 May 17 (left oblique strain); had a rehab assignment to Triple-A Lehigh Valley.
- Posted a 1.52 ERA (29.2 IP 5 ER) in 30 games from May 29 Aug. 12, which included a 10.0-inning scoreless streak. June 30 - July 23.
- Earned first save as a Phillie, June 27 at New York Mets.
- In his final 33 appearances of the season (from June 30 on), posted a 3.18 ERA (34 IP 12 ER) and allowed only
- Seven of his final eight appearances were scoreless, before he was placed on 10-day IL, Sept. 24, with a right oblique strain.
- Allowed only five home runs in 51.0 IP (0.88 HR/9.0 IP).



CARFFR HIGHLIGHTS

- Is one of four National League relievers to make at least 50 appearances in each of the last four full seasons, alongside Kenley Jansen, Craig Stammen and Hector Neris.
- ◆ Since moving to the bullpen in 2017, has gone 20-16 with 30 saves, a 3.09 ERA (285.2 IP − 98 ER) and 299 strikeouts in 274 appearances
- ◆ Made MLB debut with Arizona Apr. 11, 2015 vs. Dodgers and earned the win, while opposing Clayton Kershaw.
- Has pitched in postseason in 2017 with Arizona and in 2020 with Cincinnati...In 2017 Wild Card Game vs.
 Colorado, became the fifth pitcher (and first reliever) to hit a triple in postseason history.

MAJOR LEAGUE SUMMARY

2020

- Began season with Diamondbacks and was traded to Reds on Aug. 31 for OF Stuart Fairchild and INF Josh VanMeter.
- Allowed only four base runners in his six appearances with Reds (four hits).
- ◆ Posted a 1.74 ERA (10.1 IP 2 ER) and 0.77 WHIP in his last nine games of the regular season (beginning Aug. 16).

2019

- Appeared in 65 or more games for the third consecutive season with Diamondbacks.
- Set career high for strikeouts as a reliever (85) and averaged a career-best 10.93 SO/9.0 IP (71.2 IP 87 SO).
- Became the first Arizona reliever to have three seasons with 70.0+ IP and 70+ strikeouts.
- Posted a career-high 23.8 swing-and-miss percentage.
- ◆ Had a career-long 17.1-inning scoreless streak, June 26 Aug. 12.
- Converted 14 straight save opportunities to end his season (since Aug. 19), tied for the second-longest streak to
 end the season by any reliever during the year, behind only Ken Giles (20).
- ◆ His 1.71 ERA (31.2 IP 6 ER) after the All-Star break trailed only Daniel Hudson (1.44) among N.L. relievers.
- Led all MLB pitchers with 18 saves from July 30-end of season.
- Opponents hit .172 (11/64) with 22 strikeouts against his curveball, per Statcast.
- Recorded his first save of 5+ outs on Aug. 4 vs Washington.

2018

- In fourth season with Diamondbacks, appeared in a career-high 76 games...Was T-first among N.L. relievers in holds (34) and fourth in appearances.
- His career-high 34 holds were one shy of Brandon Lyon's Arizona club record (35 in 2007).
- ◆ Posted a 0.93 ERA (19.1 IP 2 ER) in 23 games when pitching on zero days' rest.
- ◆ Held left-handers to a .165 average (18/109), including a .125 mark (3/24) over his last 15 appearances.
- ◆ His 26 holds before the All-Star break were the most in the Majors since it became an official stat in 1969.

2017

- ◆ In his first season as a reliever with Diamondbacks, ranked T-second among N.L. relievers in holds (25), fifth in ERA (1.73) and just outside the top 10 in WHIP (1.04, 11th) and strikeouts (79, T-11th).
- ♦ His 1.73 ERA (73 IP 14 ER) was the lowest ever by a qualifying Arizona reliever.
- Held opponents to a .161 average (9/56) with just one extra-base hit (HR) with RISP, and a .121 average (4/33) with RISP and two outs.
- Did not allow a home run in a career-long 49.2 consecutive innings (46 appearances) from May 31 Sept. 26, snapping the streak in his final outing.
- ◆ Had a 0.77 ERA (11.2 IP 1 ER) in June and a 0.71 ERA (12.2 IP 1 ER) in August.
- When pitching on between zero and two days of rest, posted a 0.63 ERA (43 IP 3 ER), including a 0.00 ERA (13.2 IP) when pitching the second of back-to-back days.

2016

- Had three stints with Diamondbacks (Apr. 17-19, May 9, May 29-end of season)...Among Arizona rookies all-time in a single season, was third in strikeouts (143), T-fourth in starts (26), sixth in IP (141.2) and T-sixth in wins (8) & quality starts (11)...His 9.08 SO/9.0 IP (143 SO, 141.12 IP) were most ever by an D-backs rookie (min. 20 starts).
- ◆ From the time he was recalled for his last stint (May 29), was first among N.L. rookies in IP (131.1) & starts (24), second in strikeouts (137) and third in SO/9.0 IP (9.39)...Ranked eighth overall in N.L. in strikeouts after final recall
- Limited right-handers to a .235 average (66/281), the third-best mark by a MLB rookie, trailing Kenta Maeda (.213) and Junior Guerra (.231).
- ◆ Led all rookies and ranked seventh in N.L. with a .225 opponent average (36/160) with RISP.
- Was 8-3 with a 3.21 ERA (81.1 IP 29 ER) in 13 starts when going 6.0+ innings and 3-0 with a 2.53 ERA (21.1 IP 6 ER) in three starts when going 7.0+ innings.
- Recorded 10 strikeouts on June 3 at Cubs, becoming the first rookie since Reds' Raisel Iglesias (2011) to strike
 out 10 or more batters at Wrigley Field.
- Set a career high and tied the Arizona rookie record with 11 strikeouts on Oct. 1 vs SD.





- Did not allow a home run from Sept. 4 through the end of the season (34.2 IP)
- ◆ At the time of his final promotion from Triple-A Reno, ranked third in PCL in ERA (1.99), T-third in wins (5), fourth in WHIP (1.08) and ninth in strikeouts (47).

2015

- ◆ Had contract selected by Diamondbacks on Apr. 5 and made Major League debut Apr. 11 vs LAD, winning the game after allowing just one hit in 6.0 IP...Was the first pitcher to throw at least 6.0 IP and allow one hit or fewer in his MLB debut since 2011 (Marlins Brad Hand, 6/7 vs. Braves).
- Singled off Clayton Kershaw in his debut, becoming the first starting pitcher to collect his first hit before allowing a hit in his ML debut since STL's Marco Gonzales on 6/25/14 at COL.
- Was the first pitcher in ML history to make his ML debut and second career start opposite the reigning Cy Young Award winner (Clayton Kershaw) and World Series MVP (Madison Bumgarner).
- Went 2-0 with a 1.45 ERA (18.2 IP 3 ER) in his first three starts.
- Was the first starter in D-backs history to allow two runs or fewer in his first four career starts.
- Was struck in the face by a Carlos Gonzalez line drive Apr. 28 vs. COL and suffered a right sinus fracture...Was on the IL, Apr. 29 - May 15.
- Made four starts before suffering right shoulder tendinitis and returning to IL, June 2- Aug. 23; included rehab assignments to Triple-A Reno. AZL D-backs, 8/18-22 and Adv. A Visalia.
- Had a 2.08 ERA (17.1 IP 4 ER) in his final three starts.

POSTSEASON SUMMARY

- ◆ Made postseason debut in 2017 with Diamondbacks and totaled three games in relief with a 3.00 ERA (6 IP 2 ER)...In the Wild Card game vs. Colorado, became the fifth pitcher (and first reliever) to hit a triple in postseason history.
- In 2020 with Reds, made one appearance during Wild Card Series vs. Atlanta, retiring one of three batters faced in Game 1

WILD CARD TOTALS

Year Club, Opp.	W-L	ERA	G	GS	CG	SHO	SV	IP	Н	R	ER	BB	SO
2017— ARI, COL	0-0	13.50	1	0	0	0	0	1.1	3	2	2	0	0
2020- CIN, ATL	0-1	27.00	1	0	0	0	0	0.1	2	1	1	0	0
Totals	0-1	16.20	2	0	0	0	0	1.2	5	3	3	0	0

DIVISION SERIES TOTALS

Year Club, Opp.	W-L	ERA	G	GS	CG	SHO	SV	IP	Н	R	ER	BB	SO
2017— ARI, LAD	0-0	0.00	2	0	0	0	0	4.2	3	1	0	3	5

NOTABLE MINOR LEAGUE AWARDS AND HONORS

- ◆ 2013 Futures Game selection...Southern League Mid-Season All-Star...MiLB.com Southern League Player of the Month (May).
- 2012 Midwest League Mid-Season All-Star.

CAREER TRANSACTIONS

- June 6, 2011...Selected by Diamondbacks in first round (seventh overall) of First-Year Player Draft (signed Aug. 15, 2011).
- Aug. 31, 2020...Traded by Diamondbacks with cash considerations to Reds for OF Stuart Fairchild and INF Josh VanMeter.
- Jan. 18, 2021...Signed by Phillies to one-year contract.
- Mar. 18, 2022...Signed by Angels to one-year contract.

PERSONAL/MISC

- Archie N. Bradley...On Twitter: @ArchieBradley7.
- Represented Diamondbacks in 2013 MLB All-Star Futures Game at Citi Field.
- ◆ Is a 2011 graduate of Broken Arrow HS (OK)...Went 12-1 as a senior and was named The Oklahoman's 2011 All-State Player of the Year while leading his team to a 36-2 record and a 6A State Championship...Earned 2010 AFLAC All-American honors as a junior.
- Committed to play quarterback at the University of Oklahoma but elected to sign with Arizona Diamondbacks following 2011 Draft.
- Hosted a street festival that raised \$25,000 for the LOVEPUP foundation in 2019.
- Co-founded an outdoor excursions company called "Crash Landing Outdoors." named after his dog Crash, leading groups on duck hunts in his home state of Oklahoma during the offseason

ANGELS.COM

Originally signed by Diamondbacks scout Kyle Denney.







MAJOR LEAGUE HITTING TOTALS


	AVG	AB	R	Н	2B	3B	HR	RBI	SH	SF	HBP	BB	IBB	SO	SB	CS	GDP	SLG	OBP
CAREER	.095	63	2	6	0	0	0	5	4	1	0	0	0	39	0	1	0	.095	.094

CAREER FIELDING


POS	PCT	G	PO	Α	E	TC	DP
P	.967	308	61	34	2	61	4

BRADLEY'S CAREER HIGHS

s	EASON		GAME	
Wins	8 — 2016	so	11 — 10/1/16 vs. SD	
Losses	9 — 2016	IP	7.1 — 5/29/16 vs. SD	
ERA	1.17 — 2020	R	8 — 8/1/16 vs. WSH	
IP 1	41.2 — 2016	ER	7 — 8/1/16 vs. WSH	
SO	143 — 2016	BB	5 — Twice; last, 7/22/16 at CIN	
Win Streak	7 — 5/18-8/12/21	Н	12 — 8/1/16 vs. WSH	







TY BUTTREY

THROWS: R

BORN: MARCH 31, 1993 BIRTHPLACE: MATTHEWS, NC MLB SERVICE: 2YEARS, 46 DAYS

HEIGHT: 6-6

OPENING DAY AGE: 29 RESIDES: GULFPORT, FL

BATS: L

ACQUIRED: FROM BOSTON WITH LHP WILLIAMS JEREZ FOR INF IAN KINSLER AND

CASH CONSIDERATIONS, JULY 30, 2018

SIGNED THRU: 2021; UNDER CLUB CONTROL; 1/3 OPTIONS USED WEIGHT: 240

BUTTREY'S	LIFET	IME	PIT	CHI	NG	RE	COI	RD												
Year Club	W-L	ERA	G	GS	CG	GF	SHO	SV	IP	Н	R	ER	HR	НВ	ВВ	IBB	SO	WP	ВК	BAA
2012—Red Sox (GCL	0-0	1.80	4	3	0	0	0	0	5	5	2	1	0	1	1	0	5	0	1	.278
2013-Lowell	4-3	2.21	13	13	0	0	0	0	61	54	21	15	0	5	21	0	35	7	0	.242
2014—Greenville	0-5	6.85	11	11	0	0	0	0	46	59	41	35	5	1	24	0	40	4	0	.306
Red Sox (GCL	0-0	1.80	2	2	0	0	0	0	5	2	1	1	0	1	1	0	4	0	0	.118
Lowell	0-0	3.09	3	2	0	0	0	0	11.2	11	6	4	0	0	7	0	12	2	1	.244
2015—Greenville	1-0	2.45	4	4	0	0	0	0	22	17	8	6	2	1	3	0	22	0	0	.210
Salem	8-10	4.20	21	21	0	0	0	0	115.2	117	62	54	5	5	45	0	81	13	1	.268
2016—Portland	1-9	4.44	33	9	0	5	0	0	79	80	52	39	6	7	46	0	52	5	1	.261
2017—Portland	1-4	3.72	30	0	0	16	0	4	46	39	22	19	1	2	23	1	56	5	3	.234
Pawtucket	1-1	7.64	10	0	0	5	0	0	17.2	21	16	15	2	0	10	0	18	4	0	.296
2018 - Pawtucket	1-1	2.25	32	0	0	11	0	1	44	36	16	11	4	3	14	0	64	2	1	.216
Angels (AZL)	0-0	0.00	1	1	0	0	0	0	1	0	0	0	0	0	0	0	3	0	0	.000
Salt Lake	0-1	2.25	4	0	0	0	0	0	4	2	1	1	0	0	1	0	7	1	0	.143
LAA	0-1	3.31	16	0	0	4	0	4	16.1	15	7	6	0	0	5	0	20	0	1	.238
2019-LAA	6-7	3.98	72	0	0	6	0	2	72.1	69	34	32	8	5	23	0	84	6	0	.247
2020—LAA	2-3	5.81	27	0	0	14	0	5	26.1	28	18	17	4	1	9	3	18	2	0	.283
2021—LAA								D	ID NOT	PLAY										
MAJOR TOTALS	8-11	4.30	115	0	0	24	0	11	115	112	59	55	12	6	37	3	122	8	1	.254
MINOR TOTALS	17-34	3.95	168	66	0	37	0	5	458	443	248	201	25	26	196	1	399	43	8	.254

2021 SEASON

 Attended Spring Training with Angels and appeared in seven Cactus League games, before announcing his retirement on April 3.

MAJOR LEAGUE SUMMARY

2020

- Completed third Major League season and led Angels with five saves and 14 games finished, while ranking second on Club with 27 appearances.
- Recorded at least four outs in three of his five saves, which tied with Baltimore's Cole Sulser for most in Majors.
- Pitched to a 1.84 ERA (14.2 IP 3 ER) across 13 appearances in month of August.
- In April, was Angels representative in "MLB The Show Players League" video game tournament.

2019

- ◆ Led Angels relievers with 72 appearances and 84 strikeouts in second season in Majors.
- ◆ Allowed first home run of career May 20 vs. Minnesota (Miguel Sano), which snapped Angels record streak of 37 consecutive games without allowing a homer to begin a Major League career.
- Became first Angels pitcher with six wins in traditional relief appearances within team's first 100 games of a season since Scot Shields in 2006.

IN THE PARK

Most consecutive appearances by Angels pitcherwithout allowing a home run to begin MLB career

<u>PLAYER</u>	<u>GAMES</u>	<u>SEASONS</u>
Ty Buttrey	37	2018-2019
Brendan Donnelly	36	2002
Bryan Harvey	34	1987-1988
Sherman Corbett	29	1988



- Pitched to a 1.23 ERA (29.1 IP 4 ER) from start of season through June 1...ERA ranked ninth in Majors in that span (min. 20 IP).
- Earned first win of Major League career April 13 at Wrigley Field after retiring only batter faced (Jason Heyward).
- Made Opening Day roster for first time in career... Opened season with 11.1 shutout innings in first 12 appearances.

2018

- Made Major League debut with Angels Aug. 16 at Texas and worked one scoreless inning...Became 32nd different
 pitcher used by Angels in 2018, which set new club record (previous was 31 in 2017).
- Earned first career save Sept. 7 at White Sox with one perfect inning pitched.
- Recorded four saves within first 14 career games, joining Minnie Rojas (1966) as only Angels to do so...In that span pitched to a 0.59 ERA (15.1 IP - 1 ER) to begin career.
- Opened year with Triple-A Pawtucket and registered a 2.25 ERA (44 IP 11 ER) in 32 games for PawSox.
- His 13.09 strikeouts per nine innings rate ranked second among International League relievers through end of July.
- ◆ Missed two weeks of season in late July on minor league disabled with right knee inflammation.
- Acquired by Angels July 30 along with LHP Williams Jerez in exchange for INF Ian Kinsler and cash considerations.
- Made one rehab appearance with AZL Angels before joining Triple-A Salt Lake Aug. 9.

NOTABLE MINOR LEAGUE AWARDS AND HONORS

◆ 2015 Red Sox Minor League Starting Pitcher of the Month (April).

CAREER TRANSACTIONS

- June 5, 2012...Selected by Red Sox in fourth round of 2012 First-Year Player Draft (signed June 15, 2012).
- July 30, 2018...Traded by Red Sox to Angels with LHP Williams Jerez for INF Ian Kinsler and cash considerations.

PERSONAL/MISC

- ◆ Ty Douglas Buttrey...On Twitter: @butt_ty.
- Married Samantha Green, Dec. 30, 2017...Samantha hosts a YouTube channel called, "Behind The Lights" which features vlogs and interviews with a variety of athletes.
- Ty and Samantha Buttrey purchased an RV during the 2019-20 offseason and drove it cross country from Tampa to Anaheim prior to the 2020 regular season.
- Visited students at John Marshall Elementary School in Anaheim as part of Angels Baseball Foundation's Adopt-A-School Program in 2019.
- Participated in 2019 Aces & Athletes Poker Tournament and charity casino night at Angel Stadium..The event is
 presented by the Irvine Public Schools Foundation and Angels Baseball Foundation and helps fund scholarships
 and crucial programs for students in need.
- As part of Red Sox Rookie Development Program in January 2018, helped paint murals at the Dimock Center in Roxbury, MA, and visited patients at Boston Children's Hospital.
- Attended Major League Spring Training for first time in 2018 with Boston after being added to 40-man roster, Nov. 20, 2017.
- Played in 2017 Arizona Fall League for AFL Champion Peoria, representing Red Sox organization.
- In Red Sox organization, pitched primarily as a starter until moving to bullpen in June 2016.
- ◆ Attended Providence Senior HS (NC)...Went 9-2 with a 0.91 ERA (69 IP 7 ER) during senior season.
- ◆ Ranked as #9 prospect in Angels system following the 2018 season by Baseball America.
- ◆ Named by Baseball America as having best changeup in Red Sox system following the 2017 season.
- Originally signed by Red Sox scout Quincy Boyd.

CAREER FIELDING

POS	PCT	G	PO	Α	E	TC	DP
P	1.000	115	8	8	9	17	1

BUTTREY'S CAREER HIGHS

	SEASON		GAME	
	SEASON		GAIVIE	
Wins	6 — 2019	SO	3 — 8 times; last, 8/30/19 vs. BOS	
Losses	7 — 2019	IP	2.2 — 4/24/19 vs. NYY	
ERA	3.98 — 2019	R	5 — 9/22/18 at HOU	
IP	72.1 — 2019	ER	4 — Twice; last, 9/5/19 at OAK	
so	84 — 2019	BB	3 — 9/5/19 at OAK	
		Н	4 — 9/15/19 vs. TB	



GRIFFIN CANNING

#47

BORN: MAY 11, 1996 BIRTHPLACE: MISSION VIEJO. CA

OPENING DAY AGE: 25 RESIDES: COTO DE CAZA. CA

MLB SERVICE: 2 YEARS, 75 DAYS

ACQUIRED: SELECTED IN SECOND ROUND OF 2017 FIRST-YEAR PLAYER DRAFT

SIGNED THRU: 2022; UNDER CLUB CONTROL; 1/3 OPTIONS USED

HEIGHT: 6-2 WEIGHT: 180 BATS: R THROWS: R

CANNING'S LIFETIME PITCHING RECORD

Year Clu	ub	W-L	ERA	G	GS	CG	GF	SHO	SV	IP	Н	R	ER	HR	НВ	BB	IBB	SO	WP	BK	BAA
2018- Inl	land Empire	0-0	0.00	2	2	0	0	0	0	8.2	4	0	0	0	1	3	0	12	0	0	.133
Mo	obile	1-0	1.97	10	10	0	0	0	0	45.2	27	11	10	2	1	19	0	49	4	0	.170
Sa	lt Lake	3-3	5.49	13	13	0	0	0	0	59	68	36	36	6	4	22	0	64	2	0	.294
2019— Sa	lt Lake	1-0	0.56	3	3	0	0	0	0	16	13	2	1	0	0	2	0	17	1	0	.224
LA	ΙA	5-6	4.58	18	17	0	1	0	0	90.1	80	46	46	14	8	30	0	96	9	1	.235
2020— LA	ιA	2-3	3.99	11	11	0	0	0	0	56.1	54	29	25	8	1	23	0	56	5	0	.257
2021— LA	ıΑ	5-4	5.60	14	13	0	0	0	0	62.2	65	41	39	14	1	28	0	62	3	0	.264
Sa	lt Lake	0-0	27.00	1	1	0	0	0	0	2.0	3	6	6	1	1	5	0	4	0	0	.333
MAJOR TO	OTALS	12-13	4.73	43	41	0	1	0	0	209.1	199	116	110	36	10	81	0	214	17	1	.250
MINOR TO	OTALS	5-3	3.63	29	29	0	0	0	0	131.1	115	55	53	9	7	51	0	146	7	0	.236

Disabling Injuries: 2019 - Right elbow inflammation; disabled Aug. 23 (retro to Aug. 20) - end of season Right elbow inflammation; disabled Aug. 4 (retro to Aug. 1) - Aug. 13

2021 SFASON

- Made Angels Opening Day roster for second consecutive season and totaled 14 pitching appearances (13 starts).
- Angels averaged 7.91 runs of support per nine innings while Canning was on the mound, which was fourth-highest total among Major League starters (min. 50 IP).
- In month of May, went 3-1 with a 3.60 ERA (25 IP 10 ER) and 28 strikeouts in five starts.
- Relief appearance on April 20 was the second of his career (earned win after entering game in relief of Shohei Ohtani in 5th inning).
- Played final two innings of game vs. Giants on June 23 in left field after entering in top of 12th inning...Marked first career appearance at a position other than pitcher...Recorded first career sacrifice hit in plate appearance in bottom of 12th.
- Optioned to Triple-A Salt Lake, July 3, and made one start for Bees before being placed on minor league inured list.
- Missed final two months of season with a low back stress fracture.

CAREER HIGHLIGHTS

- Won 2020 American League Gold Glove Award at pitcher.
- 214 career strikeouts are second-most in Angels history through a pitcher's first 43 career games (only Shohei Ohtani has more - 222 strikeouts through 35 games).
- Made Major League debut April 30, 2019 vs. Toronto...Angels second round pick in 2017 First-Year Player Draft out of UCLA.

MAJOR LEAGUE SUMMARY

2020

- In second Major League season with Angels, won 2020 American League Rawlings Gold Glove Award at pitcher... Second Angels pitcher to win the award, joining Mark Langston, who won five straight (1991-95)...At age-24, became second-youngest Angels player to win a Gold Glove (1B Jim Spencer -22 years old in 1970).
- Allowed three-or-fewer runs in eight off 11 starts and ranked third on Angels staff in innings pitched (56.1) and strikeouts (56).
- Set career high with 10 strikeouts in final start of regular season, Sept. 22 at San Diego.









- Finished year with 152 career strikeouts, which are second-most in Angels history through a pitcher's first 29 career games (one shy of Jered Weaver's Club record 153 strikeouts).
- Held opponents to a .182 (10/55) average against his curveball.
- Was one of eight A.L. pitchers with multiple pickoffs.

2019

- Began season with Triple-A Salt Lake, making three starts and allowing one earned run in 16 innings pitched (0.56 ERA) before receiving promotion to make Major League debut with Angels, April 30.
- With his debut, became first Angels draft pick to make MLB debut as starting pitcher with team since Garrett Richards (Aug. 10, 2011 at NYY)...Also became first player drafted by Billy Eppler as Angels general manager to reach the Majors and third player selected in the 2017 First-Year Player Draft to reach Majors, following: Kyle Wright (Braves – 5th overall pick) and Nick Margevicius (Padres – 7th round).
- Set Angels record with 69 strikeouts through his first 12 career Major League games, breaking previous mark of 65 by Jered Weaver...Also broke Weaver's record with 77 strikeouts through 14 career games.
- Recorded 5+ strikeouts in each of first nine career games before having streak snapped June 21 at St. Louis... Became one of four players in A.L. history with 5+ strikeouts in each of his first nine career games, joining Masahiro Tanaka (first 11 games in 2014), Herb Score (first 10 games in 1955) and Orlando "El Duque" Hernandez (first nine games in 1998).
- Held opponents to a .184 average (9/49) against his curveball...Also kept opposing hitters to a .167 (22/132) average during first time through batting order in a game.
- ◆ Opponents swung and missed on 32.2% of swings, which was seventh highest rate in A.L. (min. 80 IP).

NOTABLE MINOR LEAGUE AWARDS AND HONORS

 2018 Angels Organizational All-Star...Southern League Mid-Season All-Star (April & July)...Angels Minor League Pitcher of the Month (May).

CAREER TRANSACTIONS

- ♦ June 7, 2014...Selected by Rockies in 38th round of First-Year Player Draft (did not sign).
- June 12, 2017...Selected by Angels in second round of First-Year Player Draft (signed June 16, 2017).

PERSONAL/MISC

- ◆ Griffin Alexander Canning...On Twitter: @griffin canning.
- Originally signed by Angels scout Ben Diggins.
- Visited patients and their families at CHOC Children's in July 2019 alongside teammates Michael Hermosillo and Matt Thaiss.
- Selected as Angels' #2 prospect entering 2019 by Baseball America and the top pitching prospect in Halos organization...Also selected as having Best Slider in Angels system.
- Was starting pitcher in two combined no-hitters for Double-A Mobile in 2018...Pitched five no-hit innings Apr. 28 at Montgomery to combine with Matt Custred (3 IP) and Ryan Clark (1 IP) for Mobile's first no-hitter since 2013... Tossed 4.1 no-hit innings May 14 vs. Birmingham and combined with Greg Mahle (1.2 IP), Adrian Almeida (1.2 IP) and Ryan Clark (1.1 IP) for BayBears second no-hitter of season.
- After being drafted in June 2017, spent that summer at Angels minor league facility in Tempe, working on strength and conditioning.
- ♦ Since his days in youth travel ball, has written the initials "JRH" (Jeffrey Robert Hayek) on back of mound before each start...Jeffrey was the grandson of Canning's godmother (Diana) who suddenly passed away at age 10 from a blood clot in his brain in 2007... Although Griffin and Jeffrey never met, they both loved baseball and shared a connection through Diana.
- During final season at UCLA, led Pac-12 Conference in strikeouts (140) and innings pitched (119) and ranked third in ERA (2.34) and fourth in batting average against (.213)...Tabbed as a Collegiate Baseball All-American second team honoree and was selected to All-Pac-12 team...Named a 2017 Golden Spikes Award semifinalist.
- Attended Santa Margarita Catholic High School in Rancho Santa Margarita, CA.
- Off the field hobbies include hiking, surfing and photography.



MAJOR LEAGUE HITTING TOTALS

	AVG	AB	R	Н	2B	3B	HR	RBI	SH	SF	HBP	BB	IBB	SO	SB	CS	GDP	SLG	OBP
CAREER	.000	2	0	0	0	0	0	0	1	0	0	0	0	1	0	0	0	.000	.000

CAREER FIELDING

POS	PCT	G	PO	Α	E	TC	DP
Р	.923	43	20	28	4	52	2
OF	_	1	0	0	0	0	0

CANNING'S CAREER HIGHS


	SEASON	
Wins	5 — 2021 & 2019	so
Losses	6 — 2019	IP
ERA	3.99 — 2019	R & ER
IP	90.1 — 2019	BB
SO	96 — 2019	н

GAME 10 - 9/22/20 at SD

8.0 - 8/30/20 vs. SEA

6 - 3 times; last, 7/2/21 vs. BAL 6 — Twice; last, 8/7/20 at TEX 7 - 3 times; last, 7/4/19 at TEX





COOPER CRISWELL



BORN: JULY 24, 1996 Birthplace: Carrolton, Ga OPENING DAY AGE: 25 RESIDES: CARROLTON, GA

MLB SERVICE: 4 DAYS

ACQUIRED: SELECTED IN 13TH ROUND OF 2018 FIRST-YEAR PLAYER DRAFT Signed thru: 2022: Under Club Control: 1/3 options used

HEIGHT: 6-6 WEIGHT: 200 BATS: R THROWS: R

CRISWELL'S LIFETIME PITCHING RECORD

Year Club	W-L	ERA	G	GS	CG	GF S	НО	SV	IP	н	R	ER	HR	НВ	ВВ	IBB	so	WP	ВК	BAA
2018—								D	ID NOT P	LAY										
2019— Inland Empire	4-8	4.60	25	21	0	0	0	0	117.1	133	69	60	10	10	35	0	111	12	0	.289
2020—						DI	D NO	OT PL	AY - No N	1inor Le	ague S	eason								
2021 — Rocket City	6-4	3.71	12	12	1	0	0	0	70.1	68	33	29	9	4	8	0	85	4	1	.245
Salt Lake	3-5	6.51	9	9	0	0	0	0	47.0	57	35	34	8	9	12	0	43	2	1	.302
LAA	0-1	20.25	1	1	0	0	0	0	1.1	6	3	3	0	0	0	0	0	0	0	.600
MAJOR TOTALS	0-1	20.25	1	1	0	0	0	0	1.1	6	3	3	0	0	0	0	0	0	0	.600
MINOR TOTALS	13-17	4.72	46	42	1	0	0	0	234.2	258	137	123	27	23	55	0	239	18	2	.279

2021 SEASON

- Started season with Double-A Rocket City, where he made 12 starts, going 6-4 with a 3.71 ERA (70.1 IP 39 ER) with 85 strikeouts and just eight walks.
- Won four consecutive starts for Trash Pandas from June 16 July 3, going 4-0 with a 2.30 ERA (27.1 IP 7 ER) with 34 strikeouts and two walks.
- Earned Double-A South Pitcher of the Week honors for June 14-20...Tossing 6.2 scoreless innings on June 16 vs.
 Biloxi with three hits allowed, no walks and a minor league career high 14 strikeouts.
- Promoted to Triple-A Salt Lake on July 31 and made four starts for Bees, going 2-1 with a 3.98 ERA (20.1 IP 9 ER) before having contract selected by Angels on Aug. 27.
- Made Major League debut Aug. 27 with start vs. San Diego (L; 1.1 IP, 6 H, 3 ER, 0 BB, 0 SO)...At time of promotion was rated by MLB.com as the #29 overall prospect in the Angels organization and the #15 pitcher.
- Was optioned back to Salt Lake following the start for Angels and made final five starts of year for Bees.

NOTABLE MINOR LEAGUE AWARDS AND HONORS

◆ 2021 Double-A South Pitcher of the Week (June 14-20)

CAREER TRANSACTIONS

◆ June 6, 2018...Selected by Angels in seventh round of 2018 First-Year Player Draft (signed June 12, 2018).

PERSONAL/MISC

- ◆ Cooper Timothy Criswell...On Twitter: @criswell_cooper.
- ♦ Was not selected to Angels Player Pool during 2020 season.
- Pitched junior season of college at University of North Carolina at Chapel Hill and earned save in Tar Heels opening game of 2018 College World Series vs. Oregon State...Pitched to a 2.99 ERA (75.1 IP - 25 ER) with 86 strikeouts in 26 games (nine starts) for UNC.
- Began collegiate career at Southern Union State Community College (Wadley, AL)...Went 10-1 during his sophomore season with six complete games.
- Graduate of Carrolton HS (Carrolton, GA) where he was an Honor Roll student and won 2014 baseball state championship...Named All-Region and All-State First Team as a junior...Missed senior season due to injury.
- Father, Tim Criswell, was drafted by Dodgers in third round of 1983 Draft out of Georgia Perimeter College and played five minor league seasons in Dodgers and Braves organizations...Tim began career as a pitcher totaling 34 minor league games (12 starts) on the mound before primarily playing catcher his final three seasons...Tim also played college basketball and is a long-time high school basketball coach in Georgia.
- Originally signed by Angels scout Chris McAlpin.

CAREER FIELDING

POS	PCT	G	PO	Α	E	TC	DP
P		1	0	0	0	0	0





DAVIS DANIEL

BORN: JUNE 11, 1997 BIRTHPLACE: ATLANTA, GA

OPENING DAY AGE: 24 RESIDES: MONTGOMERY, AL **ACQUIRED:** SELECTED IN SEVENTH ROUND OF 2019 FIRST-YEAR PLAYER DRAFT

SIGNED THRU: 2022; UNDER CLUB CONTROL; 0/3 OPTIONS USED

HEIGHT: 6-1 WEIGHT: 190 BATS: R THROWS: R

NON-ROSTER INVITEE

DANIEL'S LIFETIME PITCHING RECORD

Year Club	W-L	ERA	G	GS	CG	GF :	SHO	SV	IP	Н	R	ER	HR	НВ	BB	IBB	SO	WP	BK	BAA
2019—							IN	IJUR	ED - DID	NOT P	LAY									
2020—						DI	D NO	T PLA	AY - No N	Ainor L	eague	Seaso	on							
2021—Tri-City	3-2	2.31	9	9	0	0	0	0	46.2	26	12	12	4	2	20	0	64	0	0	.163
Rocket City	1-3	2.68	9	9	0	0	0	0	47.0	39	15	14	4	5	8	0	66	1	1	.222
Salt Lake	0-2	10.29	5	4	0	0	0	0	21.0	37	25	24	7	1	6	1	24	1	0	.381
MINOR TOTALS	4-7	3.92	23	22	0	0	0	0	114.2	102	52	50	15	8	34	1	154	2	1	.236

2021 SEASON

- ◆ Made professional debut with High-A Tri-City May 9 vs. Vancouver...Marked first time pitching in a regular season game since starting Auburn University's Opening Night game in 2019, when he suffered an elbow injury after 2.0 innings pitched that would require Tommy John surgery.
- Honored as High-A West Pitcher of the Month for June after going 3-0 with a 1.29 ERA (28 IP 4 ER) and 39 strikeouts in five starts for Dust Devils...Also won High-A West Pitcher of the Week for June 7-13 and June 21-27.
- Promoted to Double-A Rocket City in July and made nine starts for Trash Pandas before finishing year with four starts for Triple-A Salt Lake.
- Named and MiLB.com Organization All-Star and was rated by Baseball America as Angels #18 prospect in midseason rankings.

CAREER HIGHLIGHTS

- Named a 2021 Angels MiLB.com Organization All-Star...Was High-A West Pitcher of the Month for June 2021.
- Participated in Angels Fall Instructional League following 2020 season.
- ◆ With Auburn, pitched 5.1 scoreless innings and took no-decision in Game 3 of 2018 Gainesville Super Regionals at Florida (Gators would win 3-2 in 11 innings).
- Played in Cape Cod League for Brewster Whitecaps during summer 2017 and for Chatham Anglers in summer 2018.

CAREER TRANSACTIONS

- June 11, 2016...Selected by Cubs in 34th round of First-Year Player Draft (did not sign).
- June 6, 2018...Selected by Brewers in 11th round of First-Year Player Draft (did not sign).
- ◆ June 4, 2019...Selected by Angels in seventh round of First-Year Player Draft (signed June 27, 2019 by Angels scout Todd Hogan).

PERSONAL/MISC

- Robert Davis Daniel...On Twitter: @Davis Daniel13.
- 2022 marks second consecutive season as a non-roster invitee to Angels Major League Spring Training.
- Did not get selected to Angels Player Pool for 2020 season.
- Underwent Tommy John surgery during final season at Auburn University (surgery performed by Dr. James Andrews in Pensacola, FL, Apr. 26, 2019)...Rehabbed at Angels minor league facilities in Tempe after being selected in seventh round of 2019 Draft.
- Played three collegiate seasons at Auburn, where he studied business...Despite being sidelined with elbow injury, was able to travel with team to Omaha for Auburn's first College World Series appearance since 1997.
- Named to Spring SEC Academic Honor Roll in 2019.
- Graduated from St. James HS (Montgomery, AL)...Had an 11-1 record with a 0.70 ERA as a senior and also set school record with 137 strikeouts in 70 innings...Was ranked by Perfect Game as top RHP in state of Alabama.









BRENDON DAVIS

#75

BORN: JULY 28, 1997 BIRTHPLACE: LAKEWOOD, CA OPENING DAY AGE: 24 RESIDES: PEORIA, AZ

ACQUIRED: FROM TEXAS IN AAA RULE 5 DRAFT, DEC. 10, 2020 SIGNED THRU: 2022; UNDER CLUB CONTROL; 0/3 OPTIONS USED

HEIGHT: 6-4 WEIGHT: 185 BATS: R THROWS: R

DAVIS' I IFETIME PLAYING RECORD

Year Club	AVG	G	AB	R	н	2B	3B	HR	RBI	SH	SF	НВР	ВВ	IBB	so	SB	CS	GDP	SLG	OBP	Е
2015 - Dodgers (AZL)	.278	23	90	14	25	2	1	0	14	0	0	0	4	0	26	2	0	2	.322	.309	3
Ogden	.167	7	24	5	4	1	0	1	3	0	1	0	2	0	8	0	0	2	.333	.222	1
2016 — Great Lakes	.241	109	398	51	96	18	2	5	49	2	4	3	29	0	118	8	3	10	.334	.629	21
2017 — Great Lakes	.245	86	310	39	76	19	3	8	35	0	2	8	47	1	107	3	7	9	.403	.357	18
Rancho Cuca.	.200	8	30	2	6	3	0	1	8	0	0	0	3	0	13	0	0	1	.400	.273	0
Hickory	.182	25	77	8	14	1	0	2	6	0	0	1	12	0	28	0	0	2	.273	.300	7
2018 — Down East	.254	117	406	49	103	23	2	6	40	2	4	5	46	0	105	6	2	9	.365	.334	22
2019 — Frisco	.202	109	346	38	70	13	1	3	35	0	5	7	42	0	113	0	3	7	.272	.298	13
2020—					D	ID NO	T PLA	′ - No	Minor	Leagu	ie Sea	son									
2021 — Tri-City	.280	63	254	41	71	17	3	14	40	0	4	5	19	0	75	9	3	6	.535	.337	11
Rocket City	.268	30	112	25	30	4	1	8	18	0	1	0	18	0	34	4	0	1	.536	.366	2
Salt Lake	.333	31	117	25	39	8	2	8	25	0	0	5	10	0	28	3	1	3	.641	.409	2
MINOR TOTALS	.247	608	2164	297	534	109	15	56	273	4	21	34	232	1	655	35	19	52	.389	.326	100

2021 SEASON

- Joined the Angels organization prior to the season after being selected in the AAA phase of the Rule 5 draft... Appeared at three different minor league levels batting a combined .290 (140/483) with 29 doubles, six triples, 30 home run and 83 RBI...Led all Angels farmhands in home runs, runs scored, extra-base hits and total bases and ranked second in RBI and doubles...Tabbed as an MiLB. com Organizational All-Star following the season...Added to the 40-man roster during the offseason.
- ◆ Began the season with Single-A Tri-City...Named the High-A West Player of the Week twice: May 30 and July 4...Promoted to Double-A Rocket City July 20 where 13 of 25 hits went for extra bases (4 doubles, a triple, eight home runs)...Promoted to Salt Lake Aug. 25...From the time of his promotion to the end of the season, paced the Bees in average (.333), home runs (8), RBI (25), runs (25), total bases (75) and OPS (1.050)...Ranked in the Triple-A West Top-10 of in several offensive categories during that span including, total bases (3rd), runs (T4th), OPS (5th) hits (6th) and doubles (T9th).

MAJOR IMPACT IN THE MINORS

Davis' 2021 rankings	among Angel	s minor leaguers
<u>Category</u>	<u>Total</u>	<u>Place</u>
Hits	140	2nd
Runs	91	1st
Home Runs	30	1st
RBI	83	2nd
Doubles	29	2nd
Triples	6	3rd
Walks	47	7th
Extra Base Hits	65	1st
Total Bases	271	1st

NOTABLE MINOR LEAGUE AWARDS AND HONORS

- 2021 MiLB Organizational All-Star...High-A West Player of the Week (May 30)...High-A West Player of the Week
 (Init 4)
- ◆ 2017 Midwest League Mid-Season All-Star


CAREER TRANSACTIONS

- ◆ June 9, 2015...Selected by the **Dodgers** in the fifth round of the First-Year Player Draft.
- July 31, 2017...Traded by the Dodgers with INF Willie Calhoun, RHP A.J. Alexy to the Rangers for RHP Yu Darvish.
- ◆ Dec. 10, 2020...Selected by the Angels from the Rangers during the AAA Rule 5 Draft.




PERSONAL/MISC

- ◆ Prepped at Lakewood HS in Lakewood, CA (17 miles from Angel Stadium)...Received California All-Region first-team honors following 2014 season...Missed senior campaign due to broken arm...Injury sustained in the offseason.
- Bypassed scholarship to Cal State Fullerton after being selected by the Dodgers.
- Father, Gary played basketball at Cal State Fullerton...Gary went on to become a police officer for over 25
- Originally signed by Dodgers scout Bobby Darwin.







REID DETMERS

#48

BORN: JULY 8, 1999 BIRTHPLACE: NOKOMIS, IL MLB SERVICE: 64 DAYS OPENING DAY AGE: 22 Resides: Chatham, Il

ACQUIRED: SELECTED IN FIRST ROUND (10TH OVERALL) OF 2020 FIRST-

YEAR PLAYER DRAFT

SIGNED THRU: 2021; UNDER CLUB CONTROL; 0/3 OPTIONS USED

HEIGHT: 6-2 WEIGHT: 210 BATS: L THROWS: L

DETMERS' LIFETIME PITCHING RECORD

Year Club	W-L	ERA	G	GS	CG	GF	SHO	sv	IP	н	R	ER	HR	НВ	ВВ	IBB	so	WP	ВК	BAA
2020—LAA				Ĺ	DID NO	OT PLA	4Y — F	Partici	pated a	t Ange	ls Alte	rnate	Traini	ng Site	2					
2021—Rocket City	2-4	3.50	12	12	0	0	0	0	54.0	45	24	21	10	1	18	0	97	3	0	.223
Salt Lake	1-0	1.13	2	2	0	0	0	0	8.0	7	1	1	0	1	1	0	11	1	0	.233
LAA	1-3	7.40	5	5	0	0	0	0	20.2	26	17	17	5	2	11	1	19	1	0	.295
MAJOR TOTALS	1-3	7.40	5	5	0	0	0	0	20.2	26	17	17	5	2	11	1	19	1	0	.295
MINOR TOTALS	3-4	3.19	14	14	0	0	0	0	62.0	52	25	22	10	2	19	0	108	4	0	.224

Disabling Injuries: 2021 — Disabled Aug. 25 - Sept. 23

2021 SEASON

- Began season with Double-A Rocket City and was ranked by Baseball America as Angels #4 prospect (#2 pitching prospect).
- Was Opening Day starter in Trash Pandas inaugural game, May 5 at Chattanooga.
- ◆ Set minor league career high with 16 strikeouts June 26 at Chattanooga across 6.0 innings pitched...The 16 strikeouts were the highest single game total for any Angels minor leaguer since at least 2006 and were the most for any Double-A pitcher since Jesse Biddle had 16 SO on April 22, 2013 for Reading (PHI).
- On June 20, in Game 1 of doubleheader vs. Biloxi, opened the game by striking out the side on nine pitches in the 1st inning... Finished the game with 14 strikeouts in 6.0 innings pitched.
- Totaled 12 games for Rocket City before moving to Triple-A July 22...At time of his promotion, his 97 strikeouts led Double-A South and were the most among all Angels farmhands.
- Had one start for Salt Lake and tossed 6.0 scoreless innings vs. Las Vegas before Major League call-up.
- Made Major League debut with Angels with start on Aug. 1 vs. Oakland.
- Earned first career Major League win Aug. 15 vs. Houston after tossing 6.0 innings and allowing one earned runs
 on three hits with two walks and six strikeouts; marked first career quality start.
- Missed 25 games on injured list from Aug. 25 Sept. 23...Was optioned to Salt Lake following return from IL and made one start for Bees before returning to Majors to start Angels final game of regular season.

NOTABLE MINOR LEAGUE AWARDS AND HONORS

2021 Futures Game Selection

CAREER TRANSACTIONS

- ◆ June 14, 2017...Selected by Brayes in 32nd round of First-Year Player Draft (did not sign).
- June 10, 2020...Selected by Angels in first round (10th overall) of First-Year Player Draft (signed June 28, 2020 by Angels scout John Burden).

PERSONAL/MISC

- Reid Kristien Detmers...On Twitter: @RDetmers.
- After signing with Angels, June 28, 2020, was part of Player Pool and spent 2020 season at Alternate Training Site
 in Long Beach...Did not appear in a game for Angels.
- Played three collegiate seasons at University of Louisville, where he majored in sport administration...Selected as All-American in 2019 and 2020...In 2019 was named ACC Pitcher of the Year, All-ACC First Team and was a semifinalist for Golden Spikes Award and Dick Howser Award...Set Louisville's single-season strikeout record in 2019 with 167 and tied program record for wins (13).



- ◆ Prior to being drafted, played abbreviated junior season at University of Louisville going 3-0 with a 1.23 ERA (22 IP - 3 ER) while leading ACC with 48 strikeouts across his four starts...Struck out 10+ batters in three of four outings, including a 15-strikeout performance in final start of the season at Wake Forest before season was
- Graduated from Glenwood HS (Chatham, (IL), where he played final prep season and finished senior season with a 9-2 record, 1.87 ERA and 153 strikeouts...Named to All-State First Team.
- Played first three high school seasons at Nokomis HS (Nokomis, IL)...Received All-Conference honors all four years of high school.
- Grew up as a St. Louis Cardinals fan...Favorite football team is Chicago Bears...Favorite movies are The Sandlot and Major League.
- Father, Kris Detmers, played six seasons in minors as a left-handed pitcher after being drafted in the 22nd round of 1993 draft by St. Louis...Grandfather played college football.

MAJOR LEAGUE HITTING TOTALS

	AVG	AB	R	Н	2B	3B	HR	RBI	SH	SF	HBP	BB	IBB	SO	SB	CS	GDP	SLG	OBP
CAREER	.000	1	0	0	0	0	0	0	0	0	0	1	0	1	0	0	0	.000	.500

CAREER FIELDING

POS	PCT	G	PO	Α	E	TC	DP
P	1.000	5	0	2	0	2	0







JHONATHAN DIAZ

#74

BORN: SEPT. 13, 1996 BIRTHPLACE: VALENCIA, VZ MLB SERVICE: 17 DAYS OPENING DAY AGE: 25 RESIDES: VALENCIA, VZ

ACQUIRED: SIGNED AS MINOR LEAGUE FREE AGENT, NOV. 17, 2020 Signed Thru: 2022; Under Club Control; 0/3 options Used

HEIGHT: 6-0 WEIGHT: 170 BATS: L THROWS: L

DIAZ'S LIFETIME PITCHING RECORD

Year Club	W-L	ERA	G	GS	CG	GF S	НО	SV	IP	н	R	ER	HR	НВ	ВВ	IBB	so	WP	ВК	BAA
2014— Red Sox (DSL)	6-2	1.63	14	14	0	0	0	0	66.1	46	15	12	1	3	16	0	54	8	0	.197
2015—								D	ID NOT P	LAY										
2016- Red Sox (GCL)	4-4	2.85	13	12	0	0	0	0	60.0	52	28	19	2	4	18	0	57	5	0	.235
2017 — Greenville	6-6	4.57	18	18	0	0	0	0	88.2	101	57	45	4	8	28	0	80	4	0	.289
2018 — Greenville	11-8	3.00	26	26	1	0	0	0	153.0	123	60	51	6	16	39	0	147	12	0	.223
Salem	0-1	6.23	1	1	0	0	0	0	4.1	7	3	3	1	1	2	0	4	0	0	.368
2019— Salem	9-8	3.86	27	27	0	0	0	0	128.1	121	63	55	6	19	54	0	118	10	0	.249
2020—						D	ID NO	OT PL	AY - No N	1inor Le	eague S	eason								
2021 — Rocket City	5-3	3.98	13	9	1	1	0	0	61.0	50	27	27	5	13	12	0	78	3	0	.223
Salt Lake	0-3	4.11	3	3	0	0	0	0	15.1	15	7	7	0	4	8	0	14	0	0	.250
LAA	1-0	4.15	3	2	0	1	0	0	13.0	11	6	6	1	1	7	0	9	0	0	.220
MAJOR TOTALS	1-0	4.15	3	2	0	1	0	0	13.0	11	6	6	1	1	7	0	9	0	0	.220
MINOR TOTALS	41-35	3.42	115	110	2	1	0	0	577.0	515	260	219	25	68	177	0	552	42	0	.240

2021 SEASON

- ◆ Started season with Double-A Rocket City, where he totaled 13 appearances (nine starts) for the Trash Pandas, going 5-3 with a 3.98 ERA (61 IP 27 ER) and 78 strikeouts...Pitched 4.0 innings in relief in the first ever game in franchise history on May 5 at Chattanooga.
- Earned complete game victory for Rocket City on July 29 vs. Birmingham.
- Promoted to Triple-A Salt Lake on Aug. 26, totaling three starts for Bees before receiving Major League call-up.
 Had contract selected by Angels on Sept. 17 and made Major League debut that night with start vs. Oakland (ND;
- 1.2 IP, 2 H, 2 ER, 4 BB, 2 SO)...Recorded first Major League strikeout vs. Chad Pinder in 1st inning.
 Earned first Major League win in relief, Sept. 25 vs. Seattle at Angel Stadium, after tossing 7.0 innings and allowing one earned run on three hits with one walk and four strikeouts; marked longest traditional relief appearance for any Angels pitcher since Vern Ruhle on Aug. 3, 1986 vs. Seattle.

NOTABLE MINOR LEAGUE AWARDS AND HONORS

◆ 2018 MiLB.com Organization All-Star.

CAREER TRANSACTIONS

- July 2, 2013...Signed by Red Sox as international free agent.
- Nov. 17, 2020...Signed by Angels as minor league free agent.

PERSONAL/MISC

- Jhonathan Alexander Diaz.
- ♦ Pitched in Venezuelan Winter League for Leones del Caracas during 2021-22 offseason.
- Was not selected to Red Sox Player Pool during 2020 season.
- Among Boston minor leaguers in 2019, ranked tied for first in starts, second in wins, fifth in opponent batting average (.249), sixth in strikeouts, seventh in ERA and eighth in innings pitched and WHIP (1.36).
- Represented Red Sox in 2019 Arizona Fall League and pitched in eight games (10.1 IP) for the Peoria Javelinas.
- In 2018, led all Boston minor leaguers in innings pitched and was second in strikeouts.
- Missed entire 2015 season with a knee injury.
- Originally signed by Red Sox scouts Eddie Romero and Angel Escobar.

CAREER FIELDING

POS	PCT	G	PO	Α	E	TC	DP
P	1.000	3	1	2	0	3	1







MATT DUFFY

#5

OPENING DAY AGE: 31

RESIDES: PEORIA. AZ

BORN: JAN. 15, 1991 BIRTHPLACE: LONG BEACH, CA

MLB SERVICE: 6 YEARS, 159 DAYS

ACQUIRED: SIGNED AS A MAJOR LEAGUE FREE AGENT MAR. 16, 2022 Signed Thru: 2022; Signed One-Year Contract, Mar. 16, 2022

HEIGHT: 6-2 WEIGHT: 190 BATS: R THROWS: R

DUFFY'S LIFETIME PLAYING RECORD

Club	AVG	G	AB	R	Н	2B	3B	HR	RBI	SH	SF	HP	ВВ	IBB	SO	SB	CS	GDP	SLG	OBP	E
Salem-Keizer	.247	47	182	31	45	4	0	1	16	0	1	7	26	0	22	10	1	7	.286	.361	13
Augusta	.307	78	287	48	88	14	3	4	43	3	1	3	45	1	41	22	6	7	.418	.405	11
San Jose	.292	26	106	17	31	6	1	5	14	1	0	1	7	0	16	3	1	2	.509	.342	3
Richmond	.332★	97	367	53	122	24	4	3	62	0	6	2	42	2	66	20	4	8	.444	.398	15
SAN FRANCISCO	.267	34	60	5	16	2	0	0	8	1	0	2	1	0	14	0	1	1	.300	.302	2
SAN FRANCISCO	.295	149	573	77	169	28	6	12	77	2	2	5	30	0	96	12	0	22	.428	.334	14
SAN FRANCISCO	0.253	70	257	32	65	11	2	4	21	2	3	4	20	0	40	8	4	9	.358	.313	5
Sacramento (1).333	2	6	2	2	1	0	0	1	0	0	0	1	0	1	0	0	0	.500	.429	0
Charlotte (1)	.500	2	6	0	3	1	0	0	1	0	0	0	0	0	0	0	0	0	.667	.500	0
Durham (1)	.182	3	11	0	2	0	0	0	0	0	0	0	1	0	2	0	0	1	.182	.250	0
TAMPA BAY	.276	21	76	9	21	3	0	1	7	0	1	0	3	0	13	0	1	4	.355	.300	0
Charlotte (1)	.250	3	8	0	2	0	0	0	0	0	0	0	0	0	1	0	0	0	.250	.250	0
TAMPA BAY	.294	132	503	59	148	22	1	4	44	1	2	7	47	1	93	12	6	12	.366	.361	13
Charlotte (1)	.667	1	3	0	2	0	0	0	1	0	0	0	0	0	0	0	0	0	.667	.667	1
Charlotte (1)	.250	7	16	4	4	0	1	1	1	0	0	2	5	0	1	0	0	1	.563	.478	0
Durham (1)	.273	9	33	4	9	1	0	1	9	0	1	1	1	0	5	0	0	1	.394	.306	0
Rays (GCL) (1)	.250	3	8	1	2	1	0	0	1	0	0	0	0	0	1	0	0	0	.375	.250	1
TAMPA BAY	.252	46	147	12	37	8	0	1	12	0	1	2	19	0	29	0	1	4	.327	.343	7
NEW YORK (A.L.)					D	ID NC	T PLA	4Y — 1	lo Mi	nor L	eague	Seas	son							
CHICAGO (N.I).287	97	289	45	83	12	0	5	30	0	1	7	25	0	63	8	1	16	.381	.357	5
Iowa (1)	.313	5	16	0	5	1	0	0	1	0	1	0	2	0	4	0	0	1	.375	.368	1
RTOTALS	.283	549	1905	239	539	86	9	27	199	6	10	27	145	1	348	40	14	68	.380	.341	46
TALS	.284	199	726	80	206	33	1	6	63	1	4	9	69	1	135	12	8	20	.357	.351	20
	282	350	1179	159	333	53	8	21	136	5	6	18	76	0	213	28	6	48	.394	.334	26
	Salem-Keizer Augusta San Jose Richmond SAN FRANCISCC SAN FRANCISCC SAN FRANCISCC SACramento (1 Charlotte (1) Durham (1) TAMPA BAY Charlotte (1) TAMPA BAY Charlotte (1) Durham (1) Rays (GCL) (1) TAMPA BAY NEWYORK (A.L. CHICAGO (N.I. IOWA (1) R TOTALS	Salem-Keizer .247 Augusta .307 San Jose .292 San Jose .295 San FRANCISCO .267 SAN FRANCISCO .253 Sacramento (1) .333 Charlotte (1) .500 Durham (1) .182 TAMPA BAY .294 Charlotte (1) .250 TAMPA BAY .294 Charlotte (1) .250 Durham (1) .273 Rays (GCL) (1) .250 TAMPA BAY .252 NEW YORK (ALL) OCHICAGO (N.L.).287 Iowa (1) .313	Salem-Keizer .247 47 Augusta .307 78 San Jose .292 26 Richmond .332 ★ 97 SAN FRANCISCO .267 34 SAN FRANCISCO .253 70 Sacramento (1) .333 2 C Charlotte (1) .500 2 Durham (1) .182 3 TAMPA BAY .276 21 Charlotte (1) .250 3 TAMPA BAY .294 132 Charlotte (1) .250 7 Durham (1) .250 7 Durham (1) .250 7 Durham (1) .273 9 Rays (GCL) (1) .250 3 TAMPA BAY .294 46 NEW YORK (ALL CHICAGO (N.L.) .287 97 IOWAI (1) .313 5 RTOTALS .283 549	Salem-Keizer .247 47 182 Augusta .307 78 287 San Jose .292 26 106 Richmond .332 ★ 97 367 SAN FRANCISCO.267 34 60 SAN FRANCISCO.255 70 257 SACARMENTO .250 2 6 Charlotte (1) .500 2 6 Charlotte (1) .182 3 11 TAMPA BAY .276 21 76 Charlotte (1) .250 3 8 TAMPA BAY .294 132 503 Charlotte (1) .667 1 3 Charlotte (1) .667 1 3 Charlotte (1) .250 7 16 Durham (1) .273 9 33 Rays (GCL) (1) .250 3 8 TAMPA BAY .294 132 503 Charlotte (1) .250 4 147 NEW YORK (AL) NEW YORK (AL) LOTAL .281 549 1905	Salem-Keizer .247 47 182 31 Augusta .307 78 287 48 San Jose .292 26 106 17 Richmond .332 ★ 97 367 53 SAN FRANCISCO .267 34 60 5 SAN FRANCISCO .257 34 57 SAN FRANCISCO .253 70 257 32 Sacramento (1).333 2 6 2 Charlotte (1) .500 2 6 0 Durham (1) .182 3 11 0 9 Charlotte (1) .250 3 8 0 TAMPA BAY .276 21 76 9 Charlotte (1) .250 3 8 0 TAMPA BAY .294 132 503 59 Charlotte (1) .250 7 16 4 Durham (1) .273 9 33 4 Rays (GCL) (1) .250 7 16 4 Rays (GCL) (1) .250 3 8 1 TAMPA BAY .274 132 503 59 Charlotte (1) .250 7 16 4 Rays (GCL) (1) .250 7 28 11 TAMPA BAY .294 12 CHICAGO (N.L.) .287 97 289 45 LOWAGO (N.L.) .287 97 289 45	Salem-Keizer .247	Salem-Keizer .247 47 182 31 45 4 Augusta .307 78 287 48 88 14 San Jose .292 26 106 17 31 6 Richmond .332★ 97 367 53 122 24 SAN FRANCISCO .267 34 60 5 16 2 SAN FRANCISCO .257 37 7 169 28 SAN FRANCISCO .253 70 257 32 65 11 Sacramento (1).333 2 6 2 2 1 Charlotte (1) .500 2 6 0 3 1 Durham (1) .182 3 11 0 2 0 TAMPA BAY .276 21 76 9 21 3 Charlotte (1) .250 3 8 0 2 0 TAMPA BAY .294 132 503 59 148 22 Charlotte (1) .250 7 16 4 0 Durham (1) .182 3 1 0 2 0 TAMPA BAY .294 132 503 59 148 22 Charlotte (1) .250 7 16 4 0 Durham (1) .273 9 33 4 9 1 Rays (GCL) (1) .250 3 8 1 2 1 TAMPA BAY .275 46 147 12 37 8 NEW YORK (ALL CHICAGO (N.L.) .287 97 289 45 83 12 IOWAI (1) .313 5 16 0 5 11 RTOTALS .283 549 1905 239 539 86	Salem-Keizer .247 47 182 31 45 4 0 Augusta .307 78 287 48 88 14 3 San Jose .292 26 106 17 31 6 1 Richmond .332 ★ 97 367 53 122 24 4 SAN FRANCISCO .267 34 60 5 16 2 0 SAN FRANCISCO .257 34 57 77 169 28 6 SAN FRANCISCO .253 70 257 32 65 11 2 Sacramento (1).333 2 6 2 2 1 0 0 Charlotte (1) .500 2 6 0 3 1 0 Charlotte (1) .500 2 6 0 3 1 0 Charlotte (1) .250 3 11 0 2 0 0 TAMPA BAY .276 21 76 9 21 3 0 Charlotte (1) .250 3 8 0 2 0 0 TAMPA BAY .294 132 503 59 148 22 1 Charlotte (1) .250 7 16 4 0 0 Charlotte (1) .250 7 16 0 0 0 0 Charlotte (1) .250 7 16 0 0 0 0 0 Charlotte (1) .250 7 16 0 0 0 0 0 Charlotte (1) .250 7 16 0 0 0 0 0 Charlotte (1) .250 7 16 0 0 0 0 0 0 Charlotte (1) .250 7 16 0 0 0 0 0 0 Charlotte (1) .250 7 16 0 0 0 0 0 0 0 Charlotte (1) .250 7 16 0 0 0 0 0 0 0 0 0 0 0 0 0 0 0 0 0 0	Salem-Keizer .247 47 182 31 45 4 0 1 Augusta .307 78 287 48 88 14 3 4 San Jose .292 26 106 17 31 6 1 5 Richmond .332★ 97 367 53 122 24 4 3 SANFRANCISCO.267 34 60 5 16 2 0 0 SANFRANCISCO.255 149 573 77 169 28 6 12 SANFRANCISCO.253 70 257 32 65 11 2 4 Sacramento (1).333 2 6 2 2 1 0 0 Charlotte (1) .500 2 6 0 3 1 0 0 Durham (1) .182 3 11 0 2 0 0 0 TAMPA BAY .276 21 76 9 21 3 0 1 Charlotte (1) .250 3 8 0 2 0 0 0 TAMPA BAY .294 132 503 59 148 22 1 4 Charlotte (1) .250 7 16 4 4 0 1 1 Durham (1) .125 3 8 1 2 0 0 Durham (1) .273 9 33 4 9 1 0 1 Rays (GCL) (1) .250 3 8 1 2 1 0 0 TAMPA BAY .294 132 503 59 148 22 1 0 Durham (1) .250 7 16 4 4 0 1 1 Durham (1) .273 9 33 4 9 1 0 1 Rays (GCL) (1) .250 3 8 1 2 0 0 TAMPA BAY .252 46 147 12 37 8 0 1 TAMPA BAY .252 46 147 12 37 8 0 1 TAMPA BAY .252 46 147 12 37 8 0 1 NEW YORK (AL. DID NOT PLA CHICAGO (N.L.).287 97 289 45 83 12 0 5 IOWA (1) .313 5 16 0 5 1 0 0 TOTALS .283 549 1905 239 539 86 9 27	Salem-Keizer .247											

★ led or tied for league lead

(1) rehab assignment

Disabling Injuries: 2021 — Low back strain; disabled May 25 - July 23

Disabled Apr. 13-16

2019 — Left hamstring tightness; disabled Mar. 25 - July 22 2018 — Right hamstring strain; disabled Apr. 17 - Apr. 26

2017 — Recovery from left Achilles surgery; disabled Apr. 1 - end of season

2016 — Left Achilles injury; disabled Sept. 8 - end of season Strained left Achilles; disabled June 20 - Aug. 10

2021 SEASON

- Totaled 97 games with Cubs and appeared at third base (56 G), second base (21 G), shortstop (5 G), left field (3 G), first base (2 G) and pitcher (1 G).
- Ranked second in batting average (.287) and on-base percentage (.357) amongst Cubs players with 90+ games played.
- ◆ Tallied two separate 10-plus game hitting streaks, including a career-high 13-game stretch from Sept. 19-end of the season...Hit .408 (20/49) with six doubles and six RBI during the 13-game run.
- ◆ Batted .312 (22/74) in 25 games from Apr. 21 May 18 after beginning year hitting .091 (1/11) in his first 11 games.
- ♦ Went 3-for-5 with a double, a homer and a career high-tying five RBI on May 15 in Detroit.
- Hit safely in 39 of 52 games after Aug. 1, batting .320 (57/178) with eight doubles, four homers and 18 RBI.
- Notched his first career multi-homer game and grand slam, while recording a career-high tying five RBI on Sept. 5 vs.
 Pittsburgh...The two homers equaled the total HR from his previous 197 games combined dating to June 17, 2018.





CAREER SUMMARY

- Veteran of six big league seasons and was a member of Giants 2014 World Series Champion team.
- Enters 2022 with an active 13 game hit streak; third longest active streak to start the 2022 season, behind Trea Turner
 (19) and Starlin Castro (14).
- Finished second in BBWAA N.L. Rookie of the Year voting behind unanimous winner Kris Bryant.
- Won the 2015 Willie Mac Award, which is given to the Giants player who best exemplifies the inspiration, character
 and leadership that Hall of Famer Willie McCovey demonstrated...Was first ever rookie to win the award.
- Won 2015 Barney Nugent Award, given by the Giants players to the individual in his first MLB Spring Training camp
 whose performance best exemplifies the spirit of the club.
- Played in first MLB game with Giants on Aug. 1, 2014 against the Mets at Citi Field...Appeared in resumption of suspended game from May 22, 2014 vs. Colorado that resumed 102 days later on Sept. 2, which statistically makes his official MLB debut date as May 22, 2014.

MAJOR LEAGUE SUMMARY

2020

- Started year in Rangers organization after signing a minor league deal in February 2020...Was a non-roster invitee to Rangers Major League Spring Training, but was released on June 27 after the start of Summer Camp.
- Signed a minor league deal with Yankees the day after being released by Texas and spent entire season at New York's
 Alternate Training Site in Scranton/Wilkes-Barre, PA.

2019

- In final season with the Rays, was limited to just 46 games, including 41 starts at third base...Opened year on 10-day IL with a left hamstring strain.
- Had three stints on rehab assignment (May 3-6; May 13-23; July 4-23) with Single-A Charlotte, the Rookie League GCL Rays and Triple-A Durham before being activated on July 23.
- Batted .290 (20/69) in first 18 games with the Rays before going 3-for-39 over next 13 contests, falling to .213
 on September 3...Had a .359 (14/39) average in final 15 games, including season-best seven-game hitting streak,
 September 17-28.
- ◆ Tied career high with four hits, August 12 at San Diego.
- Homered on Sept. 28 at Toronto, his first long ball since June 16, 2018 at Yankees and snapping a career-long homerless drought at 427 at-bats, the longest active span in MLB.

2018

- With Rays, ranked 12th among A.L. qualifiers in batting average (.294) while setting career marks for walks (47), steals (12-tied) and on-base percentage (.361)...Started 121 games at third base and five at DH.
- ◆ Was batting above .300 as late as September 20, but went 1-for-13 in last five games.
- Of 148 hits, just 27 (18.2%) went for extra bases, lowest in the Majors and third-lowest in Tampa Bay history.
- Was Tampa Bay's Opening Day third baseman on Mar. 29 vs. Boston, his first MLB game since Sept. 5, 2016 vs. Baltimore.
- Had a career-best four hits, Apr. 28 at Boston...Had first career leadoff homer, June 14 vs. Yankees.

2017

- Missed nearly entire season recovering from heel surgery and with left Achilles issues.
- Spent year on Rays 10-day DL, and played in three games on rehab assignment at Adv.-A Charlotte in mid-May, but
 experience renewed soreness in left Achilles and did not play again in the regular season.
- ◆ Had calcium deposit removed from left heel by Dr. Bob Anderson on June 21.
- Appeared in instructional league games at the end of September.

2016

- Combined to bat .258 (86/333) with five homers and 28 RBI in 91 games with Giants and Rays.
- Started 66 games at third with the Giants...Had a homer and four RBI in season opener on April 4 at Milwaukee.
- Was placed on 15-day DL on June 21 with a strained left Achilles, ending MLB's longest active consecutive games streak at 188.
- Was traded to Tampa Bay on August 1 (as part of deal for LHP Matt Moore) while on the DL and activated on August 12...Took over as Rays regular shortstop, starting 18 games without an error in 55 total chances.
- Went back on DL Sept. 8 and had season-ending surgery on his left heel the following day...Dr. Bob Anderson removed
 the bursa from the heel and debrided (cleaned) the bone abnormality.

2015

- In his first full MLB season with Giants, ranked among N.L. leaders in triples (6, tied 8th), hits (169, 12th) and batting average (.295, 14th)...Set career marks for games (149), runs (77), doubles (28), homers (12) and RBI (77).
- ♦ Finished second in BBWAA N.L. Rookie of the Year voting behind unanimous winner Kris Bryant.



- Was just the third Giants rookie with at least 70 runs, 70 RBI and 10 steals, joining Orlando Cepeda (1958) and Chili Davis (1982).
- Made starts at third base (129), second base (7), first base (1), and shortstop (1), taking over at starting third base in mid-May.
- Also finished among league qualifying leaders in batting average with RISP (2nd, .366) and vs. RHP (8th, .310).
- Had 91 hits after the All-Star break, third-most in the National League.
- Ranked second among N.L. third basemen in defensive runs saved (12).
- Hit first career home run, April 15 off Colorado's Boone Logan and collected career-high five RBI, May 12 at Houston.
- Was first San Francisco rookie ever to win the Willie Mac Award (since 1980), which is given to the Giants player who best exemplifies the inspiration, character and leadership that Hall of Famer Willie McCovey demonstrated.
- Also earned the Barney Nugent Award, given by the Giants players to the individual in his first MLB Spring Training camp whose performance best exemplifies the spirit of the club.

2014

- ◆ Won the Eastern League batting title with a .332 average at Double-A Richmond...Was selected to the league's midseason and postseason All-Star Teams.
- Recalled by Giants on Aug. 1, and got the start at second base in his MLB debut that night against the Mets at Citi Field... Singled off Jon Niese for first hit.
- Appeared in suspended game from May 22 vs. Colorado that resumed 102 days later on September 2, so statistically his official MLB debut date is May 22...At age 23, was the youngest player on the Giants active roster throughout the playoffs.

POSTSFASON SUMMARY

- Made postseason debut in 2014 with eventual World Series Champion Giants...Appeared in eight postseason games for San Francisco...Scored game-tying run in 9th inning of NLCS Game 2 at St. Louis...Recorded first career postseason hit with a pinch-hit single in World Series Game 4 vs. Royals LHP Jason Vargas.
- Returned to postseason in 2019 with Rays and started at third base in A.L. Wild Card Game vs. Oakland, singling in lone at bat...Saw action as a defensive replacement at third base in Games 2 and 4 of ALDS vs. Houston, going 2-for-4.

WILD CARD GAME TOTALS

Year	Club, Opp	AVG	G	AB	K	н	ZB	38	нк	KBI	SH	SF	HRA	RR	IRR	SO	SB	CS GD	SLG	ORP	E
2014-	- SF, PIT							DIL	NOT	PLAY											
2019-	-TB, OAK	1.000	1	1	1	1	0	0	0	0	0	0	0	0	0	0	0	0	1.000	1.000	0

DIVISION SERIES TOTALS

Year Club, Opp	AVG	G	AB	R	н	2B	3B	HR	RBI	SH	SF	HBP	ВВ	IBB	SO	SB	CS	GDP	SLG	OBP	Ε
2014— SF, WSH	.000	4	4	0	0	0	0	0	0	0	0	0	0	0	1	0	0	0	.000	.000	0
2019-TB, HOU	.500	2	4	1	2	0	0	0	0	0	0	0	0	0	0	0	0	0	.500	.500	0
Totals	.250	6	8	1	2	0	0	0	0	0	0	0	0	0	1	0	0	0	.250	.250	0

CHAMPIONSHIP SERIES TOTALS

Year Club, Opp	AVG	G	AB	R	Н	2B	3B	HR	RBI	SH	SF	HBP	BB	IBB	SO	SB	CS (GDP	SLG	OBP	E
2014—SF,STL	.000	2	0	1	0	0	0	0	0	1	0	0	0	0	0	0	0	0	.000	.000	0

WORLD SERIES TOTALS

Yea	ır Club, Opp	AVG	G	AB	R	Н	2B	3B	HR	RBI	SH	SF	HBP	BB	IBB	SO	SB	CS (GDP	SLG	OBP	E
201	4— SF, KC	.500	2	2	1	1	0	0	0	0	0	0	0	0	0	1	0	0	0	.500	.500	0

NOTABLE MINOR LEAGUE AWARDS AND HONORS

- 2014 Eastern League Mid-Season and Post-Season All-Star...MiLB.com Organization All-Star...Eastern League Player of the Week (May 12).
- 2013 South Atlantic League Mid-Season All-Star.

CAREER TRANSACTIONS

- June 5, 2012...Selected by Giants in 18th round of First-Year Player Draft (signed June 12, 2012).
- Aug. 1, 2016...Traded by Giants with INF Lucius Fox and RHP Michael Santos to Rays for LHP Matt Moore.
- Jan. 30, 2020...Signed with Rangers as minor league free agent.
- June 28, 2020... Signed with Yankees as minor league free agent.
- Dec. 16, 2020...Signed with Cubs as minor league free agent.
- Mar. 16, 2022... Signed with Angels to a one-year Major League contract.





PERSONAL/MISC

- Matthew Michael Duffy.
- Played three seasons at Long Beach State University.
- Was with Orleans in the Cape Cod League suring the summer of 2011.
- ◆ Two-time all-state baseball selection at Lakewood HS (CA), where he graduated in 2009... Batted .409 as a junior and .380 in senior season, when Lakewood won the league championship.
- Has served on the Advisory Board of the Taylor Hooton Foundation.
- Often refers to "The Mental Keys to Hitting" by sports psychologist Harvey Dorfman.
- Despite throwing and hitting right-handed, is a natural lefty.
- Began taking baseball seriously as a 13-year-old, when he would field 200 grounders a day from his father, Tom, a contractor and amateur photographer.
- Originally signed by Giants scout Brad Cameron.

MISCELLANEOUS STATS

CAREER MULTIPLE-HOME RUN GAMES (1)

TWO-HR GAMES (1)

Sept. 5, 2021 vs. PIT

CAREER GRAND SLAMS HOME RUNS (1)

Sept. 5, 2021 vs. PIT

CAREER LEADOFF HOME RUNS (1)

June 14, 2018 at NYY

CAREER WALK-OFF PLATE APPEARANCE / HIT / RBI (3)

June 13, 2018 vs. TOR (RBI single; 9th) May 7, 2016 vs. COL (RBI double; 13th) May 10, 2015 vs. MIA (RBI single; 9th)


CAREER FIELDING

POS	PCT	G	PO	Α	E	TC	DP
1B	1.000	3	3	0	0	3	0
2B	.978	39	56	77	3	136	21
3B	.964	433	266	829	41	1136	75
SS	.980	35	32	67	2	101	15
OF	1.000	3	4	0	0	4	0
P	1.000	1	0	1	0	1	0

DUFFY'S CAREER HIGHS

	SEASON		GAME
AVG	.295 — 2015	Н	4 — 8/12/19 at SD
Н	169 — 2015	HR	2 — 9/5/21 vs. PIT
R	77 — 2015	R	3 — 4 times; last, 5/5/21 vs. LAD
BB	47 — 2015	BB	2 — 9 times; last, 4/29/21 at ATL
2B	28 — 2015	2B	2 — 4 times; last, 6/9/18 vs. SEA
HR	12 — 2015	RBI	5 — 3 times; last, 9/5/21 vs. PIT
RBI	77 — 2015	SB	2 — 3 times; last, 5/25/16 vs. SD
SB	12 — 2018 & 2015	Hit Streak	13 — Sept. 19 - Oct, 3, 2021 (active entering 2022)





DAVID FLETCHER

#22

BORN: MAY 31, 1994 BIRTHPLACE: ORANGE, CA OPENING DAY AGE: 27 RESIDES: CYPRESS, CA

MLB SERVICE: 3 YEARS,111 DAYS

ACQUIRED: SELECTED IN THE SIXTH ROUND OF THE 2015 FIRST-YEAR PLAYER

DRAFT

SIGNED THRU: 2025

HEIGHT: 5-9 WEIGHT: 185 BATS: R THROWS: R

FLETCHER'S LIFETIME PLAYING RECORD

Year	Club	AVG	G	AB	R	н	2B	3B	HR	RBI	SH	SF	HBP	BB	IBB	SO	SB	CS	GDP	SLG	OBP	E
2015—	Orem	.331	37	160	28	53	12	4	0	30	1	1	1	16	0	9	11	4	4	.456	.391	6
	Burlington	.283	32	120	18	34	4	1	1	10	1	1	2	12	0	13	6	1	2	.358	.358	3
2016—	Inland Empire	.275	78	324	42	89	12	1	3	31	6	2	1	22	0	43	15	3	10	.346	.321	6
	Arkansas	.300	20	80	10	24	6	0	0	6	0	0	0	3	0	13	1	0	2	.375	.325	0
2017—	Mobile	.276	64	243	32	67	14	1	1	22	2	2	4	21	1	30	12	5	8	.354	.341	1
	Salt Lake	.254	47	205	27	52	6	1	2	17	3	0	3	6	0	25	8	1	2	.322	.285	3
2018—	Salt Lake	.350	58	254	55	89	25	5	6	37	1	1	3	16	0	21	7	2	8	.559	.394	4
	LAA	.275	80	284	35	78	18	2	1	25	3	2	3	15	0	34	3	0	7	.363	.316	2
2019—	LAA	.290	154	596	83	173	30	4	6	49	1	1	0	55	2	64	8	3	8	.384	.350	8
2020—	LAA	.319	49	207	31	66	13	0	3	18	1	2	0	20	0	25	2	1	4	.425	.376	6
2021—	LAA	.262	157	626	74	164	27	3	2	47	6	1	1	31	1	60	15	3	10	.324	.297	8
MAJOR	R TOTALS	.281	440	1713	223	481	88	9	12	139	11	6	4	121	3	183	28	7	29	.364	.329	24
MINOR	TOTALS	.282	278	1132	157	319	54	8	7	116	13	6	11	80	1	133	53	14	28	.362	.334	19

Disabling Injuries: 2020 — left ankle sprain; disabled Sept. 3 (retro to Aug. 31) - Sept. 12.

2021 SEASON

- Prior to the season, signed a five-year extension with the Angels which includes two Club options for 2026 and 2027.
- In fourth Major League season, paced the team in hits (164) for the third straight season...Ranked second on the Club in average, runs scored, doubles, stolen bases, was tied for third in triples and third in RBI.
- Established a new career high with 15 stolen bases...Was the first Angels second baseman with at least 15 steals in a season since Adam Kennedy in 2006.
- Was the hardest player in the American League (2nd in Majors) to strikeout, posting an 11.08 PA/K rate.
- Recorded a 26-game hit streak from June 13-July 18, the second-longest hit streak in franchise history (Garret Anderson, 28 games)...Tabbed as the American League Player of the Week for the period of July 5-11 after batting .593 (16/27) with two doubles, two HR and seven RBI...Also had an 0-for-32 skid from Sept. 20 through his first at-bat Oct. 2.
- ◆ Winner of the Cub's "Heart and Hustle Award"...Also won in 2019 (no award was presented in 2020).

CAREER SUMMARY

- Southern California native sits 19 hits shy of 500 for career... Since the start of 2018 season, leads all Angels with 481 hits (Trout ranks second with 370)...Since making big league debut June 13, 2018, ranks sixth in the American League in hits...In same span, .281 average ranks fifth in the Junior Circuit (min. 1800 PA).
- Two-time Angels Heart and Hustle Award recipient...Named A.L. Player of the Week (July 5-11, 2021)...Recognized by MLB, Aug. 17, 2020 for the "Play of the Week".
- Gold Glove finalist at second base in 2021 (Marcus Semien).

CONTACT SOLUTION

In 2021, Fletcher became the sixth Angel all-time to log 150 hits, 25 doubles and 15 steals while striking out 60 times or less in a single season joining Albie Pearson, Don Baylor, Rod Carew, David Eckstein and Orlando Cabrera.

HIT RECORD

David Flethcer is the first player to lead the team in hits for three consecutive seasons (2019-21) since Garret Anderson from 2001-03... The Angels have never had a player pace the team in hits for four straight years.









MAJOR LEAGUE SUMMARY

2020

- Completed third big league season with the Angels and led the Club in average, hits and doubles...The .319 average ranked third in the American League (10th in the Majors) while his 66 hits were good for fifth (T11th in the Majors)...Was the thirdhardest player to strike out in the Junior Circuit (5th in Majors), registering a 9.20 PA/K rate and paced the Majors in with a 92% contact rate
- Received a 10th place vote for American League MVP.
- Recognized by MLB, Aug. 17, for the "Play of the Week"...Was the first Halo infielder to win the honors since Albert Pujols in 2012...Logged career-best 16-game hit streak from July 31-Aug.
- Saw action at four different positions: shortstop (27), second base (15), third base (8) and right field (1).
- Ranked third on the Club in fWAR (1.6), trailing Rendon and Trout.

2019

- ◆ In second big league season and first full, led Angels in games (154), hits (173) and doubles (30) and ranked second in average (.290) behind only Mike Trout (.291)...Last Halo with more hits in a single season was Howie Kendrick (181) in 2014...Was the first Halo third baseman with 30 doubles in a season since Chone Figgins (30 2B's) in 2009 (min. 50% of games at third).
- Appeared defensively at five different positions: third base (90), shortstop (39), second base (42), left field (21) and right field (2)...Prior to 2019, had never started a game in the outfield at any of the following levels: high school, college, minors, Major Leagues.
- Named a finalist for the Rawlings Gold Glove Award at third base (award won by Oakland's Matt Chapman)...His six errors at third were tied for the second-fewest in A.L. (min. 600 innings) while his .970 fielding percentage ranked fourth...Combined to post an American League-leading .982 fielding percentage at all five positions (min. 1300 innings).
- Was second-hardest player to strikeout in Majors (10.20 PA/K).
- 88 first-half hits were the most by a Halo in their sophomore season since Mike Trout in 2012 (88).

2018

- After beginning the year with Triple-A Salt Lake, made Major League debut with Angels June 13th vs. Seattle (3/4, 3B, 2 RBI).
- From debut to his final game of season on Sept. 16th, ranked in the Top 5 by A.L. rookies in several categories including average (.275, 3rd), hits (78, 2nd), doubles (18, 3rd), runs (35, T4th) and OBP (.316, 4th)...Left game Sept. 16th in the 1st inning with a left hamstring strain.
- Defensively, appeared in 43 games at second base, 33 at third base, seven at shortstop and four in right field.

NOTABLE MINOR LEAGUE AWARDS AND HONORS

- 2017 Angels Organizational Defensive Player of the Month for May and June
- 2016 MiLB Organizational All-Star
- 2015 Milb Organizational All-Star

CARFER TRANSACTIONS

- June 10, 2015...Selected by the Angels in the sixth round of the First-Year Player Draft.
- April 1, 2021....Signed five-year extension with the Angels.



Since the start of the 2018 season,
David Fletcher (9.67 PA/K) has been the
hardest player in the Majors to strike
out and owns the Majors top contact
percentage (91.3%).

FLETCH'S FUN FACTS

High School - Cypress High School (10 miles from Angel Stadium)

College - Loyola Marymount University (Los Angeles, CA)

Favorite Baseball Player - David Eckstein

Favorite NFL Team - Carolina Panthers

Favorite Video Game - SuperSmash Bros.

Favorite Video Game System - N64



PERSONAL/MISC

- David Owen Fletcher...Originally signed by Angels scout Ben Diggins.
- He and wife Kierra were married Dec. 16, 2018.
- Teammates with Taylor Ward on Scottsdale Scorpions during 2016 Arizona Fall League.
- Grew up in Orange County, CA...Favorite player was former Angels David Eckstein who also wore 22.
- Brother Dominic is an outfielder in the Arizona Diamondbacks organization.
- Played collegiately at Loyola Marymount University (CA) from 2014-15...Majored in psychology...Garnered first team All-WCC honors as freshman and sophomore...Earned Freshman All-American accolades from Baseball America, Collegiate Baseball and the National Collegiate Baseball Writers Association...Claimed WCC Defensive Player of the Year, first team All-WCC and WCC All-Freshman team honors in first season...2015 LMU Male Athlete of the Year.
- 2013 graduate of Cypress High School (CA)...All-State and All-CIF his junior and senior seasons, including CIF Player of the Year as a senior...2013 Empire League Player of the Year...Team captain and led team to the 2013 CIF Championship at Dodger Stadium...Hit .437 with 38 runs scored and 23 stolen bases.
- Played in the Alaska League in 2013 where he was named a Gold Glove winner and best professional prospect.

MISCELLANEOUS STATS

CAREER LEADOFF HOME RUNS (5)

July 9, 2021 at SEA Sept. 21, 2019 at HOU May 8, 2019 at DET May 5, 2019 vs. HOU (in MTY, MX) July 12, 2018 vs. SEA

CARFFR FIFI DING

POS	PCT	G	PO	Α	E	TC	DP
2B	.990	242	383	552	9	944	129
3B	.972	131	57	225	8	290	22
SS	.980	93	92	199	6	297	32
OF	.979	28	46	0	1	47	0

FLETCHER'S CAREER HIGHS

	SEASON		GAME
AVG	.290 — 2019	Н	4 — 6 times; last, 7/11/21 at SEA
R	83 — 2019	R	3 — 5 times; last, 7/31/20 vs. HOU
Н	173 — 2019	HR	1 — 12 times; last, 8/11/20 vs. OAK
2B	30 — 2019	2B	2 — 6 times; last, 7/11/21 at SEA
HR	6 — 2019	RBI	5 — 2 times; last, 7/17/21 vs. SEA
RBI	49 — 2019	SB	2 — 2 times; last, 8/31/21 vs. NYY
SB	15 — 2021	Hit Streak	26 — June 13-July 17, 2021







JAKE GATEWOOD

#76

BORN: SEPT. 25, 1995

BIRTHPLACE: VISALIA, CA

ACQUIRED: SIGNED AS MINOR LEAGUE FREE AGENT, NOV. 16, 2021

SIGNED THRU: 2022: UNDER CLUB CONTROL: 0/3 OPTIONS USED

HEIGHT: 6-5 WEIGHT: 190 BATS: R THROWS: R

NON-ROSTER INVITEE

GATEWOOD'S LIFETIME PLAYING RECORD

Year Club	AVG	G	AB	R	Н	2B	3B	HR	RBI	SH	SF	НВР	ВВ	IBB	so	SB	CS	GDP	SLG	OBP	E
2014 - Brewers (AZL)	.206	50	204	19	42	6	0	3	32	1	4	0	13	0	71	7	8	5	.279	.249	9
2015 — Wisconsin	.209	55	177	16	37	5	1	4	16	0	0	2	14	0	65	5	0	3	.316	.275	12
Helena	.274	54	212	38	58	23	1	6	41	2	4	2	18	0	68	3	5	4	.476	.331	16
2016 — Wisconsin	.240	126	496	70	119	33	0	14	64	1	6	3	18	1	141	3	2	5	.391	.268	29
2017 — Carolina	.269	111	420	66	113	36★	1	11	53	0	3	4	43	2	132	7	5	4	.438	.340	14
Biloxi	.239	23	92	9	22	4	2	4	9	0	0	0	8	0	29	3	0	3	.457	.300	4
2018— Biloxi	.244	94	352	45	86	19	1	19	59	0	5	3	28	2	114	2	0	4	.466	.302	5
2019— Biloxi	.187	94	353	49	66	10	1	13	45	0	4	2	26	0	140	3	0	6	.331	.244	14
2020—					D	ID NOT	PLAY	' - No	Minor	Leagu	e Se	ason									
2021 — Salt Lake	.227	116	450	60	102	22	2	28	84	0	2	6	29	1	170	6	2	2	.471	.281	13
MINOR TOTALS	.234	723	2756	372	645	158	9	102	403	4	28	22	197	6	930	39	22	36	.409	.288	116

★ led or tied for league lead

2021 SEASON

- Spent entire season with Triple-A Salt Lake, and led Bees with 116 games, 28 home runs, 84 RBI and 212 total bases.
- Ranked tied for second in Triple-A West in home runs, extra-base hits (52) and total bases and was third in RBI.

CAREER HIGHLIGHTS

- ◆ Three-time MiLB.com Organization All-Star (2017-18 with Brewers and 2021 with Angels).
- Selected as 2016 Midwest League Mid-Season All-Star and 2017 Carolina League Mid-Season All-Star.
- ◆ In 2017, led Brewers farm system in doubles (40) and tied for fourth in hits (135).

CARFFR TRANSACTIONS

- June 5, 2014...Selected by Brewers in first round (41st overall) of First-Year Player Draft (signed June 14, 2014).
- Apr. 2, 2021...Signed by Angels as minor league free agent.
- ◆ Nov. 16, 2021... Signed by Angels as minor league free agent.

PERSONAL/MISC

- Henry Jacob Gatewood...On Twitter: @Jake_Gatewood2.
- 2022 marks first season as a non-roster invitee to Major League Spring Training.
- Represented Brewers in Arizona Fall League following 2017 and 2019 seasons...Selected to AFL Rising Stars Game in 2017.
- Underwent surgery Aug. 17, 2018 after suffering a torn left ACL on July 24, 2018...Surgery performed by Dr. Neal ElAttrache.
- Won the Junior Home Run Derby at Citi Field as part of the 2013 All-Star Game festivities..... A month later, won the 2013 Baseball Factory Home Run Derby at the Under Armour All-America Game at Wrigley Field.
- Graduate of Clovis HS (Clovis, CA)...Was committed to University of Southern California before signing with Brewers.
- His father, Henry, was a catcher and played seven seasons in the minors with Dodgers (1982-85), Twins (1986-87) and Cubs (1988).
- Originally signed by Brewers scout Dan Huston.





JIMMY HERGET

OPENING DAY AGE: 28

BORN: SEPT. 9, 1993 BIRTHPLACE: TAMPA, FL

RESIDES: TAMPA, FL

MLB SERVICE: 1 YEAR, 79 DAYS

ACQUIRED: SIGNED AS MINOR LEAGUE FREE AGENT, AUG.. 16, 2021 SIGNED THRU: 2022; UNDER CLUB CONTROL; 1/3 OPTIONS USED

HEIGHT: 6-3 WEIGHT: 180 BATS: R THROWS: R

HERGET'S LIFETIME PITCHING RECORD

Year Club	W-L	ERA	G	GS	CG	GF	SHO	SV	IP	н	R	ER	HR	НВ	ВВ	IBB	so	WP	ВК	BAA
2015— Billings	3-0	3.20	24	0	0	20	0	15★	25.1	16	9	9	1	4	11	0	26	3	0	.188
2016 — Daytona	4-4	1.78	50★	0	0	46	0	24★	60.2	47	16	12	3	2	22	0	83	0	2	.208
2017 — Pensacola	1-3	2.73	24	0	0	21	0	16	29.2	22	9	9	1	1	12	2	44	0	0	.202
Louisville	3-1	3.06	28	0	0	24	0	9	32.1	30	11	11	4	0	9	1	28	0	0	.248
2018 - Louisville	1-3	3.47	50	0	0	20	0	0	59.2	59	28	23	5	4	21	1	65	1	0	.253
2019 — Louisville	3-4	2.91	48	0	0	16	0	2	58.2	41	22	19	7	2	36	1	68	3	0	.193
CINCINNATI	0-0	4.26	5	0	0	4	0	0	6.1	8	3	3	2	0	3	0	0	0	0	.348
2020— TEXAS	1-0	3.20	20	1	0	6	0	0	19.2	13	7	7	2	2	14	1	17	0	0	.188
2021 - Round Rock	2-2	2.63	27	0	0	15	0	3	37.2	28	14	11	5	0	12	0	48	0	0	.196
TEXAS	0-1	9.00	4	0	0	1	0	0	4.0	5	5	4	1	1	0	0	2	0	0	.294
Salt Lake	0-1	13.50	4	0	0	2	0	0	4.2	7	7	7	1	1	3	1	5	0	0	.350
LAA	2-2	4.30	14	0	0	2	0	0	14.2	15	7	7	0	2	4	1	18	0	1	.283
MAJOR TOTALS	3-3	4.23	43	1	0	13	0	0	44.2	41	22	21	5	5	21	2	37	0	1	.253
A.L. TOTALS	3-3	4.23	38	1	0	9	0	0	38.1	33	19	18	3	5	18	2	37	0	1	.231
MINOR TOTALS	17-18	2.94	255	0	0	164	0	69	308.2	250	116	101	27	14	126	6	367	7	2	.218

★ led or tied for league lead

2021 SEASON

- Began season with Triple-A Round Rock, going 2-2 with three saves and a 2.63 ERA (37.2 IP 11 ER) and 48 strikeouts in 27 games for the Express.
- Had contract selected Rangers Aug. 2 and made season debut with Texas that night vs. Angels with 2.0 perfect innings.
- ◆ After four appearances with Texas was designated for assignment...Elected free agency Aug. 15.
- Signed a minor league contract with Angels, Aug. 16 and joined Triple-A Salt Lake.
- Made four appearances for Bees before having contract selected by Angels Aug. 31...Earned the win in his Halos debut that night vs. Yankees with 1.2 scoreless innings pitched.
- ◆ Earned win Sept. 7 at San Diego after working 2.0 perfect innings with two strikeouts.
- Was unscored upon in nine of 14 appearances for Angels and stranded 10 of 13 inherited runners.

MAJOR LEAGUE SUMMARY

2020

- Ranked second on Rangers staff in relief appearances (20) and relief IP (19.2) over two stints with Texas: July 31 - Aug. 10 and Aug. 12-end of season...Was unscored upon in 15 of the 20 appearances.
- Was scoreless in 16 of 20 outings, including one start (first of career) as an 'opener' on Sept. 18 at LAA (1.0 SHO IP, 2 BB)...Remains his only career start as a professional.
- After being briefly optioned to Rangers Alternate Training site, closed year with a 1.17 ERA (15.1 IP 2 ER) over final 15 games of sesaon.
- Compiled a 10.1-inning scoreless streak from Aug. 16 Sept. 11, which was second-longest streak by a Ranger in 2020 (18.0 IP - Lance Lynn).
- Recorded first career strikeout Aug. 1 vs. San Francisco (Austin Slater) in seventh MLB appearance.
- Earned first Major League win despite a blown save in final outing on Sept. 26 vs. HOU (1.0 IP, 1 ER); first Ranger to record a win and blown save in the same game since Alex Claudio on Sept. 1, 2017 vs. LAA.





2019

- Spent majority of season with Triple-A Louisville, where his team-high 48 games ranked fifth in International League...According to FanGraphs, ranked second on Bats and 15th in IL with a swinging strike pct. of 13.7% (min. 50 IP).
- Made Major League debut July 7 vs. Cleveland...Allowed HR to first (Greg Allen) and third (Jason Kipnis) batters faced in the big leagues.
- Totaled five appearances across three stints with Reds and did not allow a run in his final four outings (5.2 IP)
 after yielding three runs in his MLB debut.

NOTABLE MINOR LEAGUE AWARDS AND HONORS

- ◆ 2017 Futures Game selection...Southern League Mis-Season All-Star.
- ◆ 2016 Florida State League Mid-Season and Post-Season All-Star... Baseball America Class High-A All-Star.

CAREER TRANSACTIONS

- ◆ June 6, 2012... Selected by Braves in 40th round of First-Year Player Draft (did not sign).
- June 9, 2015... Selected by Reds in sixth round of First-Year Player Draft (signed June 12, 2015).
- ◆ Dec. 2, 2019... Claimed off waivers by Rangers from Reds.
- Dec. 11, 2020...Signed by Rangers to a Major League contract.
- ◆ Aug. 16, 2021...Signed by Angels as minor league free agent.

PERSONAL/MISC

- ◆ Jimmy Matthew Herget...Pronounced HER-get...On Twitter: @hergee20.
- Married wife, Katie, Jan. 11, 2020.
- ◆ In 2018 ranked 11th by MLB.com on list of Cincinnati's top prospects.
- In 2016, was named by Baeball America as Best Reliever in Florida State League and pitcher with Best Breaking Ball.
- ◆ Was a two-time first team All-American Athletic Conference honoree in three seasons at University of South Florida, going 25-11 with a 1.96 ERA (303 IP 66 ER) in 47 games for the Bulls
- Pitched for Bourne Braves in 2014 Cape Cod League.
- Graduated from Jefferson HS (Tampa, FL).
- Originally signed by Reds scout Greg Zunino..

CAREER FIELDING

POS	PCT	G	PO	Α	E	TC	DP
P	1.000	43	2	3	0	5	0

HERGET'S CAREER HIGHS

	SEASON		GAME
Wins	2 — 2021	SO	3 — 9/15/20 at HOU
Losses	3 — 2021	IP	2.0 — 5 times; last, 9/7/21 at SD
ERA	3.20 - 2020	R & ER	3 — Twice; last, 8/10/20 vs. SEA
IP	19.2 - 2020	BB	2 — 3 times; last, 8/10/20 vs. SEA
SO	20 - 2021	Н	5 — 7/7/19 vs. CLE





ZACH HUMPHREYS

BORN: OCT. 9, 1997 BIRTHPLACE: DALLAS, TX ACQUIRED: SIGNED AS NON-DRAFTED FREE AGENT, JULY 13, 2021

OPENING DAY AGE: 24 RESIDES: MIDLOTHIAN. TX

SIGNED THRU: 2022: UNDER CLUB CONTROL: 0/3 OPTIONS USED

HEIGHT: 5-10 WEIGHT: 195 BATS: R THROWS: R

NON-ROSTER INVITEE

HUMPHREYS' LIFETIME PLAYING RECORD

Year Club RBI 2021 - Tri-City

2021 SEASON

- ◆ Signed with Angels, July 13, as a non-drafted free agent...Made professional debut with High-A Tri-City and totaled 10 games for the Dust Devils (seven as a catcher and three at DH).
- Began year with his fifth collegiate season at Texas Christian University...Was honored as 2021 Big 12 Baseball Scholar-Athlete of the Year, Second-team ABCA All-Central Region, First-team Academic All-Big 12 and Big 12 Championship All-Tournament Team.
- ◆ While playing for Horned Frogs, set career highs in hits (68), doubles (15), home runs (6), RBI (40) and stolen

CAREER HIGHLIGHTS

- Made professional debut during 2021 season with High-A Tri-City.
- Played in 2017 College World Series and hit safely in all three of his games played for TCU.
- Was drafted by Milwaukee in 26th round of 2019 draft, but elected to return to college.
- Received numerous honors during collegiate career, including: 2021 Big 12 Baseball Scholar-Athlete of the Year, 2021 2nd-team ABCA All-Central Region, 2021 Big 12 Honorable Mention, 2021 1st-team Academic All-Big 12, 2021 Big 12 Championship All-Tournament Team, 2020 2nd-team Academic All-Big 12, Phillips 66 Big 12 Championships All-Tournament Team, 2019 1st-team Academic All-Big 12 and 2017 Big 12 Academic All-Rookie

CAREER TRANSACTIONS

- ◆ June 5, 2019...Selected by Brewers in 26th round of First-Year Player Draft (did not sign).
- ◆ July 13, 2021...Signed by Angels as non-drafted free agent.

PERSONAL/MISC

- Zachary Ryan Humphreys...On Twitter: @z humphreys10.
- 2022 marks first season as a non-roster invitee to Major League Spring Training.
- Graduated from Midlothian HS (Midlothian, TX), where he earned four varsity letters...Received All-State honors his sophomore and senior years... Named DFW SportsDay Offensive Player of the Year as a senior and also earned Perfect Game Preseason All-American and All-Region honor...
- Participated in the 15U and 16U WWBA National Championships, earning All-Tournament accolades in both.
- Played collegiately at Texas Christian University...Played in College World Series during freshman season in 2017.
- ◆ Father, Mike, was a 15th round draft pick by San Diego in 1988 out of Texas Tech and played nine professional seasons...Mike totaled 54 Major League games with the New York Yankees during 1991-93 seasons.







RAISEL IGLESIAS

OPENING DAY AGE: 32

RESIDES: MIAMI. FL

BORN: JAN. 4, 1990

BIRTHPLACE: ISLA DE LA JUVENTUD, CUBA

MLB SERVICE: 6 YEARS, 154 DAYS

ACQUIRED: SIGNED AS MAJOR LEAGUE FREE AGENT, DEC. 1, 2021 SIGNED THRU: 2025; SIGNED FOUR-YEAR CONTRACT, DEC. 1, 2021

HEIGHT: 6-2 WEIGHT: 190 BATS: R THROWS: R

IGLESIAS' LIFETIME PITCHING RECORD

Year Club	W-L	ERA	G	GS	CG	GF S	но	sv	IP	н	R	ER	HR	НВ	ВВ	IBB	so	WP	ВК	BAA
2015— CINCINNATI	3-7	4.15	18	16	0	1	0	0	95.1	81	45	44	11	7	28	0	104	2	2	.228
Louisville	1-3	3.41	6	6	0	0	0	0	29.0	26	12	11	4	0	8	0	21	1	0	.236
2016— CINCINNATI	3-2	2.53	37	5	0	15	0	6	78.1	63	22	22	7	5	26	1	83	3	1	.216
Pensacola (1)	0-0	0.00	3	2	0	0	0	0	5.0	3	0	0	0	0	1	1	5	1	1	.167
2017— CINCINNATI	3-3	2.49	63	0	0	57	0	28	76.0	57	22	21	5	1	27	1	92	1	0	.207
2018— CINCINNATI	2-5	2.38	66	0	0	57	0	30	72.0	52	22	19	12	2	25	2	80	2	0	.199
2019— CINCINNATI	3-12	4.16	68	0	0	55★	0	34	67.0	61	31	31	12	2	21	4	89	3	0	.240
2020— CINCINNATI	4-3	2.74	22	0	0	17	0	8	23.0	16	11	7	1	1	5	1	31	0	1	.193
2021— LAA	7-5	2.57	65	0	0	59★	0	34	70.0	53	25	20	11	1	12	0	103	2	1	.207
MAJOR TOTALS	25-37	3.06	339	21	0	261	0	140	481.2	383	178	164	59	19	144	9	582	13	5	.216
MINOR TOTALS	1-3	2.91	9	8	0	0	0	0	34	29	12	11	4	0	9	1	26	2	1	.227

led or tied for league lead

(1) rehab assignment

Disabling Injuries: 2018 — Left biceps strain; disabled May 23 (retro to May 20) - May 30

2016 — Right shoulder impingement; disabled May 1 (retro to Apr. 26) - June 21

2015 - Strained left oblique; disabled June 5 (retro to May 31) - July 11

2021 SEASON

- ◆ In first season with Angels, earned All-MLB Second Team honors and ranked second in American League with 34 saves; highest saves total for an Angels pitcher since Huston Street (40) in 2015.
- Recorded 103 strikeouts, which were fifth-most by an Angels reliever in a single season in franchise history.
- Reached 30 save plateau for a fourth time in career; is one of two closers with 30+ saves in each of last four MLB seasons (also, Kenley Jansen).
- Named A.L. Reliever of the Month for July after going 3-1 with seven saves and a 1.93 ERA (14 IP - 3 ER) and 19 strikeouts.
- Had eight saves of 4+ outs, which was second-most in Majors, behind Liam Hendriks (9).

RAISEL-MANIA

Most single-season strikeouts by an Angels reliever

	PLAYER (Year)	so
1.	Francisco Rodriguez (2004)	123
T2.	DeWayne Bucie (1987)	109
T2.	Scot Shield (2004)	109
4.	Mark Clear (1980)	105
5.	RAISEL IGLESIAS (2021)	103

CAREER HIGHLIGHTS

- All-MLB Second Team selection in 2021.
- Named American League Reliever of the Month for July 2021.
- ◆ Leads Majors with 37 saves of 4+ outs since the start of the 2017 season.
- One of five Reds relievers to post 28+ saves in three straight years, along with John Franco, Danny Graves, Francisco Cordero and Aroldis Chapman.
- Won 2017 Johnny Vander Meer Award, which is presented to Reds Most Outstanding Pitcher, in vote by Cincinnati chapter of BBWAA.
- Reds Opening Day starter in 2016.
- Made Major League debut Apr. 12, 2015 vs. STL and became eighth player in Reds history to reach Majors without playing a minor league game...Earned first Major League win May 13, 2015 vs. ATL...Recorded first Major League save Aug. 9, 2016 at STL.



SAVES

161

155

134

124

124

CLOSING TIME

MLB SAVES LEADERS

(since 2017)

PLAYER

Kenley Jansen

RAISEL IGLESIAS

Ardolis Chapman

Edwin Diaz

Brad Hand

1.

2.

3.

T4.

T4.

MAIOR I FAGUE SUMMARY

2020

- ◆ Led Reds staff in saves for fourth consecutive season after converting eight of 10 save opportunities.
- Recorded 100th career save, Aug. 8 at Milwaukee.
- In final 15 appearances of regular season, posted an 0.56 ERA (16 IP - 1 ER) with 18 strikeouts and held opponents to a .167 (9/54) batting average...Did not allow an earned run in last eight outings of regular season (8.2 IP).
- Retired first batter faced in 18 of his 22 appearances...Stranded all nine inherited runners during season.

2019

- ◆ Registered career-high 34 saves for Reds, which ranked T3rd in National League and T5th in Majors...Tied for N.L. lead in games finished (55) and also established a career high with 68 appearances.
- ◆ Retired all nine batters faced by strikeout during three game stretch from Apr. 18-20 at San Diego (struck out all three batters faced in each game)...Became only Reds pitcher since at least 1959 to retire nine consecutive batters, all by strikeout.
- Converted season-high 11 straight save chances from Apr. 18-July 15.
- ◆ In 11 Sept. appearances, posted seven saves and a 1.69 ERA (10.2 IP 2 ER)...First nine outings of month were all scoreless (1-0, 7 SV, 9 IP, 2 H, 0 R, 1 BB, 15 SO)...Retired 26 of 29 batters faced and held opponnets to a .071 (2/28) average.

2018

- In fourth Major League season with Reds, ranked fifth among National League relievers in saves (30) and games finished (57)...Was one of only 11 Major League pitchers with at least 30 saves.
- Became sixth Reds pitcher to record at least 28 saves in multiple seasons, joning: Aroldis Chapman (2012-2015), Francisco Cordero (2008-2011), Danny Graves (2000-2002 & 2004), Jeff Brantley (1995-1996) and John Franco (1986-1989).
- Produced saves in career-best six straight appearances, June 17-27.
- Retired 17 consecutive batters, May 7-13, including a stretch with four straight perfect appearances (15 BF, 5 IP, 7 SO).

2017

- Received Johnny Vander Meer Award as Reds Most Outstanding Pitcher, in vote by local BBWAA chapter.
- ◆ Recorded team-high 28 saves, which ranked sixth in National League...Ranked T2nd in N.L. with 57 games finished...Led Majors with eight saves of at least 2.0 innings and 11 saves of at least 1.2 innings...His eight 2+ inning saves were the most by any Major League pitcher since Danny Graves had 10 in 1999 (also for Reds).
- ◆ From June 27-Sept. 15, converted a career-high 15 consecutive save chances between his only blown saves of season (June 11 at LAD & Sept. 24 vs. BOS).
- Set career best with 19 consecutive scoreless appearances from Apr. 28-June 8; streak was snapped June 11 at LAD by Corey Seager's first career grand slam.
- ◆ Allowed seven of his 21 earned runs on two pitches: C.Seager grand slam and Marcell Ozuna 3-run HR (7/30 at MIA)...Season ERA in other 61 appearances was 1.70 (74.1 IP - 14 ER).

2016

- Was Reds Opening Day starter; second Cuban pitcher to start for Cincinnation Opening Day (Reds Hall of Famer Dolf Luque, 1921 vs Pirates and 1928 vs Cubs).
- Pitched to a 3.49 ERA (28.1 IP 11 ER) in five starts before going on DL with a impingement in his right shoulder.
- Returned from disabled list June 21 and made his last 32 appearances of season in relief...Posted a 1.29 ERA (49 IP - 7 ER) through first 31 relief outings before allowing four ER in one inning of work in final game of year.
- ▶ Recorded first Major League save Aug. 9 at St. Louis.
- Registered 22.2 consecutive scoreless innings across 11 outings, June 28-Aug. 4 to establish career-best scoreless inning streak.
- Pitched at least 2.0 innings in 17 of 32 relief appearances.





2015

- In first professional season with Reds, ranked among N.L. rookie leaders in opponent batting avearge (.228, 2nd), ERA (6th), strikeouts (6th), innings pitched (9th) and starts
- Made Major League debut, Apr. 12 vs. St. Louis (ND; 5 IP, 5 H, 3 ER, 4 SO) and became first Reds player since Mike Leake in 2009 to play in the Major Leagues without appearing in a minor league game and the eighth Reds player overall to do it...First career strikeout victim was Jason Heyward, his second batter faced...Worked with C Brayan Pena became the first Reds pitcher/catcher battery born in Cuba since P Dolf Lugue threw to C Manuel Cueto in 1918.

STRAIGHT TO THE SHOW

On April 12, 2015, Iglesias became eighth Reds player to make Major League debut without appearing in minor leagues, joining: P Joe Nuxhull (1944), P Bob G. Miller (1953), OF Al Silvera (1955), C Don Payletich (1957), P Jay Hook (1957), SS Bobby Henrich (1957) and P Mike Leake (2010).

- Became first pitcher in modern Reds history to record 10+ strikeouts in three consecutive appearances(Aug. 23-Sept. 2)...Was also first Major League rookie with three straight 10+ strikeout games since LAD's Hideo Nomo did so in four straight starts in 1995.
- Set career high with 13 strikeouts, Aug. 23 vs Arizona...Most strikeouts by a Reds rookie since Gary Nolan's Club record 15 strikeouts, June 7, 1967 vs Giants.
- Produced seven straight quality starts, Aug. 1-Sept. 2, which was longest streak of year on Reds staff and longest by a Major League rookie.
- Singled off Kansas City's Edinson Volquez, Aug. 18 for first career hit.
- Was one of nine Reds rookie pitchers who combined for 110 starts...Reds season-ending streak of 64 consecutive starts by rookies is a modern Major League record.
- Totaled six starts with Triple-A Louisville across two minor league stints.

POSTSEASON SUMMARY

 Made postseason debut in 2020 with Reds, during Game 1 of Wild Card Series at Atlanta and struck out all four batters faced...In Game 2, allowed four runs (three earned) on pair of two-run homers by Marcell Ozuna and Adam Duvall (yielded just one home run during regular season - 23 IP).

WILD CARD SERIES TOTALS

Year Club, Opp.	W-L	ERA	G	GS	CG	SHO	SV	IP	Н	R	ER	BB	SO
2020— CIN, ATL	0-0	16.20	2	0	0	0	0	1.2	2	4	3	3	5

CAREER TRANSACTIONS

- June 27, 2014...Signed a seven-year contract with Reds as international free agent.
- Nov. 21, 2018...Signed a three-year contract extension with Reds.
- Dec. 7, 2020...Traded by Reds with cash considerations to Angels for for RHP Noé Ramirez and a player to be named later (INF Leonardo Rivas - Dec. 10, 2020).
- Dec. 1, 2021...Signed a four-year contract with Angels.

PERSONAL/MISC

- Raisel Iglesias...First name is pronounced 'rye-SELL'.
- Pitched three seasons in Cuban National Series for hometown Toronjeros de Isla de la Juventud...Was a teammate of current Diamondbacks RHP Yoan López...Played shortstop as a teenager before converting to pitching.
- ◆ Left Cuba with his brother in Nov. 2013...Became eligible to sign a Major League contract after he established residency in Haiti.
- Played in Arizona Fall League in 2014, marking first game action in United States...Made seven appearances for Surprise and worked seven scoreless innings while holding opponents to a .045 (1/22) batting average.
- Pitched for Cuba in 2013 World Baseball Classic.
- Enjoys going fishing in free time.
- Raisel and his wife, Yanet, have two children, Oliver and Isabella.
- Originally signed by Reds scouts Tony Arias, Miguel Machado and Mark Snipp.

CUBAN NATIONAL SERIES TOTALS

Year Club	W-L	ERA	G	GS	CG	SHO	SV	IP	н	R	ER	ВВ	SO
2010-11— Isla de la Juventi	ud 3-2	4.22	28	0	0	0	6	64	58	37	30	31	42
2011-12- Isla de la Juventi	ud 1-1	3.29	30	3	0	0	2	76.2	72	33	28	54	53
2012-13- Isla de la Juventi	ud 4-9	3.05	30	2	0	0	12	82.2	72	32	28	30	74
Totals	8-12	3.47	88	5	0	0	20	223.1	202	102	86	115	169



WORLD BASEBALL CLASSIC TOTALS

Year Club	W-L	ERA	G	GS	CG	SHO	SV	IP	Н	R	ER	BB	SO	
2013— Cuba	0-0	3.86	5	0	0	0	1	4.2	3	2	2	3	6	_

MAJOR LEAGUE HITTING TOTALS

AVG	AB	H	HR	RBI
.085	47	4	0	1

CAREER FIELDING

POS	PCT	G	PO	Α	E	TC	DP
P	.941	339	53	58	7	118	6

IGLESIAS' CAREER HIGHS

	SEASON		GAME	
Wins	4 — 2020	SO	13 — 8/23/15 vs. ARI	
Losses	12 — 2019	IP	8.0 — 5/13/15 vs. ATL	
Saves	34 — 2019	R & ER	5 — 3 times; last, 9/8/15 vs. PIT	
ERA	2.38 — 2018	BB	4 — 7/21/15 vs. CHC	
IP	95.1 — 2015	Н	9 — 5/30/15 vs. WSH	
SO	104 — 2015			







JANSON JUNK

BORN: JAN. 15. 1996 BIRTHPLACE: FEDERAL WAY, WA

MLB SERVICE: 31 DAYS

OPENING DAY AGE: 26

RESIDES: SEATTLE. WA

HEANEY AND CASH CONSIDERATIONS, JULY 30, 2021 SIGNED THRU: 2022; UNDER CLUB CONTROL; 0/3 OPTIONS USED

ACQUIRED: FROM YANKEES WITH RHP ELVIS PEGUERO FOR LHP ANDREW

HEIGHT: 6-1 WEIGHT: 175 BATS: R THROWS: R

JUNK'S LIFFTIME PITCHING RECORD

Year Club	W-L	ERA	G	GS	CG	GF S	НО	sv	IP	н	R	ER	HR	НВ	ВВ	IBB	so	WP	вк	BAA
2017— Yankees W. (Gr	CL) 0-2	0.00	3	0	0	1	0	0	2.0	2	2	0	0	0	2	0	3	0	0	.222
Yankees E. (GC	L) 1-0	0.84	8	0	0	6	0	0	10.2	14	5	1	0	0	4	0	7	3	0	.318
2018— Charleston	7-5	3.77	17	15	1	2	0	0	88.1	82	39	37	9	4	31	0	71	5	0	.245
2019— Tampa	4-6	5.24	20	12	1	2	0	0	80.2	94	53	47	8	3	37	0	76	5	0	.282
Trenton	0-1	7.71	1	1	0	0	0	0	4.2	4	4	4	1	0	5	0	3	0	0	.267
Scranton/WB	0-0	11.57	1	1	0	0	0	0	2.1	5	4	3	1	0	0	0	2	0	0	.385
2020—						D	D NC	T PL	AY - No N	1inor Le	ague S	eason								
2021 — Somerset	4-1	1.78	14	12	0	2	0	1	65.2	43	13	13	6	1	20	0	68	3	0	.185
Rocket City	2-2	5.27	5	5	0	0	0	0	27.1	32	21	16	5	0	7	0	29	1	0	.281
LAA	0-1	3.86	4	4	0	0	0	0	16.1	20	11	7	5	0	2	0	10	0	0	.294
MAJOR TOTALS	0-1	3.86	4	4	0	0	0	0	16.1	20	11	7	5	0	2	0	10	0	0	.294
MINOR TOTALS	18-17	3.87	69	46	2	13	0	1	281.2	276	141	121	30	8	106	0	259	17	0	.252

2021 SEASON

- Began season with Double-A Somerset in Yankees organization and went 4-1 with a 1.78 ERA (65.2 IP 13 ER) and 68 strikeouts in 14 games (12 starts) for Patriots.
- Traded to Angels organization alongside RHP Elvis Peguero on July 30 in exchange for LHP Andrew Heaney and cash considerations...Was assigned to Double-A Rocket City.
- During fifth and final start for Trash Pandas, carried a perfect game into 9th inning, Aug. 27 at Biloxi...Ultimately pitched career-high 8.2 innings and 73 of his 100 pitches were strikes... Earned Pitcher of the Week honors.
- Had contract selected by Angels Sept. 3 and made Major League debut with start vs. Texas, Sept. 5...Recorded first career strikeout vs. Rangers LF Jason Martin...Allowed three-or-fewer earned runs in all four starts for Angels.
- At time of promotion, rated by MLB.com as #22 overall prospect in Angels organization and #12 pitcher.

NOTABLE MINOR LEAGUE AWARDS AND HONORS

- 2021 Double-A Northeast Pitcher of the Month (June)...Double-A Northeast Pitcher of the Week (June 14-20).
- ◆ 2018 South Atlantic League Pitcher of the Month (Aug. 13-19).

CARFFR TRANSACTIONS

- ◆ June 14, 2017...Selected by Yankees in 22nd round of First-Year Player Draft (signed June 19, 2017).
- July 30, 2021...Traded by Yankees with RHP Elvis Peguero to Angels for LHP Andrew Heaney and cash considerations.


PERSONAL/MISC

- Janson Randall Junk...On Twitter @JansonJunk.
- On Aug. 16, 2018 for Class-A Charleston, pitched first 5.0 innings of a combined no-hitter at Delmarva.
- Graduate of Decatur HS (Federal Way, WA), where he earned First Team All-League and All-City honors in 2014...In 2013, he helped Gators to a fifth-place finish in state before returning to the regional tournament in 2014...Fellow Decatur alumni include eight-time Olympic medalist speed skater Apolo Anton Ohno and NBA executive Rich Cho.
- Played three seasons of college ball at Seattle University...Earned team high six wins in 2017 and recorded 61 strikeouts across 21 appearances for Redhawks.
- Pitched Summer ball in West Coast League in 2015 for Bend Elks...Was a teammate of Athletics outfielder Seth Brown.
- Was not selected to Yankees Player Pool during 2020 season.
- Originally signed by Yankees scout Mike Thurman.

CARFFR FIFI DING

POS	PCT	G	PO	Α	E	TC	DP
P	1.000	4	4	2	0	6	0





LUIS LEDO

BORN: MAY 28, 1995 BIRTHPLACE: LA ROMANA, DR **OPENING DAY AGE: 26 RESIDES:** LA ROMANA, DR

ACQUIRED: SIGNED AS MINOR LEAGUE FREE AGENT, DEC. 13, 2021 SIGNED THRU: 2022; UNDER CLUB CONTROL; 0/3 OPTIONS USED

MGFIA A

HEIGHT: 6-4 WEIGHT: 240 BATS: R THROWS: R

NON-ROSTER INVITEE

LEDO'S LIFETIME PITCHING RECORD

Year	Club	W-L	ERA	G	GS	CG	GF SH	o sv	IP	н	R	ER	HR	НВ	ВВ	IBB	so	WP	вк	BAA
2013-	-White Sox (DS	L) 1-2	2.82	8	6	0	0 (0	22.1	17	9	7	0	0	10	0	19	4	0	.218
2014-	-White Sox (DS	L) 3-2	5.64	14	3	0	3	0	22.1	29	16	14	0	1	16	0	24	8	0	.319
2015-	-White Sox (DS	L) 0-2	3.57	5	3	0	0 (0	17.2	20	9	7	0	0	5	0	11	1	0	.299
2016-	-White Sox (DS	L) 0-0	1.29	2	2	0	0	0	7.0	8	1	1	0	0	0	0	9	0	0	.333
	White Sox (AZ	L) 4-3	1.19	11	9	0	0	0	45.1	34	14	6	0	2	12	0	36	2	0	.200
	Great Falls	2-1	8.76	3	3	0	0	0	12.1	13	12	12	3	1	11	0	10	2	0	.265
2017-	-Kannapolis	0-0	11.25	5	0	0	2	0	4.0	6	5	5	2	1	5	0	5	1	0	.316
	Great Falls	1-0	1.50	1	1	0	0	0	6.0	3	1	1	1	0	1	0	6	2	0	.150
	White Sox (AZ	L) 1-0	5.79	4	0	0	2	0	4.2	5	3	3	0	0	3	0	6	0	1	.263
2018-	-Kannapolis	7-2	4.95	32	1	0	7	0	56.1	56	35	31	6	1	38	0	59	9	0	.267
2019-	-Winston-Sale	m 4-1	1.83	34	0	0	23	8 (44.1	35	11	9	2	2	21	0	41	1	0	.227
2020-	-						DID I	OT PL	4Y - No 1	∕linor l	eague	Seaso	on							
2021-	-Birmingham	4-1	4.17	34	0	0	20) 4	41.0	35	20	19	2	0	20	1	52	5	0	.229
MINO	R TOTALS	27-14	3.65	153	28	0	57	12	283.1	261	136	115	16	8	142	1	278	35	1	.248

2021 SEASON

- ◆ Spent entire season with Double-A Birmingham in Chicago White Sox organization.
- Led Barons staff with 34 pitching appearances and averaged 11.4 strikeouts per nine innings on the season (41 IP - 52 SO)...Was not charged with a run in 23 of 34 outings.
- ◆ Over final nine outings of season, went 2-0 with three saves and a 0.79 ERA (11.1 IP 1 ER) with 19 strikeouts and three walks, while holding opponents to a .195 (8/41) average.

CAREER HIGHLIGHTS

- ◆ Named a 2019 Carolina League Mid-Season All-Star while playing for Winston-Salem.
- Selected as a 2016 Arizona Summer League Post-Season All-Star.

CAREER TRANSACTIONS

- June 12, 2013...Signed by White Sox as international free agent.
- Dec. 13, 2021...Signed by Angels as minor league free agent.

PERSONAL/MISC

- Luis Ledo.
- 2022 marks first season as a non-roster invitee to Major League Spring Training.
- Did not get selected to White Sox Player Pool for 2020 season.
- Originally signed by White Sox scout Miguel Peguero.







MICHAEL LORENZEN

#25

BORN: JAN. 4, 1992 Birthplace: Anaheim, Ca OPENING DAY AGE: 30 RESIDES: NEWPORT BEACH, CA

MLB SERVICE: 6 YEARS, 159 DAYS

ACQUIRED: SIGNED AS FREE AGENT, NOV. 30, 2021

SIGNED THRU: 2022; SIGNED ONE-YEAR CONTRACT, NOV. 30, 2021

HEIGHT: 6-3 WEIGHT: 220 BATS: R THROWS: R

LORENZEN'S LIFETIME PITCHING RECORD

Year Club	W-L	ERA	G	GS	CG	GF	SHO	SV	IP	н	R	ER	HR	НВ	ВВ	IBB	so	WP	ВК	BAA
2013— Reds (AZL)	0-0	0.00	1	1	0	0	0	0	1.0	1	1	0	0	0	0	0	1	0	0	.200
Dayton	1-0	0.00	9	0	0	4	0	2	8.1	7	0	0	0	0	2	0	7	0	0	.233
Bakersfield	0-1	6.35	5	0	0	2	0	2	5.2	6	4	4	1	3	5	1	6	0	0	.273
Pensacola	0-0	4.50	7	0	0	0	0	0	6.0	6	3	3	1	0	6	0	5	0	0	.286
2014 — Pensacola	4-6	3.13	24	24	0	0	0	0	120.2	112	50	42	9	6	44	0	84	7	0	.253
2015 — Louisville	4-2	1.88	6	6	1	0	1	0	43.0	34	9	9	3	0	8	0	19	2	0	.219
CINCINNATI	4-9	5.40	27	21	0	1	0	0	113.1	131	70	68	18	6	57	6	83	4	0	.292
2016— Louisville (1)	0-0	0.00	4	0	0	3	0	1	4.0	2	0	0	0	0	0	0	7	0	0	.154
CINCINNATI	2-1	2.88	35	0	0	4	0	0	50.0	41	16	16	5	6	13	0	48	2	2	224
2017— CINCINNATI	8-4	4.45	70	0	0	14	0	2	83.0	78	43	41	9	4	34	5	80	12	1	244
2018 — Pensacola (1)	0-0	0.00	3	0	0	0	0	0	4.0	1	0	0	0	0	1	0	3	1	0	.077
CINCINNATI	4-2	3.11	45	3	0	10	0	1	81.0	78	32	28	6	3	34	2	54	2	0	.258
2019— CINCINNATI	1-4	2.92	73	0	0	16	0	7	83.1	68	29	27	9	2	28	1	85	2	0	.221
2020— CINCINNATI	3-1	4.28	18	2	0	2	0	0	33.2	30	17	16	3	1	17	1	35	2	1	.236
2021 — CINCINNATI	1-2	5.59	27	0	0	5	0	4	29.0	26	18	18	2	1	14	0	21	5	0	.241
Reds (ACL) (1)	0-0	0.00	1	1	0	0	0	0	1.0	0	0	0	0	0	0	0	2	0	0	.000
Louisville (1)	0-0	2.08	4	0	0	1	0	1	4.1	2	1	1	1	0	1	0	6	0	0	.133
MAJOR TOTALS	23-23	4.07	295	26	0	52	0	14	473.1	452	225	214	52	23	197	15	406	29	4	.252
MINOR TOTALS	9-9	2.68	64	32	1	10	1	6	198.0	171	68	59	15	9	67	1	140	10	0	.238

(1) rehab assignment

Disabling Injuries: 2021 — Right hamstring strain; disabled July 19-30

Right shoulder strain; disabled Apr. 1 - July 16

2018 - Right shoulder strain; disabled Mar. 29 - May 22

2016 - Sprained UCL and tendinitis in right elbow; disabled Apr. 3 - June 21

2021 SEASON

- Began season on Reds injured list with a right shoulder strain suffered during Spring Training...Following one
 rehab outing with ACL Reds and four relief appearances at Triple-A Louisville, was reinstated July 16.
- Made season debut July 17 vs. Milwaukee and pitched a scoreless 8th inning before moving to RF in 9th inning and CF in 10th inning...Was designated runner at second base to start bottom of 10th and suffered a right hamstring strain while scoring tying run on a sacrifice fly...Returned to IL from July 19-30...Missed 100 total games during two stints on injured list.
- Did not allow a run until the second inning of his 13th appearance, snapping his scoreless streak at 12 appearances
 (a single-season career high) and 13.2 innings...Was not charged with a run in 20 of 27 overall outings.
- Converted all four save chances and recorded five outs in each of first two save opportunities (Aug. 4 vs. MIN and Aug. 21 vs. MIA).
- Retired first batter faced in 19 of 27 appearances and stranded four of seven inherited runners...Pitched more than 1.0 inning five teams, including season high 2.0 innings twice (9/4 vs DET & 9/20 vs PIT).
- ♦ Allowed nine of his 18 earned runs in two outings; Aug. 24 at MIL (0.1 IP 4 ER) and Oct. 1 at PIT (0 IP, 5 BF, 5 ER)... His ERA in other 25 games was 2.83 (28.2 IP 9 ER)...In last two games of season, allowed seven earned runs in 1.2 innings to raise season ERA from 3.62 to 5.59.
- In eighth inning on Sept. 7 at Cubs, allowed a solo HR to pinch hitter Rafael Ortega that snapped his homerless streak at 48.2 innings (dating back to Aug. 3, 2020)...Was longest active streak in Majors when snapped.



CARFFR HIGHLIGHTS

- ◆ Is the only player in Reds history, whose primary position is pitcher, to appear in at least 100 games in a season (2019, 105 games).
- Has made six career starts in the outfield, all in CF in 2019...Overall has played outfield in 36 career games, at all three outfield positions (22 in CF, 8 in LF and 6 in RF).
- On Sept. 4, 2019 vs. Phillies, joined Babe Ruth (6/13/1921 vs. DET) as only Major League players since 1900 to earn the win, hit a home run and play the outfield in the same game
- Made Major League debut with Reds, Apr. 29, 2015 vs. Milwaukee.

MAJOR LEAGUE SUMMARY

2020

- Totaled 18 regular season appearances (two starts) for Reds in sixth Major League season.
- ◆ During final 11 outings of season, pitched to a 1.91 ERA (28.1 IP 6 ER) with 29 strikeouts...Including his two postseason appearances, had a 1.74 ERA (31 IP - 6 ER) across his last 13 performances.
- Did not allow a home run in any of his final 17 outings (including postseason), after yielding one HR in each of first three appearances of season.
- Made his two starts in consecutive appearances, Sept. 15 vs. PIT and Sept. 20 vs. CWS (set career high with eight strikeouts)...Had made 88 consecutive appearances in relief since last start in 2018.
- Worked 4.0 scoreless innings in relief, Aug. 31 vs. Cardinals in longest relief appearance sinec Aug. 14, 2018.
- Earned win in relief, Sept. 25 at Minnesota (3.1 IP, 3 H, 1 ER, 1 BB, 4 SO) to clinch Cincinnati's first postseason berth since 2013.
- Appeared in three games (4.0 innings) in center field and also had four pinch running appearances.
- ◆ In top of ninth inning of the 3-2 loss on 7/26 to the Tigers Entered game as a pitcher in top of 9th inning, July 26 vs. Detroit, then pinch ran in bottom of the inning for DH Jesse Winker...Became first pitcher already in a game to pinch run for the DH since Oakland's Keith Atherton July 23. 1984 at Minnesota.

JUST ME AND BABE

On Sept. 4, 2019 vs. Phillies, joined Babe Ruth (6/13/1921 vs. DET) as only Major League players since 1900 to earn the win, hit a home run and play the outfield in the same game.

2019

- Became first player in Reds history, whose primary position is pitcher, to appear in at least 100 games in a season...Played in 105 of Cincinnati's 162 games (73 at P, 18 in CF, eight in LF, four in RF, 13 as pinch runner and six as a pinch hitter).
- Led Reds staff with career high 73 pitching appearances...Ranked second in National League and fifth in Majors in relief innings pitched (83.1), just one out behind N.L. leader Junior Guerra for Milwaukee (83.2)...His 73 appearances ranked T5th in N.L. and T9th in Majors...Also set career high with seven saves.
- Had a 1.60 ERA on the road (45 IP 8 ER), compared with a 4.46 ERA (38.1 IP 19 ER) at Great American Ball Park.
- In 33 games after All-Star Break posted an ERA of 1.91 (37.2 IP 8 ER).
- Became first player in Reds history, whose primary position is pitcher, to appear in each of the first six games of a season (PR/CF, P, PR, P, PR, P).
- On Sept. 4 vs. Phillies, joined Babe Ruth (6/13/1921 vs. DET) as only Major League players since 1900 to earn the win, hit a home run and play the outfield in the same game...Entered as a pitcher in 7th inning and suffered a blown save...In bottom of 8th hit his only HR of the season, a two-run homer off Blake Parker...Played center field in top of 9th
- Recorded five stolen bases, including three as a pinch runner...First Reds pitcher to steal a base since Tony Cingrani (Sept, 5, 2013 vs STL).
- As a hitter, went 5-for-13 (.385) with runners in scoring position, with two doublea and four RBI.

PINCH HIT GRAND SLAMS BY PITCHERS*

Michael Lorenzen, CIN Tommy Byrne, CWS Early Wynn, WSH Zeb Eaton, DET Schoolboy Rowe, PHI

Mike O'Neill, STL

6/30/2018 vs. MIL 5/16/1953 at NYY 9/15/1946 at DET 7/15/1945 at NYY 5/2/1943 (G2) vs. BOS (NL) 6/3/1902 at BOS (NL)

*50+% of appearances as a pitcher

2018

- Made first 42 appearances of season for Reds in relief and last three as a starter (1-1, 2.63 ERA, 13.2 IP 4 ER), after starting year on injured list with a right shoulder strain.
- Made 20 relief appearancess of more than 1.0 inning, including 15 of at least 2.0 innings, three games of 3.0 innings, 4.0 innings twice and a career-high 4.1 innings in relief, Aug. 14 vs. Cleveland.





- Recorded only save of season, June 1 at SD with 4.0 innings in relief of starter Tyler Mahle, for first 4-inning save by a Reds pitcher since Elmer Dessens, June 24, 2000 (also vs. Padres).
- Earned win Sept. 18 at Milwaukee in first start since 2015 rookie season...Made 151 relief appearances between his starts.
- Hit two home runs as a pitcher and two as a pinch-hitter...On June 30 vs. Milwaukee, became first pitcher to hit
 a pinch-hit grand slam since Tommy Byrne for White Sox, May 16, 1953 at Yankee Stadium.
- Over five consecutive plate appearances from June 7-30, he singled, homered (pinch hit), walked, homered and homered (pinch-hit grand slam)...Became first Major League pitcher to homer in three consecutive at bats since Colorado's Mike Hampton in 2001.

2017

- Led Reds pitching staff with eight wins and 70 appearances.
- ◆ Posted a 2.93 ERA (46 IP 15 ER) prior to the All-Star Break, while also recording four wins and 42 strikeouts.
- Earned first Major League save Apr. 15 vs. Milwaukee.
- Inherited the bases loaded four times, a staff high, and stranded 11 of the 12 runners.
- Pitched 3.0 pefect innings, Apr. 10 at Pittsburgh and combined with Cody Reed (3 IP) and Wandy Peralta (1 IP) to throw 7.0 perfect innings, marking first time in franchise history, relievers threw 7.0+ hitless innings in a game.
- Hit a go-ahead pinch-hit HR, Apr. 6 vs. Philadelphia for first pinch-hit HR by any Major League pitcher since Cincinnati's Micah Owings homered vs. Cardinals May 10, 2009...Was also first pinch-hit HR by any Reds batter since Adam Duvall, Aug. 31, 2015 vs. Cubs.
- Was Reds nominee for MLBPA's Marvin Miller Award (for second consecutive season), which goes to the
 player whose on-field performance and contributions to his community most inspire others to higher levels of
 achievement.

2016

- In first full Major League season with Reds as a reliever posted a 2.88 ERA (113.1 IP - 68 ER) over 35 outings.
- Began season on disabled list with a sprained right elbow...Made season debut June 24 vs. Padres.
- Was on bereavement list, Aug. 16-19, following loss of his father, Clif Lorenzen...In first appearance following return from bereavement list, threw 1.2 scoreless innings vs. Dodgers and also hit his first career home run (3-run off Pedro Baez)...Was only home run by a Reds pitcher all season.

PITCHING & PINCH HITTING

Is one of four players all-time with 3+ pinch hit home runs and 100+ career pitching appearances, joining: Gary Peters (1959-72), Lynn Nelson (1930-40) and Jack Stivetts (1889-1899)

- Was Reds nominee for Major League Baseball's prestigious Roberto Clemente Award for his contributions on and off the field...MLB and the Players' Association donated \$7,500 to the Dragonfly Foundation in his name.
- Reds nominee for the MLBPA's Marvin Miller Man of the Year Award.

2015

- Made Major League debut with Reds, Apr. 29 with start vs. Brewers (L; 5 IP, 8 H, 3 ER, 1 BB, 5 SO)...Recorded first career strikeout vs. Matt Garza...Also recorded first career hit vs. Garza, becoming first Reds pitcher with a hit in his first career plate appearance since Jose Arredondo, July 29, 2011 vs. San Francisco.
- Was one of five Reds pitchers to start in his MLB debut (Raisel Iglesias, John Lamb, Jon Moscot, Josh Smith).
- Ultimately totaled 27 big league appearances (21 starts) and was one of nine rookie pitchers who combined for 110 starts for Cincinnati (both are single-season modern club records)...Reds also had MLB record seasonending streak of 64 consecutive starts by rookies.
- Earned first Major League victory in his second start, May 5 at Pittsburgh (W; 6 IP, 3 H, 1 ER, 3 BB, 4 SO).
- Among National League rookie pitching leaders, ranked 10th in ERA, T5th in starts, seventh in innings pitched
 and strikeouts and 10th in opponent batting average.
- On May 15, grounded out as a pinch hitter and then pitched the 6th and 7th innings...Excluding non-pitchers, became first player to pinch hit and pitch in the same game since SF's David Huff on May 26, 2014 vs Cubs and the first Red to do it since Micah Owings on June 15, 2010 vs LAD.
- Began season at Triple-A Louisville and made three starts before big league promotion...Ultimately made six starts for Bats across two minor league stints.

POSTSEASON SUMMARY

Made postseason debut in 2020 with Reds, appearing in relief in both games of Wild Card Series at Atlanta... Worked 2.0 scoreless frames in Game 1 across the 11th and 12th innings of Braves eventual 13 inning victory... Retired two of four batters faced in Game 2, allowing one hit and a hit batsman.





WILD CARD SERIES TOTALS

Year Club, Opp.	W-L	ERA	G	GS	CG	SHO	SV	IP	Н	R	ER	BB	SO
2020— CIN, ATL	0-0	0.00	2	0	0	0	0	2.2	2	0	0	0	6

NOTARI E MINOR I FAGIJE AWARDS AND HONORS

- ◆ 2014 Southern League Mid-Season All-Star.
- 2013 Arizona Fall League Fall Stars Game Selection.

CAREER TRANSACTIONS

- June 8, 2010...Selected by Rays in seventh round of First-Year Player Draft (did not sign).
- June 6, 2013...Selected by Reds in first round (38th overall) of First-Year Player Draft (signed June 21, 2013).
- ◆ Nov. 30, 2021...Signed by Angels to one-year contract.

PERSONAL/MISC

- Michael Clifton Lorenzen...On Twitter: @ Lorenzen55.
- Orange County native graduated from Fullerton High School.
- Pitched and played outfield at Cal State Fullerton, where he established school record with 35 career saves and was a teammate of 3B Matt Chapman.
- In 2013, posted 19 saves and a 1.99 ERA in 22 pitching appearances...As an outfielder hit .335, with seven HR, 53 RBI and 12 SB...Was a finalist for 2013 National Collegiate Baseball Writers' Association Stopper of the Year Award, was named to the watch list for the John Olerud Two-Way Player of the Year Award... Also named a Golden Spikes Award semifinalist, a Louisville Slugger first-team All-America selection and All-Big West Conference.
- Originally signed by Reds scout Mike Misuraca.

MAJOR LEAGUE HITTING TOTALS

	AVG	AB	R	Н	2B	3B	HR	RBI	SH	SF	HBP	ВВ	IBB	SO	SB	CS	GDP	SLG	OBP
2015—CIN	.250	36	4	9	0	1	0	4	4	0	1	0	0	13	0	0	0	.306	.270
2016-CIN	.200	5	1	1	0	0	1	3	0	0	0	0	0	2	0	0	0	.800	.200
2017—CIN	.167	12	1	2	0	0	1	1	0	0	0	0	0	5	0	0	0	.417	.167
2018—CIN	.290	31	5	9	1	0	4	10	1	0	0	2	0	9	0	0	4	.710	.333
2019—CIN	.208	48	6	10	2	0	1	6	0	0	0	5	0	17	5	2	1	.313	.283
2020—CIN		0	2	0	0	0	0	0	0	0	1	0	0	0	0	0	0		
2021—CIN	.000	1	1	0	0	0	0	0	0	0	0	0	0	1	0	0	0	.000	.000
CAREER	.233	133	20	31	3	1	7	24	5	0	2	7	0	47	5	2	5	.429	.282

MISCELLANEOUS STATS

CAREER GRAND SLAMS (1)

June 30, 2018 vs. Milwaukee

CAREER PINCH-HIT HOME RUNS (3)

June 30, 2018 vs. Milwaukee June 24, 2018 vs. Chicago (N.L.) Apr. 6, 2017 vs. Philadelphia

CAREER WALK-OFF HITS / RBI (1)

Sept. 8, 2019 vs. Arizona (RBI double, 9th inn.)

CAREER FIELDING

POS	PCT	G	PO	Α	E	TC	DP
P	.975	295	62	57	3	122	7
OF	1.000	34	29	1	0	30	0

LORENZEN'S CAREER HIGHS

	SEASON		GAME
Wins	8 — 2017	SO	8 — 9/20/20 vs. CWS
Losses	9 — 2015	IP	7 — Twice; last, 6/21/15 vs. MIA
ERA	2.88 — 2016	R & ER	8 — 7/26/15 at COL
IP	113.1 — 2015	BB	6 — 5/31/15 vs. WSH
SO	85 — 2019	Н	10 — 9/11/15 vs. STL
Win Streak	5 — 6/19-8/24/17		







AARON LOUP

OPENING DAY AGE: 34 RESIDES: HAHNVILLE, LA

BORN: DEC. 19, 1987 BIRTHPLACE: RACELAND, LA MLB SERVICE: 9 YEARS, 40 DAYS

ACQUIRED: SIGNED AS FREE AGENT, NOV. 22, 2021 SIGNED THRU: 2023; SIGNED TWO-YEAR CONTRACT (WITH CLUB OPTION FOR 2024), NOV. 22, 2021

LOUP'S LIFETIME PITCHING RECORD

Year	Club	W-L	ERA	G	GS	CG	GF	SHO	sv	IP	н	R	ER	HR	нв	ВВ	IBB	so	WP	ВК	BAA
2009-	- Blue Jays (GCL)	2-1	3.86	13	0	0	8	0	3	16.1	17	9	7	0	3	3	0	19	1	0	.274
2010-	- Lansing	3-2	4.54	35	5	0	9	0	2	73.1	79	37	37	4	5	22	1	73	3	0	.283
2011-	- Dunedin	4-3	4.66	48	0	0	16	0	5	65.2	67	38	34	6	6	27	2	56	6	1	.269
2012-	- New Hampshire	0-3	2.78	37	0	0	16	0	3	45.1	46	19	14	4	5	14	1	43	3	1	.263
	TORONTO	0-2	2.64	33	0	0	3	0	0	30.2	26	10	9	0	0	2	0	21	1	1	.232
2013-	- TORONTO	4-6	2.47	64	0	0	12	0	2	69.1	66	23	19	5	7	13	4	53	2	0	.258
2014-	- TORONTO	4-4	3.15	71	0	0	15	0	4	68.2	50	25	24	4	6	30	5	56	5	0	.207
2015-	- TORONTO	2-5	4.46	60	0	0	6	0	0	42.1	47	24	21	6	6	7	0	46	0	0	.275
	Buffalo	0-0	4.50	5	0	0	2	0	0	6.0	9	3	3	0	1	4	0	5	0	1	.360
2016-	- Dunedin (1)	0-1	18.00	3	0	0	0	0	0	2.0	3	4	4	0	0	4	0	2	0	0	.333
	Buffalo (1)	3-0	1.83	20	0	0	1	0	1	19.2	21	4	4	0	0	3	0	26	0	0	.269
	TORONTO	0-0	5.02	21	0	0	2	0	0	14.1	15	8	8	2	3	4	0	15	3	0	.288
2017-	- TORONTO	2-3	3.75	70	0	0	8	0	0	57.2	59	27	24	4	6	29	5	64	3	0	.262
2018-	- TORONTO	0-0	4.54	50	0	0	7	0	0	35.2	44	21	18	4	3	13	0	42	0	0	.299
	PHILADELPHIA	0-0	4.50	9	0	0	1	0	0	4.0	4	2	2	0	1	1	0	2	0	0	.267
2019-	- SAN DIEGO	0-0	0.00	4	0	0	1	0	0	3.1	2	0	0	0	1	1	0	5	0	0	.182
2020-	- TAMPA BAY	3-2	2.52	24	0	0	6	0	0	25.0	17	9	7	3	3	4	0	22	0	0	.200
2021-	NEW YORK (N.L.) 6-0	0.95	65	2	0	6	0	0	56.2	37	9	6	1	4	16	0	57	0	0	.192
MAJOI	R TOTALS	21-22	3.05	471	2	0	67	0	6	407.2	367	158	138	29	40	120	14	383	14	1	.243
A.L. TO	TALS	15-22	3.40	393	0	0	59	0	6	343.2	324	147	130	28	34	102	14	319	14	1	.251
N.L. TO	OTALS	6-0	1.13	78	2	0	8	0	0	64.0	43	11	8	1	6	18	0	64	0	0	.196
MINO	R TOTALS	12-10	4.06	161	5	0	52	0	14	228.1	242	114	103	14	20	77	4	224	13	3	.276

(1) rehab assignment

Disabling Injuries: 2019 — Left elbow strain; disabled Apr. 8 - end of season

2018 — Left forearm strain; disabled Aug. 16 - Sept. 18 2016 — Left elbow soreness; disabled Apr. 3 - May 28

2021 SEASON

- ◆ Made 65 appearances for Mets, going 6-0 with a 0.95 ERA (56.2 IP 6 ER) and 57 strikeouts.
- Led all Major League relief pitchers in ERA (min. 50 IP) and held opponents to a career-best .192 (37/193) batting average, which ranked third among National League left-handers.
- ♦ Held left-handed batters to a .167 (14/84) average and yielded just two extra-base hits to lefties.
- Had a career-high 23-game scoreless streak, tossing 19.1-inning scoreless frames from July 5 Aug. 26.
- Posted a 0.57 ERA (31.2 IP 2 ER) at home, the lowest in Majors (min 25.0 IP at home).
- Made first career start July 11 vs. Pittsburgh...Started again July 26 vs. Atlanta (Game 2)...Threw a total of 3.0 scoreless innings in the two starts.
- Had a 0.40 ERA (45.1 IP 2 ER) in final 50 games of the season (since May 22)...Is one of four pitchers since 2000 to have an ERA of 0.40 or lower during a span of at least 50 games within one season, joining Zack Britton (2016), Wade Davis (2014) and Fernando Rodney (2012).
- ◆ Following the All-Star break, put up a 0.31 ERA (28.2 IP 1 ER), second-lowest in the majors (min 25.0 IP)



CARFFR HIGHLIGHTS

- ◆ Led Major League relievers in ERA during 2021 season.
- ◆ In 2021, became fourth pitcher since 2000 to have an ERA of 0.40 or lower during a span of at least 50 games within one season, joining Zack Britton (2016), Wade Davis (2014) and Fernando Rodney (2012).
- Began career with 44 consecutive appearances without allowing a home run, which set a then-franchise record for Toronto.
- Made Major League debut with Toronto, July 14, 2012 vs. Cleveland and pitched 2.0 perfect innings.

MAJOR LEAGUE SUMMARY

2020

- Selected to Rays Major League roster during Summer Camp and remained with team for the entire season.
- ◆ Did not allow a run in 10 of his final 11 regular-season games, lowering his ERA from 3.95 to 2.52.
- Held lefties to a .212 (7-33) average.
- Earned two wins on the same day (August 16 at Toronto (in Buffalo)), winning the resumption of a suspended
 game before getting the victory in the regularly-scheduled contest...First pitcher to win two games that finished
 on the same day since White Sox David Robertson on July 24, 2016 vs. Detroit.
- On Aug 10 at Boston, pitched 1.0 scoreless inning and recorded his first win since May 26, 2017 vs. TEX (with TOR), going 1,171 days in between winning decisions.

2019

Pitched in four of Padres first 10 games, before being placed on 10-day IL April 8 with a left elbow strain...
 Transferred to 60-day IL May 24 and missed remainder of season.

2018

- Split season between Blue Jays and Phillies, totaling 59 appearances (39.2 IP).
- Started year with Toronto and was traded to Philadelphia at the Trade Deadline for RHP Jacob Waguespack.
- Missed over one month of action on Phillies injured list with a left forearm strain (Aug. 16 Sept. 18).

2017

- ♦ With Blue Jays, tied for eighth in A.L. with 70 appearances, one shy of his career-high.
- Recorded a career-high 64 strikeouts.
- On Sept. 23 vs. NYY, had a streak of 14 straight batters without allowing a hit snapped.
- ◆ Posted a 1.08 ERA (16.2 IP 2 ER) with 22 strikeouts and just two extra-base hits allowed over his last 22 games.

2016

- Began year on Blue Jays Injured List with left elbow soreness and made his season debut May 28.
- Pitched 14.1 innings over three stints with the club, finishing the year with a nine-game scoreless streak (4.2 IP).
- Made 20 appearances with Triple-A Buffalo, going 3-0 with a 1.83 ERA (19.2 IP 4 ER) and 26 strikeouts.

2015

- In fourth season with Blue Jays, ranked third among A.L. relievers with a 6.57 SO/BB ratio and seventh with a 1.49 BB/9 ratio.
- Was optioned to Triple-A Buffalo Aug. 17 and returned to Toronto Sept. 1...Made five appearances for Bisons.
- Following return to Blue Jays in September, did not allow a run over 12 appearances (6.0 IP), with opponents hitting .280 (7/25).

2014

- Appeared in a career-high 71 games for Blue Jays and recorded career high four saves.
- Stranded 51 of his Major League-leading 66 inherited runners.
- Held left-handed batters to just a .159 (14/88) average.
- In games in which he worked more than 1.0 IP posted an ERA of 0.86 (31.1 IP 3ER).
- ◆ Did not allow a home run through first 42 appearances, until Angels Albert Pujols hit a two-run shot on July 9.

2013

- With Blue Jays, ranked sixth among A.L. relievers with 1.69 walks per nine innings...Also ranked tied for second among all A.L. pitchers with five pickoffs.
- Earned first career win April 10 at Detroit after working 1.0 scoreless inning with two strikeouts.
- Recorded first career save after throwing a career-high 3.0 scoreless innings Apr. 12 at KC.
- Allowed first home run of career Apr. 30 vs. Boston (Jonny Gomes)...Established a then-Blue Jays record with 44
 consecutive appearances to start a career before surrendering a home run (Joe Biagini would break record in
 2016 with 49 straight homerless appearances to start his career).





ER ВВ SO

2012

- Made 33 appearances for Blue Jays in first Major League season.
- Voted Blue Jays Rookie of the Year by Toronto chapter of BBWAA.

ERA

- Held opponents to a .232 (26/112) average, including .207 (12/58) mark and only two XBH (both doubles) vs. left-handed hitters
- ▶ Made Major League debut July 14 vs. Cleveland, tossing two perfect innings.
- Pitched more than one inning in 10 of 33 outings...In those contests posted a 0.96 ERA (18.2 IP 2 ER).
- Allowed runs in five of first nine outings and then allowed a run in just one of final 24 appearances.
- Began season with Double-A New Hampshire, posting a 2.78 ERA (45.1 IP 14 ER) in 37 appearances for Fisher Cats before promotion directly from Double-A to Majors.

POSTSEASON SUMMARY

Club. Opp.

- Made postseason debut in 2015 with Blue Jays and retired all three batters faced across two ALDS appearances vs. Rangers...Made two appearances in ALCS vs. Royals and allowed one run in 1.0 total inning of work.
- Was on Blue Jays postseason rosters in 2016 but did not appear in Wild Card Game, ALDS or ALCS.

In 2020, with Rays was unscored upon in eight of nine appearances...Was charged with only two runs allowed during Game 4 of World Series vs. Dodgers...Compiled seven strikeouts across 5.1 innings in his nine outings.

WILD	CARD	TOTALS	
GS	CG	SHO	

2016— TOR, BAL					Did not pi	itch								
2020- TB, TOR	0-0	0.00	1	0	0	0	0	0.2	1	0	0	0	1	
Totals	0-0	0.00	1	0	0	0	0	0.2	1	0	0	0	1	
				DIVISIO	N SERI	ES TOTA	LS							
Year Club, Opp. W-L ERA G GS CG SHO SV IP H R ER BB SO 2015— TOR, TEX 0-0 0.00 2 0														
2015— TOR, TEX	0-0	0.00	2	0	0	0	0	1.0	0	0	0	0	0	
2016— TOR, TEX					Did not pi	itch								
2016— TOR, TEX Did not pitch 2020— TB, NYY Did not pitch														
Totals	0-0	0.00	2	0	0	0	0	1.0	0	0	0	0	0	
			LEAGUE	CHAME	PIONSH	IIP SERII	ES TOT	ALS						
Year Club, Opp.	W-L	ERA	G	GS	CG	SHO	SV	IP	Н	R	ER	BB	SO	
2015— TOR, KC	0-0	9.00	2	0	0	0	0	1.0	1	1	1	2	0	
2016— TOR, CLE					Did not pi	itch								
2020- TB, HOU	0-0	0.00	4	0	0	0	0	2.1	0	0	0	1	3	
Totals	0-0	2.70	6	0	0	0	0	3.1	1	1	1	3	3	
				WORLE	SERIE	S TOTAL	_S							

CG

7.71 NOTABLE MINOR LEAGUE AWARDS AND HONORS

FRΔ

◆ 2010 Midwest League Mid-Season All-Star.

CAREER TRANSACTIONS

- ◆ June 9, 2009...Selected by Blue Jays in ninth round of First-Year Player Draft (signed July 1, 2009).
- July 31, 2018...Traded by Blue Jays to Phillies for RHP Jacob Waguespack.
- ◆ Feb. 17, 2019...Signed by Padres to one-year contract.
- ◆ Feb. 11, 2020... Signed by Rays to a minor league contract.
- ◆ Jan. 30, 2021...Signed by Mets to one-year contract.
- Nov. 16, 2021...Signed by Angels to two-year contract (with a club option for 2024 season).

PERSONAL/MISC

Club, Opp.

2020- TB, LAD

- Aaron Christopher Loup.
- Participated in Blue Jays Winter Tour in 2013 and 2015.
- Pitched in Arizona Fall League following 2011 season, representing Blue Jays organization.
- Is a fan of Major League Fishing...Second career choice would be a pro bass angler...Bought a boat in 2020 after Spring Training was suspended.
- Favorite football team is New Orleans Saints.
- Enjoys music, especially country songs...His favorite artists include Eric Church, Brantley Gilbert and Florida Georgia Line...Favorite song is Rodeo by Garth Brooks.



- ◆ Pitched at Tulane University where he majored in digital design...Made 49 appearances (18 starts) in three seasons with the Green Wave...Struck out a team-high 61 in 57.2 innings as a junior.
- ♦ Graduated from Hahnville HS (Boutte, LA)...Was the first alumni of the school to play in Major Leagues...Named a two-time First-Team All-District 6-5A and all-metro...Helped lead Hahnville to four state playoff appearances behind a combined 32-7 record and 121 strikeouts...Pitched a no-hitter during his sophomore season.
- Originally signed by Blue Jays scout Rob St. Julien.

MAJOR LEAGUE HITTING TOTALS


	AVG	AB	R	Н	2B	3B	HR	RBI	SH	SF	HBP	BB	IBB	SO	SB	CS	GDP	SLG	OBP
CAREER	.000	1	0	0	0	0	0	0	0	0	0	0	0	0	0	0	0	.000	.000

CAREER FIELDING

POS	PCT	G	PO	Α	E	TC	DP
P	.938	471	16	89	7	112	8

LOUP'S CAREER HIGHS

	SEASON		GAME
Wins	6 — 2021	SO	5 — 4/7/17 at TB
Losses	6 — 2013	IP	3.0 — Twice; last, 6/22/21 vs. ATL
ERA	0.95 — 2021	R	4 — 4 times; last, 7/9/17 vs. HOU
IP	69.1 — 2013	ER	4 — Twice; last, 6/7/14 vs. STL
so	64 — 2017	BB	3 — 3 times; last, 6/30/17 vs. BOS
Win Streak	6 — 5/7/21-active	н	5 — 9/4/12 vs. BAL









KYLE LOVELACE

#95

BORN: AUG. 3, 1998

BIRTHPLACE: LUFKIN, TX

ACQUIRED: SIGNED AS NON-DRAFTED FREE AGENT, JULY 13, 2021
SIGNED THRU: 2022: UNDER CLUB CONTROL: 0/3 OPTIONS USED

HEIGHT: 5-10 WEIGHT: 170 BATS: R THROWS: R

NON-ROSTER INVITEE

LOVELACE'S LIFETIME PLAYING RECORD

 Year
 Club
 AVG
 G
 AB
 R
 H
 2B
 3B
 HR
 RBI
 SF
 HBP
 BB
 IBB
 SO
 SB
 CS
 GDP
 SLG
 OBP
 E

 2021—Angels (ACL)
 .368
 7
 19
 2
 7
 1
 0
 0
 1
 3
 0
 7
 1
 0
 0
 .421
 .478
 1

2021 SEASON

- Signed with Angels, July 13, as a non-drafted free agent...Made professional debut with ACL Angels and totaled seven games (six as a catcher and one at DH).
- Recorded multiple hits in three of his six starts.
- Began year with his fourth collegiate season at University of Houston...Made 42 appearances (34 starts behind
 the plate) for the Cougars and led team with a .996 fielding percentage...Also led team in sac bunts (7) and
 caught nine runners stealing.
- Homered in his final at-bat of season for UH, marking the first home run of his collegiate career.

CAREER HIGHLIGHTS

- Made professional debut during 2021 season with ACL Angels.
- Received numerous honors during collegiate career, including selections to 2019-20 American Athletic Conference All-Academic Team, 2018 NCAA Chapel Hill Regional All-Tournament Team and 2018 All-Silver Glove Series honors.

CAREER TRANSACTIONS

◆ July 13, 2021...Signed by Angels as non-drafted free agent.

PERSONAL/MISC

- ◆ Kyle Blake Lovelace...On Twitter: @lovelacekyle.
- 2022 marks first season as a non-roster invitee to Major League Spring Training.
- Graduated from Hudson HS (Hudson, TX), where he earned four varsity letters...Helped team to two District titles (2014, 2016) and 2015 Regional Quarterfinals...Was a two-time Team Defensive MVP, two-time District MVP (2016, 2017) and All-State honoree in final two seasons.
- Prior to signing with Angels, announced he was transferring to Texas A&M to continue baseball career and education.





BRANDON MARSH

BORN: DEC. 18, 1997 **BIRTHPLACE: BUFORD. GA**

OPENING DAY AGE: 24 **RESIDES: BUFORD, GA**

MLB SERVICE: 78 DAYS

ACQUIRED: SELECTED IN SECOND ROUND OF 2016 FIRST-YEAR PLAYER DRAFT

SIGNED THRU: 2022; UNDER CLUB CONTROL; 1/3 OPTIONS USED

HEIGHT: 6-4 WEIGHT: 215 BATS: L THROWS: R

MARSH'S LIFETIME PLAYING RECORD

Year	Club	AVG	G	AB	R	Н	2B	3B	HR	RBI	SH	SF	НВР	ВВ	IBB	so	SB	CS	GDP	SLG	OBP	E
2016-	-							11	NJURE	D — D	ID NO	T PL	4Y									
2017-	- Orem	.350	39	177	47	62	13	5	4	44	0	1	5	9	1	35	10	2	1	.548	.396	0
2018-	- Burlington	.295	34	132	26	39	12	1	3	24	0	1	0	21	2	40	4	0	2	.470	.390	3
	Inland Empire	.256	93	371	59	95	15	6	7	46	0	1	1	52	1	118	10	4	3	.385	.348	5
2019-	- Mobile	.300	96	360	48	108	21	2	7	43	0	2	3	47	3	92	18	5	6	.428	.383	4
	Angels (AZL)	.048	5	21	1	1	0	0	0	2	0	0	0	0	0	7	1	0	1	.048	.048	0
2020-	-				D	ID NOT	PLAY -	– Par	ticipa	ted at .	Angels	Alte	rnate :	Traini	ng Sit	2						
2021-	- Salt Lake	.255	24	94	32	24	5	3	3	8	0	0	0	16	0	29	2	0	1	.468	.364	1
	Angels (AZL)	.500	4	14	6	7	1	1	1	7	0	0	0	4	1	3	0	0	0	.929	.611	0
	LAA	.254	70	236	27	60	12	3	2	19	1	1	2	20	0	91	6	1	3	.356	.317	1
MINO	R TOTALS	.288	295	1168	213	336	67	18	25	174	0	5	9	149	8	324	45	11	14	.440	.371	13

2021 SEASON

- Saw first big league action of career after starting the season in the minors...Following Spring Training, was assigned to the Alternate Training Site... Assigned to Triple-A Salt Lake in May... Hit .255 (24/94) with three home runs and eight RBI in 24 games with the Bees before being recalled by the Angels.
- ◆ Made Major League debut July 18 vs. Seattle and went on to hit .254 (60/236) with 12 doubles, three triples two home runs and 27 runs scored in 70 games...Following call up, ranked in the Top 5 of A.L. rookies in average (1st, min 250 PA), hits (3rd), doubles (T4th), triples (T2nd), stolen bases (5th) and OPS (.673, min 250 PA).
- ◆ Tallied first hit July 19 vs. Oakland, a single off Cole Irvin...Collected first career home run Aug. 25 at Baltimore...Also logged five RBI that night...Was one of five Halo rookies to tally a five-RBI game since 2010 joining Francisco Arcia, Mike Trout, Mark Trumbo and Bobby Wilson.
- Entered the 2021 season rated by Baseball America as the Angels number 2 prospect.

NOTABLE MINOR LEAGUE AWARDS AND HONORS

- ◆ 2019 Angels Minor League Defensive Player of the Year... Angels Minor League Player of the Month (May)... Angels Minor League Defensive Player of the Month (August)...Southern League Mid-Season All-Star...Southern League Post-Season All-Star...Participated in the Arizona Fall League...Arizona Fall League Rising Stars Game.
- ◆ 2018 Angels Minor League Defensive Player of the Year... Angels Minor League Player of the Month (April)... Angels Minor League Defensive Player of the Month (June).

CAREER TRANSACTIONS

♦ June 9, 2016...Selected by the Angels in the second round of the 2016 First-Year Player Draft.


PERSONAL/MISC

- ◆ Brandon Chase Marsh...On Twitter: @brandon_marsh22.
- Changed his stance during the 2019 campaign to become more upright.
- In 2016, post-draft medical report revealed stress fracture in back...Did not play that summer for Angels.
- ◆ Prepped at Buford High School (GA)...Was a three-sport star in baseball, football and basketball...A standout wide receiver/cornerback who helped HS team win Georgia AAAA state championships in 2013 and 2014.
- Focused solely on baseball senior year in 2016...Named Player of Year for 4A All-Region Team after finishing senior campaign with a .559 average, 66 hits and 25 RBI...Buford finished as state runner-up.
- Was a Kennesaw State University (Kennesaw, GA) commit before signing with Angels
- Originally signed by Angels scout Todd Hogan.









JOSÉ MARTE

BORN: JUNE 14, 1996 BIRTHPLACE: SANTIAGO. DR MLB SERVICE: 45 DAYS



OPENING DAY AGE: 25 RESIDES: SANTIAGO. DR

ACQUIRED: FROM SAN FRANCISCO WITH RHP SAM SELMAN AND RHP IVAN

ARMSTRONG FOR LHP TONY WATSON, JULY 30, 2021

SIGNED THRU: 2022; UNDER CLUB CONTROL; 0/3 OPTIONS USED

HEIGHT: 6-3 WEIGHT: 180 BATS: R THROWS: R

MARTE'S LIFETIME PITCHING RECORD

Year Club	W-L	ERA	G	GS	CG	GF	SHO	SV	IP	Н	R	ER	HR	НВ	BB	IBB	SO	WP	ВК	BAA
2016 — Giants (DSL)	1-1	1.89	5	5	0	0	0	0	19.0	12	10	4	0	10	0	18	1	0	5	.182
2017 — Salem-Keizer	2-5	5.33	14	14	0	0	0	0	54.0	61	42	32	2	34	0	42	3	3	8	.281
Giants (AZL)	0-0	0.00	1	0	0	0	0	0	1.0	0	0	0	0	0	0	2	0	0	0	.000
2018 — Augusta	7-7	4.70	25	25	0	0	0	0	118.2	127	68	62	10	50	0	112	2	0	15	.275
2019 — San Jose	3-9	5.59	18	17	0	0	0	0	74.0	70	51	46	7	44	1	80	1	1	11	.255
2020—						E	DID NO	OT PL	4Y - No N	1inor Le	ague S	eason								
2021 — Eugene	0-0	0.00	5	0	5	0	0	3	6.1	3	0	0	0	0	0	14	2	0	1	.130
Richmond	2-0	3.57	19	0	7	0	0	1	22.2	21	11	9	0	15	1	36	0	0	3	.247
Rocket City	0-0	0.00	3	0	2	0	0	0	3.0	1	0	0	0	2	0	5	0	0	0	.100
Salt Lake	1-2	8.59	7	0	3	0	0	0	7.1	10	9	7	0	5	1	7	2	0	1	.323
LAA	0-1	9.00	4	0	2	0	0	0	4.0	4	5	4	1	3	0	5	0	0	0	.267
MAJOR TOTALS	0-1	9.00	4	0	2	0	0	0	4.0	4	5	4	1	3	0	5	0	0	0	.267
MINOR TOTALS	16-24	4.71	97	61	17	0	0	4	306.0	305	191	160	19	160	3	316	11	4	44	.260

Disabling Injuries: 2021 — Disabled Aug. 22 - Sept. 17

2021 SEASON

- Began year with High-A Eugene in Giants system, tossing 6.1 scoreless innings and converting all three save opportunities before promotion to Double-A Richmond.
- With the Flying Squirrels, had a 2-0 record and 3.57 ERA (22.2 IP 9 ER) in 19 appearances
- Traded to Angels organization alongside RHP Sam Selman and minor league RHP Ivan Armstrong on July 30 in exchange for LHP Tony Watson...Was assigned to Double-A Rocket City.
- After three games all scoreless 1.0 inning appearances for Trash Pandas, was promoted to Triple-A Salt Lake, Aug. 7 and made four appearances for Bees prior to having contract selected by Angels, Aug. 20.
- Made Major League debut Aug. 20 at Cleveland, working 2.0 shutout innings with four strikeouts.
- Was placed on injured list Aug. 22, while Angels were in Williamsport for Little League Classic and ultimately missed 21 games while on IL.
- Returned to Angels Sept. 17 and made three appearances before being optioned back to Salt Lake for remainder of season.

CAREER TRANSACTIONS


- July 2, 2015...Signed by Giants as international free agent.
- July 30, 2021...Traded by Giants with RHP Sam Selman and RHP Ivan Armstrong to Angels for LHP Tony Watson.

PERSONAL/MISC

- Jose Manuel Marte.
- Led Augusta staff in 2018 with 118.2 innings pitched.
- Pitched in Dominican Winter League for Tigres del Licey during 2021-22 offseason...Teammates included several past and present Angels players, including Erick Aybar, Ervin Santana, Taylor Cole and Oliver Ortega.
- Was not selected to Giants Player Pool during 2020 season.
- Originally signed by Giants scout Rudy Moretta.

CAREER FIELDING

POS	PCT	G	PO	Α	E	TC	DP
P		4	0	0	0	0	0



MIKE MAYERS

BORN: DECEMBER 6. 1991 **OPENING DAY AGE: 30** BIRTHPLACE: GROVE CITY, OH RESIDES: NAPLES, FL

MLB SERVICE: 4 YEARS, 20 DAYS

ACQUIRED: CLAIMED OFF WAIVERS FROM ST. LOUIS, NOV. 1, 2019 SIGNED THRU: 2022; 2ND-YEAR ARB. ELIGIBLE; 3/3 OPTIONS USED

HEIGHT: 6-2 WEIGHT: 220 BATS: R THROWS: R

MAYERS' LIFETIME PITCHING RECORD

Year	Club	W-L	ERA	G	GS	CG	GF S	но	sv	IP	н	R	ER	HR	НВ	ВВ	IBB	so	WP	ВК	ВАА
2013-	Cardinals (GCL	.) 1-0	1.50	5	3	0	0	0	0	12.0	6	4	2	1	0	6	1	13	1	1	.146
	Peoria	0-3	3.70	5	5	0	0	0	0	24.1	29	10	10	2	1	5	0	14	2	0	.302
2014-	Palm Beach	2-7	3.72	12	12	1	0	0	0	72.2	84	35	30	5	2	13	0	61	1	0	.294
	Springfield	6-5	2.83	13	13	0	0	0	0	76.1	81	29	24	2	4	23	0	52	2	1	.277
	Memphis	0-0	7.20	1	1	0	0	0	0	5.0	9	5	4	2	0	1	0	4	1	0	.409
2015-	Springfield	1-4	6.56	10	10	1	0	1	0	46.2	53	39	34	8	5	21	0	36	7	1	.291
	Cardinals (GCL) 1-0	1.29	2	2	0	0	0	0	7.0	6	1	1	0	0	0	0	7	0	0	.250
2016-	Springfield	5-2	2.30	9	9	0	0	0	0	54.2	47	17	14	4	1	17	0	43	3	1	.229
	Memphis	4-8	3.73	16	16	1	0	0	0	89.1	87	44	37	8	5	31	2	84	2	0	.256
	ST. LOUIS	1-1	27.00	4	1	0	0	0	0	5.1	16	16	16	3	1	3	0	2	0	0	.533
2017-	Memphis	5-6	3.28	31	15	0	3	0	0	109.2	117	44	40	12	4	32	1	97	1	0	.270
	ST. LOUIS	0-0	11.57	3	0	0	1	0	0	4.2	8	8	6	2	0	4	1	3	0	0	.421
2018-	ST. LOUIS	2-1	4.70	50	0	0	15	0	1	51.2	59	28	27	7	1	15	1	49	4	0	.289
	Memphis (1)	0-0	0.00	5	0	0	4	0	3	7.2	5	0	0	0	0	4	0	8	0	0	.185
2019-	ST. LOUIS	0-1	6.63	16	0	0	4	0	0	19.0	21	14	14	3	1	11	2	16	1	0	.276
	Memphis (1)	0-1	3.15	20	1	0	10	0	6	20.0	21	10	7	4	0	7	0	24	1	0	.266
2020—	LAA	2-0	2.10	29	0	0	4	0	2	30.0	18	10	7	2	1	9	0	43	0	0	.162
2021-	LAA	5-5	3.84	72	2	0	9	0	2	75.0	71	32	32	11	3	26	0	90	0	0	.250
MAJOR	TOTALS	10-8	4.94	174	3	0	33	0	5	185.2	193	108	102	28	7	68	4	203	5	0	.267
ANGEL	S TOTALS	7-5	3.34	101	2	0	13	0	4	105.0	89	42	39	13	4	35	0	133	0	0	.225
N.L. TC	TALS	3-3	7.03	73	1	0	20	0	1	80.2	104	66	63	15	3	33	4	70	5	0	.316
MINOF	TOTALS	25-36	3.48	129	87	3	17	1	9	525.1	545	238	203	48	22	160	4	443	22	4	.269

(1) rehab assignment

2021 - Disabled May 3-5 Disabling Injuries:

2019 - Right shoulder lat strain; disabled June 17 - July 23

2018 - Right shoulder inflammation; disabled Aug. 26 - Sept. 11

2021 SEASON

- Appeared in career high 72 games in second season with Angels, which tied for fourth-most in American League...His 72 pitching appearances also tied for ninth-most in a season in Angels history...Also set single season career highs in wins (5), starts (2), innings pitched (75.0) and strikeouts (90).
- Ranked eighth among all A.L. pitchers (min. 75 IP) with a 10.8 SO/9 innings rate (90 SO 75 IP).
- ◆ Pitched to a 2.91 ERA (34 IP 11 ER) on the road, compared with a 4.61 ERA (41 IP 21 ER) at Angel Stadium.
- Earned five winning decisions after totaling five wins across his first five Major League seasons.
- ◆ Made two starts in "bullpen games" for Angels, Aug. 30 vs. Yankees and Sept. 8 at Padres...Only other big league start was MLB debut for Cardinals on July 24, 2016 vs. Dodgers.
- Recorded two saves, matching single season career best...Saves came April 5 vs. Houston & May 16 at Boston.
- ◆ Pitched to a 1.69 ERA (10.2 IP 2 ER) with 13 strikeouts in 10 appearances in month of Septembe, including a streak of nine consecutive scoreless appearances (9 IP).

CAREER HIGHLIGHTS

- Ranks tied for fourth in Majors with 101 pitching appearances since start of 2020 season.
- Named American League Reliever of the Month for September 2020...Was the first Angels pitcher to receive the monthly honors since the award was reintroduced in 2017...Went 2-0 with two saves and recorded a 0.98 ERA (18.1 IP - 2 ER) and 25 strikeouts while allowing just five walks and seven hits in 14 September appearances.
- Made Major League debut with Cardinals, July 24, 2016 vs. Dodgers.



MAJOR LEAGUE SUMMARY

2020

- In first season with Angels, ranked among American League leaders (min. 30 IP) in several categories, including: opponent batting average (1st; .167), opponent OPS (1st; .484), ERA (3rd; 2.10), SO/9 (3rd; 12.9), WHIP (5th; 0.90) and HR/9 (8th; 0.60).
- ◆ Struck out 35.5% of batters faced (43 SO 121 BF), which was third highest rate in A.L.
- Named American League Reliever of the Month for September...First Angels pitcher to receive the monthly honors since the award was reintroduced in 2017...Went 2-0 with two saves and recorded a 0.98 ERA (18.1 IP - 2 ER) and 25 strikeouts while allowing just five walks and seven hits in 14 September appearances...Allowed one extra-base hit (67 total batters faced)...Held opponents to a .113 (7/62) average during September.
- Did not allow a hit across nine consecutive scoreless outings from Sept. 5-21, tallying 17 strikeouts while permitting just a pair of walks over 13.2 innings of relief.

- ◆ Made Opening Day roster for second time in career as a member of Cardinals.
- Played 16 games over two stints in Majors.
- Recorded six saves in a 10 game stint with Triple-A Memphis... Pitched to a 1.80 ERA (10 IP 2 ER) with 10 hits, three walks and 15 strikeouts.
- Had a .211 BAA (15/71) with runners on over 36 games (in Majors and minors).

2018

- Made an Opening Day roster for first time in career as a member of Cardinals.
- Pitched in 50 games across seven stints in Majors...Also pitched in five games for Triple-A Memphis.
- Recorded first Major League save at Cincinnati on Apr. 12 pitching three innings, letting up two hits and one walk with two strikeouts.
- Had scoreless outings in every minor league appearance during the season... Pitched 7.2 innings with only five hits, four walks and eight strikeouts and a .185 BAA (5/27).

2017

- Spent majority of season with Memphis and had three stints in the Majors appearing in three games for Cardinals...Pitched 4.2 innings in relief.
- Made 15 starts for Memphis before converting to a reliever role.
- ◆ Went 5-6 as a starter in Memphis... Pitched to a 3.71 ERA (80 IP 33 ER), logged 70 strikeouts and 28 walks.
- Had a 2.12 ERA (29.2 IP 7 ER) as a reliever in Memphis with 27 strikeouts and a .236 BAA.
- Made six postseason appearances for Memphis... Went 1-0 with a 0.00 ERA (11 IP 0 ER), 10 strikeouts, four walks and a .162 BAA (6/37).

2016

- Appeared in four games for the Cardinals...Went 1-1 and pitched 5.1 innings.
- Made Major League debut on July 24 against the Dodgers.
- Earned first MLB win Sept. 6 vs. Pirates...Pitched one scoreless inning.
- ◆ Made 25 starts between Double-A Springfield and Triple-A Memphis going 9-10 with a 3.19 ERA (144 IP 51 ER) and 127 strikeouts.
- Was named to Texas League North Mid-Season All-Star Team.

NOTABLE MINOR LEAGUE AWARDS AND HONORS

◆ 2016 Texas League North Mid-Season All Star Game Selection.

CAREER TRANSACTIONS

- June 7, 2013... Selected by Cardinals in third round of 2013 First-Year Player Draft (signed June 14, 2013).
- Nov. 1, 2019... Claimed off waivers by Angels from Cardinals.

PERSONAL/MISC

- ◆ Michael Christopher Mayers...Pronounced MY-ers...On Twitter: @mike mayers59.
- Learned his cutter after seeing a social media post of a baseball that Mariano Rivera had marked for Roy Halladay to help him with his cutter grip.
- Attended Grove City HS (OH), where he played baseball, basketball and football (quarterback).
- ◆ Went to University of Mississippi where he held a 12-9 record with a 3.43 ERA over three seasons.
- Originally signed by Cardinals scout Nicholas Brannon.



MAJOR LEAGUE HITTING TOTALS


	AVG	AB	R	Н	2B	3B	HR	RBI	SH	SF	HBP	BB	IBB	SO	SB	CS	GDP	SLG	OBP
CAREER	.000	2	0	0	0	0	0	0	0	0	0	1	0	2	0	0	0	.000	.333

CAREER FIELDING

POS	PCT	G	PO	Α	E	TC	DP
P	.962	174	11	14	1	26	0

MAYERS' CAREER HIGHS

	SEASON		GAN	ΛE
Wins	5 — 2021	SO 4	1 —	8/17/21 at DET
Losses	5 — 2021	IP 3	3.0 —	3 times; last, 5/6/18 vs. CHC
Saves	2 — 2021 & 2020	R & ER 9	-	7/24/16 vs. LAD
ERA	2.10 — 2020	BB 3	3 —	7/2/17 vs. WSH
IP	75.0 — 2021	H 8	3 —	7/24/16 vs. LAD
SO	90 — 2021			







JACK MAYFIELD



BORN: SEPT. 30, 1990 BIRTHPLACE: DEL RIO, TX OPENING DAY AGE: 31 RESIDES: DEL RIO, TX

MLB SERVICE: 1 YEAR, 163 DAYS

ACQUIRED: CLAIMED OFF WAIVERS FROM SEATTLE, JUNE 13, 2021 SIGNED THRU: 2022; UNDER CLUB CONTROL; 2/3 OPTIONS USED

HEIGHT: 5-11 WEIGHT: 190 BATS: R THROWS: R

MAYFIELD'S LIFETIME PLAYING RECORD

V Club	****	_		_		20	20		DD1	cu	٠.			ınn		cn	-	CDD	61.6	000	-
Year Club	AVG	G	AB	R	<u>H</u>	2B	3B	HR	RBI	SH	SF	HBP	BB	IBB	SO	SB		GDP	SLG	OBP	E
2013 — Greeneville	.255	29	94	12	24	5	0	3	11	4	1	3	9	0	19	2	2	1	.404	.336	3
Tri-City	.220	26	91	13	20	3	0	1	7	1	1	4	1	0	18	1	1	4	.286	.258	6
2014— Quad Cities	.265	39	147	24	39	9	0	2	16	0	2	1	13	1	26	2	1	3	.367	.325	7
Lancaster	.293	66	246	39	72	22	2	7	39	3	4	4	20	0	50	1	6	3	.484	.350	10
2015 — Lancaster	.303	66	271	46	82	13	4	7	43	0	2	5	25	0	46	2	1	5	.458	.370	6
Corpus Christi	.260	48	173	34	45	6	0	7	22	2	2	0	19	1	36	3	1	8	.416	.330	3
2016 - Corpus Christi	.237	33	118	21	28	7	0	9	26	0	2	3	8	0	27	2	0	3	.525	.298	6
Fresno	.197	45	132	10	26	5	0	2	18	3	3	0	11	0	27	2	1	2	.280	.253	1
2017 - Corpus Christi	.289	70	270	39	78	16	2	14	44	0	3	1	17	1	57	7	2	9	.519	.330	11
Fresno	.273	42	154	28	42	12	0	6	23	0	0	1	10	0	30	3	0	7	.468	.321	5
2018 - Fresno	.270	113	433	66	117	31	1	16	66	1	7	5	33	0	92	5	4	12	.457	.324	10
2019— Round Rock	.287	100	380	78	109	26	1	26	79	0	9	5	37	0	78	7	1	11	.566	.350	5
HOU	.156	26	64	8	10	5	0	2	5	0	0	0	1	0	16	0	0	0	.328	.169	1
2020— HOU	.190	21	42	5	8	1	0	0	3	1	1	1	2	0	14	0	0	1	.214	.239	0
2021 — Salt Lake	.329	15	70	14	23	2	3	5	11	0	0	1	5	1	8	1	1	2	.657	.382	1
Tacoma	.500	1	6	2	3	0	0	0	1	0	0	0	0	0	1	0	0	1	.500	.500	0
SEA	.176	11	34	2	6	1	0	0	3	0	0	0	1	0	10	0	0	2	.206	.200	0
LAA	.224	75	232	28	52	14	0	10	36	3	1	3	16	0	58	5	0	4	.414	.282	8
MAJOR TOTALS	.204	133	372	43	76	21	0	12	47	4	2	4	20	0	98	5	0	7	.358	.251	9
MINOR TOTALS	.274	693	2585	426	708	157	13	105	406	14	36	33	208	4	515	38	21	71	.467	.332	74

2021 SEASON

- Spent time with four different organizations following the 2020 season...Selected off waivers by Atlanta from Houston in November, 2020...Acquired by the Angels for cash considerations Feb. 25...Claimed off waivers by Seattle April 27 before being selected back off waivers by the Angels on June 13.
- Appeared in 86 big league games with the Angels and Mariners, combining to hit .218 (58/266) with 15 doubles, 10 home runs and 39 RBI...Spent a bulk of the playing time with the Halos setting career highs in home runs, RBI and runs scored...Joined Jared Walsh as the only Halo infielders with 10 doubles and 10 home runs.
- Made first career pitching appearance June 1 vs. Oakland with the Mariners...Pitched .1 of an inning, finishing the game, a 12-6 loss.
- Spent time defensively with the Angels at both third base (66 G) and shortstop (12 G).
- ◆ Also saw action in 16 Triple-A games with Salt Lake (15 G) and Tacoma (1 G)...Went 23-for-70 (.329) in his 15 games with the Bees.

CAREER HIGHLIGHTS

- ◆ Utility infielder made Major League debut May 27, 2019 with Houston vs. the Cubs.
- Logged first career hit that afternoon, a double off starter Cole Hamels.
- Collected first career home run June 6, 2019 at Seattle...Initially signed as an amateur free agent with Houston.

MAJOR LEAGUE SUMMARY

2020

In second Major League season with Astros, played in 21 games across two big league stints...Made Houston's Opening Day roter for first time in career...Was optioned to Alternate Training Site, Aug. 6 and recalled Aug. 16 for remainder of season.



- Made 13 starts, logging time defensively at third base (six starts, eight appearances), shortstop (four starts, eight appearances) and second base (three starts, five appearances)...Had no errors in 38 total chances.
- Seven of his eight hits came against right-handers...Only hit against a lefty was a two-run single vs. Angels (off José Suarez, Aug. 25-Game 1).
- Had career-best three-game hitting streak, from Sept. 5-6, all against Angels...Went 3-for-10 (.300) with one double in that stretch...Five of eight hits on season came against Angels.

2019

- ◆ Made Major League May 27 with Astros in a start at second base vs. Cubs...Went 1-for-4 with a double and RBI groundout...The two-base hit came in first career plate appearance, off Cole Hamels...Became first Astros player to record an extra-base hit in first career plate appearance since Kiké Hernández (July 1, 2014 vs. Seattle).
- Debuted in his seventh professional season after going undrafted in 2013.
- Hit first career home run June 6 at Seattle, off Roenis Elias.
- ◆ Tied franchise rookie record for doubles in a single game, when he went 3-for-4 with three doubles, three runs scored and an RBI, June 15 vs. Toronto...Also tied club record for doubles in a game by a second baseman, joining Mark Loretta (July 5, 2008 at ATL), Craig Biggio (May 15, 2002 vs. PHI and June 14, 1999 vs. ATL) and Art Howe (June 2, 1977 at CIN)...Mayfield was the only one to also score three runs in the game.

NOTABLE MINOR LEAGUE AWARDS AND HONORS

- ◆ 2019 MiLB Organizational All-Star
- 2018 Milb Organizational All-Star
- 2017 Texas League Mid-Season All-Star
- ◆ 2015 California League Mid-Season All-Star

POSTSEASON SUMMARY

- Did not get selected to Astros postseason rosters in 2019.
- ◆ In 2020, made Astros Wild Card Series roster...Did not appear in either of the two games at Minnesota...Did not get selected to ALDS or ALCS rosters.

CAREER TRANSACTIONS

- June 17, 2013...Signed by Astros as a non-drafted free agent June 17, 2013.
- Nov. 20. 2020...Claimed off waivers from Astros by Braves.
- Feb. 25, 2021...Claimed off waivers from Braves by Angels.
- April 27, 2021...Claimed off waivers from Angels by Mariners.
- June 13, 2021...Claimed off waivers from Mariners by Angels.

PERSONAL/MISC

- David Jack Mayfield...On Twitter: @ jackmayfield8.
- Jack and his wife, Jackie, have two children: Jackson and Rylee.
- Recorded a 20-game hitting streak with Triple-A Round Rock, from July 14-Aug. 9, 2019; second-longest streak in Pacific Coast League that season.
- Played collegiately for four seasons at University of Oklahoma, where he majored in business...Was a two-way player his first two seasons...Posted a 2.88 ERA over 65.2 innings...Became a full-time position player prior to his junior year...In that junior season, 2012, hit .280 and was named to the Big 12 All-Tournament Team and the Charlottesville All-Regional Team...Was Sooners starting second baseman his junior season and starting shortstop his senior season
- Attended Del Rio HS (TX), approximately 150 miles west of San Antonio...Hit over .400 in his high school career and was a three-time First Team All-District (2007-09).
- Originally signed by Astros scout Jim Stevenson.

MISCELLANEOUS STATS

CAREER GRAND SLAMS (1)

Aug. 30, 2021 vs. New York (A.L.)

CAREER FIELDING

POS	PCT	G	PO	Α	E	TC	DP
P		1	0	0	0	0	0
2B	1.000	19	17	30	0	47	6
3B	.962	77	42	133	7	182	15
SS	.979	41	31	63	2	96	13



LAAA



BRIAN MORAN

#64

BORN: SEPT. 30, 1988
BIRTHPLACE: PORT CHESTER, NY
MLB SERVICE: 2 YEARS, 27 DAYS

OPENING DAY AGE: 33 RESIDES: ELMSFORD, NY

ACQUIRED: SIGNED AS MINOR LEAGUE FREE AGENT, NOV. 24, 2021
SIGNED THRU: 2022; SIGNED ONE-YEAR CONTRACT; 0/3 OPTIONS USED

HEIGHT: 6-4 WEIGHT: 225 BATS: L THROWS: L

NON-ROSTER INVITEE

MORAN'S LIFETIME PITCHING RECORD

Year	Club	W-L	ERA	G	GS	CG	GF	SHO	sv	IP	н	R	ER	HR	НВ	ВВ	IBB	so	WP	вк	BAA
2009-	-Pulaski	1-0	3.72	6	0	0	3	0	2	9.2	6	5	4	0	0	2	0	14	1	0	.167
	Clinton	0-3	2.89	12	0	0	3	0	0	18.2	14	7	6	0	0	7	2	17	0	0	.212
2010-	-Clinton	4-1	1.34	22	0	0	9	0	3	40.1	34	8	6	0	0	6	0	48	3	0	.230
	High Desert	2-0	1.42	17	0	0	11	0	1	25.1	22	4	4	0	0	2	0	29	0	0	.232
	West Tenn.	0-0	13.50	2	0	0	0	0	0	2.0	4	3	3	0	0	1	0	1	0	0	.500
	-Jackson	5-3	4.60	45	0	0	15	0	0	60.2	60	31	31	9	0	22	2	63	2	0	.256
2012-	-Jackson	1-2	1.14	24	0	0	7	0	0	31.2	30	5	4	1	0	6	1	29	3	0	.248
	Tacoma	3-3	3.89	23	0	0	8	0	2	37.0	23	17	16	6	0	12	1	53	4	1	.178
	-Tacoma	2-5	3.45	48	0	0	16	0	4	62.2	70	28	24	4	3	20	5	85	4	2	.290
2014-								IN	IJURE		NOT	PLAY									
2015-	-Bakersfield	0-0	0.00	2	0	0	1	0	0	3.0	0	0	0	0	0	1	0	0	0	0	.000
	Jackson	2-1	3.56	25	0	0	5	0	0	30.1	29	12	12	2	1	17	0	29	2	0	.261
2016-	- Bridgeport (Ind	d.) 0-4	3.12	38	0	0	10	0	0	34.2	39	12	12	1	0	12	5	42	6	1	.291
	Gwinnett	0-0	5.06	6	0	0	0	0	0	5.1	6	3	3	1	1	0	0	1	1	0	.300
2017-	- Bridgeport (In	d.) 1-0	2.33	29	0	0	5	0	0	19.1	8	6	5	0	1	9	0	33	3	0	.127
	Tulsa	0-1	1.89	19	0	0	6	0	1	19.0	12	4	4	1	1	3	0	27	0	0	.182
2018-	-Oklahoma Cit	ty 1-1	6.17	9	0	0	1	0	0	11.2	16	9	8	0	1	5	0	10	0	0	.333
	Tulsa	1-1	3.71	22	0	0	8	0	3	26.2	30	13	11	3	2	10	1	34	3	0	.294
	Hartford	0-1	2.42	19	0	0	2	0	0	22.1	15	7	6	1	3	7	0	32	0	0	.185
2019-	-New Orleans	2-3	3.15	43	1	0	11	0	0	60.0	45	25	21	6	7	26	2	77	4	2	.207
	MIAMI	1-0	4.26	10	0	0	0	0	0	6.1	6	3	3	1	2	2	1	10	0	0	.250
2020-	-TORONTO	0-0	0.00	2	0	0	1	0	0	1.0	1	0	0	0	0	0	0	1	0	0	.250
	MIAMI	1-0	12.27	5	0	0	1	0	0	3.2	5	5	5	1	0	6	0	6	0	0	.313
2021-	- Durham	1-0	2.16	53	0	0	8	0	1	50.0	29	15	12	1	9	14	1	65	2	0	.169
MAJO	R TOTALS	2-0	6.55	17	0	0	2	0	0	11.0	12	8	8	2	2	8	1	17	0	0	.273
N.L. T	OTALS	2-0	7.20	15	0	0	1	0	0	10.0	11	8	8	2	2	8	1	16	0	0	.275
IND. T	OTALS	1-4	2.83	67	0	0	15	0	0	54	47	18	17	1	1	21	5	75	9	1	.239
MINO	R TOTALS	25-25	3.05	397	1	0	114	0	17	516.1	445	196	175	35	28	161	15	614	29	5	.234

Disabling Injuries: 2020 — Right knee patellar tendinitis; disabled Aug. 18 (retro to Aug. 17) - end of season

2014 - Left elbow inflammation; disabled Mar. 30 (retro to Mar. 21) - end of season

2021 SEASON

- Spent entire season with Triple-A Durham in Tampa Bay organization and pitched to a 2.16 ERA (50 IP 12 ER) with 65 strikeouts across 53 appearances.
- His 53 games ranked tied for second in Triple-A East and his 2.16 ERA was third-best (min. 50 IP)...Ranked fifth in Triple-A East with an 11.7 strikeouts per nine innings rate.
- Allowed just one home run on the season...Led Triple-A East with a 0.2 HR per nine innings rate...Also led league with a 5.2 hits allowed per nine innings rate.

CAREER HIGHLIGHTS

- Made Major League debut with Marlins, Sept. 5, 2019 at Pittsburgh and was the winning pitcher for Miami after working 1.0 scoreless inning in relief...His second batter faced was his brother, Colin, who he struck out looking for his first career strikeout...Marked first time in modern era (since 1900) a brother faced his sibling in a batter vs. pitcher matchup of a MLB debut...Became fourth pitcher in Marlins history to enter as a reliever and win his MLB debut, joining Chris Volstad in 2008, Nate Bump in 2003 and Antonio Alfonseca in 1997.
- Made first career Opening Day roster with Blue Jays in 2020.





- Missed entire 2014 season after undergoing Tommy John surgery in April...Suffered elbow injury during a Spring Training game with Angels.
- Was a Pacific Coast League Mid-Season All-Star in 2013 with Tacoma.
- In 2010, was a Midwest League Mid-Season All-Star and an MiLB.com Organization All-Star for Seattle.

CAREER TRANSACTIONS

- June 9, 2009...Selected by Mariners in seventh round of First-Year Player Draft (signed July 1, 2009).
- Dec. 12, 2013... Selected from Mariners by Blue Jays in Rule 5 Draft.
- Dec. 12, 2013...Traded by Blue Jays to Angels for international pool space.
- Oct. 30, 2014...Returned by Angels to Mariners.
- Dec. 10, 2015...Selected from Mariners by Indians in Rule 5 Draft.
- Aug. 10, 2016...Signed with Braves as a minor league free agent.
- ◆ Dec. 8, 2015...Selected from Braves by Orioles in Rule 5 Draft.
- ◆ July 15, 2017...Signed with **Dodgers** as a minor league free agent.
- July 17, 2018...Signed with Rockies as a minor league free agent.
- ◆ Dec. 3, 2018...Signed with Marlins as a minor league free agent.
- ◆ Feb. 7, 2020...Signed with Blue Jays as a minor league free agent.
- Aug. 2, 2020...Claimed off waivers from Blue Jays by Marlins. ◆ Feb. 12, 2021... Signed with Rays as a minor league free agent.
- ♦ Nov. 24, 2021...Signed with Angels as minor league free agent.

PERSONAL/MISC

- Brian William Moran.
- Brother, Colin, has played six Major League seasons, for Houston (2016-17) and Pittsburgh (2018-21).
- Uncles B.J. and Rich Surhoff both played in the Major Leagues...B.J. played 19 seasons with the Brewers, Orioles and Braves...Rich appeared in nine games for the Phillies and Rangers during the 1985 season.
- Attended Iona Prep HS (New Rochelle, NY) and the University of North Carolina at Chapel Hill...Was college teammates with Dustin Ackley and Kyle Seager on the Tar Heels.
- Played in the Arizona Fall League during 2011 offseason.
- Has twice pitched in Puerto Rican Winter League...Played for Atenienses de Manati in 2012-13 and for Criollos de Caguas in 2016-17.
- Pitched in independent Atlantic League during 2016 and 2017 seasons.
- Originally signed by Mariners scout Rob Mummau.

ABOUT THE RALLY MONKEY

BORN: June 6th, 2000 GAME VS: San Francisco Giants

ORIGIN:

With the Angels trailing 3-0 in the sixth inning of a game against the San Francisco Giants (June 6, 2000), the Angels' game presentation staff spontaneously created the Rally Monkey phenomenon. Here's how: The entertainment staff members had a video clip of a monkey jumping up and down in their stock footage and, on the spur of the moment, decided to put the words "Rally Monkey" over the clip and show it on the Jumbotron. After showing the clip, the Angels rallied for a run, so the clip was shown again when the Angels were up in the seventh and eighth innings. In the ninth inning, with the Giants ahead, 5-4, the Giants brought in their closer Robb Nen. The Rally Monkey clip was repeated several more times in the ninth and the Angels rallied to beat the Giants, 6-5.

RULES: Rally Monkey etiquette requires that the video is only displayed in

the sixth-inning-or-later with the game tied or the Angels behind.







ANTHONY MULRINE

#98

BORN: MAR. 30, 1998 BIRTHPLACE: DAVIE, FL OPENING DAY AGE: 24 Resides: Davie, FL

ACQUIRED: SELECTED IN 25TH ROUND OF 2019 FIRST-YEAR PLAYER DRAFT SIGNED THRU: 2022: UNDER CLUB CONTROL: 0/3 OPTIONS USED

HEIGHT: 6-1 WEIGHT: 205 BATS: R THROWS: R

NON-ROSTER INVITEE

MULRINE'S LIFETIME PLAYING RECORD

Year Club	AVG	G	AB	R	Н	2B	3B	HR	RBI	SH	SF	HBP	ВВ	IBB	SO	SB	CS	GDP	SLG	OBP	E
2019— Orem	.250	45	128	24	32	6	1	5	26	0	1	14	16	0	33	0	2	2	.430	.390	5
2020—LAA					DIL	NOT	PLAY	— No	Mino	r Lea	gue :	Season									
2021 - Rocket City	.217	55	166	16	36	7	0	4	17	0	1	11	16	0	42	0	1	4	.331	.325	2
Salt Lake	.118	5	17	1	2	0	0	0	0	0	0	0	3	0	7	0	0	1	.118	.250	0
MINOR TOTALS	.225	105	311	41	70	13	1	9	43	0	2	25	35	0	82	0	3	7	.360	.349	7

2021 SFASON

- Began season with Double-A Rocket City and was the starting catcher in Trash Pandas inaugural game, May 5 at Chattanooga, where he was batterymates with Reid Detmers.
- Successfully caught 32% (19/60) of would-be basestealers for Rocket City...The 19 runners caught stealing ranked fourth in Double-A South.
- Was hit by 11 pitches, which ranked tied for eighth in Double-A South...Has now totaled 25 HBP in his 105 career minor league games.
- Promoted to Triple-A Salt Lake, Sept. 25 and was behind the plate in five of the Bees final eight games of season.

CAREER HIGHLIGHTS

- ◆ 2019 MiLB.com Organizational All-Star.
- Made professional debut in 2019 with Orem...Registered a 51% caught stealing rate after throwing out 31 of 61 would-be basestealers.
- Made two pitching appearances for Owlz in 2019 and combined to retire all three batters faced with one strikeout.

CAREER TRANSACTIONS

 June 5, 2019...Selected by Angels in 25th round of First-Year Player Draft (signed June 11, 2019 by Angels scout Todd Hogan).

PERSONAL/MISC

- Anthony Louis Mulrine (MULL-rhine)...On Twitter: @AnthonyMoose_36.
- 2022 marks second consecutive season as a non-roster invitee to Major League Spring Training.
- Represented Angels in Arizona Fall League following 2021 season.
- ◆ Did not play in 2020 due to the cancellation of the minor league season.
- Graduated from St. Thomas Aquinas HS (Davie, FL)...Alumni from the school include Pro Football Hall of Famer Michael Irvin, Football Pro Bowlers Geno Atkins, Joey Bosa, Nick Bosa and International Tennis Hall of Famer Chris Evert
- Played collegiately at Samford University (Birmingham, AL)...In his three seasons, had a .282 batting average, with 25 doubles, one triple, 20 home runs and 106 RBI in his three seasons in a Bulldogs uniform.
- While in college, played for Sanford River Rats in Florida Collegiate Summer League.





SHOHEI OHTANI

OPENING DAY AGE: 27

BIRTHPLACE: ŌSHŪ, JAPAN MI B SERVICE: 4 YEARS

BORN: JULY 5, 1994

RESIDES: ŌSHŪ. JAPAN

ACQUIRED: SIGNED AS INTERNATIONAL FREE AGENT, DEC. 9, 2017 SIGNED THRU: 2022; UNDER CLUB CONTROL; 0/3 OPTIONS USED

HEIGHT: 6-4 WEIGHT: 210 BATS: L THROWS: R

OHTANI'S LIFETIME PITCHING RECORD

Year Club	W-L	ERA	G	GS	CG	GF	SHO	SV	IP	Н	R	ER	HR	НВ	BB	IBB	SO	WP	BK	BAA
2013 — Nippon-Ham	3-0	4.23	13	11	0	0	0	0	61.2	57	30	29	4	8	33	0	46	2	0	-
2014— Nippon-Ham	11-4	2.61	24	24	3	0	2	0	155.1	125	50	45	7	4	57	0	179	6	1	-
2015— Nippon-Ham	★ 15-5	2.24★	22	22	5★	r 0	31	★ 0	160.2	100	40	40	7	3	46	0	196	9	0	-
2016— Nippon-Ham	10-4	1.86★	21	20	4	0	1	0	140	89	33	29	4	8	45	0	174	6	0	-
2017— Nippon-Ham	3-2	3.20	5	5	1	0	1	0	25.1	13	9	9	2	0	19	0	29	1	0	-
2018— LAA	4-2	3.31	10	10	0	0	0	0	51.2	38	19	19	6	1	22	0	63	5	0	.203
2019— LAA								E	ID NOT P	ITCH										
2020— LAA	0-1	37.80	2	2	0	0	0	0	1.2	3	7	7	0	0	8	0	3	1	0	.375
2021— LAA	9-2	3.18	23	23	0	0	0	0	130.1	98	48	46	15	10	44	2	156	10	2	.207
MAJOR TOTALS	13-5	3.53	35	35	0	0	0	0	183.2	139	74	72	21	11	74	2	222	16	2	.208
JAPAN TOTALS	42-15	2.52	85	82	13	0	7	0	543	384	162	152	24	23	200	0	624	24	1	-

★ led or tied for league lead

OHTANI'S LIFETIME PLAYING RECORD

Year Club	AVG	G	AB	R	Н	2B	3B	HR	RBI	SH	SF	HBP	BB	IBB	SO	SB	CS G	iDP	SLG	OBP	E
2013—Nippon-Ham	.238	77	189	14	45	15	1	3	20	0	2	1	12	0	64	4	1	3	.376	.284	1
2014 — Nippon-Ham	.274	87	212	32	58	17	1	10	31	0	1	0	21	0	48	1	0	4	.505	.338	1
2015 — Nippon-Ham	.202	70	109	15	22	4	0	5	17	0	2	0	8	1	43	1	0	1	.376	.252	1
2016 — Nippon-Ham	.322	104	323	65	104	18	1	22	67	0	4	1	54	2	98	7	2	7	.588	.416	1
2017 — Nippon-Ham	.332	65	202	24	67	16	1	8	31	0	3	2	24	0	63	0	1	0	.540	.403	0
2018—LAA	.285	104	326	59	93	21	2	22	61	0	1	2	37	2	102	10	4	2	.564	.361	0
2019—LAA	.286	106	384	51	110	20	5	18	62	0	4	2	33	1	110	12	3	6	.505	.343	0
2020—LAA	.190	46	153	23	29	6	0	7	24	0	0	0	22	0	50	7	1	3	.366	.291	0
2021—LAA	.257	158	537	103	138	26	8★	46	100	0	2	4	96	207	₹189	26	10★	7	.592	.372	1
MAJOR TOTALS	.264	424	1400	236	370	73	15	93	247	0	7	8	188	23	451	55	18	18	.537	.353	1
JAPAN TOTALS	.286	403	1035	150	296	70	4	48	166	0	12	4	119	3	316	13	4	15	.500	.358	4

Disabling Injuries:

2019 - Right elbow UCL injury; disabled March 28 (retro to March 25) - May 7

2018 - Right elbow UCL sprain; disabled June 8 (retro to June 7) - July 3

2021 SEASON

- Named the unanimous winner of the American League MVP Award during fourth big league season with the Angels...Garnered all 30 first place votes for a total of 420 points and 151 ahead of Vladimir Guerrero Jr. (269 points).
- Became the 19th unanimous winner of a BBWAA MVP Award (11th in A.L. history) and the first in the A.L. since Mike Trout in 2014...Joined Ichiro Suzuki (2001) as the only Japanese-born players to win the award...Claimed the sixth MVP award in franchise history, joining Don Baylor (1979), Vladimir Guerrero (2004) and Mike Trout (2014,
- Received the Commissioner's Historic Achievement Award following the season...Was just the 16th recipient of the award, which was established in 1998 to recognize accomplishments and contributions of historical significance... For additional information and full list of honorees, click here.
- ◆ Led the Majors with an 9.1 bWAR this season (second highest A.L. total was Marcus Semien 7.3).





HITTING

- Ranked in the Top 10 in the American League in triples (8; 1st), extra-base hits (80; 2nd), slugging (.592; 2nd), OPS (.965; 2nd), home runs (46; 3rd), walks (96; 3rd), total bases (318; T4th), stolen bases (26; 5th), OBP (.372; 5th) and runs scored (103; 8th).
- 46 home runs were the second most in franchise history, trailing only Troy Glaus (47 HR).
- Set new career highs in nearly every offensive category including games, hits, runs, doubles, triples, home runs, RBI, walks, intentional walks, stolen bases and OPS.
- Was the fourth player all-time and first American Leaguer to tally 45 HR, 100 RBI, 100 R and 25 stolen bases in a single season: Barry Bonds in 1993, Larry Walker in 1997, Chipper Jones in 1999.
- Joined Jose Canseco (1998) as one of two players in American League history with 45+ HR and 25+ SB in a season.
- One of six players in American League history with 45+ HR and 8+ triples in a season, joining Hall of Famers Babe Ruth, Lou Gehrig, Joe DiMaggio, Jimmie Foxx and Jim Rice.
- Established new single-season home run record for a Japanese-born player (previously 31 by Hideki Matsui in 2004).
- Set an A.L. record with 16 HR in a 21-game span (June 15-July 9) and was the first player in Major League history with 32+ HR and 12+ SB before the All-Star Break...Hit a home run into the Right Field Upper Deck at TMobile Park (Seattle) on July 9, 2021...According to Mariners PR, it was the sixth time a ball landed in the RF Upper Deck and at 463 feet, it was the third-longest ever at the ballpark.
- Tallied 103 runs to become the first Halo to reach the 100run mark other than Trout since Chone Figgins in 2009... Is just the third Japanese native to score 100 runs in a season, joining Ichiro Suzuki (8 times) and Hideki Matsui (3 times).
- Was intentionally walked 20 times, good for fifth-most in franchise history...On Sept. 10, became the first American League pitcher to be intentionally walked since Jim Kaat on Sept. 1, 1970...Was intentionally walked twice as a pitcher.

PITCHING

- ◆ Finished the season 9-2 with a 3.18 ERA (130.1 IP 46 ER) and 156 strikeouts...Led American League with a .818 winning percentage, ranked third with a .207 opponent batting average, was fifth with 10.77 strikeouts per nine innings and ranked 10th with a 28.9% swing and miss rate (min. 125 IP).
- ♦ Went 6-0 with a 1.95 ERA (78.1 IP 17 ER) and 93 strikeouts in 13 home starts.
- Opponents batted .087 (11/127) against his splitter; lowest batting average for any pitch in the Majors (min. 110 PA).
- Was the first Angels pitcher to tally 150 strikeouts in a single season since Andrew Heaney (180) in 2018 and first right-hander to do so since Garrett Richards in 2015 (176).

TWO-WAY

- Made 14 pitching starts while also holding at least a share of the Major League home run lead...Was the first pitcher to make multiple pitching starts in a season while leading Majors in home runs since Babe Ruth (1919).
- ◆ Was the first player in MLB history to record 10+ HR as a hitter and 100+ strikeouts as a pitcher in the same season and the first 20+ stolen bases and 10+ pitching appearances in the same season.
- Batted for himself in 20 of 23 pitching starts; first pitcher ever to hit for himself 3+ times in games where a DH is available.
- Aug. 18 at Detroit, tossed 8 innings allowing one run on six hits with eight strikeouts and hit his 40th home run of the season.
- Saw action in seven games in the outfield...Marked first time at a position other than DH or pitcher in the Majors.

SHO RATINGS

- Led the Majors with 25 home runs with a 110+ MPH exit velocity.
- Owned the Majors' fastest home to first spring time at 4.09 seconds.

THE GREATEST SHO ON EARTH

A GLANCE AT SOME OF OHTANI'S NOTABLE AWARDS AND HONORS IN 2021...

A.L. MOST VALUABLE PLAYER

COMMISSIONER'S HISTORIC ACHIEVEMENT AWARD ALL-MLB FIRST TEAM - DH

ALL-MLB FIRST TEAM - DH

ALL-MLB SECOND TEAM - STARTING PITCHER

EDGAR MARTINEZ OUTSTANDING DH AWARD

ASSOCIATED PRESS MALE ATHLETE OF THE YEAR

PLAYER'S CHOICE AWARDS: PLAYER OF THE YEAR

PLAYER'S CHOICE AWARDS: A.L. OUTSTANDING PLAYER

SILVER SLUGGER AWARD

ANGELS TEAM MVP

ANGELS TIEAM MVP

SPORTING NEWS MLB PLAYER OF THE YEAR
BASEBALL AMERICA MLB PLAYER OF THE YEAR
BASEBALL DIGEST MLB PLAYER OF THE YEAR
ESPY AWARD - BEST MLB PLAYER
TIME MAGAZINE'S 100 MOST INFLIENTIAL PEOPLE IN THE WORLD

A.L. ALL-STAR TEAM (STARTING PITCHER & DH)
TWO-TIME A.L. PLAYER OF THE MONTH: JUNE & JULY
TWO-TIME A.L. PLAYER OF THE WEFK



- On April 4 vs. White Sox, tossed three pitches at 100+ MPH and hit a 451 ft, home run with a 115.2 MPH exit velocity in the same inning.
- On Sept. 29, hit a 109 MPH single which broke the glove of Rangers second baseman Andy Ibáñez.

- First MLB player to ever be selected to the All-Star Game as both a pitcher and position player.
- Started the All-Star Game as both the A.L. starting pitcher and starting DH...Earned the win for the A.L. after working a perfect 1st inning...Went 0-for-2 at the plate.
- Competed in the Home Run Derby and totaled 28 home runs, including six 500+ ft. HR (most in the Statcast era)...Was the first player who made a pitching start during MLB career to participate in a Home Run Derby and was the first Japanese-born player to participate in the derby...Marked seventh Angel to participate in the Derby and first since Albert Pujols in 2015...Fielded calls from both Albert Pujols and Mike Trout during the actual event.

ANGELS FROM JAPAN

Shigetoshi Hasegawa (1997-2001) Hideki Matsui (2010) Hisanori Takahashi (2011-12) Shohei Ohtani (2018-present) Junichi Tazawa (2018)

MOST HR BY A JAPANESE NATIVE

PLAYER

Hideki Matsui

Ichiro Suzuki

Shohei Ohtani

HOME RUNS

93

CAREER HIGHLIGHTS

- ◆ 2021 American League MVP and 2018 American League Rookie of the Year enters the season with a career .890 OPS and 93 home runs batting and a 13-5 record with a 3.53 ERA (183.2 IP -72 ER) on the mound.
- ◆ Named to first All-Star Game in 2021, starting the game as both the American League starting pitcher and designated hitter... Also participated in the Home Run Derby... For more information, see 2021 season summary.
- Was the 16th recipient of the Commissioner's Historic Achievement Award and the first issued by Commissioner Manfred...Tabbed as the DH for the All-MLB First Team and All-MLB Second Team as a starting pitcher...For full list of 2021 awards and honors, see box titled the Greatest Sho on Earth in 2021 season section.
- Named 2018 MLB Rookie of the Year by Baseball America and A.L. Rookie of the Year by Baseball Digest.
- Two-time American League Player of the Month (June and July, 2021) and two-time American League Rookie of the Month (April and September, 2018).
- ▶ Four-time American League Player of the Week (twice in 2021 and twice in 2018).
- Played in 162nd career game July 16, 2019...According to STATS, is the first player in A.L. history with 35+ home runs and 15+ stolen bases in his first 162 games as a batter.
- Five-time Nippon Professional Baseball All-Star (2013-17).
- Named 2016 Pacific League MVP and helped lead Nippon-Ham Fighters to 2016 Pacific League Championship.
- ◆ Three-time winner of a "Best Nine Award" which is awarded annually to best player at each position in both the Central League and Pacific League...He has twice earned the award as a pitcher (2015 & 2016) and also won 2016 award as a designated hitter, becoming first player to receive the award as both a hitter and pitcher.
- In 2014, became first Japanese player to record 10 wins and hit 10 home runs in a single season...He would accomplish the feat again in 2016.
- Made Pacific League debut at age 18 after being selected by Fighters in first round of 2012 Nippon Professional Baseball Draft.

SHO TIME

Ohtani's first...

GAME AS POSITION PLAYER March 29 at OAK **GAME AS A PITCHER** April 1 at OAK

HIT March 29 at OAK off K. Graveman **STRIKEOUT** April 1 at OAK vs. M. Semien HOMF RUN April 3 vs. CLE off J. Tomlin WIN April 1 at OAK

MAJOR LEAGUE SUMMARY

- Completed third season with the Angels, appearing in 46 games as a designated hitter and two as a pitcher.
- Led the Club in stolen bases for the second straight season...82.6% stolen base percentage (19 SB / 27 attempts) since the start of the 2019 campaign is tied for seventh in the American League.
- Finished tied for second on the Club with five go-ahead RBI, trailing only Trout's 11.
- Limited to two starts as a pitcher...Aug. 3, was diagnosed with a grade 1-2 strain of the flexor pronator mass...Focused exclusively on hitting the remainder of the season.









2019

- Spent second season with the Angels serving as the Club's primary DH...Surpassed rookie offensive totals in games, hits, triples, RBI and stolen bases...Led the Club with 12 steals.
- Joined Hideki Matsui and Tadahito Iguchi as the only Japanese natives to tally multiple 15 home run seasons in the Majors.
- On June 13th, became the 7th player (8th occurrence) in franchise history to hit for the cycle...First Halo to turn the trick since Mike Trout, May 21, 2013 vs. Seattle...First Japanese-born player in Major League history to hit for the cycle...Had never hit for the cycle in career (including NPB)...Joined Hall of Famer George Sisler (5 wins, 2 cycles) as the only players in the modern era (since 1900) to win multiple games as a pitcher and also hit for the cycle in career.
- Missed the first 34 games of the season while recovering from Tommy John surgery...Activated from the I.L. May 7th.

SHO OFF

Ohtani's 22 home runs were the most ever by a Japanese-born rookie, surpassing Kenji Johjima's previous record of 18 set in 2006 with Seattle.

2018

- In first season with Angels, was named American League Rookie of the Year as voted on by the Baseball Writers' Association of America (BBWAA) after finishing with 137 points in the balloting process, including 25 of 30 first place votes.
- Became third player in Angels history to earn Rookie of the Year honors, joining Tim Salmon (1993) and Mike Trout
 (2012)...Became fourth Japanese-born player to win a Rookie of the Year Award in Major Leagues, joining Hideo
 Nomo (1995), Kazuhiro Sasaki (2000) and Ichiro Suzuki (2001).
- Named American League Rookie of the Month in April and September.
- Earned American League Player of the Week honors twice (April 2-8 and Sept. 3-9).
- Became first player in Major League history to hit 15+ HR and compile 50+ pitching strikeouts in a season.
- Joined Babe Ruth (1918 & 1919) as the only players since 1900 with 10+ HR and 4+ wins as a pitcher in a single campaign...Ruth is also the only other player to hit 15+ home runs and pitch 50+ innings in a season.
- Established new home run record for a Japanese-born rookie (previous was 18 by Kenji Johjima in 2006).
- Is the first player since Jimmy Ryan of the 1888 Chicago White Stockings to record 15+ home runs, 10+ stolen bases and three pitching appearances in a single season.
- Led all American League rookies with a combined 3.8 fWAR.
- Became first player to start as a pitcher and a non-pitcher within same season since Rick Rhoden (Yankees) in 1988 (30 starts as pitcher, one as DH). (STATS LLC)..
- ♦ Had the eighth-most popular (4th in A.L.) selling player jersey according to MLB.

HITTING

- ◆ Led A.L. rookies (min. 300 PA) in OPS (.925), on-base percentage (.361), and slugging percentage (.564) and posted the best rates of at-bats per home run (14.82) and RBI (5.34).
- Became the seventh rookie in American League history to post a .925 OPS with 10 stolen bases in a single season, joining Mike Trout (2012), Mitchell Page (1977), Fred Lynn (1975), Earl Averill (1929), Ben Paschal (1925) and Shoeless Joe Jackson (1911).
- Was just the second Japanese native with a 20 home run season, joining Hideki Matsui (5 times, once in 2010 with the Angels) and the only native of Japan with a 20 HR/10 SB campaign.
- Joined Devon White (1987) and Mike Trout (2012) as the only rookies in Club annals with a 20 HR/10 SB rookie campaign.
- Earned first career win April 1st and then hit a home run in his next start April 3rd...Was the first player to earn a win
 and then homer in his next start as a non-pitcher since Babe Ruth in 1921.
- ◆ 15 of 22 home runs came after the All-Star break, tied for third most in the A.L...Only rookie in franchise history to hit more homers after the break was Mike Trout in 2012 (18 HR).
- Collected first hit in first start as a position player, March 29 at Oakland.

PITCHING

- Set Angels record with 63 strikeouts through first 10 career starts (previous was 56 strikeouts by Bo Belinsky in 1962).
- Held opponents to an .036 (2/55) batting average against his splitter...Opponents had a swing and miss rate of 55.8% against the splitter and he recorded 35 of 63 strikeouts with the pitch.
- Became third pitcher all-time with 11-or-more strikeouts in two of first six career games pitched, joining Brooklyn's Karl Spooner (1954) & Cubs' Kerry Wood (1998).
- Carried perfect game into 7th inning Apr. 8 vs. Oakland in first pitching start at Angel Stadium...Had stretch of 27 consecutive batters retired between starts on Apr. 1 & Apr. 8 (both vs. A's).
- Had average fastball velocity of 96.7 MPH...Topped 98 MPH with 110 of 396 fastballs, including seven pitches at 100+ MPH.





- Recorded 57 of 63 (90.5%) strikeouts on a swinging strike three, which was the highest rate in Majors (min. 50 IP)...Among MLB pitchers to make at least five starts, his 35.1% swing and miss rate led the Majors.
- ◆ In five starts in day games, went 4-0 with a 2.18 ERA (33 IP 8 ER) with 44 strikeouts.
- Allowed three-or-fewer runs in nine of 10 starts overall.

PACIFIC LEAGUE (JAPAN) SUMMARY

2017

- ◆ In fifth season with Nippon-Ham Fighters, posted career-high .332 batting average (67/202).
- ◆ Started All-Star Game for Pacific League as designated hitter.
- Limited to 65 games at designated hitter and five starts as a pitcher due to an ankle injury.
- Signed with Angels as international free agent, Dec. 9, 2017.
- Named by Baseball America as Angels' top prospect entering 2018 and as #2 prospect in all of baseball.
- Designated as the #1 prospect in all of baseball by MLB.com for the 2018 campaign.

2016

- Named Pacific League Most Valuable Player and helped lead Nippon-Ham Fighters to the Pacific League Championship.
- ◆ Posted a career-best 1.86 ERA (140 IP 29 ER)...Finished three innings pitched shy of qualifying for league leaders, and would have led Pacific League in ERA for second consecutive season if he qualified...Also registered 174 strikeouts (third-most in league) in his 21 games (20 starts) on the mound.
- Registered finest season at the plate, batting .322 (104/323) with 18 doubles, 22 home runs and 67 RBI in 104 total games, primarily as a designated hitter.
- Honored with Best Nine Award as a pitcher and as a designated hitter.
- ◆ Started at designated hitter for Pacific League in All-Star Game and earned MVP honors after going 3-for-4 with two runs scored and two RBI.

- In third season with Nippon-Ham Fighters, was selected to start All-Star Game as a pitcher for second consecutive season
- Finished year leading Pacific League in wins (15), ERA (2.24), complete games (five) and shutouts (three)...Ranked second in league in strikeouts (196).
- Earned first Best Nine Award as top pitcher in Pacific League.
- Finished third in MVP voting behind Yuki Yanagita and Shogo Akiyama...Was a finalist for the Sawamura Award, given annually to top pitcher in Pacific and Central Leagues.
- Along with catcher, Shota Ono, earned Pacific League Battery Award.

2014

- With Nippon-Ham Fighters, became first Japanese player to reach double digits in both home runs (10) and wins
- Became first pitcher drafted out of high school to notch two shutout victories within his first two years in NPB since Yu Darvish.
- Was starting pitcher for Pacific League in All-Star Game and established record for fastest pitch (101 mph) thrown by a Japanese pitcher.

2013

- ◆ Made Pacific League debut at age 18 with Nippon-Ham Fighters Mar. 29, 2013 on Opening Day as a right fielder.
- ◆ Became first NPB pitcher since Takao Kajimoto in 1963 to bat 3rd, 4th or 5th in the order and first rookie hurler to do so since Junzo Sekine in 1950
- Voted by fans into All-Star Game.
- Finished second in NPB Rookie of the Year Award voting, behind Takahiro Norimoto.
- Led Fighters with 51 games played in right field and also made 11 starts as a pitcher.
- Briefly missed time during year with a right ankle sprain and right cheekbone fracture.

NOTABLE PACIFIC LEAGUE AWARDS AND HONORS

- ◆ 2017 Nippon Professional Baseball All-Star.
- ◆ 2016 Pacific League Most Valuable Player...Nippon Professional Baseball All-Star...Designated Hitter Best Nine Award...Pitcher Best Nine Award.
- 2015 Nippon Professional Baseball All-Star...Pitcher Best Nine Award...WBSC Player of the Year...Pacific League Battery Award.

ANGELS.COM

- 2014 Nippon Professional Baseball All-Star.
- 2013 Nippon Professional Baseball All-Star.







CARFER TRANSACTIONS

- Oct. 25, 2012...Selected by Nippon-Ham Fighters in first round of 2012 Nippon Professional Baseball Draft.
- ◆ Dec. 10, 2017...Signed by Angels as international free agent.

PERSONAL/MISC

- ◆ Shohei (show-HEY) Ohtani (oh-TAWN-ee).
- Appeared on the cover of GQ Magazine during February 2022 (click <u>HERE</u> for the article)...Featured in a segment on "60 Minutes" on CBS in 2017.
- In recognition of his 2021 American League MVP honors, the Tokyo Tower was lit in Angels colors...Tower changed at precisely 5:17 PM in Tokyo in honor of his jersey number...Photos, courtesy of MLB Japan, can be found HERE.
- ◆ In October, 2021, MLB announced his jersey was the 9th most popular according to sales throughout the season... An autographed 2021 Ohtani All-Star jersey was auctioned off by Major League Baseball and closed at \$130,210, making it the highest-priced item on MLB Auctions, dating to 2001 (click HERE for article)
- ◆ Was one of six players featured on the front of the MLB league offices in New York during the 2021 season.
- Father, Toru, played baseball for a semipro team sponsored by the local Mitsubishi plant in Ōshū, Japan...Mother, Kayoko, was a competitive badminton player.
- ◆ In Dec. 2017, a limited edition Ohtani baseball card sold 17,323 copies in 24 hours, setting a new Topps Now record.
- Was on 28-man roster for Japan's team at 2017 World Baseball Classic, but withdrew due to an ankle injury.
- Played for Japanese National Team in 2015 Premier 12...During start against eventual champion South Korea, carried a no-hitter into 7th inning...Named All-Star starting pitcher for the event.
- Following 2014 season, selected to Japanese national team, Samurai Japan, and participated in All-Star Series
 against a team of Major League All-Stars...Was starting pitcher Nov. 18, 2014 at Sapporo Dome, opposing Angels
 RHP Matt Shoemaker, who started for MLB.
- ♦ Wore jersey number 11 with Fighters, previously worn by Yu Darvish.
- Attended Hanamaki Higashi High School in Iwate Prefecture...Participated in National High School Baseball Championship in 2011 and National High School Baseball Invitational Tournament in 2012.
- Favorite hitter is Hideki Matsui and favorite pitcher is Yu Darvish.
- "Sho" from his given name comes from a soaring image of the military commander Minamoto no Yoshitsune (1159-1189), who is associated with the Ōshū and Hiraizumi areas, while "hei" comes from a reading of the first kanji character used in the name "Hiraizumi."

MISCELL ANFOUS STATS

TWO-HR GAMES (6)

July 2, 2021 vs. Baltimore June 30, 2019 vs. Oakland June 29, 2021 at New York (A.L.) Sept. 5, 2018 at Texas June 18, 2021 vs. Detroit Aug. 3, 2018 vs. Cleveland

CAREER WALK-OFF HITS / RBI (1)

Sept. 4, 2020 vs. HOU (RBI single: 11th)

ALL-STAR GAME RECORD

BATTING

Year	Club, Site	AVG	G	AB	R	Н	2B	3B	HR	RBI	SH	SF	HBP	BB	IBB	SO	SB	CS (GDP	SLG	OBP	E
2021-	A.L., COL	.000	1	2	0	0	0	0	0	0	0	0	0	0	0	0	0	0	0	.000	.000	0

PITCHING

Year Club, Site	W-L	ERA	G	GS	CG	SHO	SV	IP	Н	R	ER	BB	SO
2010 — A.L., COL	1-0	0.00	1	1	0	0	0	1.0	0	0	0	0	0

CARFFR FIFI DING

POS	PCT	G	PO	Α	E	TC	DP
P	.960	35	12	12	1	25	1
OF		7	0	0	0	0	0



OHTANI'S BATTING CAREER HIGHS

	SEASON		GAME
AVG	.286 — 2019	Н	4 — 3 times; last, 6/13/19 at TB
Н	138 — 2021	HR	2 — 6 times; last, 7/2/21 vs. BAL
R	103 — 2021	R	4 — 9/5/18 at TEX
2B	26 — 2021	2B	2 — 7 times; last, 7/24/21 at MIN
HR	46 — 2021	RBI	5 — 9/7/19 at CWS
RBI	100 — 2021	SB	2 — 3 times; last, 9/29/21 at TEX
SB	26 — 2021	Hit Streak	11 — Aug. 10-20, 2019

OHTANI'S PITCHING CAREER HIGHS

	SEASON		GAME
Wins	9 — 2021	SO	12 — 4/8/18 vs. OAK
Losses	2 — 2018 & 2021	IP	8 — 2 times; last, 9/19/21 vs. OAK
ERA	3.18 — 2021	R & ER	7 — 6/30/21 at NYY
IP	130.1 — 2021	BB	6 — 2 times; last, 5/5/21 vs. TB
so	156 — 2021	Н	9 — 9/10/21 at HOU

IPPEI MIZUHARA

Ippei Mizuhara is in his fifth season with the Angels as an interpreter. Born in Konai, Japan, he grew up in Diamond Bar, CA, attending Diamond Bar High School and graduating from the University of California - Riverside in 2007. Mizuhara served as an interpreter for Hideki Okajima during Yankees Spring Training in 2012 before joining the Nippon-Ham Fighters in 2013 to translate for English-speaking players. In his five seasons with the Fighters, he worked with several players to also appear in the Majors, including: Jeremy Hermida, Chris Martin, Micah Hoffpauir, Anthony Bass and Luis Mendoza. Ippei and his wife, Naomi, were married on July 17, 2018 and reside in Tokyo in the offseason.





ANGELS.COM





OLIVER ORTEGA



BORN: OCT. 2, 1996
BIRTHPLACE: NAGUA, DR
MLB SERVICE: 33 DAYS

OPENING DAY AGE: 25 RESIDES: NAGUA, DR

ACQUIRED: SIGNED AS INTERNATIONAL FREE AGENT, DEC. 10, 2014 SIGNED THRU: 2022; UNDER CLUB CONTROL; 0/3 OPTIONS USED

HEIGHT: 6-0 WEIGHT: 165 BATS: R THROWS: R

ORTEGA'S LIFETIME PITCHING RECORD

Year Club	W-L	ERA	G	GS	CG	GF S	SHO	sv	IP	н	R	ER	HR	НВ	ВВ	IBB	so	WP	ВК	BAA
2015—Angels (DSL)	1-3	4.33	19	2	0	2	0	0	43.2	43	31	21	0	1	18	1	37	5	1	.254
2016-Angels (AZL)	2-3	2.83	8	5	0	1	0	0	28.2	15	9	9	1	2	10	0	27	3	0	.156
2017—							L	NJUR	ED — DII	D NOT	PLAY									
2018—Burlington	4-5	3.51	19	18	0	0	0	0	82.0	65	36	32	6	1	41	0	86	19	1	.215
2019—Inland Empire	4-5	3.34	21	16	5	0	0	2	94.1	67	44	35	8	2	49	0	121	11	1	.198
	0-3	8.64	5	5	0	0	0	0	16.2	23	18	16	0	0	8	0	14	2	0	.319
2020—						D	ID NO	T PL	AY - No N	1inor Le	ague S	eason								
2021 — Rocket City	2-3	6.16	25	0	0	13	0	5	30.2	33	28	21	3	1	13	0	46	6	0	.266
Salt Lake	0-0	3.75	9	0	0	4	0	0	12.0	11	6	5	2	0	5	0	15	1	0	.229
LAA	1-0	4.82	8	0	0	1	0	0	9.1	12	5	5	1	1	2	0	4	0	1	.333
MAJOR TOTALS	1-0	4.82	8	0	0	1	0	0	9.1	12	5	5	1	1	2	0	4	0	1	.333
MINOR TOTALS	13-22	4.06	106	46	0	25	0	7	308.0	256	172	139	20	7	2	0	346	47	3	.224

2021 SEASON

- Started season with Double-A Rocket City making 25 relief appearances and recording 46 strikeouts in 30.2 innings pitched.
- Was promoted to Triple-A Salt Lake July 28 and pitched 10.0 innings across seven relief appearances...Was unscored upon in five of seven Triple-A outings.
- Had contract selected by Angels Sept. 1...At time of MLB promotion was ranked by MLB Pipeline as Angels #14 prospect (#6 pitching prospect).
- Made Major League debut Sept. 8 at San Diego and worked 1.1 shutout frames...Recorded first career strikeout against first batter faced (Wil Myers) and stranded his two inherited runners.
- Earned first Major League win in Angels season finale, Oct. 3 at Seattle after 1.1 scoreless innings of relief work.

NOTABLE MINOR LEAGUE AWARDS AND HONORS

◆ 2019 California League Mid-Season All-Star.

CAREER TRANSACTIONS


◆ Dec. 10, 2014...Signed by Angels as international free agent.

PERSONAL/MISC

- Oliver Ortega Holguin...
- Pitched in Dominican Winter League for Tigres del Licey during 2020-21 and 2021-22 offseasons...Teammates included several past and present Angels players, including Erick Aybar, Ervin Santana, Taylor Cole and Jose Marte.
- Was not selected to Angels Player Pool during 2020 season.
- Originally signed by Angels scouts Domingo Garcia and Alfredo Ulloa.

CARFER FIFI DING

POS	PCT	G	PO	Α	E	TC	DP
P	1.000	8	1	1	0	2	0



ELVIS PEGUERO

BORN: MAR. 20, 1997 BIRTHPLACE: COTUI. DR MLB SERVICE: 24 DAYS

OPENING DAY AGE: 25 RESIDES: FANTINO. DR

ACQUIRED: FROM YANKEES WITH RHP JANSON JUNK FOR LHP ANDREW

HEANEY AND CASH CONSIDERATIONS, JULY 30, 2021

SIGNED THRU: 2022; UNDER CLUB CONTROL; 0/3 OPTIONS USED

HEIGHT: 6-3 WEIGHT: 185 BATS: R THROWS: R

PEGUERO'S LIFETIME PITCHING RECORD

Year Club	W-L	ERA	G	GS	CG	GF S	НО	sv	IP	н	R	ER	HR	НВ	ВВ	IBB	so	WP	ВК	BAA
2016— Yankees 2 (DS	L) 2-7	4.39	14	9	0	0	0	0	53.1	50	41	26	3	5	27	0	43	15	0	.238
2017 — Yankees (DSL)	0-3	8.76	7	3	0	1	0	0	24.2	35	27	24	1	3	10	0	16	10	1	.337
Yankees E. (GC	L) 1-1	3.00	3	3	0	0	0	0	12.0	6	4	4	0	1	5	0	5	2	0	.146
2018— Yankees E. (GC	L) 0-3	6.25	9	6	0	0	0	0	31.2	43	29	22	7	1	17	0	23	6	1	.314
2019— Pulaski	2-2	4.19	15	1	0	5	0	0	34.1	39	20	16	4	9	11	1	29	10	0	.293
2020—						D	ID NC	T PL	AY - No N	1inor Le	ague S	eason								
2021— Hudson Valley	3-1	2.51	15	0	0	6	0	2	32.1	22	10	9	2	0	11	0	40	1	0	.186
Somerset	1-0	1.50	6	0	0	2	0	0	12.0	6	4	2	1	0	5	0	17	0	0	.140
Rocket City	1-1	8.44	4	0	0	1	0	0	5.1	7	5	5	2	1	1	0	8	1	0	.304
Salt Lake	0-0	6.75	6	0	0	4	0	0	8.0	9	9	6	0	1	2	0	7	1	0	.281
LAA	0-1	27.00	3	0	0	0	0	0	2.1	7	7	7	0	1	3	0	0	0	0	.538
MAJOR TOTALS	0-1	27.00	3	0	0	0	0	0	2.1	7	7	7	0	1	3	0	0	0	0	.538
MINOR TOTALS	10-18	4.80	79	22	0	19	0	2	213.2	217	149	114	20	21	89	1	188	46	2	.258

2021 SEASON

- Started season with High-A Hudson Valley, in Yankees organization, where he made 15 relief appearances... After yielding four runs in his season debut, pitched to a 1.48 ERA (30.1 IP - 5 ER) with two saves during his last 14 games for Renegades.
- Was promoted to Double-A Somerset, on July 6 and posted a 1.50 ERA (12 IP 2 ER) with 17 strikeouts in six games for Patriots...Overall, compiled compiled 57 strikeouts while walking 16 across his two stops in the Yankees system.
- Traded to Angels organization alongside RHP Janson Junk on July 30 in exchange for LHP Andrew Heaney and cash considerations...Was assigned to Double-A Rocket City.
- Following four games with Trash Pandas, was promoted to Triple-A Salt Lake Aug. 19...Pitched 2.0 scoreless innings in Bees debut, before having contract selected by Angels on Sept. 17.
- Made Major League debut Aug. 26 at Baltimore and ultimately made three appearances for Angels before returning to Salt Lake for remainder of season.

CAREER TRANSACTIONS

- July 2, 2015...Signed by Yankees as international free agent.
- July 30, 2021...Traded by Yankees with RHP Janson Junk to Angels for LHP Andrew Heaney and cash considerations.

PERSONAL/MISC

- Elvis Antonio Peguero.
- Pitched in Dominican Winter League for Leones del Escogido during 2021-22 offseason, where he was teammates with former Angels Albert Pujols and Fernando Rodney.
- Was not selected to Yankees Player Pool during 2020 season.

CAREER FIELDING

POS	PCT	G	PO	Α	E	TC	DP
Р		3	0	0	0	0	0





DANIEL PONCE DE LEON

#41

BORN: JAN. 16, 1992 BIRTHPLACE: ANAHEIM, CA **OPENING DAY AGE: 30**

RESIDES: NEW SMYRNA BEACH, FL

MLB SERVICE: 2 YEARS, 86 DAYS

ACQUIRED: SIGNED AS MINOR LEAGUE FREE AGENT, JAN. 24, 2022 SIGNED THRU: 2022; SIGNED ONE-YEAR CONTRACT; 3/3 OPTIONS USED

HEIGHT: 6-3 WEIGHT: 200 BATS: R THROWS: R

NON-ROSTER INVITEE

PONCE DE LEON'S LIFETIME PITCHING RECORD

Year Club	W-L	ERA	G	GS	CG	GF	SHO	sv	IP	н	R	ER	HR	НВ	ВВ	IBB	so	WP	ВК	BAA
2014—State College	3-3	2.44	12	10	0	0	0	0	44.1	38	13	12	0	1	14	0	52	5	0	.229
2015—Peoria	6-2	2.47	13	13	1	0	0	0	76.2	72	27	21	4	3	22	0	62	2	0	.247
Palm Beach	5-0	1.49	7	6	0	0	0	0	42.1	29	9	7	1	2	8	0	25	2	0	.193
2016—Springfield	9-8	3.52	27	27	1	0	0	0	151.0	128	71	59	10	15	56	1	122	10	0	.231
2017—Memphis	2-0	2.17	6	6	0	0	0	0	29.0	20	7	7	2	2	13	0	25	0	0	.196
2018—Memphis	9-4	2.24	19	18	1	0	1	0	96.1	69	37	24	4	6	50	0	110	3	0	.197
ST. LOUIS	0-2	2.73	11	4	0	2	0	1	33.0	24	10	10	2	1	13	0	31	0	0	.205
2019—Memphis	8-4	2.88	16	16	0	0	0	0	84.1	62	30	27	7	6	43	1	86	6	0	.203
ST. LOUIS	1-2	3.70	13	8	0	1	0	0	48.2	36	21	20	6	2	26	3	52	2	0	.207
2020—ST. LOUIS	1-3	4.96	9	8	0	1	0	0	32.2	23	18	18	8	2	20	0	45	0	0	.190
2021—ST. LOUIS	1-1	6.21	24	2	0	9	0	2	33.1	32	24	23	5	5	22	1	24	2	0	.252
Memphis (1)	0-0	0.00	5	5	0	0	0	0	9.0	3	0	0	0	0	8	0	9	0	0	.107
Springfield (1	.) 1-0	16.20	1	0	0	0	0	0	1.2	2	3	3	1	0	1	0	1	0	0	.286
MAJOR TOTALS	3-8	4.33	57	22	0	13	0	3	147.2	115	73	71	21	10	81	4	152	4	0	.213
MINOR TOTALS	43-21	2.69	106	101	3	0	1	0	534.2	423	197	160	29	35	215	2	492	28	0	.216

(1) rehab assignment

Disabling Injuries: 2021 — Right shoulder discomfort; disabled June 23 - Aug. 9
Right shoulder inflammation; disabled Apr. 30 - May 18

2021 SEASON

- Pitched in career-high 24 games (two starts) for Cardinals in fourth Major League season.
- Was a starter in his first two appearances of the year, before making final 22 big league appearances from bullnen.
- Missed time on two separate injured list stints with right shoulder inflammation (Apr. 30 May 18) and right shoulder discomfort (June 23 - Aug. 9).
- Totaled five rehab appearances between two stints with Triple-A Memphis and also made one rehab appearance with Double-A Springfield.
- Released by St. Louis organization, Sept. 23 after being outrighted to Memphis.

CAREER HIGHLIGHTS

- Threw 7.0 no-hit innings in his Major League debut July 23, 2018 at Cincinnati (116 pitches)...Became first Cardinal and one of five pitchers in the Expansion Era (since 1961) to carry a no-hitter through 7.0 innings in his MLB debut, joining Ross Stripling (2016 Dodgers), Bill Slayback (1972 Tigers), Billy Rohr (1967 Red Sox) and Rudy May (1965 Angels).
- Became first Cardinal since Luis Alicea (Apr. 23, 1988 vs. NYM) to record a triple as his first Major League hit (Sept. 12, 2018 vs. PIT), and first Cardinals pitcher to do so since Todd Worrell (July 30, 1986 at PHI).
- 2018 MLB Pipeline Cardinals Pitching Prospect of the Year.
- Returned from a career-threatening injury after being struck in the head by a line drive off the bat of lowa's Victor Caratini in the second inning of a game on May 9, 2017 at Principal Park in Des Moines, requiring emergency brain
- Received the Bob Bauman "Physical Comeback Award" from the St. Louis Baseball Writers at their January 2018 Awards Dinner.



POSTSEASON SUMMARY

- Pitched in one postseason game for Cardinals in 2020 Wild Card Series at San Diego...Took loss in Game 2 after allowing three earned runs in 1.0 inning, including two home runs allowed.
- Made postseason debut with Cardinals in 2019, working final 2.0 innings of Game 3 of NLCS at Washington...His four strikeouts set franchise record for most strikeouts by a Cardinal in his first career appearance coming in relief, surpassing three by Trevor Rosenthal (2012), Dan Haren (2004) and Dazzy Vance (1934).

WILD CARD TOTALS

Year Club, Opp.	W-L	ERA	G	GS	CG	SHO	SV	IP	Н	R	ER	BB	SO
2020— STL, SD	0-1	27.00	1	0	0	0	0	1.0	2	3	3	1	2
				DIVISIO	N SERI	ES TOTA	LS						
Year Club, Opp.	W-L	ERA	G	GS	CG	SHO	SV	IP	Н	R	ER	BB	SO
2019— STL, ATL			ON A	ACTIVE ROS	STER — DI	D NOT PITO	CH						
			LEAGUE	CHAME	PIONSH	IIP SERII	ES TOT	ALS					
Year Club, Opp.	W-L	ERA	G	GS	CG	SHO	sv	IP	н	R	ER	BB	SO

NOTABLE MINOR LEAGUE AWARDS AND HONORS

4.50

2019 Pacific Coast League Pitcher of the Month (August)...Pacific Coast League Pitcher of the Week (Aug. 5-11).

2.0

- 2018 Pacific Coast League Mid-Season All-Star...Pacific Coast League Pitcher of the Month (July)...Pacific Coast League Pitcher of the Week (July 9-15).
- ◆ 2017 Bob Bauman "Physical Comeback Award" (by St. Louis BBWAA).
- ◆ 2016 Texas League Mid-Season All-Star.
- ◆ 2015 Midwest League Mid-Season All-Star.

0-0

◆ 2014 New York-Penn League Mid-Season All-Star.

CAREER TRANSACTIONS


- ◆ June 8, 2010...Selected by Rays in 24th round of First-Year Player Draft (did not sign).
- June 6, 2012...Selected by Reds in 38th round of First-Year Player Draft (did not sign).
- June 8, 2013...Selected by Cubs in 14th round of First-Year Player Draft (did not pass physical).
- June 6, 2014...Selected by Cardinals in ninth round of First-Year Player Draft (signed June 10, 2014).
- ◆ Jan. 24, 2022...Signed with Angels as minor league free agent.

PERSONAL/MISC

2019— STL, WSH

- Daniel Robert Ponce de Leon.
- Released a book entitled "One Line Drive: A Life-Threatening Injury and a Faith Fueled Comeback" authored by himself with Tom Zenner on March 9, 2021.
- Legally changed the spelling of his last name from "Poncedeleon" to "Ponce de Leon" during the 2018 offseason.
- Daniel and wife (Jennifer) have a son Casen (born Thanksgiving Day, 11/24/16) and two daughters: Mila (11/17/18) and Sophia (2/11/21)...His wife played volleyball for Embry-Riddle Aeronautical University (2013-14), where he pitched his senior season.
- Graduated from La Mirada (Calif.) High School in 2010, where he was named the school's All-Athlete of the Year
 as a senior.
- ◆ As a college freshman in 2011, pitched for the University of Arizona...Entering 2022, 10 members of the 2011 Wildcats roster have reached the Majors.
- Transferred to Cypress (Calif.) College near his hometown for his sophomore season (2012)...Accepted a scholarship to transfer to University of Houston and pitch his junior season (2013).
- Selected by Chicago Cubs in 14th round of the June, 2013 First-Year Player Draft...Signed with Cubs after being, but failed his physical due to concerns about the ulnar nerve placement in his right elbow...Later ruled ineligible by the NCAA to return to the University of Houston.
- Transferred to Embry-Riddle Aeronautical University in Daytona Beach, FL for his senior season (2014)...Went 9-2 with a 1.60 ERA and 103 strikeouts for the Eagles...Named a second team NAIA All-American, a first team All-Sun Conference honoree and was a Sun Conference All-Tournament team selection...Became highest drafted Eagle in program history (285th pick).





JOSÉ QUIJADA

#65

BORN: NOV. 9, 1995 Birthplace: Caripito, VZ MLB Service: 1 Year. 46 Days OPENING DAY AGE: 26 RESIDES: CARIPITO, VZ

ACQUIRED: CLAIMED OFF WAIVERS FROM MIAMI, FEB. 10, 2020 SIGNED THRU: 2022; UNDER CLUB CONTROL; 3/3 OPTIONS USED

HEIGHT: 5-11 WEIGHT: 215 BATS: L THROWS: L

OUIJADA'S LIFETIME PITCHING RECORD

Year Club	W-L	ERA	G	GS	CG	GF	SHO	SV	IP	Н	R	ER	HR	НВ	ВВ	IBB	so	WP	ВК	BAA
2014 - Marlins (DSL)	5-5	2.91	16	8	0	2	0	1	74.1	69	30	24	2	3	23	2	66	9	0	.245
2015 - Marlins (GCL)	0-0	0.00	8	1	0	6	0	3	8.0	1	0	0	0	0	1	0	7	0	0	.038
2016 — Greensboro	3-0	1.32	19	0	0	8	0	2	34.0	17	5	5	1	2	7	0	44	0	1	.148
Jupiter	2-2	4.41	9	0	0	0	0	0	16.1	13	8	8	1	0	3	0	25	0	0	.220
2017 — Jupiter	5-1	2.27	32	0	0	12	0	1	47.2	40	15	12	3	0	13	2	53	3	0	.225
Jacksonville	0-0	9.00	7	0	0	2	0	0	8.0	12	8	8	2	2	7	0	6	0	0	.333
2018 — Jacksonville	0-2	2.42	17	0	0	7	0	4	22.1	13	6	6	1	1	7	0	29	0	0	.171
New Orleans	2-4	3.32	27	0	0	9	0	3	40.2	24	17	15	2	0	22	0	52	1	0	.171
2019 - New Orleans	1-0	4.30	22	0	0	9	0	4	29.1	27	18	14	5	3	12	0	35	2	0	.237
MIAMI	2-3	5.76	34	0	0	9	0	1	29.2	27	20	19	10	4	26	3	44	2	0	.239
2020— LAA	0-1	7.36	6	0	0	1	0	0	3.2	6	4	3	1	1	2	0	6	0	0	.375
2021 — Salt Lake	3-1	1.53	22	0	0	13	0	1	29.1	17	8	5	2	0	11	0	37	0	0	.163
LAA	0-2	4.56	26	0	0	2	0	0	25.2	20	14	13	2	1	15	1	38	1	1	.213
MAJOR TOTALS	2-6	5.34	66	0	0	12	0	1	59.0	53	38	35	13	6	43	4	88	3	1	.238
MINOR TOTALS	21-15	2.82	179	9	0	68	0	19	310.0	233	115	97	19	11	106	4	354	15	1	.206

2021 SFASON

- Split year between Angels (26 G) and Triple-A Salt Lake (22 G)...Pitched in one game during each of first three stints with Angels, before spending final two months of year in Majors following fourth promotion July 30.
- While with Salt Lake, did not allow a run in 18 of 22 appearances and averaged 11.4 strikeouts per nine innings (29.1 IP - 37 SO).
- Ranked sixth among A.L. pitchers (min. 25 IP) with a 13.32 strikeout per nine innings rate (25.2 IP 38 SO).
- Following final big league call-up, allowed one run in 9.1 innings across first 10 appearances (0.96 ERA).
- Entered back-to-back games (Sept. 29 at Texas & Oct. 1 at Seattle) with no outs and two runners on base and struck out all three batters faced both times.

MAJOR LEAGUE SUMMARY

2020

- Spent majority of season at Alternate Training Site...Made Angels debut Aug. 29 vs. Seattle, retiring his two batters faced.
- Allowed one earned run through first five appearances (3.1 IP) before being charged with two runs in final outing.
- ♦ Began year on injured list at Alternate Training Site...Reinstated while optioned, Aug. 23.

2019

- Opened season with Triple-A New Orleans and made five appearances for Baby Cakes before receiving promotion to Majors, April 23...Made Major League debut with Marlins, April 24 at Cleveland (0.2 IP, 1 H, 1 BB, 2 SO).
- Earned first two MLB wins in consecutive appearances (July 26 & 28 vs. Arizona).
- Had scoreless appearances in 22 of 33 MLB outings...Averaged 15.93 strikeouts per nine innings with 36 strikeouts in his last 22 MLB appearances (20.1 IP).

NOTABLE MINOR LEAGUE AWARDS AND HONORS

◆ 2018 Southern League Mid-Season All-Star.

CAREER TRANSACTIONS

- Sept. 9. 2013...Signed by Marlins as international free agent.
- Feb. 10, 2020...Claimed off waivers by Angels from Marlins.



PERSONAL/MISC


- ◆ José Gregorio Quijada (kee-HAH-dah)...Married to wife, Johanna Cabello and has a son, Heiler.
- ◆ Pitched for Caribes de Anzoategui in Venezuelan Winter League during 2017-18, 2018-19 and 2020-21 offseasons.
- Favorite food is bandeja paisa from Colombia...Enjoys Sunday barbecues.
- Originally signed by Marlins scouts Wilmer Castillo, Albert Gonzalez and Robin Ordoñez.

MAJOR LEAGUE HITTING TOTALS


	AVG	AB	R	H	2B	3B	HR	RBI	SH	SF	HBP	BB	IBB	SO	SB	CS	GDP	SLG	OBP
CAREER	.000	1	0	0	0	0	0	0	0	0	0	0	0	1	0	0	0	.000	.000

CAREER FIELDING

POS	PCT	G	PO	Α	E	TC	DP
P	1.000	66	1	4	0	5	0







AJ RAMOS

#44

BORN: SEPT. 20, 1986 BIRTHPLACE: LUBBOCK, TX MLB SERVICE: 6 YEARS, 66 DAYS

OPENING DAY AGE: 35 RESIDES: LUBBOCK. TX

ACQUIRED: SIGNED AS MINOR LEAGUE FREE AGENT. MAR. 13. 2022

SIGNED THRU: 2022; SIGNED ONE-YEAR CONTRACT

NON-ROSTER INVITEE

RAMOS' LIFETIME PITCHING RECORD

			•			•	_													
Year Club	W-L	ERA	G	GS	CG	GF	SHO	SV	IP	Н	R	ER	HR	НВ	BB	IBB	SO	WP	BK	BAA
2009—Jamestown	2-2	2.14	25	0	0	21	0	9	33.2	22	9	8	0	3	14	0	50	6	1	.182
2010-Greensboro	3-7	3.70	49	0	0	45	0	28	58.1	40	26	24	3	5	32	3	78	7	1	.198
2011—Jupiter	1-4	1.78	49	0	0	48	0	25	50.2	37	12	10	2	5	19	1	71	4	0	.200
2012—Jacksonville	3-3	1.44	55	0	0	46	0	21	68.2	36	14	11	3	0	21	0	89	4	1	.151
MIAMI	0-0	3.86	11	0	0	4	0	0	9.1	8	4	4	2	1	4	0	13	0	0	.229
2013-MIAMI	3-4	3.15	68	0	0	18	0	0	80.0	58	32	28	4	2	43	3	86	1	0	.201
2014-MIAMI	7-0	2.11	68	0	0	12	0	0	64.0	36	16	15	1	3	43	7	73	7	0	.164
Jacksonville	0-0	9.00	1	1	0	0	0	0	1.0	2	1	1	0	0	0	0	1	0	0	.400
2015-MIAMI	2-4	2.30	71	0	0	51	0	32	70.1	45	18	18	6	3	26	0	87	2	0	.184
2016-MIAMI	1-4	2.81	67	0	0	52	0	40	64.0	52	21	20	1	4	35	3	73	6	0	.223
2017—MIAMI	2-4	3.63	40	0	0	38	0	20	39.2	30	17	16	4	2	22	1	47	4	0	.205
NEW YORK (N	.L.) 0-0	4.74	21	0	0	17	0	7	19.0	19	10	10	3	0	12	0	25	3	0	.257
2018-NEW YORK (N	.L.) 2-2	6.41	28	0	0	5	0	0	19.2	17	14	14	3	0	15	0	22	1	0	.236
2019—																				
2020—COLORADO	0-0	3.38	3	0	0	0	0	0	2.2	4	1	1	1	0	3	0	1	0	0	.333
2021—Salt Lake	0-2	5.26	42	0	0	12	0	2	53.0	55	35	31	9	3	26	1	76	4	0	.257
LAA	0-0	0.00	4	0	0	3	0	0	4.2	0	0	0	0	0	2	0	3	0	0	.000
MAJOR TOTALS	17-18	3.04	381	0	0	200	0	99	373.1	269	133	126	25	15	205	14	430	24	0	.201
N.L. TOTALS	17-18	3.08	377	0	0	197	0	99	368.2	269	133	126	25	15	203	14	427	24	0	.203
MINOR TOTALS	9-18	2.88	221	1	0	172	0	85	265.1	192	97	85	17	16	112	5	365	25	3	.199

rehab assignment

Disabling Injuries: 2018 - Right shoulder strain; disabled May 28 (retro to May 27) - end of season

2016 - Fractured third finger on right hand; disabled Aug. 9 - Aug. 21

2014 - Right shoulder impingement; disabled July 1 (retro to June 27) - July 18

2021 SEASON

- Spent majority of season with Triple-A Salt Lake and ranked second on Bees in appearances (42) and strikeouts (76)...Averaged 12.9 strikeouts per nine innings (53.0 IP - 76 SO) during Triple-A season.
- Had contract selected by Angels, Sept. 23 and made Angels debut Sept. 24 vs. Seattle with 2.0 perfect innings... Marked just his fourth MLB appearance since suffering shoulder injury May 26, 2018 with Mets.
- Retired 14 of 16 batters faced across four appearances with Angels (walked two batters).

CAREER HIGHLIGHTS

- Named to the 2016 National League All-Star team...That season, established a career-high 40 sayes in 43 chances... His 40 saves ranked sixth in Major Leagues.
- ◆ From 2015-17, his 99 saves were fifth-most in Majors behind Kenley Jansen (124), Mark Melancon (109) Craig Kimbrel (105) and Jeurys Familia (100).
- Missed final four months of 2018 season and entire 2019 season after unergoing surgery to repair a torn labrum.
- In 2015, his 87 strikeouts were tied for fourth among National League relievers...Ranked ninth among N.L. relievers in saves (32) and was sixth in the National League in batting average against (.184).
- ▶ In 2014, was first N.L. reliever to finish season 7-0 or better since Micah Owings (8-0) in 2011.
- ◆ In 2013, led National League rookie relievers in innings pitched and walks, while ranking second in strikeouts, fourth in appearances and average against (.201)...Threw 1,370 pitches for season, second-most among all N.L. relievers, behind Josh Collmenter (1,558).
- Made Major League debut Sept. 4, 2012 for Marlins vs. Milwaukee.





CARFER TRANSACTIONS

- June 9, 2009... Selected by Marlins in 21st round of First-Year Player Draft (signed June 15, 2009).
- July 28, 2017...Traded by Marlins to Mets for OF Ricardo Cespedes and RHP Merandy González.
- July 7, 2020...Signed with **Dodgers** as a minor league free agent.
- Aug. 30, 2020... Signed with Cubs as a free agent.
- Sept. 5, 2020...Signed with Rockies as minor league free agent.
- Mar. 26, 2021...Signed with Angels as minor league free agent.
- Mar. 11, 2021...Signed with Angels as minor league free agent.

PERSONAL/MISC

- Alejandro (AJ) Hinjos Ramos.
- Was a Southern League Mid-Season All-Star in 2012 and Florida State League Mid-Season All-Star in 2011.
- Recognized by MiLB.com as a Marlins Organization All-Star each year from 2010-12.
- Graduated from Estacado HS (Lubbock, TX)...Was the 2005 Texas Sports Writers Association Class 4A Player of the Year, 2005 Lubbock Avalanche-Journal Co-MVP and District 4-4A MVP while attending Estacado.
- Attended Texas Tech University where he led the Red Raiders in strikeouts from 2007-2009, with a high of 83 in 2007...Has the sixth-most career strikeouts (241) and innings pitched (254.0) in school history, and second-most
- games started (tied, 44).
- Originally signed with New Mexico Junior College but signed a letter of intent with Texas Tech late in the spring of 2005
- Helped raise funds for those affected by Hurricane Harvey in 2017...Also assisted the University of Houston football team at Saint Borromeo Catholic Church.
- Originally signed by Marlins scout Dennis Cardoza.









ANTHONY RENDON

BORN: JUNE 6, 1990 OPENING DAY AGE: 31
BIRTHPLACE: HOUSTON, TX RESIDES: HOUSTON, TX

MLB SERVICE: 8 YEARS, 130 DAYS

ACQUIRED: SIGNED AS A MAJOR LEAGUE FREE AGENT DEC. 13, 2019 SIGNED THRU: 2026; SIGNED SEVEN-YEAR CONTRACT, DEC. 13, 2019

HEIGHT: 6-1 WEIGHT: 200 BATS: R THROWS: R

RENDON'S LIFETIME PLAYING RECORD

Year	Club	AVG	G	АВ	R	н	2B	3B	HR	RBI	SH	SF	НР	ВВ	IBB	so	SB	CS	GDP	SLG	ОВР	Е
2012-	-Potomac	.333	9	27	5	9	2	3	0	0	0	0	0	5	0	4	0	0	0	.438	.630	3
	GCL Nationa	ls.364	5	11	2	4	1	0	2	6	0	0	0	3	0	3	0	0	0	.500	1.000	1
	Auburn	.259	8	27	7	7	2	0	1	3	0	0	1	4	0	6	0	0	0	.375	.444	1
	Harrisburg	.162	21	68	14	11	3	1	3	3	0	0	3	11	0	16	0	0	3	.305	.368	2
2013-	-Harrisburg	.319	33	116	17	37	11	2	6	24	0	3	3	30	0	25	1	0	1	.461	.603	4
	WASHINGTO	N.265	98	351	40	93	23	1	7	35	2	5	5	31	3	69	1	1	7	.396	.329	16
	Syracuse	.182	3	11	2	2	1	0	0	0	0	0	1	2	0	3	0	0	0	.273	.357	2
2014-	-WASHINGTO	N.287	153	613	111	r 176	39	6	21	83	0	5	5	58	2	104	17	3	11	.473	.351	15
2015-	-Harrisburg (1).250	8	24	1	6	3	0	0	0	0	0	0	3	0	4	0	0	0	.375	.333	0
	WASHINGTO	N.264	80	311	43	82	16	0	5	25	0	4	4	36	0	70	1	2	8	.363	.344	4
	Potomac (1)	.471	6	17	2	8	2	0	0	1	0	0	0	3	0	2	0	0	1	.588	.550	0
2016-	-WASHINGTO	N.270	156	567	91	153	38	2	20	85	0	8	7	65	2	117	12	6	5	.450	.348	9
2017-	– WASHINGTO	N.301	147	508	81	153	41	1	25	100	0	6	7	84	6	82	7	2	7	.533	.403	7
2018-	-WASHINGTO	N.308	136	529	88	163	44★	2	24	92	0	8	5	55	5	82	2	1	5	.535	.374	6
	Potomac (1)	.625	2	8	3	5	2	0	0	1	0	0	1	0	0	0	0	0	0	.875	.667	0
2019-	-WASHINGTO	N.319	146	545	117	174	44★	3	34	126★	0	9	12	80	8	86	5	1	13	.598	.412	11
2020-	-LAA	.286	52	189	29	54	11	1	9	31	0	0	5	38	2	31	0	0	10	.497	.418	3
2021-	-LAA	.240	58	217	24	52	13	0	6	34	0	2	1	29	2	41	0	0	11	.382	.329	1
MAJO	R TOTALS	.290	968	3613	600	1048	256	16	145	577	4	45	50	447	28	641	45	16	66	.490	.372	71
A.L. T	OTALS	.261	110	406	53	106	24	1	15	65	0	2	6	67	4	72	0	0	21	.426	.372	4
N.L. T	OTALS	.290	916	3424	571	994	245	15	136	546	4	45	45	409	26	610	45	16	56	.490	.369	68
MINO	R TOTALS	.288	95	309	53	89	27	6	12	38	0	36	33	61	0	63	1	0	5	.416	.531	13

★ led or tied for league lead

(1) rehab assignment

Disabling Injuries: 2021 — Right hip impingement; disabled Aug. 4 - end of season

Left hamstring strain; disabled July 6 -Aug. 4

Left knee contusion; May 5 (retro to May 4) - May 14 Left groin strain; disabled April 12 (retro, April 11) - 26

2019 — Left elbow contusion; disabled April 30 (retro, April 27) - May 7

2018 — Left toe contusion; disabled April 22 (retro, April 19) - May 5

2015 — Sprained left MCL; disabled April 6-June 4

Left quad strain; disabled June 25-July 25

2021 SEASON

- In second season with the Angels, was limited to 58 games due to various injuries...For full list, see Disabiling Injuries above.
- Hit 150th career home run June 25th and drove in 600th career RBI June 7...Since the start of 2013, is one of 12 players to drive in 600 runs and tally 250 doubles.
- Posted an .805 OPS on the road compared to a .622 OPS at Angel Stadium.

CAREER SUMMARY

 Veteran of nine big league seasons (not including 2022) begins third season with the Angels...Signed seven-year contract Dec. 13, 2019...
 For more contract info. see Career Transactions section below.

"ANT" MAN

Third basemen with 600 RBI and 250 doubles since 2013...

Doubles	RBI
296	865
267	725
261	708
269	611
	296 267 261



- Finished in the Top 11 in the MVP race five times (2014, 2017, 2018, 2019 & 2020) and three-time Top 5 finisher (2014, 2017, & 2019)...Tabbed as a Louisville Silver Slugger twice (2014 & 2019) and was named to first All-Star Game in 2019.
- Entering 2021, boasts the second-highest career on-base percentage (.369) by an active third baseman and the thirdbest average (.287)...Since 2016, ranks second in the Majors by a third baseman in doubles (191), third in OPS (.896) and sixth in RBI (468)...In that same time frame, his 41.1 defensive rating on FanGraphs.com trails only Matt Chapman (55.8) and Nolan Arenado (52.6) for the highest among third basemen...Has saved 23 runs as a third baseman since the start of the 2016 campaign, good for fourth in the Majors.
- ◆ Earned MLB's Comeback Player of the Year Award for the National League in 2016 following an injury plagued 2015 season...Named N.L. Player of the Week twice in career.
- On April 30, 2017, went 6-for-6 with three home runs and 10 RBI...For more info, see 2017 season season summary.
- Drafted by the Nationals in the first found (6th overall pick) out of Rice University (Houston, TX).

MAJOR LEAGUE SUMMARY

2020

- In first campaign with the Angels, posted a career-best .418 OBP...Ranked second in the A.L. in OBP and fWAR (2.7), fourth in walks and ninth in OPS (.915)...Finished 10th in the A.L. MVP vote.
- ◆ Led the team in OBP, fWAR (2.7) and walks and ranked second in home runs, RBI and doubles.
- After opening the season going 4-for-39 (.103), went on to post a .333 (50/150) average and an 1.008 OPS over his final 40 games of the season...The .333 average ranked third in the

American League during that span (from Aug. 10) while the 1.008 OPS ranked fourth.

- According to FanGraphs.com, his 3.7 defensive rating ranked fifth among Major League third basemen and third in American League.
- Recorded 1000th career hit with a 6th inning single on Aug. 10.
- Missed first four games of regular season and Angels three Summer Camp exhibitions due to an oblique injury but was not placed on the I.L.

2019

- ◆ In seventh season with Nationals, finished third in N.L. MVP race (won by Cody Bellinger) after batting .319 (174/545) with 117 runs scored, 34 home runs, 126 RBI and a 1.10 OPS (.412 OBP/.598 SLG)...Led Majors in RBI and paced (T-1st) the Senior Circuit for the second straight season in doubles...Also finished in the Top 5 in the N.L. in average (3rd), runs (3rd), OBP (2nd), slugging (3rd) and OPS (1.010).
- Tabbed as a Louisville Silver Slugger for the second time in his career (also, 2014).
- Named an All-Star for the first time in career...Was just the second Nats third baseman ever named to the Midsummer Classic, joining Ryan Zimmerman in 2009...Did not attend game due to injury rehah
- According to FanGraphs.com, finished the season with the Majors' seventh-highest WAR (7.0), good for fourth in the National League...Two defensive runs saved also ranked sixth among N.L. third basemen.

2018

- In sixth season with the Nationals, recorded a career-best 44 doubles which were tied for the Senior Circuit lead...Also Ranked in the N.L.'s Top 10 in average (4th), OPS (5th), slugging (6th) and extra-base hits (9th).
- Per FanGraphs.com, ranked second in the National League with a 6.3 fWAR.
- Named a finalist for the Rawlings Gold Glove Award at third base (won by Nolan Arenado)...Finished 11th in the N.L. MVP voting (won by Christian Yelich).
- Tallied a career-long 33-game on-base streak from Aug. 21-Sept. 25.

- Finished sixth in the National League MVP race (won by Giancarlo Stanton) in fifth season with the Nationals... Posted a 6.7 fWAR, tied with Kris Bryant for second in the N.L. and trailing only Stanton's 7.3 mark.
- Finished the season ranked among N.L. leaders in doubles (4th), OBP (6th) and OPS (9th)...Tallied first career 100-RBI season, a then career high... Was the first Nats third baseman with a 100-RBI season since Ryan Zimmerman in 2009.
- His 15.8 defensive rating on FanGraphs.com led the National League and trailed only Andrelton Simmons' 22.6 mark.
- Went 6-for-6 with three home runs and 10 RBI vs. Mets on April 30...Became the 13th player in M.L. history to log a 10-RBI game...Was the first Major Leaguer with a 10+-RBI game since Garret Anderson's 11 RBI output in 2007 vs. Yankees...Was just the second player ever with six hits, three home runs and 10 RBI in a single tilt, joining Cincinnati's Walker Cooper did so on July 6, 1949.

ANGELS.COM

DISCIPLINE REPORT

Hardest American Leaguers to

Diavor	PA/K	Team
Player	PA/K	IEdili
1. Tommy La Stella	19.00	LAA-OAK
2. DJ LeMahieu	10.29	NYY
3. David Fletcher	9.20	LAA
4. Yuli Gurriel	8.52	HOU
5. Whit Merrifield	8.03	KC
6. Hanser Alberto	7.70	BAL
7. Kyle Seager	7.52	SEA
8. Anthony Rendon	7.48	LAA

HOT CORNER HOT TAKE

In 2019, Anthony Rendon joined Alex Rodrigiez (2005) and Al Rosen (1953) as the only third basemen in M.L. history to hit .315 with 115 runs scored. 125 RBI and 30 home runs in a single season (min. 75% of games played at third base)...He was also the first big leaguer to turn the trick since Matt Kemp in 2011.







2016

- Appeared in a career-high 156 games during fourth season with Washington...Paced the Club with 91 runs scored and
 ranked second in hits, second in doubles, and third in RBI...His 38 doubles and .976 fielding percentage led N.L. third
 basemen.
- Registered 500th career hit, a three-run home run, Sept. 27 vs. Arizona.

2015

◆ Limited to 80 games for the Nats in third big league season...Suffered a sprained MCL in left knee while diving for a ball during Spring Training and opened the season on the D.L...Appeared in 18 games from June 4-25 before suffering a left quad injury...Reinstated July 25 and appeared in 62 games the remainder of the season.

2014

- Finished fifth in the National League MVP race during first full big league season with the Washington...Notched first career Louisville Silver Slugger award after batting .287 (176/613) with 39 doubles, six triples, 21 home runs and 83 RBI.
- ◆ Led the league with 111 runs scored (3rd in Majors)...Was just the fourth National to eclipse the 100-run mark: Alfonso Soriano (119 in 2006), Ryan Zimmerman (110 in 2009) and Nick Johnson (100 in 2006).
- ◆ Finished the season ranking fourth in the Majors (2nd in the N.L.) with a 6.6 fWAR....Also finished the N.L. Top 5 in hits (T-5th), total bases (290, 3rd), doubles (T-4th), extra-base hits (66, T-5th).

2013

After starting the season in the minors, made Major League debut with Washington, April 21 at New York (N.L.)...
 Tallied first big league hit April 22 vs. St. Louis, a double off Shelby Miller.

POSTSEASON SUMMARY

- ◆ Has made appearances in four different postseasons including the Nationals' 2019 World Series title run...Owns a career .282 (33/117) postseason batting average with eight doubles, five home runs and eight RBI.
- During 2019 World Series title run, posted a combined .328 (20/61) average across four different postseason rounds...Tallied a Washington/Montreal franchise-record 20 hits, 15 RBI and 11 walks during the postseason... In the NL Wild Card Game vs. Milwaukee, drew an eighth-inning walk off Josh Hader to load the bases...Scored from first on a Juan Soto single and an error by the right fielder...Run proved to be game-winning run as Nationals won the contest 4-3...Posted a team-leading .412 (7/17) average including three doubles, a home run and five RBI in the NLDS vs. the Dodgers...Went 3-for-5 with a double, home run and an RBI in decisive Game 5 at Dodger Stadium...Hit back-to-back solo home runs with Juan Soto off Clayton Kershaw in the 8th inning with the Nats trailing 3-1...Led the Nats in average for the second straight series (min. 10 AB), posting a .417 (5/12) clip vs. the Cardinals in the NLCS...Advanced to the World Series vs. Houston and went on to hit .276 (8/29) with three doubles, two home runs and a team-leading eight RBI...Last player in the World Series with more RBI was Addison Russell with nine RBI in 2016...With team trailing 2-0 in the 7th inning of Game 7, connected for a solo home run off Zack Greinke.
- ◆ In 2017, saw third career postseason action and went 3-for-17 (.176) with a double, home run and an RBI in five NLDS games vs. the Cubs.
- Posted a .150 (3/20) average during the 2016 NLDS vs. the Dodgers...Tallied first career postseason home run during Game 3 off Kenta Maeda.
- Made postseason debut in 2014...Led the team with a .368 (7/19) average and seven hits during Club's NLDS loss to the Giants.

	GAN		

Year Club, Opp	AVG	G	AB	R	Н	2B	3B	HR	RBI	SH	SF	HBP	ВВ	IBB	SO	SB	CS	GDP	SLG	OBP	E
2019-WAS, MIL	.000	1	3	1	0	0	0	0	0	0	0	0	1	0	1	0	0	0	.000	.250	0
						DIVI	SIO	N SE	RIES	TO.	TAL	.S									
Year Club, Opp	AVG	G	AB	R	Н	2B	3B	HR	RBI	SH	SF	НВР	ВВ	IBB	so	SB	CS	GDP	SLG	OBP	E
2014-WAS, SF	.368	4	19	0	7	0	0	0	1	0	0	0	1	0	2	1	0	0	.368	.400	0
2016 - WAS, <u>LAD</u>	.150	5	20	1	3	0	0	1	4	0	0	0	1	0	6	0	0	0	.300	.190	0
2017 — WAS, CHC	.176	5	17	4	3	1	0	1	1	0	0	0	5	1	1	0	0	0	.412	.364	1
2019 - WAS, LAD	.412	5	17	4	7	3	0	1	5	0	2	0	3	0	3	0	0	0	.765	.455	0
Totals	.274	19	73	10	20	4	0	3	11	0	2	0	10	1	12	1	0	0	.452	.353	0
					CH	AMP	ION	SHIF	SEF	RIES	T0	TALS	5								
Year Club, Opp	AVG	G	AB	R	Н	2B	3B	HR	RBI	SH	SF	НВР	ВВ	IBB	so	SB	CS	GDP	SLG	OBP	E
2019 — WAS, STL	.417	5	12	2	5	1	0	0	2	0	1	0	4	2	3	0	0	0	.500	.529	0
						W0	RLD) SEI	RIES	TOT	AL:	S									

3B HR RBI SH SF HBP BB IBB SO SB CS GDP

0

Year Club, Opp

2019-WAS, HOU

AVG



NOTABLE MINOR LEAGUE AWARDS AND HONORS

- ◆ 2013 Eastern League Player of the Week (May 13).
- ♦ 2012 Arizona Fall League All-Prospect Team...Arizona Fall League Rising Stars Game.

CAREER TRANSACTIONS

- June 5, 2008...Drafted by the Braves in the 27th round of the First-Year Player Draft (did not sign).
- ◆ June 6, 2011...Drafted by the Nationals in the 1st round (6th overall) of the First-Year Player Draft.
- Dec. 13, 2019...Signed a seven-year contract with the Angels.

PERSONAL/MISC

- ◆ Anthony Michael Rendon.
- He and his wife Amanda (Rodriguez) were married Nov. 25, 2017...The couple has four children, two daughters, Emma and Savannah and twins Levi and Dakota.
- Self-proclaimed Taylor Swift "admirer...Wore homemade "I love Taylor Swift" shirt during Spring Training 2016.
- Was an active participant in several charitable efforts with the Nationals including Nationals Youth Baseball Academy...Started Anthony's Academy All-Stars, a season-long program giving scholar-athletes from the Nationals Youth Baseball Academy the opportunity to attend a Nationals Baseball game, enjoy a behind the scenes look at team operations, a private meet-and-greet with Rendon as well as special batting practice viewing.
- Attended Rice University (Houston, TX)...Named by Baseball America as the 2009 College Freshman of the Year...Was the fourth underclassman to receive the honors in the 30-year history of the award...Former college teammates with Tyler Duffey, Tony Cingrani and JT Chargois.
- Prepped at Lamar High School (Houston, TX)...Was a three-time All-District selection in High School...As a senior, named First Team 5A All-State shortstop and was an All-Greater Houston selection by the Houston Chronicle... Hit .570 with eight home runs and 56 RBI in final high school season.
- June 29, 2010 was honored by Houston Mayor Annise Parker with "Anthony Rendon Day in Houston".

MISCELLANEOUS STATS

CAREER MULTIPLE-HOME RUN GAMES (7)

THREE-HR GAMES (1)

April 30, 2017 vs. NYM

TWO-HR GAMES (6)

 Aug. 31, 2019 vs. MIA
 June 11, 2019 at CWS
 April 12, 2019 vs. PIT

 July 12, 2018 at NYM
 July 15, 2017 at CIN
 May 23, 2017 vs. SEA

CAREER GRAND SLAMS HOME RUNS (3)

July 29, 2019 vs. ATL July 15, 2017 at CIN Sept. 6, 2016 vs. ATL

CAREER WALK-OFF PLATE APPEARANCE / HIT / RBI (3)

Aug. 30, 2019 vs. MIA (2-RBI single; 9th) Aug. 21, 2014 vs. ARI (single, run scores on E5, no RBI; 9th) Aug. 20, 2019 vs. CWS (RBI single; 9th)

ALL-STAR GAME RECORD

 Year
 Club, Site
 AVG
 G
 AB
 R
 H
 2B
 3B
 HR
 RBI
 SF
 HBP
 BB
 IBB
 SO
 SB
 CS
 GDP
 SLG
 OBP

 2019—N.L., CLE
 DID NOT PLAY - INJURY REHAB


CAREER FIELDING

POS	PCT	G	PO	Α	E	TC	DP
2B	.982	170	305	402	13	720	93
3B	.973	868	602	1438	57	2097	164
SS	.846	4	9	2	2	13	1




RENDON'S CAREER HIGHS

SEASON		GAME
.319 — 2019	Н	6 — 4/30/17 vs. NYM
176 — 2015	HR	3 — 4/30/17 vs. NYM
117 — 2019	R	5 — 4/30/17 vs. NYM
84 — 2017	BB	3 — 9 times; last, 8/29/20 vs. SEA
44 — 2018 & 2019	2B	3 — 7/5/14 vs. CHC
34 — 2019	RBI	10 — 4/30/17 vs. NYM
126 — 2019	SB	2 — 2 times; last, 9/1/14 at TEX
17 — 2014	Hit Streak	17 — March 30 - April 19, 2019
	.319 — 2019 176 — 2015 117 — 2019 84 — 2017 44 — 2018 & 2019 34 — 2019 126 — 2019	.319 — 2019 H 176 — 2015 HR 117 — 2019 R 84 — 2017 BB 44 — 2018 & 2019 2B 34 — 2019 RBI 126 — 2019 SB







LUIS RENGIFO

BORN: FEB. 26, 1997 **OPENING DAY AGE: 25 BIRTHPLACE: NAGUANAGUA, VZ RESIDES: VALENCIA, VZ**

MLB SERVICE: 2 YEAR, 64 DAYS

ACQUIRED: FROM TAMPA BAY IN EXCHANGE FOR INF C.J. CRON,

MARCH 20, 2018

SIGNED THRU: 2022: UNDER CLUB CONTROL: 2/3 OPTIONS USED

HEIGHT: 5-10 WEIGHT: 195 BATS: S THROWS: R

RENGIFO'S LIFETIME PLAYING RECORD

Year Club A\	G	G A	В	R H	2B	3B	HR	RBI	SH	SF	НВР	ВВ	IBB	SO	SB	CS	GDP	SLG	OBP	Ε
2014— Mariners (VSL) .1	98 6	4 22	27 3	9 45	11	2	1	20	6	1	5	39	0	45	11	5	1	.278	.327	12
2015 - Mariners 2 (DSL).3	6 6	0 21	17 4	9 73	10	6	2	35	7	3	5	22	1	22	19	8	4	.465	.405	8
2016- Mariners (AZL) .2	19 3	4 10	9 1	6 26	7	2	1	9	1	0	1	13	0	31	22	3	2	.367	.325	9
2017— Clinton .2	0 10	2 40	00 6	5 100	24	4	11	44	6	3	8	33	0	80	29	14	8	.413	.318	19
Bowling Green .2	0 2	3 9	96 1	4 24	3	1	1	8	0	0	0	8	0	17	5	3	0	.333	.308	2
2018- Inland Empire .3	23 4	1 16	3 3	6 52	11	3	2	16	0	0	2	27	0	22	22	8	2	.466	.426	7
Mobile .3)5 4	0 15	3 3	7 46	10	5	2	21	0	0	7	23	3	22	13	2	6	.477	.420	5
Salt Lake .2	4 4	6 19	90 3	6 52	9	5	3	27	1	2	1	25	0	31	6	6	2	.421	.358	4
2019 — Salt Lake .2	3 2	7 11	10 1	6 30	4	1	5	14	0	1	0	11	0	24	3	3	2	.464	.336	6
LAA .2	8 10	8 35	7 4	4 85	18	3	7	33	1	3	5	40	0	93	2	5	6	.364	.321	12
2020— LAA .1	6 3	3 9	90 1	2 14	1	0	1	3	2	0	0	14	0	26	3	1	2	.200	.269	3
2021 — Salt Lake .3	9 5	3 20	7 4	6 68	16	4	8	32	0	1	3	17	1	32	13	5	3	.560	.386	9
LAA .2)1 5	4 17	74 2	2 35	1	0	6	18	3	2	2	9	0	38	1	0	3	.310	.246	9
MAJOR TOTALS .2	6 19	5 62	1 7	8 134	20	3	14	54	6	5	7	63	0	157	6	6	11	.325	.293	24
MINOR TOTALS .2	6 49	0 186	8 35	4 516	105	33	36	226	21	11	32	218	5	326	143	54	28	.426	.360	81

Disabling Injuries: 2020 — Right hamstring strain; disabled Sept. 26 - end of season. Disabled July 6-28

2021 SEASON

- Made three different stints with the Angels...54 games at the big league level were the second most of career.
- ◆ Appeared defensively at shortstop (26 G), right field (14 G), third base (12 G), second base (4 G) and left field (1 G)...The 14 games in the outfield were the first at the major league level...Made just two errors at shortstop (.981 fielding percentage)...Boasted a 2.4 UZR at shortstop, his best single season mark at any position...According to FanGraphs.com, in 227 innings at short, 1 DRS was the best mark by a Halo shortstop (min. 150 innings).
- Despite limited action with Triple-A Salt Lake, paced the Club with 13 stolen bases while his four triples were tied for the team lead.

MAJOR LEAGUE SUMMARY

2020

- Appeared in 33 games across two different stints with the Angels...Began the season on the IL before being activated July 28th...Optioned on Aug. 26th to the Club's Alternate Training Site in Long Beach, CA and was recalled three days later (Aug. 29th)...Placed on the IL with a right hamstring strain Sept.26 and missed the final two games of the season.
- Went 3-for-4 in stolen base attempts.
- ◆ Improved PA/BB rate from 10.15 to 7.57 between rookie and sophomore seasons.

- Saw first big league action across three different stints with the Angels... After beginning the season with Triple-A Salt Lake, was recalled April 25 and made Major League debut that day, starting at second base...Singled in second at-bat off Masahiro Tanaka for first big league hit...Notched first home run June 2nd in Seattle...His seven home runs were the most by a rookie Halo middle infielder since Adam Kennedy's nine in 2000.
- According to FanGraphs.com, logged three defensive runs saved, tied for second on the team with David Fletcher (min. 250 inn.).

ANGELS.COM

With the Bees, averaged a home run once every 22 at-bats.





NOTABLE MINOR LEAGUE AWARDS AND HONORS

 2018 Angels Organizational Player of the Month for May and June...MiLB.com's Southern League Player of the Month for June...Angels Organizational Defensive Player of the Month for August...MiLB Organizational All-Star.

CAREER TRANSACTIONS

- ◆ Mar. 16, 2014...Signed with Mariners as an international free agent.
- Aug. 6, 2017...Traded by Mariners with LHP Anthony Misiewicz and a PTBNL (INF Osmy Gregorio) to Rays for RHP Ryan Garton and C Mike Marjama.
- ♦ Mar. 20, 2018...Acquired by Angels from Rays for INF C.J. Cron.

PERSONAL/MISC


- Luis Jose Rengifo (wren-HE-foe).
- ◆ Has a son (Maximiliano).
- Originally signed by Mariners scouts Tim Kissner, Emilio Sarrasquel and Illich Salazar.

CARFFR FIFI DING

POS	PCT	G	PO	Α	E	TC	DP
2B	.977	140	212	289	12	513	71
3B	.844	13	4	23	5	32	5
SS	.962	39	47	103	6	156	18
OF	.960	15	24	0	1	25	0

RENGIFO'S CAREER HIGHS

	SEASON		GAME
AVG	.238 — 2019	Н	3 — 4 times; last, 7/13/19 vs. SEA
Н	85 — 2019	HR	1 — Many times
R	44 — 2019	R	3 — 6/2/19 at SEA
BB	40 — 2019	BB	2 — 11 times; last, 9/29/20 at TEX
2B	18 — 2019	2B	1 — Many times
HR	7 — 2019	RBI	3 — 3 times; last, 9/11/21 at HOU
RBI	33 — 2019	SB	2 — 9/22/20 at SD
SB	3 — 2020	Hit Streak	6 — 2 times; last, Aug. 10 - 15, 2019









CHRIS RODRIGUEZ

OPENING DAY AGE: 23 BORN: JULY 20, 1998 BIRTHPLACE: CORAL SPRINGS, FL RESIDES: MIAMI, FL

MLB SERVICE: 85 DAYS

ACQUIRED: SELECTED IN FOURTH ROUND OF 2016 FIRST-YEAR PLAYER DRAFT

SIGNED THRU: 2022; UNDER CLUB CONTROL; 1/3 OPTIONS USED

HEIGHT: 6-2 WEIGHT: 185 BATS: R THROWS: R

RODRIGUEZ'S LIFETIME PITCHING RECORD

Year Club	W-L	ERA	G	GS	CG	GF	SHC) SV	IP	Н	R	ER	HR	HB	BB	IBB	SO	WP	BK	BAA
2016—Angels (AZ	L) 0-0	1.59	7	5	0	0	0	0	11.1	6	3	2	0	0	3	0	17	1	0	.154
2017—Orem	4-0	6.40	8	8	0	0	0	0	32.1	35	24	23	1	7	7	0	32	2	1	.271
Burlington	1-2	5.84	6	6	0	0	0	0	24.2	32	17	16	1	2	7	0	24	0	1	.314
2018—							IN	IJURE	D — DI	D NOT	PLAY									
2019—Inland Em	oire 0-0	0.00	3	3	0	0	0	0	9.1	6	0	0	0	0	4	0	13	0	0	.188
2020-LAA					D	ID NO	T PLA	Y — P	articipa	ted at	Angel	s Altei	rnate	Trainir	ng Site					
2021—LAA	2-1	3.64	15	2	0	1	0	0	29.2	28	14	12	0	4	15	0	29	1	0	.243
Salt Lake	0-1	5.87	3	2	0	0	0	0	7.2	7	5	5	1	0	6	0	5	2	1	.250
Rocket City	0-0	4.26	5	5	0	0	0	0	12.2	15	9	6	1	0	5	0	17	2	0	.283
MAJOR TOTALS	2-1	3.64	15	2	0	1	0	0	29.2	28	14	12	0	4	15	0	29	1	0	.243
MINOR TOTALS	5-4	4.78	32	29	0	0	0	0	98.0	101	58	52	4	9	32	0	108	7	3	.264

Disabling Injuries: 2021 — Right shoulder inflammation; disabled May 6 - June 3

2021 SEASON

- ◆ Made Angels Opening Day roster and made Major League debut Apr. 2 vs. White Sox with 2.0 scoreless innings in relief...First career strikeout victim was first batter faced (Yoan Moncada)...Prior to MLB debut, had not pitched above the High-A level (three games in High-A in 2019).
- Registered eight appearances and pitched to a 2.30 ERA (15.2 IP 4 ER) with 17 strikeouts before being placed on injured list with right shoulder inflammation...Held opponents to a .167 average (9/54) in that span...Made two rehab appearances at Triple-A Salt Lake.
- Following return from IL, pitched in five games for Angels before being optioned to Double-A Rocket City to join starting rotation...Totaled six minor league starts between Trash Pandas and Bees before returning to Majors.
- Final start of year came on Aug. 10 in Game 1 of doubleheader vs. Blue Jays.
- ◆ Placed on Salt Lake's injured list, Aug. 14 and missed remainder of season...Underwent right capsule repair surgery, Oct. 14.

NOTABLE MINOR LEAGUE AWARDS AND HONORS

◆ 2017 Pioneer League Mid-Season All-Star.

CAREER TRANSACTIONS

◆ June 17, 2016...Selected by Angels in fourth round of 2016 First-Year Player Draft.

PERSONAL/MISC

- Christopher Joseph Rodriguez...On Twitter: @realChrisRod.
- In 2021, participated in virtual Adopt-A-School visits and a virtual visit with the Angels Honorary Bat Girl during Mother's Day week.
- Did not appear in a game during 2020 regular season, but was part of Angels Player Pool and practiced at Alternate Training Site in Long Beach... Selected to Angels 40-man roster, Nov. 20, 2020.
- In 2019, was placed on IL following third start of year and missed remainder of season...Underwent surgery to repair a stress fracture in his back...Also missed entire 2018 season due to a stress reaction in lower back.
- ▶ Was ranked by Baseball America among Angels top 15 prospects each year from 2017-20.
- Graduated from Monsignor Edward Pace HS (Miami Gardens, FL) in 2016...The school has also produced twotime All-Star pitcher Gio Gonzalez...Won a state championship during sophomore year of high school at Mater Academy Charter (Hialeah Gardens, FL).
- Signed Letter of Intent to attend Jacksonville University but elected to sign with Angels after high school.
- Originally signed by Angels scout Ralph Reyes.









JOSE ROJAS

BORN: FEB. 24, 1993 OPENING DAY AGE: 29
BIRTHPLACE: ANAHEIM, CA RESIDES: ANAHEIM, CA

MI B SERVICE: 95 DAYS

ACQUIRED: SELECTED IN 36TH ROUND OF 2016 FIRST-YEAR PLAYER DRAFT SIGNED THRU: 2022; UNDER CLUB CONTROL; 1/3 OPTIONS USED

HEIGHT: 6-0 WEIGHT: 200 BATS: L THROWS: R

ROIAS' I IFFTIME PLAYING RECORD

Year Club	AVG	G	AB	R	Н	2B	3B	HR	RBI	SH	SF	НВР	ВВ	IBB	so	SB	CS	GDP	SLG	ОВР	E
2016— Orem	.308	59	221	45	68	15	3	5	31	3	2	2	22	0	29	9	4	5	.471	.372	11
2017— Inland Empire	.319	79	317	44	101	20	5	7	50	1	2	2	17	0	64	4	8	6	.479	.355	8
Mobile	.227	44	172	16	39	9	1	4	20	0	4	3	6	1	35	0	1	3	.360	.259	6
2018— Mobile	.304	84	312	57	95	21	3	17	65	0	1	3	36	1	75	9	4	5	.5547	.381	5
Salt Lake	.217	19	69	10	15	3	0	0	6	0	2	0	2	0	13	1	0	1	.261	.233	4
2019 — Salt Lake	.293	126	515	101	151	39	7	31	107★	0	5	0	58	2	131	4	4	8	.577	.362	12
2020— LAA				D	ID NOT	PLAY	— Par	ticipa	ed at A	Ingels	Alte	rnate	Traini	ng Site	e						
2021 — Salt Lake	.259	55	216	32	56	11	1	8	34	0	2	0	23	1	38	4	1	3	.431	.328	8
LAA	.208	61	168	26	35	14	0	6	15	0	0	1	15	0	50	2	1	2	.399	.277	3
MINOR TOTALS	.288	466	1822	305	525	118	20	72	313	4	18	10	164	5	385	31	22	31	.479	.341	54

★ led or tied for league lead

2021 SEASON

- After making first Opening Day roster, Anaheim native went on to make three different stints with the Angels... Was just the third Angels rookie to tally at least 14 doubles in less than 70 games, joining Dallas McPherson in 2005 and Robb Quinlan in 2004.
- ◆ Appeared defensively at five different positions at the big league level: right field (25 G), second base (14 G), third base (12 G), left field (9 G) and first base (2 G)...Played flawless defense in the outfield despite appearing in just 16 professional games in the outfield prior to the season.
- Made Major League debut as a pinch hitter in the bottom of the 9th April 2nd vs. the White Sox...Tallied first hit
 April 14th at Kansas City, a 9th inning double...First big league home run came May 8th vs. the Dodgers.
- ◆ Was a non-roster invitee to Angels Spring Training, which marked second time in big league camp.
- Appeared in 55 games with Triple-A Salt Lake...In 28 combined games in July and August, hit .354 (35/99) with four home runs and 19 RBI.

NOTABLE MINOR LEAGUE AWARDS AND HONORS

- ◆ 2019 MiLB Organizational All-Star
- ♦ 2018 Southern League Mid-Season All-Star...Southern League Player of the Week (May 13)
- 2017 California League Mid-Season All-Star...California League Post-Season All-Star... California League Player of the Week (July 2)

CAREER TRANSACTIONS

 June 11, 2016...Selected by Angels in 36th round of First-Year Player Draft (signed June 14, 2016 by Angels scout Ben Diggins).

PERSONAL/MISC

- Jose Rojas (roh-HOSS).
- Played winter ball in 2018-19 with Bravos de Margarita in Venezuelan Winter League...Played in Mexican Winter League in 2019-20 offseason with Yaquis de Obregon.
- ◆ Attended and played baseball for Anaheim High School in Anaheim, CA.
- Angels were favorite team as a child and his favorite players included Tim Salmon and Mo Vaughn...Attended several Angels games every season growing up...Learned to play competitively by watching and studying big leaguers...For more information, click <u>HERE</u>.



◆ Began college career at Fullerton Community College...Completed collegiate career with two seasons playing for Vanguard University of Southern California in Costa Mesa as a shortstop...During freshman campaign in 2013, Fullerton Community College won first Orange Empire Conference championship since 1983...For more information, click HERE...Named 2016 Golden State Athletic Conference Player of the Year and NAIA All-American.

MISCELLANEOUS STATS CAREER LEADOFF HOME RUNS (1)

May 20, 2021 (G2) vs. MIN

CAREER FIELDING

POS	PCT	G	PO	Α	E	TC	DP
1B	.833	2	5	0	1	6	0
2B	.975	14	20	19	1	40	8
3B	.974	12	6	31	1	38	2
OF	1.000	34	44	2	0	46	0



OPENING DAY AGE: 33

RESIDES: MISSION VIEJO. CA





AUSTIN ROMINE

#19

BORN: NOV. 22, 1988 BIRTHPLACE: LAKE FOREST, CA

MLB SERVICE: 8 YEARS, 45 DAYS

ACQUIRED: SIGNED AS MINOR LEAGUE FREE AGENT, MAR. 16, 2022 Signed Thru: 2022; Signed One-Year Contract, Mar. 16, 2022

HEIGHT: 6-1 WEIGHT: 215 BATS: R THROWS: R

NON-ROSTER INVITEE

ROMINE'S LIFETIME PLAYING RECORD

MINOR TOTALS	.273	649	2435	323	665	140	4	57	340	3	17	17	188	6	428	19	8	73	.327	.404	35
A.L. TOTALS	.239	405	1163	126	278	59	1	27	152	8	12	5	63	1	298	4	1	41	.278	.361	13
MAJOR TOTALS	.238	434	1223	131	291	61	1	28	157	8	12	5	65	1	320	4	1	45	.277	.358	13
Iowa (1)	.500	2	6	2	3	1	0	0	0	0	0	0	0	0	1	0	0	0	.500	.667	0
Cubs (ACL) (1)	.250	2	4	0	1	1	0	0	0	0	0	0	0	0	0	0	0	0	.250	.500	0
2021— CHICAGO (N.L).217	28	60	5	13	2	0	1	5	0	0	0	2	0	22	0	0	4	.242	.300	1
2020 — DETROIT	.238	37	130	12	31	5	0	2	17	0	1	0	4	0	47	0	0	3	.259	.323	0
2019- NEW YORK (A	.L.).281	73	228	29	64	12	0	8	35	1	1	0	10	0	50	1	1	7	.310	.439	2
2018— NEW YORK (A	.L.).244	77	242	30	59	12	0	10	42	1	3	2	17	0	67	1	0	10	.295	.417	4
2017— NEW YORK (A	.L.).218	80	229	19	50	9	1	2	21	2	3	2	16	0	57	0	0	7	.272	.293	1
2016— NEW YORK (A	,	62	165	17	40	11	0	4	26	1	3	0	7	1	31	1	0	7	.269	.382	1
NEW YORK (A		1	2	0	0	0	0	0	0	0	0	0	0	0	0	0	0	0	.000	.000	0
2015— Scranton/WB	,	92	338	38	88	19	0	7	49	0	2	4	22	1	53	0	1	12	.311	.379	2
NEW YORK (A		7	13	2	3	1	0	0	1	0	0	0	0	0	4	0	0	0	.231	.308	0
2014— Scranton/WB	,	81	285	33	69	17	0	6	33	3	1	0	24	1	54	1	0	15	.300	.365	5
NEW YORK (A		60	135	15	28	9	0	1	10	3	1	1	8	0	37	1	0	7	.255	.296	3
2013— Scranton/WB	.333	14	42	5	14	0	0	1	4	0	0	0	4	0	12	0	0	0	.391	.405	0
Scranton/WB	.213	17	61	6	13	2	0	3	9	0	2	0	8	0	10	0	0	2	.296	.393	1
Tampa	.389	5	18	2	7	0	0	1	1	0	0	0	1	0	3	0	0	2	.421	.556	0
2012— Yankees (GCL)	,	9	24	3	5	3	0	0	5	0	0	1	5	0	3	0	0	1	.367	.333	1
NEW YORK (A.I		9	19	2	3	0	0	0	0	0	0	0	1	0	5	0	0	2	.200	.158	0
Scranton/WB	.133	4	15	43	2	13	0	0	1	0	0	0	0	1	3	0	0	-	.133	.133	4
2010— Trenton 2011— Trenton	.268 .286	115 85	455 336	61 43	122 96	31 13	0	10 6	69 47	0	3	2	37 32	1	94 60	2	0	13 5	.324	.402 .378	5
2009— Tampa	.276	118	442	61	122	28	3	13	72	0	6	4	29	2	78	11	5	13	.322	.441	10
2008— Charleston	.300	104	407	66	122	24	1	10	49	0	1	3	25	0	56	3	0	8	.344	.437	6
2007— Yankees (GCL)		1	2	2	1	1	0	0	1	0	0	0	1	0	1	0	0	0	.667	1.000	0
Year Club	AVG	G	AB	R	Н	2B	3B	HR	RBI	SH	SF	HBP	BB	IBB	SO	SB		GDP	OBP	SLG	Е

(1) rehab assignment

Disabling Injuries: 2021 — Disabled Sept. 30 - end of season

Left wrist sprain; disabled Apr. 26 - Aug. 12 Right knee sprain; disabled Apr. 1 - Apr. 14

2012 — Lower back strain; disabled Apr. 4 (retro to March 26 - Aug. 12

2021 SEASON

- ◆ Limited to 28 games with Cubs due to three injured list stints (April 1-14, April 26-Aug. 12 and Sept. 30-Oct. 4).
- On Aug. 12 against Milwaukee, caught his brother, Andrew, to become the first "brother battery" in Majors since June 28, 1962 when Larry and Norm Sherry accomplished the feat for the Dodgers...On the same day, joined Andrew to become the first set of brothers to appear in the same game for the Cubs since Rick and Paul Reuschel on May 30, 1978 vs. Montreal and the first to appear in a game at the same time since Hal and Danny Breedan on June 4. 1971 vs. Atlanta.
- Hit .500 (10-for-20) with one homer and five RBI vs. left-handed pitching, compared to .075 (3-for-40) vs. right-handers.



- ◆ In game one of the doubleheader on Aug. 25 vs. Colorado, went 2-for-3 with his lone home run of the season,
- In game one on Sept. 24 vs. St. Louis, tallied a pinch-hit, two-run double.

CAREER HIGHLIGHTS

- Made Major League debut with New York Yankees, Sept. 11, 2011.
- Veteran of 10 Major League seasons with the Yankees (2011, '13-19), Tigers (2020) and Cubs (2021).
- In 2018, he threw out 15 base runners, equaling Miami's Bryan Holaday for the most runners caught stealing by a backup catcher since Oakland's Bruce Maxwell cut down 16 in 2017...For his career, he has thrown out 39 of 218 would-be base stealers (17.9%).

POSTSEASON SUMMARY

- Made postseason debut with Yankees in 2017 ALCS as a defensive replacement in the 8th inning of Game 1 at Houston... Made first postseason start in Game 4 vs. Astros at Yankee Stadium...Was on Yankees postseason roster for Wild Card and Division Series rounds, but did not play.
- Was on Yankees roster for 2018 postseason...Did not appear during Wild Card Game...Only appearance in ALDS vs. Boston came on the mound in the 9th inning of Game 3 of the Red Sox 16-1 victory...Became second position player to pitch in a postseason game in baseball history, joining Toronto's Cliff Pennington in Game 4 of the 2015 ALCS vs. Kansas City.

OH BROTHER

Austin's brother, Andrew, played for Angels from 2010-13

Two pairs of brothers have both played for the Angels during their MLB careers: Jeff & Jered Weaver Bengie and José Molina

WILD CARD TOTALS

Year	Club, Opp	AVG	G	AB	R	Н	2B	3B	HR	RBI	SH	SF	HBP	ВВ	IBB	SO	SB	CS GDP	SLG	OBP	Ε
2017-	- NYY, MIN							L	oid not	play											
2018-	- NYY, OAK							E	oid not	play											

DIVISION SERIES TOTALS

Year Club, Opp	AVG	G	AB	R	н	2B	3B	HR	RBI	SH	SF	HBP	ВВ	IBB	SO	SB	CS	GDP	SLG	OBP	Ε
2017— NYY, CLE							D	id not	play												
2018-NYY, BOS		1	0	0	0	0	0	0	0	0	0	0	0	0	0	0	0	0			0
Year Club, Opp.	W-L		ERA		G	G:	5	CG	i	SHO		SV		IP	Н	F	t	ER	BE		SO
2018— NYY, BOS	0-0		18.00		1	()	0		0		0	1	1.0	1	2	2	2	1		0

LEAGUE CHAMPIONSHIP SERIES TOTALS

rear	Ciub, Opp	AVG	G	AB	ĸ	н	ZB	38	нк	KBI	эн	51	нвь	BB	IBB	30	28	CS	אטנ	SLG	OBP	t
2017-	- NYY, HOU	.000	2	2	0	0	0	0	0	0	0	0	0	0	0	0	0	0	0	.000	.000	1

CAREER TRANSACTIONS

- June 7, 2007...Selected by Yankees in second round of First-Year Player Draft (signed June 7, 2007).
- Dec. 13, 2019...Signed by Tigers as a free agent.
- ◆ Jan. 22, 2021...Signed by Cubs as a free agent.
- Mar. 13, 2022...Signed by Angels as a minor league free agent.

PERSONAL/MISC

- Austin Allen Romine.
- Was Yankees 2018 nominee for Heart and Hustle Award.
- In 2009 was honored as the Florida State League Most Valuable Player, was the Topps FSL Player of the Year and was recognized as a Mid-Season and Post-Season All-Star.
- Represented Yankees in MLB All-Star Futures Game in 2010 at Angel Stadium and in 2011 at Chase Field.
- Played in Arizona Fall League in 2009, 2010 and 2012 and also played in the 2008 Hawaiian Winter League.
- Graduated from El Toro HS (Lake Forest, CA) in 2007...Was on same high school team as Nolan Arenado...The school is located just 19 miles from Angel Stadium.
- His father, Kevin, was a former Major League outfielder, appearing in 331 games over parts of seven seasons with the Boston Red Sox from 1985-91.
- His brother, Andrew, has played 11 big league seasons...Andrew was Angels fifth round pick in 2007 First-Year Player Draft and played his first four Major League seasons (2010-13) in an Angels uniform.





PATRICK SANDOVAL

BORN: OCT. 18, 1996 **OPENING DAY AGE: 25** BIRTHPLACE: MISSION VIEJO. CA RESIDES: MISSION VIEJO. CA

MLB SERVICE: 1 YEAR, 149 DAYS

ACQUIRED: FROM HOUSTON FOR C MARTÍN MALDONADO, JULY 26, 2018 SIGNED THRU: 2022; UNDER CLUB CONTROL; 2/3 OPTIONS USED

HEIGHT: 6-3 WEIGHT: 190 BATS: L THROWS: L

SANDOVAL'S LIFFTIME PITCHING RECORD

Year Club	W-L	ERA	G	GS	CG	GF	SHO	o sv	IP	н	R	ER	HR	НВ	ВВ	IBB	so	WP	вк	BAA
2015—Astros (GCL)	0-3	6.08	6	6	0	0	0	0	13.1	22	12	9	1	0	4	0	11	3	0	.349
2016—Greenville	2-3	5.30	13	8	0	2	0	0	52.2	53	32	31	4	1	25	0	51	2	0	.266
2017—Buies Creek	0-1	10.13	1	0	0	0	0	0	2.2	4	3	3	0	0	1	0	2	0	0	.333
Tri-City	1-1	3.79	4	4	0	0	0	0	19	19	8	8	0	0	6	0	28	2	0	.257
Quad Cities	2-2	3.83	9	7	0	2	0	1	40	38	25	17	1	1	16	0	48	7	0	.244
2018—Quad Cities	7-1	2.49	14	10	0	1	0	1	65	58	22	18	4	0	11	0	71	2	0	.231
Buies Creek	2-0	2.74	5	3	0	1	0	1	23	12	8	7	1	1	4	0	26	2	1	.156
Inland Empire	e 1-0	0.00	3	3	0	0	0	0	14.2	6	0	0	0	1	6	0	21	1	1	.118
Mobile	1-0	1.37	4	4	0	0	0	0	19.2	12	3	3	0	0	8	0	27	3	1	.174
2019 — Mobile	0-3	3.60	5	4	0	1	0	0	20	14	10	8	1	0	7	0	32	7	0	.187
Salt Lake	4-4	6.41	15	15	0	0	0	0	60.1	84	62	43	7	2	35	0	66	4	1	.319
LAA	0-4	5.03	10	9	0	0	0	0	39.1	35	22	22	6	1	19	0	42	4	1	.240
2020—LAA	1-5	5.65	9	6	0	0	0	0	36.2	37	26	23	10	0	12	0	33	2	0	.252
2021—LAA	3-6	3.62	17	14	0	2	0	1	87.0	69	38	35	11	4	36	0	94	3	0	.215
MAJOR TOTALS	4-15	4.42	36	29	0	2	0	1	163.0	141	86	80	27	5	67	0	169	9	1	.230
MINOR TOTALS	20-18	4.01	79	64	0	7	0	3	330.1	322	185	147	19	6	123	0	383	33	4	.250

Disabling Injuries: 2021 — Left lumbar spine stress reaction; disabled Aug. 18 (retro to Aug. 15) - end of season

2021 SEASON

- Set career highs in nearly every pitching category in third season with Angels...Started season at Alternate Training Site before being recalled May 3... First three appearances came in relief before joining rotation May 17.
- Allowed three-or-fewer runs in 12 of 14 starts and two-or-fewer earned runs in 10 of 14 starts.
- Ranked fourth in American League (min. 75 IP) with a 33.9% swing-and-miss rate...Among Major League lefthanders, only Clayton Kershaw (34.7%) had a higher swing-and-miss rate.
- Held opponents to a .196 (49/250) batting average against off-speed pitches.
- On July 24 at Minnesota, came within two outs of tossing a no-hitter before allowing a one out double to Brent
 - Rooker in the 9th inning...Set single game career highs with 8.2 innings pitched and 13 strikeouts in the game (W; 8.2 IP, 1 H, 1 ER, 1 BB, 13 SO)...Marked first time an Angels no-hit bid was broken up in the 9th inning since John Lackey (8.1 IP) on July 29, 2008 at Boston.
- ◆ Won back-to-back decisions in starts on June 13. and June 19. after an Angels record streak of 19 consecutive winless starts.
- Earned first career save on May 7 vs. Dodgers after working final 3.1 innings of Angels 9-2 victory...Marked Angels first 10+ out save since Jerome Williams (4 IP) on July 30 at Texas and first at home since Chris Bootcheck (4 IP) on May 28, 2005 vs. Kansas City.

A SWING AND A MISS

Most Single-Game Swings and Misses (since 2008)

- T1. 35 Danny Duffy, KC Aug. 1, 2016 at TB
- T1. 35 Clayton Kershaw, LAD Sept. 2, 2015 vs. SF
- T1. 35 Jacob deGrom, NYM Sept. 6, 2020 vs. PHI 4. 33 - Max Scherzer, WSH - May 11, 2016 vs. DET
- T5. 32 Patrick Sandoval, LAA June 6, 2021 vs. SEA
- T5. 32 Gerrit Cole, NYY Sept. 1, 2021 at LAA

MAJOR LEAGUE SUMMARY

2020

- Entered year ranked by Baseball America as #6 prospect in Angels organization.
- In second Major League season, made nine appearances (six starts) for Angels across three stints in Majors.
- Made Opening Day roster for first time in career.



- Earned first Major League win Sept. 23 at San Diego after tossing three scoreless innings in relief...Victory came in 18th career Major League appearance...His 70.1 career innings pitched entering the game were the most in Angels history at the time of earning a first career win.
- Held opponents to a .108 (4/37) average against his slider.
- ◆ Pitched to a 3.18 ERA (11.1 IP 4 ER) in three relief outings, compared with a 6.75 ERA (25.1 IP 19 ER) in six starts.

- Made Major League debut in relief with Angels (after Taylor Cole opened), Aug. 5 at Cincinnati (5 IP, 3 H, 2 ER, 2 BB, 8 SO)... Eight strikeouts were second-most in MLB debut in Angels history (Rudy May - 10 SO, Apr. 18, 1965
- Had at least eight strikeouts in two of first five Major League outings, joining Bo Belinsky and Jered Weaver as only Angels to do so.
- Held opponents to a .063 (1/16) average against his curveball and a .196 (7/46) average against his changeup.
- Began year with Double-A Mobile and held opponents to a .187 (14/75) average across five appearances with 32 strikeouts across 20 innings pitched before being promoted to Triple-A Salt Lake May 4.
- Totaled 15 starts for Bees and compiled 66 strikeouts in 60.1 innings...Allowed three-or-fewer earned runs in 10 of 15 games.

NOTABLE MINOR LEAGUE AWARDS AND HONORS

2018 Midwest League Mid-Season All-Star.

CAREER TRANSACTIONS

- June 10, 2015...Drafted by Astros in 11th round of 2015 First-Year Player Draft (signed July 7, 2015).
- July 26, 2018...Traded by Astros with international pool space to Angels for C Martín Maldonado.

PERSONAL/MISC

- Patrick Jordan Sandoval...On Twitter: @P Sandoval16.
- In 2021, participated in Angels virtual Adopt-A-School program by video chatting with local elementary school
- Represented Angels at Honda Center, Jan. 29, 2020 for Anaheim Ducks' "Angels Night" alongside Joe Maddon, Griffin Canning, David Fletcher and Ty Buttrey.
- Attended Mission Viejo HS (CA), where he played baseball and football (was a wide receiver and punter)...In 2014 played for Mission Viejo in CIF-SS West Valley Finals football game at Angel Stadium in a victory over Vista Murrieta HS.
- Committed to play college baseball at USC, before signing with Astros following 2015 First-Year Player Draft.
- Regularly attended games at Angel Stadium with family growing up...Favorite team was Los Angeles Dodgers.
- Wrote an elementary school book report on his favorite childhood baseball player, Albert Pujols.

DRI

Originally signed by Astros scout Brad Budzinski.

MAJOR LEAGUE HITTING TOTALS

CAREER	.167						0				
CAREER	FIELD	DING									

HRD

ANGELS.COM

POS	PCT	G	PO	Α	E	TC	DP
P	.917	36	6	16	2	24	0

SANDOVAL'S CAREER HIGHS


	SEASON		GAME	
Wins	3 — 2021	SO	13 — 7/24/21 at MIN	
Losses	6 — 2021	IP	8.2 — 7/24/21 at MIN	
ERA	3.62 - 2021	R	6 — 7/18/21 vs. SEA	
IP	87.0 — 2021	ER	5 — Twice; last, 8/24/20 at HOU	
SO	94 — 2021	BB	6 — 7/30/21 vs. OAK	
		н	8 — 8/21/19 at TEX	





CDD SIG ORD





MAGNEURIS SIERRA

#37

BORN: APR. 7, 1996 Birthplace: San Cristobal, Dr MLB Service: 2 Years. 138 Days

OPENING DAY AGE: 25 Resides: San Cristobal, Dr

ACQUIRED: SIGNED AS MINOR LEAGUE FREE AGENT, JAN. 22, 2022 SIGNED THRU: 2022; SIGNED ONE-YEAR CONTRACT; 3/3 OPTIONS USED

HEIGHT: 5-11 WEIGHT: 180 BATS: L THROWS: L

NON-ROSTER INVITEE

SIFRRA'S LIFFTIME PLAYING RECORD

	R TOTALS	.230 .240	123 233	209 500	27 60	48 120	6 13	3	0	5 25	6	0 1	0 1	15 32	5	50 119	23	0 8	1	.281	.268	2 9
	MIAMI	.250	19	44	8	11	3	1	0	7	2	1	1	5	0	9	4	1	0	.333	.364	0
	MIAMI	.350	15	40	5	14	1	1	0	1	0	0	0	2	0	7	3	3	0	.381	.425	0
	New Orleans	.271	81	336	56	91	11	7	6	21	0	0	1	15	0	58	26	10	2	.304	.399	4
2019-	Jacksonville	.282	48	181	21	51	8	2	1	7	1	0	2	13	0	32	7	1	0	.337	.365	1
	MIAMI	.191	54	147	10	28	3	0	0	7	3	0	0	6	1	39	3	2	0	.222	.211	4
2018-	New Orleans	.260	86	346	48	90	12	5	2	17	5	2	1	13	0	73	14	5	1	.287	.341	4
	Springfield	.269	81	327	32	88	18	3	1	35	2	2	2	20	0	59	17	5	1	.313	.352	3
	ST. LOUIS	.317	22	60	10	19	0	0	0	5	0	0	0	4	0	14	2	2	0	.359	.317	3
2017—	Palm Beach	.272	20	81	16	22	3	4	0	9	0	0	1	7	0	15	3	5	2	.337	.407	1
2016-	Peoria	.307	122	524	78	161	29	4	3	60	7	6	3	22	0	97	31	17	5	.335	.395	11
	Johnson City	.315	53	216	38	68	8	0	3	15	2	1	1	19	0	42	15	2	1	.371	.394	3
2015—	Peoria	.191	51	178	19	34	1	3	1	7	3	2	0	7	0	52	4	5	1	.219	.247	1
2014-	Cardinals (GCL	.386★	52	202	42★	78★	12	3	2	30	2	1	2	16	2	30	13	3	2	.4347	.505	3
2013-	Cardinals (DSL)	.269	63	212	44	57	6	3	1	21	3	4	4	29	0	33	15	7	1	.361	.340	4
Year	Club	AVG	G	AB	R	н	2B	3B	HR	RBI	SH	SF	HBP	BB	IBB	SO	SB	CS	GDP	OBP	SLG	E

★ led or tied for league lead

Disabling Injuries: 2020 — Right hamstring strain; disabled Aug. 26 (retro to Aug. 24) - Sept. 24

2021 SEASON

- Spent entire season with Marlins and totaled career high 123 games...Had 43 GS (35 CF, 6 LF, 2 RF), going 34/141 (.241) with nine runs, five doubles, four RBI and 11 walks in those contests.
- ◆ Led Miami with 41 plate appearances as a pinch hitter.

CAREER HIGHLIGHTS

- Made Major League debut with Cardinals, May 7, 2017 at Atlanta and recorded first career hit with a single off of R.A. Dickey.
- Hit safely in first nine MLB games, establishing new Cardinals record, surpassing Homer Smoot's mark of eight in 1902...Also, joined Joe Cunningham (1954) as only Cardinals' with 5+ hits and 5+ runs in first three MLB games.
- Appeared in five postseason games for Marlins in 2020, batting .273 (3/11) with one double and one RBI.
- 2016 Midwest League Mid-Season and Post-Season All-Star...Paced Cardinals Minor Leaguers in runs scored (78) and at-bats (524), ranked second in doubles (29), fourth in steals (31), fifth in total bases (207), eighth in RBI (60), 10th in average (.307) and tied for 10th in triples (4).
- 2015 Appalachian League Post-Season All-Star and 2014 Gulf Coast League Post-Season All-Star.
- Was the 2014 Gulf Coast League Most Valuable Player...Won GCL batting title and also led GCL in hits (78), onbase percentage (.434), runs (42), and total bases (102).
- Named Cardinals Minor League Player of the Year in 2014; youngest to win the award and first teenager to win since Brent Butler (Peoria, 1997).



POSTSEASON SUMMARY

 Made postseason debut with Marlins in 2020 Wild Card Series at Chicago (N.L.) as a defensive replacement in left field in Game 1...Played center field in all three games of the Division Series against Atlanta...Hit .250 (2/8) with a double, with both hits came in game one of the NLDS.

WILD CARD SERIES TOTALS

Year Club, Opp	AVG	G	AB	R	Н	2B	3B	HR	RBI	SH	SF	HBP	ВВ	IBB	SO	SB	CS (GDP	SLG	OBP	E
2020-MIA, CHC	.333	2	3	0	1	0	0	0	1	0	0	0	0	0	1	0	0	0	.333	.333	0

DIVISION SERIES TOTALS

Year	Club, Opp	AVG	G	AB	R	Н	2B	3B	HR	RBI	SH	SF	HBP	ВВ	IBB	SO	SB	CS (GDP	SLG	OBP	Е
2020-	- MIA ATI	250	3	8	1	2	1	0	0	0	0	0	0	0	0	3	0	0	0	375	250	1

CAREER TRANSACTIONS


- July 13, 2012...Signed by Cardinals as international free agent.
- Dec. 14, 2017...Traded by Cardinals with RHP Sandy Alcantara, LHP Daniel Castano and RHP Zac Gallen to Marlins for
- Jan. 12, 2022...Signed as minor league free agent with Angels.

PERSONAL/MISC

- Magneuris Sierra...First name is pronounced: Mag-NEW-rees...On Twitter: @Magneuri.
- Has annually played in Dominican Winter League for Toros del Este since the 2016-17 offseason.
- Married to Kewyn and they have a daughter, Maia.
- Outside of baseball, enjoys playing basketball and dominoes.







MAX STASSI



BORN: MARCH 15, 1991 BIRTHPLACE: WOODLAND, CA OPENING DAY AGE: 31 RESIDES: YUBA CITY, CA

MLB SERVICE: 5 YEARS, 49 DAYS

ACQUIRED: FROM HOUSTON FOR OF RAIDER UCETA AND OF RAINIER RIVAS,

JULY 31, 2019

SIGNED THRU: 2022; 3RD-YEAR ARB. ELIGIBLE; 3/3 OPTIONS USED

HEIGHT: 5-10 WEIGHT: 200 BATS: R THROWS: R

STASSI'S LIFETIME PLAYING RECORD

MINOR TOTALS	.248	653	2393	336	593	128	7	92	347	9	24	45	222	4	667	12	9	65	.423	.320	35
MAJOR TOTALS	.225	301	804	104	181	30	1	32	98	1	7	17	81	0	267	0	0	26	.384	.307	11
Salt Lake (1)	.308	4	13	1	4	2	0	0	2	0	0	0	2	0	5	0	0	0	.462	.400	0
2021— LAA	.241	87	282	45	68	11	1	13	35	0	1	8	28	0	101	0	0	8	.426	.326	4
2020— LAA	.278	31	90	12	25	2	0	7	20	0	3	1	11	0	21	0	0	5	.533	.352	1
LAA	.071	20	42	3	3	0	0	0	2	0	2	0	5	0	15	0	0	2	.071	.163	0
Corpus Christi	(1).375	2	8	1	3	1	0	1	2	0	0	0	0	0	3	0	0	0	.875	.375	0
Round Rock	(1) .375	2	8	1	3	1	0	1	3	0	0	0	1	0	2	0	1	0	.875	.444	1
2019— HOUSTON	.167	37	90	4	15	1	0	1	3	0	0	1	7	0	34	0	0	1	.211	.235	2
2018— HOUSTON	.226	88	221	28	50	13	0	8	27	0	0	6	23	0	74	0	0	6	.394	.316	2
Corpus Christi	(1).444	3	9	5	4	1	0	2	4	0	0	1	3	0	3	0	0	0	1.222	.615	0
HOUSTON	.226	88	221	28	50	13	0	8	27	0	0	6	23	0	74	0	0	6	.394	.316	1
2017— Fresno	.266	73	241	54	64	14	0	12	33	0	0	8	38	0	67	1	1	5	.473	.383	3
HOUSTON	.077	9	13	1	1	0	0	0	0	0	0	0	0	0	5	0	0	0	.077	.077	0
2016— Fresno	.230	69	243	21	56	12	1	7	32	1	0	2	20	0	65	1	0	7	.374	.294	1
HOUSTON	.400	11	15	4	6	0	0	1	2	1	0	0	1	0	5	0	0	1	.600	.438	0
2015 — Fresno	.211	84	294	37	62	8	2	13	43	2	3	3	26	1	93	1	1	4	.384	.279	2
HOUSTON	.350	7	20	2	7	2	0	0	4	0	0	0	0	0	6	0	0	0	.450	.350	1
2014— Oklahoma Ci		101	392	49	97	20	2	9	45	3	2	6	22	1	103	1	0	14	.378	.296	3
HOUSTON	.286	3	7	0	2	0	0	0	1	0	0	1	0	0	2	0	0	1	.286	.375	0
2013 — Corpus Chris		76	289	40	80	20	1	17	60	2	5	8	19	1	68	1	1	11	.529	.333	6
2012 Stockton	.268	84	314	48	84	18	0	15	45	0	11	8	27	0	83	3	1	5	.468	.331	5
2011 — Stockton	.231	31	121	22	28	6	0	2	19	0	0	2	16	0	22	1	1	4	.331	.331	14
2010— Kane County		110	411	54	94	21	1	13	51	1	3	5	45	1	141	3	3	12	.380	.310	14
Vancouver	.286	13	49	3	14	4	0	0	8	0	0	2	2	0	11	0	0	3	.340	.367	0
Year Club 2009— Athletics (AZ	AVG L) .000	<u>G</u> 1	AB 1	0	0	0	0	0	0	0	0	0	1	0	1	0	0	0	.000	.500	0

(1) rehab assignment

Disabling Injuries: 2021 — Left thumb sprain; disabled April 13 - 28

Concussion; disabled May 6 (retro to May 5) - June 1

2020 — Right quad strain and knee bruise; disabled Aug. 21 - Sept. 6

2019 - Left knee soreness; disabled May 26 - June 21

2017 - Left hand inflammation; disabled Aug. 25 - Nov. 2

2021 SEASON

- In third season with the Angels, established new career highs in hits, home runs, triples, RBI, runs scored and walks...Appeared in 87 games, one shy of matching a career high (88 in 2018)...13 home runs were the most by an Angels catcher since Martin Maldonado's 14 in 2017...Was the first Halo catcher to log 13+ HR and 25+ walks in a season since Mike Napoli in 2009.
- ◆ According to FanGraphs.com, led the Majors with a 12.0 frame rate, 2.3 better than any other backstop in the Majors (min. 500 innings)...10 defensive runs saved (DRS) ranked second on the club trailing only David Fletcher (13 DRS) while his 17.1 defensive rating was tops on the team (Luis Rengifo's 3.6 at second base ranked second on the Club)...10 DRS were tied for fourth in the Majors by a catcher (min. 500 innings).
- Hit .296 with six home runs and 16 RBI prior to the All-Star Break...Became the third Angels catcher to hit .295 prior to the Midsummer Classic (min. 100 PA), joining Don Slaught (1996) and Bengie Molina (2000 & 2005).



CARFFR SUMMARY

◆ Entering 10th big league season, all as a member of the A.L. West (2013-18 with the Astros and 2018-22 with the Angels)...According to FanGraphs.com, since the start of the 2018 season, his 38.6 framing rate is the second best by a catcher in the Majors, trailing only Austin Hedges (39.1), while his 48.8 Defensive Rating ranks fifth and 24 DRS are tied for fifth...For up to date list, click HERE...Made big league debut with Houston Aug. 20, 2013 vs. Texas, going 2-for-3... Started the game as the designated hitter...Singled in second career at-bat off Jason Frasor.

MAJOR LEAGUE SUMMARY

2020

- Despite shortened season, posted second most hits, home runs and RBI of career...Set new career highs in batting average, on-base percentage, slugging and OPS (min. 25 AB) during his second season with the Angels...Slugged .659 vs. left-handed pitching.
- ◆ Logged a career-high 1.2 bWAR, good for sixth on the team...Posted two DRS, tied for second on the Club and were tied for seventh by a big league catcher (min. 200 innings)
- Went 4-for-4 with two home runs, two runs scored and three RBI Sept. 22nd at Petco Park...Marked first career multi-home run game...Fourth Angels catcher to have at least four hits and two homers in a game ioining Lance Parrish in 1990, Andy Allanson in 1995 and Bengie Molina in 2000.

- Started season with Astros and played two stints in Houston...Played two games with both Triple-A Round Rock and Double-A Corpus Christi.
- ◆ During brief stint in the minors batted to a .375 (6/16) average with two doubles, two home runs, five RBI and a 1.287 OPS.
- ◆ Ranked third in league in strike rate (53.3%) and tied for 11th in runs from extra strikes (6) per Baseball Savant.
- Traded to Angels for OF Rainier Rivas and OF Raider Uteca... Played 20 games for Angels to close out season.
- Underwent right hip surgery at the end of the season.

2018

- Was named Astros Rookie of the Year by the Houston chapter of the BBWAA.
- Ranked second in league in runs from extra strikes (10) and third in strike rate (51.8%), per Baseball Savant... Made only two errors at catcher in 82 games for a .997 fielding percentage.
- Hit .340 (16/47) with four home runs, 20 RBI and 1.116 OPS with RISP...Hit to a .340 (17/50) in the month of May with nine runs, three home runs, 10 RBI, 32 TB and a 1.017 OPS.

2017

- Opened season with Triple-A Fresno...Posted a .266 (64/241) BA with 54 runs, 14 doubles, 12 home runs, 33 RBI and 114 TB.
- Went 2-for-4 with a homer and two RBI in his first Major League game of the season.
- Spent three games with Double-A Corpus Christi on a rehab assignment...Batted to a .444 (4/9) average with two home runs, four RBI and a 1.838 OPS.

2016

- Played majority of the year with Fresno...Batted .230 (56/243) with 12 doubles, seven home runs, 32 RBI and 20 walks.
- ◆ Had three stints in the Majors and played in nine total games.

2015

- Played 83 games with Fresno to start the season...Had 13 home runs and 43 RBI with the Grizzlies.
- ◆ Made nine appearances for the Astros and batted .400 (6/15) with two RBI and a 1.038 OPS.
- Hit his first career home run on Sept. 19 vs. Oakland.
- Held a .290 (20/69) BA in the month of August with 13 runs, five extra base hits and 16 RBI.

2014

- Entered season ranked as Astros No. 19 prospect.
- Made first Major League start at catcher on Sept. 10 at Seattle...Was also RHP Nick Tropeano's ML debut.
- Recorded a hit in five of his seven games with Astros...Batted .350 (7/20) with two doubles, four RBI with a .800 OPS.
- Played majority of the season with Triple-A Oklahoma City batting .247 (97/392) with 20 doubles, nine home runs, 45 RBI and 22 walks...Was named PCL Midseason All-Star.





2013

- Played majority of the season with Double-A Corpus Christi...Batted .277 (80/289) with 40 runs, 20 doubles, 17 home runs 60 RBI and a .863 OPS.
- Named TOPPS Texas League Player of the Month and Hooks Player of the Month for July...Batted .333 (29/87) over the
 course of the month with 17 runs, 11 home runs, 24 RBI and a 1.185 OPS.
- ◆ Made ML debut on Aug. 20 at Texas...Started at DH and went 2-for-3.
- ◆ Was named Player of the Week for Texas League twice (July 22 & Aug. 5)...Named MiLB Organization All-Star.

NOTABLE MINOR LEAGUE AWARDS AND HONORS

- ◆ 2017 Pacific Coast League Mid-Season All-Star
- ◆ 2014 Pacific Coast League Mid-Season All-Star
- 2013 MiLB.com Organization All-Star... Texas League Player of the Week (July 22 & Aug. 5)... Texas League Post-Season All-Star
- 2012 MiLB.com Organization All-Star... California League Player of the Week (July 23)
- ◆ 2010 Midwest League Mid-Season All-Star

CAREER TRANSACTIONS

- ◆ June 10, 2009...Selected by A's in fourth round of 2009 First-Year Player Draft (signed Aug. 17, 2009).
- Feb. 4, 2013...Traded by A's to Astros with INF Chris Carter and RHP Brad Peacock for INF Jed Lowrie and RHP Fernando Rodriguez.
- ◆ July 31, 2019...Traded by Astros to Angels for OF Raider Uceta and OF Rainier Rivas.

PERSONAL/MISC

- ◆ Max Robert Stassi... On Twitter @MaxStassi10.
- During the 2020 offseason, along with teammate Ty Buttrey, held a Zoom call along to lift the spirits of patients at the Children's Hospital of Orange County (CHOC).
- Selected by the Oakland A's in the fourth round of the 2009 draft...Signed by Jermaine Clark.
- Son of Jim Stassi who spent two seasons in the Giants orginization (1982-83), brother of Brock Stassi, who last played 2019 season in Giants organization, was drafted in the 33rd round by the Phillies in 2011...Is the great-nephew of Myril Hoag who played 13 seasons in Majors...Grandfather played for the Hollywood Stars in the 1940's while his great grandfather, Sam Stassi, played for the San Francisco Seals.
- ◆ Played with Team USA in 2006, winning gold in the Pan American Games, held in Barquisimeto, Venezuela.
- ♦ Along with his brother, Brock, held six charity events titled "Homers for the Hungry" which raised more than \$100,000 for local food banks.
- Attended Yuba City High School and graduated in 2009...Batted .538 his senior year with 38 RBI and was named Tri-County Conference Co-Player of the Year...Finished high school with an overall .513 BA...Had committed to play UCLA before being drafted in the fourth round of the 2009 draft.
- Baseball America ranked him as the Best Pure Hitter and Best Strike-Zone Judgement in his high school class.

MISCELLANEOUS STATS

CAREER MULTIPLE HOME RUN GAMES (1)

TWO-HR GAMES (1)

Sept. 22, 2020 at SD

CARFER FIFI DING

POS	PCT	G	PO	Α	E	TC	DP	PB
P		1	0	0	0	0	0	
С	.995	281	2131	99	11	2241	9	23
1B	1.000	4	8	0	0	8	0	

SEASON GAME AVG .278 — 2020 H 4 — 9/22/20 at SD H 68 — 2021 HR 2 — 9/22/20 at SD R 45 — 2021 R 3 — 2 times; last, 6/7/21 vs. KC BB 28 — 2021 BB 2 — 5 times; last, 9/25/21 vs. CWS 2B 13 — 2018 2B 2 — 5/7/18a at OAK HR 13 — 2021 RBI 3 — 11 times; last, 9/24/21 vs. SEA RBI 35 — 2018 Hit Streak 9 — July 25 - Aug. 5, 2021	





MICHAEL STEFANIC

BORN: FEB. 24, 1996 **BIRTHPLACE: BOISE. ID** ACQUIRED: SIGNED AS NON-DRAFTED FREE AGENT, JULY 19, 2018

OPENING DAY AGE: 26 RESIDES: TEMPE. AZ

SIGNED THRU: 2022: UNDER CLUB CONTROL: 0/3 OPTIONS USED

HEIGHT: 5-10 WEIGHT: 180 BATS: R THROWS: R

NON-ROSTER INVITEE

STEFANIC'S LIFETIME PLAYING RECORD

Year Clu	ub	AVG	G	AB	R	Н	2B	3B	HR	RBI	SH	SF	HBP	BB	IBB	SO	SB	CS	GDP	SLG	OBP	E
2018— An	ngels (AZL)	.393	9	28	2	11	0	1	0	4	1	0	0	4	0	2	0	0	0	.464	.469	2
Or	rem	.222	5	9	1	2	0	0	0	1	0	0	1	0	0	3	0	1	0	.222	.300	0
2019— Bu	ırlington	.333	22	72	5	24	5	1	0	10	0	0	2	6	0	8	2	2	4	.431	.400	2
Inl	land Empire	.270	80	304	44	82	13	1	3	37	0	1	13	24	1	39	7	3	14	.349	.348	9
2020-						D	ID NO	T PLAY	- No	Minor	Leagu	ie Sei	ason									
2021— Ro	cket City	.345	21	87	11	30	5	0	1	9	0	0	2	7	1	15	0	2	2	.437	.406	1
Sa	lt Lake	.334	104	404	67	135	21	0	16	54	0	2	7	45	1	62	6	3	12	.505	.408	10
MINOR TO	OTALS	.314	241	904	130	284	44	3	20	115	1	3	25	86	3	129	15	11	32	.436	.388	24

2021 SEASON

- Began season with Double-A Rocket City and was the starting second baseman in the inaugural game in Trash Pandas history.
- Batted .345 (30/87) in 21 games for Rocket City before being promoted to Triple-A Salt Lake, May 29.
- Finished second in Triple-A West with a .334 batting average, .408 on-base percentage and 135 total hits after joining the Bees...Also ranked fifth in Triple-A West with 204 total bases and sixth with a .913 OPS.
- Registered a Club-best 15 game hit streak from July 10-25, batting .411 (23/56) in that span.
- Overall, led all Angels minor leaguers in batting average (.336) and hits (165), ranked second in organization in total bases (242) and runs (78), third in OBP (.408) and OPS (.901), fourth in slugging (.493) and doubles (26), fifth in walks (52), sixth in home runs (17) and extra-base hits (43) and seventh in RBI (63).

CAREER HIGHLIGHTS

- Enters 2022 ranked by Baseball America as #22 prospect in Angels organization... Also named by the publication as Best Hitter for Average in Angels system.
- 2021 MiLB.com Organization All-Star.
- Selected as 2021 Triple-A West All-Star at second base.

CAREER TRANSACTIONS

◆ July 19, 2018...Signed by Angels as non-drafted free agent.

PERSONAL/MISC

- Michael Stefanic.
- 2022 marks first season as a non-roster invitee to Major League Spring Training.
- Graduate of Timberline HS (Boise, ID).
- Played collegiately at Westmont College (Santa Barbara, CA)...Named to both the All-GSAC Team and GSAC Gold Glove Team for all four college seasons, becoming the first Westmont baseball player to earn either award all four years...Named to the NAIA Gold Glove Team, just the third Warrior to earn the honor...Received NAIA All-American Honorable Mention recognition as a second baseman.
- Finished college career first in Westmont history in career at-bats (757), runs scored (157), hits (275), doubles (50), total bases (357), and hit by pitch (37).
- Majored in Economics and Business at Westmont.









JOSÉ SUAREZ

#54

BORN: JAN. 3, 1998 OPENING DAY AGE: 24
BIRTHPLACE: NAGUANAGUA, RESIDES: SAN DIEGO, VZ

VZ

MLB SERVICE: 1 YEAR, 120 DAYS

ACQUIRED: SIGNED AS INTERNATIONAL FREE AGENT, JULY 3, 2014 SIGNED THRU: 2022; UNDER CLUB CONTROL; 3/4 OPTIONS USED

HEIGHT: 5-10 WEIGHT: 225 BATS: L THROWS: L

SUAREZ'S LIFETIME PITCHING RECORD

Year	Club	W-L	ERA	G	GS	CG	GF	SHO	SV	IP	Н	R	ER	HR	НВ	ВВ	IBB	SO	WP	ВК	BAA
2015-	- Angels (DSL)	2-2	2.13	11	11	0	0	0	0	55.0	43	18	13	0	3	8	0	34	3	0	.215
	Angels (AZL)	1-1	5.60	4	2	0	0	0	0	17.2	28	15	11	0	2	4	0	12	4	1	.364
2016-	- Angels (AZL)	1-3	5.36	11	5	0	0	0	0	40.1	48	31	24	1	1	13	0	46	1	2	.296
	Orem	0-1	0.00	1	1	0	0	0	0	4.1	6	5	0	0	0	1	0	7	0	0	.300
2017-	- Burlington	5-1	3.62	12	12	0	0	0	0	54.2	49	25	22	7	2	18	0	71	1	1	.243
	Angels (AZL)	1-0	1.93	3	3	0	0	0	0	14.0	10	3	3	1	0	4	0	19	0	0	.208
2018-	- Inland Empire	0-1	2.00	2	2	0	0	0	0	9.0	6	4	2	0	3	1	0	18	1	0	.182
	Mobile	2-1	3.03	7	7	0	0	0	0	29.2	34	11	10	0	1	8	0	51	4	0	.286
	Salt Lake	1-4	4.48	17	17	0	0	0	0	78.1	81	43	39	5	3	35	1	73	5	5	.268
2019-	– Salt Lake	2-1	3.62	7	6	0	0	0	0	32.1	24	15	13	3	2	17	0	31	3	1	.202
	LAA	2-6	7.11	19	15	0	0	0	0	81.0	100	67	64	23	10	33	1	72	5	1	.304
2020-	- LAA	0-2	38.57	2	2	0	0	0	0	2.1	10	10	10	1	1	5	0	2	1	0	.588
2021-	- LAA	8-8	3.75	23	14	1	2	0	0	98.1	85	45	41	11	4	36	1	85	4	1	.230
	Salt Lake	0-0	1.50	2	2	0	0	0	0	6.0	8	4	1	0	0	1	0	4	0	1	.308
MAJO	R TOTALS	10-16	5.70	44	31	1	2	0	0	181.2	195	122	115	35	15	74	2	159	10	2	.273
MINO	R TOTALS	15-15	3.64	77	68	0	0	0	0	341.1	337	174	138	17	17	110	1	366	22	11	.258

Disabling Injuries: 2020 — Disabled July 6 - Aug.. 10

2021 SEASON

- Set career bests in nearly every pitching category in third Major League season with Angels...Alternated first four appearances between Majors and Triple-A Salt Lake, before being recalled May 28 for remainder of season.
- ◆ Each of first nine appearances for Angels came from the bullpen, going 3-1 with a 1.98 ERA (27.1 IP 6 ER) and 26 strikeouts before joining rotation July 5...Finest relief outing was June 28 at Yankee Stadium, tossing 5.1 innings and allowing one run, while retiring 11 of his first 12 batters faced (one walk).
- ◆ Tossed first career complete game Sept. 4 vs. Texas (9 IP, 5 H, 1 ER, 0 BB, 8 SO)...Carried shutout into 9th inning; only run allowed came on RBI groundout for second out of 9th inning...Marked first career winning decision at Angel Stadium (13th start)...Had not pitched more than 5.2 innings prior to this start.
- Ranked second among Major League left-handers with a .202 (56/277) opponent batting average against right-handed hitters (min. 200 AB).
- Held opponents to a .145 (19/131) average against his changeup.
- Was Angels starting pitcher in the Little League Classic vs. Cleveland, Aug. 22 in Williamsport, PA.
- ♦ Won three of his five September starts, while pitching to a 2.97 ERA (30.1 IP 10 ER) for the month.

MAJOR I FAGUE SUMMARY

2020

- Made two starts for Angels in second Major League season...Opened year on injured list before being reinstated and
 optioned to Alternate Training Site, Aug. 10.
- Was recalled from Alternate Training Site and made season debut Aug. 20 at San Francisco...Also started Game 1 of doubleheader, Aug. 25 at Houston before being optioned following the game...Remained in Long Beach for remainder of season.



2019

- Made first five appearances of season with Triple-A Salt Lake before making Major League debut with Angels June 2 at Seattle (W; 5.2 IP, 5 H, 3 ER, 3 BB, 4 SO).
- Totaled 19 appearances (15 starts) across five stints with Angels...Became fifth left-hander to make 10 starts for Angels before turning 22, joining: Frank Tanana (54), Marcelino Lopez (32), Jim Abbott (27) and Rudy May (19).
- At 21 years, 150 days during his debut, became youngest pitcher to appear for Angels since Tyler Chatwood in 2011 and youngest player since Mike Trout (21 years, 57 days) in 2012.
- Held opponents to a .254 (35/138) average against his changeup and has recorded 43 of his 73 strikeouts with the pitch.
- Left-handed batters registered a .202 (17/84) batting average against, compared with a .339 (83/245) average vs. right-
- ◆ Earned both wins on season in day games...Was 2-2 with a 5.09 ERA (35.1 IP 20 ER) in day games compared with a 0-4 record and 8.67 ERA (45.2 IP - 44 ER) at night.
- Selected to Angels 40-man roster, Nov. 20, 2018.

NOTABLE MINOR LEAGUE AWARDS AND HONORS

- 2018 Angels MiLB.com Organizational All-Star... Angels Minor League Pitcher of the Month (April).
- ◆ 2017 Angels MiLB.com Organizational All-Star.

CAREER TRANSACTIONS

◆ July 3, 2014...Signed by Angels as international free agent.

PERSONAL/MISC

- José Rances Suarez (SWAR-ez) Quintero...On Twitter: @rances suarez.
- Become seventh Venezuelan pitcher to start for Angels, following Kelvim Escobar, Urbano Lugo, Jhoulys Chacin, Anthony Ortega, Luis Sanchez and Yusmeiro Petit.
- Entered 2019 ranked by Baseball America as #4 prospect in Angels organization...At conclusion of 2018 season was ranked by MLB.com as #8 prospect (#2 among pitchers) in Angels system.
- Ranked second in all of Minor League Baseball having struck out 42% of all batters faced in 2018.
- Named by Baseball America as having best changeup in Angels system following 2017 and 2018 seasons.
- Originally signed by Angels scouts Carlos Ramirez, Mauro Zerpa and Lebi Ochoa.

MAJOR LEAGUE HITTING TOTALS

	AVG	AB	R	Н	2B	3B	HR	RBI	SH	SF	HBP	BB	IBB	SO	SB	CS	GDP	SLG	OBP
CAREER	.000	3	0	0	0	0	0	0	0	0	0	0	0	2	0	0	0	.000	.000

CARFFR FIFI DING

POS	PCT	G	PO	Α	E	TC	DP
P	.897	44	10	16	3	29	0

SUAREZ'S CAREER HIGHS

	SEASON		GAME	
Wins	8 — 2021	SO	8 — 9/4/21 vs. TEX	
Losses	8 — 2021	IP	9.0 — 9/4/21 vs. TEX	
ERA	3.75 - 2021	R	8 — 7/27/21 vs. COL	
IP	98.1 — 2021	ER	6 — 3 times; last, 9/17/19 at NYY	
SO	85 — 2021	BB	4 — Twice; last, 7/5/21 vs. BOS	
		н	10 — 8/6/19 at CIN	







KURT SUZUKI

#24

BORN: OCT. 4, 1983 BIRTHPLACE: WAILUKU, HI **OPENING DAY AGE:** 38 **RESIDES:** REDONDO BEACH, CA

MLB SERVICE: 14 YEARS, 113 DAYS

ACQUIRED: SIGNED AS A MAJOR LEAGUE FREE AGENT JAN. 15, 2021 **SIGNED THRU:** 2022; SIGNED ONE-YEAR CONTRACT, MAR. 13, 2022

HEIGHT: 5-11 WEIGHT: 210 BATS: R THROWS: R

SUZUKI'S LIFETIME PLAYING RECORD

Year Club	AVG	G	AB	R	Н	2B	3B	HR	RBI	SH	SF	HP	ВВ	IBB	SO	SB	CS	GDP	SLG	OBP	E
2004—Vancouver	.297	46	175	27	52	10	3	3	31	3	3	12	18	0	26	0	1	3	.440	.394	0
2005—Stockton	.277	114	441	85	122	26	5	12	65	2	5	12	63	0	61	5	3	16	.440	.378	15
2006—Midland	.285	99	376	64	107	26	1	7	55	0	1	9	58	1	50	5	3	15	.415	.392	2
2007—Sacramento	.280	55	211	32	59	9	0	3	27	1	3	4	21	1	41	0	0	10	.365	.351	3
OAKLAND	.249	68	213	27	53	13	0	7	39	3	5	3	24	0	39	0	0	4	.408	.327	2
2008—OAKLAND	.279	148	530	54	148	25	1	7	42	2	1	11	44	2	69	2	3	20	.370	.346	6
2009—OAKLAND	.274	147	570	74	156	37	1	15	88	1	7	8	28	0	59	8	2	14	.421	.313	5
2010—OAKLAND	.242	131	495	55	120	18	2	13	71	0	4	12	33	3	49	3	2	22	.366	.303	8
Sacramento (1	.375	3	8	4	3	2	0	1	5	0	0	0	2	0	1	0	0	1	1.000	.500	0
2011—OAKLAND	.237	134	460	54	109	26	0	14	44	3	7	7	38	1	64	2	2	14	.385	.301	7
2012—OAKLAND	.218	75	262	19	57	15	0	1	18	2	2	3	9	0	53	1	0	3	.286	.250	2
WASHINGTO	N .267	43	146	17	39	5	0	5	25	2	3	2	11	3	20	1	0	2	.404	.321	3
2013—WASHINGTO	N .222	79	252	19	56	11	1	3	25	2	4	3	20	6	32	2	0	2	.310	.283	5
OAKLAND	.303	15	33	6	10	2	0	2	7	0	0	0	2	0	3	0	0	0	.545	.343	1
2014-MINNESOTA	.288	131	452	37	130	34	0	3	61	1	7	9	34	0	46	0	1	9	.383	.345	4
2015—MINNESOTA	.240	131	433	36	104	17	0	5	50	6	4	7	29	4	59	0	0	14	.314	.296	3
2016—MINNESOTA	.258	106	345	34	89	24	1	8	49	1	4	5	18	0	48	0	0	9	.403	.301	5
2017—ATLANTA	.283	81	276	38	78	13	0	19	50	1	2	13	17	2	39	0	0	5	.536	.351	3
2018—ATLANTA	.271	105	347	45	94	24	0	12	50	0	6	13	22	0	43	0	0	6	.444	.332	5
2019—WASHINGTO	N .264	85	280	37	74	11	0	17	63	0	3	6	20	1	36	0	1	10	.486	.324	3
2020—WASHINGTO	N .270	33	111	15	30	8	0	2	17	0	3	4	11	0	19	1	0	4	.396	.349	0
2021—LAA	.224	72	219	17	49	8	0	6	16	2	3	11	12	0	44	0	0	7	.342	.294	10
MAJOR TOTALS	.257	1584	5424	584	1396	291	6	139	715	26	65	117	372	22	722	20	11	145	.390	.315	72
A.L. TOTALS	.255	1158		413	1025	219	5	81	485	21	44		271	10	533	16	10	116	.373	.312	53
N.L. TOTALS	.263	426	1412	171	371	72	1	58	230	5	21		101	12	189	4	1	29	.438	.326	19
MINOR TOTALS	.283	317	1211	212	343	73	9	26	183	6	12	37	162	2	179	10	7	45	.423	.381	20

(1) rehab assignment

Disabling Injuries: 2010 — Intercostal strain; disabled April 30 (retro to April 24) - May 16

2021 SEASON

- Appeared in 72 games for Angels, as part of catching tandem with Max Stassi.
- Finished year with hits in 19 of his final 31 games with a plate appearance.
- Registered a six-game hit streak from Sept. 15-29 and batted .364 (8/22) with three extra-base hits in that span.

CAREER SUMMARY

- Member of Nationals 2019 World Series Championship team.
- Selected to 2014 American League All-Star team.
- Two-time finalist for MLBPAA Heart and Hustle Award (2010 & 2011; nominated by Oakland).
- Is one of three players all-time to appear in over 1500 career games, appearing exclusively as a catcher, DH or pinch-hitter/runner (also, Jason Varitek and A.j. Pierzynski).

HAWAIIAN HALOS

Seven Hawaiian players have appeared in regular season games for the Angels:

Player	Hometown	Year(s)
Fred Kuhaulua	Honolulu	1977
Keith Luuloa	Honolulu	2000
Jerome Williams	Honolulu	2011-13
Shane Victorino	Wailuku	2015
Kirby Yates	Lihue	2017
Kean Wong	Hilo	2019, 2021
Kurt Suzuki	Wailuku	2021-



- Ranks second among active catchers (behind Yadier Molina) in career runs (584), hits (1396) and RBI (715).
- Is the only Hawaiian-born players to homer in a World Series game and is one of four Hawaiians to homer in a postseason game (also Benny Agbayani, Shane Victorino and Kolten Wong).
- Made Major League debut with Oakland, June 12, 2007 at Houston.

MAJOR I FAGUE SUMMARY

2020

- Appeared in 33 games for Nationals, as part of catching platoon with Yan Gomes.
- Reached base safely in a career-high 18 straight games, Aug. 7-Sept. 8...Recorded a career-high 12 game hitting streak, Aug. 8-Sept. 2.
- Ranked among N.L. catchers (min. 125 PA) in average (3rd, .270), on-base percentage (4th, .349), slugging percentage (5th, .396), and OPS (5th, .745).
- Hit .345 (10-for-29) vs. left-handed pitchers.

- In return to Nationals, ranked among National League catchers in RBI (5th, 63) and home runs (6th, 17)...Ranked tied for second in MLB in two outs w/RISP AVG (.417).
- Capped dramatic six-run, ninth inning comeback win, Sept. 3 vs. Mets with walk-off homer off Edwin Díaz...Hit gametying pinch hit homer. May 4 at Philadelphia.
- His 63 RBI were his most since 2010 (71).
- Hit safely in 47 of 70 starts...Was 23-for-67 (.343) with four doubles, four homers, 20 RBI against left-handers.
- Posted a .515 slugging percentage (7 2B, 11 HR) before the All-Star break.

2018

- During second season with Braves, recorded a 3.80 catcher ERA, which was sixth-best mark in National League.
- Finished the season going 30-for-91 (.330) with seven doubles, four homers, 14 RBI, four walks and 13 runs scored in 30 games from Aug. 9 through the end of the season.

2017

- In first season with Braves, clubbed a career-high 19 home runs in 81 games...Also posted a career-best .351 on-base percentage and his second-highest slugging percentage (.536).
- Started 71 games at catcher and committed just three errors in 598 total chances for a .995 fielding percentage... Among qualifying catchers, his .995 fielding percentage would have ranked tied for sixth in Majors.
- From July 1 through the end of season, homered once every 10.87 at-bats; sixth-best rate in Majors over that span.

2016

- Played third season with Twins, tied for sixth in American League with 99 games started at catcher...
- Served as Minnesota's Opening Day catcher, marking his eighth career Opening Day start.
- Recorded his 1,000th career hit May 22 vs. Toronto (off Marcus Stroman).
- Tallied 500th career RBI, July 8 at Texas.

2015

- Made seventh career Opening Day start for Twins.
- Played in 1,000th career game, May 14 at Detroit.
- His 130 games caught ranked second in American League, trailing Salvador Perez (139) and third in baseball, trailing Perez and Yadier Molina (134).

2014

- In first season with Twins, earned his first career All-Star appearance while hitting a career-best .288 with 34 doubles, three homers, 61 RBI, 32 walks and 37 runs scored in 131 games.
- Received Bob Allison Award for Twins best leadership voted on by the Twin Cities Chapter of the BBWAA.
- ◆ Among A.L. catchers, ranked first in batting average, on-base percentage and doubles, fourth in hits, tied for fourth in walks, fifth in RBI, and tied for fifth in games.
- Prior to All-Star break, led A.L. catchers in doubles (18) and batting average (.309), ranked second in hits (86), tied for second in RBI (37) and tied for fourth in walks (23).
- Caught ninth inning of the All-Star game, helping teammate Glen Perkins earn the save.

2013

- Started year with Nationals but was traded to Athletics, Aug. 23 in exchange for RHP Dakota Bacus..
- ♦ Hit .303 (10-for-33) with two home runs and seven RBI in 15 games for the A's.

2012

- Was Athletics Opening Day catcher before he was acquired by Nationals Aug. 3 in exchange for catcher David
- At time of trade, led qualified A.L. catchers in fielding percentage (.996), opponents caught stealing (23) and caughtstealing percentage (38.3%).
- Combined to hit .235 with 20 doubles, six home runs and 43 RBI in 75 games with the A's and 43 with Washington.





2011

- ◆ Made fourth straight Opening Day start at catcher for Athletics.
- Clubbed double-digit home runs for the third straight year.
- Hit 12 of 14 home runs off right-handed pitching... Thirteen of his 14 home runs were solo shots.
- Made 127 starts at catcher, ranking third in A.L.

2010

- With Athletics, made his third straight Opening Day start at catcher.
- Tied for team lead in RBI and tied for second in home runs...Marked second consecutive season he led Club in RBI.
- A's pitchers posted a 3.27 ERA with him behind the plate, the lowest mark in A.L.

2009

- In third season with Athletics, set career bests in runs, hits, at-bats, doubles, RBI and home runs.
- Led A.L. catchers in games started (132) for second consecutive season...Also led in innings (1173.1), putouts (923) and total chances (996), and tied for lead in games.
- Struck out 59 times for an average of 10.41 plate appearances-per-strikeout, sixth best ratio in A.L.

2008

- Spent first full season in Majors with Athletics...Led A.L. catchers in games, games started (136), innings caught (1215), total chances (986) and putouts (927).
- ◆ Led A's in batting average, hits, HBP and multi-hit games (36), and tied for first in games.
- Tied for seventh in A.L. in HBP...Tied for A.L. lead in pinch-hit home runs (two) and tied for fifth in pinch-hits (five). 2007
- Made Major League debut with Athletics June 12 at Houston, grounding out as a pinch hitter in his first at-bat.
- Recorded first MLB hit, June 14 at Houston, a pinch-hit single off Brian Moehler.
- ◆ Hit first career home run, June 19 vs. Cincinnati (off Todd Coffey).
- Caught Shane Komine, July 17 vs. Texas, becoming first Hawaiian-born battery in Major League history.

POSTSEASON SUMMARY

- ◆ Has made appearances in three different postseasons including the Nationals 2019 World Series title run.
- ◆ Made postseason debut in 2012 with Nationals, starting all five games in Washington's NLDS loss to St. Louis.
- ◆ In 2018 with Braves, appeared in four games of NLDS vs. Dodgers, starting Games 2 & 3.
- ◆ In 2019 with Nationals, appeared in 10 games en route to Washington's World Series championsip...Hit first career postseason home run in Game 2 of World Series vs. Houston (off Josh James); was a solo shot in seventh inning to put Nationals ahead, 3-2.

WILD CARD GAME TOTALS

rear	Club, Opp	AVG	G	AB	ĸ	н	ZB	38	HK	KBI	SH	31	HBP	BB	IBB	30	28	CS (אטנ	SLG	OBP	E
2019-	- WAS, MIL	.000	1	3	0	0	0	0	0	0	0	0	0	0	0	0	0	0	0	.000	.000	0
													_									

DIVISION SERIES TOTALS

Year	Club, Opp	AVG	G	AB	R	Н	2B	3B	HR	RBI	SH	SF	HBP	BB	IBB	SO	SB	CS (GDP	SLG	OBP	E
2012-	- WAS, STL	.235	5	17	0	4	0	0	0	2	0	0	0	2	0	4	0	0	0	.235	.316	0
2018-	- ATL, LAD	.250	4	8	0	2	0	0	0	2	0	0	0	0	0	1	0	0	0	.250	.250	0
2019-	-WAS, LAD	.000	4	9	0	0	0	0	0	0	0	0	1	3	0	3	0	0	3	.000	.308	0
Totals		.176	13	34	0	6	0	0	0	4	0	0	1	5	0	8	0	0	3	.176	.300	0

CHAMPIONSHIP SERIES TOTALS

Year Club, Opp	AVG	G	AB	R	Н	2B	3B	HR	RBI	SH	SF	HBP	ВВ	IBB	SO	SB	CS (GDP	SLG	OBP	E
2019— WAS, STL	.125	2	8	0	1	0	0	0	0	0	0	0	0	0	5	0	0	0	.125	.125	0

WORLD SERIES TOTALS

Year Club, Opp AVG G AB R H 2B 3B HR RBI SH SF HBP BB IBB SO SB CS GDP SLG OBP E 2019—WAS, HOU .200 3 10 2 2 0 0 1 1 0 0 0 1 0 3 0 0 0.500 .273 1

NOTABLE MINOR LEAGUE AWARDS AND HONORS

 2006 Texas League Mid-Season All-Star...Futures Game Selection...Texas League Post-Season All-Star...Baseball America Double-A All-Star.

CARFFR TRANSACTIONS

- ◆ June 7, 2004...Selected by Athletics in second round of 2004 First-Year Player Draft (signed July 16, 2004).
- Aug. 3, 2012...Traded by Athletics with cash considerations to Nationals for C David Freitas.
- ◆ Aug. 23, 2013...Traded by Nationals to Athletics for RHP Dakota Bacus.
- ◆ Jan. 3, 2014...Signed by Twins as a free agent.
- ◆ Jan. 30, 2017...Signed by Braves as a free agent.



- Nov. 20, 2018...Signed by Nationals as a free agent.
- ◆ Jan. 15, 2021...Signed by Angels as a free agent.
- Mar. 13, 2022...Signed by Angels as a free agent.

PERSONAL/MISC

- ◆ Kurt Kiyoshi Suzuki...On Twitter: @kurtsuzuki.
- Kurt and his wife, Renee, have a daughter Malia, and two sons, Kai and Elijah.
- Graduated from H.P. Baldwin HS (HI) in 2001.
- Attended Cal State Fullerton, where he won the Johnny Bench Award following 2004 season as the nation's top collegiate catcher...Led Fullerton to College World Series championship in 2004...His two-out RBI single in bottom of the seventh inning broke a 2-2 tie to lead Titans to a 3-2 win over Texas in the championship game.
- Played in Arizona Fall League following 2005 season.
- Hosted inaugural Kurt Suzuki Baseball Clinic in Maui in 2012 to raise awareness for the All PONO Sports Organization, which promotes healthy lifestyles and exercise for children in Hawaii, as well as teaching baseball fundamentals.
- Started Kurt Suzuki Family Foundation in 2011 to support scientific research of chronic illnesses—specifically kidney disease research—and encourage and promote healthy lifestyle choices.
- Is an ambassador for NephCure Foundation.
- Along with his wife, raised over \$61,000 for the Jon Wilhite Recovery Fund to help alleviate medical costs accrued by his friend and former Cal State Fullerton teammate who was injured in the tragic car accident that took the lives of Angels pitcher Nick Adenhart, Courtney Stewart and Henry Pearson in 2009.

MISCELLANEOUS STATS

CAREER MULTIPLE-HOME RUN GAMES (6)

TWO-HR GAMES (6)

Apr. 11, 2018 vs. ATL July 2, 2017 at OAK

Sept. 22, 2017 vs. PHI Aug. 17, 2011 vs. BAL

July 25, 2017 at ARI June 3, 2010 at BOS

CAREER GRAND SLAMS (2)

June 10, 2019 at CWS

Sept. 10, 2007 at SEA

CAREER WALK-OFF PLATE APPEARANCES (11)

Sept. 3, 2019 vs. NYM (3-run HR, 9th inn.) Aug. 1, 2015 vs. SEA (RBI single, 9th inn.) Apr. 7, 2010 vs. SEA (RBI double, 9th inn.) Aug. 28, 2008 vs. MIN (RBI double, 9th inn.) June 20, 2008 vs. FLA (RBI double, 11th inn.) Aug. 16, 2007 vs. CWS (3-run HR, 10th inn.)

Sept. 7, 2017 vs. MIA (RBI single, 9th inn.) May 18, 2010 vs. SEA (RBI single, 10th inn.) Aug. 22, 2009 vs. DET (RBI single, 9th inn.) Aug. 15, 2008 vs. CWS (2-run HR, 9th inn.) Sept. 30, 2007 vs. LAA (RBI single, 9th inn.)

ALL-STAR GAME RECORD

Year Club, Site	AVG	G	AB	R	Н	2B	3B	HR	RBI	SH	SF	HBP	BB	IBB	SO	SB	CS	GDP	SLG	OBP	Ε
2014—A.L., MIN		1	0	0	0	0	0	0	0	0	0	0	0	0	0	0	0	0			0

CAREER FIELDING

POS	PCT	G	PO	Α	E	TC	DP
С	.994	1427	9931	553	62	10546	56

SUZUKI'S CAREER HIGHS

	SEASON		GAME
AVG	.303 — 2013	Н	4 — 7 times; last, 8/17/19 vs. MIL
Н	156 — 2009	HR	2 — 6 times; last, 4/11/18 vs. WSH
R	74 — 2009	R	3 — 6 times; last, 4/19/18 vs. NYM
BB	44 — 2008	BB	3 — 3 times; last, 4/14/18 at CHC
2B	37 — 2009	2B	2 — 20 times; last, 8/17/19 vs. MIL
HR	19 — 2017	RBI	6 — 6/21/16 vs. PHI
RBI	88 — 2009	SB	2 — 6/10/09 at MIN
SB	8 — 2009	Hit Streak	12 — Aug. 8 - Sept. 2, 2020

OPENING DAY AGE: 29

RESIDES: MANSFIELD. TX





NOAH SYNDERGAARD #34

BORN: AUG. 29, 1992 BIRTHPLACE: MANSFIELD, TX

MLB SERVICE: 6 YEARS, 149 DAYS

ACQUIRED: SIGNED AS FREE AGENT, NOV. 16, 2021

SIGNED THRU: 2022; SIGNED ONE-YEAR CONTRACT, NOV. 16, 2021

HEIGHT: 6-6 WEIGHT: 230 BATS: L THROWS: R

SYNDERGAARD'S LIFETIME PITCHING RECORD

Year	Club	W-L	ERA	G	GS	CG	GF S	ВНО	SV	IP	Н	R	ER	HR	НВ	ВВ	IBB	SO	WP	ВК	BAA
2010-	Blue Jays (GCL)	0-1	2.70	5	5	0	0	0	0	13.1	11	7	4	0	0	4	0	6	1	0	.229
2011-	Bluefield	4-0	1.41	7	5	0	1	0	0	32.0	23	5	5	1	0	11	0	37	0	0	.198
	Vancouver	1-2	2.00	4	4	0	0	0	0	18.0	15	5	4	0	0	5	0	22	2	0	.221
	Lansing	0-0	3.00	2	2	0	0	0	0	9.0	8	4	3	0	0	2	0	9	0	0	.235
2012-	Lansing	8-5	2.60	27	19	0	2	0	1	103.2	81	41	30	3	3	31	0	122	1	0	.212
2013-	St. Lucie	3-3	3.11	12	12	0	0	0	0	63.2	61	25	22	3	1	16	0	64	4	1	.255
	Binghamton	6-1	3.00	11	11	0	0	0	0	54.0	46	23	18	8	0	12	0	69	2	0	.228
2014-	Las Vegas	9-7	4.60	26	26	0	0	0	0	133.0	154	77	68	11	6	43	1	145	r 6	0	.293
2015-	Las Vegas	3-0	1.82	5	5	1	0	1	0	29.2	20	7	6	2	0	8	0	34	1	0	.192
	NEW YORK (N.L.)	9-7	3.24	24	24	0	0	0	0	150.0	126	60	54	19	3	31	2	166	6	0	.225
2016-	NEW YORK (N.L.)	14-9	2.60	31	30	0	0	0	0	183.2	168	61	53	11	2	43	2	218	10	1	.243
2017—	NEW YORK (N.L.)	1-2	2.97	7	7	0	0	0	0	30.1	29	14	10	0	1	3	1	34	3	0	.246
	Mets (GCL) (1)	0-0	0.00	1	1	0	0	0	0	1.0	1	2	0	0	0	0	0	2	0	0	.167
	Brooklyn (1)	0-1	13.50	1	1	0	0	0	0	2.0	3	3	3	0	0	2	0	2	0	0	.375
2018—	NEW YORK (N.L.)	13-4	3.03	25	25	2*	0	1★	0	154.1	148	55	52	9	7	39	2	155	2	0	.250
	Brooklyn (1)	0-0	1.80	1	1	0	0	0	0	5.0	2	1	1	0	0	1	0	7	2	0	.111
2019-	NEW YORK (N.L.)	10-8	4.28	32	32	1	0	1	0	197.2	194	101	94★	24	6	50	2	202	4	0	.256
	Brooklyn (1)	1-0	5.40	1	1	0	0	0	0	5.0	5	3	3	1	0	0	0	9	0	0	.238
2020-	NEW YORK (N.L.)							11	NJUR	ED — DIL	NOT	PLAY									
2021-	St. Lucie (1)	0-0	0.00	2	2	0	0	0	0	5.0	1	0	0	0	0	1	0	6	0	0	.059
	Brooklyn (1)	0-0	9.00	1	1	0	0	0	0	1.0	1	1	1	1	1	0	0	1	0	0	.250
	Syracuse (1)	0-0	0.00	2	2	0	0	0	0	2.0	1	0	0	0	0	0	0	2	0	0	.143
	NEW YORK (N.L.)	0-1	9.00	2	2	0	0	0	0	2.0	3	2	2	1	0	0	0	2	0	0	.375
MAJOR	R TOTALS	47-31	3.32	121	120	3	0	2	0	718.0	668	293	265	64	19	166	9	777	25	1	.245
MINOF	TOTALS	35-20	3.17	108	98	1	3	1	1	477.1	433	204	168	30	11	136	1	537	19	1	.241

★ led or tied for league lead

(1) rehab assignment

Disabling Injuries:

2021 — Recovering from Tommy John surgery; disabled Feb. 20 - Sept. 28

2020 — Recovering from Tommy John surgery; disabled June 27 - end of season

2019 - Right hamstring strain; disabled June 16 - June 30

2018 — Hand, foot and mouth disease; disabled July 23 (retro to July 21) - Aug. 1

Strained ligament in right index finger; disabled May 29 (retro to May 26) - July 13

2017 - Partial tear in right lat muscle; disabled May 1 - Sept. 23

2021 SEASON

- Began season on Mets 60-day Injured list on February 20, recovering from Tommy John surgery.
- Made two rehab starts in May for Low-A St. Lucie but was shut down after experiencing right elbow soreness.
- Pitched in one rehab game for High-A Brooklyn, Aug. 26, before making two additional rehab starts for Triple-A Syracuse in September... Overall, pitched to a 1.13 ERA (8 IP 1 ER) in his five total minor league rehab outings.
- Activated from injured list, Sept. 28 for start vs. Miami...Retired the side on 10 pitches (nine strikes) with two strikeouts in his only inning of work against Marlins...Marked first game in Majors since Sept. 29, 2019.
- Also worked one inning in start on final day of regular season, Oct. 3 at Atlanta (1 IP, 3 H, 2 ER).



CAREER HIGHLIGHTS

- Selected to 2016 National League All-Star team.
- Fastest Mets pitcher to 500 strikeouts (by innings pitched)...Did so in 438.1 innings, surpassing Dwight Gooden, who fanned his first 500 batters in 445.1 innings.
- ♦ Had 654 strikeouts in his first 100 games...Per Elias, the only active pitchers with more through 100 career appearances are Yu Darvish (812), Stephen Strasburg (690), Jacob deGrom (675) and Corey Kluber (657)...Only
- appearances are Yu Darvish (812), Stephen Strasburg (690), Jacob deGrom (675) and Corey Kluber (657)...Only Mets in club history with more strikeouts in their first 100 career games are deGrom and Dwight Gooden (749). ◆ Is one of five pitchers in Mets history with multiple 200-strikeout seasons...Tom Seaver had nine and Jacob
- deGrom, David Cone and Dwight Gooden have each had four
 Hit six home runs for the Mets, which is tied with Tom Seaver for second-most in Club history by a pitcher; only Dwight Gooden (7) has more.
- Four-time National League Pitcher of the Week (July 27-Aug. 2, 2015, May 16-22, 2016, Apr. 29-May 5, 2019, July 29-Aug. 4, 2019).
- Made Major League debut with Mets, May 12, 2015 at Chicago Cubs.

MAJOR LEAGUE SUMMARY

2020

- ◆ Did not appear in a regular season game for Mets after tearing right ulnar collateral ligament in March.
- ◆ Underwent Tommy John surgery March 26 at Hospital for Special Surgery in West Palm Beach.

2019

- In fifth season with Mets, set career-highs in innings (197.2) and games (32)...Reached the 200-strikeout mark for the second time (also, 2016).
- On May 2 vs. Cincinnati, became 10th pitcher to throw a shutout while homering for the only run in a 1-0 victory...He is just the third pitcher to record such a game while also racking up double-digit strikeouts... Before that game, it had been nearly 36 years before the last "true win" and almost 60 years since the last double digit strikeout game in a "true win." (ELIAS).
- Won four-straight decisions in a five-start span from June 9-July 13; the Mets won all five games.
- Tossed a career-best eight-straight quality starts from July 13-August 22, pitching to a 1.82 ERA (54.1 IP 11 ER) with 55 strikeouts and just 12 walks.
- Hit two homers, tied for the fourth-most by a Mets pitcher in a single season; Mets club record is three, by Syndergaard (2016), Walt Terrell (1983) and Tom Seaver (1972).
- Pitched at least 7.0 innings in 13 of his 32 starts; Mets went 10-3 (.769) in those 13 starts...Jacob deGrom (19),
 Zack Wheeler (15) and Hyun-Jin Ryu (15) were the only N.L. pitchers with more such starts.

2018

- ◆ Led Mets staff with 13 wins...Went 11-3 in final 17 starts...The Mets went 16-9 (.640) in his starts...Went 8-0 in 13 starts against teams outside the N.L. East...Ended season riding a career-best 15.0-inning scoreless streak.
- ◆ Had National League's eighth-best ERA (3.03; 154.1 IP 52 ER) among pitchers with at least 150 innings pitched... Tied for Major League lead in complete games (2) and shutouts (1).
- Threw his first two career complete games on Sept. 2 at San Francisco and Sept. 30 vs. Miami (a 1-0 shutout).
- According to PitchF/X average pitch velocity data, had MLB's fastest four-seam fastball (98.1 mph), changeup (90.9 mph), slider (92.6 mph) and curveball (83.6 mph).
- His 0.52 HR/9 rate was the third-lowest in Majors (min. 150 innings).
- ♦ Had a career-best 49.0-inning homerless streak from August 1-September 8.
- Induced soft contact 25.3 percent of the time, the highest rate in the N.L. and second-highest in Majors, behind only Chris Sale (27.4 percent)...Only 21.9 percent of balls in play against Syndergaard were hard-hit, the lowest percentage in MLB (min. 150 innings).

2017

- Limited to seven starts with Mets after suffering partial tear in right lat muscle in fifth start of season, April 30 at Washington.
- ◆ Pitched 6.0 shutout innings on Opening Day in Mets 6-0 win over Braves at Citi Field...At 24 years and 217 days old, became third-youngest pitcher in franchise history to start on Opening Day...Only Dwight Gooden (four times, 1985-86, 88-89) and Tom Seaver (twice, 1968-69) were younger.
- Struck out 31 batters to start the season without allowing a walk, the longest steak in team history to begin a season...Since the pitching mound was set at its current distance in 1893, only one prior pitcher had more than 30 strikeouts before his first walk of the season (Adam Wainwright 35 strikeouts before his first walk in 2013) (ELIAS).

KEEPIN' IT 100

Noah Syndergaard and Shohei Ohtani are the only players in the Statcast era to throw a 100+ MPH fastball and hit a 100+ MPH home run in the same game



FIVE GUYS

Most 200+ strikeout campaigns in

Mets history

SEASONS

q

Δ

Δ

4

PLAYER

Tom Seaver

David Cone

Jacob deGrom

Dwight Gooden

NOAH SYNDERGAARD

- Dating to his final regular season start of 2016, tossed 32.0 consecutive walk-free innings and struck out 38 in that time...His five consecutive starts without allowing a walk was tied for the second-longest streak in franchise history with Bret Saberhagen, Eric Hillman, and Craig Swan...Bartolo Colón has the franchise-best streak (seven games).
- Returned from injured list, Sept. 23 vs. Washington...Pitched 3.0 scoreless innings over his final two starts following his activation.

2016

- In first full Major League season with Mets, was named to National League All-Star team, marking first career All-Star selection
- His 2.60 ERA was third-best in Major Leagues while his 218 strikeouts were tied for ninth-most in Majors (tied for fourth most in N.L.)...Had a 5.07 strikeout-to-walk ratio, second-best in N.L.
- Earned N.L. Player of the Week honors for the week of May 16-22 (2 GS. 2-0, 14 IP. 1 R. 0 ER. 0 BB. 21 SO).
- Reached the 200 strikeout plateau for first time in career...It took 171.1 innings to reach the landmark, the second-fewest innings to 200 strikeouts in a season in Mets history, trailing Dwight Gooden (165.2 innings).
- Came out of bullpen for 1.0 inning on May 31 vs. White Sox and struck out two...Was his first career regular-season bullpen appearance.
- Drove in all four Mets runs with two homers on May 11 at Dodger Stadium (both off Kenta Maeda)...Became first pitcher since Micah Owings (ARI), August 18, 2007 at Atlanta, to have a multi-homer game...Walt Terrell (Aug. 6, 1983 at Cubs) is only other Mets pitcher with a multi-homer game.
- Hit three total home runs, tied for most in franchise history in a single season by a pitcher with Tom Seaver (1972) and Walt Terrell (1983).
- Finished year with six extra-base hits (three doubles and three home runs), tied for second most all-time by a Mets pitcher in a single season with Ron Darling (1988), Dwight Gooden (1993) and Rick Reed (1997).

2015

- Named to the Topps Rookie All-Star team.
- Began year with Triple-A Las Vegas in Pacific Coast League...Was recalled on May 9.
- Made Major League debut with Mets at Chicago Cubs on May 12...Recorded first career strikeout against first batter faced (Dexter Fowler)...Earned first career win five days later on May 17 vs. Milwaukee.
- Logged 166 strikeouts during his rookie campaign (24 starts) to lead all rookies.
- Tabbed as the N.L. Co-Player of the Week with teammate Lucas Duda for the week of July 27-August 2...Was 2-0 with a 1.13 ERA (16 IP - 2 ER).
- Took a perfect game into the seventh, July 28 vs. San Diego, the longest perfect game bid by a Mets rookie in team history.
- Hit first Major League home run, a solo homer to center, May 27 vs. Philadelphia (off Sean O'Sullivan)...Was also his first Major League hit.

POSTSEASON SUMMARY

- Made postseason debut in 2015 with Mets and started three games during the playoffs, one in each round in addition to one relief appearances...Was credited with win in two of his three starts...His 26 strikeouts tied for second-most by a rookie in postseason history.
- Made first career playoff start in Game 2 of NLDS at Dodger Stadium and turned in a quality start (6.1 innings, three runs and nine strikeouts)...Came out of bullpen for first time in MLB career in Game 5 of NLDS at Los Angeles and pitched a scoreless seventh inning with two strikeouts...Started and won Game 2 of NLCS vs. Cubs, limiting Chicago to one run on three hits in 5.2 innings with nine strikeouts...Was winning pitcher in Game 3 of World Series vs. Kansas City, becoming second youngest Met to win a World Series game (behind Gary Gentry).
- In 2016, started Wild Card Game for Mets vs. San Francisco and tossed 7.0 scoreless innings, allowing two hits with a postseason career-high 10 strikeouts in his no-decision...Was fifth time in Mets history a pitcher recorded double-digit strikeouts in a postseason game.

WILD CARD GAME TOTALS

Year Club, Opp.	W-L	ERA	G	GS	CG	SHO	SV	IP	Н	R	ER	BB	SO
2016— NYM, SF	0-0	0.00	1	1	0	0	0	7.0	2	0	0	3	10



DIVISION SERIES TOTALS

Year	Club, Opp.	W-L	ERA	G	GS	CG	SHO	SV	IP	н	R	ER	ВВ	SO	
2015-	- NYM, LAD	0-1	3.68	2	1	0	0	0	7.1	5	3	3	5	11	
	LEAGUE CHAMPIONSHIP SERIES TOTALS														
Year	Club, Opp.	W-L	ERA	G	GS	CG	SHO	SV	IP	н	R	ER	ВВ	so	
2015-	- NYM, CHC	1-0	1.59	1	1	0	0	0	5.2	3	1	1	1	9	
					WORLI	SERIE	S TOTAI	LS							
Year	Club, Opp.	W-L	ERA	G	GS	CG	SHO	sv	IP	н	R	ER	ВВ	so	
2015-	- NYM, KC	1-0	4.50	1	1	0	0	0	6.0	7	3	3	2	6	

NOTABLE MINOR LEAGUE AWARDS AND HONORS

- ◆ 2015 Pacific Coast League Pitcher of the Week (Apr. 27-May 3).
- 2014 Futures Game selection.
- 2013 Florida State League Mid-Season All-Star...Futures Game Selection...Sterling Award (Co-MVP at Double-A Binghamton)...Eastern League Pitcher of the Week (July 22-28).
- 2012 MiLB.com Organizational All-Star...Midwest League Mid-Season All-Star.

CAREER TRANSACTIONS

- June 7, 2010...Selected by Blue Jays in first round (38th overall) of First-Year Player Draft (signed June 15, 2010).
- Dec. 17, 2012...Traded by Blue Jays with C John Buck, C Travis d'Arnaud and OF Wuilmer Becerra to Mets for RHP R.A. Dickey, C Mike Nickeas and C Josh Thole.
- Nov. 16, 2021... Signed by Angels to one-year contract.

PERSONAL/MISC

- Noah Seth Syndergaard...On Twitter: @Noahsyndergaard.
- Started Noah's Book Club in February 2021...In an effort to promote literacy and learning, each month, he announces a book via his social media channels and invite fans to read along with him.
- Appeared as a Lannister solider in episode four of season seven of HBO's Game of Thrones.
- Had a cameo on season one of the CBS comedy series Kevin Can Wait with Kevin James.
- Won CNBC's 2019 Stock Draft...Picked stocks and competed against various celebrities...His stocks yielded the largest return.
- Nicknames each of the gloves he wears on the mound after his favorite TV shows and movie characters...Glove names have included: Drago (Rocky IV), which was the glove he used in the 2013 Futures Game at Citi Field, Heisenberg (Breaking Bad), Jon Snow (Game of Thrones), Lion, Thor (Marvel) and Rick Grimes (The Walking Dead)...Raffles off his old gloves with his signature nicknames to raise money for the Sjögren's Syndrome Foundation, a disease that his mother suffers from.
- In May 2020, offered a one-of-a-kind gameday experience as part of Fanatics' ALL IN Auction...The package sold for \$15,500, with the money going directly to Feeding America, Meals on Wheels, World Central Kitchen and No Kid Hungry...Packaged included lunch with Syndergaard at Citi Field, a game-worn jersey and tickets to a future Mets home game.
- ◆ Honored by New York chapter of the BBWAA along with fellow Mets starters Jacob deGrom, Matt Harvey and Steven Matz as the "Toast of the Town" at the organization's annual dinner on January 23, 2016 and as the NY Baseball Athlete of the Year at the organization's annual awards dinner on January 21, 2017.
- Took part in inaugural Kids Holiday Shopping Spree on December 14, 2016 as part of Metsgiving...Shopped with children at the College Point Target in Queens picking out gifts for them and their families.
- Appeared as Synder-claus at Mets annual Kids Holiday Party in 2016 to help hand out gifts...Was an elf at 2017 Mets Holiday Party for kids.
- Twice participated in the Futures Game...In 2013, started and hurled a scoreless inning for Team USA in the 2013 at Citi Field...In 2014, recorded a save for Team USA at Target Field.
- Hobbies include fishing and playing golf.
- Graduated from Mansfield Legacy (TX) High School in 2010...Hit a grand slam in the second round of the playoffs his senior year...Threw two no-hitters as a senior.
- Originally signed by Blue Jays scout Steve Miller.

ALL-STAR GAME RECORD

Year	Club, Site	W-L	ERA	G	GS	CG	SHO	SV	IP	н	R	ER	BB	SO
2016-	– N.L., SD					Not Pitch								



MAJOR LEAGUE HITTING TOTALS

	AVG	AB	R	Н	2B	3B	HR	RBI	SH	SF	HBP	BB	IBB	SO	SB	CS	GDP	SLG	OBP
CAREER	.153	222	14	34	7	0	6	15	13	1	0	15	0	144	0	0	2	.266	.206

MISCELLANEOUS STATS

TWO-HR GAMES (1)

May 11, 2016 at Los Angeles (N.L.)

CAREER FIELDING

POS	PCT	G	PO	Α	E	TC	DP
P	.912	121	41	83	12	136	4

SYNDERGAARD'S CAREER HIGHS

	SEASON		GAME	
Wins	14 — 2016	SO	13 — 7/10/15 vs. ARI	
Losses	9 — 2016	IP	9 — 3 times; last, 5/2/19 vs. CIN	
ERA	2.60 — 2016	R	10 — 8/28/19 vs. CHC	
IP	197.2 — 2019	ER	9 — 8/28/19 vs. CHC	
SO	218 — 2016	BB	5 — 3 times; last, 7/24/19 vs. SD	
Win Streak	6 — 5/11-6/22/16	Н	12 — 9/8/18 vs. PHI	





RYAN TEPERA

#52

BORN: NOV. 3, 1987 BIRTHPLACE: HOUSTON, TX MLB SERVICE: 6 YEARS, 8 DAYS OPENING DAY AGE: 34 RESIDES: FRIENDSWOOD, TX

ACQUIRED: SIGNED AS FREE AGENT, MAR. 19, 2022

SIGNED THRU: 2023; SIGNED TWO-YEAR CONTRACT, MAR. 19, 2022

HEIGHT: 6-1 WEIGHT: 195 BATS: R THROWS: R

TEPERA'S LIFETIME PITCHING RECORD

Year Club	W-L	ERA	G	GS	CG	GF :	SHO	sv	IP	н	R	ER	HR	НВ	ВВ	IBB	so	WP	ВК	BAA
2009— Blue Jays (GCL)	3-1	1.72	11	5	1	1	1	0	36.2	19	11	7	4	3	4	0	42	2	0	.150
2010— Lansing	9-6	3.98	24	22	0	0	0	0	120.0	113	61	53	7	4	44	1	79	11	0	.251
2011 — Dunedin	11-6	4.43	27	23	0	2	0	0	146.1	156	75	72	13	5	38	1	93	11	0	.276
2012 - New Hampshire	7-3	4.84	16	15	0	0	0	0	74.1	82	44	40	4	7	37	0	57	6	0	.280
Dunedin	1-3	7.71	5	5	1	0	0	0	21.0	27	19	18	3	2	12	0	14	1	1	.310
2013— New Hampshire	10-8	4.50	33	20	0	8	0	1	116.0	109	65	58	11	12	56	0	105	6	0	.248
2014 — Buffalo	7-3	3.66	51	0	0	23	0	2	64.0	66	29	26	4	1	24	4	67	5	0	.264
2015— Buffalo	3-1	1.06	21	0	0	6	0	3	34.0	16	5	4	1	0	13	1	37	3	0	.138
TORONTO	0-2	3.27	32	0	0	12	0	1	33.0	23	14	12	8	3	6	0	22	2	0	.193
2016— Buffalo	1-2	2.58	37	0	0	29	0	18	45.1	33	13	13	3	1	16	0	48	3	0	.205
TORONTO	0-1	2.95	20	0	0	13	0	0	18.1	17	8	6	1	3	8	1	18	3	0	.233
2017— TORONTO	7-1	3.59	73	0	0	12	0	2	77.2	57	35	31	7	8	31	4	81	5	0	.205
2018— TORONTO	5-5	3.62	68	0	0	19	0	7	64.2	55	27	26	9	4	24	1	68	5	1	.237
2019— Buffalo (1)	0-0	3.60	5	1	0	0	0	0	5.0	4	4	2	1	1	2	0	4	0	0	.200
TORONTO	0-2	4.98	23	1	0	7	0	0	21.2	20	12	12	5	0	8	2	14	2	0	.250
Dunedin (1)	0-0	0.00	2	1	0	0	0	0	2.0	0	0	0	0	0	1	0	2	0	0	.000
2020- CHICAGO (N.L.)	0-1	3.92	21	0	0	1	0	0	20.2	17	9	9	2	1	12	0	31	1	0	.227
2021— CHICAGO (N.L.)	0-2	2.91	43	0	0	3	0	1	43.1	22	14	14	3	3	12	0	50	1	0	.150
CHICAGO (A.L.)	0-0	2.50	22	0	0	4	0	1	18.0	13	5	5	1	1	7	1	24	3	0	.197
MAJOR TOTALS	12-14	3.48	302	1	0	71	0	12	297.1	224	124	115	36	23	108	9	308	22	1	.209
A.L. TOTALS	12-11	3.55	238	1	0	67	0	11	233.1	185	101	92	31	19	84	9	227	20	1	
N.L. TOTALS	0-3	3.23	64	0	0	4	0	1	64.0	39	23	23	5	4	24	0	81	2	0	
MINOR TOTALS	52-33	3.97	232	92	2	69	1	24	664.2	625	326	293	51	36	247	7	548	48	1	.249

(1) rehab assignment

 $\textbf{Disabling Injuries:} \qquad \textbf{2021} \ - \ \ \text{Right index finger laceration; disabled Sept. 24-Oct. 1}$

Left calf strain; disabled June 29 - July 9

2019 — Right elbow impingement; disabled May 21 - Sept. 1
Right elbow soreness: disabled Mar. 28 (retro to Mar. 25) - Apr. 18

2018 — Right elbow inflammation; disabled June 30 (retro to June 28) - July 15

2021 SEASON

- Combined to go 0-2 with a 2.79 ERA (61.1 IP 19 ER), two saves, 21 holds, 74 strikeouts, a 0.88 WHIP and .164 (35/213) opponents average in 65 total relief appearances.
- Limited right-handers to a .180 (25/139) average and lefties to a .135 (10/74)...Opponents hit just .167 (10/60) with RISP and .133 (4-30) with RISP/two outs.
- Recorded sub-1.00 ERAs in May (0.61; 14.2 IP 1 ER) and August (0.77; 11.2 IP 1 ER).
- Made Cubs Opening Day roster and struck out the only batter he faced in the season opener vs. Pittsburgh.
- ◆ Allowed 27.0% (10/37) of inherited runners to score...First batters faced went 13/55 (.236) with 18 strikeouts.
- Owned an 18-game scoreless streak from May 12 June 20, allowing three hits (66 AB) with 26 SO in 20.1 IP.
- On June 24 at Dodgers, pitched the 7th inning of Cubs combined no-hitter (first combined no-hitter in franchise history)...Was preceded by Zach Davies (6 IP) and followed by Andrew Chafin (1 IP) an Craig Kimbrel (1 IP).
- ◆ Traded by Cubs to White Sox in exchange for minor league LHP Bailey Horn on July 29.
- ◆ Owned an eight-game scoreless streak from July 31 Aug. 15...Allowed three hits with nine strikeouts in 7.0 IP.
- Earned first save with the White Sox Aug. 20 at Tampa Bay...Struck out two in a hitless 11th inning.





CAREER HIGHLIGHTS

- Made Major League debut with Blue Jays on May 10, 2015.
- Pitched the 7th inning in the first combined no-hitter in Chicago Cubs history on June 24, 2021 at Dodger Stadium...Was preceded by Zach Davies (6 IP) and followed by Andrew Chafin (1 IP) an Craig Kimbrel (1 IP).
- Has pitched in the postseason in four of his seven MLB seasons.

MAJOR LEAGUE SUMMARY

2020

- In first season with Cubs, held opponents scoreless in 17 of 21 outings and allowed just two HR (89 BF) on the year.
- Averaged 13.50 strikeouts per 9.0 innings...Held left-handed batters to a .188 average (6/32) with a .638 OPS...
 Allowed just three hits in 46 at-bats (.065) when reaching two strikes in a count.
- ◆ Posted a 1.64 ERA (11 IP 2 ER) in 10 games at Wrigley compared with a 6.52 ERA (9.2 IP 7 ER) in 11 road games.
- After allowing three runs in his first two outings, pitched to a 2.89 ERA (18.2 IP 6 ER) in his final 19 outings.
- Recorded at least one strikeout in a career-high 15-consecutive appearances from Aug. 14-Sept. 22.
- Received a 10th place vote in National League MVP balloting, ultimately finishing tied for 18th in the poll.

2019

- Limited to 23 relief appearances with Blue Jays due to a right elbow impingement that sidelined him from mid-May through the end of August.
- Returned from injured list in September to post a 3.38 ERA (10.2 IP 4 ER) in 11 outings...Had a 6.55 ERA (11 IP 8 ER) in 12 outings prior to being placed on the injured list.
- Posted a 2.57 ERA (7 IP 2 ER) in seven rehab games between Single-A Dunedin and Triple-A Buffalo.

2018

- Recorded a career-high 19 holds and seven saves in 68 games for Blue Jays...Went 5-5 with a 3.62 ERA (64.2 IP 26 ER).
- ◆ Had a 2.25 ERA (36 IP 9 ER) in 38 home games, compared with a 5.34 ERA (28.2 IP 17 ER) in 30 road games.
- ◆ Limited righties to a .212 average (29/137) and a .297 OBP.
- Placed on the disabled list from June 28 July 14 with right elbow inflammation, marking his first career DL stint.
- Posted a 1.80 ERA (15 IP 3 ER) over his final 18 appearances.

2017

- Went 7-1 with 18 holds, two saves and a 3.59 ERA (77.2 IP 31 ER) in a career-high 73 relief outings with Blue Jays... Also set career marks in wins, innings, strikeouts (81), SO/9 (9.39) and opponent OPS (.633).
- ◆ Among A.L. relievers, ranked tied for fourth in wins (7) and tied for fifth in innings pitched (77.2).
- ◆ Held left-handed hitters to a .196 average (20/102) and kept opponents to a .205 average overall (57/278).
- ◆ Threw a career-high 3.1 innings while recording a personal-best five strikeouts on Apr. 30 vs. Tampa Bay.
- Posted a then-career-best scoreless streak of 19.0 innings from Apr. 30 May 27.
- Struck out at least one batter in a then-career-best 13 consecutive outings from June 7 July 9.

2016

- ◆ Had seven stints with Blue Jays, setting a club record...Went 0-1 with a 2.95 ERA (18.1 IP 6 ER) in 20 relief outings.
- ◆ Over his final 17 appearances with the Jays, recorded a 1.69 ERA (16 IP 3 ER) while striking out 17 batters.
- ◆ In 37 outings with Triple-A Buffalo, posted a 2.58 ERA (45.1 IP 13 ER), while limiting opposing hitters to a .205 average (33/161)...Over his final 13 appearances with Buffalo (July 7 Aug. 31), surrendered only two earned runs over 14.1 innings (1.26 ERA).

2015

- Made his Major League debut with Blue Jays May 10 vs. Boston...Totaled three stints with Toronto...Pitched to a 3.27 ERA (33 IP - 12 ER) in 32 Major League relief outings.
- ◆ Posted a 0.88 WHIP with Toronto...Allowed just 23 hits and six walks in 33.0 innings.
- ♦ His .137 average vs. lefties (7/51) was best on the team and fourth-best in A.L. (min. 50 AB).
- ◆ Was 3-1 with a 1.06 ERA (34 IP 4 ER) in 21 relief outings with Triple-A Buffalo.

POSTSEASON SUMMARY

- Made postseason debut in 2015 with Blue Jays during Game 4 of ALCS vs. Kansas City...Was added to Toronto's
 postseason roster during ALDS as an injury replacement for LHP Brett Cecil, but did not appear in Division Series.
- ◆ In 2016 with Blue Jays, was on Wild Card Game roster, but did not pitch in the game...Retired both of his two batters faced in Game 1 of ALDS vs. Texas in only appearance of the series...Was on ALCS roster but did not pitch.
- Returned to postseason in 2020 with Cubs, facing three batters (2 SO, 1 BB) in Game 1 at Wrigley Field in only
 appearance of series.
- In 2021 with White Sox, pitched in three games during ALDS vs. Houston, allowing one run in 4.2 IP...Worked 2.0 perfect innings with three strikeous in Game 3 in Chicago.





WILD CARD TOTALS

Year Club, Opp.	W-L	ERA	G	GS	CG	SHO	SV	IP	Н	R	ER	BB	SO	
2016— TOR, BAL				Did	not pitch									
2020— CHC, MIA	0-0	0.00	1	0	0	0	0	0.2	0	0	0	1	2	
				nivisir	IN CEDI	FC TOT	NI C							
DIVISION SERIES TOTALS														
Year Club, Opp.	W-L	ERA	G	GS	CG	SHO	SV	IP	Н	R	ER	BB	SO	
2015— TOR, TEX				Did	not pitch									
2016- TOR, TEX	0-0	0.00	1	0	0	0	0	0.2	0	0	0	0	0	
2021- CWS, HOU	0-0	1.93	3	0	0	0	0	4.2	2	1	1	0	3	
Totals	0-0	1.69	4	0	0	0	0	5.1	2	1	1	0	3	
			LEAGU	E CHAM	PIONSH	IIP SERI	ES TO	TALS						
Year Club, Opp.	W-L	ERA	G	GS	CG	SHO	sv	IP	н	R	ER	ВВ	so	
2015— TOR, KC	0-0	21.60	1	0	0	0	0	1.2	5	4	4	2	0	
2016- TOR, CLE				Did	not pitch									

NOTABLE MINOR LEAGUE AWARDS AND HONORS

◆ 2013 Eastern League Pitcher of the Week (July 15-21).

CAREER TRANSACTIONS

- June 9, 2009...Selected by Blue Jays in 19th round of First-Year Player Draft (signed July 1, 2009).
- Dec. 20, 2019...Signed by Cubs to one-year contract.
- Mar. 2, 2021...Signed by Cubs to one-year contract.
- ◆ July 29, 2021...Traded by Cubs to White Sox for LHP Bailey Horn.
- ◆ Mar. 19, 2022...Signed by Angels to two-year contract.

PERSONAL/MISC

- Dennis Ryan Tepera...On Twitter: @RTepera.
- Married his wife, Chelsea, on Dec. 11, 2021.
- Represented Blue Jays in 2012 Arizona Fall League.
- Graduated from Brazoswood HS (TX) and attended Sam Houston State University (TX).
- Originally signed by Blue Jays scout Aaron Jerslid.

MAJOR LEAGUE HITTING TOTALS

	AVG	AB	R	Н	2B	3B	HR	RBI	SH	SF	HBP	BB	IBB	SO	SB	CS	GDP	SLG	OBP
CAREER	.000	1	0	0	0	0	0	0	0	0	0	0	0	1	0	0	0	.000	.000

CAREER FIELDING


POS	PCT	G	PO	Α	E	TC	DP
P	.917	302	8	36	4	48	1

TEPERA'S CAREER HIGHS

	SEASON		GAME	
Wins	7 — 2017	so	5 — 4/30/17 vs. TB	
Losses	5 — 2015	IP	3.1 — 4/30/17 vs. TB	
ERA	2.50 - 2021	R	8 — 5 times; last, 6/28/21 at MIL	
IP	77.2 — 2017	ER	4 — 4 times; last, 6/28/21 at MIL	
SO	81 — 2017	BB	3 — Twice; 8/30/20 at CIN	
Saves	7 — 2018	н	5 — 8/26/20 at DET	

ANGELS.COM





MATT THAISS

OPENING DAY AGE: 26 RESIDES: JACKSON, NJ

BIRTHPLACE: JACKSON, NJ MLB SERVICE: 162 DAYS

BORN: MAY 6, 1995

ACQUIRED: SELECTED BY ANGELS IN FIRST ROUND (16TH OVERALL) OF 2016

FIRST-YEAR PLAYER DRAFT

SIGNED THRU: 2022; UNDER CLUB CONTROL; 2/3 OPTIONS USED

HEIGHT: 6-0 WEIGHT: 215 BATS: L THROWS: R

THAISS' LIFETIME PLAYING RECORD

Year	Club	AVG	G	AB	R	Н	2B	3B	HR	RBI	SH	SF	HBP	BB	IBB	SO	SB	CS	GDP	SLG	OBP	E
2016-	- Orem	.338	15	65	16	22	7	1	2	12	0	0	2	4	0	4	2	4	1	.569	.394	3
	Burlington	.276	52	199	24	55	12	3	4	31	1	2	2	22	1	28	1	0	5	.427	.351	8
2017-	- Inland Empire	.265	84	336	46	89	13	4	8	48	0	2	7	40	1	59	4	3	10	.399	.353	7
	Mobile	.292	49	178	29	52	14	0	1	25	0	4	2	37	3	50	4	3	3	.388	.412	2
2018-	- Mobile	.287	40	157	24	45	10	2	6	25	0	2	1	16	0	35	2	1	6	.490	.352	1
	Salt Lake	.277	85	368	54	102	24	6	10	51	0	3	1	28	0	68	6	3	11	.457	.328	8
2019-	- Salt Lake	.274	79	310	63	85	17	2	14	49	0	2	1	59	0	64	1	0	7	.477	.390	9
	LAA	.211	53	147	17	31	7	0	8	23	0	0	0	17	0	52	0	0	4	.422	.293	7
2020-	- LAA	.143	8	21	3	3	0	0	1	1	0	0	0	4	0	8	0	0	1	.286	.280	1
2021-	- Salt Lake	.280	101	379	71	106	23	4	17	69	0	4	6	60	3	92	2	1	8	.496	.383	11
	LAA	.143	3	7	1	1	0	0	0	0	0	0	0	1	0	1	0	0	0	.143	.250	0
MAJO	R TOTALS	.200	64	175	21	35	7	0	9	24	0	0	0	22	0	61	0	0	5	.394	.289	8
MINO	R TOTALS	.279	505	1992	327	556	120	22	62	310	1	19	22	266	8	400	22	15	51	.455	.367	56

2021 SEASON

- Spent majority of season with Triple-A Salt Lake where he paced the Club in doubles, runs and walks and ranked second in hits and RBI (T2nd).
- ◆ Defensively, played a majority of games at catcher...Marked first appearances as a catcher since college... Was drafted as a catcher from the University of Virgina...27 stolen bases were the fewest allowed by a backstop in Triple-A West (min. 50 G caught).
- ◆ Saw action during three games in two stints with the Angels, going 1-for-7.
- Following Spring Training, was assigned to the Club's Alternate Training Site in Tempe, AZ.

MAJOR L FAGUE SUMMARY

2020

- ◆ Spent time with both the Angels and at the Club's Alternate Training Site in Long Beach, CA...In eight big league games, saw action at five different positions: first base (2 G), second base (1 G), third base (1 G), left field (1 G) and DH (2 G).
- Started game Sept. 8 at Texas at second base... Marked first game at any professional level at second base... The following day, saw first big league action in the outfield, starting the contest in left field... Was also first contest at any level (Major or minors) in the outfield.

2019

- Started season with Triple-A Salt Lake...Played 79 games with Bees before being promoted to Angels for remainder of season...Made Major League debut July 3 at Texas going 1-for-3 with a double and a run...Hit first Major League homer July 14 vs. Seattle.
- ◆ Registered two 4-RBI performances: Aug. 18 vs. Chicago (A.L.) and one Sept. 29 vs. Houston.
- Had first career multi-HR game July 28 vs. Baltimore, which included walk-off homer in 9th inning off Mychal Givens...Also hit two home runs Sept. 29 vs. Houston to become third Angels player with two multi-HR games within first 60 career games (also, Wally Joyner and Mike Napoli).
- Received Fred Haney Award as Angels outstanding rookie during Spring Training.



NOTARI F MINOR I FAGIIF AWARDS AND HONORS

- 2019 Angels MiLB.com Organizational All-Star
- 2018 Angels MiLB.com Organizational All-Star
- **2017** Angels *Milb.com* Organizational All-Star...Arizona Fall League Rising Stars Game selection.
- 2016 Angels MiLB.com Organizational All-Star

CAREER TRANSACTIONS

- June 8, 2013...Selected by Red Sox in 32nd round of 2013 First-Year Player Draft (did not sign).
- June 9, 2016...Selected by Angels in first round (16th overall) of 2016 First-Year Player Draft (signed June 14, 2016).

PERSONAL/MISC

- ◆ Matthew Kevin Thaiss (THICE...rhymes with 'ICE')...Originally signed by Angels scout Nick Gorneault.
- On Twitter: @Matt Thaiss
- ◆ Designated as Angels #8 prospect for 2018 & 2019 by Baseball America..Named as Angels #2 prospect for 2017 season by Baseball America.
- ◆ 2016 marked first professional season after first-round selection (16th overall) in June Amateur Draft... Second New Jersey native to be selected in first round by Angels, joining OF Mike Trout (25th overall in 2009).
- Played collegiately for the University of Virginia where he helped lead Cavaliers to College World Series Finals in both 2014 and 2015, including first national championship in school history in 2015...Named 2016 Second Team All-American by Baseball America, his second straight season with All-American honors...Semi-finalist for Dick Howser Trophy (College Baseball Player of the Year) and Johnny Bench Award (top collegiate catcher).
- ◆ In 2013, selected by Boston in the 32nd round (did not sign) out of Jackson Memorial High School (Jackson Township, NJ) where he was twice named First-Team All-State... Batted .343 with 17 homers and 70 RBI in high school career...Named First-Team All-Shore Conference three times...Named to High Honor Roll all four years.

MISCELLANEOUS STATS

TWO-HR GAMES (2)

Sept. 29, 2019 vs. HOU July 28, 2019 vs. BAL

CAREER WALK-OFF HITS / RBI (1)

July 28, 2019 vs. BAL (solo HR; 9th)

CARFFR FIFI DING

POS	PCT	G	PO	Α	E	TC	DP
1B	1.000	17	111	7	0	118	4
2B	.750	1	0	3	1	4	0
3B	.909	44	16	54	7	77	5
OF	1.000	1	1	0	0	1	0



ANGELS.COM





DILLON THOMAS

#39

BORN: DEC. 10, 1992 BIRTHPLACE: HOUSTON, TX MLB SERVICE: 8 DAYS OPENING DAY AGE: 29 RESIDES: HOUSTON, TX

ACQUIRED: SIGNED AS MINOR LEAGUE FREE AGENT, DEC. 13, 2021 SIGNED THRU: 2022; SIGNED ONE-YEAR CONTRACT; 1/3 OPTIONS USED

HEIGHT: 6-1 WEIGHT: 215 BATS: L THROWS: L

NON-ROSTER INVITEE

THOMAS' LIFETIME PLAYING RECORD

Year Club	AVG	G	AB	R	н	2B	3B	HR	RBI	SH	SF	НВР	ВВ	IBB	so	SB	cs	GDP	OBP	SLG	Ε
2011 — Casper	.328	15	58	12	19	2	0	1	7	0	0	0	3	0	18	2	1	0	.361	.414	0
2012— Tri-City	.214	24	84	11	18	3	0	0	4	0	0	3	14	0	26	6	3	2	.347	.250	0
2013 — Asheville	.255	90	330	31	84	14	3	3	36	2	0	0	26	0	84	10	12	8	.309	.342	6
2014— Tri-City	.209	18	67	8	14	4	0	2	9	0	0	0	3	0	22	2	2	1	.243	.358	1
Asheville	.318	32	126	15	40	10	1	1	10	0	0	3	5	1	38	8	3	6	.358	.437	0
2015 — Modesto	.248	113	399	44	99	21	7	6	49	9	2	5	22	0	143	17	8	9	.294	.381	6
2016— Hartford	.289	111	374	39	108	37	1	4	46	2	4	11	28	0	97	13	8	13	.353	.425	1
2017— Hartford	.229	83	271	33	62	14	1	6	37	0	2	6	23	1	101	9	5	1	.301	.354	5
Lancaster	.240	12	50	7	12	1	0	1	3	0	0	1	2	0	18	6	0	2	.283	.320	1
Albuquerque	.000	3	2	0	0	0	0	0	1	0	1	0	0	0	0	0	0	0	.000	.000	0
2018— Texas (Ind.)	.333	80	291	56	97	37	1	13	54	0	2	9	36	4	71	14	2	-	.420	.601	5
Carolina	.293	13	41	7	12	2	0	0	5	0	1	3	11	0	17	1	1	1	.464	.342	0
2019— Biloxi	.265	131	449	62	119	25	6	13	71	0	3	11	41	1	132	22	11	10	.339	.434	4
2020—						D	ID NO	T PLA	Y - No	Minor	Leag	iue Sei	ason								
2021 — Tacoma	.269	94	335	68	90	19	1	13	47	0	1	18	41	1	117	12	1	5	.377	.448	4
SEATTLE	.111	4	9	2	1	0	0	0	2	0	0	0	0	0	7	0	0	0	.111	.111	0
MAJOR TOTALS	.111	4	9	2	1	0	0	0	2	0	0	0	0	0	7	0	0	0	.111	.111	0
MINOR TOTALS	.262	739	2586	337	677	152	20	50	325	13	14	61	219	4	813	108	55	58	.332	.394	11

2021 SEASON

- Began season with Triple-A Tacoma and hit .338 (27/80) with 22 runs scored, 5 doubles, 6 home runs, 19 RBI, 12 walks and 4 stolen bases in 25 games before being promoted to Seattle.
- ◆ Made Major League debut with Mariners, June 9 at Detroit, going 1-for-5 with two runs scored and two RBI.
- Ultimately totaled four games for Seattle across two Major League stints.

CAREER HIGHLIGHTS

- Made Major League debut June 9, 2021 with Seattle.
- ◆ 2019 Southern League Mid-Season All-Star.
- 2016 Eastern League Mid-Season All-Star.

CAREER TRANSACTIONS

- ◆ June 7, 2011...Selected by Rockies in fourth round of First-Year Player Draft (signed July 27, 2011).
- ◆ Aug. 21, 2018...Signed as minor league free agent with Brewers.
- Dec. 3, 2019...Signed as minor league free agent with Athletics.
- Dec. 13, 2021...Signed as minor league free agent with Angels.

PERSONAL/MISC

- Dillon Everett Thomas.
- Graduated from Westbury Christian School (Houston, TX).
- In 2018, spent the majority of season with the Independent Texas AirHogs in the American Association.





MIKE TROUT

BORN: AUG. 7, 1991 OPENING DAY AGE: 30 BIRTHPLACE: VINELAND. NJ RESIDES: MILLVILLE. NJ

MLB SERVICE: 10YEARS, 70 DAYS

ACQUIRED: SELECTED IN THE FIRST ROUND (25TH OVERALL) OF THE 2009

FIRST-YEAR PLAYER DRAFT

SIGNED THRU: 2030; SIGNED 12-YEAR EXTENSION, MAR. 20, 2019

HEIGHT: 6-2 WEIGHT: 235 BATS: R THROWS: R

TROUT'S LIFETIME PLAYING RECORD

Υ	ear Club	AVG	G	AB	R	Н	2B	3B	HR	RBI	SH	SF	HBP	ВВ	IBB	SO	SB	CS	GDP	SLG	OBP	E
2	009—Angels (AZL)	.360	39	164	29	59	7	7	1	25	3	2	0	18	0	28	13	2	2	.506	.418	1
	Cedar Rapids	.267	5	15	1	4	0	0	0	0	1	0	0	4	0	6	0	0	0	.267	.421	0
2	010—Cedar Rapids	.362	81	312	76	113	19	7	6	39	2	1	7	46	2	52	45	9	1	.526	.454	0
	R. Cucamong	ga.306	50	196	30	60	9	2	4	19	5	3	1	27	1	33	11	6	2	.434	.388	1
2	011—Arkansas	.326	★ 91	353	82	115	18	137	t 11	38	4	1	9	45	1	76	33⊀	r 10	2	.544	.414★	1
	LAA	.220	40	123	20	27	6	0	5	16	0	1	2	9	0	30	4	0	2	.390	.281	2
2	012—Salt Lake	.403	20	77	21	31	4	5	1	13	1	3	1	11	0	16	6	1	1	.623	.467	0
	LAA	.326	139	559	129★	182	27	8	30	83	0	7	6	67	4	139	49★	r 5	7	.564	.399	4
2	013—LAA	.323	157	589	109★	190	39	9	27	97	0	8	9	110★	10	136	33	7	8	.557	.432	2
2	014—LAA	.287	157	602	115★	173	39	9	36	111★	0	10	10	83	6	1847	★ 16	2	6	.561	.377	3
2	015—LAA	.299	159	575	104	172	32	6	41	90	0	5	10	92	14	158	11	7	11	.5907	.402	0
2	016—LAA	.315	159	549	123★	173	32	5	29	100	0	5	11	116★	12	137	30	7	5	.550	.441★	4
2	017—LAA	.306	114	402	92	123	25	3	33	72	0	4	7	94	151	★ 90	22	4	8	.629	★ .442	1
	Inland Empire (1).222	4	9	5	2	1	1	0	0	0	0	1	4	0	2	0	0	1	.556	.500	0
2	018—LAA	.312	140	471	101	147	24	4	39	79	0	4	10	122★	251	★124	24	2	5	.628	.460★	0
2	019—LAA	.291	134	470	110	137	27	2	45	104	0	4	16	110	14	120	11	2	5	.645	.438	4
2	020—LAA	.281	53	199	41	56	9	2	17	46	0	4	3	35	4	56	1	1	1	.603	.390	0
2	021—LAA	.333	36	117	23	39	8	1	8	18	0	0	2	27	5	41	2	0	0	.624	.466	0
Ν	MAJOR TOTALS	.305	1288	4656	967	1419	268	49	310	816	0	52	86	865	109	1215	203	37	58	.583	.419	20
Ν	INOR TOTALS	.341	2290	1126	244	384	58	35	23	134	16	10	21	155	4	213	108	28	9	.516	.426	3

★ led or tied for league lead (1) rehab assignment

Disabling Injuries: 2021 — Right calf strain; disabled May 18 - end of season

2018 - Right wrist inflammation; disabled Aug. 9 (retro to Aug. 6) - 24

2017 - Left thumb ligament injury; disabled May 29 - July 14

2021 SEASON

- ◆ In 11th season with the Angels, limited to 36 games due to a right calf strain...Initially suffered the injury running the bases May 17th vs. Cleveland...At the time of the injury, was leading the Majors in OPS OBP, ranked fourth in slugging (led A.L.) and fifth in average (min. 145 PA).
- ◆ Finished April with a slash line of .425/.523/.781, becoming the first player to post those totals in any month (min. 75 PA) since Lance Berkman in May 2008 and the first A.L. player since Bernie Williams in June 2001...Just four other players have posted those totals in March/April: Barry Bonds (1993 & 2004), Larry Walker (1997), Paul O'Neill (1994) and Tony Perez (1970).
- Tallied 1,409th career hit April 28th vs. Texas to pass Jim Fregosi for 5th on the franchise all-time hit list...Drove in 800th career RBI April 2nd...One of four Halos all-time to reach the mark.
- Named an All-Star for the ninth straight season and eighth as a starter...For more information, see All-Star section in Career Summarv.

VIEW FROM ABOVE

TIETT THOM TIED TE									
Trout's rankings in franchise history									
<u>Total</u>	<u>Place</u>								
1,419	5th								
967	3rd								
310	1st								
268	5th								
49	3rd								
816	4th								
865	3rd								
203	2nd								
1,288	6th								
	Total 1,419 967 310 268 49 816 865 203								



CAREER SUMMARY

- ◆ Three-time A.L. MVP (2019, 2016 & 2014), nine-time All-Star and 2012 A.L. Rookie of the Year owns a .305 average (1419/4656) with 268 doubles, 49 triples, 310 home runs, 816 RBI and 203 stolen bases in 1,288 career games.
- Received third American League MVP honors in 2019 to become the 11th player in Major League history to capture MVP honors three times and sixth American Leaguer to do so... Became the first three-time winner since Albert Pujols (2009, 2008 and 2005)...In 2016, at 25 years and 56 days old at the end of the that campaign, became the third-youngest player ever to win the award multiple times, behind only Detroit's Hal Newhouser (24 years, 133 days) and Cincinnati's Johnny Bench (24 years, 302 days)...Named unanimous winner of the 2014 American League Most Valuable Player Award...Third Halo to win the award along with Vladimir Guerrero (2004) and Don Baylor (1979).

REELING THEM IN A GLANCE AT SOME OF TROUT'S NOTABLE AWARDS.. 3X A.L. MOST VALUABLE PLAYER 2012 A.L. ROOKIE OF THE YEAR 9X ALL-STAR 2X ALL-STAR GAME MVP 9X ANGELS TEAM MVP 8X LOUISVILLE SILVER SLUGGER AWARD

- Has finished second in A.L. MVP race in 2012, 2013, 2015 and 2018...From 2012-2016, became just the second player all-time to finish in the Top 2 of the MVP race in five consecutive seasons, joining Barry Bonds...Is one of four players to finish
- second in the MVP vote at least four times during their careers: Stan Musial (4 times), Ted Williams (4), Albert Pujols (4). Unanimous winner of the 2012 American League Rookie of Year...Became first player in Major League history to
- steal 45 bases, score 125 runs and hit 30 home runs in a single season. Named Angels Team MVP nine of last 10 seasons...Is the first Halo to win the award in nine times at any point
- Tabbed as a Louisville Silver Slugger eight times: 2012, 2013, 2014, 2015, 2016, 2018, 2019 and 2020...Is the first Angel to win the award more than four times...Is the first player to win the award eight times by their age-28 season and fifth player to win at least eight Silver Sluggers in the American League, joining Alex Rodriguez (10), Manny Ramirez (9), Cal Ripken Jr. (8) and Wade Boggs (8)...Is the third Major Leaguer to win the award eight times as an outfielder, joining Barry Bonds (12) and Ramirez (8)...Was first player in American League history to win the award in each of his first six full big league seasons and just the second Major Leaguer to accomplish the feat (Mike Piazza

won award in each of first 10 full seasons).

A VALUABLE LESSON										
	TROUT'S A.L. MVP VOTING FINISHES									
<u>Year</u>	MVP Finish	<u>Year</u>	MVP Finish							
2012	2nd	2017	4th							
2013	3rd	2018	2nd							
2014	1st	2019	1st							
2015	2nd	2020	5th							
2016	1st									

- During Game 1 of the Sept. 5, 2020 doubleheader with Houston, connected for 300th career home run of career, setting a new franchise record (formerly 299 HR by Tim
- 310 career home runs are good for sixth in A.L. history thru a player's age-29 season.
- In 2019, became the 17th player in AL history with two 40-homer campaigns prior to their age-28 season & first since Alex Rodriguez (6 straight, 1998-03).
- Also in 2019, joined Alex Rodriguez and Jimmie Foxx as the only players in American League history to hit 30 home runs six-or-more times before their age-28 season...Also joined Eddie Mathews as the only players ever to amass seven seasons of 20+ home runs prior to their age-28 campaigns.

RBI

- ♦ 816 career RBI rank fourth in franchise history....Tallied 800th career RBI April 2, 2021.
- Drove in 700th career RBI as part of a career-high seven-RBI effort on June 19, 2019 in Toronto...Is the seventh player alltime to tally 700 RBI and 900 runs before their age-28 season: Alex Rodriguez, Mel Ott, Mickey Mantle, Joe Kelley, Jimmie Foxx, George Davis.
- Logged 600th career RBI April 11, 2017.
- Drove in 500th career RBI April 11, 2017...Was the 13th player in franchise history to reach the mark.

FISH FACT

Mike Trout is the first player ever voted as the unanimous winner of both the A.L. Rookie of the Year and A.L. MVP awards.

- ◆ Led A.L. in runs scored in 2012 (129), 2013 (109), 2014 (115) and 2016 (123)...Just the 11th player (12th occurrence) to ever lead the A.L. in runs scored in three straight seasons and the first since Mickey Mantle from
- His 967 career runs rank ninth all-time by an American Leaguer before their age-30 campaign.





- ◆ Scored at least 100 runs seven of 10 full seasons (only player in franchise history with more than two such seasons)...One of four players ever with seven campaigns of 100 R & 25 HR by their age-28 season.
- Played in 500th career game Apr. 13, 2015...Since 1960, his 378 runs scored rank fifth by a Major Leaguer in their first 500 career games, trailing Hanley Ramirez (392), Albert Pujols (389), Bobby Bonds (388) and Kenny Lofton (380)... Joined Joe DiMaggio (467 R/120 HR), Ted Williams (458 R/108 HR), Chuck Klein (439 R/125 HR) and Albert Pujols (389 R/121 HR) as the only players since 1914 to score 375 runs and hit at least 95 home runs in their first 500 career games.

STOLEN BASES

- Stole 200th career base Aug. 31, 2019...Is the second player in franchise history (Chone Figgins, 280 SB) to reach the
- Stole 150th career base May 14, 2017.
- Led the A.L. in stolen bases in 2012 (49), in walks in 2013 (110), 2016 (116) and 2018 (122), and RBI in 2014 (111)...First player to have led his league in all three of those categories at any point during career.

- Is the first player in baseball history to tally 200 home runs and 200 stolen bases in his age-27 season or younger.
- According to STATS, at 25 years, 280 days (May 14, 2017), was the youngest player ever to amass 150 home runs and 150 stolen bases in a career, surpassing Alex Rodriguez's previous mark of 26 years, 54 days...Is just the second player in history to tally 200 home runs and 150 stolen bases before their age-26 season: Alex Rodriguez.
- ◆ Is the only player ever to amass three years of 25 HR/30 SB (2012-13 & 2016) prior to their age-25 season...The three 25 HR/30 SB seasons are tied for the most all-time by a center fielder: Willie Mays, Eric Davis and Carlos Beltran.
- Hit his 100th and 101st home runs of career on Apr. 17, 2015... At 23 years and 253 days old, became youngest player ever to reach the 100 HR/100 SB plateau (previously Alex Rodriguez at 23 years 309 days)...Joins Darin Erstad as only Angels to accomplish feat.
- According to STATS, is the second player in Major League history to reach 25+ home runs, 5+ triples and 10+ stolen bases in five consecutive seasons (2012-16), joining Willie Mays (6 straight, 1955-60).
- Is the youngest player in MLB history to post back-to-back 20-HR/30-SB campaigns (2012-13)...Fastest player to reach 50-HR/50-SB mark in American League history (266 games).

ALL-STAR GAME

- 2021 marked ninth career All-Star Game and was tabbed as a starter for the eighth consecutive season...Is the first Major League player to be voted in by the fans as a starter in eight straight All-Star Games since Alex Rodriguez (nine straight; 2000-08) - ELIAS...Also became the ninth player in A.L. history to earn eight fan elections with one organization, joining Cal Ripken Jr. (BAL, 17), George Brett (KC, 11), Ken Griffey Jr. (SEA, 10), Rod Carew (MIN, 9), Derek Jeter (NYY, 9), Ichiro Suzuki (SEA, 9), Iván Rodríguez (TEX, 9) and David Ortiz (BOS, 8)...Elected a starter in 2017 but was not able to play due to injury.
- Has set franchise records for most All-Star Game selections (9) and starts (8).
- Is 7-for-17 (.411) in seven career All-Star Games with two doubles, one triple, two home runs, four RBI and three walks...With 2018 homer, joined Willie Mays and Joe Morgan as the only players with a hit in each of their first six All-Star Games...Is one of three American League players to have hit multiple All-Star Game home runs before turning 27, joining Al Kaline and Mickey Mantle...ls one of four A.L. players to have at least five career extra-base hits in the All-Star Game joining Ted Williams (7), Dave Winfield (5) and Cal Ripken Jr. (5).

MISC.

- ◆ Logged 1,000th career hit Aug. 7, 2017...Became the 10th American League player ever with 1,000 hits prior to his age-26 season: Ty Cobb, Al Kaline, Alex Rodriguez, Robin Yount, Jimmie Foxx, Buddy Lewis, Mickey Mantle, Ken Griffey Jr. and Stuffy McInnis.
- On May 21, 2013, became youngest player in A.L. history to hit for the cycle...Also was sixth Angel (7th occurrence) to turn the trick and first since Chone Figgins, Sept. 16, 2006.
- He and Willie Mays (1957-58) are only players in MLB history with two seasons of a .320 average, 25 homers and 30 steals at any point in their career.



WALK'IN CLINIC

Trout is just 13th player to lead the American League in walks in three different seasons and first since Jason Giambi ('00, '01, '03 & '05).





MAJOR LEAGUE SUMMARY

2020

- In 10th big league season (ninth full) with the Angels, became the organization's all-time home run leader, passing Tim Salmon (299)...For more info, see 2020 Home Run Section.
- ◆ Finished in the Top 10 in the A.L. in several offensive categories: home runs (T3rd), RBI (T3rd), runs (4th), OBP (4th), slugging (4th), OPS (.993; 3rd), walks (6th), extra-base hits (28; T3rd) and total bases (120; 4th).
- Finished fifth in the American League Most Valuable Player voting with 172 points, (Jose Abreu, 374 points)...Has finished in the Top 5 every year since rookie campaign.
- Extended his franchise record after winning his eighth Louisville Silver Slugger award...For more info, see Career Summary Section.
- Played flawless defense in the outfield across an entire season for the third time in career.
- Tabbed as Angels nominee for 2020 Roberto Clemente Award on September 3rd, which recognizes the player who best represents baseball through extraordinary character, community involvement, philanthropy and positive contributions, both on and off the field...He and his wife Jessica, collaborated with the sports apparel brand Tiny Turnip to design a special t-shirt with proceeds helping to support the American Foundation for Suicide Prevention.

HOME RUNS

- ◆ Led the team in home runs for the fourth consecutive season and sixth time in last seven seasons...17 homers were tied for third in the A.L. and tied for fourth in the Majors.
- Clubbed 300th home run of career Sept. 5 vs. Houston (Game 1)...Homer set a new franchise record, surpassing Tim Salmon's previous mark of 299...Home run came in 1,235th career game...The 300 home runs are tied with Jose Canseco for the 9th most in A.L. history through a players first 1,235th game (1st, Juan Gonzalez, 335).

2019

- Completed ninth big league season (eighth full) with the Angels by capturing his third career American League Most Valuable Player Award (2019, 2016 & 2019)...Finished 20 points ahead of second-place finisher Alex Bregman (335)... Garnered 17 first-place votes and 13 second-place votes.
- Became the 11th player in Major League history to capture MVP honors three times and sixth American Leaguer to do so...The honors were the fifth won by a Halo (Baylor, 1979 and Guerrero, 2004)...For more info, see Career Summary section.
- ◆ Led the American League in on-base percentage for the fourth straight year and OPS for the third consecutive season...
 Also finished the Junior Circuit's Top 10 in home runs (2nd), runs (T6th), RBI (9th), slugging (1st) and walks (2nd).
- ◆ Tabbed as a Louisville Silver Slugger for the seventh time in career...For more info, see Career Summary Section.
- Named an American League All-Star for the eighth consecutive season...For more info, see All-Star Game section below.
- Agreed to a historic 12-year contract extension with the Angels on March 20th.

HOME RUNS

- Clubbed a career-high 45 home runs...The homers were the second-most in Club history, trailing only Troy Glaus' 47 in 2000...Also marked the most by a Major League center fielder since Andruw Jones' 51 in 2005 and most by an A.L. center fielder since Ken Griffey Jr. in 1999 (48 HR).
- Set the franchise record for first-half home runs (28 HR), surpassing the previous mark of 26 set by Garret Anderson in 2000 and Mike Trout and Albert Puiols in 2015.
- Tallied sixth career 30-HR season, establishing a new club record...Previous record was five seasons (Trout, Salmon).

RBI

- Collected 104 RBI, good for the second-most in a single season of career.
- Drove in 100 runs for the third time, becoming the fifth player in Club history to reach the mark at least three times:
 Albert Pujols, Vladimir Guerrero, Troy Glaus and Garret Anderson.

DECLARATION OF WAR

Owns three 10+ WAR campaigns, the most by a player in their first seven full seasons in baseball history...The Halo center fielder already has a higher career bWAR (76.9) than Hall of Famers Paul Molitor (76.1) Reggie Jackson (74.0), Frank Thomas (73.8), Jim Thome (72.9), Larry Walker (72.7) and Derek Jeter (72.4) among others.





- Reached the century mark in runs scored for the seventh time in career...Is just the fifth player all-time (3rd in A.L. history) with seven 100-run campaigns prior to their age-28 season: Alex Rodriguez (8 seasons), Hank Aaron (7), Mickey Mantle (7) and Mel Ott (7).
- Is the only player in Club history with more than two 100-run seasons...903 career runs scored rank third in franchise

WALKS

- 110 walks ranked second in the American League.
- Reached the century mark in walks for the fourth time in career...Became the ninth player in A.L. history with four 100walk campaigns prior to their age-28 season...No other Angel in franchise history had more than two such seasons.

ALL-STAR GAME

◆ Named a starter for the American League All-Star team...Extended his Angels record with eight overall All-Star selections and passed Rod Carew for the Club record with seven selections via fan voting...For more info, see Career Summary section.

2018

- In eighth big league season (seventh full) with the Angels, finished second in the A.L. Most Valuable Player voting to Boston's Mookie Betts...Marked seventh time in seven full seasons finishing in the Top 4 and sixth time placing first or second (won in 2014 and 2016)...Is one of four players to finish second in the MVP vote at least four times during their careers: Stan Musial (4), Ted Williams (4) and Albert Pujols (4)...According to ELIAS, is one of three players to finish in the Top 3 of the MVP voting six times in a seven-year span, joining Yogi Berra and Albert Pujols.
- Finished in the Top 10 for the American League in several offensive categories including average (.312, 4th), on-base percentage (.460, 1st), slugging (.628, 3rd), runs (101, 9th), home runs (39, T-4th), stolen bases (24, 9th), walks (122, 1st) and intentional walks (25, 1st).

<u>Player</u>

Mike Trout

Jimmie Foxx

Alex Rodriguez

- Awarded a Louisville Silver Slugger for the sixth time in career...For more info, see Career Summary Section.
- Per MLB, was the 11th-most popular player jersey according to sales on MLBShop.com.

HOME RUNS

- ◆ Logged 39 home runs, the second-most of career (41 HR in 2015)...Marked third 35+ home run season, the most in franchise history.
- Joined Alex Rodriguez, Jimmie Foxx, Jose Canseco and Joe DiMaggio as the only players in American League history to hit 30 home runs five-or-more times before their age-27 season...Also joined Alex Rodriguez and Mickey Mantle as the only A.L. players all-time to amass seven seasons of 20+ home runs prior to their age-27 season.

RBI

 Drove in 79 RBI in 140 games...Was the fourth player in baseball history and first in franchise annals to log 35+ home runs and drive in fewer than 80 RBI

- Reached the century mark in runs scored for the sixth time in career...Is just the seventh player all-time (3rd in A.L. history) with six 100-run campaigns prior to their age-27 season: Alex Rodriguez (7 seasons), Albert Pujols (6), Hank Aaron (6), Mickey Mantle (6), Mel Ott (6), Bill Dahlen (6).
- Six career 100-run seasons are the most in franchise history...No other player has more than two...793 career runs scored rank fifth in franchise history.

200-HR/900-R PRIOR TO AGE-28 SEASON

LIKE MIKE

Most 25+ HR campaigns in the American League

through age 27-year-old season

Seasons

8 (2012-18)

7 (1952-58)

7 (1956-62)

Team

LAA

PHA

SEA/TEX

<u>Player</u>	HR/R	<u>Teams</u>
Mike Trout	285/903	LAA
Alex Rodriguez	345/1009	SEA/TEX
Mickey Mantle	280/994	NYY
Jimmie Foxx	302/975	PHA

STOLEN BASES

 Stole 20+ bases for the fifth time in six Major League seasons...One of two players all-time to log four seasons of 25 home runs and 20 stolen bases prior to their age-27 campaign: Darryl Strawberry.

- Led the Junior Circuit in walks (122) for the third time (also, 2013 and 2016)...For more info, see chart to right.
- Set a new single-season franchise record for walks, breaking his old mark of 116 set in 2016...The 122 walks were tied for the eighth-most by a center fielder all-time (since 1871) and the most since Lenny Dykstra's 129 in 1993 with the
- Reached 100 walks, 25 HR and 20 steals in a season for the third time in career (2013 & 2016)...Joins Barry Bonds (7 times), Bobby Abreu (3) & Jeff Bagwell (3) as the only players ever to do so at least three times in career.





FIRST HALF

- Connected for 25 home runs prior to the All-Star Break, one shy of tying the Club record for homers prior to the Midsummer Classic.
- ◆ Joined Jeff Bagwell as the only players ever with 25 home runs, 10 stolen bases and 75 walks prior to the All-Star Break...Also joins Frank Robinson and Eddie Mathews as the only players to hit 25+ home runs in seven seasons prior to their age-27 campaign.
- Drew 84 walks in the first half...Set the franchise record for first half walks (previous, 62 BB by Brian Downing in '87 and Tim Salmon in '00)...The 84 free passes were the most by an A.L. player before the break since Frank Thomas (84 BB) in 1994.
- Joined Joe Morgan (1974) as the only players ever to amass 100 H, 80 BB and 15 SB prior to the All-Star Break.

JERSEY BOYS

Trout is one of three players born in the state of New Jersey to win the MVP Award.

<u>Player</u>	<u>Year</u>	<u>Club</u>				
Joe Medwick	1937	St. Louis Cardinals				
Don Newcombe*	1956	Brooklyn Dodgers				
Mike Trout '14,	'16, '19	Los Angeles Angels				
* Won MVP and Cy Young						

ALL-STAR GAME

- Named to the American League All-Star team, starting the game in center field...Went 1-for-2 with a home run, an RBI, run scored and a walk...Marked second career home run in the All-Star Game.
- Nominated as an All-Star for the seventh time in career and a starter for the sixth consecutive season...Set franchise record for most All-Star Game selections and joined Rod Carew (1979-84) as the only Halos to be selected as a starter in six consecutive Midsummer Classics...For more info, see Career Summary Section (eighth bullet point).

DEFENSE

- One of five Major Leaguers to post a 1.000 fielding percentage (min. 108 G)...Last error came April 6, 2017 (250 consecutive games) and has made just one error in last 336 tilts (spans to June 28, 2016).
- Per Fangraphs.com, eight defensive runs saved led American League center fielders while his 4.0 UZR was second.

2017

- Completed seventh big league season (sixth full) with the Angels and finished in the Top 10 for the American League
 in several offensive categories including average (.306, 6th), on-base percentage (.442, 1st), slugging (.629, 1st), walks
 (94, 3rd) and intentional walks (15, 1st).
- Finished fourth in the American League Most Valuable Player voting with 197 points, 208 behind winner Jose Altuve...
 Marks first season finishing outside the Top 2 of the MVP race.
- Missed 39 games after suffering left thumb ligament injury...Marked first career trip to the D.L...Sustained injury May 28 in Miami sliding into second base...Underwent surgery May 31 to repair torn ulnar collateral ligament and dorsal capsule...At the time of the injury, ranked second in the A.L. in average, third in runs, second in home runs, fourth in RBI, first in walks, first in slugging, first in on-base percentage and first in extra-base hits.
- Tabbed as an A.L. All-Star for the sixth straight season... Named a starter for the fifth straight campaign... For more info, see Career Summary Section (eighth bullet point).
- Per MLB, was the 10th-most popular player jersey according to sales on MLBShop.com.

HOME RUNS

- Hit 200th career home run Sept. 29...Only eighth player in Major League history with 200 home runs before age-26 season: Alex Rodriguez (241), Eddie Mathews (222), Jimmie Foxx (222), Mel Ott (211), Mickey Mantle (207), Frank Robinson (202) and Albert Pujols (201).
- Joined Alex Rodriguez, Jimmie Foxx, Jose Canseco and Joe DiMaggio as the only players in American League history to hit 30 home runs four-or-more times before their age-26 season.
- On April 25, homered for the 174th time, passing Vladimir Guerrero for sole possession of fifth in franchise history.
- Homered on Opening Day for the third time in career and the third time in his last four Opening Day games...Joined Tim Salmon as the only Angels in franchise history to homer in three different Opening Day games.

RBI

- Drove in 72 RBI in 114 games...Is the sixth player in franchise history to drive in 70 runs while playing 115 games or less
 and first since Garret Anderson in 2007 (70 RBI in 108 G).
- Tallied 500th career RBI April 11...Became just the 13th player all-time to tally 500 RBI and 600 runs before his age-26 season and just the sixth in A.L. history, joining Alex Rodriguez, Mickey Mantle, Jimmie Foxx, Joe DiMaggio and Ty Cobb.

RIINS

Despite DL stint, scored a team-leading 92 runs, which were tied for 16th in the American League...Was the first A.L. player to score 90+ runs in 115 games or fewer in non-strike-shortened season since Billy Goodman (91 R in 110 G) in 1950.

STOLEN BASES

Stole 20+ bases for the fourth time in six Major League seasons...One of two players all-time to log four seasons of 25 home run and 20 stolen bases prior to their age-26 campaign: Darryl Strawberry.



WALKS

- Led the Junior Circuit with 15 intentional walks and ranked third with 94 base on balls
- Became the first player since Ferris Fain and Ted Williams in 1955 to walk 90+ times in 115 games or less in non-strike-shortened season and just the fifth ever to accomplish the feat.

2016

- Named the American League's Most Valuable Player as voted on by the Baseball Writers' Association of America (BBWAA) after leading the Majors in runs (123), walks (116) and OBP (.441) and ranking in the Top-10 in several of the A.L.'s offensive categories including average (5th), triples (T-10th), steals (T-2nd) and slugging (.550; 4th).
- Received his second MVP award (unanimous winner in 2014) after garnering 19 first-place votes, eight second-place votes and one third-place vote, for a total of 356 points, 45 points ahead of second-place finisher Mookie Betts of the Boston Red Sox (311 points)...For more MVP info, please see Career Summary section.
- ▶ Won fifth consecutive Louisville Silver Slugger Award...For more info, see Career Summary section.
- Became the first player to lead the A.L. in walks and runs since Trout did so in 2013 (prior to Trout, the last player to lead the A.L. in both categories was Frank Thomas in 1994).
- Was the only player in the Majors to bat .315 with 100 RBI, 100 R and 100 BB and the first American Leaguer to do so since Miguel Cabrera in 2011...Became the first to boast those numbers in a season before his age-25 campaign since Alex Rodriguez in 2000.
- Finished the season as one of two American Leaguers to post a .300/.400/.500 slash line (David Ortiz).
- Joined Ty Cobb (1915) as the only players ever to hit .315, walk 115 times, score 120 runs and steal 30 bases.
- According to STATS, this year became the second-youngest player with 25 HR, 25 SB and 100 BB in a season...Youngest was Trout in 2013.
- Became the 12th player in American League history to log a 100-R/100-BB/ 100-RBI season prior to their age-25 campaign: Ted Williams (2 times), Troy Glaus (2), Frank Thomas (2), Mickey Mantle (2), Jimmie Foxx (2), Lou Gehrig (2), Alex Rodriguez (1), John Olerud (1), Reggie Jackson (1), Charlie Keller (1) and Babe Ruth (1).

- Reached the 25-home run mark for the fifth straight season, joining Vladimir Guerrero as only Angels to do so.
- Tallied 15 home runs in the first half of the season for the fourth consecutive year...Is one of six players all-time with four seasons of 15+ homers before the Midsummer Classic before age-25-season or younger: Miguel Cabrera (2004-07), Albert Pujols (2001-04), Alex Rodriguez (1996-00), Orlando Cepeda (1958-62) and Jimmie Foxx (1929-32).

RBI

 Logged 100th RBI in final at-bat of the season...Eclipsed the 100-RBI mark for the second time in career (111 in 2014).

RUN WILD

Trout is just the fourth player in MLB history to lead either league in runs four times (2016 & 2012-14) in a five year-span, joining Babe Ruth, George Burns and Mickey Mantle.

ALL-STAR REGISTRY

FISH WRAP

After winning his second MVP award in 2016,

Trout became the third-youngest player all-time

to win multiple MVP awards behind only Hal

Newhouser and Johnny Bench. - STATS

Player

Willie Mavs

Steve Garvey

Gary Carter

Cal Ripken Jr.

Mike Trout

2-time All-Star Game MVPs

Years

1963 & 1968

1974 & 1978

1981 & 1984

1991 & 2001

2014 & 2015

- Paced the Majors with 123 runs scored...Marked second time in career leading the Majors in runs scored (129 R in 2012) and the fourth time leading the A.L. (2012-14).
- The 123 runs were the third-most scored by an Angel in a single season, trailing only Trout's franchise-record 129 runs in 2012 and Vladimir Guerrero's 124 runs in 2004.
- Scored at least 50 runs before the All-Star break for the fifth consecutive season...Joins Alex Rodriguez as the only players to ever accomplish the feat prior to their age-25 season.

WALKS

- ◆ Led the Majors in walks...The 116 walks set a new franchise record, surpassing Tony Phillips' previous mark of 113 in 1995. With 110 walks in 2013, is the 10th player in American League
 - history to record two, 100-walk seasons prior to his age-25 campaign: Rickey Henderson (3 times), Mickey Mantle (3), Ted Williams (3), Troy Glaus (2, with Angels), Frank Thomas (2), Eddie Yost (2), Charlie Keller (2), Jimmie Foxx (2) and Lou Gehrig (2).

TED TALK

After pacing the A.L. in walks and runs scored in both 2013 and 2016, Trout became the first player since Ted Williams to lead his league in both categories multiple times.







SABERMETRICS

- Posted a Major League-leading 10.6 Wins Above Replacement (WAR), the second-highest mark of career (10.8 in 2012).
- Led the American League for the fifth consecutive year, becoming the first player to lead his league WAR for five straight seasons since Babe Ruth.
- According to Baseball Reference, led the league in runs created (148) for the fourth consecutive season...Finished the
 year leading Jose Altuve (2nd in A.L.) by 13 RC, the largest differential between first and second in A.L. since 2006.

2015

- Finished in the Top 10 of several of the American League's offensive categories including average (9th), runs (3rd), home runs (T-3rd), walks (92, 3rd), OBP (2nd) and slugging (1st)...One of two Angels to ever lead the league in slugging percentage, joining Bobby Grich in 1981 (.543).
- ◆ Finished second in the A.L. MVP race...Garnered 304 points (seven first-place votes), 81 points behind Toronto's Josh Donaldson...Marked fourth consecutive season finishing in the Top 2 of the A.L. MVP race...Joined Yogi Berra as the only players to accomplish the feat...Is one of five players to finish second in the MVP vote at least three times during their careers: Stan Musial (4 times), Ted Williams (4), Albert Pujols (4) and Mickey Mantle (3).

TROUTSTANDING

Youngest players to hit for cycle in A.L. history Player Age Season Team Mike Trout 21 yrs. 288 days 2013 Angels Alex Rodriguez 21 yrs. 313 days 1997 Mariners 1964 Jim Fregosi 22 yrs. 115 days Angels

HOME RUNS

- One of 11 American Leaguers to hit 40 home runs in a season prior to their age 24-year-old campaign and first Angel since Troy Glaus did so in 2000 (47 HR).
- Hit 26 home runs prior to the All-Star Break, tying the franchise record...One of six A.L. players with 25 homers before the All-Star break in their age 23-year-old season or younger...2015 marks second season with at least 20 home runs prior to Midsummer Classic, joining Albert Pujols (2001-03), Jose Canseco (1986 and 1988) and Eddie Mathews (1955 & 1953) as the only players to accomplish the feat prior to their age-24-year-old season.He and Albert Pujols were just the fourth pair of teammates to log 25 home runs before the All-Star break and first since Ken Griffey Jr. and Alex Rodriguez did so for the Mariners in 1998.
- For second straight season, homered in first at-bat of the season (both came vs. Felix Hernandez).

ALL-STAR GAME

- Tabbed an All-Star for the fourth time in his career (fourth full season)...Went 1-for-3 with a home run, a walk and two runs scored en route to capturing second career All-Star Game MVP award (also, 2014)...Was the first player ever to win the award in consecutive seasons and just the fourth to be named the Midsummer Classic MVP multiple times in his career.
- Hit sixth leadoff home run in All-Star Game history and first since Bo Jackson in 1989 at Anaheim Stadium...With a single in 2012, a double in 2013, a triple in 2014 and a homer in 2015 (all in his first at-bat of the game), joined Lou Whitaker, George Brett and Ted Williams as the only players to tally an All-Star Game cycle during their career.

FIELDING

Played flawless defense in 156 games in center field (1362.2 innings)...Was the first Angels center fielder to play at least 150 games in a single season without committing an error and just the second Halo outfielder to do so (Brian Downing in 1982)...Was the first American League center fielder to accomplish the feat since Curtis Granderson in 2012 and just the fourth (fifth occurrence) to do so since 2000.

MISC

- One of seven players all-time to score 100 runs, tally 40 home runs and steal 10 bases in an age-23-year-old season or younger: Troy Glaus in 2000, Alex Rodriguez in 1999 and 1998, Ken Griffey Jr. in 1993, Jose Canseco in 1988, Reggie Jackson in 1969 and Orlando Cepeda in 1961.
- Named the American League Player of the Month for July...His 12 homers led the Majors while the 24 RBI were tied for first...12 home runs marked the most hit in a single month in his career and tied a franchise record for home runs in the month of July.

2014

- Named unanimous winner of American League Most Valuable Player Award as voted on by the Baseball Writers' Association of America (BBWAA) after batting .287 (173/602) with 39 doubles, nine triples, 36 home runs, 111 RBI, 83 walks, 16 stolen bases and 115 runs scored with Angels...Third Halo to win the award, joining Vladimir Guerrero (2004) and Don Baylor (1979).
- Tallied a total of 420 points (all 30 first-place votes) and finished 191 votes ahead of second-place finisher Victor Martinez...Just 17th unanimous winner (18th occurrence) in MVP voting process (10th in A.L. history) and youngest ever to accomplish the feat.





- Set career highs in home runs and RBI while matching a career best in doubles and triples.
- Ranked in Top 10 in several A.L. offensive categories including runs (115, 1st), RBI (111, 1st), extra-base hits (84, 1st), triples (9, 3rd), slugging percentage (.561, 3rd), walks (83, 4th), home runs (36, T-4th), doubles (39, 6th), OBP (.377, 7th).
- Just fourth player since 1901 with 115 runs scored, 35 doubles, five triples and 35 home runs in his age-22-year-old season or younger: Alex Rodriguez in 1998, Joe DiMaggio in 1937 and Hal Trosky in 1934.

CO	ന	nn.	വ	V٥	ПΜ
SO	ЫU	UIJ.	. au	ΥU	UN

Youngest MVPs in baseball history

<u>Player</u>	<u>Year</u>	<u>Club</u>	<u>Age</u>
Vida Blue	1971	OAK	22 yrs., 64 days
Johnny Bench	1970	CIN	22 yrs., 298 days
Stan Musial	1943	STL	22 yrs., 316 days
Cal Ripken Jr.	1983	BAL	23 yrs., 39 days
Mike Trout	2014	LAA	23 yrs., 52 days

AWARDS

- ◆ Named to third consecutive All-Star game, fourth A.L. outfielder with three All-Star selections before turning 23, joining Mickey Mantle, Al Kaline and Ken Griffey Jr...Named as Ted Williams Most Valuable Player of Midsummer Classic after going 2-for-3 with a double, triple, two RBI and a run scored...Joined Ken Griffey Jr. in 1992 and Ted Williams in 1941 to have multiple extra-base hits in an All-Star Game before turning 23...At 22 years, 342 days old, is second-youngest player to win award, behind only Ken Griffey, Jr. (1992) at 22 years, 236 days...Fourth Angel to win award, joining Leon Wagner (1962), Fred Lynn (1983) and Garret Anderson (2003).
- Won third consecutive Louisville Silver Slugger Award (for more info, see Career Summary section).
- Finished first half of season batting .310 (107/345) with 26 doubles, five triples, 22 home runs, 73 RBI and 65 runs scored...Since 1914, is one of five players to log 25 doubles, 20 home runs and 5 triples before All-Star break: Duke Snider in 1954, Chuck Klein in 1932, Chick Hafey in 1929 and Lou Gehrig in 1927.

- ◆ One of eight players (ninth occurence) in A.L. history to log a 35-homer campagin prior to their age-23 season: Alex Rodriguez (1996 and 1998), Juan Gonzalez (1992), Boog Powell (1964), Ted Williams (1941), Joe DiMaggio (1937), Hal Trosky (1934) and Jimmie Foxx (1930).
- First Angel with 35-or-more home runs since Vlad Guerrero in 2004.
- Hit game-tying grand slam in bottom of 8th June 6 off Chris Sale...Marked second career grand slam...Was the second grand slam in club history to tie a game in the 8th inning or later (also, Mark Ryal, Sept. 10, 1987 vs. TEX).
- Homered in first at-bat of the season...Was 49th home run hit by a Halo on Opening Day...Home run also marked 400th career hit

ALL-STAR AND LEAGUE MVPS IN SAME SEASON

<u>Player</u>	<u>Seasons</u>	<u>Club</u>
Maury Wills	1962	Los Angeles Dodgers
Willie McCovery	1969	San Francisco Giants
Steve Garvey	1974	Los Angeles Dodgers
Roger Clemens	1986	Boston Red Sox
Cal Ripken Jr.	1991	Baltimore Orioles
Mike Trout	2014	Los Angeles Angels

RBI

- Led American League with 111 RBI and established a new career high (97 RBI in 2013)...Just second Halo to lead league in runs batted in: Don Baylor (139 in 1979).
- First Angel with at least 110 RBI since Vlad Guerrero in 2007 (125)...Is one of three Angel center fielders with 100 RBI seasons: Garret Anderson in 2000 (117 RBI) and Jim Edmonds in 1995 (107).

- ◆ Is one of five players all-time with 35 HR and 105 RBI batting 2nd: Eddie Matthews 46, 114 in 1959; Alex Rodriguez 38, 114 in 1998; Jay Bell - 38, 111 in 1999 and Aaron Hill - 36, 108 in 2009.
- One of nine players all-time to drive in 100 runs from the No. 2 slot in the order and first since Aaron Hill's 108 in 2009.

2013

- ◆ Ranked in the A.L. top 10 in several offensive categories including: average (.323, 3rd), hits (190, T-4th), runs (109, 1st), doubles (39, T-7th), triples (9, 2nd), RBI (97, 9th), walks (110, 1st), slugging (.557, 4th), OBP (.432, 2nd) and stolen bases (33, 8th)...First Major Leaguer to lead league in walks and runs scored since Jeff Bagwell in 1999 with Houston and first A.L. player to do so since Frank Thomas in 1994.
- Also first player in A.L. history with 25 home runs, 30 stolen bases and 100 walks in a single season.
- Joined Ty Cobb (1915) and Lenny Dykstra (1993) as only players since 1900 to tally 190 hits, 100 walks and 30 stolen bases in a season.

LOOK-ALIKES

Players with 350 H. 200 R and 175 BB before their age-22 season

<u>Player</u>	<u>Years</u>	Hits / Runs / Walks
Jimmie Foxx	1925-1929	372 / 241 / 178
Mel Ott	1926-1930	570 / 359 / 203
Ted Williams	1939-1940	378 / 265 / 203
Mickey Mantle	1951-1953	398 / 260/ 197
Al Kaline	1953-1956	540 / 268 / 175
Ken Griffey Jr.	1989-1991	478 / 228 / 178
Mike Trout	2011-2013	399 / 258 / 186





- Set a new franchise record by reaching base safely 309 times...Also broke Rickey Henderson's mark (301) for times on base by a player in his age-21 or younger season.
- Became second-youngest player with 25 home runs and 30 stolen bases in a season...Only player younger was Trout himself in 2012.

WALKS

- ◆ Led A.L. in walks with 110...Third-youngest player (22 yrs. 53 days) to lead a league in free passes since 1900: Donie Bush, 1901, 21 yrs., 360 days led the A.L. and Joe Morgan, 1965, 22 yrs., 14 days led the N.L.
- According to STATS, was the fourth-youngest A.L. player to draw 100 walks, trailing only Ted Williams (21 yrs. 23 days in 1939), Rickey Henderson (21 yrs. 259 days in 1980) and Jimmie Foxx (21 years, 341 days in 1929).
- ▶ Joined John McGraw, Jimmie Foxx, Mel Ott, Ted Williams and Rickey Henderson as the only players to collect at least 100 walks in their age-21 or younger season.

PHING

◆ Led the American League in runs scored (109) for the second straight season...Was the first player to lead either league in runs in consecutive campaigns since Albert Pujols in 2009 and 2010 and the first Angel ever to accomplish the feat.

MISC

- For the second straight season, led the Majors in WAR (Wins Above Replacement)...By Fangraphs WAR, his 10.4 WAR in 2013 and his 10.0 WAR in 2012 make him the eighth player in MLB history to post 10 WAR in back-to-back seasons, joining Ty Cobb, Babe Ruth, Rogers Hornsby, Ted Williams, Mickey Mantle, Willie Mays and Barry Bonds.
- ◆ Finished the first half batting .322 (119/370) with 65 runs scored, 29 doubles, eight triples, 15 HR and 59 RBI...
 Joined Lou Gehrig (1927), Chuck Klein (1932) and Duke Snider (1954) as the only Major Leaguers since 1916 to have at least 25 doubles, five triples, 15 home runs and 115 hits before the All-Star break.
- Played 300th career game Aug. 17...Joined Ted Williams and Wade Boggs as the only players since 1935 with at least 360 hits and 150 walks in their first 300 games...Also joined Joe DiMaggio, Ernie Banks, Willie Mays and Nomar Garciaparra as the only Major Leaguers to log 15 triples and 55 home runs in their first 300 tilts.
- For the second straight season, named by Baseball America as the Major League Player of the Year.

2012

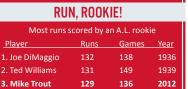
- ♦ In voting by BBWAA, named unanimous winner of American League Rookie of Year, becoming just second Angel to win award (Tim Salmon in 1993)...Received all 28 first-place votes, making him 18th unanimous selection in history of award and just eighth in A.L. history.
- Finished 2nd in voting for A.L. Most Valuable Player Award... Recieved six first-place votes and 281 total points...Highest finish by a rookie in MVP race since Ichiro Suzuki won award in 2001
- Finished year in A.L.'s top five in several offensive categories including average (2nd), runs scored (1st, led Majors), steals (1st, led Majors), slugging (.564, 3rd) and on-base percentage (.399, 3rd)...Became first player to hit above
 - .320 with 30 HR and 125 runs scored since Albert Pujols in 2005 and first A.L. player to do so since Manny Ramirez in 1999 (w/ CLE).
- Became first player in Major League history to steal 45 bases, score 125 runs and hit 30 home runs in a single season...Also is only Major Leaguer to ever hit .320 or above with 30 homers and 45 steals in single campaign... Fell one stolen base shy of joining Barry Bonds and Eric Davis as only players to post a 30-HR/50-SB season.
- First rookie in MLB history to record a 30-HR/40-SB season...One of six rookies to hit .320 or above with 30 or more home runs: Hal Trosky .330, 35 HR in 1934, Ted Williams .327, 31 HR in 1939, Walt Dropo .322, 34 HR in 1950, Tony Oliva .323, 32 HR in 1964 and Albert Pujols .329, 37 HR in 2001.
- Missed first 20 games of Major League season after starting year with Triple-A Salt Lake...Recalled April 28 after batting .403 (31/77) with four doubles, five triples, a home run and 13 RBI in 20 games with Bees.

HOME RUNS

- His 30 HR from leadoff spot are a new Angels franchise record...Since the start of 1974 season, his 30 home runs were tied with Nomar Garciaparra (30 HR in 1997) for most by a rookie leadoff hitter.
- With 30th home run (Sept. 30), joined Bobby Bonds (1977) as the only Angels to ever record a 30-HR/40-SB season... Was youngest player to ever reach 30 HR and 30 SB in a season (age 21).

FISH TALE

Prior to Trout's call-up on Apr. 28, the Angels posted a 6-14 record, tied for the 28th-best record in baseball and were averaging 3.7 runs per game...From Apr. 28 on, the club went 83-59, the second-best record in the A.L. (0.5 GB) and averaged 4.9 runs per game.





RUNS

- Led Majors with 129 runs...Became youngest player ever to lead A.L. in runs (21 years, 57 days).
- With his 125th run scored Sept. 28, set a new Angels single-season record, passing Vladimir Guerrero's mark of 124 runs in 2004.
- ▶ Had a streak of 15 consecutive games with a run scored from July 5-23...Tied longest such streak by an MLB rookie, set by Roy Hartsfield with Boston Braves in 1950 - ELIAS.

STOLEN BASES

- With his 49 stolen bases, became first Halo to lead Majors in steals since Chone Figgins' 62 in 2005...On August 23, became youngest player to steal at least 40 bases in a season since Ty Cobb in 1907.
- ◆ Successful on 49 of 54 stolen base attempts (90.7%)...90.7% success rate is tops in franchise history (min. 50 attempts).

TROUT'S CLOUT

111001 0 02001								
Age-20 season batting .320+ with 30 home runs								
<u>Player</u>	<u>Season</u>	Average / Home Runs						
Mel Ott	1929	.328 / 42 HR						
Ted Williams	1939	.327 / 31 HR						
Alex Rodriguez	1996	.358 / 36 HR						
Mike Trout	2012	.326 / 30 HR						

DEFENSE

 Posted .988 fielding percentage in outfield, including a .993 showing in center...Robbed approximately four home runs in 2012, becoming one of four players since 2004 to have four robberies in a season: Nook Logan (2005 Tigers), Gary Matthews Jr. (2006 Rangers) and Adam Jones (2009 Orioles)...According to FanGraphs, saved 22 runs on defense which ranked fifth in Majors.

PRE-ALL-STAR BREAK

- Hit .341 (88/258) with 15 doubles, 12 home runs, 40 RBI and 26 stolen bases in 64 games before All-Star break... Finished first half of season leading A.L. in average...According to ELIAS, was the first A.L. rookie to lead league in average at the break since Jim Gentile in 1960 (.328).
- Became first player in franchise history to steal 25 bags and hit 10 home runs before break.

- According to Baseball-Reference.com, his 10.7 Wins Above Replacement (WAR) was best for any player since Barry Bonds' back-to-back seasons of 11.6 (2001-03)...Only three players 25 or younger posted a better WAR: Babe Ruth - 11.6 in 1920 (age 25), Lou Gehrig - 11.5 in 1927 (age 24), Mickey Mantle - 11.1 in 1957 and 11 in 1956 (age 24 and 25)...The last center fielder to post a 10.5 WAR or higher was Willie Mays with 10.9 in 1965.
- Hit .353 with 18 HR and 31 stolen bases by the end of July, joining Rickey Henderson (.352, 16 HR, 47 SB in 1985) as only two players in Major League history to hit .350 or above with 15+ HR and 30 or more SB before August 1.
- Set A.L. record for July home runs by a rookie (10).
- After his first 81 games of season (on July 31), had scored 80 runs and driven in 55 RBI...The last rookie to do so was Joe DiMaggio (87, 83) in 1936 - ELIAS...Only one other player since 1920 has had as many hits (116), RBI (55) and SB (31) in his first 81 games of a season as Trout has had through his first 81 - George Sisler in 1922 - ELIAS.

PRIZED TROUT

Notable awards for Trout in 2012...

A.L. Rookie of the Year Louisville Silver Slugger Oscar Charleston Award (A.L.) BBWAA's Angels Team MVP

A.L. Player of the Month for July

Angels Team MVP Baseball America's Player of the Year A.L. Outstanding Rookie - Player's Choice Awards MLBPAA overall Heart and Hustle Award recipient A.L. Rookie of the Month - May, June, July & Aug.

A.I. All-Star

Baseball America's Rookie of the Year Sporting News' A.L. Rookie of the Year Wilson's Defensive Player of the Year Co-A.L.Player of the Week (June 10)

AWARDS

- ▶ Honored by Baseball America as its 2012 Player of the Year and Rookie of the Year...Became first player to win both awards in same season, and first Angel to win either award.
- Voted by his teammates as Club's team MVP...Joins Bobby Knoop (1964), Tim Salmon (1993) and Mark Trumbo (2011) as only rookies ever to win award.

ANGELS.COM







- ◆ Participated in his first career All-Star Game July 10, going 1-for-1 with a walk and a stolen base...Became youngest player to collect a hit in an All-Star Game since Al Kaline in 1955...Was seventh-youngest A.L. position player in history of the Midsummer Classic, including fifth-youngest A.L. All-Star outfielder ELIAS.
- Named both A.L. Player of the Month and Rookie of the Month for July...First A.L. position player to win both awards in same month.
- Received American League Rookie of Month honors in May, June, July and August...Was first rookie to ever win
 award in four consecutive months and first to receive honor four times in a season since Ichiro Suzuki in 2001.
- Nominated for Sports Illustrated's Sportsman of the Year.

2011

- Had contract selected by Angels July 8 and made MLB debut as starting center fielder (0/3) that evening...At age 19 years, 335 days, was youngest player to make MLB debut for Angels since May 30, 1971, when Andy Hassler debuted at age 19 years, 224 days...Third-inning bunt single off Michael Pineda July 9 vs. Seattle marked first Major League hit...RBI single in 6th July 15 at Oakland marked first career RBI...Hit first MLB HR (3-run) July 24 at Baltimore in front of several family members and friends in attendance from New Jersey...Two weeks shy of his 20th birthday, became third teenager to homer for Angels, joining Ed Kirkpatrick and Aurelio Rodriguez.
- Hit two home runs August 30 at Seattle (2/4, 3 R, 2 HR, 5 RBI)...At 20 years and 23 days old, became youngest Angel with two HR in a game (previously Tom Brunansky at 20 years, 234 days in 1981).
- ◆ Participated in the Arizona Fall League after season.

POSTSEASON SUMMARY

Made postseason debut in 2014 vs. Kansas City...Started all three games in center field...Went 1-for-12 (.083) with a home run, RBI and a run scored...Connected for solo home run in the first inning of Game 3...Gave the Angels their only lead of series...At 23 years, 59 days old, became youngest Angel to homer in the postseason, surpassing Dick Schofield's previous mark of 23 years, 323 days (homered in Game 3 of the ALCS vs. Baltimore).

DIVISION SERIES TOTALS

Year Club, Opp AVG G AB R H 2B 3B HR RBI SH SF HBP BB IBB SO SB CS GDP SLG OBP E 2014—LAA, KC .083 3 12 1 1 0 0 1 1 0 0 0 3 0 2 0 1 0 .333 .267 0

NOTABLE MINOR LEAGUE AWARDS AND HONORS

- 2011 Baseball America's 2011 Minor League Player of Year...Sporting News' Minor League Player of the Year...
 Topps Double-A All-Star...Texas League Mid-Season and Post-Season All-Star...MLB.com Organizational All-Star...Arizona League Rising Stars Game...Baseball America Minor League All-Star...MLB Futures Game Selection.
- 2010 Midwest League Most Valuable Player...Prospect of the Year in both the California and Midwest Leagues...
 Midwest League Mid-Season and Post-Season All-Star...MiLB.com Organizational All-Star...Baseball America
 Minor League All-Star...MLB Futures Game Selection...Topps Class-A All-Star...Selected to USA Baseball roster
 for the Pan American Games/World Cup Qualifying Tournament.
- ◆ 2009 Arizona League Post-Season All-Star.

CAREER TRANSACTIONS

- June 9, 2009...Selected by the Angels in the 1st round (25th overall) of the First-Year Player Draft.
- Mar. 28, 2014....Signed six-year extension with the Angels.
- Mar. 20, 2019....Signed 12-year extension with the Angels.

PERSONAL/MISC

- Michael Nelson Trout...On Twitter: @MikeTrout.
- He and wife Jessica (married Dec. 16, 2017) welcomed their first child, son Beckham Aaron Trout on July 30,2020...
 Beckham's middle name is a tribute to Jessica's late brother, Aaron Cox
- Mike and Jessica have collaborated with the sports apparel brand Tiny Turnip to create a campaign titled "Your Game Isn't Over Yet...Proceeds of sales from the campaign's exclusive shirtare donated in support of the American Foundation for Suicide Prevention...For more information on the program, click <u>HERE.</u>
- During 2021, was one of six Major League players featured in large photos outside of Major League Baseball's new headquarters in New York City...The building is located directly across the street from Radio City Music Hall.
- Was the focal point in MLB Network Presents documentary series, Mike Trout: Millville to MVP, which debuted in April 2017...In 2018, was the focus of an episode of ESPN's E60.
- Is an avid hunter in offseason...Also enjoys fishing, golfing, table tennis (ping-pong) and weather forecasting.
- Active participant in the Angels Baseball Foundation's monthly visits to the Children's Hospital of Orange County.
- Has appeared on cover of several major publications including Men's Health, Sports Illustrated & ESPN The Magazine.
- On July 24, 2015, the Club unveiled a life-size bobblehead of Trout to commemorate his MVP Award...The bobblehead currently sits on the Terrace Level near Section 221.



- ♦ In 2014, President Obama referred to Trout during a speech discussing the versatility of the farm bill..."It's like Mike Trout, for those of you who know baseball. It's somebody who's got a lot of tools and multitasks."
- During the 2014 season, Nike debuted the Nike Lunar Vapor Trout...Is just the second baseball player to have his own signature Nike shoe, joining Ken Griffery Jr....Company released the second edition in 2015, third in 2016, fourth in 2017, fifth in 2018 and sixth in 2019.
- Had scholarship to East Carolina University before being drafted by Angels...Switched from shortstop to outfield as a senior at Millville H.S. in New Jersey...Set the New Jersey high school record with 18 home runs as a senior...Tossed a no-hitter against Egg Harbor Township...At one point during career, tried to switch hit...Was an All-Conference basketball player and was the high school's quarterback and safety...In 2013, high school renamed their baseball field after him.
- ◆ Father, Jeff, played in Twins farm system after being drafted by Minnesota in the 5th round out of the University of Delaware...Prior to his retirement, Jeff Trout taught and coached football at Millville H.S.
- Originally signed by Angels scout Greg Morhardt...Morhardt played in minor leagues with Jeff Trout...Only player to appear at the MLB Network studios for 2009 Draft.

MISCELLANEOUS STATS

TWO-HR GAMES (20)

Aug. 10, 2020 vs. Oakland July 3, 2019 at Texas Sept. 8, 2018 at Chicago (A.L) June 11, 2018 at Seattle Sept. 17, 2015 at Minnesota July 10, 2015 at Seattle June 17, 2014 at Cleveland Aug. 5, 2020 at Seattle June 19, 2019 vs. Toronto July 25, 2018 vs. Chicago (A.L.) Sept. 29, 2017 vs. Seattle July 26, 2015 vs. Texas Apr. 17, 2015 at Houston Aug. 30, 2011 at Seattle July 7, 2019 at Houston April 5, 2019 vs. Texas June 12, 2018 at Seattle Aug. 19, 2017 at Baltimore July 8, 2015 at Colorado Sept. 13, 2014 vs. Texas

CAREER GRAND SLAMS (6)

June 19, 2019 at Toronto July 26, 2015 vs. Texas April 6, 2019 vs. Texas June 7, 2014 vs. Colorado Sept. 17, 2015 at Minnesota Apr. 20, 2013 vs. Detroit

CAREER LEADOFF HOME RUNS (5)

Sept. 28, 2012 at Texas Aug. 8, 2012 vs Boston Sept. 9, 2012 vs Detroit Aug. 18, 2012 vs Tampa Bay Sept. 8, 2012 vs Detroit

CAREER WALK-OFF HITS / RBI (3)

July 17, 2015 vs. BOS (Solo HR; 9th)

July 4, 2014 vs. HOU (Solo HR; 9th)

May 15, 2014 vs. TB (3-run HR; 9th)

ALL-STAR GAME RECORD

Year Club, Site	AVG	G	AB	R	Н	2B	3B	HR	RBI	SH	SF	HBP	BB	IBB	SO	SB	CS G	DP SLG	OBP	E
2012-A.L., KC	1.000	1	1	0	1	0	0	0	0	0	0	0	1	0	0	1	0	0 1.000	1.000	0
2013-A.L., NYM	.333	1	3	0	1	1	0	0	0	0	0	0	0	0	0	0	0	1 .667	.333	0
2014-A.L., MIN	.667	1	3	1	2	1	1	0	2	0	0	0	0	0	0	0	0	0 1.667	.667	0
2015-A.L., CIN	.333	1	3	2	1	0	0	1	1	0	0	0	1	0	1	0	0	0 1.333	.500	0
2016-A.L., SD	.333	1	3	0	1	0	0	0	0	0	0	0	0	0	1	0	0	0 .333	.333	0
2017-A.L., MIA							did.	NOT P	LAY D	UE TO	INJ	URY								
2018-A.L., WAS	.500	1	2	1	1	0	0	1	1	0	0	0	1	0	0	0	0	0 2.000	.667	0
2019-A.L., CLE	.000	1	2	0	0	0	0	0	0	0	0	0	0	0	0	0	0	0 .000	.000	0
2021-A.L., COL							did.	NOT P	LAY D	UE TO	INJ	URY								
TOTALS	.412	7	17	4	7	2	1	2	4	0	0	0	3	0	2	1	0	1 1.000	.500	

CAREER FIELDING


POS	PCT	G	PO	Α	E	TC	DP
OF	.993	1271	2941	38	20	2999	10

TROUT'S CAREER HIGHS

	SEASON		GAME
AVG	.326 — 2012	Н	5 — 2 times; last, 9/8/18 at CWS
Н	190 — 2013	HR	2 — 20 times; last, 8/10/20 vs. OAK
R	129 — 2012	R	4 — 6 times; last, 8/29/20 vs. SEA
2B	39 — 2014 & 2013	2B	3 — 5/26/18 at NYY
HR	45 — 2019	RBI	7 — 6/19/19 at TOR
RBI	111 — 2014	SB	3 — 3 times; last, 8/6/12 at OAK
SB	49 — 2012	Hit Streak	17 — Apr. 17 - May 5, 2017







JUSTIN UPTON

#10

BORN: AUG. 25, 1987 OPENING DAY AGE: 34
BIRTHPLACE: NORFOLK, VA RESIDES: SCOTTSDALE, AZ

MLB SERVICE: 14 YEARS, 60 DAYS

ACQUIRED: FROM DETROIT IN EXCHANGE FOR A PTBNL

(RHP ELVIN RODRIGUEZ) AND RHP GRAYSON LONG, AUG. 31, 2017 SIGNED THRU: 2022; SIGNED FIVE-YEAR CONTRACT, NOV. 2, 2017

HEIGHT: 6-1 WEIGHT: 215 BATS: R THROWS: R

UPTON'S LIFETIME PLAYING RECORD

Year Club	AVG	G	AB	R	Н	2B	3B	HR	RBI	SH	SF	HBP	ВВ	IBB	SO	SB	CS	GDP	OBP	SLG	E
2006—South Bend	.263	113	438	71	115	28	1	12	66	0	6	5	52	3	96	15	7	6	.343	.413	6
2007—Visalia	.341	32	126	27	43	6	2	5	17	0	2	3	19	1	28	9	4	2	.433	.540	3
Mobile	.309	71	259	48	80	17	4	13	53	0	5	5	37	3	51	10	7	6	.399	.556	5
ARIZONA	.221	43	140	17	31	8	3	2	11	0	0	1	11	4	37	2	0	3	.364	.283	5
2008—ARIZONA	.250	108	356	52	89	19	6	15	42	0	3	4	54	6	121	1	4	3	.463	.353	11
Tucson (1)	.279	15	61	13	17	3	1	3	10	0	0	0	7	0	26	2	0	0	.353	.508	2
2009—ARIZONA	.300	138	526	84	158	30	7	26	86	1	4	2	55	3	137	20	5	10	.532	.366	12
Visalia (1)	.250	2	8	1	2	0	0	1	6	0	0	0	1	0	3	1	0	0	.333	.625	0
2010—ARIZONA	.273	133	495	73	135	27	3	17	69	1	7	4	64	5	152	18	8	20	.442	.356	4
2011—ARIZONA	.289	159	592	105	171	39	5	31	88	0	4	197	₹ 59	9	126	21	9	8	.529	.369	13
2012—ARIZONA	.280	150	554	107	155	24	4	17	67	0	6	5	63	5	121	18	8	7	.430	.355	5
2013—ATLANTA	.263	149	558	94	147	27	2	27	70	1	4	5	75	4	161	8	1	12	.464	.354	4
2014—ARIZONA	.270	154	566	77	153	34	2	29	102	0	8	6	60	1	171	8	4	10	.491	.342	8
2015—SAN DIEGO	.251	150	542	85	136	26	3	26	81	0	5	4	68	5	159	19	5	10	.454	.336	3
2016—DETROIT	.246	153	570	81	140	28	2	31	87	0	2	4	50	3	179	9	4	15	.465	.310	4
2017— DETROIT	.279	125	459	81	128	37	0	28	94	0	1	3	54	2	147	10	5	6	.362	.542	4
LAA	.245	27	98	19	24	7	0	7	15	0	0	0	17	1	33	4	0	3	.357	.531	1
2018—LAA	.257	145	533	80	137	18	1	30	85	0	6	10	64	1	176	8	2	12	.463	.344	4
2019 — Inland Empire (1).333	6	21	7	7	1	0	2	6	0	0	0	4	0	5	0	0	0	.440	.667	0
LAA	.215	63	219	34	47	8	0	12	40	0	5	0	32	0	78	1	1	5	.416	.309	4
2020—LAA	.204	42	147	20	30	5	0	9	22	0	1	7	11	0	43	0	2	6	.422	.289	2
2021—LAA	.211	89	318	47	67	12	0	17	41	0	3	1	39	0	107	4	1	11	.409	.296	2
Salt Lake (1)	.143	2	7	1	1	0	0	1	1	0	0	0	1	0	4	0	0	0	.250	.571	0
MAJOR TOTALS	.262	1828	6673		1748	349	38		1000	3	59		779		1948	151	59	141	.471	.343	89
A.L. TOTALS	.250	644	2344	363	573	115	3	134	384	7	18	_	270	7		36	15	58	.327	.468	21
N.L. TOTALS	.271	1184	4329	694	1175	234	35		616	3	41		509		1185	115	44	83	.352	.473	68
MINOR TOTALS	.288	241	920	168	265	55	8	37	159	0	13	13	121	7	213	37	18	14	.374	.486	20

★ led or tied for league lead

(1) rehab assignment

Disabling Injuries: 2021 — Right low back strain; disabled June 25 (retro to June 23)-July 22

Right lumbar strain; Sept. 5-end of season

2019 — Left foot turf toe; disabled Mar. 28 (retro to Mar. 25)-June 17
 2018 — Left index finger laceration; disabled Aug. 21 (retro to Aug. 19)-30

2009 — Right ribcage muscle strain; disabled Aug. 6-26

2008 — Left oblique muscle strain; disabled July 9-Aug. 29

2021 SEASON

- Completed fifth season (fourth full) with the Angels...Logged 17 home runs and 41 RBI, his highest totals since 2018.
- Tallied 1,000th career RBI Aug. 28 vs. San Diego...Became one of eight active players to reach the mark, joining Albert Pujols, Miguel Cabrera, Robinson Cano, Nelson Cruz, Evan Longoria, Joey Votto and Ryan Zimmerman.
- Recorded 150th career stolen base June 19th.
- Hit .313 (30/96) in the leadoff position with eight doubles, five home runs and 14 RBI...Has hit three leadoff home runs this season...On

May 25-26, became first Angels player to hit a leadoff home run in consecutive games since Mike Trout on Sept. 8-9, 2012...1,777 career games at the time of first leadoff appearance were the most for any player since Hall of Famer Ivan Rodriguez did it in his 1,984th career game on August 16, 2006 for Detroit.



	ATE	יטטכ חווא כא	пп
<u>Player</u>	<u>HR</u>	<u>Player</u>	<u>HR</u>
Albert Pujols	679	Joey Votto	331
Miguel Cabrera	502	Justin Upton	324
Nelson Cruz	449	Evan Longoria	317
G. Stanton	347	Mike Trout	310
Robinson Cano	334		



 Made two different stints on the I.L...Missed 21 games in June and July with a right low back strain and 26 games at the end of the season with a right lumbar strain.

CAREER SUMMARY

- 15-year Major League veteran begins fifth full season with the Angels...Signed five-year contract extension Nov. 2, 2017...For more contract info, see Career Transactions section below.
- Is the only active player with 300+ home runs, 150 stolen bases, and 1,000 RBI and the 36th player to reach the milestone
- Tallied 300th career homer July 29 vs. Seattle...Hit 275th career home run July 14, 2018 at Dodger Stadium...One of nine active players with at least 300 career home runs (see chart above)...Tallied 1,000th career RBI Aug. 28, 2022 vs. San Diego... Recorded 150th career stolen base June 19, 2022.
- ◆ Selected to the National League All-Star team three times (2009, 2011, 2015)...Three-time Silver Slugger Award recipient: 2011 with Arizona, 2014 with Atlanta and 2017 with the Tigers/Angels.
- Named the National League Player of the Month twice in career: May 2009 and April 2013.
- Made Major League debut with Arizona Aug. 2, 2007 vs. San Diego...Tallied first hit Aug. 4 at Los Angeles (N.L) and first home run Aug. 7 vs. Pittsburgh.

MAJOR LEAGUE SUMMARY

2020

- Completed fourth season (third full) with the Angels and 14th of career.
- After opening the season posting a .099 (7/71) with three home runs and seven RBI, hit .303 (23/76) with five doubles, six home runs, 15 RBI and a 1.003 OPS over his final 22 games.
- Hit 300th home run of career on July 29.

2019

- ◆ Limited to 63 games due to injury in second full season with the Angels...Missed the first 72 games of the season due to left foot turf toe...Initially suffered the injury colliding with the wall during the Club's annual Freeway Exhibition Series... Missed the final 15 games of the season with patellar tendonitis in his right knee...Received a PRP injection Sept. 20.
- Despite limited playing time, tallied 12 home runs...Two home runs away from 300 in career.

2018

- In first full season with the Angels, set a new franchise record for home runs by a left fielder (30)...Eclipsed Garret Anderson's previous mark of 29 (2002 and 2003)...Was the first Angels outfielder other than Mike Trout to log a 30-homer season since Vladimir Guerrero in 2006 (33 HR).
- Among A.L. left fielders, ranked third in home runs, fourth in RBI, fourth in average, sixth in hits, and seventh in runs scored...Marked sixth straight season with at least 25 home runs (for more info, see chart to right).
- Posted a .277 (73/264) clip with 22 home runs and 57 RBI at Angel Stadium compared to .238 (64/269) with eight home runs and 28 RBI on the road
- Tallied seven outfield assists with a .987 fielding percentage...The .987 mark as a left fielder ranked third in the A.L.

2017

- Acquired by the Angels from the Tigers Aug. 31 for a Player to be Named Later (RHP Elvin Rodriguez) and RHP Grayson Long...Combined between the two Clubs to establish career highs in doubles (44), home runs (35), RBI (109), extra-base hits (79), slugging percentage (.542) and OPS (.904)...Led the Angels in homers following acquisition.
- Among A.L. leaders, finished in the Top 10 in RBI (4th), extra-base hits (4th), doubles (T-4th), runs (T-7th), home runs (9th), slugging pct. (7th) and OPS (8th)...Was the first American League left fielder with 35 home runs, 100 RBI and 100 runs scored since Jason Bay in 2009.
- · Won third career Louisville Silver Slugger Award (2011 and 2014)...Was the first Angels outfielder to win the award other than Trout since Torii Hunter in 2009.
- Named a finalist for the Rawlings Gold Glove Award in left field after posting a .976 fielding percentage (8 errors/335 total chances)...Nine outfield assists were tied for third by an American League left fielder.

- ◆ Tied a then career-best 31 home runs during first season with the Tigers...Marked second career 30-home run campaign and sixth 25+ home run season.
- Connected for 200th career home run July 18 vs. Minnesota...Was the 10th active player to reach 200 homers in his age-28 season: Adrian Beltre, Ryan Braun, Jay Bruce, Miguel Cabrera, Prince Fielder, Albert Pujols, Alex Rodriguez, Giancarlo Stanton, and Mark Teixeira.
- ▶ Named A.L. Co-Player of the Week for period ending Sept. 25...Hit .400 (10/25) with three home runs and six RBI... Marked fourth career Player of the Week honors.
- Led the American League with 12 home runs in September. The 12 homers were the most by a Tiger in the month of September since Hank Greenberg hit 16 in Sept. 1946.







2015

- In first season with San Diego, was tabbed as a National League All-Star for the third time in career...Tallied a hit and a stolen base in the Midsummer Classic and joined Tony Gwynn as the only Padres with a hit and steal in the All-Star Game.
- Led the Club in runs scored (85), home runs (26), walks (68) and stolen bases (19)...Was the third Padre to lead the team
 in both home runs and steals: Reggie Sanders in 1999 and Dave Winfield in 1976.
- Logged 600th career RBI Aug. 21 vs. St. Louis.

2014

- Received second career Silver Slugger Award during second season with Atlanta...Finished the season second in the
 National League in RBI (102), tied for fourth in home runs (29), sixth in slugging (.491) and seventh in total bases (278).
- Named National League Player of the Week for the period ending Apr. 13...Hit .591 (13/22) with eight runs scored, four home runs and eight RBI.
- ◆ Tallied 1,000th hit of career and 500th career RBI with a fourth-inning home run Aug. 10 vs. Washington.
- On Sept. 27, he and brother B.J. became the first pair of brother teammates to homer and notch an outfield assist in the same game.

2013

- In first season with the Braves, ranked tied for fourth in the N.L. with 27 home runs while his 75 walks were good for seventh.
- Combined to homer in the same game with brother B.J. three different times...Were the fifth set of brothers to homer
 as teammates in the same game at least three different times.
- Hit five home runs in first five games as a Brave...Per ELIAS, was the first player ever with five home runs in his first five games with a team.
- Named National League Player of the Month in April after batting .298 (28/94) with 22 runs score and an N.L.-leading 12 home runs.

2012

- Completed sixth and final season with Arizona, setting a new career high with 107 runs scored...The 107 runs ranked second in the National League.
- Connected for 100th career home run Aug. 3 at Philadelphia...Became the fifth player in Diamondbacks history to tally 100 homers, joining Steve Finley, Luis Gonzalez, Mark Reynolds and Chris Young...Brother B.J. also hit 100th home run on the same evening...Became the sixth pair of brothers to reach the 100-homer plateau: Roberto and Sandy Alomar Jr., Bret and Aaron Boone, Ken and Clete Boyer, Joe and Vince DiMaggio and Bob and Irish Meusel.

2011

- In fifth season with the Diamondbacks, was tabbed as a National League All-Star for the second time in career...
 Finished fourth in the N.L. MVP vote (Ryan Braun).
- ◆ Captured first Louisville Silver Slugger Award and was named to *The Sporting News'* N.L. All-Star Team.
- Logged a career-best 31 home runs to become just the 10th player in franchise history to reach the 30-homer mark...
 Finished in the National League's top 10 in several categories, including doubles (39, 2nd), runs scored (105, T-3rd), extra-base hits (75, T-3rd), home runs (9th) and slugging (.529, 1st).
- Became the 15th player all-time to record 20 steals and 30 home runs prior to age-24 season...He and brother, B.J., were the first set of brothers to reach the 20 HR/20 SB mark in the same season.
- Won first career N.L. Player of the Week Award for the period ending June 19 after batting .552 (16/29) with a home run and seven RBI...Shared N.L. Player of the Week honors with Cameron Maybin for the period ending July 24.

2010

- Played in 133 games in fourth season with Arizona...Named the Diamondbacks nominee for the Roberto Clemente Award.
- Recorded a career-best .985 fielding percentage after committing just four errors...Had a career-best 47-game errorless streak from Apr. 23-June 16.

2009

- In third big league season (first full) with Arizona, set career highs in batting average (.300), slugging percentage (.532) and triples (7).
- Joined Orlando Cepeda (1959) as the only player in MLB history to hit at least .300 with 25 home runs, 80 RBI and 20 stolen bases in a season prior to their age-22 season.
- Named to first career All-Star Team after batting .301 (95/316) with 19 doubles, five triples, 16 home runs and 51 RBI in the first half of the season.
- Named the National League Player of the Month for May after batting .373 (41/110) with 25 runs scored, eight doubles, four triples, seven home runs and 21 RBI.
- Placed on the disabled list Aug. 6-26 with a right rib cage muscle strain.





2008

- Limited to 108 games in second season with the Diamondbacks but was the youngest player in franchise history to tally 15 doubles and 15 home runs in a season.
- Logged five home runs through the Club's first 11 games...Only third player in Major League history under 21 to turn
 the trick.
- Placed on the D.L. from July 9-Aug. 29 with a left oblique muscle strain.

2007

- Appeared in 103 games between Double-A Mobile and Single-A Visalia before making Major League debut with Arizona Aug. 2 in San Diego...At 19 years, 342 days, was the youngest Diamondback to ever appear in a game.
- Tallied first hit Aug. 4 at Los Angeles (N.L)...Hit first home run Aug. 7 vs. Pittsburgh and finished a single shy of becoming
 the youngest player in Major League history to hit for the cycle.

POSTSEASON EXPERIENCE

◆ Has made appearances in three different postseasons, going 11-for-48 (.229) with two doubles, a triple, two home runs and four RBI...In 2013, started in all four of Atlanta's games during the Division Series against the Dodgers, batting .143 (2/14) with a double and four walks...During the 2011 NLDS vs. Milwaukee, went 4-for-20 (.200), including his first two career postseason home runs...Homered in Game 2 and Game 5 in Milwaukee...Made postseason debut with the Diamondbacks in 2007 at age 20...Went 3-for-5 (.600) with an RBI in Arizona's Division Series win over the Cubs...Batted .222 (2/9) with a double and triple in four games during the NLCS vs. Colorado.

DIVISION SERIES TOTALS

Year Club, Opp	AVG	G	AB	R	Н	2B	3B	HR	RBI	SH	SF	HBP	BB	IBB	SO	SB	CS (GDP	SLG	OBP	E
2007—ARI, CHC	.600	2	5	2	3	0	0	0	1	0	0	0	3	0	0	1	0	0	.600	.750	0
2011-ARI, MIL	.200	5	20	3	4	0	0	2	3	0	0	0	3	0	6	0	0	0	.500	.304	0
2013-ATL, LAD	.600	2	5	2	3	0	0	0	1	0	0	0	3	0	0	1	0	0	.600	.750	0
Totals	.231	11	39	7	9	1	0	2	4	0	0	0	10	0	10	1	0	0	.410	.388	0

CHAMPIONSHIP SERIES TOTALS

Year Club, Opp	AVG	G	AB	R	Н	2B	3B	HR	RBI	SH	SF	HBP	BB	IBB	SO	SB	CS (GDP	SLG	OBP	E
2007—ARI, CHC	.222	4	9	0	2	1	1	0	0	0	0	2	0	0	3	0	0	0	.556	.364	0

NOTABLE MINOR LEAGUE AWARDS AND HONORS

- 2007 USA Today's Minor League Player of the Year...Baseball America Minor League and Double-A All-Star...Baseball America's California League and Southern League Top Prospect...Southern League's Mid-Season and Post-Season All-Star...California League Player of the Week (Apr. 29)...Southern League Player of the Week (June 3).
- 2006 Midwest League Mid-Season All-Star...Ranked as Arizona's No. 1 prospect and baseball's ninth-best prospect by Baseball America.

CAREER TRANSACTIONS

- ◆ June 7, 2005...Selected by the Diamondbacks in the 1st round (1st pick) of the First-Year Player Draft.
- ◆ Mar. 3, 2010... Signed a five-year contract with the Diamondbacks.
- Jan. 24, 2013....Acquired by Braves along with INF Chris Johnson from the Diamondbacks for INF Nick Ahmed, RHP Randall Delgado, INF Brandon Drury, OF Martin Prado and RHP Zeke Spruill.
- Dec. 19, 2014....Acquired by the Padres along with RHP Aaron Northcraft in exchange for INF Dustin Peterson, LHP Max Fried. INF Jace Peterson and OF Mallex Smith.
- ◆ Jan. 20, 2016...Signed a six-year contract with the Tigers.
- Aug. 31, 2017...Acquired by the Angels from the Tigers for a PTBNL (RHP Elvin Rodriguez) and RHP Grayson Long.
- Nov. 2, 2017...Signed a five-year contract with the Angels.

PERSONAL/MISC

- ◆ Justin Irvin Upton...On Twitter: @JUST_JUP
- Married: Ashley Borror, Dec. 16, 2017...Couple has two daughters: Sydnee, Evyn...Daughter Evyn was diagnosed with Emanuel Syndrome, a rare genetic disorder which has led Justin and Ashley to become active in spreading ES awareness...Couple hosted a virtual 5K during the 2020 offseason.
- Favorite NFL team is the Pittsburgh Steelers.
- Brother, B.J., played 12 years in the Majors, last appearing in 2016 with San Diego and Toronto...Teammates with his brother in Atlanta in 2013 and 2014 and 2015 in San Diego...B.J. was originally drafted second overall by Tampa Bay in 2002; highest-drafted brothers in baseball history...Father, Manny, played baseball and football at Norfolk State.
- Played high school baseball at Great Bridge (VA)...One of six Major Leaguers (five first round picks) to come from Virgina Blasters AAU program in Tidewater region (also, Michael Cuddyer, B.J. Upton, David Wright, Ryan Zimmerman and Mark Reynolds)...Pinch-ran for the team before being old enough to make roster, when team featured his brother, Wright, Reynolds and Zimmerman.





Originally signed by Diamondbacks scout Greg Lonigro.

MISCELLANEOUS STATS TWO-HR GAMES (17)

Sept. 15 vs. SEA Aug. 18, 2017 vs. LAD June 20, 2016 vs. SEA Apr. 25, 2015 vs. LAD Apr. 26, 2013 vs. CHC

May 20, 2009 (2) at FLA

Sept. 23, 2017 at HOU Sept. 16, 2016 at CLE Aug. 26, 2015 at WAS Apr. 10, 2014 vs. NYM July 27, 2011 at SD May 6, 2009 at SD Sept. 16, 2017 vs. TEX Aug. 21, 2016 vs. BOS May 17, 2015 vs. WAS Aug. 1, 2013 vs. COL June 21, 2010 vs. NYY

CAREER GRAND SLAMS HOME RUNS (8)

April 16, 2021 vs. MIN June 11, 2017 at BOS July 23, 2011 vs. COL Aug. 4, 2017 at BAL May 24, 2015 at LAD June 2, 2009 at LAD July 30, 2017 vs. HOU May 17, 2013 vs. LAD

CAREER WALK-OFF HITS / RBI (11)

May 1, 2018 vs. BAL (RBI single; 9th) June 20, 2016 vs. SEA (Solo HR; 12th) Apr. 6, 2013 vs. CHC (Solo HR, 9th) May 18, 2011 vs. ATL (RBI single; 11th) Aug. 12, 2017 vs. MIN (2-run HR; 9th) Apr. 11, 2014 vs. WAS (RBI single; 10th) June 16, 2011 vs. SF (Solo HR; 10th) May 5, 2011 vs. COL (RBI single; 11th) June 4, 2017 vs. CWS (3-run HR; 9th) Aug. 16, 2013 vs. WAS (Solo HR; 10th) June 1, 2011 vs. FLA (RBI single; 9th)

CAREER LEADOFF HOME RUNS (3)

May 25, 2021 vs. TEX

May 26, 2021 vs. TEX

June 6, 2021 vs. TEX

ALL-STAR GAME RECORD

Year	Club, Site	AVG	G	AB	R	Н	2B	3B	HR	RBI	SH	SF	HBP	BB	IBB	SO	SB	CS (iDP	SLG	OBP	E
2009-	-N.L., StL	.000	1	2	0	0	0	0	0	0	0	0	0	0	0	0	0	0	0	.000	.000	0
2011-	N.L., ARI	.000	1	2	0	0	0	0	0	0	0	0	0	0	0	0	0	0	0	.000	.000	0
2015-	-N.L., CIN	1.000	1	1	0	1	0	0	0	0	0	0	0	0	0	0	1	0	0	1.000	1.000	0
2017-	A.L., MIA	.500	1	2	0	1	0	0	0	0	0	0	0	0	0	1	0	0	0	.500	.500	0
TOTAL	S	.286	4	7	0	2	0	0	0	0	0	0	0	0	0	1	1	0	0	.286	.286	_

CAREER FIELDING

POS	PCT	G	PO	Α	E	TC	DP
OF	.974	1711	3246	61	87	3394	8

UPTON'S CAREER HIGHS

	SEASON		GAME
AVG	.300 — 2009	Н	5 — 2 times; last, 5/30/11 vs. FLA
Н	171 — 2011	HR	2 — 17 times; last, 9/15/18 vs. SEA
R	107 — 2012	R	4 — 2 times; last, 6/21-10 vs. NYY
BB	75 — 2013	BB	4 — 5/6/15 vs. SF
2B	44 — 2017	2B	2 — 26 times; last, 6/5/21 vs. SEA
HR	35 — 2017	RBI	6 — 5 times; last, 7/30/17 vs. HOU
RBI	109 — 2017	SB	2 — 5 times; last, 4/11/18 at TEX
SB	21 — 2011	Hit Streak	18 — Apr. 24 - May 11, 2009





CÉSAR VALDEZ

BORN: MAR. 17, 1985 BIRTHPLACE: SANTO DOMINGO. DR MLB SERVICE: 2 YEARS, 37 DAYS

OPENING DAY AGE: 37 RESIDES: SANTO DOMINGO, DR

ACQUIRED: SIGNED AS MINOR LEAGUE FREE AGENT. MAR. 16. 2022 SIGNED THRU: 2022; SIGNED ONE-YEAR CONTRACT; 3/3 OPTIONS USED

HEIGHT: 6-2 WEIGHT: 225 BATS: R THROWS: R

NON-ROSTER INVITEE

VALDEZ'S LIFETIME PITCHING RECORD

VAL.	DLL O LI		WE !			u it	LUC	שאוי													
Year	Club	W-L	ERA	G	GS	CG	GF	SHO	SV	IP	Н	R	ER	HR	НВ	BB	IBB	SO	WP	ВК	BAA
2005-	– D-backs (DSL)) 3-4	2.59	20	0	0	-	0	2	31.1	25	10	9	1	1	3	0	45	2	0	
2006-	–Yakima	7-5	3.15	16	16	2	0	0	0	97.0	97	43	34	5	3	20	0	81	5	0	.257
2007-	-South Bend	7-10	3.41	25	25	2	0	1	0	148.0	130	63	56	11	12	32	0	106	12	0	.235
2008-	–Visalia	10-3	2.53	15	15	1	0	1	0	96.0	88	36	27	5	3	16	0	80	5	1	.238
	Mobile	3-5	4.06	12	12	0	0	0	0	64.1	63	30	29	2	4	23	1	60	0	0	.261
2009-	-Reno	7-6	4.78	19	18	0	1	0	0	96.0	103	58	51	16	4	30	1	60	6	1	.272
2010-	-Reno	6-10	5.90	20	18	0	1	0	0	97.2	110	68	64	12	5	49	0	92	14	0	.284
	ARIZONA	1-2	7.65	9	2	0	3	0	0	20.0	29	19	17	2	1	10	2	13	3	0	.337
2011-	-Indianapolis	1-1	3.86	34	0	0	14	0	5	42.0	36	20	18	2	3	17	2	36	0	0	.228
	New Orleans	0-1	7.59	8	0	0	3	0	0	10.2	13	9	9	5	0	3	0	13	0	0	.302
2012-	-Laguna (Mex.)) 11-8	5.27	24	23	2	0	1	0	135.0	171	87	79	14	5	18	1	84	9	0	.310
2013-	-Laguna (Mex.)) 3-3	4.93	12	12	1	0	0	0	65.2	89	44	36	11	1	11	1	59	5	0	.320
	Aguas. (Mex.) 0-0	7.71	1	1	0	0	0	0	4.2	5	4	4	0	1	2	0	1	0	0	.294
2014-	_								E	DID NOT	PITCH										
2015-	Lamingo (CPB	L) 2-3	5.52	8	7	0	-	0	0	45.2	61	35	28	3	3	12	0	39	2	1	
	Tabasco (Mex	k.)11-6	2.63	23	23	3	0	2	0	160.2	145	51	47	9	10	28	3	161	6	3	.240
	– Fresno	12-1	3.12	30	18	1	1	1	0	138.1	143	49	48	8	6	13	1	114	0	1	.267
2017-	– Nashville	1-0	2.70	2	2	0	0	0	0	10.0	8	3	3	1	0	0	0	12	0	0	.211
	OAKLAND	0-0	9.64	4	1	0	2	0	0	9.1	14	10	10	4	0	4	0	5	0	0	.350
	Buffalo	3-3	3.23	11	10	1	0	0	0	61.1	56	25	22	3	3	12	0	44	2	1	.242
	TORONTO	1-1	6.75	7	3	0	3	0	0	21.1	27	19	16	3	1	7	1	16	1	1	.307
2018-	–Tabasco (Me)	k.) 1-3	5.93	7	7	0	0	0	0	30.1	53	24	20	3	3	6	0	23	0	0	.376
	Yucatan (Mex		2.48	6	6	0	0	0	0	36.1	39	12	10	0	0	5	0	37	1	0	.271
	– Yucatan (Mex	,	2.26	23	23	0	0	0	0	147.2	140	41	37	6	6	17	0	122	8	0	.251
	-BALTIMORE	1-1	1.26	9	0	0	7	0	3	14.1	7	3	2	0	0	3	0	12	1	0	.143
2021-	-BALTIMORE	2-2	5.87	39	0	0	16	0	8	46.0	62	32	30	8	1	14	2	45	2	0	.320
	Norfolk	0-1	1.42	9	0	0	1	0	0	12.2	10	3	2	0	1	3	1	12	0	0	.217
	R TOTALS	5-6	6.08	68	6	0	31	0	11	111.0	139	83	75	17	3	38	5	91		1	.304
	CAN TOTALS	46-22	3.61	96	95	6	0	0	0	580.1	642	263	233	43	26	87	5	487	29	3	.280
MINO	R TOTALS	60-50	3.70	221	134	7	21	3	7	905.1	882	417	372	71	45	221	6	755	46	4	.263

2021 SEASON

- With Orioles, appeared on his first career Opening Day roster after making his MLB debut in 2010...Appeared in a career-high 39 games and recorded a career-high 45 strikeouts.
- Recorded a career-high eight saves, tied for the most on the team (with Cole Sulser).
- Converted six of eight save opportunities in April (11 G), going 2-0 with a 1.42 ERA (12.2 IP 2 ER), three walks and 13 strikeouts; allowed a run in just three of the outings.
- Appeared in nine games with Triple-A Norfolk, going 0-1 with a 1.42 ERA (12.2 IP 2 ER), issuing three walks against 12 strikeout.

CAREER HIGHLIGHTS

- ◆ Made Major League debut with Diamondbacks, May 3, 2010 vs. Houston.
- Has pitched five seasons in the Mexican League also pitched in Chinese Professional Baseball League in 2015.
- Was a member of 2017 Dominican Republic World Baseball Classic team.






CARFER TRANSACTIONS


- ◆ May 2, 2005...Signed with Diamondbacks as an international free agent.
- Dec. 9, 2010...Traded by Diamondbacks to Pirates as PTBNL to complete Nov. 24, 2010 trade for LHP Zach Duke.
- July 5, 2011...Traded by Pirates to Marlins for cash considerations.
- July 28, 2011...Traded by Marlins to Blue Jays for cash considerations.
- Jan. 1, 2016...Signed with Astros as a minor league free agent.
- ◆ Nov. 17, 2016...Signed with Athletics as a minor league free agent.
- May 5, 2017...Claimed off waivers from Athletics by Blue Jays.
- ◆ Jan. 10, 2020...Signed with Orioles as minor league free agent.
- ◆ Nov. 28, 2021...Signed with Angels as minor league free agent.

PERSONAL/MISC

- César Miguel Valdez.
- ◆ Married to wife, Heidy...The couple has two sons, Diego and Thiago.
- Was the Top Star at the 2008 California League Mid-Season All-Star Game.
- Has played winter ball nearly every year of career, including five seasons pitching in the Caribbean Series.
- Named 2008 Diamondbacks Minor League Pitcher of the Year after leading all Arizona minor leaguers in wins (13), and ranked second in ERA (3.14) and strikeouts (140).
- In 2008, was named by Baseball America as D-backs #7 prospect and was also named as having the Best Curveball
 and Best Changeup in the Arizona system.
- Pitched in Arizona Fall League in 2009.
- Did not pitch during 2014 regular season, but pitched in the Venezuelan Winter League that offseason.
- Originally signed by Diamondbacks scout Junior Noboa.







ANDREW VELAZQUEZ

#4 **OPENING DAY AGE: 27**

BORN: JULY 14, 1994 BIRTHPLACE: BRONX, NY

RESIDES: BRONX. NY

MLB SERVICE: 1 YEAR, 126 DAYS

ACQUIRED: CLAIMED OFF WAIVERS FROM NEW YORK (A.L.), NOV. 5, 2021

SIGNED THRU: 2022; UNDER CLUB CONTROL; 2/3 OPTIONS USED

HEIGHT: 5-8 WEIGHT: 170 BATS: S THROWS: R

VELAZOUEZ'S LIFETIME PLAYING RECORD

	ALGULL	О Е.					4 IVE	UU	יייי													
Year	Club	AVG	G	AB	R	Н	2B	3B	HR	RBI	SH	SF	HBP	ВВ	IBB	SO	SB	CS	GDP	SLG	OBP	E
2012-	- D-backs (AZL)	.319	29	116	33	37	8	5	1	20	1	3	1	18	0	35	20	3	3	.500	.406	7
	Missoula	.220	14	50	9	11	0	2	0	4	0	1	0	5	0	12	2	0	0	.300	.286	4
2013-	- South Bend	.260	65	235	23	61	10	4	0	16	0	1	0	21	0	59	7	2	1	.336	.319	15
2014-	- South Bend	.290	134	544	94	158	18	15	9	56	4	5	7	62	0	136	50	15	4	.428	.367	35
2015-	- Charlotte	.290	47	186	29	54	9	2	0	10	2	0	0	15	0	53	5	8	2	.360	.343	9
	Rays (GCL)	.231	4	13	2	3	0	0	0	2	0	0	0	2	0	6	0	0	0	.231	.333	1
2016-	- Charlotte	.262	75	286	31	75	6	2	1	14	3	2	1	21	0	71	11	6	4	.308	.313	14
2017-	- Montgomery	.235	108	374	49	88	17	4	9	37	6	0	3	30	0	112	18	9	6	.374	.297	12
2018-	- Montgomery	.229	8	35	5	8	2	1	2	4	0	0	0	1	0	11	2	0	0	.514	.250	0
	Durham	.258	117	423	63	109	16	6	12	41	1	0	3	34	0	124	29	3	2	.409	.317	14
	TAMPA BAY	.300	13	10	3	3	1	0	0	0	0	0	1	1	0	3	1	0	0	.400	.417	0
2019-	- Durham	.271	34	129	20	35	9	1	4	16	1	0	1	10	0	30	2	4	3	.450	.329	3
	TAMPA BAY	.083	10	12	2	1	1	0	0	0	0	0	0	0	0	6	0	0	0	.167	.083	1
	Indians Blue (AZL)	.429	3	7	1	3	2	0	0	0	0	0	0	2	0	1	0	0	0	.714	.556	0
	Indians Red (AZL)	.546	6	22	8	12	4	0	2	6	0	0	1	1	0	3	0	0	1	1.000	.583	0
	Columbus	.244	12	45	5	11	4	1	0	5	0	0	1	0	0	9	1	1	3	.378	.261	1
	CLEVELAND	.091	5	11	1	1	1	0	0	0	0	0	0	1	0	7	1	0	0	.182	.167	0
2020-	- BALTIMORE	.159	40	63	11	10	1	1	0	3	4	0	0	10	0	23	4	2	2	.206	.274	0
2021-	- Scranton/WB	.273	77	264	40	72	20	3	7	46	2	2	1	37	0	87	29	3	4	.451	.362	7
	NEW YORK (A.L.)	.224	28	67	11	15	4	1	1	6	0	0	0	1	0	23	4	1	1	.358	.235	3
MAJO	R TOTALS	.184	96	163	28	30	8	2	1	9	4	0	1	13	0	62	10	3	3	.276	.249	4
MINO	R TOTALS	.270	733	2729	412	737	125	46	47	277	20	14	19	259	0	749	176	54	33	.401	.336	122

2021 SEASON

- Claimed off waivers by the Angels from the Yankees Nov. 5, 2021.
- Saw action across two stints with the Yankees...Marked fourth season appearing in the Majors and first with New York...Had contract selected and made season debut Aug. 9...In limited action, set new career highs in hits, doubles, home runs and RBI...Matched career bests in runs, triples, and stolen bases.
- At the Major League level, appeared in all 28 games as a shortstop.
- Hit his first career HR in the eighth on Aug. 21 vs. Minnesota...Became the sixth New York-born Yankee to homer for the club since 1993: Tim Locastro, Alex Rodriguez, Raul Ibañez, John Flaherty and Clay Bellinger.
- ◆ In 77 games with Triple-A Scranton, hit .273 with 40 runs, 20 doubles, three triples, seven home runs, 46 RBI and 29SB...At the time of his call-up, 26 stolen bases led all of Triple-A.
- Was a Spring Training non-roster invitee to Yankees camp.

MAJOR LEAGUE SUMMARY

2020

- In third big league season and first with Baltimore, made first Opening Day roster...Appeared in a career-high 40 games...Played flawless defense at shortstop (30 G), left field (7 G), center field (3 G) and second base (2 G).
- Also spent time at the Club's Alternate Training Site in Bowie, MD.





2019

Saw action during four big league stints with the Rays and Indians...After starting the season with Triple-A Durham was called up April 21 and would go on to make three different stints before a July 3 trade to Cleveland... Was assigned to Triple-A Columbus...Also appeared with the Indians Red and Blue teams in Arizona for a rehab assignment...Recalled by the Indians Sept. 17 and remained with the Club for the rest of the season.

2018

- Saw first big league action across 10 games with the Rays...After spending a majority of the season with Double-A Montgomery and Triple-A Durham, made Major League debut Sept. 2nd in Cleveland...Entered the game as a defensive replacement in center field...Logged first big league hit Sept. 7 vs. Baltimore, a pinch-hit single to right field.
- ◆ Played six different positions for Tampa: third base (4 G), shortstop (2 G), center field (2 G), left field (1 G) and right field (1 G).
- Went a combined 31-for-34 (91.2%) in stolen base attempts in the minors and leading the International League...
 Following the season, was tabbed by Baseball America as the "Fastest Baserunner" in the International League.

POSTSEASON SUMMARY

Made postseason debut in 2021 as the Yankees A.L. Wild Card game starting shortstop vs. Boston...Went 0-for-1 in lone plate appearance.

WILD CARD GAME TOTALS

 Year
 Club, Opp
 AVG
 G
 AB
 R
 H
 2B
 3B
 HR
 RBI
 SF
 HBP
 BB
 IBB
 SO
 SB
 CS
 GDP
 SL
 OBP
 E

 2021—NYY, BOS
 .000
 1
 0
 0
 0
 0
 0
 0
 0
 0
 0
 0
 0
 0
 0
 0
 0
 0
 0
 0
 0
 0
 0
 0
 0
 0
 0
 0
 0
 0
 0
 0
 0
 0
 0
 0
 0
 0
 0
 0
 0
 0
 0
 0
 0
 0
 0
 0
 0
 0
 0
 0
 0
 0
 0
 0
 0
 0
 0
 0
 0
 0
 0
 0
 0
 0
 0
 0
 0
 0
 0
 0
 0
 0
 0
 0
 0
 0
 0
 0
 <td

NOTABLE MINOR LEAGUE AWARDS AND HONORS

- ◆ 2017 Midwest League Player of the Week (May 29)
- 2014 MiLB Organizational All-Star... MiLB Midwest Mid-West League Prospect of the Year...Midwest Mid-West League Post-Season All-Star...Midwest League Mid-Season All-Star...Midwest League Player of the Week (May 26)...Baseball America Low Class A All-Star.

CAREER TRANSACTIONS

- June 7, 2013...Selected by the Diamondbacks in the seventh round of the First-Year Player Draft
- ◆ Nov. 22, 2021...Traded by the Diamondbacks with OF Justin Williams to the Rays for RHP Jeremy Hellickson
- July 3, 2019...Traded by the Rays to the Indians for Future Considerations
- ▶ Feb. 19, 2020...Selected off waivers by the Orioles from the Indians
- Jan. 5, 2021...Signed as a minor league free agent by the Yankees
- July 17, 2021...Signed as a minor league free agent by the Yankees
- Jan. 5, 2021... Selected off waivers by the Angels from the Yankees

PERSONAL/MISC

- ◆ Tyler Velazquez...On Twitter: @squid718...On Instgram: squid_4.
- Nickname is Squid.
- Originally signed by Diamondbacks scout Todd Donavon.
- Graduated from Fordham H.S. (Bonx, N.Y.)...Had committed to playing collegiately at Virginia Tech in 2012.
- On July 13, 2014, set a new minor league record by reaching base in his 72nd consecutive game...Record was
 previously held by Kevin Millar (1997) and Kevin Youkilis (2003)...Streak reached to 74 straight games.
- Father was a police officer in the Bronx.

CARFER FIFI DING

POS	PCT	G	PO	Α	E	TC	DP
2B	1.000	9	16	16	0	32	6
3B	.857	8	2	4	1	7	0
SS	.982	60	50	114	3	167	13
OF	1.000	16	7	0	0	7	0





TYLER WADE

BORN: NOV. 3, 1994 BIRTHPLACE: MURRIETA, CA **OPENING DAY AGE: 27 RESIDES: MURRIETA. CA**

MLB SERVICE: 3 YEARS, 88 DAYS

ACQUIRED: FROM NEW YORK (A.L.) FOR A PTBNL OR CASH CONSIDERATIONS,

NOV. 22, 2021

SIGNED THRU: 2022; 1ST YEAR ARB. ELIGIBLE; 3/3 OPTIONS USED

HEIGHT: 6-1 WEIGHT: 190 BATS: L THROWS: R

WADE'S LIFETIME PLAYING RECORD

Year	Club	AVG	G	AB	R	Н	2B	3B	HR	RBI	SH	SF	HBP	BB	IBB	SO	SB	CS	GDP	SLG	OBP	E
2013-	GCL Yankees	.309	46	162	37	50	10	0	0	12	2	0	2	32	0	42	11	1	3	.370	.429	7
	Staten Island	.077	4	13	0	1	0	0	0	1	0	0	0	2	0	4	0	0	1	.077	.200	0
2014-	- Charleston	.272	129	507	77	138	24	6	1	51	2	4	6	57	1	118	22	13	7	.349	.350	22
2015-	- Tampa	.280	98	368	51	103	11	5	2	28	5	4	2	39	0	65	31	15	4	.353	.349	28
	Trenton	.204	29	113	6	23	4	0	1	3	1	0	1	2	0	24	2	1	1	.266	.224	7
2016-	- Trenton	.259	133	505	90	131	16	7	5	27	4	1	7	66	0	103	27	8	2	.349	.352	26
2017-	Scranton/WB	.310	85	339	68	105	22	4	7	31	1	4	4	38	0	75	26	5	3	.460	.382	15
	NEW YORK (A.L.	.155	30	58	7	9	4	0	0	2	0	0	0	5	0	19	1	1	2	.224	.222	3
2018-	NEW YORK (A.L.	.167	36	66	8	11	4	0	1	5	0	0	0	4	0	23	1	0	1	.273	.214	1
	Scranton/WB	.256	91	364	46	93	18	4	4	27	2	2	3	37	2	82	11	8	3	.360	.328	13
2019-	NEW YORK (A.L.	.) .245	43	94	16	23	3	1	2	11	2	0	1	11	0	28	7	0	0	.362	.330	1
	Scranton/WB	.296	79	301	51	89	19	4	4	38	4	2	4	23	1	76	13	5	2	.425	.352	10
2020-	NEW YORK (A.L.	.171	52	88	19	15	3	0	3	10	1	1	3	12	0	22	4	1	1	.307	.289	1
2021-	NEW YORK (A.L.	.268	103	127	31	34	5	1	0	5	0	0	1	16	1	37	17	6	3	.323	.354	4
MAJO	R TOTALS	.213	264	433	81	92	19	2	6	33	3	1	5	48	1	129	30	8	7	.307	.298	10
MINO	R TOTALS	.274	694	2672	426	733	124	30	24	218	21	17	29	296	4	589	143	56	26	.370	.351	128

2021 SFASON

- Acquired by the Angels from the Yankees for a PTBL or cash considerations Nov. 22, 2021.
- In fifth big league season with the Yankees, set career highs in several offensive categories, including hits, runs, doubles, stolen bases, walks, batting average and on-base percentage.
- 17 steals led the Yankees, ranked third in the American League East (15th in A.L.) and were the most by a Bomber since 2017 (Brett Gardner, 23 SB and Jacoby Ellsbury's 22 SB).
- Defensively, appeared at shortstop (31 G), third base (27 G), second base (19 G), center field (10 G), left field (8 G) and right field (7 G)...Prior to the season, had only played 32 games in the outfield at the Major League level.
- Posted a .356 (21/59) clip over his final 42 games of the season (July 30-Oct. 3).

CAREER SUMMARY

- Southern California native has played second base, shortstop, third base and all three outfield positions during big league career.
- ◆ Enters season eight hits shy of 100 for career...Made big league debut June 27, 2017 at the White Sox...First hit came following day, June 28, a sixth inning, RBI double off Chicago's Jake Petricka.

MAJOR LEAGUE SUMMARY

2020

- In fourth season with the Yankees, spent entire season at the big league level for the first time in career...Set then career bests in games, runs, and home runs.
- Made Opening Day start for New York at second base...Went 1-for-1 with a run scored at Washington.

2019

- Made three different stints with the Yankees, setting a new career high in home runs and OPS...Swiped a then career-best seven bases.
- Tallied first career multi-stolen base game April 25 at Angel Stadium.
- Posted a .297/.366/.486 slash line in 18 games in September.







2018

- Made first career Opening Day roster for the Yankees in second big league season...At 23 years and 126 days, was the youngest position player to make a Yankees O.D. roster since Melky Cabrera in 2007 (age 22 years, 234 days)
- Saw action defensively at second base, shortstop and left field during four stints with New York.
- Connected for first Major League home run July 11th at Baltimore.
- With Triple-A Scranton/Wilkes-Barre, hit .255 (93/364) with 46 runs, 18 doubles, four triples, four HR, 27 RBI and 11 SB.

2017

- ◆ After starting the season with Triple-A Scranton/Wilkes-Barre, saw first big league action during three stints with the Yankees...Made Major League debut June 27 at Chicago (A.L.) as a pinch hitter...Scored game-tying run in the eighth inning...Collected first career hit the following night, a sixth inning, RBI double.
- ◆ At the Triple-A level, slashed .310/.382/.460 with 68 runs, 22 doubles, four triples, seven HR, 31 RBI and 26 SB), winning the International League batting title...was named to the International League Postseason All-Star Team...appeared at 2B, SS, 3B, LF, CF and RF.

POSTSEASON SUMMARY

- Has appeared on five different postseason rosters: 2017 A.L. Wild Card Game vs. Minnesota, 2018 A.L. Wild Card Game vs. Oakland, 2019 ALDS roster vs. Minnesota, the 2020 AL Wild Card Series vs. Cleveland and ALDS vs. Tampa Bay and the 2021 A.L. Wild Card Game vs. Boston.
- Made postseason debut in 2020, seeing action in four different games...Made two defensive appearances during the AL Wild Card Series vs. Cleveland (did not bat)...Walked to load the bases in the 9th inning in ALDS Game 1 at Tampa Bay (at Petco Park)...Made one more defensive appearance at second base during New York's Game 5 victory over Tampa.

WILD CARD GAME TOTALS

Year Club, Opp	AVG	G	AB	R	Н	2B	3B	HR	RBI	SH	SF	HBP	ВВ	IBB	SO	SB	CS	GDP	SLG	OBP	Ε
2020— NYY, CLE	.000	2	0	0	0	0	0	0	0	0	0	0	0	0	0	0	0	0	.000	.000	0

DIVISION SERIES TOTALS

Year Club, Opp	AVG	G	AB	R	Н	2B	3B	HR	RBI	SH	SF	НВР	ВВ	IBB	so	SB	CS (GDP	SLG	OBP	E
2020-NYY, TB	.000	2	0	1	0	0	0	0	0	0	0	0	1	0	0	0	0	0	.000	1.000	0

NOTABLE MINOR LEAGUE AWARDS AND HONORS

- ◆ 2017 Milb Organizational All-Star...International League Post-Season All-Star
- 2016 Eastern League Post-Season All-Star... Eastern League Mid-Season All-Star
- 2015 Florida State League Post-Season All-Star...Florida State League Mid-Season All-Star...Florida State League Player of the Week (July 13)
- 2014 Milb Organizational All-Star

CAREER TRANSACTIONS

- ◆ June 7, 2013...Selected by Yankees in fourth round of the First-Year Player Draft.
- ◆ Nov. 22, 2021...Traded by Yankees to Angels for a PTBNL or cash considerations.

PERSONAL/MISC

- Tyler Dean Wade...On Twitter: @ tylerwade...On Instgram: tylerwade.
- Originally signed by Yankee Scout David Keith.
- Worked out with former Angels star Albert Pujols during the winter of 2018...For more info, click HERE.
- Graduated from Murrieta Valley HS (Murrita, CA)...School is 41 miles from Angel Stadium...Hit .524 as a senior...
 Had committed to playing collegiately at San Diego State University.
- Father was a football standout in high school and mother ran track in high school.

CARFFR FIFI DING

POS	PCT	G	PO	Α	E	TC	DP
2B	.976	109	108	138	6	252	38
3B	.953	33	14	27	2	43	3
SS	1.000	66	41	63	0	104	6
OF	.961	57	47	2	2	51	0





CHAD WALLACH

#35

BORN: NOV. 4, 1991 BIRTHPLACE: ORANGE, CA

OPENING DAY AGE: 30 RESIDES: YORBA LINDA, CA

MLB SERVICE: 2 YEARS, 152 DAYS

ACQUIRED: CLAIMED OFF WAIVERS FROM DODGERS, AUG. 7, 2021 Signed Thru: 2022; Under Club Control; 2/3 options Used

HEIGHT: 6-2 WEIGHT: 245 BATS: R THROWS: R

NON-ROSTER INVITEE

WALLACH'S LIFETIME PLAYING RECORD

Year Club	A	/G	G	AB	R	н	2B	3B	HR	RBI	SH	SF	НВР	ВВ	IBB	so	SB	CS	GDP	ОВР	SLG	E
2013 — Batavia	.2	26	43	146	19	33	6	0	0	13	0	2	4	11	0	27	0	0	9	.295	.267	6
2014- Greens	boro .3	21	78	271	50	87	19	1	7	49	2	3	4	50	2	39	3	0	13	.430	.476	4
Jupiter	.3	28	19	64	4	21	3	0	0	8	0	1	1	12	0	7	0	0	1	.436	.375	1
2015 — Dayton	a .2	46	106	370	41	91	28	1	3	32	1	3	7	39	0	77	2	3	5	.327	.351	8
2016— Pensac	ola .2	40	69	200	27	48	10	0	8	30	3	1	2	37	2	46	0	1	2	.363	.410	4
2017— Louisvi	le .2	26	64	226	28	51	12	0	9	18	0	0	4	13	0	62	1	0	5	.280	.398	3
CINCIN	O. ITAN	91	6	11	0	1	0	0	0	0	0	0	0	0	0	5	0	0	0	.091	.091	1
2018— MIAMI	.1	78	15	45	4	8	1	0	1	5	1	0	2	4	0	23	0	0	0	.275	.267	2
New O	leans .2	25	44	147	20	33	7	0	3	16	1	3	3	20	0	47	0	1	7	.324	.333	0
Marlins	(GCL) (1) .3	57	4	14	2	5	1	0	0	5	0	0	0	2	0	1	0	0	0	.438	.429	0
2019— MIAMI	.2	50	19	48	4	12	3	0	1	3	0	0	0	6	0	12	0	0	0	.333	.375	1
Jupiter	(1) .0	00	2	5	0	0	0	0	0	0	0	0	0	0	0	2	0	0	0	.000	.000	0
New Or	leans (1) .2	00	2	5	2	1	0	0	0	0	0	0	1	1	0	3	0	0	0	.429	.200	0
2020— MIAMI	.2	27	15	44	4	10	3	0	1	6	1	0	0	3	0	12	0	0	1	.277	.364	0
2021— MIAMI	.2	00	23	60	2	12	2	1	0	6	0	2	1	3	0	32	0	0	1	.242	.267	2
Jacksor	ville .2	04	31	103	11	21	2	0	7	17	0	0	4	23	0	35	0	0	2	.369	.427	0
Okla. C	ity .0	00	1	3	1	0	0	0	0	0	0	0	0	1	0	1	0	0	0	.250	.000	0
Salt Lal	ie .2	23	39	148	30	33	7	0	8	22	0	1	2	20	1	45	0	0	8	.322	.432	1
MAJOR TOTAL	.2	07	78	208	14	43	9	1	3	20	2	2	3	16	0	84	0	0	2	.271	.303	6
MINOR TOTAL	.2	49	502	1702	235	424	95	2	45	210	7	14	32	229	5	392	6	5	52	.347	.387	44

rehab assignment

Disabling Injuries: 2020 — Disabled Aug. 4 - Aug. 29

2019 — Concussion; disabled May 24 (retro to May 22) - end of season

2021 SEASON

- Began season with Marlins and appeared in 22 games before being optioned to Triple-A Jacksonville.
- After 31 games with Jumbo Shrip, was recalled by Miami July 23 and had a pinch hit appearance that night vs. San Diego.
- Was designated for assignment July 24 and claimed off waivers by Dodgers July 30 and assigned to Triple-A Oklahoma City...Played in one game for OKC, Aug. 6 at Albuquerque and was then claimed off waivers by Angels the following day and assigned to Triple-A Salt Lake.
- Spent remainder of season with Bees, totaling 39 games and compiling eight home runs and 22 RBI.

CAREER HIGHLIGHTS

- Made Major League debut with Cincinnati, Aug. 27, 2017...Reds pitchers he caught that day included current Angels teammates Michael Lorenzen and Raisel Iglesias.
- ◆ Made first career Opening Day roster in 2018 with Miami.
- ♦ Hit first career home run, Sept. 23, 2018 for Miami vs. Cincinnati (off Michael Lorenzen).
- ◆ Played in Arizona Fall League following 2014, 2015 and 2016 seasons.



POSTSFASON SUMMARY

Made postseason debut with Marlins in 2020 Wild Card Series at Chicago (N.L.) as Miami's starting catcher in both games of Miami's sweep of Cubs...Scored go-ahead run in 7th inning of Game 1...Also started behind the plate in all three games of NLDS vs. Atlanta.

WILD CARD SERIES TOTALS

Year Club, Opp	AVG	G	AB	R	Н	2B	3B	HR	RBI	SH	SF	HBP	ВВ	IBB	SO	SB	CS (GDP	SLG	OBP	E
2020—MIA, CHC	.143	2	7	1	1	0	0	0	0	0	0	0	0	0	3	0	0	1	.143	.143	0

DIVISION SERIES TOTALS

Year Club, Opp	AVG	G	AB	R	Н	2B	3B	HR	RBI	SH	SF	HBP	BB	IBB	SO	SB	CS (GDP	SLG	OBP	E
2020 — MIA, ATL	.000	3	7	0	0	0	0	0	0	0	0	0	0	0	3	0	0	0	.000	.000	0

CAREER TRANSACTIONS

- ◆ June 9, 2010...Selected by **Dodgers** in 43rd round of First-Year Player Draft (did not sign).
- June 7, 2013...Selected by Marlins in fifth round of First-Year Player Draft (signed June 11, 2013).
- ◆ Dec. 11, 2014...Traded by Marlins with RHP Anthony DeSclafani to Reds for RHP Mat Latos.
- ◆ Nov. 3, 2017...Claimed off waivers from Reds by Marlins.
- July 30, 2021...Claimed off waivers from Marlins by Dodgers.
- ◆ Aug. 7, 2021...Claimed off waivers from **Dodgers** by **Angels**.

PERSONAL/MISC

- Chad Arthur Wallach...Last name is pronoucned: wall-ack.
- ◆ Was a 2014 South Atlantic League Mid-Season All-Star.
- Attended Cal State Fullerton...As a junior, was named to the ABCA/Rawlings West Region second team and the Big West Conference second team.
- Is the son of former Major Leaguer Tim Wallach, who was a five-time All-Star, three-time Gold Glove Award winner and two-time Silver Slugger winner across a 17-year career with Expos (1980-92), Dodgers (1993-96) and Angels (1996).
- His brothers both played in the Minor Leagues: Matt, a catcher, (2007-13 with Dodgers), and Brett, a right-handed pitcher (2009-12 with Dodgers and Cubs).
- Was a two-year letterwinner at Calvary Chapel HS (Santa Ana, CA)...First-team All-Orange Coast League honoree after batting .400 with six home runs and 33 RBIs as a junior...Hit .489 as a senior with 10 home runs and 45 RBIs earning first-team All-Orange Coast League and All-CIF Second Team Recognition.
- Originally signed by Marlins scout Tim McDonnell.

POSITION PLAYERS PITCHING

Player	Date	Opponent	Pitching Line
Donnie Hill	July 8, 1990	@Milwaukee	1 IP, 0 H, 0 R, 1 BB, 1 SO (20 PIT - 9 STR)
Rene Gonzales	June 6, 1993	@Detroit	1 IP, 0 H, 0 R, 0 BB, 0 SO (13 PIT - 5 STR)
Chili Davis	June 17, 1993	vs. Texas	2 IP, 0 H, 0 R, 0 BB, 0 SO, 1 HBP (17 PIT - 8 STR)
Francisco Arcia	Aug. 11, 2018	vs. Oakland	1 IP, 1 H, 0 R, 0 BB, 0 SO (8 PIT - 6 STR)
Francisco Arcia	Sept. 20, 2018	@Oakland	2 IP, 4 H, 3 R, 3 ER, 0 BB, 0 SO, 2 HR (24 PIT - 17 STR)
Anthony Bemboom	Aug. 24, 2020	@Houston	1 IP, 0 H, 0 R, 1 BB, 0 SO (16 PIT - 9 STR)
Anthony Bemboom	Apr. 24, 2021	@Houston	1 IP, 3 H, 2 R, 2 ER, 0 BB, 0 SO, 1 HR (21 PIT - 14 STR)
Adam Eaton	July 27, 2021	Colorado	1 IP, 2 H, 0 R, 0 BB, 0 SO (21 PIT - 13 STR)

- Bobby Darwin made one appearance for Angels in 1962...Worked primarily as minor league pitcher until 1969 and became full-time outfielder in 1970.
- Willie Smith made 15 appearances for Angels in 1964...Was converted to full-time outfielder later that year.
- Shohei Ohtani has served as a two-way player since joining Angels in 2018.
- Jared Walsh served as a two-way player in 2019.





JARED WALSH

OPENING DAY AGE: 28 BIRTHPLACE: MILWAUKEE. WI RESIDES: DULUTH. GA

MLB SERVICE: 2 YEAR, 10 DAYS

BORN: JULY 7, 1993

SIGNED THRU: 2022: UNDER CLUB CONTROL: 2/3 OPTIONS USED

ACQUIRED: SELECTED IN 39TH ROUND OF 2015 FIRST-YEAR PLAYER DRAFT

HEIGHT: 6-0 WEIGHT: 210 BATS: L THROWS: L

WALSH'S LIFETIME PLAYING RECORD

Year Club	AVG	G	AB	R	Н	2B	3B	HR	RBI	SH	SF	НВР	ВВ	IBB	so	SB	CS	GDP	SLG	OBP	E
2015— Angels (AZL)	.339	30	109	19	37	12	4	2	28	1	3	2	11	1	17	0	0	2	.578	.400	1
Orem	.182	3	11	1	2	0	0	0	1	0	1	0	1	0	2	0	0	0	.182	.231	1
2016 — Burlington	.290	109	393	55	114	30	1	7	36	3	1	2	31	0	81	2	0	8	.425	.344	10
2017— Inland Empire	.331	70	275	43	91	29	1	8	52	0	1	4	26	0	72	1	0	6	.531	.395	7
Mobile	.232	20	69	7	16	3	0	3	9	1	0	1	3	0	29	1	0	0	.406	.274	2
2018— Inland Empire	.275	40	149	28	41	8	1	13	36	0	5	0	24	2	50	0	1	3	.604	.365	0
Mobile	.289	41	149	26	43	13	0	8	26	0	1	2	21	1	48	1	0	5	.537	.382	2
Salt Lake	.270	47	178	32	48	13	0	8	37	0	2	2	16	0	56	0	0	3	.478	.333	4
2019— Salt Lake	.325	98	382	90	124	30	0	36	86	0	4	9	59	0	115	0	0	8	.686	.423	2
LAA	.203	34	79	6	16	5	1	1	5	0	0	2	6	1	35	0	0	0	.329	.276	0
2020— LAA	.293	32	99	19	29	4	2	9	26	0	3	1	5	0	15	0	0	0	.646	.324	1
2021— LAA	.277	144	530	70	147	34	1	29	98	0	3	4	48	6	152	2	1	7	.509	.340	6
MAJOR TOTALS	.271	210	708	95	192	43	4	39	129	0	6	7	59	7	202	2	1	7	.508	.331	7
MINOR TOTALS	.301	462	1715	301	516	138	7	85	311	5	18	22	192	4	470	5	0	35	.538	.375	29

2021 SEASON

- Selected to first career All-Star Game during third big league season with the Angels...29 home runs ranked second on the Club, trailing only Shohei Ohtani (46 HR)...Spent the entire year at the Major League level for the first time in career.
- For the third consecutive season, improved in nearly every offensive category, including hits, runs, games, doubles, triples, home runs, RBI, walks and OBP...The 34 doubles were the most by a Halo since Andrelton Simmons in 2017 (38 2B) and were the most by an Angel first baseman since Albert Pujols in 2014 (37 2B)...Improved walk rate from 4.6% in 2020 to 8.2%... Raised BABIP nearly 80 points.
- Was one of three first basemen and the only in the A.L. to hit .275 with 25 home runs and 30 doubles: Paul Goldschmidt and C.J. Cron...98 RBI ranked fifth in the Majors (fourth in A.L.) by a first baseman.
- In first All-Star Game, went 0-for-2, but made a bases loaded sliding catch in left field to end the 8th inning to preserve the lead for the A.L...Prior to the game, hadn't played in left field since 2018 with Triple-A Salt Lake...Was the first Angels first baseman named an All-Star since Albert Pujols in 2015.
- Hit game-tying grand slam in 9th inning on June 30 at Yankees...Club entered the bottom of the 9th trailing 8-4 and would end up winning the game 11-8...Set a career high with five RBI and matched a career best with two home runs...Picked up first two of three walk off hits for the Angels: April 4 vs. the White Sox (home run) and July 2 vs. Baltimore (single).

CAREER SUMMARY

- 2021 All-Star begins fourth season with the Angels...Enters the season five runs shy of 100 for career.
- 39 career home runs are the fourth most all-time by a University of Georgia alumni, trailing Glenn Davis (190 HR), Gordon Beckham (80 HR) and Jeff Keppinger (45 HR).

FIRST 1	HINGS FIRST	
Angels first basem	en with 25 HR/3	0 2B seasons
<u>Player</u>	<u>Season</u>	<u>HR/2B</u>
Jared Walsh	2021	29/34
Mark Trumbo	2013	34/30
Albert Pujols	2012	30/50
Mark Trumbo	2011	29/31
Kendrys Morales	2009	34/43
Mo Vaughn	2000	36/31
Wally Joyner	1987	34/33



2022 LOS ANGELES ANGELS

- Following the 2021 season, was named the winner of the Dick Siebert Award, given to the Upper Midwest Player
 of the Year... Award is given by the Twin Cities chapter of the BBWAA.
- ♦ Made Major League debut May 15, 2019 vs. Minnesota...Tallied three hits that afternoon.

MAJOR LEAGUE SUMMARY

2020

- In two stints with the Angels, improved in nearly every offensive category compare to rookie campaign including, average, hits, runs, triples, home runs, RBI, slugging and OBP...Among A.L. rookies, finished tied for second in home runs, tied for third in RBI, sixth in OPS (.971) and ninth in runs scored...Finished seventh in the American League Rookie of the Year voting...Also voted to Baseball Digest's 2020 MLB Rookie All-Star Team at first base.
- After going hitless in his first 10 plate appearances of the season, was optioned to the Club's Alternate Training Site in Long Beach, CA...Recalled Aug. 28 and went on to hit .326 (29/89) with four doubles, two triples, nine home runs and 26 RBI.
- Tabbed as September's American League Rookie of the Month after posting a a .337/.368/.744 slash line... Ranked among the American League September leaders in OPS (1.113; 2nd), RBI (2nd) and home runs (3rd)...His nine September home runs were tied for third most all-time in franchise history trailing only Mo Vaugh (11 in 1999) and Vlad Guerrero (11 in 2004)...Homered in four straight games Sept. 8-12, marking 18th such streak in Club history.
- Had an RBI and scored a run in nine consecutive games (Sept. 6-17), the longest such streak in Major League history by a rookie since the RBI became an official stat in 1920...Became the ninth player in A.L. history with an RBI and run scored in nine straight games, joining Rudy York (12 straight games), Ted Williams (11), Lou Gehrig (10), David Ortiz (9), Don Mattingly (9), Rocky Colavito (9) and Joe DiMaggio (9).

2019

- Two-way player split season between Triple-A Salt Lake and the Angels...Saw action over five different stints with the Halos...Initially had contract selected from Salt Lake May 15th and made Major League debut that afternoon...Went 3-for-5 in debut, starting the game at first base...Connected for first career big league homer Sept. 9th, a pinch-hit homer in the 8th...Was the second Angel with a pinch-hit homer in 2019.
- ◆ Made five pitching appearances at the big league level going 0-0, 1.80 ERA (5.0 IP 1 ER) with five strikeouts...Limited opposing hitters to a .176 BAA.
- Finished the minor league season batting .325 (124/382) with 36 home runs and 86 RBI...The 36 homers ranked third in the Pacific Coast League and tied the Bees' franchise record (Mark Trumbo, 36 HR in 2010)... Were the most all-time by a left-handed hitter in club annals...His .686 slugging percentage was the third-best by a Triple-A player while his 1.110 OPS ranked fifth.
- Also made 13 outings as a pitcher for Salt Lake, going 1-0 with a 4.15 ERA (13 IP 6 ER), nine strikeouts and five walks.

NOTABLE MINOR LEAGUE AWARDS AND HONORS

- 2019 MiLB.com Organizational All-Star...Baseball America Triple-A All-Star...Pacific Coast League Post-Season All-Star...Angels Organizational Player of the Month (July).
- ◆ 2018 MiLB.com Organizational All-Star...Southern League Player of the Week

CAREER TRANSACTIONS

◆ June 10, 2015...Selected by Angels in the 39th round of the 2015 First-Year Player Draft.

PERSONAL/MISC

- Jared James Walsh...On Twitter: @Walshey21
- Participated in multiple digital hospital visits with patients at Children's Hospital of Orange County and Miller's Children's Hospital during the 2020 offseason.
- Played college baseball at the University of Georgia where he was a communications studies major...During senior season, led SEC in opponent batting average (.185) and ranked third in ERA (2.60), while also batting .306 with 19 extra-base hits and 22 RBI...Underwent Tommy John surgery during summer before freshman year of college.
- Attended Peachtree Ridge HS (GA)...Named Region 7-AAAAA Player of the Year and led school to first-ever playoff appearance...Earned All-Gwinnett County and Gwinnett Dugout Club First Team honors.
- Favorite athlete growing up was Hines Ward and favorite movie was Goodfellas.
- Originally signed by Angels scout Todd Hogan.

2022 LOS ANGELES ANGELS



MISCELLANEOUS STATS

TWO-HR GAMES (3)

July 7, 2021 vs. Boston June 30, 2021 at New York (A.L.) May 1, 2021 at Seattle April 4, 2021 vs. Chicago (A.L.)

CAREER GRAND SLAMS (2)

June 30, 2021 at New York (A.L.) Sept. 21, 2020 vs. Texas

CAREER WALK-OFF HITS / RBI (3)

July 2, 2021 vs. BAL (RBI-single, 9th inn.) May 25, 2019 vs. TEX (RBI-single, 9th inn.) April 4, 2021 vs. CWS (3-run HR; 9th)

ALL-STAR GAME RECORD

Year Club, Site	AVG	G	AB	R	Н	2B	3B	HR	RBI	SH	SF	HBP	BB	IBB	SO	SB	CS G	DP	SLG	OBP	E
2022—A.L., COL	.000	1	2	0	0	0	0	0	0	0	0	0	0	0	0	0	0	0	.000	.000	0

WALSH'S LIFETIME PITCHING RECORD

Year Club	W-L	ERA	G	GS	CG	GF	SHO	SV	IP	Н	R	ER	HR	HB	BB	IBB	SO	WP	BK	BAA
2016 — Burlington	1-1	3.00	2	0	0	2	0	0	3	3	1	1	0	0	2	0	4	1	0	.250
2017—							E	DID N	ЭТ РІТСН											
2018— Inland Empire	0-1	4.50	2	0	0	2	0	0	2	3	2	1	0	0	0	0	4	0	0	.333
Mobile	0-0	0.00	2	0	0	1	0	0	2	0	0	0	0	0	1	0	1	0	0	.000
Salt Lake	0-0	0.00	4	0	0	4	0	1	1.2	3	0	0	0	0	1	0	2	0	0	.375
2019 — Salt Lake	1-0	4.15	13	0	0	12	0	1	13.0	16	6	6	0	0	5	0	9	0	0	.291
LAA	0-0	1.80	5	0	0	5	0	0	5.0	3	1	1	0	0	6	0	5	0	0	.176
2020— LAA							E	DID N	ЭТ РІТСН											
2021— LAA							E	DID N	ЭТ РІТСН											
MAJOR TOTALS	0-0	1.80	5	0	0	5	0	0	5.0	3	1	1	0	0	6	0	5	0	0	.176
MINOR TOTALS	2-2	3.32	23	0	0	21	0	2	21.2	25	9	8	0	0	9	0	20	1	0	.278

CAREER FIELDING

POS	PCT	G	PO	Α	E	TC	DP
P	1.000	5	1	2	0	3	0
1B	.995	181	1193	99	6	1298	118
OF	.962	20	25	0	1	26	0

WALSH'S CAREER HIGHS


	SEASON		GAME	
AVG	.293 — 2020	Н	4 — 3 times; last, 9/25/21 vs. SEA	
R	70 — 2021	R	2 — 17 times; last, 9/30/21 at TEX	
Н	147 — 2021	HR	2 — 4 times; last, 7/7/21 vs. BOS	
2B	34 — 2021	2B	2 — 2 times; last, 5/16/21 at BOS	
HR	29 — 2021	RBI	5 — 6/30/21 at NYY	
RBI	98 — 2021	SB	1 — 2 times; last, 5/10/21 at HOU	
SB	2 — 2021	Hit Streak	14 — Sept. 6-22, 2021	











ANDREW WANTZ



BORN: OCT. 13, 1995 BIRTHPLACE: ERIE, PA MLB SERVICE: 93 DAYS OPENING DAY AGE: 26 RESIDES: HOLLY SPRINGS, NC

ACQUIRED: SELECTED IN SEVENTH ROUND OF 2018 FIRST-YEAR PLAYER DRAFT SIGNED THRU: 2022: UNDER CLUB CONTROL: 0/3 OPTIONS USED

HEIGHT: 6-4 WEIGHT: 240 BATS: R THROWS: R

WANTZ'S LIFETIME PITCHING RECORD

Year Club	W-L	ERA	G	GS	CG	GF	SHO	sv	IP	Н	R	ER	HR	НВ	ВВ	IBB	so	WP	ВК	BAA
2018— Orem	0-0	0.00	4	0	0	2	0	0	6.0	3	3	0	0	0	3	0	12	1	0	.130
Burlington	1-2	3.71	14	0	0	3	0	0	17.0	11	8	7	2	0	12	0	35	2	0	.180
2019— Inland Empire	5-3	3.56	11	6	0	1	0	0	48.0	40	21	19	4	2	17	0	58	2	0	.221
Mobile	0-6	7.13	13	12	0	0	0	0	48.0	59	42	38	12	4	26	0	54	3	0	.294
2020—						D	DID NO	OT PL	AY - No N	1inor Le	ague S	eason								
2021 — Salt Lake	1-0	1.78	12	5	0	2	0	0	30.1	22	9	6	2	0	6	0	30	2	0	.200
LAA	1-0	4.94	21	0	0	3	0	0	27.1	23	17	15	5	3	11	1	38	1	0	.219
MAJOR TOTALS	1-0	4.94	21	0	0	3	0	0	27.1	23	17	15	5	3	11	1	38	1	0	.219
MINOR TOTALS	7-11	4.22	54	23	0	8	0	0	149.1	135	83	70	20	6	64	0	189	10	0	.234

2021 SFASON

- Began season at Triple-A Salt Lake and made eight appearances (five starts) for Bees before having contract selected July 3...Was 1-0 with a 2.10 ERA (25.2 IP - 6 ER) and 25 strikeouts in those initial eight outings for Salt Lake.
- Made Major League debut with Angels July 4 vs. Baltimore and became first player from the Angels 2018 Draft class to reach the Majors...Recorded first career strikeout vs. Domingo Leyba.
- ◆ Totaled four appearances during first big league stint before being optioned back to Salt Lake, July 27...Worked 2.2 perfect innings for Bees across two outings (Aug. 1 & Aug. 3) before being recalled Aug. 6, but was optioned again Aug. 8 without appearing for Angels.
- ◆ After not allowing an earned run in each of his next two relief outings (2 IP) for Salt Lake, he was recalled for third big league stint, Aug. 18, and remained in Majors for remainder of season...Overall, did not allow an earned run in each of his last eight minor league games (two starts), working 15 innings with 15 strikeouts.
- Earned first Major League win Aug. 28 vs. San Diego following 1.1 innings of scoreless relief work, with three strikeouts.
- Did not allow a run in 14 of 21 overall Major League appearances...Ranked third among Angels pitchers, averaging 12.5 SO/9 innings and held opponents to a .219 batting average (23/105).

CAREER TRANSACTIONS


June 5, 2018...Selected by Angels in seventh round of 2018 First-Year Player Draft (signed June 6, 2018).

PERSONAL/MISC

- ◆ Andrew Hunter Wantz (last name rhymes with 'pants')...On Twitter: @Andrew Wantz.
- Did not play during 2020 season...Gave pitching lessons during the Covid-19 shutdown and worked out in a friend's garage in North Carolina.
- Played collegiately at University of North Carolina at Greensboro, where he majored in business administration...
 In 2016, he was an All-Southern Conference first-team selection and the SoCon Co-Pitcher of the Year...Also earned All-SoCon second-team honors in 2018.
- Graduate of Holly Spring HS (Holly Springs, NC)...Tabbed 2014 Atlantic Region Honorable Mention by Perfect Game...Named to the all-conference team his junior year after compiling a 9-1 record, 1.70 ERA and fanning 76 batters – the second most in a single season in school history.
- Andrew's mother, Sherry, tracked down Brandon Marsh's first career home run ball from the fan who caught it
 on Aug. 25, 2021 in Baltimore, and returned the ball to Andrew in the bullpen to give it to Marsh.
- Originally signed by Angels scout Chris McAlpin.

CAREER FIELDING

POS	PCT	G	PO	Α	E	TC	DP
P	1.000	21	1	0	0	1	0



TAYLOR WARD

OPENING DAY AGE: 28 BIRTHPLACE: DAYTON, OH **RESIDES: CHULUOTA. FL**

MLB SERVICE: 1 YEAR, 164 DAYS

ACQUIRED: SELECTED IN FIRST ROUND (26TH OVERALL) OF 2015 FIRST-YEAR

PLAYER DRAFT

BORN: DEC. 14, 1993

SIGNED THRU: 2021; UNDER CLUB CONTROL; 2/3 OPTIONS USED

HEIGHT: 6-1 WEIGHT: 200 BATS: R THROWS: R

WARD'S LIFETIME PLAYING RECORD

Year	Club	AVG	G	AB	R	Н	2B	3B	HR	RBI	SH	SF	HBP	BB	IBB	SO	SB	CS	GDP	SLG	OBP	Е
2015-	Orem	.349	32	109	20	38	4	1	2	19	0	1	2	29	1	8	5	2	3	.459	.489	4
	Burlington	.348	24	92	10	32	3	0	1	12	1	0	0	10	0	15	1	1	3	.413	.412	0
2016-	Inland Empire	.249	123	466	61	116	11	0	10	56	5	5	5	48	1	81	0	0	15	.337	.323	5
2017-	Inland Empire	.242	54	207	32	50	11	1	6	30	3	2	0	35	0	43	0	0	7	.391	.348	3
	Mobile	.286	33	119	14	34	3	0	3	19	0	2	2	22	0	17	0	0	5	.387	.400	4
2018-	Mobile	.345	42	148	26	51	8	0	6	25	0	1	1	29	1	33	8	1	5	.520	.453	6
	Salt Lake	.352	60	227	42	80	18	0	8	35	0	2	2	36	1	61	10	2	5	.537	.442	6
	LAA	.178	40	135	14	24	3	0	6	15	0	0	3	9	0	45	2	0	0	.333	.245	5
2019-	Salt Lake	.306	106	421	102	129	34	1	27	71	0	1	9	80	1	101	11	5	7	.584	.427	9
	LAA	.190	20	42	4	8	3	0	1	2	0	0	0	6	0	23	0	0	1	.333	.292	2
2020-	LAA	.277	34	94	16	26	6	2	0	5	0	0	0	8	0	28	2	0	1	.383	.333	0
2021-	LAA	.250	65	208	33	52	15	0	8	33	2	1	6	20	0	55	1	1	4	.438	.332	2
	Salt Lake	.429	13	49	15	21	9	0	4	10	0	0	1	9	1	12	2	0	0	.857	.525	1
	Angels (AZL)	.143	3	7	0	1	1	0	0	0	0	0	0	1	0	2	1	0	0	.286	.250	0
MAJOR	R TOTALS	.230	159	479	67	110	27	2	15	55	2	1	9	43	0	151	5	1	6	.388	.305	9
MINOF	RTOTALS	.299	490	1845	322	552	102	3	67	277	9	14	22	299	6	373	38	11	50	.467	.401	38

Disabling Injuries: 2021 — Right adductor strain; disabled Oct. 3 - end of season

2021 SEASON

- In fourth big league season, made two stints with the Angels...Set new career highs in games played, hits, doubles, home run, RBI, walks and OPS.
- Appeared defensively at all three outfield positions (64 G) and made first big league appearance at catcher... Made just two errors in 509.2 innings in the outfield (.984 fielding percentage)...Catching appearance was first at any level since 2017 in Double-A Mobile.
- ▶ Tallied first career grand slam on June 17 vs. Detroit.
- Following Spring Training, started season at Club's Alternate Training Site in Tempe, AZ...Assigned to Triple-A Salt Lake May 4th and was recalled by the Angels the following day...Optioned to Triple-A July 22nd and was placed on the 7-day injured list July 30...Following a rehab assignment with the Arizona League Angels, was activated by Salt Lake Sept. 20...Recalled by the Halos Sept. 29 before being placed on the injured list with a right adductor strain Oct. 3.

MAJOR LEAGUE SUMMARY

2020

- Made two stints with the Angels while also spending time at the Club's Alternate Training Site in Long Beach, CA...Despite shortened season, set then career highs in hits, runs, doubles, triples, average, OBP and slugging...Named to his first career Opening Day roster.
- Posted a .350 (21/60) average with 11 runs scored, six doubles and a triple in September to raise season average from .147 to .277.
- Broke up Zack Greinke's perfect game with 6th inning single on Aug. 1.

2019

- Split time between Triple-A Salt Lake and the Majors... Made season debut for Angels on Apr. 10 against the Brewers going 1-for-3 with a double.
- Posted above a .300 BA in the minors for second consecutive season with a .306 average (129/421)... Was 20th in OPS (1.010) for all of Triple-A and 4th in PCL... Had 34 doubles which was good for 6th in PCL.







2022 LOS ANGELES ANGELS

- ♦ In a 38-game stint with Salt Lake batted .319 (51/160) with 37 runs, 15 doubles, 11 home runs, 32 RBI, 21 walks and a 1.030 OPS... Had a 35-game on base streak (Aug. 2, 2018-May 18, 2019) during which he compiled a .313 BA (41/131) with 12 doubles, 8 home runs, 22 RBI and 27 walks.
- His best performance with the Angels came on Sept. 25 against Oakland when he went 2-for-3 with a home run and an RBI.
- Made professional outfield debut on Apr. 10 for Salt Lake... Played 86 games in outfield bewteen Angels and Salt Lake over the course of the season.

2018

- Saw action at three different levels of the Angels system, including making Major League debut on Aug. 14...
 Spent time in Double-A Mobile and Triple-A Salt Lake, batting a combined .349 (131/375) with 26 doubles,
 14 home runs and 60 RBI...The .349 clip ranked second overall in MiLB (min. 300 AB), trailing only Vladimir Guerrero Jr. (.381).
- Began season with Mobile, batting .345 (51/148) with eight doubles, six home runs and 25 RBI before being promoted to Triple-A June 2...Hit .345 (80/227) with 18 doubles, eight home runs and 35 in 60 games with the Bees...Was leading Salt Lake in average at promotion.
- Had contract selected Aug. 14th and made Major League debut that night at San Diego (2-for-3, 2B, 1 RBI)... Became the 15th Angel to drive in a run with their first hit...Finished the season with six home runs, the most by an Angels rookie third baseman since 2005 (Dallas McPherson, 8 HR).
- ▶ Entered the season ranked as the Angels No. 8 prospect by MLB.com.
- Defensively, transitioned to third base at the start of season after playing exclusively at catcher during first three professional campaigns.

NOTABLE MINOR LEAGUE AWARDS AND HONORS

- ◆ 2019 Mid-Season Pacific Coast League All-Star.
- 2018 Mid-Season Southern League All-Star... Angels Minor League Organizational Player of the Month for July.
- 2017 MiLB.com Organizational All-Star...Participated in the Arizona Fall League...Angels Minor League Organizational Player of the Month for August.
- 2016 MiLB.com Organizational All-Star...Participated in Arizona Fall League and the Rising Stars Game.
- ◆ 2015 Mid-Season Pioneer League All-Star.

CAREER TRANSACTIONS

- ◆ June 6, 2012...Selected by Rays in 31st round of 2012 First-Year Player Draft (did not sign).
- June 8, 2015...Selected by Angels in first round (26th overall) of 2015 First-Year Player Draft (signed June 12, 2015).

PERSONAL/MISC

- ◆ Joseph Taylor Ward...On Twitter: @Warrdyboy7.
- Named First-Team All-Mountain West in 2015 with Fresno State (a back-to-back All-Mountain West Conference selection)...Started all 59 games for FSU and ranked among Bulldogs' leaders with a .304 (65/214) average (3rd), 14 doubles (2nd), seven home runs (T-1st), 42 RBI (1st) and 104 total bases (1st)... Caught 13 of 23 (56.5%) runners attempting to steal a base.
- ♦ In three years at Fresno State, batted .288 (157/545) with 29 doubles, 16 home runs and 98 RBI in 162 games...Threw out 33 of 55 (60%) potential basestealers.
- Prepped at Shadow Hills HS (CA)...A two-time first-team De Anza League honoree...Named De Anza League Most Valuable Player and first-team All-CIF as a junior...Holds school records for batting average, hits, triples, home runs and RBI...First athlete in school history to receive Division I scholarship.
- Signed by Angels scout Scott Richardson...Originally drafted by Tampa Bay in 31st round of 2012 MLB Amateur Draft before electing to play for Fresno State.

MISCELLANEOUS STATS

CAREER GRAND SLAMS HOME RUNS (1)

June 17, 2021 vs. DET

CAREER WALK-OFF HITS / RBI (1)

Sept. 30, 2018 vs. OAK (2-run home run; 9th)

CAREER FIELDING

POS	PCT	G	PO	Α	E	TC	DP	PB
С	1.000	1	2	0	0	2	0	0
3B	.920	44	17	64	7	88	4	
OF	.990	126	188	2	2	192	0	







AUSTIN WARREN



BORN: FEB. 5. 1996 BIRTHPLACE: FAYETTEVILLE. NC

OPENING DAY AGE: 26 RESIDES: FAYETTEVILLE. NC

MLB SERVICE: 68 DAYS

ACQUIRED: SELECTED IN SIXTH ROUND OF 2018 FIRST-YEAR PLAYER DRAFT

SIGNED THRU: 2022: UNDER CLUB CONTROL: 0/3 OPTIONS USED

HEIGHT: 6-0 WEIGHT: 170 BATS: R THROWS: R

WARREN'S LIFETIME PITCHING RECORD

Year Club	W-L	ERA	G	GS	CG	GF	SHO	sv	IP	н	R	ER	HR	НВ	ВВ	IBB	so	WP	ВК	BAA
2018— Orem	0-0	7.11	4	0	0	0	0	0	6.1	11	5	5	1	0	4	0	11	2	0	.355
Burlington	0-2	3.00	15	0	0	6	0	3	21.0	17	9	7	3	1	5	0	27	2	0	.224
2019— Inland Empire	2-7	3.30	27	0	0	9	0	2	43.2	39	21	16	5	1	21	0	63	4	0	.242
Mobile	1-2	2.57	9	0	0	5	0	0	14.0	12	7	4	0	0	9	0	14	2	0	.218
2020—LAA						E	DID N	OT PL	AY — No	Minor	Leagu	e Seas	ion							
2021 — Salt Lake	2-3	6.19	22	1	0	3	0	1	36.1	42	26	25	5	2	18	0	45	1	0	.292
LAA	3-0	1.77	16	0	0	1	0	1	20.1	16	5	4	0	1	5	0	20	0	0	.205
MAJOR TOTALS	3-0	1.77	16	0	0	1	0	1	20.1	16	5	4	0	1	5	0	20	0	0	.205
MINOR TOTALS	9-12	4.23	77	0	0	23	0	6	121.1	121	68	57	14	4	57	0	160	11	0	.259

Disabling Injuries: 2021 — Disabled Aug. 25 - Sept. 20

2021 SEASON

- Began season at Triple-A Salt Lake and recorded 4+ outs in 14 of 22 appearances...In final six games with Bees, pitched to a 2.70 ERA (13.1 IP - 4 ER) and 20 SO.
- Made Major League debut with Angels July 29 vs. Oakland and tossed 1.1 perfect innings...Entered game inherting the bases loaded with two outs in 7th inning and retired Ramon Laureano on a groundout...Recorded first career strikeout vs. Sean Murphy to end 8th inning...Became third pitcher in Angels history to inherit bases loaded in MLB debut and strand all three runners, joining John Verhoeven (July 6, 1976 vs. CLE) and Vern Geishert (Aug. 26, 1969 at CLE).
- Did not allow an earned run in 13 of 16 Major League appearances and yielded just four total earned runs across his 20.1 innings pitched (1.77 ERA)...Also stranded 10 of 13 inherited runners (77%).
- Earned first Major League win in relief, Aug. 6 at Dodger Stadium, after retiring seven of eight batters faced.
- Recorded first career save Aug. 19 at Detroit with two perfect innings pitched.
- Missed 22 games on injured list from Aug. 25 Sept. 20.

NOTABLE MINOR LEAGUE AWARDS AND HONORS

◆ 2019 California League Mid-Season All-Star

CAREER TRANSACTIONS

◆ June 5, 2018...Selected by Angels in sixth round of 2018 First-Year Player Draft (signed June 7, 2018).

PERSONAL/MISC

- Austin Davis Warren...On Twitter: @austinwarren96.
- Represented Angels in 2019 Arizona Fall League and pitched to a 1.54 ERA (11.2 IP 2 ER) in nine appearances.
- Attended University of North Carolina at Wilmington... Also played two seasons of junior college ball at Wake Tech Community College (Raleigh, NC).
- Graduate of Terry Sanford HS (Fayetteville, NC) where he earned All-Conference honors three times and All-Region honors twice...Was also on bowling team, earning All-Conference honors and finished third in state individual championships.
- Father, Marty, was White Sox eighth round pick in 1985 Draft out of Campbell University and pitched during two minor league seasons in Chicago's system.
- Originally signed by Angels scout Chris McAlpin.

CAREER FIELDING

POS	PCT	G	PO	Α	E	TC	DP
Р	1.000	16	4	3	0	7	0

WARREN



ZACK WEISS

#57

BORN: JUNE 16, 1992 BIRTHPLACE: IRVINE, CA MLB SERVICE: 9 DAYS OPENING DAY AGE: 29 RESIDES: IRVINE, CA

ACQUIRED: SIGNED AS MINOR LEAGUE FREE AGENT, NOV. 28, 2021 SIGNED THRU: 2022; SIGNED ONE-YEAR CONTRACT; 1/3 OPTIONS USED

HEIGHT: 6-3 WEIGHT: 210 BATS: R THROWS: R

NON-ROSTER INVITEE

WEISS'S LIFETIME PITCHING RECORD

Year Club	W-L	ERA	G	GS	CG	GF	SHO	SV	IP	н	R	ER	HR	нв	ВВ	IBB	so	WP	вк	BAA
2013—Reds (AZL)	0-0	0.00	2	0	0	0	0	0	2.0	1	1	0	0	1	1	0	2	0	0	.143
Billings	2-4	4.39	10	5	0	1	0	0	26.2	30	21	13	7	4	4	0	18	3	0	.275
2014—Dayton	2-4	2.42	34	0	0	11	0	3	63.1	50	18	17	4	3	21	0	80	8	0	.217
2015—Daytona	0-0	0.00	9	0	0	8	0	5	11.2	2	0	0	0	0	1	0	22	2	0	.056
Pensacola	1-3	2.42	45	0	0	39	0	25	52.0	40	16	14	5	0	14	1	68	2	0	.214
2016 — Pensacola							1.	NJURI	ED - DID	NOT P	LAY									
2017—Daytona	2-1	2.08	10	0	0	4	0	1	13.0	8	6	3	1	0	2	0	19	1	0	.178
Pensacola	2-4	2.89	24	0	0	19	0	9	28.0	22	15	9	2	1	11	0	37	5	0	.210
2018—Louisville	2-2	9.00	11	1	0	4	0	1	11.0	13	14	11	3	0	15	0	11	0	0	.283
CINCINNATI	0-0	inf.	1	0	0	0	0	0	0.0	2	4	4	2	0	2	0	0	0	0	1.000
Reds (AZL)	0-1	4.26	5	1	0	0	0	0	6.1	6	4	3	0	0	1	0	6	0	0	.240
Pensacola	1-0	1.17	5	0	0	1	0	0	7.2	5	2	1	0	0	4	1	9	2	0	.192
2019—Rochester	0-1	9.28	6	0	0	0	0	0	10.2	19	11	11	2	0	3	0	10	4	0	.380
Pensacola	1-2	5.94	10	0	0	8	0	0	16.2	18	13	11	3	0	12	2	20	3	1	.305
Long Island (Ir	nd.) 4-1	4.68	16	0	0	4	0	1	25.0	23	14	13	2	0	12	0	34	3	0	.250
2020—Sugar Land (Ir		5.40	5	0	0	0	0	0	6.2	9	4	4	2	0	2	0	7	1	0	
2021 — Kansas City (Ir		4.50	1	0	0	1	0	0	2.0	1	1	1	0	0	1	0	5	1	0	
Tacoma	2-3	4.31	30	1	0	7	0	1	39.2	34	29	19	5	3	24	4	56	2	3	.225
MAJOR TOTALS	0-0	inf.	1	0	0	0	0	0	0.0	2	4	4	2	0	2	0	0	0	0	1.000
IND. TOTALS	5-1	4.81	22	0	0	5	0	1	33.2	33	19	18	4	0	15	0	46	5	0	
MINOR TOTALS	15-25	3.49	201	8	0	102	0	45	288.2	248	150	112	32	12	113	8	358	32	4	.230

2021 SEASON

- Began season with one appearance for Kansas City Monarchs in independent American Association.
- After signing with Seattle, May 22, totaled 30 games for Triple-A Tacoma...Ranked fourth on Rainiers staff with 30 appearances and averaged 12.7 strikeouts per nine innings (39.2 IP -56 SO).
- During the summer, also pitched for Israel at the Tokyo 2020 Olympic Games...Pitched in three games (7 IP) during the tournament and was the winning pitcher in a Knockout Stage game vs. Mexico.

CAREER HIGHLIGHTS

- Made Major League debut with Reds, Apr. 12, 2018 vs. St. Louis.
- Has pitched for Team Israel at the 2019 European Baseball Championship, Africa/Europe 2020 Olympic Qualification tournament and the 2020 Olympics.
- ♦ In 2015, was a Cincinnati *MiLB.com* Organization All-Star and Southern League Post-Season All-Star.

CAREER TRANSACTIONS

- June 8, 2010...Selected by Pirates in 10th round of First-Year Player Draft (did not sign).
- ◆ June 7, 2013...Selected by Reds in sixth round of First-Year Player Draft (signed July 10, 2013).
- ◆ Nov. 19, 2018...Signed with Twins as a minor league free agent.
- ◆ Feb. 21, 2020...Signed with Indians as a minor league free agent.
- May 22, 2021...Signed with Mariners as a minor league free agent.
- Nov. 28, 2021...Signed with Angels as minor league free agent.


PERSONAL/MISC

- Zachary D. Weiss...On Twitter: @zackweiss32.
- Has dual citizenship in the United States and Israel and is a member of the Israeli national baseball team.
- Missed entire 2016 season following Dec. 2015 arthroscopic surgery to remove scar tissue in his right elbow.


2022 LOS ANGELES ANGELS



- Pitched collegiately at UCLA, from 2011-13...Was a 2011 Freshman All-American...Had a career-best 2.25 ERA
 as a reliever on the Bruins 2013 National Championship squad...Was a Geography/Environmental Studies major.
- ♦ Was a 2013 Jewish Sports Review Division I College Baseball All-American, along with Alex Bregman and Brad Goldberg.
- Played in the 2011 Cape Cod League for the Yarmouth-Dennis Red Sox.
- Attended Northwood HS (Irvine, CA) where as a senior he was second-team All-CIF Southern Section Division II and second-team All-Sea View League... Academically, had a 4.0 GPA
- Pitched in independent leagues in 2019 (Long Island Ducks Atlantic League), 2020 (Sugar Land Skeeters -
- Originally signed by Reds scout Rex De La Nuez.







KEAN WONG

OPENING DAY AGE: 26 **RESIDES:** HILO, HI

THROWS: R

BORN: APR. 17, 1995 BIRTHPLACE: HILO, HI MLB SERVICE: 95 DAYS

ACQUIRED: SIGNED AS MINOR LEAGUE FREE AGENT, MAR. 16, 2022
SIGNED THRU: 2022; SIGNED ONE-YEAR CONTRACT; 1/3 OPTIONS USED

HEIGHT: 5-9 WEIGHT: 190 BATS: L

NON-ROSTER INVITEE

WONG'S LIFETIME PLAYING RECORD

Year Club	AVG	G	АВ	R	н	2B	3B	HR	RBI	SH	SF	НВР	ВВ	IBB	so	SB	CS	GDP	ОВР	SLG	Е
2013— Rays (GCL)	.328	46	177	27	58	7	2	0	22	3	0	3	11	0	22	7	1	3	.377	.390	4
2014— Bowling Green	n .306	106	422	56	129	15	3	2	24	2	2	1	27	0	73	13	7	5	.347	.370	7
2015 — Charlotte	.274	103	394	46	108	14	3	1	36	9	6	0	29	0	65	15	6	12	.319	.332	9
2016 - Montgomery	.276	117	446	52	123	22	2	5	56	10	3	2	31	1	72	10	10	9	.324	.368	12
2017 — Durham	.265	105	377	44	100	21	0	5	44	2	2	2	34	0	78	14	9	6	.328	.361	11
Montgomery	.222	12	45	5	10	1	0	0	4	1	0	0	3	0	9	3	0	0	.271	.244	0
2018 — Durham	.282	116	451	65	127	23	3	9	50	3	3	5	40	3	112	7	3	8	.345	.406	11
2019 — Durham	.307	113	453	71	139	29	6	10	63	2	1	8	42	1	112	6	3	6	.375	.464	11
TAMPA BAY	.214	6	14	1	3	0	0	0	0	0	0	0	0	0	5	0	1	0	.214	.214	0
LAA	.000	1	4	1	0	0	0	0	0	0	0	0	0	0	1	0	0	0	.000	.000	0
2020— SAN FRANCISO	00					D	ID NO	T PLA	Y — No	Min	or Led	ague S	eason								
2021 — Salt Lake	.339	46	189	31	64	10	2	4	22	0	0	0	14	2	32	10	3	4	.476	.384	4
LAA	.167	32	60	3	10	2	1	0	6	4	0	0	2	0	17	0	1	0	.233	.194	0
MAJOR TOTALS	.167	39	78	5	13	2	1	0	6	4	0	0	2	0	23	0	2	0	.218	.188	0
MINOR TOTALS	.290	764	2954	397	858	142	21	36	321	32	17	21	231	7	575	85	42	53	.389	.344	69

2021 SFASON

- Began season with Triple-A Salt Lake and hit .350 (28/85) with five doubles, three home runs and 12 RBI in 19 games for Bees before having contract selected by Angels May 29.
- Ultimately totaled 32 games for Angels across four stints in Majors and appeared defensively at second base (10 games), third base (six games), left field (four games) and right field (four games).
- Hit .339 (64/189) with 31 runs scored, 10 doubles, two triples, four home runs, 22 RBI and 10 stolen bases in 46 total Triple-A games.

CAREER HIGHLIGHTS

- Made Major League debut with Tampa Bay, Sept. 5, 2019 vs. Toronto, starting at second base.
- 2021 marks second stint with Angels organization...Played one game with Angels during first stint (Sept. 26, 2019 vs. Houston), entering as pinch-runner in 2nd inning and playing final 11 innings of game at second base.
- Selected as minor league Mid-Season All-Star four times: 2014 Midwest League, 2016 Southern League, 2018 and 2019 International League...Selected as Post-Season All-Star in 2014, 2018 and 2019.
- ♦ Was Top Star for International League at 2018 Triple-A All-Star Game.
- ◆ Named 2017 Bobby Murcer Triple-A Championship MVP after hitting go-ahead grand slam in 4th inn. for Durham.
- Played in Arizona Fall League in 2016 and was named to All-Prospect Team.

CAREER TRANSACTIONS

- June 7, 2013...Selected by Rays in fourth round of 2013 First-Year Player Draft (signed by Rays scout Robbie Moen).
- Sept. 24, 2019...Claimed off waivers from Rays by Angels.
- ♦ Nov. 5, 2019...Claimed off waivers from Angels by Giants.
- Nov. 17, 2020...Signed as minor league free agent with Angels.
- ◆ Mar. 16, 2021...Signed as minor league free agent with Angels.

2022 LOS ANGELES ANGELS



PERSONAL/MISC

- Kean Keanu Wong (KEE-in)....On Twitter: @Keanwong4.
- Older brother, Kolten, currently plays for Milwaukee Brewers and played for St. Louis Cardinals from 2013-20.
- Was not selected to San Francisco's Player Pool for 2020 season.
- ◆ Attended Waiakea HS (Waiakea, HI)...Named Hawaii's Player of the Year as a junior and led Waiakea to state
- Committed to play collegiately at University of Hawaii before signing with Tampa Bay.
- Born in Hilo, which is largest island in Hawaiian archipelago and is known for Wailuku River State Park, which features Waianuenue (Rainbow Falls), that produce colorful mist effects.
- ♦ Is one of seven Hawaiians to play for Angels, along with Fred Kuhaulua (1977), Keith Luuloa (2000), Jerome Williams (2011-13), Shane Victorino (2015), Kirby Yates (2017) and Kurt Suzuki (2021-present).





MANAGER: Joe Maddon (#70)

ASSISTANT CERTIFIED ATHLETIC TRAINERS: Eric Munson & Matt Biancuzzo

ATHLETIC TRAINING SERVICES COORDINATOR: Rick Smith

No. 23 31 26 48 7 46

CATCHING COORDINATOR: Bill Haselman (#82) BENCH COACH: Ray Montgomery (#81) 3rd BASE COACH: Phil Nevin (#88)

FIELD COORDINATOR: Mike Gallego (#86) HITTING COACH: Jeremy Reed (#77)

STAFF ASSISTANTS: Tim Buss (#90) & Ali Modami (#94) BULLPEN CATCHERS: Manny Del Campo (#92) & Jason Brown (#93) ASSISTANT STRENGTH & CONDITIONING COACH: Adam Auer DIRECTOR, EQUIPMENT & CLUBHOUSE OPERATIONS: Guy Gallagher DIRECTOR OF SPORTS MEDICINE/HEAD CERTIFIED ATHLETIC TRAINER: Mike Frostad HEAD STRENGTH & CONDITIONING COACH: Matt Tenney ASSISTANT HITTING COACH: John Mallee (#88)

BULLPEN COACH: Dom Chiti (#84) 1st BASE COACH: Benji Gil (#89) OUTFIELD/BASERUNNING COACH: Damon Mashore (#80) HITTING INSTRUCTOR: Paul Sorrento (#87) PITCHING COACH: Matt Wise (#83)

ASSISTANT PHYSICAL THERAPIST: Robbie Williams HEAD PHYSICAL THERAPIST: Marc Oceguera

SERVICE	2.035	6.122	2.046 2.075	0.017	0.064	0.017	1.079	6.154 0.031	6.159	9.040 0.045	4.020 0.033	0.024	1.046	0.085	1.149
SOS	32	48-	62	4384	611	184	84225	38825 38835	3005	36 72 72 73 72	.845	49787	37	262	94
BB	19	25°	78	. 82	2772	12187	,20 8	7257	1015	112 12 12 14 15	73 13 13	711217	v 11 t	15101	36
器	23	177	39	34.50	11 12	77	2147	, 13 16	-045	90000	37 21 5	10250	- 25	172	32
æ	29	24	417	3333	247	77	242	1332	10-15	01009	2832	014561	~∞ ₅	1420	38,4
Ξ	62	, 21	1 × 80.	228	247	1228	18271	32 433	300%	33 37 10	113374	25 9 7 6 7	,1,	3%∠t	69
	2.5	51.0	NOT PLAY 62.2 6	70.1 47.0	1000	61.0 15.1	2.02.0	7.75	10.10	25.2 25.2 3.0 7.1	20707	10101	11.	1222	87.0 87.0
₽	25	ţ.v.	DID N	, K-4	.70 %	7.00	1W 44	12.621	1	75 27	1,87		,2,2	121	100
S		200						24400	0049	10mH000	00000	00000			> -
윉	00		, 00	3000	3000	3000	,0000	,0000	3000	3000000	30000	300000	300	,000	,0
9	0+			0000		0000			0000		0000	00000		0000	
છ		200		175	122	nonnc	10000	202120	1400	000000	0000	00000	000	244	74
9		23.5		125	127	ილო		4842		19 19 19 19		0510490		217 w.r.	17
ERA	4.61	3.71	5.60	3.71	3.50	3.98	2.63 9.00 13.50	1.78	2000	000.000 000000000000000000000000000000	3.75	2.51 2.51 3.75 4.75 6.75	1.53	5.87	3.62
N-L	2-4	7-3	5-4	3-24	140	0.00	0-1	2-1-2-	1000	7,0000	0 0 0 0 0 0 0 0 0 0	00100	3-1-1	0-1-0	399
(s)qn	a LAA	LPHIA	ZAA S	Salt Lake Salt Lake	Rocket City Salt Lake	Rocket City Salt Lake	and Rock TEXAS Salt Lake	Somerset Rocket City	Reds (ACL) Louisville	FORK (N.L.) Eugene Richmond Rocket City Salt Lake		dson Valley Somerset Rocket City Salt Lake	Fake	Salt Lake	A A A
2021 Club(s)	SeS	Jail Can HILADELPHI/ Jehigh Valle	1	Rocket Salt L	Rocke Sal	Rocke Sal	Round Rock TEXAS Salt Lake	Son Rocke	Reds	52 ~8	Rocket Salt I	Hudson Valley Somerset Rocket City Salt Lake	Salt	Salt I	NUCA
	ama	품-								NEW		Ĭ			
	Panama City, Panama		Gulfport, FL Coto de Caza, CA	GA.	_	2/		⋖	, Κ	₽K		~	7.	MS	Ą
Residence	ama Ci	Tulsa, OK	port, F	Carrollton, GA	Chatham, IL	Valencia, VZ	Fampa, FL	Miami, FL Seattle, WA	Alexandria, KY	Hahnville, LA Santiago, DR	Naples, FL Nagua, DR	Fantino, DR	Caripito, VZ	Horn Lake, MS	Fallbrook, CA
Resi		Tuls	Sol	Can	Cha	Vale	Tam	oa Mia Seat	Alex	Sant	Nap Nag	Fani	Cari	Hor	Fall
	Panama City, Panama	¥	8	⋖				isla de la Juventud, Cuba Federal Way, WA			НО			급,	_
ace	a City,	gee, C	ew, NC n Viejo	ton, G	ils, IL	ia, VZ	표 ⁽	a Juveni Il Way,	im, CA	nd, LA 30, DR	City, O DR,	DR	o, VZ	prings	ok, G
Birthplace	Panam	Muskogee, OK	Matthew, NC Mission Viejo, CA	Carrollton, GA	Nokomis, IL	Valencia, VZ	Tampa, FL	Isla de la Federa	Anaheim, CA	Raceland, LA Santiago, DR	Grove City, (Nagua, DR	Cotui, DR	Caripito, VZ	Coral Springs, FL	Fallbrook, CA
Born	//18/96	76/	3/31/93 5/11/96	7/24/96	66/8/2		. 86/6/6	1/4/90 /15/96	1/4/92		12/6/91 10/2/96		11/9/95	7/20/98	7/13/91
<u> </u>	7/18	8/10/92	3/31 5/11	7/24	3/2	9/13/96	5/6	$\frac{1/4}{1/15}$	1/7	12/19/87 6/14/96	12/6 10/2	3/20/97	11/5	7/20	7/13
Wt.	210	225	240 180	200	210	170	180	190 175	220	230 180	220 165	185	215	185	190
ŧ	6-1	6-4	6-6 6-2	9-9	6-2	0-9	6-3	6-2	6-3	0 - 9	6-2	6-3	5-11	6-2	6-3
H	~	~	~ ~	~	_	_	<u>~</u>	~~	~	78	~~	~	_	~	_
8	R	~	~~	~	_	_	~	~~	ael R	- A	~~	~	_	<u>د</u>	* _
(24)	me	Bradley, Archie	Buttrey, Ty Canning, Griffin	Criswell, Cooper	Detmers, Reid	Diaz, Jhonathan	Herget, Jimmy	Iglesias, Raisel Junk, Janson	Lorenzen, Michael	Loup, Aaron Marte, Jose	Mayers, Mike Ortega, Oliver	Peguero, Elvis	Quijada, José	Rodriguez, Chris	Sandoval, Patrick
PITCHERS (24)	Jai	Α,	7, ÿ	=	Z,	hor	=	s, R lans	en,	Aar	, o	5,	la, J	inez	val,
Ιā	Barria, Jaime	g	ī.fe	we.	Ë.	z, J	ge.	sia , L	enz	d. Te	yer ega	ans	jac	ΪĖ	용

32

25 888 21 29 65 73 43

w 0 6 8 8 8	w c =	W G	
1.120 6.149 6.008 0.093 0.068	SO SERVICE 156 4.000 CS	SERVICE 5.049 14.113 0.162	SENVICE 0.000 0.000 6.059 3.111 1.163 2.064 0.095 1.126 2.010 2.010 2.010 2.010 2.010 2.010 1.044 0.078
85 85 85 85 85 85 86 87 87 87 87 87 87 87 87 87 87 87 87 87	20 S 156 S 156	Ω 00040	8 × × × × × × × × × × × × × × × × × × ×
88 36 11 12 12 18 18	SB 44 42 26 26	8 00040	88 8 8 8 8 8 8 8 8 8 8 8 8 8 8 8 8 8 8
# 41 THE	SO 46 46 189	001 101 101 101 101	8 5 5 5 5 5 5 5 5 5 5 5 5 5 5 5 5 5 5 5
8 45 45 45 45 45 45 45 45 45 45 45 45 45	3 48 BB 96	28 28 12 112 112	8 11119 8 1 1 1 1 1 1 1 1 1 1 1 1 1 1 1
т 885 111 122 23 23 42 42		35 32 116 69	00 0 0 0 0 0 0 0 0 0 0 0 0 0 0 0 0 0 0
P98.1 6.0 5.0 7.0 7.0 7.0 7.0 7.0 7.0 7.0 8.0 1.0 7.0 1.0 7.0 1.0 7.0 1.0 7.0 1.0 7.0 1.0 7.0 1.0 7.0 7.0 7.0 7.0 7.0 7.0 7.0 7.0 7.0 7		# 13 0 0 0 0	₹ 428880000000000000000000000000000000000
> 00000044004	SV 1 0 1 8 4 4 4 4 4 4 4 4 4 4 4 4 4 4 4 4 4 4	88 10040	m w1400w000w00401w111 m 44xw1w100000
0 0000000000			8
£ 4000000000	0,		1 1 1 1 1 1 1 1 1 1 1 1 1 1 1 1 1 1 1
58 41 12 12 12 12 12 12 12 12 12 12 12 12 12	2 W W	1	1 1
23 1 2 2 2 3 1 5 2 5 2 1 5 2 5 2 5 1 5 2 5 1 5 2 5 1 5 2 5 1 5 2 5 1 5 2 5 1 5 1	10	45 17 17 17	- 45274-0482-04424248484-1
	33 AB	AB 282 13 219 379 7	AB 254 255 4 1117 1117 1117 1117 1117 1117 1117
3.75 3.75 3.75 3.75 0.00 0.00 0.00 0.00 0.00 0.00 0.00 0	55	87 87 72 101 3	333 363 373 473 474 474 474 474 474 474 474 47
% % % % % % % % % % % % % % % % % % %	9-2 9-2 AVG	AVG :241 :224 :280 :143	A 2250 143 143 143 143 143 143 143 143 143 143
ub(s) LAA LAA LUcie Cucie Oklyn acuse (N.L.) (N.L.) (A.L.) LAA LAA	p (s)	A A A A A A A A A A A A A A A A A A A	LAA LAAR LAAR LAAR LAAR LAAR LAAR LAAR
2021 Club(s) LAA Salt Lake St. Lucie Brooklyn Syracuse YORK (N.L.) ICAGO (A.L.) ICAGO (A.L.) Salt Lake Salt Lake	2021 Club(s)	D21 Club(s) LAA Salt Lake LAA Salt Lake LAA Salt Lake	
2021 Club(s) Salt Lake Sci Lucie Brooklyn Syracuse OHICAGO (N.L.) CHICAGO (N.L.) CALICAGO (A.L.) Salt Lake Salt Lake	202	202	CHICAGO (LICAGO) (LIC
~ 0		ch, CA	
eld, T) eld, T) swood prings	nce	ty, CA do Bea	AZ AZ AZ AZ , TX , TX a, VZ m, CA m, CA Tree CG GA GA GA ie, XV is, NJ
Residence San Diego, VZ Mansfield, TX Friendswood, TX Holly Springs, NC Fayetteville, NC	Residence Ōshū, Japan	Residence Yuba City, CA Redondo Beach, CA Jackson, NJ	Residence Peoria, AZ Peoria, AZ Cypress, CA Del Rio, TX Valencia, VZ Anaheim, CA Bronx, NY Murrieta, CA Duluth, GA Residence Prospect, KY Buford, GA Milliville, NJ Scottsdale, AZ Chuluota, FL
		E > E -	
Birthplace Naguanagua, VZ Mansfield, TX Houston, TX Erie, PA Fayetteville, NC	au	۸. <u>۲</u> ۵	Birthplace Lakewood, CA Long Beach, CA Orange, CA Del Rio, TX Naguanagua, VZ Anaheim, CA Bronx, NY Murrieta, CA Milwaukee, WI Birthplace Shelby, NC Buford, GA Vineland, NJ Norfolk, VA Dayton, OH
Birthplace Naguanagua, Mansfield, TX Houston, TX Erie, PA Fayetteville, N	Birthplace Ōshū, Japan	Birthplace Woodland, CA Wailuku, HI Jackson, NJ	Birthplace Lakewood, CA Long Beach, CG Orange, CA Del Rio, TX Naguanagua, V Anaheim, CA Bronx, NY Murrieta, CA Milwaukee, Wi Milwaukee, Wi Wilwaukee, Wi Wilwaukee, Wi Wilwaukee, Wi Wilwaukee, Wi Wilwaukee, Wi Wilwaukee, Wi Dayton, OH
Born 1/3/98 8/29/92 11/3/87 10/13/95 2/5/96	Born 7/5/94	Born 3/15/91 10/4/83 5/6/95	4/28/97 1/15/91 5/31/94 9/30/90 2/26/97 1/14/94 11/23/94 7/30/93 8/7/91 12/18/97
10 0 0 0	10 10	Wt. 200 3 210 3 215	W.F. 188 6 190 190 190 190 190 190 190 190 190 190
Ht. Wr 5-10 22; 6-6 23(6-1 19; 6-4 24(6-0 17(Ht. Wt 6-4 210	5-10 2 5-11 2 6-0 2	HH (6-4 1) (6-4 1) (6-4 1) (6-4 1) (6-6 1) (7-4)
R R R R 8	~ ~	- ~ ~ ~ ~ ~ ~ ~ ~ ~ ~ ~ ~ ~ ~ ~ ~ ~ ~ ~	
8 J L R R R	د ھ	<mark>യ</mark> ജ ജപ	8
Suarez, José Syndergaard, Noah Tepera, Ryan Wantz, Andrew	1)	<u> </u>	INFELDERS (10) Davis, Brendon Duffy, Matt Fletcher, David Mayfield, Jack Mayfield, Jack Rendon, Anthorry Rengifo, Luis Rojas, Jose Velazquez, Andrew Wade, Tyler Wade, Tyler Wade, Tyler Marsh, Brandon Trout, Mike Upton, Justin Ward, Taylor
Suarez, José Syndergaard, Syndergaard, Tepera, Ryan Wantz, Andre	vav (ERS (3 Max , Kurt Matt	Brend Matt Matt Matt Ant Lose Lose Lose Lose Lose Lose Lose Lose
Suarez, José Syndergaard, Ni Tepera, Ryan Wantz, Andrew	TWO-WAY (1) Ohtani, Shohei	CATCHERS (3) Stassi, Max Suzuki, Kurt Thaiss, Matt	INTELDERS (10) Davis, Brendon Duffy, Matt Fletcher, David Mayfield, Jack Rendon, Anthony Rengifo, Luis Rojas, Jose Velazquez, Andrew Wade, Tyler Walsh, Jared OUTIELDERS (5) Marsh, Brandon Trout, Mike Upton, Justin
No. 54 3 34 3 60 7	17	No. 33 24 23	No. 10 10 10 10 10 10 10 10 10 10 10 10 10

SO SERVICE 24 4.050	0.000	0.000 2.027 2.086	990'9	2.037		SERVICE 0.000 0.000 0.000 8.045	2.152	SERVICE 0.000 0.000	0.095	2.138 0.008
SO S	88449	255 9 9 9 9	76	,445	8		00000		nn⊣	Ω 2
BB 11	70 80 80 80	27 8 8 8	26 2	78 ₄ 2		8 HH0000	00000	8 90 v	010	8 117 0 123 8
쫎	V821	4615°0	313	2005	}	8 42 42 0 0 22 22 0	32 32 42	S 52 173 115	32 17	SO 50 7
cc 10	128 15	25 115 0	333	3533	ì	10 23 10 10 10 10 10 10 10 10 10 10 10 10 10	2073330	29 1	142 242	88 115 0
π ω	15 12 39 39	32937 32937	227	952 37 37 37 37	-	<u>8</u> 1737 1737 1737 1737 1737 1737 1737 173	17 17 22	84 84 94	22 6	RBI 47 2
IP	25.1 13.0 46.2 47.0	21.0 33.1 9.0 9.0	53.0	12.2 46.0 39.2	1		00/08	28年	5 ₄ 0	₩ 0 130 0
۰ د	0000	04170	070	00%-	,	m 000000	04000	38 00 00	170	3B 11 0
SHO 0	0000	00000	000	0000	•	20717 717071	70221	25 25 25 25	707	8 9 0 0
ა 0	0000	00000	000	0000	•	132 36 7 7 1	33 0 33 0	± 300 ±	135 10 10	1 48 1 1
S o	೦೦ಥಥ	40001	000	000	•	2779 11022 0051	30 30 30 30		31 331	27 28 2
D 1	10 10 9	25345 24845	457	9000	9	AB 119 119 60 60 4	60 103 148		189 60 60	AB 209 335 9
ERA 3.21	2.31 2.31 2.68	10.29 2.16 6.21 0.00	16.20 5.26	5.87 28.7 28.7 1	1	285557	23 31 39 17		•	(76)
W-L 4-0		04440 24040)	7 11 7			4 104 9 46 7 33	1
						AVG 2256 3688 2172 2173 250	800000	AVG :227	.339 .339 .167	AVG :230 :269 :111
2021 Club(s) Scranton/WB	St. Paul MINNESOTA Tri-City Rocket City	8 H	Springfield Salt Lake	Norfolk BALTIMORE Tacoma		2021 Club(s) Tri-City Angels (ACL) Rocket City Salt Lake CHICAGO (N.L.) Cubs (ACL)	lowa MIAMI Jacksonville Oklahoma City Salt Lake	2021 Club(s) Salt Lake Rocket City	Salt Lake Salt Lake LAA	2021 Club(s) MIAMI Tacoma SEATTLE
Residence Jupiter, FL	Montgomery, AL	La Romana, DR Elmsford, NY New Smyrna Beach,	Lubbock, TX	Santo Domingo, DR	5	Residence Midlothian, TX Hudson, TX Davie, FL Mission Viejo, CA	Yorba Linda, CA	Residence Clovis, CA Boise, ID	Hilo, HI	Residence San Cristobal, DR Houston, TX
Born Birthplace 3/90 Santa Clara. CA	Atlanta, GA	95 La Romana, DR 88 Port Chester, NY 92 Anaheim, CA	86 Lubbock, TX	85 Santo Domingo, DR 92 Irvine CA		Born Birthplace 1997 Dallas, TX 1998 Lufkin, TX 10/98 Davie, FL 12/88 Lake Forest, CA	/91 Orange, CA	Born Birthplace 5/95 Visalia CA 4/96 Boise, ID	/95 нію, ні	Born Birthplace 17/96 San Cristobal, DR 10/92 Houston, TX
Born 5/23/90	6/11/97	5/28/95 9/30/88 1/16/92	9/20/86	3/17/85	6	Born 10/9/97 8/3/98 3/30/98 11/22/88	11/4/91	Born 9/25/95 2/24/96	4/17/95	8 4/7 12/10
Wt. 230	190	240 225 195	5-10 200	225		Wt. 195 170 205 205 215	245	Wt. 190 180	190	Wt. 180 215
# I.t.		6-4 6-3	5-10	6-3)	5-10 6-1 6-1	6-2	₩ 6-5 5-10	5-9	6-1 11 6-1
⊢ ∝	~	~~~	~	œ œ	:	⊢ ∝∝∝ ∝	<u>«</u>	⊢ ∝∝	<u>~</u>	-
a a		niel R	~	~ ~	:	- >	∝	∞ ≪≪	_	S L
PITCHERS (8) Barraclough, Kyle	Daniel, Davis	Ledo, Luis Moran, Brian Ponce de Leon, Daniel	Ramos, AJ	César Valdez Weiss Zack	1000	CATCHERS (5) Humphreys, Zach Lovelace, Kyle Mulrine, Anthony Romine, Austin	Wallach, Chad	INFIELDERS (3) Gatewood, Jake Stefanic, Michael	Wong, Kean	OUTIELDERS (2) Sierra, Magneuris Thomas, Dillon
No. 49	78	96 64 52	44	67	i	N 79 98 98 19	35	No. 76 75	∞	No. 39

2022 ROSTER HOW THE ANGELS WERE BUILT



(40-MAN ROSTER; HOW ORIGINALLY ACQUIRED BY ANGELS)

AMATEUR FREE AGENT DRAFT (14)

Player	Draft Year	Round
OF Jo Adell	2017	1st (10th overall)
RHP Griffin Canning	2017	2nd
RHP Cooper Criswell	2018	13th
LHP Reid Detmers	2020	1st (10th overall)
INF David Fletcher	2015	6th
OF Brandon Marsh	2016	2nd
RHP Chris Rodriguez	2016	4th
INF Jose Rojas	2016	36th
C Matt Thaiss	2016	1st (16th overall)
OF Mike Trout	2009	1st (25th overall)
INF Jared Walsh	2015	39th
RHP Andrew Wantz	2018	7th
OF Taylor Ward	2015	1st (26th overall)
RHP Austin Warren	2018	6th

SIGNED AS MAJOR LEAGUE FREE AGENT (8)

Player	Previous Organization	Date
RHP Archie Bradley	Philadelphia	Mar. 18, 2022
INF Matt Duffy	Chicago Cubs	Mar. 16, 2022
RHP Michael Lorenzen	Cincinnati	Nov. 30, 2021
LHP Aaron Loup	NY Mets	Nov. 22, 2021
INF Anthony Rendon	Washington	Dec. 13, 2019
C Kurt Suzuki	Los Angeles Angels	Mar. 16, 2022
RHP Noah Syndergaard	New York Mets	Nov. 16, 2021
RHP Ryan Tepera	Chicago White Sox	Mar. 19, 2022

SIGNED AS NON-DRAFTED/MINOR LEAGUE /INTERNATIONAL FREE AGENT (6)

Player	Previous Organization	Date
RHP Jaime Barria	None	April 11, 2013
LHP Jhonathan Diaz	Boston	Nov. 17, 2020
RHP Jimmy Herget	Texas	Aug. 16, 2021
RHP/DH Shohei Ohtani	Nippon-Ham (Japan)	Dec. 9, 2017
RHP Oliver Ortega	None	Dec. 10, 2014
LHP José Suarez	None	July 3, 2014

ACQUIRED VIA TRADE (10)

	<u></u>		_
Player	From	Date	For
RHP Ty Buttrey	Boston (with W. Jerez)	July 30, 2018	INF Ian Kinsler & cash considerations
RHP Raisel Iglesias	Cincinnati	Dec. 7, 2020	RHP Noé Ramirez & INF Leo Rivas (PTBNL)
RHP Janson Junk	NY Yankees (with E. Peguero)	July 30, 2021	LHP Andrew Heaney & cash considerations
RHP Jose Marte	San Francisco	July 30, 2021	LHP Tony Watson
RHP Elvis Peguero	NY Yankees (with J. Junk)	July 30, 2021	LHP Andrew Heaney & cash considerations
INF Luis Rengifo	Tampa Bay	March 20, 2018	INF C.J. Cron (Feb. 17, 2018)
LHP Patrick Sandoval	Houston	July 26, 2018	C Martín Maldonado & international pool space
C Max Stassi	Houston	July 31, 2019	OF Rainier Rivas & OF Raider Uceta
OF Justin Upton	Detroit	Aug. 31, 2017	RHP Grayson Long & RHP Elvin Rodriguez
INF Tyler Wade	NY Yankees	Nov. 22, 2021	PTBNL or cash considerations

CLAIMED OFF WAIVERS (4)

Player	Previous Organization	Date
RHP Mike Mayers	St. Louis	Nov. 1, 2019
INF Jack Mayfield	Seattle	June 13, 2021
LHP José Quijada	Miami	Feb. 10, 2020
INF Andrew Velazquez	NY Yankees	Nov. 5, 2021

RULE 5 DRAFT (1)

Player	Phase	Previous Organization	Date
INF Brendon Davis	AAA	Texas	Dec. 10, 2020

ANGELS.COM



2022 ROSTER PRONUNCIATIONS/BIRTHDAYS

PLAYERS REPORTING TO SPRING TRAINING (61)

2	RENGIFO, LUIS	INF	43	SANDOVAL, PATRICK	LHP
3	WARD, TAYLOR	OF	44	RAMOS, AJ**	RHP
4	VELAZQUEZ, ANDREW	INF	46	HERGET, JIMMY	RHP
5	DUFFY, MATT	INF	47	CANNING, GRIFFIN	RHP
6	RENDON, ANTHONY	INF	48	DETMERS, REID	LHP
7	ADELL, JO	OF	49	BARRACLOUGH, KYLE**	RHP
8	WONG, KEAN**	INF	51	BARRIA, JAIME	RHP
9	MAYFIELD, JACK	INF	52	TEPERA, RYAN	RHP
10	UPTON, JUSTIN	OF	54	SUAREZ, JOSÉ	LHP
12	THAISS, MATT	С	56	CRISWELL, COOPER	RHP
14	WADE, TYLER	INF	57	WEISS, ZACK**	RHP
16	MARSH, BRANDON	OF	59	PEGUERO, ELVIS	RHP
17	OHTANI, SHOHEI	RHP/DH	60	WANTZ, ANDREW	RHP
18	ROJAS, JOSE	INF	61	WARREN, AUSTIN	RHP
19	ROMINE, AUSTIN**	С	62	ORTEGA, OLIVER	RHP
20	WALSH, JARED	INF/LHP	64	MORAN, BRIAN**	LHP
21	MAYERS, MIKE	RHP	65	QUIJADA, JOSÉ	LHP
22	FLETCHER, DAVID	INF	66	JUNK, JANSON	RHP
23	BRADLEY, ARCHIE	RHP	67	VALDEZ, CÉSAR	RHP
24	SUZUKI, KURT	С	68	MARTE, JOSE	RHP
25	LORENZEN, MICHAEL	RHP	73	RODRIGUEZ, CHRIS	RHP
27	TROUT, MIKE	OF	74	DIAZ, JHONATHAN	LHP
28	LOUP, AARON	LHP	75	DAVIS, BRENDON	INF
31	BUTTREY, TY	RHP	76	GATEWOOD, JAKE**	INF
32	IGLESIAS, RAISEL	RHP	78	DANIEL, DAVIS**	RHP
33	STASSI, MAX	С	79	HUMPHREYS, ZACH**	С
34	SYNDERGAARD, NOAH	RHP	95	LOVELACE, KYLE**	С
35	WALLACH, CHAD**	С	96	LEDO, LUIS**	RHP
37	SIERRA, MAGNEURIS**	OF	98	MULRINE, ANTHONY**	С
38	STEFANIC, MICHAEL**	INF			

^{**} Non-Roster Invitees (18)

PRONUNCIATIONS

39

41

Jo ADELL (uh-DEL)
Kyle BARRACLOUGH (bear-claw)
JAIME (HI-may) BARRIA (bar-EE-uh)
Ty BUTTREY (butt-TREE)
Jimmy HERGET (HER-get)
RAISEL (rye-SELL) IGLESIAS (e-GLAY-see-uhs)
Luis LEDO (LEH-doh)
Aaron LOUP (loop)
Mike MAYERS (MY-erz)
Brian MORAN (more-ANN)

THOMAS, DILLON**

PONCE de LEON, DANIEL**

Anthony MULRINE (MULL-rhine)
SHOHEI (show-HEY) OHTANI (oh-TAWN-ee)
Daniel PONCE DE LEON (PAHNS-day-lee-ohn)
José QUIJADA (kee-HAH-dah)
AJ RAMOS (RAH-mohs)
Anthony RENDON (ren-DOHN)
Luis RENGIFO (ren-HE-foe)
Jose ROJAS (RO-hahs)
MAGNEURIS Sierra (mag-NEW-rees)
Max STASSI (STASS-ee)

Michael STEFANIC (stef-AH-nic)
José SUAREZ (SWAR-ez)
Noah SYNDERGAARD (SIN-der-gahrd)
Ryan TEPERA (Tuh-pair-uh)
Matt THAISS (rhymes with 'ice')
Chad WALLACH (WAHL-ik)
Andrew WANTZ (rhymes with 'pants')
Zack WEISS (rhymes with 'ice')
KEAN (KEE-in) Wong

IN-SEASON BIRTHDAYS (40-MAN & MANAGER/COACHES)

February

8th - Joe Maddon 26th - Luis Rengifo

March

15th - Max Stassi 20th - Elvis Peguero 31st - Ty Buttrey

April

8th - Jo Adell 28th - Brendon Davis

May

5th - John Mallee 6th - Matt Thaiss

11th - Griffin Canning & Manny Del Campo

OF

RHP

22nd - Jason Brown **25th -** Bill Haselman

31st - David Fletcher

June

6th - Anthony Rendon **14th** - Jose Marte **15th** - Jeremy Reed

July

5th - Shohei Ohtani 8th - Reid Detmers 14th - Andrew Velazquez 18th - Jaime Barria 20th - Chris Rodriguez

24th - Cooper Criswell 30th - Jared Walsh

August

7th - Mike Trout 10th - Archie Bradley 25th - Justin Upton 29th - Noah Syndergaard

September

9th - Jimmy Herget 13th - Jhonathan Diaz 30th - Jack Mayfield

October

2nd - Oliver Ortega 6th - Benji Gil 13th - Andrew Wantz 18th - Patrick Sandoval

31st - Mike Gallego & Damon Mashore





MINOR LEAGUE STAFF

DIRECTOR, PLAYER DEVELOPMENT	Joey Prebynski
ASSISTANT DIRECTOR, PLAYER DEVELOPMENT	Tony Ferreira
ASSISTANT, PLAYER DEVELOPMENT	
PLAYER DEVELOPMENT STAFF COACH	Trey Hillman
FIELD COORDINATOR	Joe Kruzel
ASSISTANT FIELD COORDINATOR	
ARIZONA FIELD COORDINATOR	
LATIN AMERICA FIELD COORDINATOR	Humberto Miranda
PITCHING COORDINATOR	Buddy Carlyle
PITCHING PERFORMANCE COORDINATOR	Dylan Axelrod
PITCHING CONSULTANT	
HITTING COORDINATOR	
ASSISTANT HITTING COORDINATOR	. Rudy Jaramillo, Jobel Jimenez
CATCHING COORDINATOR	Rod Barajas
INFIELD COORDINATOR	Hainley Statia
OUTFIELD & BASERUNNING COORDINATOR	
MEDICAL COORDINATOR	Matt Morrell
STRENGTH & CONDITIONING COORDINATOR	Dylan Cintula
RETURN TO PERFORMANCE STRENGTH & CONDITIONING COORDINATOR	Doug Jarrow
MINOR LEAGUE VIDEO COORDINATOR	
MINOR LEAGUE EQUIPMENT MANAGER	
PHYSICAL THERAPIST	
MINOR LEAGUE MEDICAL COORDINATOR	Matt Morrell
MINOR LEAGUE REHAB COORDINATOR	
REHAB COACH	Kernan Ronan
COORDINATOR, LATIN AMERICAN OPERATIONS	Michael Noboa
COORDINATOR, DOMINICAN REPUBLIC ACADEMY ADMINISTRATION	Fausto Betances
ASSISTANT, DOMINICAN REPUBLIC ACADEMY ADMINISTRATION	Pietro Oliva
DOMINICAN REPUBLIC ACADEMY CLUBHOUSE MANAGER.	

MINOR LEAGUE AFFILIATES

SALT LAKE BEES

CLASS AAA — WEST

SMITH'S BALLPARK 77 West 1300 South Salt Lake City, UT 84115 (801) 350-6900 (801) 485-6818 FAX www.slbees.com



Owner	Gail Miller
President/General Manager	
Sr. Vice President of Communications	Frank Zang
Director of Broadcasting	Steve Klauke
Communications Manager	
Manager	
Pitching Coach	Jairo Cuevas
Hitting Coach	Brian Betancourth
Coach	Ray Olmedo
Athletic Trainer	Jonathan Fierro
Strength and Conditioning Coach	
Gameplan Strategist	Evan Roberts

ROCKET CITY TRASH PANDAS

CLASS AA — SOUTH

TOYOTA FIELD 500 Trash Panda Way Madison, AL 35758 (256) 325-1403 www.trashpandasbaseball.com



Executive Vice President and General Manager	Garrett Fahrmann
Executive Vice President, Marketing	Lindsey Knupp
Director of Broadcasting & Baseball Information	Josh Caray
Manager	Andrew Schatzley
Pitching Coach	Michael Wuertz
Hitting Coach	Kenny Hook
Coach	
Athletic Trainer	Will Whitehead
Strength and Conditioning Coach	Henry Aleck
Gameplan Strategist	Ryan Santos



Just Jevils


TRI-CITY DUST DEVILS

HIGH A — WEST

GESA STADIUM

6200 Burden Blvd. Pasco, WA 99301 (509) 544-8789

www.dustdevilsbaseball.com




INLAND EMPIRE 66ERS

LOW-A - WEST

SAN MANUEL STADIUM

280 South E. Street San Bernardino, CA 92401 (909) 888-9922

(909) 888-9922 (909) 888-5251 FAX www.66ers.com



ACL ANGELS

ROOKIE — ARIZONA COMPLEX LEAGUE

MINOR LEAGUE COMPLEX 2225 West Westcourt Way Tempe, AZ 85282 (480) 858-7555

(480) 858-7555 (480) 858-7550 FAX

Manager	Dave Stapleton
Pitching Coaches	Derrin Ebert & Gil Heredia
Hitting Coaches	Sean Kazmar
Defensive Coach	
Athletic Trainer	Geoff Hosteter
Strength and Conditioning Coach	Adam Smith
Gamenlan Strategist	Regan Durham

SAN PEDRO DE MACORIS ANGELS ROOKIE — DOMINICAN SUMMER LEAGUE

ANGELS DOMINICAN COMPLEX

El Penon, San Pedro de Macoris, DR

(809) 591-1785

Manager	Hector De La Cruz
Pitching Coaches	
Hitting Coaches	
Catching Coach	Danilo Sanchez
Outfield Coach	Juan Zapata
Coach	Berbani Martinez
Athletic Trainer	
Strength and Conditioning Coaches	Edinson Oviedo & Chris Rodriguez











HECTOR DE LA CRUZ DOMINICAN SUMMER LEAGUE


Hector De La Cruz begins his seventh season in the Angels organization and sixth as manager of DSL Angels...Across five seasons (2016-19, 21), DSL Angels have combined to post a 150-183 (.450) record...During the 2021 campaign, the Halos went 32-26 (.552), finishing 4th in the South division...In 2019, the Angels went 23-40 (.365) finishing 8th in the South division...Finished 21-51 (.292) for 2018...In 2017, Club went 35-35 for a fourth place finish in the South division... DSL Angels finished at .500 or better in consecutive seasons (2016-17) for the first time since 2012 and 2013...Led Angels to 39-31 record in 2016 in first year as skipper, marking first winning season for DSL Angels since 2013...The

.557 win percentage in 2016 was highest for any Angels affiliate club...Coached in Dominican Winter League with Gigantes del Cibao (2012) and Estrellas Orientales (2013-14)...Spent 13 seasons coaching in Arizona Diamondbacks system, including seven years as a manager...Prior to 2016, last managed with Arizona Summer League D-backs in 2012...Spent two seasons (2010-11) at the helm of Rookie-level Missoula in Pioneer League and two years (2008-09) managing Double-A Mobile...In 2007, led Adv.-A Visalia to California League North Division Championship and swept Modesto in first round of playoffs before losing to San Jose in Championship Series...Won Pioneer League Championship in 2006 as manager at Missoula in 2002...Began coach with Single-A South Bend from 2003-04...Was hitting coach with Missoula in 2002...Began coaching career for DSL D-backs in 2000...Played seven seasons in Toronto Blue Jays system from 1984-90...Played in five games during 1991 season with Yomiuri Giants in Japanese Central League...Ended playing career in Mexican League in 1999.

DE LA CRUZ'S MANAGERIAL RECORD

Year	Club	League	Won	Lost	Pct.	Finish
2006	Missoula	Pioneer	42	34	.553	2nd
2007	Visalia	California	77	63	.550	1st*
2008	Mobile	Southern	58	79	.423	5th
2009	Mobile	Southern	66	74	.471	3rd
2010	Missoula	Pioneer	28	47	.373	4th
2011	Missoula	Pioneer	41	35	.539	3rd*
2012	Diamondbacks (DSL)	Dominican Summe	r 27	29	.482	4th
2016	Angels (DSL)	Dominican Summe	r 39	31	.557	3rd
2017	Angels (DSL)	Dominican Summe	r 35	35	.500	4th
2018	Angels (DSL)	Dominican Summe	r 21	51	.292	8th
2019	Angels (DSL)	Dominican Summe	r 23	40	.365	8th
2021	Angels (DSL)	Dominican Summe	r 32	26	.552	4th_
TOTALS (1	12 seasons)		489	544	473	

^{*}Reached playoffs







JACK HOWELL

SINGLE-A TRI-CITY

Former Angels infielder Jack Howell returns for his seventh season with the Halos organization and first as manager of Tri-City...Prior to this season, he managed Low-A Inland Empire for one season, posting a 56-61 (.479) record... Previously managed at Single-A Burlington for two years (2018-19)...In his second season as manager of Burlington, saw Club go 66-74 (.471) and was voted the Angels Minor League Manager of the Year...Was the organization's Field Coordinator in 2016 and 2017 after spending the previous four years (2012-15) as Field Coordinator for the Seattle Mariners...In 2011, held title of minor

league hitting coordinator in the Florida Marlins system...Worked in Arizona Diamondbacks organization for nine seasons (2002-10) including two seasons as the Major League hitting coach (2009-10)... Served as Diamondbacks Minor League Field Coordinator from 2005-08 after a season as the Minor League Hitting Coordinator in 2004...Was hitting coach at Triple-A Tucson in 2003...Managed Adv.-Rookie Missoula in Pioneer League in 2002, leading the Osprey to a 35-41 record...Had an 11-year Major League playing career with Angels (1985-91, '96-97), Padres (1991) and Astros (1998-99)...Hit .239 (632/2639) with 108 home runs and 337 RBI in 941 career MLB games...Played four seasons in Japan with Yakult (1992-94) and Yomiuri (1995) and hit 100 home runs, including a league-leading 38 homers in 1992 for the Swallows...Was named the Nippon Professional Baseball Central League MVP in 1992, becoming one of four American-born players to win the award...In 1993 helped lead Yakult to Japan Series championship...Originally signed by Angels in 1983 as a non-drafted free agent out of the University of Arizona where he played one season, following two years at Pima Community College (Tucson)...Howell is a member of the University of Arizona Sports Ring of Honor...His father Jack Sr., played basketball at the University of Arizona from 1948-52 and helped lead the Wildcats to three postseason appearances...His mother, Melba, is in the Pima County (AZ) Sports Hall of Fame as a bowler...A native of Tucson, AZ, Howell and his wife Kelly now split time between Tucson and Wichita, KS to enjoy their time with their family...He has four children, Joshua (Lori), Dallas (Kerri), twin girls Hunter and Haley and two grandchildren, Keira and Easton.

HOWELL'S MANAGERIAL RECORD

Year	Club	League	Won	Lost	Pct.	Finish
2002	Missoula	Pioneer	35	41	.461	T6th
2018	Burlington	Midwest	50	84	.373	8th
2019	Burlington	Midwest	66	74	.471	6th
2021	Inland Empire	Low-A West	56	61	.479	5th_
TOTALS (4	1 seasons)		207	260	.443	



EVER MAGALLANES

SINGLE-A INLAND EMPIRE

Ever Magallanes returns to Angels organization for his first year as manager at Inland Empire...Previously with Angels, he managed AZL Angels in 2006, Cedar Rapids Kernels in 2007 and Rancho Cucamonga Quakes in 2008, (which he led the team within one game of the California League playoffs)...He has also managed in White Sox organization for Double-A Birmingham (2009-10) and AZL White Sox (2016, 2019)... As a player, reached Majors with Cleveland as a shortstop in 1991...Played in farm systems for Cleveland, Chicago (A.L.), Texas and Arizona...Also played parts of 11 seasons in Mexican League...He

was inducted into the Caribbean Baseball Hall of Fame in 2013.

MAGALLANES' MANAGERIAL RECORD

Year	Club	League	Won	Lost	Pct.	Finish
2006	AZL Angels	Arizona	34	21	.618	3rd
2007	Cedar Rapids	Midwest	78	61	.561	T3rd
2008	Rancho Cucamonga	California	67	74	.475	4th
2009	Birmingham	Southern	92	47	.662	1st
2010	Birmingham	Southern	53	87	.379	10th
2016	AZL White Sox	Arizona	21	35	.375	5th
2019	AZL White Sox	Arizona	22	34	.393	5th
TOTALS (4 sea	asons)		367	359	.506	





LOU MARSON

TRIPLE-A SALT LAKE

Former big league catcher enters his sixth season in the Angels organization, fourth as a manager and third in Triple-A...In his second year at the helm of Triple-A Salt Lake, the Bees finished with a 49-70 record...Ended 2019 with a 60-79 record for his first year managing the team...Spent 2018 managing Double-A Mobile where they recorded winning records at home (18-15), away (19-16) and against division opponents (22-18)...In 2017, held title of hitting coach for Salt Lake..Retired from baseball in 2016 following a six-year big league career with the Indians and Phillies...Compiled a career .219 (168/768)

average with 39 doubles, four triples, five home runs and 60 RBI across 261 Major League games... Signed with Angels as a free agent Feb. 8, 2016 before retiring.

MARSON'S MANAGERIAL RECORD

Year	Club	League	Won	Lost	Pct.	Finish
2018	Mobile	Southern	66	70	.485	4th
2019	Salt Lake	Pacific Coast	60	79	.432	3rd
2021	Salt Lake	Triple-A West	49	70	.412	24th
TOTALS (3	3 seasons)		175	219	.444	



ANDY SCHATZLEY

DOUBLE-A ROCKET CITY

Andy Schatzley returns for second season as a minor league manager in the Angels organization and first year at the helm for Rocket City...He made his managerial debut in 2021 with the High-A Tri-City Dust Devils with a 43-68 record...He spent eight years (2012-19) as the Associate Head Baseball Coach, Recruiting Coordinator, and Offensive & Defensive Instructor at Harding University...Previously served as an Assistant Coach and Graduate Assistant with Emporia State University and Lubbock Christian University, while also coaching in two collegiate summer leagues...Holds a Bachelor's Degree

in History and a Master's Degree in Organizational Leadership...He played collegiately at Pratt Community College (2004-06) in Pratt, Kansas, and at Lyon College (2006-08) in Batesville, Ark.

SCHATZLEY'S MANAGERIAL RECORD

Year	Club	League	Won	Lost	Pct.	Finish
2021	Tri-City	High-A West	43	68	.387	6th
TOTALS (1 season)	_	43	68	.387	

MARA FORCEY AWARD

The Mara Forcey Award recognizes a member of the minor league staff for their outstanding dedication to the organization.

The award is named after an Angels staff member who lost her battle with cancer in 1993. Forcey was a model employee and friend to all.

2021 Mara Forcey Award Winner: Matt Morrell





DAVE STAPLETON

ACL ANGELS

Dave Stapleton enters his ninth season in Angels organization and fourth as manager in the Arizona Summer League...In 2021, the team ended with 29-28 record (.509) finishing fourth in the division...2019 AZL Angels finished season with a 19-37 record...In first campaign at helm of the AZL Angels, Club won 30 games and finished second in the East Division in 2017...Managed Orem in Pioneer League in 2014, 2015, 2016 and 2018...In 2016, led Orem to Pioneer League Championship with sweep of Billings in Championship Series...In 2015, led Owlz to a 24-14 first-half record, winning the first-half title but fell in the Pioneer League South division

playoff series...Guided Owlz to a 42-33 record and a playoff berth in 2014, where Owlz were defeated by Billings in the Championship Series...Previously coached his alma mater Grand Canyon University for 17 seasons, including more than 10 years as head coach with a 256-290 (.469) record with the Antelopes...The GCU softball stadium, Stapleton-Pierson Stadium, is partially named after him...Spent six seasons in the Milwaukee Brewers organization as a left-handed relief pitcher from 1984-89...Pitched 10 Major League games for Milwaukee (1987-88), finishing with a 2-0 record and 3.81 (28.1 IP - 12 ER) career ERA...In 1987, across Double-A, Triple-A and the Majors, went 13-3 with a 3.68 ERA...Lives in Arizona with wife, Patti, and their two kids, Kadi and Dakota.

STAPLETON'S MANAGERIAL RECORD

Year	Club	League	Won	Lost	Pct.	Finish
2014	Orem	Pioneer	42	33	.560	2nd*
2015	Orem	Pioneer	41	35	.539	2nd*
2016	Orem	Pioneer	38	38	.500	#T2nd*
2017	AZL Angels	Arizona	30	26	.536	2nd
2018	Orem	Pioneer	22	54	.289	4th
2019	AZL Angels	Arizona	19	37	.339	8th
2021	ACL Angels	Arizona	29	28	.509	4th
TOTALS (7	7 Seasons)		221	251	.468	

#Won League Championship

*Reached playoffs







DYLAN AXELROD PITCHING PERFORMANCE COORDINATOR

Dylan Axelrod enters his third year with the Angels organization...The former pitcher with the White Sox (2011-13) and Reds (2014-15) was drafted 30th round in 2007 by the Padres...Pitched for Team Israel in the World Baseball Classic in 2017...Played two years for UC Irvine, where he returned in 2019 to serve as their strength and conditioning coach...Co-founded 3D Elite Performance in 2019...From 2017-19, he was the director of baseball operations and performance specialist for P3 Performance.



ROD BARAJAS

CATCHING COORDINATOR

Barajas joins the Angels organization after nine years with San Diego in various capacities, including six years as a Major League Coach in which he was the catching and quality control coach for the last two years...Served as the Padres bench coach in 2019 and assumed interim managerial duties following the dismisal of Andy Green on September 21, 2019.

Barajas also served as manager for San Diego's Triple-A El Paso team from 2016-18, guiding them to three consecutive Pacific Coast League division titles

and a franchise-best 82-57 record in 2018...In 2015, he spent the season as hitting coach for Single-A Lake Elsinore and later becaome the manager of Double-A San Antonio...Began coaching career as manager of San Diego's Rookie affiliate in Peoria, AZ in 2014.

As a player, he played for 14 Major League seasons with Arizona (1999-2003), Texas (2004-06). Philadelphia (2007), Toronto (2008-09), New York Mets (2010), Los Angeles Dodgers (2010-11) and Pittsburgh (2012) and was part of Arizona's 2001 World Series Championship team...In 2009, Barajas played for Team Mexico in the World Baseball Classic and was honored as Toronto's nominee for the 2009 Heart and Hustle Award.



BUDDY CARLYLE

PITCHING COORDINATOR

Ten-year Major League veteran, Buddy Carlyle enters his sixth season in the Angels organization and third as Pitching Coordinator after two years as Assistant Pitching Coordinator...Was Double-A Mobile's pitching coach during the 2017 campaign...During the season, worked with future Angels Jaime Barria...In 2016, made coaching debut after being hired by the Atlanta Braves as an assistant coach and manager of replay review protocol...Retired from baseball prior to the 2016 season...Appeared in 150 career games with the Padres, Dodgers, Braves, Yankees and Mets going 13-13 with 5.14 ERA...Also

saw action across four different seasons in Japan (2001, 2002 and 2010) and Korea (2006)...Originally drafted by the Cincinnati Reds in the second round of the 1996 draft.



TREY HILLMAN

PLAYER DEVELOPMENT STAFF COACH

Hillman has managed in various levels of baseball, including three years for Kansas City (2008-2010) posting a 152-207 record (.423), five years for Nippon-Ham Fighters in Japan (2003-2007), winning the Japan Seiries in 2006, and two years for SK Syverns in Korea (2017-2018), winning the Korean Series in 2018... He is the first person to manage teams in Major League Baseball, Nippon Professional Baseball and the Korean Baseball Organization...He coached for several Major League teams including Los Angeles (N.L.). New York (A.L.).

Houston and most recently, Miami...He and his wife Marie have two children, son, T.J., and daughter, Brianna, who is married to Tampa Bay outfielder Brett Phillips.





TONY JARAMILLO

HITTING COORDINATOR

Tony Jaramillo enters his first year with the Angels as Hitting Coordinator...Prior to joining the Angels, he was the Cincinnati Reds Assistant Hitting Coach for three years (2016-18)...Prior to that, Jaramillo spent eight seasons (2008-2015) as a hitting coach in the Reds minor league system and three years with Detroit as a hitting instructor for the Class A team...As a player, was signed by Texas in 1998 as non-drafted free agent and spent two seasons playing for Rangers rookie affiliate team before playing four years in independent leagues.



Joe Kruzel

FIELD COORDINATOR

Joe Kruzel joins the Angels minor league coaching staff as Field Coordinator... Previously, Kruzel was the manager for Double-A Springfield in Cardinals system for two seasons (2019-20)...He was part of the Cardinals minor league staff for 13 seasons, eight years (2013-2020) as a manager and five years as a hitting coach for Quad Cities (Class-A)...Prior to the Cardinals, he spent two years (2006 and 2007) with Cincinnati as the hitting coach for the Gulf Coast League Reds and the manager at Billings.

A veteran collegiate coach, Kruzel has served as the assistant baseball coach at Miami (Ohio) University in 2005 and 15 season (1989-2003) at the University of Toledo as the assistant baseball coach and head coach...He was named Mid-American Conference Coach of the Year in 1999...In addition to his coaching career, Kruzel played second base at Toledo from 1985-1988.

Kruzel was elected into the Toledo City Athletic League Hall of Fame in 2018 and the Toledo Central Catholic High School Hall of Fame in April 2020.



HUMBERTO MIRANDA

LATIN AMERICAN

Miranda enters his fifth season with the Angels as Latin America Field Coordinator...Previously was with the Dodgers organization for two years (2016-17) as the Hitting Coordinator in the Dominican Republic and the Hitting Coach for their Dominican Summer League Team...Miranda began his coaching career with the Texas Rangers in 2011 as their Infield Coach in Arizona (2011) and as the Defensive Coach for the various teams in the organization...Miranda attended Northwood University in Texas.



ERICK SALCEDO

ARIZONA FIELD COORDINATOR

Salcedo begins this year as the Arizona Field Coordinator, after serving one year as Coach for Angels ACL team...As a player, he totaled 10 minor league seasons after signing with the Angels in 2010 out of Venezuela...He was traded to Baltimore in 2016, playing three seasons in the Orioles minor league system...Salcedo was signed back by the Angels in 2019 and spent the season playing for Double-A Mobile and Triple-A Salt Lake.



HAINLEY STATIA

INFIELD COORDINATOR

Former Angels farmhand enters his fourth year as the Angels organization's roving infield coordinator...During the 2017 and 2018 seasons, was hitting coach for Milwaukee's Single-A Wisconsin Timber Rattlers...Made coaching debut in 2016 as the hitting coach for the Arizona League Brewers...The Curacao native was initially drafted by the Angels in the 9th round of the 2004 draft and played six seasons in the Halo system, reaching as high as Triple-A Salt Lake in 2010...Named as a Mid-Season All-Star in 2006 with Cedar Rapids and 2007 with Rancho Cucamonga...After becoming a minor league free agent

prior to the 2011 season, signed with the Milwaukee Brewers and played four more minor league seasons before retiring.



MINOR LEAGUE 2021 REVIEW

ANGELS ORGANIZATIONAL PLAYERS OF THE YEAR

SALT LAKE BEES (55-74)



FINAL STATS >

The Salt Lake Bees, led by manager **Lou Marson**, finished in fourth place in the West Division of Triple-A West.

- OF Jo Adell hit .289 (90/311) with 57 runs scored, 17 doubles, four triples, 23 HR and 69 RBI in 73 games...He was named Triple-A West Top Prospect and selected to Triple-A West All-Star Team
- Triple-A West All-Star INF Michael Stefanic ranked second in the league in batting average (.334; 135/404) and OBP (.408), was fifth in total bases (204) and sixth in OPS (.913).
- INF Jake Gatewood led the team in home runs (28) and RBI (84) and ranked third in Triple-A West in both categories.

ROCKET CITY TRASH PANDAS (54-56)



TRASH PANDAS

FINAL STATS ▶

In their inagural season, the Rocket City Trash Pandas, managed by **Jay Bell**, finished in third place in the North Division of Double-A South.

- INF David MacKinnon ranked first in Double-A South in doubles (30) and RBI (65) and tied for the league lead in extra-base hits (43)...He also ranked second in OPS (.854) and third in OBP (.380).
- Double-A South All-Star Mitch Nay tied for the league lead in HR (23), tied for fourth in total bases (176) and was fifth in slugging (.480) and OPS (.826).
- LHP Reid Detmers made 12 starts for Rocket City and averaged 16.2 strikeouts per nine innings while pitching to a 3.50 ERA (54 IP - 21 ER)

TRI-CITY DUST DEVILS (43-68)



FINAL STATS ▶

The Tri-City Dust Devils, in their first season as an Angels affiliate, were led by manager **Andy Schatzley**, and finished in sixth place in High-A West.

- INF Brendon Davis paced the Club with 14 home runs, which ranked tied for eighth in High-A West.
- LHP Hector Yan led the Dust Devils with 82.1 innings pitched and averaged 10.3 strikeouts per nine innings (94 SO).
- INF Livan Soto led High-A West with eight triples.

INLAND EMPIRE 66ERS (56-61)



FINAL STATS 🕨

The Inland Empire 66ers, led by manager **Jack Howel**l, finished in fourth place in the South Division of Low-A West, in their first season as a Low-A affiliate.

- INF Braxton Martinez was named a Low-A West All-Star after leading the league in OBP (.445), slugging (.578) and OPS (1.023) and ranking second with a .333 batting average (94/282).
- INF Kyren Paris ranked second in Low-A West in triples (6), while also posting 16 stolen bases and a .924 OPS.

7



ACL ANGELS (30-28)



BATTING*

Michael Ctofonio

FINAL STATS >

The Arizona Complex League Angels were managed by Dave Stapleton and finished in fourth place in the ACL Central Division.

- . INF Arol Vera led the Club with 46 hits and 16 doubles while batting .317 (46/145).
- RHP Alex Martienz made 16 relief appearances and went 3-1 with a 0.83 ERA (21.2 IP - 2 ER) and 33 strikeouts.
- · RHP Gabriel Hernandez ranked second in the league with eight saves and averaged 9.8 strikeouts per nine innings.

CLUB(S)

DSL ANGELS (32-26)



FINAL STATS ▶

The Dominican Summer League Angels were managed by Hector De La Cruz and finished in fourth place in the South Division.

- · OF Jorge Ruiz paced the team with a .745 OPS, while batting .270 (47/174) with 32 runs, nine doubles, two triples, one HR, 14 RBI and 19 SB.
- RHP Adrian Pena pitched to a 1.94 ERA (41.2 IP -9 ER) with 36 strikeouts in 10 games (8 starts).
- · OF Isaias Falcon ranked seventh in the league with 25 stolen bases and tied for the Club lead with three home runs.

ANGELS 2021 ORGANIZATIONAL LEADERS

AVG

Michael Stefanic	SL	.334
Braxton Martinez	IE	.333
Arol Vera	ACL	.317
David MacKinnon	RC	.285
Matt Thaiss	SL	.280
Jorge Ruiz	DSL	.270
Jose Guzman	IE	.260
Jesus Ortega	DSL	.260
Orlando Martinez	RC	.258
Izzy Wilson	RC	.247
HOME RUNS	CLUB(S)	HR
Brendon Davis	TC/RC/SL	30
Jake Gatewood	SL	28
Jo Adell	SL	23
Mitch Nay	SL	23
Izzy Wilson	RC	21
RBI	CLUB(S)	RBI
Jake Gatewood	SL	84
Brendon Davis	TC/RC/SL	83
Jo Adell	SL	69
Matt Thaiss	SL	69
David MacKinnon	RC	65
STOLEN BASES	CLUB(S)	SB
Jeremy Arocho	IE/TC/SL	31
D'Shawn Knowles	IE	31
Isaias Falcon	DSL	25
Izzy Wilson	RC	25
Kyren Paris	ACL/IE/TC	22

*(min.	2.7	PA/	team	game)
--------	-----	-----	------	-------

	110	
INNING PITCHED	CLUB(S)	IP
Ryan Smith	IE/TC/RC/SL	129.1
Thomas Pannone	SL	118.1
Cooper Criswell	RC/SL	117.1
Davis Daniel	TC/RC/SL	114.2
John Swanda	IE/RC	112.0
Jack Dashwood	IE/TC/SL	105.2
Jose Salvador	IE	96.0
Julio Goff	IE	95.2
Robinson Pina	IE/TC/RC	95.1
Christopher Molina	TC/RC	93.1
WINS	CLUB(S)	WINS
Christopher Molina	TC/RC	10
Cooper Criswell	RC/SL	9
Jack Dashwood	IE/TC/SL	7
Ryan Smith	IE/TC/RC/SL	7

301111 311 411 44	,	•
SAVES	CLUB(S)	sv
Emilker Guzman	IE	12
Kolton Ingram	IE/TC/RC	10
Tim Peterson	SL	9
Gabriel Hernandez	ACL	8
Connor Higgins	RC/SL	8
STRIKEOUTS	CLUB(S)	SO
Davis Daniel	TC/RC/SL	154
Ryan Smith	IE/TC/RC/SL	153
Robinson Pina	IE/TC/RC	140
Cooper Criswell	RC/SL	128

IE/RC



115

Jose Salvador

John Swanda



MINOR LEAGUE AWARD WINNERS

ANGELS INDIVIDUAL HONORS Triple-A West All-Star Andrew Blake, RHP Low-A West Pitcher of the Week (May 4-9) Davis Daniel, RHP.......High-A West Pitcher of the Week (June 21-27) High-A West Pitcher of the Week (June 7-13) Brendon Davis, INF Angels Minor League Player of the Year High-A West Player of the Week (June 28-July 4) High-A West Player of the Week (May 24-30) Reid Detmers, LHP......Angels Minor League Pitcher of the Year **Futures Game Selection** Fernando Guanare, RHP Dominican Complex League Pitcher of the Week (Sept. 6-12) Jeremiah Jackson, INF Low-A West Player of the Week (May 31-June 6) Jorge Marcheco, RHP...... Dominican Compex League Pitcher of the Week (Sept. 27-Oct. 3) Braxton Martinez, INF...... Aaron Cox Award Low-A West All-Star Matt Morrell, Medical Coord...... Mara Forcey Award Double-A South Player of the Month (August) Robinson Pina, RHP Low-A West Pitcher of the Month (June) High-A West Pitcher of the Week (July 26-Aug. 1) Alexander Ramirez, OF Arizona Complex League Player of the Week (July 26-Aug. 1) Ben Rowen, RHP......Triple-A West Pitcher of the Week (Aug. 30-Sept. 5) Jose Salvador, LHP Low-A West Pitcher of the Week (June 21-27) Andy Schatzley, MGR...... Preston Gomez Minor League Manager of the Year Award Ryan Smith, LHP.................. Double-A South Pitcher of the Week (Aug. 30-Sept.5) Low-A West Pitcher of the Week (May 17-23) John Swanda, RHP Low-A West Pitcher of the Week (Aug. 23-29) Kyle Tyler, RHP Double-A South Pitcher of the Week (May 24-30) Hector Yan, LHP Futures Game Selection High-A West Pitcher of the Week (July 19-25)



PRESTON GOMEZ MINOR LEAGUE MANAGER OF THE YEAR AWARD

The Preston Gomez Minor League Manager of the Year Award was established in 2009 in memory of a man who devoted over 65 years of his life to professional baseball. Preston spent his last 28 years in baseball with the Angels, first as a Major League coach and later as a special assistant to the General Manager. This award given in his honor is determined by members of the Angels Baseball Operations staff. It recognizes one of the organization's seven minor league managers for a standard of excellence in the areas of leadership, player development and professionalism exhibited throughout the course of the season. Past winners:

2019 - Jack Howell 2009 - Tom Kotchman 2014 — Carson Vitale

2010 - Charlie Romero 2015 — Dave Stapleton 2020 - No Minor League season

2011 - Tv Bovkin 2016 - Keith Johnson 2021 - Andy Schatzley 2012 - Mike Micucci 2017 — Hector De La Cruz

2018 - Ryan Barba

KENNY MYERS MEMORIAL MINOR LEAGUE PLAYER OF THE YEAR AWARD

The Kenny Myers Memorial Award is given each year to the minor league player judged best in the Angels organization. Myers, who joined the Angels in 1969 as a scout and minor league hitting instructor, died in July of 1972. Past winners:

1972 - Doug Howard (inf)

2013 - Denny Hocking

1973 — Frank Tanana (lhp)

1974 — Bruce Bochte (of-1b)

1975 — Dave Collins (of)

1976 - Willie Aikens (1b)

1977 - Rance Mulliniks (inf)

1978 - Bob Clark (of)

1979 - Mike Bishop (1b)

1980 - Daryl Sconiers (1b)

1981 - Tom Brunansky (of)

1982 — Steve Lubratich (inf)/Dick Schofield (inf)

1983 - Mike Brown (of)

1984 — Wally Joyner (inf)

1985 - Reggie Montgomery (of)

1986 - Dante Bichette (of)/ Willie Fraser (rhp)

1987 — Bryan Harvey (rhp)

1988 — Colin Charland (lhp)/Jeff Manto (inf)

1989 — Glenn Carter (rhp)/Bobby Rose (inf)

1990 - Marcus Moore (rhp)

1991 — Don Vidmar (rhp)/Mark Howie (inf)

1992 — John Fritz (rhp)/Tim Salmon (of)

1993 — Mark Sweeney (of)/Bryan Harris (lhp)

1994 — Todd Greene (c)/Andrew Lorraine (lhp)

1995 - Todd Greene (c)/Jason Dickson (rhp)

1996 — Larry Barnes (inf)/Dennis Springer (rhp)

1997 — Norm Hutchins (of)/Ramon Ortiz (rhp)

1998 — Troy Glaus (inf)/Steve Fish (rhp)

1999 - Larry Barnes (inf)/Scot Shields (rhp)

2000 — Gary Johnson (of)/John Lackey (rhp)

2001 — Jose Fernandez (inf)/ Alfredo Amezaga (def.)

2002 - Robb Quinlan (of)/Jose Molina (c; def.)

2003 — Alberto Callaspo (inf)/Dallas McPherson (inf)/ Jeff Mathis (c; def.)

2004 - Dallas McPherson (inf)/Casey Kotchman (inf; def.)

2005 - Brandon Wood (inf)/Howard Kendrick (inf)/ Jeff Mathis (c, def.)

2006 — Sean Rodriguez (inf)/Jeff Mathis (c, def.)

2007 — Chris Pettit (of)/Hainley Statia (inf; def.)

2008 — Freddy Sandoval (inf)/Efren Navarro (inf; def.)

2009 - Alexi Amarista (inf)/Peter Bourjos (of, def.)

2010 — Mark Trumbo (inf)/Gabriel Jacobo (inf; def.)

2011 — Kole Calhoun (of)/Efren Navarro (inf; def.)

2012 - Kaleb Cowart (inf)/Efren Navarro (inf; def.)

2013 — Zach Borenstein (of)/Eric Stamets (inf; def.)

2014 - Alex Yarbrough (inf)/Jett Bandy (c; def.)

2015 — Kaleb Cowart (inf)/Sherman Johnson (inf; def.)

2016 — Michael Hermosillo (of)/Jose Briceno (c; def.)

2017 - Jahmai Jones (of)/David Fletcher (inf; def.)

2018 — Jo Adell (of)/Brandon Marsh (of; def.)

2019 — Jeremiah Jackson (inf)/Brandon Marsh (of; def.)

2020 — No Minor League season

2021 - Brendon Davis (inf)



MINOR LEAGUE AWARD WINNERS

HOWIE GERSHBERG MINOR LEAGUE PITCHER OF THE YEAR AWARD

The Angels Minor League Pitcher of the Year award has been re-named the "Howie Gershberg Minor League Pitcher of the Year" Award after the Angels late minor league pitching instructor. Gershberg joined the Angels farm system in 1985 and during his tenure, served as a minor league pitching coach and coordinator. He served the organization faithfully for 19 seasons before succumbing to cancer on Nov. 19, 2003. Gershberg's playing career included stints with the Brooklyn Dodgers and New York Giants in the 1950's. He had a passion for the game and dedicated his life to working with and developing quality pitchers including: John Franco, Chuck Finley, Troy Percival, Scot Shields, John Lackey and Francisco Rodriguez. Past winners:

2011 - Matt Shoemaker 2000 - John Lackey 2001 - Bart Miadich 2012 — Nick Maronde 2002 — Mickey Callaway 2013 - Mike Morin 2003 — Ervin Santana 2014 - Cam Bedrosian 2004 - Steven Shell 2015 - Greg Mahle 2005 - Joe Saunders 2016 - Keynan Middleton 2006 - Joe Saunders 2017 - Jaime Barria 2007 - Sean O'Sullivan 2018 - José Suarez 2008 - Anthony Ortega 2019 - Hector Yan 2009 — Trevor Reckling 2020 — No minor league season 2010 - Tyler Chatwood 2021 — Reid Detmers

AARON COX AWARD

The Aaron Cox Award was established in 2018 and is given annually to the minor league player voted as the best teammate - one who enriches the lives of those around him. This award is for the player who best exemplifies selflessness, persistence, enthusiasm, and commitment to a well-reasoned process and continued growth regardless of circumstance and spreads these attributes to all those he touches. Past winners:

2018 — Jeremy Beasley 2020 — Jack Kruger 2019 — Brandon Marsh 2021 — Braxton Martinez

NICK KAMZICK SCOUT OF THE YEAR AWARD

The Nick Kamzic Award is given annually to the Angels' scout who epitomizes the dedication, perseverance and excellence demonstrated by the award's namesake. Nick Kamzic, a Chicago-based scout in the Angels' organization for 39 seasons, joined the franchise in its initial 1961 season (he proudly called himself "Mr. Autry's first hire") and continued scouting for the Angels through the 1999 season. Named the National Scout of the Year (Midwest) in 1996, he passed away from heart failure, Dec. 12, 2000, one week before his 82nd birthday. Like the many hard-working and dedicated scouts who proudly represent baseball throughout the nation, the following individuals demonstrate those special qualities that have earned them recognition as the Angels' Scout of the Year:

1996 - Moose Stubing 2009 - Scott Richardson 1997 - Darrell Miller 2010 - Greg Morhardt 1998 - Tony LaCava 2011 - John Gracio 1999 - Tom Burns 2012 - Ralph Reves 2000 — Tim Corcoran 2013 - Joel Murrie 2001 - Marc Russo/Leo Perez 2014 - Nick Gorneault 2002 - Kevin Ham 2015 — Brandon McArthur 2003 - Clay Daniel/Rich Schlenker 2016 - Ric Wilson 2004 - Mike Silvestri/Dale Sutherland 2017 — Ryan Leahy 2005 - Ron Marigny/Brad Sloan 2018 — Brian Tripp 2006 - Jack Uhey/Jeff Schugel 2019 — Jason Baker/Chris McAlpin 2007 - Tom Kotchman 2020 — Award not presented 2008 - Chris McAlpin 2021 - Brandon McArthur



The 2021 Major League Baseball First-Year Player Draft was shortened to 20 rounds due to the impact of the COVID-19 pandemic. The Angels selected pitchers with all 20 picks during the Draft, which was held July 11-13:

RD	PLAYER	POS.	B/T	HT.	WT.	BORN	SCHOOL (HOMETOWN)
1 (9)	Sam Bachman	RHS	R/R	6-1	235	9/30/99	Miami (OH) Univ./(Indianapolis, IN)
2	Ky Bush	LHS	R/L	6-6	240	11/12/99	St. Mary's College/(Ogden, UT)
3	Landon Marceaux	RHS	R/R	6-0	185	10/8/99	LSU/(Destrehan, LA)
4	Luke Murphy	RHS	R/R	6-5	190	11/5/99	Vanderbilt Univ./(Springfield, TN)
5	Brett Kerry	RHS	R/R	6-0	205	4/12/99	Univ. of South Carolina/(Clemmons, NC)
6	Jake Smith	RHS	R/R	6-5	195	10/4/99	Univ. of Miami (FL)/(Chapel Hill, NC)
7	Ryan Costeiu	RHS	R/R	6-0	200	11/28/00	Univ. of Arkansas/(Clayton, CA)
8	Nick Jones	LHS	L/L	6-7	210	1/22/99	Georgia Southern Univ./(Johns Creek, CA)
9	Braden Olthoff	RHS	R/R	6-4	220	3/12/99	Tulane Univ./(Vista, CA)
10	Andrew Peters	RHS	R/R	6-2	190	11/25/98	Univ. of South Carolina/(Morris, IL)
11	Chase Silseth	RHS	R/R	6-0	205	5/18/00	Univ. of Arizona/(Farmington, NM)
12	Mason Albright	LHS	L/L	6-0	190	11/26/02	IMG Academy/(Thurmont, MD)
13	Mo Hanley	LHS	L/L	6-2	215	7/19/99	Adrian College/(Tampa, FL)
14	Eric Torres	LHR	L/L	6-0	200	9/22/99	Kansas State Univ./(Milwaukee, WI)
15	Glenn Albanese Jr.	RHR	R/R	6-6	240	10/22/98	Univ. of Louisville (Louisville, KY)
16	Brandon Dufault	RHR	R/R	6-5	200	10/17/98	Northeastern Univ./(Hudson, NH)
17	Mason Erla	RHR	R/R	6-4	215	8/19/97	Michigan State Univ./(Cass City, MI)
18	Nick Mondak	LHS	L/L	6-3	195	6/2/98	St. John's Univ./(Watertown, CT)
19	Nathan Burns	RHS	R/R	6-1	195	6/1/99	Oregon State Univ./(West Bend, WI)
20	Marcelo Perez	RHS	R/R	5-10	180	11/16/99	Texas Christian Univ./(Laredo, TX)

(Bold indicates signed player)

ANGELS MINOR LEAGUE AFFILIATE HISTORY

Triple-A	Double-A	High-A	Low-A
Salt Lake, 2001-	Rocket City, 2020-	Tri-City, 2021-	Inland Empire, 2021-
Edmonton, 1999-2000	Mobile, 2017-19	Inland Empire, 2011-20	Burlington, 2013-2020
Vancouver, 1993-98	Arkansas, 2001-16	Rancho Cucamonga, 2001-10	Cedar Rapids, 1993-2012
Edmonton, 1983-92	Erie, 1999-2000	Lake Elsinore, 1994-2000	Quad Cities, 1985-92
Spokane, 1982	Midland, 1985-1998	Palm Springs, 1990-93	Palm Springs, 1985-89
Salt Lake, 1971-81	Waterbury, 1984		Redwood, 1981-85
Hawaii, 1969-70	Nashua, 1983		Peoria, 1983-84
Seattle, 1965-68	Holyoke, 1981-82		Danville, 1982
Hawaii, 1962-64	El Paso, 1973-80		Salinas, 1973-80
Dallas-FW, 1961	Shreveport, 1971-72		Quad Cities, 1963-78
	El Paso, 1965-70		Stockton, 1972
	Reynosa, 1963-65		San Jose, 1963-69
	Nashville, 1963		Tri-City, 1963-64
	Advanced Rookie	Rookie	Class D Quad City, 1962 Class C San Jose Bees, 1962
	Orem, 2005-20	AZL Angels, 2001-	Class D Statesville Owls, 1961
	Provo, 2001-04	DSL Angels, 1998-	Ciass & Statesville Owis, 1501
	Butte, 1997-2000	AZL Angels, 1989-96 Idaho Falls, 1967-81	



AGE: 22 BOF	MS RN: Oc	t 18	1999 iı	n Carv	, NC				RESID	FS: Ca	arv N	C				н	Г.: 6-2	,	WT.: 1	80	<u> </u>
BATS & THROWS: R		10,	1333	. ca. ,	,				ACQU				l (17t	h ove	erall)						aft
HIGH SCHOOL: Gre		oe HS	(Carv.	NC)					COLLE						,				,		
FULL NAME: Jordyn				-,					SIGNE	D BY:	Chri	Mc/	nialA	(Ang	els)						
ear Club	AVG	G	AB	R	н	2B	3B	HR	RBI	SH		НВР	ВВ	IBB	so	SB	CS	GDP	SLG	ОВР	
2018—Angels (AZL)	.243	20	70	8	17	2	2	0	5	0	0	2	10	0	23	5	2	0	.329	.354	
Orem	.314	9	35	5	11	4	1	0	8	0	1	0	4	0	7	0	1	2	.486	.375	
2019—Burlington	.250	97	372	52	93	15	2	7	31	0	1	5	50	0	94	12	5	7	.358	.346	1
Angels (AZL)	.538	3	13	4	7	1	0	0	4	0	0	0	1	0	3	4	0	0	.615	.571	
Inland Empire	.229	9	35	7	8	1	1	1	1	0	0	0	5	0	14	0	1	0	.400	.325	
2020—LAA				D	ON DIO	T PLAY	- Par	ticipa	ted at A	Angels	Alter	nate	Train	ing Si	te						
2021—Tri-City	.217	71	277	37	60	7	2	5	27	0	1	1	28		116	18	4	3	.310	.290	
MINOR TOTALS	.244	209	802	113	196	30	8	13	76	0	3	8	98	0	257	39	13	12	.350	.332	2
RYAN AGUIL <i>i</i>	AR_																				0
AGE: 27 BOF	RN: Se	pt. 11,	, 1994	in Yor	ba Lin	da, CA			RESID	ES: Ar	nahei	m, C	Д			H	Г.: 6-2	2	WT.: 1	.80	
BATS & THROWS: L									ACQU	IRED:	Sign	ed as	min	or lea	gue	free a	agent	, Dec.	15, 20	21	
HIGH SCHOOL: Esp	eranza	a HS (\	orba L	inda,	CA)				COLLE	GE: l	Jnive	rsity	of Ar	izona							
FULL NAME: Ryan S		-							SIGNE						,						
/ear Club 2016—Brewers (AZL)	AVG	<u>G</u>	18	R4	<u>H</u> 5	2B 1	3B	HR	RBI 2	SH 0	<u>SF</u> 1	HBP	BB	IBB	<u>so</u>	SB		GDP 0	.333	.364	_
2016—Brewers (AZL) Helena	.248	40	145	30	36	11	0	2	14	2	0	0	28	0	37	6	2	3	.366	.364	
2017—Wisconsin	.206	105	350	42	72	8	4	2	23	6	2	2	49	0	96	7	2	4	.269	.305	
2018—Carolina	.223	126	430	51	96	21	9	8	56	6	4	2	64	5	138	5	1	3	.370	.324	
2019 — Carolina	.272	105	357	71	97	22	0	9	47	1	2	10	70	2	118	10	1	2	.409	.403	
Biloxi	.236	24	72	12	17	2	0	3	. 8	1	0	0	8	0	24	2	2	0	.389	.313	
2020— 2021— Biloxi	.146	74	213	41	NO DID NO	T PLAY 4	- No 0	Mino.	r Leagu 21	e Seas 3	son 0	5	37	0	90	9	1	5	.249	.286	
MINOR TOTALS	.223	479	1585	251	354	69	13	30	171	19	9		259	7	504	42	9	17	.340	.338	
											-			-			_				
		_																			
GLENN ALBA	NES	E																		RI	HI
AGE: 23 BOR	N: Oct		998 in \	Wheat	on, IL				RESIDE								T.: 6-6		WT.: 2		H
AGE: 23 BOR BATS & THROWS: Rig	N: Oct	. 22, 1		Wheat	on, IL				ACQUI	RED:	15th i	ound	of 20)21 Fi	rst-Ye				WT.: 2		H
AGE: 23 BOR BATS & THROWS: Rig HIGH SCHOOL: Batav	: N: Oct tht ia HS (. 22, 1 Batavia	a, IL)	Wheat	on, IL				ACQUI	RED: :	15th i uisvil	ound le			rst-Ye				WT. : 2		Н
AGE: 23 BOR BATS & THROWS: Rig HIGH SCHOOL: Batav FULL NAME: Glenn St Year Club	: N: Oct tht ia HS (. 22, 1 Batavia	a, IL) se	Wheat GS	con, IL	GF S	но	sv	ACQUI	RED: :	15th i uisvil	ound le Burde	n (An	gels)		ar Pla		raft		40	
AGE: 23 BOR BATS & THROWS: Rig HIGH SCHOOL: Batav FULL NAME: Glenn St Year Club	t N: Oct tht ia HS (teven <i>l</i>	. 22, 1 Batavia Albane	a, IL) se A G		·	GF S 0	HO 0	SV 0	ACQUI COLLEC	RED: : GE: Lo D BY: J	15th i uisvil Iohn I	ound le Burde	n (An	gels) R H		ar Pla	yer D	raft		40 BK 1	BA
AGE: 23 BOR BATS & THROWS: Rig HIGH SCHOOL: Batav FULL NAME: Glenn Si Jear Club 2021—Tri-City	th: Oct th: ia HS (teven A W-L 0-1	Batavia Albane ERA 2.35	a, IL) se A G	GS	cG		_	••	ACQUI COLLEC SIGNEI IP	RED: 1 GE: Lo D BY: J H	15th i uisvil John I R	ound le Burde EF	n (An	gels) R H	В	ar Pla	yer D	raft SO	WP	40 BK I	BA
AGE: 23 BOR BATS & THROWS: Rig HIGH SCHOOL: Batave FULL NAME: Glenn Si fear Club 2021—Tri-City MASON ALB	th: Oct tht ia HS (teven A W-L 0-1	Batavia Albane ERA 2.35	a, IL) se A G	GS 30	CG 0	0	_	••	ACQUI COLLEC SIGNE IP 15.1	RED: : GE: Lo D BY: J H 17	15th i nuisvil John I R 5	round le Burde EF	n (An R H	gels) R H	В	ar Pla	BB 0	so 15	WP 4	40 BK 1 0 .	BA
AGE: 23 BOR BATS & THROWS: Rig HIGH SCHOOL: Batav FULL NAME: Glenn S Gear Club 2021—Tri-City MASON ALB AGE: 19 BOF	kn: Oct tht ia HS (teven A W-L 0-1 RN: No	Batavia Albane ERA 2.35	a, IL) se A G	GS 30	CG 0	0	_	••	ACQUI COLLEC SIGNEI IP 15.1	RED: : GE: Lo D BY: J H 17	15th puisvil John I R 5	round le Burde EF	n (An R HI	gels) R H	B I	ar Pla	BB 0	so 15	WP 4 WT.: 1	40 BK 1 0 .	BA
AGE: 23 BOR BATS & THROWS: Rig HIGH SCHOOL: Batav LULL NAME: Glenn S Year Club LUDE Tri-City MASON ALBF AGE: 19 BOR BATS & THROWS: L	kn: Oct tht ia HS (teven / W-L 0-1 RN: No	Batavia Albane ERA 2.35	a, IL) se A G 5 4	GS 30 n Fred	CG 0	0	_	••	ACQUI COLLEG SIGNEI IP 15.1 RESID ACQU	RED: : GE: Lo D BY: J H 17 ES: Th	15th puisvil John I R 5	round le Burde EF	n (An R HI	gels) R H	B I	ar Pla	BB 0	so 15	WP 4 WT.: 1	40 BK 1 0 .	BA .27
AGE: 23 BOR BATS & THROWS: Rig HIGH SCHOOL: Batav FULL NAME: Glenn Si Fear Club 2021—Tri-City MASON ALBF AGE: 19 BOF BATS & THROWS: L HIGH SCHOOL: IMG	kN: Oct tht ia HS (teven A W-L 0-1 RN: No eft i Acad	Batavia Albane ERA 2.35	a, IL) se A G 5 4 2002 i	GS 30 n Fred	CG 0	0	_	••	ACQUI COLLEC SIGNEI IP 15.1 RESID ACQU	RED: 1 GE: Lo D BY: J H 17 ES: Th IRED:	15th John I R 5 nurm 12th	round le Burde EF 2 ont, I	n (An R HI I MD	gels) R H D	B I	ar Pla 3B I 4 H1	BB 0	so 15	WP 4 WT.: 1	40 BK 1 0 .	BA
AGE: 23 BOR BATS & THROWS: Rig HIGH SCHOOL: Batave FULL NAME: Glenn Si Fear Club 2021—Tri-City MASON ALBI AGE: 19 BOF BATS & THROWS: L HIGH SCHOOL: IMG FULL NAME: Mason	kN: Oct tht ia HS (teven A 0-1 CIGH RN: No eft is Acad	Batavia Albane ERA 2.35	a, IL) se A G 5 4 2002 i Braden ight	GS 30 n Frec ton, F	CG 0 drick, M	0 MD	0	0	ACQUI COLLECTION 15.1 15.1 RESID ACQU COLLECTION 15.1	RED: 1 GE: Lo D BY: J H 17 ES: Th IRED: GE: - D BY:	15th in puisvil John I R S S S S S S S S S S S S S S S S S S	ont, I	n (An R HI I I MD nd of	gels) R H 0 2021	B I	ar Pla BB I 4 H1 -Year els)	BB 0	so 15) er Dra	WP 4 WT.: 1	вк і 0 . RI .90	<u>ва</u> .27
AGE: 23 BOR SATS & THROWS: Rig HIGH SCHOOL: Batav FULL NAME: Glenn Si Pear Club FURL THI-City MASON ALBI AGE: 19 BOF SATS & THROWS: L HIGH SCHOOL: IMG FULL NAME: Masor Pear Club	kN: Oct tht ia HS (teven A W-L 0-1 RN: No eft i Acad	Batavia Albane ERA 2.35	a, IL) se A G 5 4 2002 i Braden ight A G	GS 30 n Fred	CG 0	0 MD	0	••	ACQUI COLLEC SIGNEI IP 15.1 RESID ACQU	RED: 1 GE: Lo D BY: J H 17 ES: Th IRED:	15th John I R 5 nurm 12th	ont, I rour	n (An R HI I I I I I I I I I I I I I I I I I I	gels) R H D 2021 thur R H	B I	ar Pla BB I 4 H1 -Year els)	BB 0	so 15) er Dra	WP 4 WT.: 1	8K RI	BA .27
AGE: 23 BOR SATS & THROWS: Rig HIGH SCHOOL: Batav ULL NAME: Glenn S' Year Club 1021—Tri-City MASON ALBF AGE: 19 BOF SATS & THROWS: L HIGH SCHOOL: IMG ULL NAME: Masor Year Club	RN: October 19 Control of the contro	Batavia Albane ERA 2.35 IT ov. 26, emy (I n Albr ERA	a, IL) se A G 5 4 2002 i Braden ight A G	GS 30 n Frec ton, F	CG 0 drick, M	O MD	0 HO	0 Sv	ACQUI COLLECTION 15.1 TS.1 RESID ACQU COLLECTION 1P	RED: : GE: Lo D BY: J 17 ES: Tr IRED: GE: - D BY: H	15th in puisvil John I R S S S S S S S S S S S S S S S S S S	ont, I rour	n (An R HI I I I I I I I I I I I I I I I I I I	gels) R H D 2021 thur R H	B I O First (Ang B I	ar Pla BB I 4 H1 -Year els)	BB 0	SO 15) er Dra	WP 4 WT.: 1 ft	8K RI	BA .21
AGE: 23 BOR BATS & THROWS: Rig HIGH SCHOOL: Batav VILL NAME: Glenn S Vear Club VO21—Tri-City MASON ALBF AGE: 19 BOF BATS & THROWS: L HIGH SCHOOL: IMG FULL NAME: Masor Vear Club VO21—Angels (ACL)	RN: Oct that is HS (teven A W-L 0-1 RN: No eft is Acad is Quin W-L 1-0	Batavia Albane ERA 2.35 IT ov. 26, emy (I n Albr ERA	a, IL) se A G 5 4 2002 i Braden ight A G	GS 30 n Frec ton, F	CG 0 drick, M	O MD	0 HO	0 Sv	ACQUI COLLECTION 15.1 TS.1 RESID ACQU COLLECTION 1P	RED: : GE: Lo D BY: J 17 ES: Tr IRED: GE: - D BY: H	15th in puisvil John I R S S S S S S S S S S S S S S S S S S	ont, I rour	n (An R HI I I I I I I I I I I I I I I I I I I	gels) R H D 2021 thur R H	B I O First (Ang B I	ar Pla BB I 4 H1 -Year els)	BB 0	SO 15) er Dra	WP 4 WT.: 1 ft	8K RI	B/4
AGE: 23 BOR BATS & THROWS: Rig HIGH SCHOOL: Batav VILL NAME: Glenn S VEAR Club VO21—Tri-City MASON ALBF AGE: 19 BOF BATS & THROWS: L HIGH SCHOOL: IMG FULL NAME: Masor VEAR CALL VILL	RN: Oct that is HS (teven A W-L 0-1 RIGH RN: No eft is Acad in Quin W-L 1-0	ERA 2.35 T ov. 26, emy (I n Albr ERA 0.00	a, IL) se A G 5 4 2002 i Braden ight A G	GS 30 n Fred ton, F GS 2	CG 0 drick, N L) CG 0	0 MD GF S 0	0 HO	0 Sv	ACQUI COLLECTION 15.1 TS.1 RESID ACQU COLLECTION 1P	RED: : GE: Lo O BY: J H 17	15th i uisvil John I R 5 5 5 5 5 5 5 5 5 5 5 5 5 5 5 5 6 5 6	round le Burde EFF 2 Dont, I rour don I	MD MCAr	gels) R H D 2021 thur R H	B I O First (Ang B I	HT-Year	BB 0	SO 15 SO 8	WP 4 WT.: 1 ft	BK	B/ .2'
AGE: 23 BOR BATS & THROWS: Rig HIGH SCHOOL: Batav ULL NAME: Glenn S Fear Club 1021—Tri-City WASON ALBF AGE: 19 BOF BATS & THROWS: L HIGH SCHOOL: IMC ULL NAME: Masor Fear Club 1021—Angels (ACL) JOSE ALEM AGE: 19 BOF BOF	N: Oct the control of	ERA 2.35 T ov. 26, emy (I n Albr ERA 0.00	a, IL) se A G 5 4 2002 i Braden ight A G 0 3	GS 30 n Fred ton, F GS 2	CG 0 drick, N L) CG 0	0 MD GF S 0	0 HO	0 Sv	ACQUI COLLEC SIGNEI IP 15.1 RESID ACQU COLLE SIGNE IP 8.0	RED:: GE: Lo GE: Lo D BY: J H 17 17 ESS: Th IRED:: GE: - D BY: H 3	15th i uisvil John I R S S S S S S S S S S S S S S S S S S	round le Burde EF 2 Oont, I rour don I	n (An (An (An (An (An (An (An (An (An (A	gels) 2021 thur R H	B I (Ang B I	HT-Year els)	BB 0 I.: 6-6 BBB 0	so 15) er Dra so 8	WP 4 WT.: 1 ft WP 0	RI	B/ .2'
AGE: 23 BOR BATS & THROWS: Rig HIGH SCHOOL: Batav VILL NAME: Glenn S VEAR Club VO21—Tri-City MASON ALBF AGE: 19 BOF BATS & THROWS: L HIGH SCHOOL: IMG FULL NAME: Masor VEAR CALL VILL	N: Oct the control of	ERA 2.35 T ov. 26, emy (I n Albr ERA 0.00	a, IL) se A G 5 4 2002 i Braden ight A G 0 3	GS 30 n Fred ton, F GS 2	CG 0 drick, N L) CG 0	0 MD GF S 0	0 HO	0 Sv	ACQUICOLLESIGNEE IP 15.1 RESID ACQU COLLESIGNE IP 8.0	RED:: GE: Lo D BY: J H 17 ES: Th IRED: GE: - D BY: 3	15th invisvill John I R S S S S S S S S S S S S S S S S S S	round le Burde EF 2 Oont, I rour don I	n (An (An (An (An (An (An (An (An (An (A	gels) 2021 thur R H	B I (Ang B I	HT-Year els)	BB 0 I.: 6-6 BBB 0	so 15) er Dra so 8	WP 4 WT.: 1 ft WP 0	RI	B/4
AGE: 23 BOR SATS & THROWS: Rig HIGH SCHOOL: Batav FULL NAME: Glenn S FOR Club FOR CL	N: Oct that ia HS (ieven A W-L 0-1 0-1 RN: No eft is Acad on Quin W-L 1-0 AN	ERA 0.000 Batavia Batavia ERA 2.35 IT IT IT IT IT IT IT IT IT IT	a, IL) se A G 5 4 2002 i Braden ight A G 0 3	GS 30 n Frecton, F GS 2	CG 0 drick, N CG 0	0 MD GF S 0	0 HO	0 Sv	RESID ACQU RESID ACQU RESID ACQU	RED: : CGE: LoO D BY: J H 17 ES: Th IRED: GE: - D BY: J H 3	115th inuisvill John I R 15 Nurrm 12th Bran R 0	round le Burde EF ont, I rour don EF (ville, eed as	MD MCAr HI	gels) 2021 thur R H	B I O O (Ang B I O O O O O O O O O O O O O O O O O O	HT Plant A Pla	BB 0 T.: 6-C Play BB 0	so 15) er Dra 8 SO 8 , June	WP 4 WT.: 1 ft WT.: 2 20, 20	BK R R R R R R R R R	B/2: H
GE: 23 BOR MATS & THROWS: Rig HIGH SCHOOL: Batav ULL NAME: Glenn S' ear Club .021—Tri-City MASON ALBI MGE: 19 BOF MATS & THROWS: IM HIGH SCHOOL: IM GE: 19 BOF MATS & THROWS: MASON LILL NAME: MASON LILL NAME: MASON MGE: 19 BOF MATS & THROWS: RIGH SCHOOL: — EULL NAME: JOSE G LILL NA	N: Oct that ia HS (iteven A W-L 0-1 RN: No eft is Acad in Quin W-L 1-0 RN: Feight regori W-L	Batavia Batavia Batavia Batavia ERR 2.35 T n Albin ERR 0.00 O Aler ERR	a, IL) se A G 5 4 2002 i Braden ight A G 0 3	GS 30 In Frection, F GS 2 Porlai	CG 0 CG 0 CG 0	0 MD GF S	0 HO 0	SV	ACQUICOLLECTION IN THE SIGNE IP RESID ACQU COLLETE IP 8.0 RESID ACQU COLLETE IP COLLETE IP COLLETE IP COLLETE IP COLLETE IP COLLETE IP	RED: : GE: Lo D BY: J H 17 ES: Th IRED: GE: — B H 3	15th in uisvill dohn in R 5 5 5 5 5 5 5 5 5 5 5 5 5 5 5 5 5 5	round le Burde EF cont, I rour don I er ville, ed as EF Got	MD MCAr HI	gels) 2021 thur R H O	B I O O O O O O O O O O O O O O O O O O	HT HT Plant HT	BB 0 I.: 6-C Play BB 0 I.: 6-E BB 0	so 15) er Dra 8 SO 8 , June oel Ch so	WP 4 WT.: 1 ft 0 WT.: 2 20, 20	R R R R R R R R R R	B/ H
AGE: 23 BOR SATS & THROWS: Rig HIS SCHOOL: Batava UULL NAME: Glenn S' (ear Club 1021—Tri-City MASON ALBI AGE: 19 BOR BATS & THROWS: L HIGH SCHOOL: IMG 1021—Angels (ACL) JOSE ALEM. AGE: 19 BOR SATS & THROWS: R HIGH SCHOOL: — EULL NAME: HOSON CHEET SATS & THROWS: R HIGH SCHOOL: — EULL NAME: HOSON CHEET SATS & THROWS: R HIGH SCHOOL: — EULL NAME: Jose G	NN: Oct that is HS (iteven A W-L O-1 O-1 O-1 NN: No eft is Acad in Quin W-L 1-0 AN RN: Feight	Batavia Batavia Batavia Batavia Batavia Batavia Casa Batavia Casa Batavia Casa Batavia Casa Batavia Casa Batavia Casa Casa Casa Casa Casa Casa Casa Ca	a, IL) se A G 5 4 2002 i Braden ight A G 0 3	GS 30 n Frecton, F GS 2	CG 0 drick, N CG 0	0 VID GF S 0 Z	0 HO 0	5v 0	RESID ACQU COLLE SIGNE IP 15.1 RESID ACQU COLLE SIGNE IP 8.0 RESID ACQU COLLE SIGNE SIGNE	RED: : GE: Lo D BY: J 17 ES: Th IRED: GE: - D BY: J 3 ES: Ce IRED: GE: - D BY: J	15th in uisvill John I R S S S S S S S S S S S S S S S S S S	round le Burde EF oont, I rour don EF (ville, eed as	MD MCAr HI	gels) 2021 thur R H O	B I O O O O O O O O O O O O O O O O O O	HT Plant A Pla	BB 0 I.: 6-C Play Play I.: 6-E BB O	so 15) er Dra 8 so , June oel Ch	WP 4 WT.: 1 ft WP 0 WT.: 2 20, 20	R R R R R R R R R R	B/2: H
AGE: 23 BOR SATS & THROWS: Righted School: Batave ULL NAME: Glenn Street Club MASON ALBIPACE: 19 BOR SATS & THROWS: LA HIGH SCHOOL: IMGE CLUB MOSE ALEM	N: Oct let let let let let let let let let le	Batavia Batavia Batavia Batavia ERR 2.35 T n Albin ERR 0.00 O Aler ERR	a, IL) se A G 5 4 2002 i Braden ight A G 0 3	GS 30 In Frection, F GS 2 Porlai	CG 0 CG 0 CG 0	0 MD GF S	0 HO 0	SV	ACQUICOLLECTION IN THE SIGNE IP RESID ACQU COLLETE IP 8.0 RESID ACQU COLLETE IP COLLETE IP COLLETE IP COLLETE IP COLLETE IP COLLETE IP	RED: : GE: Lo D BY: J H 17 ES: Th IRED: GE: — B H 3	15th in uisvill dohn in R 5 5 5 5 5 5 5 5 5 5 5 5 5 5 5 5 5 5	round le Burde EF cont, I rour don I er ville, ed as EF Got	MD MCAr HI	gels) 2021 thur R H O	B I O O O O O O O O O O O O O O O O O O	HT HT Plant HT	BB 0 I.: 6-C Play BB 0 I.: 6-E BB 0	so 15) er Dra 8 SO 8 , June oel Ch so	WP 4 WT.: 1 ft 0 WT.: 2 20, 20	R R R R R R R R R R	B/ H
AGE: 23 BOR SATS & THROWS: Rightligh SCHOOL: Batava ULL NAME: Glenn S' (ear Club 1021—Tri-City MASON ALBIPAGE: 19 BOR SATS & THROWS: L HIGH SCHOOL: IMG SCHOOL: IMG 1021—Angels (ACL) JOSE ALEM. AGE: 19 BOR SATS & THROWS: R HIGH SCHOOL: — EULL NAME: Jose G'ear Club 1021—Angels (ACL) EDGAR ALFO	IN: Oct his last set of the control	2.35 ERA 2.35 T NV. 26, emy (II n Albr ERA 0.00 O Aler ERA 6.56	a, IL) se A G 5 4 2002 i Braden ight A G 0 3	GS 30 n Frecton, F GS 2 Porlai	CG 0 drick, N CG 0	O O O O O O O O O O O O O O O O O O O	0 HO 0	SV 0 SV 0 0	ACQUICOLLECTION IN THE SIGNE IP RESID ACQU COLLETE IP 8.0 RESID ACQU COLLETE IP COLLETE IP COLLETE IP COLLETE IP COLLETE IP COLLETE IP	RED:: GE: Lo D BY: J H 17 ES: Tr IRED: GE: — D BY: J H 3	nurm 12th 5	round le Burde EF 2 ont, I rour I rour wille, ed as EF 17	MD MCAr HI	gels) R H 2021 2021 tthur R H Cz, And R H 2	B I (Ang B I o	HT Plate and A Pla	BB 0 I.: 6-C Play BB 0 I.: 6-E BB 0	SO	WP 4 WT.: 1 ft 0 WT.: 2 20, 20	R	BAA10
IGE: 23 BOR NATS & THROWS: Rig NATS & THROWS: L NATS & THROWS: R N	IN: Oct his last set of the control	ERA 0.000 Alert ERA 6.56	a, IL) 2002 i 2002 i 2003 in	GS 30 n Frecton, F GS 2 Porlai	CG 0 drick, N CG 0	O O O O O O O O O O O O O O O O O O O	0 HO 0	SV 0 SV 0 0	ACQUICOLLES IGNEE IP 8.0 RESID ACQU COLLES IP 8.0 RESID ACQU COLLES IP 23.1	RED:: 5 Se: Lo D BY: 1 17 17 ESS: Th IRED:: 6 Se: D BY: 3 ESS: Ce IRED:: 6 Se: D BY: 7 27	nurm 12th 15th i uisvil 10hn i R 5 12th 15th i uisvil 10hn i R 12th 15th i uisvil 15th	roundle le Burde EF A ont, I rour don l EF (ville, red as er Goo EF 17	MD MCAr HI	gels) R H 2021 2021 tthur R H 2 crnatic	(Angge of the second of the se	HTT HTT Plant And Andrews Andr	BB 0 I.: 6-6 Play BBB 0 I.: 6-6 BBB 0 I.: 5-5-5 BBB 0	so 15 SO 8 SO 22	WP 4 WT.: 1 ft WT.: 2 20, 20 cicarellii WP 5	BBK 0	BAA10
AGE: 23 BOR SATS & THROWS: Righted School: Batave VILL NAME: Glenn Street Club MASON ALBF AGE: 19 BOF BATS & THROWS: L HIGH SCHOOL: IMG CULL NAME: MASON CHARLES MASON ALBF BATS & THROWS: L HIGH SCHOOL: IMG COLL MASON C	NI: Oct the tight is a HS (leven A N HS (lev	ERA 0.000 Alert ERA 6.56	a, IL) 2002 i 2002 i 2003 in	GS 30 n Frecton, F GS 2 Porlai	CG 0 drick, N CG 0	O O O O O O O O O O O O O O O O O O O	0 HO 0	SV 0 SV 0 0	ACQUICOLLES SIGNEI IP 8.0 ACQU COLLES SIGNEI IP 23.1 RESID ACQU COLLE SIGNEI IP 23.1	RED:: 5 Se: Lo D BY: 1 17 17 17 ESS: Th IRED:: 6 Se: GEE: GEE: D BY: 1 27 ESS: Seine BEES:	nurm 12th 15th i uisvil 10hn i R 12th 12th 15th i uisvil 10hn i R 12th 15th i uisvil 1	roundle le Burde EF A ont, I rour don l EF (ville, red as er Goo EF 17	MD MCAr HI	gels) R H 2021 2021 tthur R H 2 crnatic	(Angge of the second of the se	HTT HTT Plant And Andrews Andr	BB 0 I.: 6-6 Play BBB 0 I.: 6-6 BBB 0 I.: 5-5-5 BBB 0	so 15 SO 8 SO 22	WP 4 WT.: 1 ft WT.: 2 20, 20 cicarellii WP 5	BBK 0	BA.11
GE: 23 BOR AGE: 23 BOR AGE: 23 BOR AGE: ATHROWS: Rig GEAR CLUB AGE: 19 BOF AGE: 19 BOF AGE: 19 BOF AGE: ATHROWS: IM GULL NAME: MASON CULL NAME: MASON CULL NAME: MASON CULL NAME: MASON CERT CLUB AGE: 19 BOF AGE:	N: Oct the control of	22, 1' Batavii Batavii ERA 2.35 V. 26, emy (I n Albr ERA 0.00 O Aler ERA 6.56	a, IL) A G 2002 i 2002 i 2003 in A G 5 15	GS 30 n Frecton, F GS 2 Porlai	CG 0 drick, N CG 0	O O O O O O O O O O O O O O O O O O O	0 HO 0	SV 0 SV 0 0	ACQUICOLLES IS IP 8.0 RESID ACQUICOLLES IGNE IP 8.0 RESID ACQUICOLLE SIGNE IP 223.1 RESID ACQUICOLLE SIGNE IP ACQUICOLLE SI	RED:: 5E: Lo D BY: 1 17 17 ES: Th IRED:: 6E: - D BY: 9 H 3 ES: Ce IRED: 7 ES: Ce	115th i uisvill John I R S S S S S S S S S S S S S S S S S S	roundle Burde EF 2 Ont, I rour don I red ed as ed as	n (Ann (Ann (Ann (Ann (Ann (Ann (Ann (A	gels) R H D 2021 thur R H D rnatic	First (Angger	HT 4 HT 2 Plant A 4 HT 4 HT 4 Plant A 4 P	BB 0 I.: 6-6 Play BBB 0 I.: 6-6 BBB 0 I.: 5-5-5 BBB 0	so 15 SO 8 SO 22	WP 4 WT.: 1 ft WT.: 2 20, 20 cicarellii WP 5	BBK 0	B <u>J</u> .2

.180

.342

.249

MINOR LEAGUE



GE: 27 BO	RN: Feb	. 25, 19	995 in	Puer	to Ca	bello	o, VZ		RESID	ES: Tu	cacas	, VZ				HT. : 6	-0	WT.	: 160	
ATS & THROWS: L	.eft								ACQU	IRED:	From	New	York I	Mets	in AA	A Rule	5 Dra	aft, De	c. 8, 1	2016
IIGH SCHOOL: —									COLLE	GE: -	_									
ULL NAME: Adrian	i Jose A	dmeida	Men	doza					SIGNE	D BY:	Hecto	or Rino	ones	(Me	s)					
ear Club	W-L	ERA	G	GS	CG	GF	SHO	sv	IP	Н	R	ER	HR	НВ	BB	IBB	so	WP	ВК	BAA
012-Mets 1 (DSL)	0-3	2.50	12	12	0	0	0	0	39.2	35	14	11	0	3	24	0	33	3	1	.25
013—Mets 1 (DSL)	3-2	4.55	8	8	0	0	0	0	27.2	23	14	14	0	6	18	0	26	10	1	.23
Mets 2 (DSL)	0-1	2.57	4	4	0	0	0	0	14	8	5	4	0	0	9	0	17	4	0	.16
014—Mets (GCL)	3-2	2.13	10	7	0	0	0	0	38	26	14	9	0	7	23	1	40	4	1	.19
015—Kingsport	2-1	5.94	9	0	0	5	0	1	16.2	13	13	11	0	2	18	0	17	2	1	.21
016—Brooklyn	0-1	3.86	3	0	0	1	0	0	2.1	3	1	1	0	1	3	0	5	1	0	.27
Kingsport	0-3	6.14	18	ō	0	7	0	2	22	21	18	15	3	6	13	0	29	5	ō	.24
017—Burlington	1-3	5.31	27	0	0	8	0	0	42.1	43	30	25	1	3	32	0	50	9	0	.26
018—Inland Empire		0.75	7	0	0	2	0	1	12.0	6	2	1	0	1	4	0	19	1	0	.146
Mobile	2-4	4.25	33	0	0	7	0	0	48.2	30	26	23	3	5	51	0	54	11	1	.17
019—Mobile	1-1	5.79	30	0	0	15	0	2	28.0	35	21	18	1	5	33	0	31	9	0	.30
020—				-	D	ID NO	OT PLA	Y - N	o Minor		e Seas	on	_	-		-		-	-	
021—Rocket City	3-0	4.70	24	0	0	5	02.	. 0	30.2	20	17	16	2	2	34	1	41	3	0	.18
INOR TOTALS		4.14		31	Õ	50	Õ	6	322.0	263	175	148	10	41	262	2	362	62	5	.22
ATS & THROWS: F	Ü								COLLE	GE: -	-					Ü		·		
ULL NAME: Stiwar		,							SIGNE		I)omi	ngo G				oa & F	rankie	Thon	(Ange	
ear Club	W-L 0-2	ERA	<u> </u>	GS	CG															•
		4.56		-			SHO	sv	IP	Н	R	ER	HR	HB	BB	IBB	SO	WP	ВК	BAA
			7	4	0	0	0	0	23.2	H 25	14	12	1	2	9	0	29	WP 4	BK	.27
Angels (AZL)	1-0	1.59	2	4 0				0	23.2 5.2	25 5	R							WP	ВК	.27
Angels (AZL)	1-0	1.59	2	0	0	0	0	0 0 <i>D</i>	23.2 5.2 ID NOT I	25 5 PLAY	14 1	12 1	1 0	0	9 4	0	29 2	WP 4 0	0 1	.27: .25
Angels (AZL) 018— 019—Angels (AZL)	1-0	1.59 7.71	2	0	0 0	0 0	0 0	0 0 <i>D</i>	23.2 5.2 ID NOT I 21.0	25 5 PLAY 27	14 1 1	12 1 18	1 0	2 0 2	9 4 10	0 0	29 2 26	WP 4 0	0 1	.27: .25:
Angels (AZL) 018— 019—Angels (AZL) Orem	1-0	1.59	2	0	0 0 9 0	0 0 9 0	0 0 0	0 0 D 0	23.2 5.2 ID NOT I 21.0 15.2	25 5 PLAY 27 19	14 1 19 11	12 1 18 10	1 0	0	9 4	0	29 2	WP 4 0	0 1	.27: .25:
Angels (AZL) 018— 019—Angels (AZL) Orem 020—	1-0 0-4 0-1	1.59 7.71 5.74	2 8 4	0 8 4	0 0 9 0 D	0 0 9 0 0 OID NO	0 0 0 0 OT PLA	0 0 0 0 0 0 Y - No	23.2 5.2 7ID NOT I 21.0 15.2 o Minor	25 5 PLAY 27 19 League	14 1 19 11 e Seas	12 1 18 10 on	1 0 1 3	2 0 2 1	9 4 10 6	0 0 0	29 2 26 23	4 0 1 2	0 1 2	.27: .25:
Angels (AZL) 018— 019—Angels (AZL) Orem 020— 021—Angels (ACL)	1-0 0-4 0-1	1.59 7.71 5.74 5.40	2 8 4 5	0 8 4	0 0 9 0 <i>D</i>	0 0 9 0 0 NO 2	0 0 0 0 OT PLA 0	0 0 0 0 0 1Y - No	23.2 5.2 ND NOT I 21.0 15.2 o Minor 5.0	25 5 PLAY 27 19 League	14 1 19 11 e Seas 3	12 1 18 10 on 3	1 0 1 3	2 0 2 1	9 4 10 6	0 0 0 0	29 2 26 23	4 0 1 2	0 1 1 2	.272 .250 .322 .300
Angels (AZL) 018— 019—Angels (AZL) Orem 020— 021—Angels (ACL)	1-0 0-4 0-1	1.59 7.71 5.74	2 8 4	0 8 4	0 0 9 0 D	0 0 9 0 0 OID NO	0 0 0 0 OT PLA	0 0 0 0 0 0 Y - No	23.2 5.2 7ID NOT I 21.0 15.2 o Minor	25 5 PLAY 27 19 League	14 1 19 11 e Seas	12 1 18 10 on	1 0 1 3	2 0 2 1	9 4 10 6	0 0 0	29 2 26 23	4 0 1 2	0 1 2	.27 .25 .32 .30
Angels (AZL) D18— D19—Angels (AZL) Orem D20— D21—Angels (ACL) IINOR TOTALS	1-0 0-4 0-1 0-0 1-7	1.59 7.71 5.74 5.40 5.58	2 8 4 5	0 8 4	0 0 9 0 <i>D</i>	0 0 9 0 0 NO 2	0 0 0 0 OT PLA 0	0 0 0 0 0 1Y - No	23.2 5.2 ND NOT I 21.0 15.2 o Minor 5.0	25 5 PLAY 27 19 League	14 1 19 11 e Seas 3	12 1 18 10 on 3	1 0 1 3	2 0 2 1	9 4 10 6	0 0 0 0	29 2 26 23	4 0 1 2	1 2 1 5	.27: .25: .32: .30:
Angels (AZL) D18— D19—Angels (AZL) Orem D20— D21—Angels (ACL) IINOR TOTALS VAN ARMST	1-0 0-4 0-1 0-0 1-7	7.71 5.74 5.40 5.58	8 4 5 26	0 8 4 0 16	0 0 9 0 0 0 9	0 0 9 0 0 0 0 0 0 2 11	0 0 0 0 OT PLA 0	0 0 0 0 0 1Y - No	23.2 5.2 ND NOT I 21.0 15.2 o Minor 5.0	H 25 5 PLAY 27 19 League 3 79	R 14 1 19 11 e Seas 3 48	12 1 18 10 on 3 44	1 0 1 3	2 0 2 1	9 4 10 6 2 31	0 0 0 0	29 2 26 23 10 90	4 0 1 2 0 7	1 2 1 5	.27: .25:
Angels (AZL) 018— 019— Angels (AZL) 00em 020— 021— Angels (ACL) NINOR TOTALS VAN ARMST GE: 21 BOI	1-0 0-4 0-1 0-0 1-7 (RON)	7.71 5.74 5.40 5.58	8 4 5 26	0 8 4 0 16	0 0 9 0 0 0 9	0 0 9 0 0 0 0 0 0 2 11	0 0 0 0 OT PLA 0	0 0 0 0 0 1Y - No	23.2 5.2 5.0 10D NOT I 21.0 15.2 o Minor 5.0 71.0	25 5 PLAY 27 19 League 3 79	14 1 19 11 2 Seas 3 48	12 1 18 10 on 3 44	1 0 1 3 0 5	2 0 2 1 1 6	9 4 10 6 2 31	0 0 0 0 0 0	29 2 26 23 10 90	WP 4 0 1 2 0 7 7 WT.:	9 1 1 2 1 5 5 245	.27 .25 .32 .30
Angels (AZL) 018— 019— Angels (AZL) 00em 020— 021— Angels (ACL) NINOR TOTALS VAN ARMST GE: 21 BOI	1-0 0-4 0-1 0-0 1-7 (RON)	7.71 5.74 5.40 5.58	8 4 5 26	0 8 4 0 16	0 0 9 0 0 0 9	0 0 9 0 0 0 0 0 0 2 11	0 0 0 0 OT PLA 0	0 0 0 0 0 1Y - No	23.2 5.2 5.2 21.0 NOT I 21.0 15.2 6 Minor 5.0 71.0	# 25 5 PLAY 27 19 League 3 79	14 1 19 11 e Seas 3 48 Vega From	12 1 18 10 on 3 44 , DR San F	1 0 1 3 0 5	2 0 2 1 1 6	9 4 10 6 2 31	0 0 0 0 0 HT.: 6	29 2 26 23 10 90 -5	WP 4 0 1 2 0 7 7 WT.:	9 1 1 2 1 5 5 245	.27: .25: .32: .30:
Angels (AZL) Angels (AZL) OTH	1-0 0-4 0-1 0-0 1-7 RON	7.71 5.74 5.40 5.58	8 4 5 26	0 8 4 0 16	0 0 9 0 0 0 9	0 0 9 0 0 0 0 0 0 2 11	0 0 0 0 OT PLA 0	0 0 0 0 0 1Y - No	23.2 5.2 5.2 21.0 NOT I 21.0 15.2 6 Minor 5.0 71.0 RESID ACQU RHP Ju	PLAY 27 19 League 3 79 ES: La	R 14 1 19 11 e Seas 3 48 Vega From	12 1 18 10 on 3 44 , DR San F	1 0 1 3 0 5	2 0 2 1 1 6	9 4 10 6 2 31	0 0 0 0 0 HT.: 6	29 2 26 23 10 90 -5	WP 4 0 1 2 0 7 7 WT.:	9 1 1 2 1 5 5 245	.27 .25 .32 .30
Angels (AZL) One Orem O20 Orem O20 Angels (AZL) Orem O20 OTHER OTHER	1-0 0-4 0-1 0-0 1-7 (RON) RN: July	7.71 5.74 5.40 5.58 G	2 8 4 5 26	0 8 4 0 16 La Ve	0 0 9 0 0 0 9	0 0 9 0 0 0 0 0 0 2 11	0 0 0 0 OT PLA 0	0 0 0 0 0 1Y - No	23.2 5.2 5.2 21.0 15.2 6 Minor 5.0 71.0 RESID ACQU RHP Ju	PLAY 27 19 League 3 79 ES: La IIRED: cose M EGE: —	14 19 11 e Seas 3 48 Vega From	12 1 18 10 on 3 44 , DR San F	1 0 1 3 0 5	2 0 2 1 1 6	9 4 10 6 2 31 rith LH	0 0 0 0 0 HT.: 6	29 2 26 23 10 90 -5	WP 4 0 1 2 0 7 7 WT.:	9 1 1 2 1 5 5 245	.27 .25 .32 .30
018— 019—Angels (AZL) Orem 020— 021—Angels (ACL) MINOR TOTALS VAN ARMST	1-0 0-4 0-1 0-0 1-7 (RON) RN: July	7.71 5.74 5.40 5.58 G	2 8 4 5 26	0 8 4 0 16 La Ve	0 0 9 0 0 9	0 0 9 0 0 0 0 0 2 11	0 0 0 0 OT PLA 0	0 0 0 0 0 0 Y - Ni 0 0	23.2 5.2 5.2 21.0 NOT I 21.0 15.2 6 Minor 5.0 71.0 RESID ACQU RHP Ju	PLAY 27 19 League 3 79 ES: La IIRED: cose M EGE: —	14 19 11 e Seas 3 48 Vega From	12 1 18 10 on 3 44 , DR San F n exch	1 0 1 3 0 5	2 0 2 1 1 6	9 4 10 6 2 31 rith LH	0 0 0 0 0 HT.: 6	29 2 26 23 10 90 -5	WP 4 0 1 2 0 7 WT.:	9 1 1 2 1 5 5 245	.27: .25: .32: .30:

38.1

148.1



3.38

6.43 35.0 .300

1.88

0-1 6.16 19.0

8-8

56.0 .223

2018—Giants (DSL) 3-3

2019 Giants Black (ASL) 1-3

2021 San Jose

2021 Tri-City

MINOR TOTALS



H																				
JONATHAN A	RO				HHH	anne	1444	HALL	MINN			(CITY)	11811	(FILL)					-	RH
AGE: 31 BOI	RN: Oc	t. 10, 1	990 i	n I a V	еда Г)R			RESID	FS: La	Vega	DR				HT. : 6	-0	WT.:	235	
BATS & THROWS: F		10, 1	.550 11	Lu v	cgu, L	,,,					-		minor	مدما	uo fro	e ager				
HIGH SCHOOL: —	ugiit								COLLE		-	.u as i	1111101	icas	uc iic	.c agci	it, ivia	1. 10, 2	2022	
			_									. T	(D.	d C						
FULL NAME: Jonath				-		~ F		sv	SIGNE				•					14/15	DI/	
<u>Year Club</u> 2011—Red Sox (DSL)	W-L 2-2	3.06	G 9	GS 6	CG	GF :	SHO 0	0	47.0	41	22	16	HR 1	HB	<u>BB</u>	IBB 0	SO 38	WP 2	BK 0	.2:
2011—Red 30x (D3L) 2012—Red Sox (GCL)		4.66	11	4	0	3	0	0	38.2	45	21	20	4	0	9	0	34	5	0	.2
2013—Lowell	5-3	2.14	15	1	0	9	0	3	54.2	44	17	13	2	2	12	2	49	1	0	.2
2014—Greenville	1-3	2.27	25	0	0	21	0	7	67.1	52	27	17	3	2	22	0	74	2	0	.2
Salem	2-0	1.80	7	1	0	4	Ō	1	20.0	12	-6	4	1	1	7	ō	24	1	ō	.1
2015—Portland	3-2	2.82	8	0	0	3	0	0	22.1	15	12	7	0	1	8	0	19	0	0	.1
Pawtucket	0-1	3.14	26	0	0	7	0	2	51.2	43	18	18	2	4	10	0	53	0	0	.2
BOSTON	0-1	6.97	6	0	0	2	0	0	10.1	15	8	8	2	0	4	0	8	0	0	.3
2016—Tacoma	3-2	2.48	24	1	0	8	0	1	36.1	29	13	10	2	0	10	0	25	1	0	.2
SEATTLE	0-0	0.00	1	0	0	0	0	0	0.2	1	0	0	0	0	1	0	0	0	0	.3
2017—Tacoma	6-1	3.16	25	1	0	9	0	0	42.2	31	16	15	5	1	11	0	48	0	0	.2
2018—El Paso	2-3	3.68	38	0	0	7	0	2	44.0	38	19	18	3	4	19	0	36	1	0	.2
2019 — Mississippi	3-3	3.45	22	2	0	6	0	1	44.1	43	20	17	2	1	9	1	31	1	0	.2
Gwinnett	3-0	3.72	9	0	0	5	0	2	19.1	22	8	8	1	1	0	0	9	0	0	.2
.020 -					D	NO DIO	T PLA	Y - No	Minor	Leagu	e Seas	on								
2021—Oaxaca (Mex.		11.12	7	0	0	2	0	0	5.2	9	9	7	2	1	1	0	5	1	0	.3
Guadalajara (Me		2.95	19	0	0	5	0	1	18.1	22	6	6	1	0	5	1	17	0	0	.3
MAJOR TOTALS	0-1	6.55	7	0	0	2	0	0	11.0	16	8	8	2	0	5	0	8	0	0	.3
MEX. TOTALS	4-2	4.88		0	0	7	0	1	24.0	31	15	13	3	1	6	1	22	1	0	.3
INOR TOTALS	33-24	3.00	219	16	0	83	0	19	488.1	415	199	163	26	23	121	3	440	14	0	.2
IEDEMIV ADO	опо	1																		ı۸
JEREMY ARC	UTI	<u>, </u>																		I۱
NGE: 22 BOI	RN: Oc	t. 6, 19	198 in	Glen	Burni	e, MD)		RESID	ES: GI	en Bu	ırnie,	MD			HT. : 5	-10	WT.:	165	
BATS: Switch THE	ROWS:	Right							ACQU	IRED:	Signe	ed as r	minor	leag	ue fre	e ager	nt, Nov	ı. 25, 2	2019	
HIGH SCHOOL: Old	Mill H	S (Mille	ersvill	e, MD)				COLLE	GE: -	-									
ULL NAME: Jerem					•				SIGNE	D BY:	Ional	n Rose	ntha	l (Do	dgers')				
ear Club	AVG	G	AB	R	н	2B	3B	HR		SH	SF H					SB C	S GDF	SLG	OB	Р
2017—Dodgers (AZL		39	134	26	34	9	2	1	. 19	1	2	3	14	0		10 2		3 .373		
2018—Ogden	.313	59	208	44	65	10	2	0	21	1	2	3	29	0	31	12 7)1
2019—Ogden	.287	48	150	31	43	4	1	1	. 15	1	1	0	33	0	28	10 4	4 3	.347	7 .41	3
2020—					D	ID NO	T PLA	Y - No	Minor	Leagu	e Seas	on								
2021—Inland Empire	.294	63	228	49	67	5	3	1	. 21	0	1	2	42	0	50	23 3	3 6	.355	.40)7
Tri-City	.351	19	74	10	26	1	0	0	9	0	0	0	11	0	19	8 1	1 :	.365	.43	5
Salt Lake	.000	1	3	0	0	0	0	0		0	0	0	1	0	2	0 (.25	0
VINOR TOTALS	.295	336	797	160	235	29	8	3	85	3	6	8 1	L30	0 1	160	63 17	7 19	.363	3 .39	96
	A B1																		٠.	
<u>Sam Bachm</u>	AIN																			łН
AGE: 22 BOI	RN: Se	pt. 30,	1999	in Ind	ianap	olis, I	N		RESID	ES: In	diana	polis,	IN			HT.: 6	-1	WT.:	235	
BATS & THROWS: F	light								ACQU	IRED:	1st ro	ound	of 201	L9 Fir	rst-Yea	ar Play	er Dra	ft		
HIGH SCHOOL: Han	-	Southe	aster	n HS (Fishe	rs IN)			COLLE							•				
ULL NAME: Samue						-,,			SIGNE)					
ear Club	W-L	ERA	G	GS	CG	GF :	SHO	sv	IP	Н.	R	ER	HR	HB	, BB	IBB	so	WP	вк	В
021—Tri-City	0-2	3.77	5	5	0	0	0	0	14.1	13	7	6	1	1	4	0	15	0	0	.2
SADIEL BARO)																			LH
		10 3	2004:	n Dine	na Dal	Dia C	la a		DECID	FC. Ca	F		d = 0.4e		. DD	шт. с	2	14/T.		
		v. 10, 2	2004 1	n Pina	ir Dei	RIO, C	uba									HT. : 6		WT.:		_
BATS & THROWS: L	eπ										-	ea as a	an int	ernai	nonai	free a	gent, J	an. 15	, 202	2
HIGH SCHOOL: —									COLLE	GE: -	-									
FULL NAME: Sadiel	Baro								SIGNE	D BY:	Jochy	/ Cabr	era (A	Angel	ls)					
'ear Club	W-L	ERA	G	GS	CG	GF :	SHO	SV	IP	Н	R	ER	HR	НВ	BB	IBB	SO	WP	BK	B
					١	Will m	ake pi	rofess	ional de	but in	2022									
/// E DADDA	010																			
<u>KYLE BARRA</u>	<u>ULU</u>	<u>UGH</u>																	1	RH
or information, see	2022 A	Angels P	layers	Section	on.															
EIVER BETAN	COL	JRT																		
			103 in	Duart	u Cah	ا ماام	/ene	دامیر	RESID	FS. NA	araca	v Var	167116	la		HT. : 5	-11	WT.:	125	_
			ווו כטי	uell	o cal	ciio, i	venez	ucid							Horal					1
	ROWS:	Kignt										eu as a	an int	ernat	uonai	free a	gent, J	an. 15	, 202	1
HIGH SCHOOL: —									COLLE											
FULL NAME: Eiver E																relli, &				
'ear Club	AVG	G	AB	R	Н	2B	3B	HR		SH	SF I					SB C			OB	
2021— Angels (DSL)	.231	11	26	5	6	1	0	0	1	0	0	2	4	0	8	1 () (.269	.37	'5



ACE: 24 BODS	KE	24.4	000	VA/C-		Calaci	NC		DECIS	FC. 1		n N14				UT. C	-	14/7	: 225	RHF
AGE: 24 BORN BATS & THROWS: Rig		24, 1	998 IF	vvin	ston-	Saiem	, NC		RESID			,		110	irst-Ye	HT.: 6			: 225	
-		110	/Df-4	· · · · · · ·	- NC	,											iyei Di	ait		
HIGH SCHOOL: Ronal		-		πow	n, NC)									Inivers	ity				
FULL NAME: Andrew									SIGNE											
	N-L	ERA	G_	GS	CG		SHO		IP 24.2	<u>H</u>	R	ER		HB		IBB	SO	WP	BK	BA
	1-0	8.72	17	0	0	9	0	1	21.2	. 24	22	21	3	1	18	0	32	1	0	.28
2020—									Minor				_	_	_	_	_	_	_	
2021—Inland Empire		0.00	1	1	0	0	0	0	5.0	4	1	0	0	0		0	8	0	0	.21
MINOR TOTALS	1-0	8.72	18	1	0	9	0	1	26.2	28	23	21	3	1	18	0	40	1	0	.27
WERNER BLAK	(ELY	•																		IN
AGE: 20 BORN	I: Feb.	21, 20	002 in	Detr	oit. N	11			RESID	ES: De	troit.	MI				HT. : 6	5-3	WT.:	: 185	
	WS: R				,				ACOU	IRED:	Fourtl	h rou	ınd of	202	0 First-	Year I	Plaver	Draft		
HIGH SCHOOL: Detro		-	(Detr	oit N	AI)				COLLE								,			
FULL NAME: Werner				OIL, IV	,							Don	ain a	۰ - /۸	ngols)					
	iviatni NG	ew Bia	AB	R	н	2B	20	HR	SIGNE RBI					ez (A IBB					G OB	
							3B				SF H						S GD			•
2021— Angels (ACL)	182	44	148	22	27	6	0	3	19	0	2	3	33	0	69	15	2	1 .28	4 .33	19 1
JOSE BONILL	١																			IN
																			405	HV
		2, 200)2 in F	uerto	Plat	a, DR			RESID							HT. : 6			: 185	
BATS & THROWS: Rig	ht										Signe	d as i	intern	atio	nal free	e ager	nt, July	2, 20	19	
HIGH SCHOOL: —									COLLE	GE: —										
FULL NAME: Jose Raf	ael Bo	nilla A	costa						SIGNE	D BY:	Jochy	Cabr	era &	Alfr	efo UII	oa (A	ngels)			
Year Club A	AVG	G	AB	R	Н	2B	3B	HR	RBI	SH	SF H	BP	BB I	BB	so s	SB C	S GD	P SLO	G OB	P
2019—Angels (DSL)	284	20	74	13	21	5	2	0		0	2	2	14	0	19	0 (0 :	1 .40	5 .40)2
2020—					D	ID NO	T PLA	Y - No	Minor	League	Seaso	on								
2021—Angels (ACL) .:	227	30	97	15	22	5	0	2	14	0	2	3	5	0	26	4	0 :	2 .34	0 .28	80 1
Inland Empire .:	189	28	106	9	20	3	0	1	. 9	0	2	2	6	0	46	1	0 :	1 .24	5 .24	1
MINOR TOTALS	227	78	277	15	63	13	2	3	29	0	6	7	25	0	91	5	0 4	4 .32	1 .30	2 2
	,																			2111
<u>DENNY BRADY</u>																				RHE
	l: lan	18, 19	197 in	Vinel	and	NII														
AGE: 25 BORN					anu,	143			RESID	ES: Vir	neland	i, NJ				HT. : 6	5-1	WT.:	200	
		-,			anu,	143						,	ound o	of 20	17 Firs					
BATS & THROWS: Rig	ht		S (Bue			143			ACQU	IRED:	Seven	th ro			17 Firs					
BATS & THROWS: Rig HIGH SCHOOL: Buena	sht a Regi	onal H				143			ACQU COLLE	IRED: GE: Ea	Seven ist Cai	th ro	a Univ	ersi						
BATS & THROWS: Rig HIGH SCHOOL: Buena FULL NAME: Dennis F	sht a Regio Francis	onal H s Brady	, ·	ena, N	/ 11)		SHO	sv	ACQU	IRED: GE: Ea D BY:	Seven ist Cai	th ro rolina Leah	a Univ y (Ang	ersi gels)	17 Firs y (NC)	t-Year	r Playe	r Draf	t	RΔ
BATS & THROWS: Rig HIGH SCHOOL: Buena FULL NAME: Dennis F Year Club	sht a Regi	onal H Brady	G .	ena, N	ce ⁄⁄¹)	GF :	SHO	SV	ACQU COLLE SIGNE IP	IRED: GE: Ea	Seven ist Cai Ryan I	th ro	univ y (Ang HR	ersi	17 Firs y (NC) BB		r Playe	r Draf	t BK	BA 28
BATS & THROWS: Rig HIGH SCHOOL: Buena FULL NAME: Dennis R Year Club V 2017—Orem	sht a Regio Francis <u>V-L</u> 1-1	onal H Brady ERA 4.43	G 13	ena, N GS 0	0 ce	GF :	0	0	COLLE SIGNE IP 20.1	IRED: GE: Ea D BY: H 23	Seven ist Car Ryan I R 14	rolina Leah ER 10	univ y (Ang HR 2	ersit gels) HB	17 Firs ty (NC) BB 4	it-Year	r Playe	r Draf WP 2	вк 0	.28
BATS & THROWS: Rig HIGH SCHOOL: Buend FULL NAME: Dennis F Year Club V 2017—Orem 2018—Burlington	tht a Regional Francis M-L 1-1 0-5	onal H Brady ERA 4.43 4.72	G 13 13	ena, N GS 0 13	0 0 0 0	GF : 2 0	0 0	0 0	COLLE SIGNE IP 20.1 47.2	IRED: GE: Ea D BY: H 23 51	Seven ist Car Ryan I R 14 29	rolina Leah ER 10 25	y (Ang HR 2	ersitgels) HB 1	17 Firs ty (NC) BB 4 15	it-Year	SO 24 47	wP 2 5	BK 0 0	.28 .27
BATS & THROWS: Rig HIGH SCHOOL: Buena FULL NAME: Dennis R Year Club V 2017—Orem	tht a Regional Francis M-L 1-1 0-5	onal H Brady ERA 4.43	G 13	ena, N GS 0	CG 0 0 0	GF 2 0 3	0 0 0	0 0 0	COLLE SIGNE IP 20.1 47.2 76.2	IRED: GE: Ea D BY: H 23 51 78	Seven ist Car Ryan I R 14 29 40	rolina Leah Leah 10 25 31	univ y (Ang HR 2	ersit gels) HB	17 Firs ty (NC) BB 4 15	it-Year	r Playe	r Draf WP 2	вк 0	.28
BATS & THROWS: Rig HIGH SCHOOL: Buend FULL NAME: Dennis If Year Club V 2017—Orem 2018—Burlington 2019—Inland Empire 2020—	tht a Regional Francis N-L 1-1 0-5 3-9	onal H Brady ERA 4.43 4.72 3.64	13 13 13	GS 0 13 10	CG 0 0 0 D	GF : 2 0 3	0 0 0 T PLA	0 0 0 Y - No	ACQU COLLE SIGNE IP 20.1 47.2 76.2 Minor	IRED: GE: Ea D BY: H 23 51 78 League	Seven ist Car Ryan I Ryan I 14 29 40	th ro rolina Leah 10 25 31	y (Ang HR 2 1 4	rersit gels) HB 1 3	17 Firs ty (NC) BB 4 15 25	IBB 0 0 0	SO 24 47 86	wp 2 5 9	BK 0 0 0	.28 .27 .26
BATS & THROWS: Rig HIGH SCHOOL: Buene FULL NAME: Dennis F Year Club V 2017—Orem 2018—Burlington 2019—Inland Empire 2020— 2021—Rocket City	tht a Regional Francis N-L 1-1 0-5 3-9	onal H Brady ERA 4.43 4.72 3.64	13 13 13 17	GS 0 13 10 5	CG 0 0 0 0 0 0	GF : 0 3 NO 0	0 0 0	0 0 0	ACQU COLLE SIGNE IP 20.1 47.2 76.2 Minor 15.1	IRED: GE: Ea D BY: H 23 51 78 League	Seven sst Car Ryan I R 14 29 40 s Seaso 14	rolina Leah Leah 10 25 31	y (Ang HR 2	yersit gels) HB 1 3 5	17 Firs cy (NC) BB 4 15 25	IBB 0 0 0 0	SO 24 47 86 23	wP 2 5 9	BK 0 0 0 0	.28 .27 .26
BATS & THROWS: Rig HIGH SCHOOL: Buene FULL NAME: Dennis F Year Club V 2017—Orem 2018—Burlington 2019—Inland Empire 2020— 2021—Rocket City	tht a Regional Francis N-L 1-1 0-5 3-9	onal H Brady ERA 4.43 4.72 3.64	13 13 13	GS 0 13 10	CG 0 0 0 D	GF : 2 0 3	0 0 0 T PLA 0	0 0 0 Y - No 0	ACQU COLLE SIGNE IP 20.1 47.2 76.2 Minor	IRED: GE: Ea D BY: H 23 51 78 League	Seven ist Car Ryan I Ryan I 14 29 40	rolina Leah Leah 10 25 31 on	y (Ang y (Ang HR 2 1 4	rersit gels) HB 1 3	17 Firs cy (NC) BB 4 15 25	IBB 0 0 0	SO 24 47 86	wp 2 5 9	BK 0 0 0	.28 .27 .26
BATS & THROWS: Rig HIGH SCHOOL: Buena FVLL NAME: Dennis F VLL THE SUBJECT OF THE 2017—Orem 2018— Burlington 2019—Inland Empire 2020— 2021—Rocket City MINOR TOTALS	tht a Regional Francis N-L 1-1 0-5 3-9 0-1 4-16	onal H Brady ERA 4.43 4.72 3.64	13 13 13 17	GS 0 13 10 5	CG 0 0 0 0 0 0	GF : 0 3 NO 0	0 0 0 T PLA 0	0 0 0 Y - No 0	ACQU COLLE SIGNE IP 20.1 47.2 76.2 Minor 15.1	IRED: GE: Ea D BY: H 23 51 78 League	Seven sst Car Ryan I R 14 29 40 s Seaso 14	rolina Leah Leah 10 25 31 on	y (Ang y (Ang HR 2 1 4	yersit gels) HB 1 3 5	17 Firs cy (NC) BB 4 15 25	IBB 0 0 0 0	SO 24 47 86 23	wP 2 5 9	8K 0 0 0 0	.28 .27 .26
BATS & THROWS: Rig HIGH SCHOOL: Buena- FULL NAME: Dennis f Year Club V 2017—Orem 2018— Burlington 2019— Inland Empire 2020— 2021— Rocket City MINOR TOTALS	tht a Regional Francis N-L 1-1 0-5 3-9 0-1 4-16	enal H s Brady ERA 4.43 4.72 3.64 7.04 4.39	13 13 17 5 48	GS 0 13 10 5 28	0 0 0 0 0	GF : 0 3 3 NO 0 5	0 0 0 T PLA 0	0 0 0 Y - No 0	ACQU COLLE SIGNE IP 20.1 47.2 76.2 Minor 15.1 160.0	IRED: GE: Ea D BY: H 23 51 78 League 22 174	Seven est Car Ryan I Ryan I 14 29 40 e Seaso 14 97	th ro rolina Leah 10 25 31 on 12 78	y (Ang HR 2 1 4 2 9	yersit gels) HB 1 3 5	17 Firsty (NC) 8B 4 15 25 9 53	IBB	SO 24 47 86 23 180	wp 2 5 9 2 18	BK 0 0 0 0	.28 .27
BATS & THROWS: Rig HIGH SCHOOL: Buena FULL NAME: Dennis R Year Club V 2017—Orem 2018— Burlington 2019— Inland Empire 2020— 2021— Rocket City MINOR TOTALS NATHAN BURI AGE: 22 BORN	tht a Region Francis N-L 1-1 0-5 3-9 0-1 4-16 VS	onal H Brady ERA 4.43 4.72 3.64	13 13 17 5 48	GS 0 13 10 5 28	0 0 0 0 0	GF : 0 3 3 NO 0 5	0 0 0 T PLA 0	0 0 0 Y - No 0	ACQU COLLE SIGNE IP 20.1 47.2 76.2 Minor 15.1 160.0	IRED: GE: Ea D BY: H 23 51 78 League 22 174	Seven est Car Ryan I R 14 29 40 es Seaso 14 97	th ro rolina Leah 10 25 31 on 12 78	y (Ang HR 2 1 4 2 9	rersit gels) HB 1 3 5	17 Firsty (NC) BB 4 15 25 9 53	IBB 0 0 0 0 0 0 HT.: 6	SO 24 47 86 23 180	wp 2 5 9 2 18	8K 0 0 0 0	.28 .27 .26
BATS & THROWS: Rig HIGH SCHOOL: Buena FULL NAME: Dennis R Year Club V 2017—Orem 2018— Burlington 2019— Inland Empire 2020— 2021— Rocket City MINOR TOTALS NATHAN BURI AGE: 22 BORN	tht a Region Francis N-L 1-1 0-5 3-9 0-1 4-16 VS	enal H s Brady ERA 4.43 4.72 3.64 7.04 4.39	13 13 17 5 48	GS 0 13 10 5 28	0 0 0 0 0	GF : 0 3 3 NO 0 5	0 0 0 T PLA 0	0 0 0 Y - No 0	ACQU COLLE SIGNE IP 20.1 47.2 76.2 Minor 15.1 160.0	IRED: GE: Ea D BY: H 23 51 78 League 22 174	Seven est Car Ryan I R 14 29 40 es Seaso 14 97	th ro rolina Leah 10 25 31 on 12 78	y (Ang HR 2 1 4 2 9	rersit gels) HB 1 3 5	17 Firsty (NC) 8B 4 15 25 9 53	IBB 0 0 0 0 0 0 HT.: 6	SO 24 47 86 23 180	wp 2 5 9 2 18	BK 0 0 0 0	.28 .27 .26
BATS & THROWS: Rig HIGH SCHOOL: Buena- FULL NAME: Dennis f Year Club V 2017—Orem 2018— Burlington 2019— Inland Empire 2020— 2021— Rocket City MINOR TOTALS	tht a Region Francis N-L 1-1 0-5 3-9 0-1 4-16 VS	onal H B Brady ERA 4.43 4.72 3.64 7.04 4.39	13 13 17 5 48	ena, N GS 0 13 10 5 28	O 0 0 0 0 0 0 0 0 0 0 0 0 0 0 0 0 0 0 0	GF : 2 0 3 3 NO 0 5 5 n, IL	0 0 0 T PLA 0	0 0 0 Y - No 0	ACQU COLLE SIGNE IP 20.1 47.2 76.2 Minor 15.1 160.0	IRED: IGE: Ea ID BY: H 23 51 78 League 22 174 ES: We IRED:	Seven ast Car Ryan I Ryan I 4 29 40 Seaso 14 97	Leahr 10 25 31 27 78	y (Ang y (Ang HR 2 1 4 2 9	rersiti gels) HB 1 3 5 0 9	17 First-Ye	IBB 0 0 0 0 0 0 HT.: 6	SO 24 47 86 23 180	wp 2 5 9 2 18	BK 0 0 0 0	.28 .27 .26
BATS & THROWS: Rig HIGH SCHOOL: Buena FULL NAME: Dennis f Year Club V 2017—Orem 2018—Burlington 2019—Inland Empire 2020— 2021—Rocket City MINOR TOTALS NATHAN BUR! AGE: 22 BORN BATS & THROWS: Rig HIGH SCHOOL: West	tht a Regional Francis W-L 1-1 0-5 3-9 0-1 4-16 VS J: June tht Bend	onal H Brady ERA 4.43 4.72 3.64 7.04 4.39	13 13 17 5 48	ena, N GS 0 13 10 5 28	O 0 0 0 0 0 0 0 0 0 0 0 0 0 0 0 0 0 0 0	GF : 2 0 3 3 NO 0 5 5 n, IL	0 0 0 T PLA 0	0 0 0 Y - No 0	ACQU COLLE SIGNE IP 20.1 47.2 76.2 Minor 15.1 160.0	IRED: IGE: Ea ID BY: H 23 51 78 League 22 174 ES: We IRED: IGE: Of	Ryan I Ryan I Ryan I 14 29 40 Seaso 14 97 est Be 19th r	tth rccrolina Leahn 10 25 31 27 78	y (Ang y (Ang HR 2 1 4 2 9	versitigels) HB 1 3 5 0 9	17 First ty (NC) BB 4 15 25 9 53	IBB 0 0 0 0 0 0 HT.: 6	SO 24 47 86 23 180	wp 2 5 9 2 18	BK 0 0 0 0	.28 .27 .26
BATS & THROWS: Rig HIGH SCHOOL: Buena- FULL NAME: Dennis f Year Club V 2017—Orem 2018— Burlington 2019— Inland Empire 2020— 2021— Rocket City MINOR TOTALS NATHAN BUR! AGE: 2 BORR BHIGH SCHOOL: West FULL NAME: Nathan	tht a Regional Francis W-L 1-1 0-5 3-9 0-1 4-16 VS J: June tht Bend	onal H Brady ERA 4.43 4.72 3.64 7.04 4.39	13 13 17 5 48	ena, N GS 0 13 10 5 28	O 0 0 0 0 0 0 0 0 0 0 0 0 0 0 0 0 0 0 0	GF : 2 0 3 NO 0 5 5 n., IL	0 0 0 T PLA 0	0 0 0 Y - No 0	ACQU COLLE SIGNE IP 20.1 47.2 76.2 Minor 15.1 160.0	IRED: IGE: Ea ID BY: H 23 51 78 League 22 174 ES: We IRED: IGE: Of	Ryan I Ryan I Ryan I 14 29 40 Seaso 14 97 est Be 19th r	tth rccrolina Leahn 10 25 31 27 78	y (Ang y (Ang HR 2 1 4 2 9	versitigels) HB 1 3 5 0 9	17 First ty (NC) BB 4 15 25 9 53 First-Ye	IBB 0 0 0 0 0 0 HT.: 6	SO 24 47 86 23 180	wp 2 5 9 2 18	BK 0 0 0 0	.28 .27 .26
BATS & THROWS: Rig HIGH SCHOOL: Buene FULL NAME: Dennis R Vear Club V 2017—Orem 2018— Burlington 2019— Inland Empire 2020— 2021— Rocket City MINOR TOTALS NATHAN BURI AGE: 22 BORN BATS & THROWS: Rig HIGH SCHOOL: West FULL NAME: NAME: NAME	tht a Regional Francis M-L 1-1 0-5 3-9 0-1 4-16 VS I: June tht Bend Maxw	onal H s Brady 4.43 4.72 3.64 7.04 4.39 West H ell Bur	999 in HS (W	6S 0 13 10 5 28 Barri	CG 0 0 0 0 0 0 0 0 0 0 0 0 0 0 0 0 0 0 0	GF : 2 0 3 NO 0 5 5 n., IL	0 0 0 T PLA! 0 0	0 0 0 Y - No 0 0	ACQU COLLE SIGNE IP 20.1 47.2 76.2 Minor 15.1 160.0 RESID ACQU COLLE SIGNE	IRED: IGE: Ea ID BY: H 23 51 78 League 22 174 ES: We IRED: IGE: Of	Ryan I Ryan I 14 29 40 2 Seaso 14 97 est Be 19th regon Scott	tth rccrolina Leahn ER 10 25 31 27 78	y (Ang y (Ang HR 2 1 4 2 9	versitigels) HB 1 3 5 0 9 021 versitin (Ar	17 First-Ye ty (BB) 8 BB 4 15 25 9 53 First-Ye ty (BB) BB	1BB 0 0 0 0 0 0 HT.: 6	SO 24 47 86 23 180 5-1 sayer Dispersion of the sayer D	wp 2 5 9 2 18 WT.:	BK 0 0 0 0 0 0 0 1 1 1 1 1 1 1 1 1 1 1 1	.28 .27 .26 .33 .27
BATS & THROWS: Rig HIGH SCHOOL: Buenis Fever Club V 2017—Orem 2018— Burlington 2019— Inland Empire 2020— 2021— Rocket City MINOR TOTALS NATHAN BURI AGE: 22 BORN BATS & THROWS: Rig HIGH SCHOOL: West FULL NAME: NAME: NAME	tht a Regic Francis N-L 1-1 0-5 3-9 0-1 4-16 VS I: June tht Bend Maxw N-L	onal H s Brady 4.43 4.72 3.64 7.04 4.39 West H ell Bur ERA	13 13 17 5 48 999 in	6S 0 13 10 5 28 Barri est Bo	CG 0 0 0 0 0 0 0 0 0 0 0 0 0 0 0 0 0 0 0	GF : 2 0 3 3 11 11 11 11 11 11 11 11 11 11 11 11	0 0 0 T PLA! 0 0	0 0 7 - No 0 0	ACQU COLLE SIGNE IP 20.1 47.2 76.2 Minor 15.1 160.0 RESID ACQU COLLE SIGNE IP	ES: We IRED:	Seven ist Car Ryan I Ryan I 14 29 40 Seasc 14 97	tth rccrolina Leahn ER 10 25 31 27 78 12 78 round, V	y (Ang Y (Ang 1 2 1 4 2 9 VI d of 2 e Univardson HR	versitigels) HB 13 5 00 9 021 versit (Ar	17 First-Ye ty (BB) 15	IBB	SO 24 47 86 23 180 5-1 ayer D	WP 2 5 9 2 18 WT.:		.28 .27 .26 .33 .27 RHI
BATS & THROWS: Rig HIGH SCHOOL: Buena- Full NAME: Dennis F Fear Club V 2017—Orem 2018—Burlington 2020—2021—Rocket City MINOR TOTALS WATHAN BURI AGE: 22 BORN BATS & THROWS: Rig HIGH SCHOOL: West FULL NAME: Nathan Fear Club V 2021—Angels (ACL) Inland Empire	tht a Regic Francis N-L 1-1 0-5 3-9 0-1 4-16 VS I: June tht Bend Maxw N-L	7.04 4.39 4.71 3.64 7.04 4.39 West Hell Bur ERA 0.00	999 in HS (W	6S 0 13 10 5 28 Barri est Bo 6S 0	CG 0 0 0 0 0 0 0 0 0 0 0 0 0 0 0 0 0 0 0	GF : 2 0 3 3 0 0 0 5 5 0 0 5 5 0 0 0 0 0 0 0 0	0 0 0 7 PLA 0 0	0 0 0 Y - No 0 0	ACQU COLLE SIGNE IP 20.1 47.2 76.2 Minor 15.1 160.0 RESID ACQU COLLE SIGNE IP	ES: We IRED: GE: Ea D BY: H 23 51 78 League 22 174 ES: We IRED: GE: O D BY: H 1	Seven Ist Cai Ryan I Ryan I 14 29 40 Seasc 14 97 Seast Be 19th r regon Scott I R 0	tth recroling Leah Leah 10 25 31 12 78 nd, V	a Univ y (Ang HR 2 1 4 2 9 VI d of 2 e Univ ardson HR 0	versitigels) HB 13 5 00 9 00 11 (Ar HB 0	17 First (NC) 8B 4 15 25 9 53 First-Yetty ngels) 8B 1 4	IBB	SO 24 47 86 23 180 5-1 syer Di SO 9	WP 2 5 9 2 18 WT.:raft WP 2	BK 0 0 0 0 0 0 0 0 0 0 0 0 0 0 0 0 0 0 0	.28 .27 .26 .33 .27 RH
BATS & THROWS: Rig HIGH SCHOOL: Buenes FULL NAME: Dennis R Gear Club V 2017—Orem 2018— Burlington 2019— Inland Empire 2020— 2021— Rocket City MINOR TOTALS NATHAN BUR! AGE: 22 BORN BATS & THROWS: Rig HIGH SCHOOL: West FULL NAME: NATHAN fear Club V 2021—Angels (ACL) Inland Empire Tri-City	tht a Regic Area and	onal H H S Brady FRA 4.43 4.72 3.64 7.04 4.39 West H ell Bur FRA 0.00 0.00	7 G 13 13 17 5 48 999 in HS (W	ena, N GS 0 13 10 5 28 Barri est Be GS 0 0	CG 0 0 0 0 0 0 0 0 0 0 0 0 0 0 0 0 0 0 0	GF: 2 0 3 3 0 0 5 5 7 1, IL WI) GF: 0 1	0 0 0 T PLA 0 0	0 0 0 Y - No 0 0 0	ACQU COLLE SIGNE IP 20.1 47.2 76.2 Minor 15.1 160.0 RESID ACQU COLLE SIGNE IP 4.0 10.1	IRED: GE: Eac D BY: H 23 51 78 League 22 174 ES: We IRED: GE: OID BY: H 1 5	Seven I St Cair Ryan I Ryan I 4 29 40 Seasce 14 97 Seoch I Pregon Scott I Ryan	th recording the recording teachers and recording teachers are recording to the recording teachers are recorded to the recording teachers are recording to the recording teachers are recorded to the recording teacher	a Univ y (Angenta 2 1 4 2 9 WI d of 2 e Univ ardson HR 0 0	versitigels) HB 1 3 5 0 9 0 21 versitien (Arr HB 0 1	17 First-Ye (NC)	IBB	\$0 24 47 86 23 180 5-1 sayer D	WP 2 5 9 2 18 WT. raft WP 2 1	BK 0 0 0 0 BK 0 0 0 0 0 0 0 0 0 0 0 0 0	.28 .27 .26 .33 .27 RHI
BATS & THROWS: RigHIGH SCHOOL: Buena- FULL NAME: Dennis F Fear Club V 2017—Orem 2018—Burlington 2019—Inland Empire 2020— 2021—Rocket City MINOR TOTALS WATHAN BURI AGE: 22 BORR BATS & THROWS: RigHIGH SCHOOL: West FULL NAME: Nathan Fear Club V 2021—Angels (ACL) Inland Empire Tri-City MINOR TOTALS	tht a Regic Francis Fr	onal H H S Brady ERA 4.43 4.72 3.64 7.04 4.39 West H ERA 0.00 0.00 0.00	999 in HS (W rns G 3 6 1	ena, N GS 0 13 10 5 28 Barri est Be GS 0 0 0	O O O O O O O O O O O O O O O O O O O	GF: 2 0 3 3 0 0 0 5 5 0 0 5 5 0 0 0 1 1 1 0 0 0 1 1 1 0 0 0 1 1 1 0	0 0 0 7 PLA' 0 0 0	0 0 0 0 0 0 0	RESID ACQU COLLE SIGNE IP 20.1 47.2 76.2 0 Minor 15.1 160.0 COLLE SIGNE IP 4.0 10.1 2.0	RED: Eac D BY: H 23 51 78 Reague 22 174 ES: We IRED: GE: OD BY: H 1 5 0	Seven sst Cai Ryan I Ryan I R 14 29 40 s Seasco 14 97 est Be 19th r regon Scott I R 0 0 0 0	nd, Voround State Richa ER 0 0 0 0	a Univ y (Ange HR 2 1 4 4 2 9 9 VI d of 2 2 e Univ ardson HR 0 0	versitigels) HB 1 3 5 0 9 0 21 versitien (Arr HB 0 1	17 First-Ye (NC)	IBB	\$0 24 47 86 23 180 5-1 ayer D	WP 2 5 9 2 18 WT. Traft WP 2 1 0	BK	.28 .27 .26 .33 .27 RH
BATS & THROWS: RigHIGH SCHOOL: Buena- FULL NAME: Dennis F Fear Club V 2017—Orem 2018—Burlington 2019—Inland Empire 2020— 2021—Rocket City MINOR TOTALS WATHAN BURI AGE: 22 BORR BATS & THROWS: RigHIGH SCHOOL: West FULL NAME: Nathan Fear Club V 2021—Angels (ACL) Inland Empire Tri-City MINOR TOTALS	tht a Regic Francis Fr	onal H H S Brady ERA 4.43 4.72 3.64 7.04 4.39 West H ERA 0.00 0.00 0.00	999 in HS (W rns G 3 6 1	ena, N GS 0 13 10 5 28 Barri est Be GS 0 0 0	O O O O O O O O O O O O O O O O O O O	GF: 2 0 3 3 0 0 0 5 5 0 0 5 5 0 0 0 1 1 1 0 0 0 1 1 1 0 0 0 1 1 1 0	0 0 0 7 PLA' 0 0 0	0 0 0 0 0 0 0	RESID ACQU COLLE SIGNE IP 20.1 47.2 76.2 0 Minor 15.1 160.0 COLLE SIGNE IP 4.0 10.1 2.0	RED: Eac D BY: H 23 51 78 Reague 22 174 ES: We IRED: GE: OD BY: H 1 5 0	Seven sst Cai Ryan I Ryan I R 14 29 40 s Seasco 14 97 est Be 19th r regon Scott I R 0 0 0 0	nd, Voround State Richa ER 0 0 0 0	a Univ y (Ange HR 2 1 4 4 2 9 9 VI d of 2 2 e Univ ardson HR 0 0	versitigels) HB 1 3 5 0 9 0 21 versitien (Arr HB 0 1	17 First-Ye (NC)	IBB	\$0 24 47 86 23 180 5-1 ayer D	WP 2 5 9 2 18 WT.: WT.: WP 2 1 0	BK	.28 .27 .26 .33 .27 RHI
BATS & THROWS: Rig HIGH SCHOOL: Buena- FULL NAME: Dennis R Year Club V 2017—Orem 2018—Burlington 2019—Inland Empire 2020— 2021—Rocket City MINOR TOTALS WEST THROWS: Rig HIGH SCHOOL: West FULL NAME: Nathan Year Club V 2021—Angels (ACL) Inland Empire Tri-City MINOR TOTALS KY BUSH	tht a Regic Francis Fr	onal H H S Brady ERA 4.43 4.72 3.64 7.04 4.39 West H ERA 0.00 0.00 0.00	999 in HS (W rns G 1 1 10 1 10 1 10 1 10 1 10 1 10 1 10	65 0 13 10 5 28 Barri est Be 65 0 0 0 0	rend, 1 CG 0 0 0 0 0 0 0 0 0 0 0 0 0 0 0 0 0 0	GF: 2 0 0 3 NO 0 5 5 NO 1, IL WI) GF: 0 1 1 2	0 0 0 7 PLA' 0 0 0	0 0 0 0 0 0 0	RESID ACQU COLLE SIGNE IP 20.1 47.2 76.2 0 Minor 15.1 160.0 COLLE SIGNE IP 4.0 10.1 2.0	IRED: 23 51 78 8League 22 174 ES: We IRED: GE: OI D BY: H 6 6	Seven ast Car Ryan I Ry	nd, Voround State Richa ER 0 0 0 0	a Univ y (Ange HR 2 1 4 4 2 9 9 VI d of 2 2 e Univ ardson HR 0 0	versitigels) HB 1 3 5 0 9 0 21 versitien (Arr HB 0 1	17 First-Ye (NC) BBB 4 4 15 25 25 9 53 First-Ye (ty) (ngels) BB 1 4 4 16 6	IBB	\$0 24 47 86 23 180 i-1 ayer Di 25 9 14 2 25	wp 2 5 9 2 18 WTraft wp 2 1 0 3	BK	.28 .27 .26 .33 .27 RHI
BATS & THROWS: Rig HIGH SCHOOL: Buena- Feral Club V 2017—Orem 2018—Burlington 2019—Inland Empire 2020— 2021—Rocket City MINOR TOTALS WATHAN BUR! AGE: 22 BORN HIGH SCHOOL: West FULL NAME: Nathan Feral Club V 2021—Angels (ACL) Inland Empire Tri-City WINOR TOTALS KY BUSH AGE: 22 BORN	tht a Regic Francis Fr	7.04 4.39 West I ell Bur ERA 0.00 0.00 12, 11	999 in HS (W rns G 1 1 10 1 10 1 10 1 10 1 10 1 10 1 10	65 0 13 10 5 28 Barri est Be 65 0 0 0 0	rend, 1 CG 0 0 0 0 0 0 0 0 0 0 0 0 0 0 0 0 0 0	GF: 2 0 0 3 NO 0 5 5 NO 1, IL WI) GF: 0 1 1 2	0 0 0 7 PLA' 0 0 0	0 0 0 0 0 0 0	ACQU COLLE SIGNE IP 20.1 47.2 76.2 Minor 15.1 160.0 COLLE SIGNE IP 4.0 10.1 2.0 16.1	IRED: GE: Eac D BY: H 23 51 78 League 22 174 ES: We IRED: GE: O D BY: H 1 5 0 6	Seven st Car Ryan I Ryan I Ryan I R R 14 29 40 Seasca 14 97 Seasca 14 Pregon Scott I R 0 0 0 0 dden, I I I dden, I I I dden, I I I I I I I I I I I I I I I I I I I	nd, V round State Richa 0 0 0 UT	a Univ y (Ang Mark 1974) y (An	ozensiti gels) HB 1 3 5 0 9 021 versiti (Ar HB 0 1 0 1	17 First-Yee (NC) BBB 4 4 15 25 9 53 First-Yee ty (gels) BB 1 4 4 1 6 6	IBB	\$0 24 47 86 23 180 5-1 sayer Di 25 25 5-6	WP 2 5 9 2 18 WT.: raft WP 2 1 0 3 WT.:	BK	.28 .27 .26 .33 .27 RH
BATS & THROWS: Rig HIGH SCHOOL: Buens Feral Club V 2017—Orem 2018—Burlington 2019—Inland Empire 2020— 2021—Rocket City MINOR TOTALS NATHAN BUR! AGE: 22 BORN SATS & THROWS: Rig HIGH SCHOOL: West FULL NAME: Nathan feral Club V Inland Empire 1020—1021—1021—1021—1021—1021—1021—1021	tht a Registration of the control of	monal H H A 4.32 FRA 4.43 7.04 4.39 West I ell Bur ERA 0.00 0.00 0.00 12, 15 eft	999 in HS (W 13 13 17 5 48 HS (W 10 10 10	est Bo GS 0 13 10 5 28 Barri 0 0 0 0	rend, 1 CG 0 0 0 0 0 0 0 0 0 0 0 0 0 0 0 0 0 0	GF: 2 0 0 3 NO 0 5 5 NO 1, IL WI) GF: 0 1 1 2	0 0 0 7 PLA' 0 0 0	0 0 0 0 0 0 0	ACQU COLLE SIGNE IP 120.1 47.2 76.2 15.1 160.0 RESID ACQU COLLE SIGNE IP 2.0 10.1 2.0 16.1	IRED: GE: Eac D BY: H 23 51 78 League 22 174 ES: We GE: OD BY: H 1 5 0 6	Seven st Car Ryan I Ryan I Ryan I R R 14 29 40 Seasca 14 97 Seasca 14 97 O O O O O O O O O O O O O O O O O O	nth rocinitation of the control of t	a Univ y (Ang HR 2 1 4 2 9 WI d of 2 e Univ ardsor HR 0 0 0	versiti gels) HB 1 3 5 5 0 9 9 0 2 1 versiti (Ar HB 0 1 1 2 1 F	17 First-Yee BB	IBB	\$0 24 47 86 23 180 5-1 syer Di 42 25 5-6 syer Dr.	WP 2 5 9 2 18 WT.: raft WP 2 1 0 3 WT.:	BK	.28 .27 .26 .33 .27 RH
BATS & THROWS: Rig HIGH SCHOOL: Buena FULL NAME: Dennis I Vear Club 2017—Orem 2018—Burlington 2019—Inland Empire 2020— 2021—Rocket City MINOR TOTALS NATHAN BURI AGE: 22 BORN BATS & THROWS: Rig HIGH SCHOOL: West FULL NAME: NATHAN V2021—Angels (ACL) Inland Empire TTi-City MINOR TOTALS KY BUSH AGE: 22 BORN BATS & THROWS: Rig HIGH SCHOOL: West FULL NAME: NATHAN V2021—Angels (ACL) Inland Empire TTi-City MINOR TOTALS KY BUSH AGE: 22 BORN BATS: Right THRO HIGH SCHOOL: Fremmething HIGH HIGH SCHOOL: Fremmething HIGH SCHOOL: Fremmething HIGH HIGH HIGH HIGH HIGH HIGH HIGH HIGH	tht a Region random ran	onal H is Brady ERA 4.43 4.43 4.472 3.64 4.39 4.439 4.439 4.439 4.439 4.439 4.439 4.439 4.439 6.700 6.00 6.00 6.00 6.00 6.00 6.00 6.0	999 in HS (W 13 13 17 5 48 HS (W 10 10 10	est Bo GS 0 13 10 5 28 Barri 0 0 0 0	rend, 1 CG 0 0 0 0 0 0 0 0 0 0 0 0 0 0 0 0 0 0	GF: 2 0 0 3 NO 0 5 5 NO 1, IL WI) GF: 0 1 1 2	0 0 0 7 PLA' 0 0 0	0 0 0 0 0 0 0	ACQU COLLE SIGNE IP 20.1 47.2 76.2 Minor 15.1 160.0 RESID ACQU COLLE SIGNE IP 4.0 10.1 2.0 16.1	IRED: GE: Ea D BY: H 23 51 78 League 22 174 ES: We IRED: GE: O D BY: H 1 5 0 6 ES: Og IRED: GE: Sa	Seven ast Car Ryan I Ryan I R 14 29 40 a Seasca 14 97 acst Be 19th r regon Scott I Ryan I Golden, I Car I Ca	th recording the	a Univ y (Ang HR 2 1 4 4 2 9 9 WI	versitigels) HB 13 55 00 99 00 02 11 00 11	17 First-Yee BBB 4 15 25 9 53 First-Yee BBB 1 1 6 Inst-Yee Moraga	IBB	\$0 24 47 86 23 180 5-1 syer Di 42 25 5-6 syer Dr.	WP 2 5 9 2 18 WT.: raft WP 2 1 0 3 WT.:	BK	.28 .27 .26 .33 .27
BATS & THROWS: RigHIGH SCHOOL: Buena- FULL NAME: Dennis Refer Club Valled For	tht a Region reaction and reaction reac	onal H is Brady	999 in HS (W 13 14 15 48 17 5 48 1999 in HS (W 10 10 10 10 10 10 11 10 11	Barri est Be GS 0 0 0 0 0 0 0 0 0 0 0 0 0 0 0 0 0 0	O O O O O O O O O O O O O O O O O O O	GF: 2 0 3 3 0 5 5 1, IL WI) GF: 1 1 2	0 0 0 T PLA' 0 0 0	0 0 0 0 7 - No 0 0 0	ACQU COLLE SIGNE IP 20.1 47.2 76.2 Minor 15.1 160.0 RESID ACQU COLLE IP 4.0 10.1 2.0 16.1 RESID RESID RESID RESID RESID RESIGNE SIGNE	IRED: GE: Ea D BY: H 23 51 78 League 22 174 ES: We IRED: GE: O 0 6 ES: Og IRED: GE: Sa D BY:	Seven ist Cai Ryan I Ryan I R R 144 29 40 Seasca 14 97 est Be 19th r regon Scott R 0 0 0 0 den, I 2nd r caint M Scott Scot	nd, V round State In O O O O O O O O O O O O O	a Univy (Angala Univy (Angala Univy (Angala Univ) (Angala	rersitives (Art HB 0 0 1 1 1 1 1 1 1 1 1 1 1 1 1 1 1 1 1	117 First-Yee (NC) BBB 4 15 25 9 53 First-Yee (ty ligels) BB 1 4 1 6 direct-Yee (Moraga egels)	IBB	\$0 24 47 86 23 180 5-1 ayer D	wp 2 2 5 9 2 18 WT.:	BK	.28 .27 .26 .33 .27 RHI
BATS & THROWS: Rig HIGH SCHOOL: Buena Feel Club V 2017—Orem 2018—Burlington 2019—Inland Empire 2020— 2021—Rocket City MINOR TOTALS NATHAN BUR! AGE: 22 BORN BHIGH SCHOOL: West FULL NAME: Nathan Vear Club V 2021—Angels (ACL) Inland Empire Tri-City MINOR TOTALS KY BUSH AGE: 22 BORN BATS: Right THRO HIGH SCHOOL: Fremsp FULL NAME: Kyler Sp BATS: Right THRO FULL NAME: Kyler Sp FULL NAME: Kyler Sp FULL NAME: Kyler Sp	tht a Region reaction and reaction reac	onal H is Brady ERA 4.43 4.43 4.472 3.64 4.39 4.439 4.439 4.439 4.439 4.439 4.439 4.439 4.439 6.700 6.00 6.00 6.00 6.00 6.00 6.00 6.0	999 in HS (W 13 13 17 5 48 HS (W 10 10 10	est Bo GS 0 13 10 5 28 Barri 0 0 0 0	rend, 1 CG 0 0 0 0 0 0 0 0 0 0 0 0 0 0 0 0 0 0	GF: 2 0 0 3 NO 0 5 5 NO 1, IL WI) GF: 0 1 1 2	0 0 0 T PLA' 0 0 0	0 0 0 0 0 0 0	ACQU COLLE SIGNE IP 20.1 47.2 76.2 Minor 15.1 160.0 RESID ACQU COLLE SIGNE IP 4.0 10.1 2.0 16.1	IRED: GE: Ea D BY: H 23 51 78 League 22 174 ES: We IRED: GE: O D BY: H 1 5 0 6 ES: Og IRED: GE: Sa	Seven ast Car Ryan I Ryan I R 14 29 40 a Seasca 14 97 acst Be 19th r regon Scott I Ryan I Golden, I Car I Ca	th recording the	a Univ y (Ang HR 2 1 4 4 2 9 9 WI	versitigels) HB 13 55 00 99 00 02 11 00 11	17 First-Ye (NC) BB 4	IBB	\$0 24 47 86 23 180 5-1 syer Di 42 25 5-6 syer Dr.	WP 2 5 9 2 18 WT.: raft WP 2 1 0 3 WT.:	BK	.28 .27 .26 .33 .27 RHI





TREY CABBAGE	
	OF
AGE: 24 BORN: May 3, 1997 in Knoxville, TN	RESIDES: Blaine, TN HT.: 6-3 WT.: 200
BATS: Left THROWS: Right	ACQUIRED: Signed as minor league free agent, Nov. 28, 2021
HIGH SCHOOL: : Grainger High School (TN)	COLLEGE: —
FULL NAME: Trey Aaron Cabbage	SIGNED BY: Alan Sandberg (Twins)
Year Club AVG G AB R H 2B 3B H	
	0 13 0 1 2 7 0 37 1 5 2 .269 .302 7 2 8 0 0 2 11 0 38 2 1 2 .337 .297 9
2017—Elizabethton .240 13 50 10 12 3 1	2 10 0 0 0 11 0 16 1 0 0 .460 .377 5
Cedar Rapids .224 47 161 12 36 7 1	2 13 0 2 0 15 0 57 0 2 3 .317 .287 2
2018—Cedar Rapids .244 99 340 34 83 22 4	8 45 0 3 4 28 2 119 3 0 5 .403 .307 12
2019—Cedar Rapids .313 18 67 16 21 1 1 Fort Myers .222 81 284 41 63 19 3	6 16 0 0 1 9 0 20 2 0 0 .627 .403 1 9 37 0 1 3 21 3 97 5 1 6 .405 .282 3
	9 37 0 1 3 21 3 97 5 1 6 .405 .282 3 Io Minor League Season
	9 33 0 1 1 16 1 50 4 0 1 .538 .342 3
	8 49 0 1 2 31 1 110 2 0 0 .533 .349 3
MINOR TOTALS .244 634 1506 198 367 79 13 5	6 224 0 9 15 149 7 544 20 9 19 .425 .316 45
KELVIN CACERES	RHP
AGE: 22 BORN: Jan. 26, 2000 in Santiago, DR	RESIDES: Santiago, DR HT.: 6-1 WT.: 180
BATS & THROWS: Right	ACQUIRED: Signed as international free agent, May 15, 2018
HIGH SCHOOL: —	COLLEGE: —
FULL NAME: Kelvin Jose Caceres Rodriguez	SIGNED BY: Jochy Cabrera (Angels)
Year Club W-L ERA G GS CG GF SHO SV	IP H R ER HR HB BB IBB SO WP BK BAA
2018—Angels (DSL) 2-7 4.98 14 10 0 0 0 0 2019—Angels (AZL) 1-0 3.82 10 6 0 1 0 0	47.0 39 29 26 5 3 18 0 32 8 2 .215 35.1 26 22 15 1 2 26 0 34 5 0 .198
	o Minor League Season
2021—Angels (ACL) 0-2 4.30 7 6 0 0 0 0	29.1 24 16 14 2 5 21 0 42 6 1 .218
Inland Empire 0-4 9.16 9 2 0 1 0 0	18.2 18 24 19 0 4 27 1 23 3 0 .247
MINOR TOTALS 3-13 5.11 40 24 0 2 0 0	130.1 107 91 74 8 14 92 1 131 22 3 .216
DAVID CALABRESE	<u>OF</u>
AGE: 19 BORN: Sept. 26, 2002 in Richmond Hill, Canada	RESIDES: Ontario, Canada HT.: 5-11 WT.: 160
BATS: Left THROWS: Right	ACQUIRED: Third round of 2020 First-Year Player Draft
HIGH SCHOOL: St. Elizabeth Catholic HS (Thornhill, ON, Canada	
FULL NAME: David Marco Calabrese	SIGNED BY: Chris Cruz (Angels)
FULL NAME: David Marco Calabrese Year Club AVG G AB R H 2B 3B H	SIGNED BY: Chris Cruz (Angels) R RBI SH SF HBP BB IBB SO SB CS GDP SLG OBP E
FULL NAME: David Marco Calabrese	SIGNED BY: Chris Cruz (Angels)
FULL NAME: David Marco Calabrese Year Club AVG G AB R H 2B 3B H	SIGNED BY: Chris Cruz (Angels) R RBI SH SF HBP BB IBB SO SB CS GDP SLG OBP E
FULL NAME: David Marco Calabrese Year Club AVG G AB R H 2B 3B H 2021—Angels (ACL) .201 42 144 25 29 8 2 GUSTAVO CAMPERO	SIGNED BY: Chris Cruz (Angels) R RBI SH SF HBP BB IBB SO SB CS GDP SLG OBP E 1 17 0 0 1 20 0 54 5 1 0 .306 .303 2 C C C C C C C C
FULL NAME: David Marco Calabrese Year Club AVG G AB R H 2B 3B H 2021—Angels (ACL) .201 42 144 25 29 8 2 GUSTAVO CAMPERO	SIGNED BY: Chris Cruz (Angels) R RBI SH SF HBP BB IBB SO SB CS GDP SLG OBP E 1 17 0 0 1 20 0 54 5 1 0 .306 .303 2 C C C C C C C C
FULL NAME: David Marco Calabrese Year Club AVG G AB R H 2B 3B H 2021—Angels (ACL) .201 42 144 25 29 8 2 GUSTAVO CAMPERO AGE: 24 BORN: Sept. 20, 1997 in Lorica, Colombia	SIGNED BY: Chris Cruz (Angels) R RBI SH SF HBP BB IBB SO SB CS GDP SLG OBP E 1
FULL NAME: David Marco Calabrese Year Club AVG G AB R H 2B 3B H 2021—Angels (ACL) .201 42 144 25 29 8 2 GUSTAVO CAMPERO AGE: 24 BORN: Sept. 20, 1997 in Lorica, Colombia BATS: Switch THROWS: Right	SIGNED BY: Chris Cruz (Angels) R RBI SH SF HBP BB IBB SO SB CS GDP SLG OBP E 1 17 0 0 1 20 0 54 5 1 0 .306 .303 2
FULL NAME: David Marco Calabrese Year Club AVG G AB R H 2B 3B H 2021—Angels (ACL) . 201 42 144 25 29 8 2 GUSTAVO CAMPERO AGE: 24 BORN: Sept. 20, 1997 in Lorica, Colombia BATS: Switch THROWS: Right HIGH SCHOOL: FULL NAME: Gustavo Angel Campero Year Club AVG G AB R H 2B 3B H	SIGNED BY: Chris Cruz (Angels) R
FULL NAME: David Marco Calabrese Year Club AVG G AB R H 2B 3B H 2021—Angels (ACL) .201 42 144 25 29 8 2 GUSTAVO CAMPERO AGE: 24 BORN: Sept. 20, 1997 in Lorica, Colombia BATS: Switch THROWS: Right HIGH SCHOOL: — FULL NAME: Gustavo Angel Campero Year Club AVG G AB R H 2B 3B B 2017—Yankes (DSL) .375 6 16 5 6 1 2	SIGNED BY: Chris Cruz (Angels) R RBI SH SF HBP BB IBB SO SB CS GDP SLG OBP E
FULL NAME: David Marco Calabrese Year Club AVG G AB R H 2B 3B H 2021—Angels (ACL) .201 42 144 25 29 8 2 GUSTAVO CAMPERO AGE: 24 BORN: Sept. 20, 1997 in Lorica, Colombia BATS: Switch THROWS: Right HIGH SCHOOL: — FULL NAME: Gustavo Angel Campero Year Club AVG G AB R H 2B 3B H 2017—Yankees (DSL) .375 6 16 5 6 1 2 2 Yankees (GCL) .292 30 96 20 28 7 3	SIGNED BY: Chris Cruz (Angels) R
FULL NAME: David Marco Calabrese Year Club AVG G AB R H 2B 3B H 2021—Angels (ACL) . 201 42 144 25 29 8 2 GUSTAVO CAMPERO AGE: 24 BORN: Sept. 20, 1997 in Lorica, Colombia BATS: Switch THROWS: Right HIGH SCHOOL: FULL NAME: Gustavo Angel Campero Year Club AVG G AB R H 2B 3B H 2017—Yankees (GCL) . 292 30 96 20 28 7 3 2018—Yankees (GCL) . 200 2 5 0 1 0 0	SIGNED BY: Chris Cruz (Angels) R RBI SH SF HBP BB IBB SO SB CS GDP SLG OBP E
FULL NAME: David Marco Calabrese Year Club AVG G AB R H 2B 3B H	SIGNED BY: Chris Cruz (Angels) R
FULL NAME: David Marco Calabrese Year Club AVG G AB R H 2B 3B H 2021—Angels (ACL) . 201 42 144 25 29 8 2 GUSTAVO CAMPERO AGE: 24 BORN: Sept. 20, 1997 in Lorica, Colombia BATS: Switch THROWS: Right HIGH SCHOOL: — FULL NAME: Gustavo Angel Campero Year Club AVG G AB R H 2B 3B H 2017—Yankees (DSL) .375 6 16 5 6 1 2 Yankees (GCL) .292 30 96 20 28 7 3 2018—Yankees (GCL) .200 2 5 0 1 0 0 2019—Pulaski .293 36 116 14 34 6 1 2020— 2021—Inland Empire .245 41 139 17 34 4 0	SIGNED BY: Chris Cruz (Angels) R
FULL NAME: David Marco Calabrese Year Club AVG G AB R H 2B 3B H 2021—Angels (ACL) .201 42 144 25 29 8 2 GUSTAVO CAMPERO AGE: 24 BORN: Sept. 20, 1997 in Lorica, Colombia BATS: Switch THROWS: Right HIGH SCHOOL: — FULL NAME: Gustavo Angel Campero Year Club AVG G AB R H 2B 3B H 2017—Yankees (DSL) .375 6 16 5 6 16 28 7 3 Yankees (GCL) .292 30 96 20 28 7 3 2018—Yankees (GCL) .200 2 5 0 1 0 0 2019—Pulaski .293 36 116 14 34 6 1 2020—	SIGNED BY: Chris Cruz (Angels) R
FULL NAME: David Marco Calabrese Year Club AVG G AB R H 2B 3B H 2021—Angels (ACL) . 201 42 144 25 29 8 2 GUSTAVO CAMPERO AGE: 24 BORN: Sept. 20, 1997 in Lorica, Colombia BATS: Switch THROWS: Right HIGH SCHOOL: — FULL NAME: Gustavo Angel Campero Year Club AVG G AB R H 2B 3B H 2017—Yankees (DSL) .375 6 16 5 6 1 2 Yankees (GCL) .292 30 96 20 28 7 3 2018—Yankees (GCL) .200 2 5 0 1 0 0 2019—Pulaski .293 36 116 14 34 6 1 2020— 2021—Inland Empire .245 41 139 17 34 4 0	SIGNED BY: Chris Cruz (Angels) R
FULL NAME: David Marco Calabrese Year Club AVG G AB R H 2B 3B H 2021—Angels (ACL) .201 42 144 25 29 8 2 GUSTAVO CAMPERO AGE: 24 BORN: Sept. 20, 1997 in Lorica, Colombia BATS: Switch THROWS: Right HIGH SCHOOL: — FULL NAME: Gustavo Angel Campero Year Club AVG G AB R H 2B 3B H 2017—Yankees (GCL) .292 30 96 20 28 7 3 2018—Yankees (GCL) .292 30 96 20 28 7 3 2018—Yankees (GCL) .292 30 96 20 28 7 3 2018—Yankees (GCL) .292 30 96 20 28 7 3 2018—Yankees (GCL) .292 30 96 20 28 7 3 2019—Pulaski .293 36 116 14 34 6 1 2020— 2021—Inland Empire .245 41 139 17 34 4 0 MINOR TOTALS .277 115 372 56 103 18 6	SIGNED BY: Chris Cruz (Angels) R
FULL NAME: David Marco Calabrese Year Club AVG G AB R H 2B 3B H 2021—Angels (ACL) . 201	SIGNED BY: Chris Cruz (Angels) R
FULL NAME: David Marco Calabrese Year Club AVG G AB R H 2B 3B H 2021—Angels (ACL) . 201	SIGNED BY: Chris Cruz (Angels)
FULL NAME: David Marco Calabrese Year Club ANG G AB R H 2B 3B H 2021—Angels (ACL) .201 42 144 25 29 8 2 GUSTAVO CAMPERO AGE: 24 BORN: Sept. 20, 1997 in Lorica, Colombia BATS: Switch THROWS: Right HIGH SCHOOL: — FULL NAME: Gustavo Angel Campero Year Club ANG G AB R H 2B 3B H 2017—Yankees (DSL) .375 6 16 5 6 1 2 Yankees (GCL) .292 30 96 20 28 7 3 2018—Yankees (GCL) .292 30 96 20 28 7 3 2018—Yankees (GCL) .292 30 96 20 28 7 3 2018—Yankees (GCL) .292 30 96 20 28 7 3 2019—Pulaski .293 36 116 14 34 6 1 2020— DID NOT PLAY - 2021—Inland Empire .245 41 139 17 34 4 0 MINOR TOTALS .277 115 372 56 103 18 6 KEVYN CASTILLO AGE: 16 BORN: June 5, 2005 in Valencia, VZ BATS & THROWS: Left HIGH SCHOOL: — FULL NAME: Kevyn Alejandro Castillo	SIGNED BY: Chris Cruz (Angels) R
FULL NAME: David Marco Calabrese Year Club AVG G AB R H 2B 3B H 2021—Angels (ACL) .201 42 144 25 29 8 2 GUSTAVO CAMPERO AGE: 24 BORN: Sept. 20, 1997 in Lorica, Colombia BATS: Switch THROWS: Right HIGH SCHOOL: — FULL NAME: Gustavo Angel Campero Year Club AVG G AB R H 2B 3B H 2017—Yankees (BCL) .292 30 96 20 28 7 3 2018—Yankees (GCL) .292 30 96 20 28 7 3 2018—Yankees (GCL) .292 30 96 20 28 7 3 2018—Yankees (GCL) .292 30 96 20 28 7 3 2018—Yankees (GCL) .292 30 96 20 28 7 3 2018—Yankees (GCL) .291 30 96 20 28 7 3 2018—Yankees (GCL) .292 30 96 20 28 7 3 2018—Yank	SIGNED BY: Chris Cruz (Angels)



AGE: 17 BORN: Jan.	<u> </u>																LHP
BATS & THROWS: Left HIGH SCHOOL: —	. 3, 2005	5 in Ma	araca	ay, VZ			RESID ACQU COLLE	IRED: S			ernati	onal fre	HT.: 6 e ager			170 022	
FULL NAME: Manuel Jose (oel Chi					
Year Club W-L	ERA	G (GS		make r		IP onal del	H out in 2		ER F	IR H	в вв	IBB	so	WP	BK	BAA
MILLERAN CEDAN	10							_									LHP
AGE: 19 BORN: Mar	r. 23, 20	03 in G	Guay	abal, [R		RESID	ES : Sar	nto Do	mingo,	DR		HT. : 6	-0	WT.:	165	
BATS & THROWS: Left HIGH SCHOOL: —			•					IRED: S				onal fre	e ager	it, Nov	v. 27, 2	2019	
FULL NAME: Milleran Alexa												rank Te				DI/	
<u>Year Club W-L</u> 2021—Angels (DSL) 2-4	3.02	G (GS 6	CG 0	4 0		1P 41.2	H 30	18	14	<u>1R H</u> 2	B BB 1 26	1BB 1	SO 39	WP 9	BK 4	.199
CHASE CHANEY																F	RHP
AGE: 22 BORN: Dec	. 16, 19	99 in L	awr	encevi	le, GA		RESID	E S: Wa	uchul	a, FL			HT. : 6	-1	WT.:	180	
BATS & THROWS: Right HIGH SCHOOL: Mountain \	√iew HS	(Lawre	ence	ville, 0	ŝA)		ACQU COLLE		16th ro	ound o	f 2018	3 First-Y	ear Pla	yer Dı	raft		
FULL NAME: Chase Taylor (logan (
<u>Year Club W-L</u> 2018—	ERA	G (GS	CG C	F SHC	DID NO	IP OT PLAY	Н	R	ER F	IR H	в вв	IBB	SO	WP	BK	BAA
2019—Angels (AZL) 1-5 2020—	6.28	11	2	0 DID	1 0	0 (38.2 Minor	40 League	40 Seaso	27 n	3 1	.0 35	0	27	21	0	.270
2021—Angels (ACL) 1-2	6.39	4	3	0	0 0	, ,	12.2	23	17	9		1 4 1 7		14	5	1	.365
Inland Empire 2-1 MINOR TOTALS 4-8	3.65 5.40	10 26	0 5	0 0	2 C	, ,	24.2 80.0	31 100	12 72	10 48		1 7 . 2 47	0 0	36 81	1 28	0 1	.304
SANDI CHARLE																F	RHP
AGE: 19 BORN: Sep	t. 5, 200)2 in El	l Seil	bo, DR			RESID	ES: El S	Seibo,	DR			HT.: 6	-5	WT.:	180	
BATS & THROWS: Right							-		Signed	as inte	ernati	onal fre	e ager	ıt, July	2, 20	19	
HIGH SCHOOL: —							COLLE										
									Domin	ao Cor	cia /A	ngolc)					
FULL NAME: Sandi Charle Year Club W-L	ERA	G	GS	cg d	F SHO	sv sv			Domin R	go Gar ER F	cia (A IR H		IBB	so	WP	ВК	ВАА
FULL NAME: Sandi Charle	ERA 7.94	G 0	GS	cg 0	6F SHC		SIGNE	D BY: I					IBB 0	SO 28	WP 8	BK 2	
FULL NAME: Sandi Charle Year Club W-L							SIGNE IP	D BY: I	R	ER H	IR H	в вв					.283
FULL NAME: Sandi Charle Year Club W-L 2021—Angels (ACL) 1-4 JORGE CHIRINOS AGE: 18 BORN: May	7.94	10	2	0	0 0		SIGNE IP 28.1 RESID	D BY: I H 34	R 31 iracay,	ER F	<u>1R H</u>	B BB 3 19	0 HT.: 6	-0	8 WT.:	2: 170	.283
FULL NAME: Sandi Charle Year Club W-L 2021—Angels (ACL) 1-4 JORGE CHIRINOS AGE: 18 BORN: May BATS & THROWS: Right HIGH SCHOOL: —	7.94 y 11, 20	10 03 in N	2 Mara	0	0 0		SIGNE IP 28.1 RESID ACQU COLLE	34 ES: Ma IRED: 9	R 31 iracay, Signed	VZ as inte	4 4 ernati	B BB 3 19 onal fre	0 HT.: 6	-0	8 WT.:	2: 170	.283
FULL NAME: Sandi Charle Year Club W-L 2021—Angels (ACL) 1-4 JORGE CHIRINOS AGE: 18 BORN: May BATS & THROWS: Right HIGH SCHOOL: — FULL NAME: Jorge Gabriel	7.94 y 11, 200 Chirinos	10 03 in N s Iriarte	2 Mara	0 cay, VZ	0 0	0	RESID ACQU COLLE SIGNE	BY: I H 34 ES: Ma IRED: S GE: —	R 31 aracay, Signed	VZ as intenicarell	ernati	B BB 3 19 onal fre	0 HT.: 6 ee ager	28 -0 at, Aug	WT.: g. 24, 2	2 : 170 2019	.283 C
FULL NAME: Sandi Charle Year Club W-L 2021—Angels (ACL) 1-4 JORGE CHIRINOS AGE: 18 BORN: May BATS & THROWS: Right HIGH SCHOOL: —	7.94 y 11, 200 Chirinos G	10 03 in N s Iriarte AB	2 Vlara	0	0 0 7 2B 3	0	RESID ACQU COLLE SIGNE RBI	BY: I H 34 ES: Ma IRED: S GE: —	R 31 iracay, Signed	VZ as intenicarell	ernati	B BB 3 19 onal fre	0 HT.: 6 ee ager	28 -0 it, Aug 6 GDI	WT.: g. 24, 2	2 : 170 2019	.283 C
FULL NAME: Sandi Charle Year Club W-L 2021—Angels (ACL) 1-4 JORGE CHIRINOS AGE: 18 BORN: May BATS & THROWS: Right HIGH SCHOOL: — FULL NAME: Jorge Gabriel Year Club AVG	7.94 y 11, 200 Chirinos G 22	10 03 in N s Iriarte AB	2 Mara e R	0 cay, VZ	0 0 7 2B 3	0 0	RESID ACQU COLLE SIGNE RBI	BY: I H 34 ES: Ma IRED: S GE: — D BY: J	R 31 aracay, Signed	VZ as inte	ernati	B BB 3 19 onal freels) SO	O HT.: 6 ee ager	28 -0 it, Aug 6 GDI	WT.: g. 24, 2	2 : 170 2019 6 OB 7 .32	.283 C
FULL NAME: Sandi Charle Year Club W-L 2021—Angels (ACL) 1-4 JORGE CHIRINOS AGE: 18 BORN: May BATS & THROWS: Right HIGH SCHOOL: — FULL NAME: Jorge Gabriel Year Club AVG 2021—Angels (DSL) .217	7.94 y 11, 200 Chirinos G 22	03 in N s Iriarto AB 60 1	Vara	0 cay, VZ <u>H</u> 13	0 0 7 2B 3	0 0	RESID ACQU COLLE SIGNE RBI 10	ES: MailRED: SGE: — By: I	R 31 aracay, Signed loel Ch SF HE 0	VZ as intensicarellisp BB BB 4 6	ernati (Ang IBB	B BB 3 19 onal freels) SO 28	HT.: 6	28 -0 at, Aug 6 GDI 1 :	WT.: g. 24, 2 P SLC 1 .36	2 : 170 : 2019 6 OB 7 .32 : 170	29 3
FULL NAME: Sandi Charle Year Club W-L 2021—Angels (ACL) 1-4 JORGE CHIRINOS AGE: 18 BORN: May BATS & THROWS: Right HIGH SCHOOL: FULL NAME: Jorge Addition AVG 2021—Angels (DSL) .217 DANIEL CORDERO AGE: 18 BORN: Apr. BATS & THROWS: Right	7.94 y 11, 200 Chirinos G 22	03 in N s Iriarto AB 60 1	Vara	0 cay, VZ <u>H</u> 13	0 0 7 2B 3	0 0	RESID ACQU COLLE SIGNE RBI 10	BY: I H 34 ES: Ma IRED: 9 GE: — D BY: J SH 0	R 31 aracay, Signed loel Ch SF HE 0	VZ as intensicarellisp BB BB 4 6	ernati (Ang IBB	B BB 3 19 onal freels) SO	HT.: 6	28 -0 at, Aug 6 GDI 1 :	WT.: g. 24, 2 P SLC 1 .36	2 : 170 : 2019 6 OB 7 .32 : 170	.283 C
FULL NAME: Sandi Charle Year Club W-L 2021—Angels (ACL) 1-4 JORGE CHIRINOS AGE: 18 BORN: May BATS & THROWS: Right HIGH SCHOOL: — FULL NAME: Jorge Gabriel Year Club AVG 2021—Angels (DSL) .217 DANIEL CORDERO AGE: 18 BORN: Apr. BATS & THROWS: Right HIGH SCHOOL: — FULL NAME: Daniel Enriqu	7.94 y 11, 200 Chirinos G 22 23, 200 te Corde	03 in N s Iriarto AB 60 1	2 Mara ee R 10	0 cay, V2 <u>H</u> 13	0 0 2 2B 3	B HR 0 1	RESID ACQU COLLE SIGNE RBI ACQU COLLE SIGNE RSID ACQU COLLE SIGNE SIGNE SIGNE	BY: I H 34 ES: Ma IRED: 9 GE: — D BY: J SH 0 ES: Cail IRED: 9 GE: — D BY: I D BY: I	R 31 aracay, Signed loel Ch SF HE 0 racas, Signed Rusbel	VZ as interior BP BB 4 6 Venezulas interior	ernati (Ang IBB 0	onal freels) SO 28 Srank Te	HT.: 6 ee agen HT.: 6 ee agen HT.: 6 ee agen	28 -0 at, Aug GOI -2 at, Ma	WT.: 23. 24, 2 P SLG 1 .36 WT.: r. 11, 2	2 : 170 2019	.283 C
FULL NAME: Sandi Charle Year Club W-L 2021—Angels (ACL) 1-4 JORGE CHIRINOS AGE: 18 BORN: May BATS & THROWS: Right HIGH SCHOOL: — FULL NAME: Jorge Gabriel Year Club AVG 2021—Angels (DSL) .217 DANIEL CORDERO AGE: 18 BORN: Apr. BATS & THROWS: Right HIGH SCHOOL: — FULL NAME: JORGE SIRCH FULL NAME: JORGE SIRCH AVG 2021—Angels (DSL) .217	7.94 y 11, 200 Chirinos G 22 : 23, 200 see Corde ERA	03 in N s Iriarto AB 60 1	2 Mara ee R 10	O Cay, VZ H 13 as, VZ	0 0 2 2B 3 6	B HR 0 1	RESID ACQU COLLE SIGNE 10 ACQU COLLE SIGNE 10 ACQU COLLE SIGNE IP	BY: I H 34 ES: Ma IRED: S GE: — D BY: J SH 0	R 31 aracay, Signed loel Ch SF HE 0 racas, Signed Rusbel R	VZ as interior BP BB 4 6 Venezulas interior	ernation (Ang IBB O	onal freels) SO 28 Srank Te	HT.: 6 ee agen HT.: 6 ee agen HT.: 6 ee agen	28 -0 at, Aug 6 GDI 1 :	WT.: g. 24, 2 P SLG 1 .36 WT.: r. 11, 2	2 : 170 : 2019 6 OB 7 .32 : 170	.283 C
FULL NAME: Sandi Charle Year Club W-L 2021—Angels (ACL) 1-4 JORGE CHIRINOS AGE: 18 BORN: May BATS & THROWS: Right HIGH SCHOOL: — FULL NAME: Jorge Gabriel Year Club AVG 2021—Angels (DSL) .217 DANIEL CORDERO AGE: 18 BORN: Apr. BATS & THROWS: Right HIGH SCHOOL: — FULL NAME: Daniel Enriqu Year Club W-L 2021—Angels (DSL) 4-1	7.94 y 11, 200 Chirinos G 22 23, 200 te Corde	03 in N s Iriarto AB 60 1	2 Mara Mara R 10 GS	O Cay, VZ H 13 as, VZ	0 0 2 2B 3 6	B HR 0 1	RESID ACQU COLLE SIGNE RBI ACQU COLLE SIGNE RSID ACQU COLLE SIGNE SIGNE SIGNE	BY: I H 34 34 ES: MaireD: Sept. Se	R 31 aracay, Signed loel Ch SF HE 0 racas, Signed Rusbel	VZ as interior BP BB Venezu as interior Cabre ER F	iR H 4 4 4 4 6 6 6 6 6 7 7 8 7 8 7 8 8 7 8 8 8 8 8 8	onal freels) SO 28 Frank Te B BB	HT.: 6 ee agen HT.: 6 ee agen HT.: 6 ee agen	-0 s GDI L :	WT.: 23. 24, 2 P SLG 1 .36 WT.: r. 11, 2	2 : 170 2019 S OB	.283 C BP E 29 3
FULL NAME: Sandi Charle Year Club W-L 2021—Angels (ACL) 1-4 JORGE CHIRINOS AGE: 18 BORN: May BATS & THROWS: Right HIGH SCHOOL: — FULL NAME: Jorge Gabriel Year Club AVG 2021—Angels (DSL) .217 DANIEL CORDERO AGE: 18 BORN: Apr. BATS & THROWS: Right HIGH SCHOOL: — FULL NAME: Jorge FULL NAME: Jorge FULL NAME: Jorge FULL NAME: Jorge FULL NAME: Daniel Enriqu Year Club W-L	7.94 y 11, 200 Chirinos G 22 23, 200 te Corde ERA 2.61	03 in N s s Iriarte AB 60 1 03 in C 17	2 Mara Re R 110 Garac GS 0	0	2B 3 6 6 6 6 6 6 6 6 6 6 6 6 6 6 6 6 6 6	B HR 0 1	RESID ACQU COLLE SIGNE 10 ACQU COLLE SIGNE 10 ACQU COLLE SIGNE IP	D BY: I 34 34 ES: Ma GE: — D BY: J O ES: Call GE: — D BY: J O D BY: J	R 31 aracay, 31 loel Ch SF HE 0 aracas, Signed 10	VZ as interest as interest.	iR H 4 4 4 4 6 6 6 6 6 7 7 8 7 8 7 8 8 7 8 8 8 8 8 8	onal freels) SO 28 Frank Te B BB	HT.: 6 ee agen HT.: 6 ee agen HT.: 6 ee agen	28 -0 -0 st, Aug -2 -2 at, Ma Angels SO 40	WT.: WT.: WT.: WT.: WT.: WT.: WT.: Solution WP 5	2 : 170 2019 S OB	.283 C C S BP E 29 3 3 RHP
FULL NAME: Sandi Charle Year Club W-L 2021—Angels (ACL) 1-4 JORGE CHIRINOS AGE: 18 BORN: May BATS & THROWS: Right HIGH SCHOOL: — FULL NAME: Jorge Gabriel Year Club AVG 2021—Angels (DSL) .217 DANIEL CORDERO AGE: 18 BORN: Apr. BATS & THROWS: Right HIGH SCHOOL: — FULL NAME: Daniel Enriqu Year Club W-L 2021—Angels (DSL) 4-1 RYAN COSTEIU	7.94 y 11, 200 Chirinos G 22 23, 200 te Corde ERA 2.61	03 in N s s Iriarte AB 60 1 03 in C 17	2 Mara Re R 110 Garac	0	2B 3 6 6 6 6 6 6 6 6 6 6 6 6 6 6 6 6 6 6	B HR 0 1	SIGNE IP 28.1 RESID ACQU COLLE SIGNE RBI 10 ACQU COLLE SIGNE IP RESID 31.0	D BY: I H 34 SES: Mail RED: SES: Call RED: SES: Ca	R 31 aracay, fisigned Cracas, fisigned Rusbel Rusbel Rusbel Rusbel	VZ as interior as	ernati (Ang IBB 0	onal freels) SO 28 Frank Te B BB	O HT.: 6 de ager SB C: 1 1 HT.: 6 de ager HT.: 6 de ager HT.: 6 de ager	28 -0 -0 -0 -1t, Aug -2 -2 -2 -1t, Ma -0 -0	8 WT.: WT.: 11, 2 WT.: 11, 2 WT.: 11, 2	2 : 170 2019 6 OB 7 .32 170 2020 BK 1	.283 C
FULL NAME: Sandi Charle Year Club W-L 2021—Angels (ACL) 1-4 JORGE CHIRINOS AGE: 18 BORN: May BATS & THROWS: Right HIGH SCHOOL: FULL NAME: Jorge Gabriel Year Club AVG 2021—Angels (DSL) .217 DANIEL CORDERO AGE: 18 BORN: Apr. BATS & THROWS: Right HIGH SCHOOL: FULL NAME: Jornel Enriqu Year Club W-L 2021—Angels (DSL) 4-1 RYAN COSTEIU AGE: 21 BORN: Nov BATS & THROWS: Right HIGH SCHOOL: BE LA Salle	7.94 Chirinos G 22 23, 200 ee Corde ERA 2.61 J 28, 20 HS (Cord	10 03 in N s Iriart AB 03 in Co	Mara ee R 110 Garac GS 0	0	2B 3 6 6 6 6 6 6 6 6 6 6 6 6 6 6 6 6 6 6	B HR 0 1	RESID ACQU COLLE RESID ACQU COLLE RII 10 RESID ACQU COLLE IP 31.0 RESID ACQU COLLE	D BY: I H 34 34 34 34 34 34 34 34 34	R 31 aracay, Signed oel Ch SF HE 0 aracas, 10 yton, 10 yton, iv. of aracay	VZ as interior as	ernati (Ang IBB 0 ernati ela ernati 2 2021	B BB BB SO 28 Frank To B BB BB 1 17	O HT.: 6 de ager SB C: 1 1 HT.: 6 de ager HT.: 6 de ager HT.: 6 de ager	28 -0 -0 -0 -1t, Aug -2 -2 -2 -1t, Ma -0 -0	8 WT.: WT.: 11, 2 WT.: 11, 2 WT.: 11, 2	2 : 170 2019 6 OB 7 .32 170 2020 BK 1	.283 C
FULL NAME: Sandi Charle Year Club W-L 2021—Angels (ACL) 1-4 JORGE CHIRINOS AGE: 18 BORN: May BATS & THROWS: Right HIGH SCHOOL: — FULL NAME: Jorge Gabriel Year Club AVG 2021—Angels (DSL) .217 DANIEL CORDERO AGE: 18 BORN: Apr. BATS & THROWS: Right HIGH SCHOOL: — FULL NAME: Daniel Enriqu Year Club W-L 2021—Angels (DSL) 4-1 RYAN COSTEIU AGE: 21 BORN: Nov BATS & THROWS: Right HIGH SCHOOL: De La Salle FULL NAME: Ryan Michael	7.94 y 11, 200 Chirinose G 22 2.23, 200 2.23, 200 HS (Corrected to Cortect to Cort	10 03 in N s Iriart AB 60 1 17 000 in N	Z Mara Mara R R 10 Garac GS 0 Walr CA)	H 13 CG CG CO 1	2 2B 3 6 6 6 C C C C C C C C C C C C C C C C	B HR 0 1	SIGNE IP 28.1 RESID ACQU COLLES RBI 10 RESID ACQU COLLESIGNE IP RESID ACQU COLLESIGNE IP COLLESIGNE IP RESID ACQU COLLESIGNE	D BY: I H 34 SES: Maa REED: 9 GE: — D BY: J SH 0 C D BY: J H 24 ES: Cla REED: 9 GE: Ur D BY: J GE: Ur D BY: Ur D BY: J GE: Ur D BY: U	R 31 31 31 31 31 31 31 31 31 31	VZ as interior as	ernati (Angus BB) (Ang	B BB BB S BB	HT.: 6 te ager HT.: 6 the ager HT.: 6 the ager HT.: 6 the ager HT.: 6 the ager	28 -0 ot, Aug ot, Aug ot, Ma Angels so 40 -0 er Dra	8 WT.: WT.: WT.: WT.: WT.: WP S WT.: WT.:	2 : 170	.283 C
FULL NAME: Sandi Charle Year Club W-L 2021—Angels (ACL) 1-4 JORGE CHIRINOS AGE: 18 BORN: May BATS & THROWS: Right HIGH SCHOOL: FULL NAME: Jorge Gabriel Year Club AVG 2021—Angels (DSL) .217 DANIEL CORDERO AGE: 18 BORN: Apr. BATS & THROWS: Right HIGH SCHOOL: FULL NAME: Jornel Enriqu Year Club W-L 2021—Angels (DSL) 4-1 RYAN COSTEIU AGE: 21 BORN: Nov BATS & THROWS: Right HIGH SCHOOL: BE LA Salle	7.94 Chirinos G 22 23, 200 ee Corde ERA 2.61 J 28, 20 HS (Cord	10 03 in N s Iriart AB 60 1 17 000 in N	Mara ee R 110 Garac GS 0	H 13 CG CG CO 1	2B 3 6 6 6 6 6 6 6 6 6 6 6 6 6 6 6 6 6 6	B HR 0 1	RESID ACQU COLLE RESID ACQU COLLE RII 10 RESID ACQU COLLE IP 31.0 RESID ACQU COLLE	D BY: I H 34 34 34 34 34 34 34 34 34	R 31 aracay, Signed oel Ch SF HE 0 aracas, 10 yton, 10 yton, iv. of aracay	VZ as interior as	ernati (Ang IBB 0 ernati ela ernati 2 2021	B BB BB S BB BB BB BB BB BB BB S BB BB B	HT.: 6	28 -0 -0 -0 -1t, Aug -2 -2 -2 -1t, Ma -0 -0	8 WT.: WT.: 11, 2 WT.: 11, 2 WT.: 11, 2	2 : 170 2019 6 OB 7 .32 170 2020 BK 1	.283 C C S BP E 29 3 3 RHP
FULL NAME: Sandi Charle Year Club W-L 2021—Angels (ACL) 1-4 JORGE CHIRINOS AGE: 18 BORN: May BATS & THROWS: Right HIGH SCHOOL: — FULL NAME: Jorge Gabriel Year Club AVG 2021—Angels (DSL) .217 DANIEL CORDERO AGE: 18 BORN: Apr. BATS & THROWS: Right HIGH SCHOOL: — FULL NAME: Joaniel Enriqu Year Club W-L 2021—Angels (DSL) 4-1 RYAN COSTEIU AGE: 21 BORN: Nov BATS & THROWS: Right HIGH SCHOOL: DE La Salle FULL NAME: Ryan Michael Year Club W-L Year Club W-L RYAN COSTEIU AGE: 21 BORN: Nov BATS & THROWS: Right HIGH SCHOOL: DE La Salle FULL NAME: Ryan Michael Year Club W-L	7.94 7.94 Chirinos Chirinos 22 23, 200 ERA 2.61 A. 28, 20 HS (Corr Costeiu ERA	10 03 in N s s Iriarti AB 60 1 03 in Ci 17 000 in N	2 Mara R R 10 Garac GS 0 Walr CA)	O cay, VZ H 13 as, VZ CG C C	28 3 6 6 6 6 6 6 6 6 6 6 6 6 6 6 6 6 6 6	B HR 0 1	SIGNE IP 28.1 RESID ACQU COLLE SIGNE RBI 10 RESID ACQU COLLE IP 31.0 RESID ACQU COLLE IP COLLE IP ACQU COLLE IP	D BY: I H 34 SES: MacRED:: GE: — D BY: J O D BY: J H 24 ESS: Clair GE: — L D BY: J O D BY: J H BY: J	R 31 31 31 31 31 31 31 31 31 31	VZ as interest of the second o	ira & I las ernati	B BB B	HT.: 6 se ager	28 -0 -0 tt, Aug -2 tt, Ma Angels SO 40 -0 er Dra	8 WT.: P SLC 1 .36 WT.: 11, 2 WP. 5	2:170 2019 6:08 7:170 2020 8K 1:200	BAAA



COLEMAN CROW RHP BORN: Dec. 30, 2000 in Concord, GA RESIDES: Concord, GA BATS & THROWS: Right ACQUIRED: 28th round of 2019 First-Year Player Draft HIGH SCHOOL: Pike County HS (Zebulon, GA) COLLEGE: -FULL NAME: Coleman McCade Crow SIGNED BY: Todd Hogan (Angels) ERA GF SHO SV ВВ IBB so WP BAA Year Club W-L CG н R ER HR HB BK 2019-DID NOT PLAY 2020-DID NOT PLAY - No Minor League Season 2021-Inland Empire 4-3 4.19 13 10 Λ Λ 0 0 62 1 68 39 29 n 62 273 MICHAEL CRUZ HT.: 5-11 **AGE: 26** BORN: Jan. 13, 1996 in Aguadilla, PR WT.: 210 RESIDES: Aguadilla, PR BATS: Left THROWS: Right ACQUIRED: Signed as minor league free agent, Apr. 4, 2019 HIGH SCHOOL: Puerto Rico Baseball Academy (Gurabo, PR) COLLEGE: Bethune-Cookman College (FL) FULL NAME: Michael Cruz SIGNED BY: N/A Year Club AB 2B 3B HR SH SF HBP ВВ IBB SO SB CS GDP SLG OBP 2016 - Cubs (AZL) 238 40 130 19 31 6 n 2 15 1 3 9 20 n 23 1 n 4 331 370 9 2017-South Bend .186 25 70 7 13 4 0 1 8 0 1 2 11 0 13 0 0 2 .286 .310 4 9 0 0 .565 .379 .282 35 124 20 35 8 28 6 14 18 2 Fugene 1 1 1 0 2018-South Bend .246 75 276 34 68 24 0 11 45 0 3 л 25 1 14 .453 .315 1 33 Myrtle Beach .128 12 39 3 5 1 n 1 3 n 1 1 1 n 9 n n .231 .167 2019-Inland Empire .296 23 81 8 24 6 0 3 14 0 2 1 6 0 18 1 1 .481 .344 1 Angels (AZL) .125 1 n n 1 n n n 125 300 2020-DID NOT PLAY No Minor League Season 2021-Rocket City .218 64 179 27 39 5 0 9 29 0 1 11 20 60 0 .397 .332 MINOR TOTALS .238 277 119 3 177 24 .417 .332 34 907 216 55 1 35 143 1 12 34 99 2 **DAVIS DANIEL** RHP For information, see 2022 Angels Players Section. **JACK DASHWOOD** LHP BORN: Nov. 17, 1997 in San Diego, CA RESIDES: Carlsbad, CA AGE: 23 HT.: 6-6 BATS & THROWS: Left ACQUIRED: 12th round of 2019 First-Year Player Draft HIGH SCHOOL: St. Augustine HS (San Diego, CA) COLLEGE: UC Santa Barbara (CA) FULL NAME: Jack Corey Dashwood SIGNED BY: Ben Diggins (Angels) W-L CG GF SHO SV HB IBB so W/P вк Year Club ERA IP н R ER HR BB BAA 2019-DID NOT PLAY DID NOT PLAY - No Minor League Season 2020-2021—Inland Empire 3-1 3.43 15 4 O 9 3 57.2 50 24 22 5 8 0 69 0 .227 0 Tri-City 3-1 5.01 5 1 0 1 0 0 23.1 35 16 13 3 2 6 0 18 1 0 .350 Salt Lake 1-2 8.03 6 5 O 0 24.2 43 25 22 7 O 6 0 21 1 0 .381 1 MINOR TOTALS 4.85 26 10 11 105.2 128 65 15 .296 **DEWIS DE JESUS** 0F BORN: Mar. 10, 2005 in San Francisco de Macoris, DR RESIDES: San Francisco de Macoris, DR HT.: 5-10 BATS & THROWS: Right ACQUIRED: Signed as international free agent, Jan. 22, 2022 HIGH SCHOOL: -COLLEGE: -FULL NAME: Dewis De Jesus SIGNED BY: Jochy Cabrera (Angels) ΔR R 2R 3B HR RBI SH SF HBP BB IBB SO SB CS GDP SLG OBP E Will make professional debut in 2022 RANDY DE JESUS INF BORN: Feb. 13, 2005 in Bonao, DR AGF: 17 RESIDES: Bonao, DR HT.: 6-4 WT.: 210 BATS & THROWS: Right ACQUIRED: Signed as international free agent, Jan. 15, 2022 HIGH SCHOOL: -COLLEGE: -FULL NAME: Randy Javier De Jesus SIGNED BY: Jochy Cabrera (Angels) H 2B 3B HR RBI SH SF HBP BB IBB SO SB CS GDP SLG OBP E AVG G Will make professional debut in 2022



ATS & THROWS: I IGH SCHOOL: —	RN: Ap Right	ril 17,	2002 i	n Nag	ua, DI	3				IRED:	Signe		e Mac intern	,			:: 6-2 gent		WT.: 12, 20		
ULL NAME: Manu	يوا Δاوړ	ander	Dela	Rosa								ingo	Garcia	(An	rels)						
ear Club	W-L	ERA		GS	CG	GF S	НО	sv	IP	Н.	R			HB		3 IE	вв	so	WP	ВК	ВА
021—Angels (DSL)	0-1	1.48		2	0	5	0	4	24.1	17	5		1 0	3			1	16	4		.20
Angels (ACL)	0-0	9.00) 1	0	0	0	0	0	1.0	0	1	1	1 0	0		2	0	2	0	0	.00
IINOR TOTALS	0-1	1.78	B 11	2	0	5	0	4	25.1	17	6		5 0	3	1	7	1	18	4	1	.19
RANCISCO	DEL	VAL	LE																		0
	RN: Au	g. 18,	1998 i	n Pon	ce, PR				RESID		,			01.0	Fi 1		:: 6-1		WT.:	185	
ATS & THROWS: I		o Doc	oball A	cador	ou /DD	1			COLLE			rour	nd of 2	016	-irst-	rear	Play	er Dra	π		
IGH SCHOOL: Pue					, .)									1-1						
JLL NAME: Franci	ISCO AIG		o Dei V			2B	3B	HR	RBI	SH D BA:	SF		driguez BB	: (An I BB	geis) SO	SB	cc	GDP	SLG	ОВР	
ear Club	.250	G	32	R 4	<u>н</u> 8	20	3B	0	3	<u>эп</u> 1	0	поР 1	1	0	6	<u>эв</u> 0	CS 0	0	.313	.294	_
016—Angels (AZL)	.206	31	102	12	21	2	1	2	15	0	2	0	10	0	20	2	0	0	.304	.272	
017—Angels (AZL) 018—Orem	.250	65	240	27	60	11	3	5	33	0	2	5	33	0	77	5	1	5	.383	.350	
)19—Burlington	.204	120	401	47	82	27	4	8	48	1	2	13	63		113	3	3	4	.352	.330	
020—	.204	120	401	٠,					Minor				05	Ü	113	,	,	7	.552	.550	
021—Tri-City	.217	94	327	41	71	15	1	11	46	0	4	7	45	0	102	3	2	2	.370	.321	
INOR TOTALS	.220	319	1102	131	242	57	9	26	145	2	10	26	152	0	318	13	6	11	.358	.326	; ;
RENT DEVE	AUX																				0
	RN: Ma	ay 4, 2	.000 in	New	Provid	ence	, Baha	amas	RESID	ES: Ne	ew Pr	ovid	ence, E	Baha	mas	нт	:: 6-2	2	WT.:	175	Ť
ATS & THROWS: I	Right								ACQU	IRED:	Signe	ed as	intern	atio	nal fr	ee a	gent	, July	2, 201	7	
IGH SCHOOL: —									COLLE	GE: -											
JLL NAME: Trent	Louror) Deve	aux						SIGNE	D BY:	Dom	ingo	Garcia	& A	lfred	o UII	oa (A	Angels	:)		
ar Club	AVG	G	AB	R	н	2B	3B	HR	RBI	SH		HBP		IBB	so	SB		GDP		ОВР	,
18—Angels (AZL)	.199	44	166	20	33	5	0	1	11	0	1	3	24	0	68	7	4	1	.247	.309)
19—Angels (AZL)	.247	52	215	38	53	15	4	6	23	0	1	4	24	0	76	14	6	1	.437	.332	
Orem	.172	8	29	4	5	1	0	1	2	0	0	0	2	0	15	1	0	0	.310	.226	,
020—					D	ID NO			Minor	Leagu	ie Sea	ison									
021—Angels (ACL)		22	67	11	20	1	2	0	8	0	2	0	7	0	16	2	0	1		.355	
INOR TOTALS	.233	126	477	73	111	22	6	8	44	0	4	7	57	0	175	24	10	3	.354	.321	. :
EDRO DIAZ																					0
	RN: Jar	າ. 9, 19	999 in	Santo	Domi	ngo, l	OR						ngo, D				.: 6-3		WT.: :		
	Right								ACQU	IRED:	Fron	n Tan	npa Ba	y in A	AAA F	Rule	5 Dr	aft, De	ec. 12,	2019	
ATS & THROWS:									COLLE	GE: -	-										
IGH SCHOOL: —													ntana								
GH SCHOOL: — JLL NAME: Pedro			AB	R	Н	2B	3B	HR	RBI	SH	_	HBP		IBB	so	SB	CS	GDP	SLG	OBP	
IGH SCHOOL: — JLL NAME: Pedro ear Club	AVG	G			22	4	0	2	12	0	2	3	7	0	19	1	3	0	.508	.427	
IGH SCHOOL: — JLL NAME: Pedro ear Club D16—Rays 1 (DSL)	.349	18	63	7											50	8	4	4	.304		,
IGH SCHOOL: — JLL NAME: Pedro ear Club 016—Rays 1 (DSL) 017—Rays (GCL)	.349 .177	18 48	63 158	18	28	5	0	5	14	1	0	10	. 7	0						.257	
IGH SCHOOL: — JLL NAME: Pedro ear Club D16— Rays 1 (DSL) D17— Rays (GCL) D18— Princeton	.349 .177 .252	18 48 45	63 158 151	18 21	28 38	9	2	5	18	0	3	3	11	0	54	5	5	3	.437	.310)
IGH SCHOOL: — JLL NAME: Pedro tar Club D16—Rays 1 (DSL) D17—Rays (GCL) D18—Princeton D19—Hudson Valle	.349 .177 .252	18 48	63 158	18	28 38 26	9 6	2 1	5 1	18 17	0	3 0	3 6)
IGH SCHOOL: — JLL NAME: Pedro Lar Club 116—Rays 1 (DSL) 117—Rays (GCL) 118—Princeton 119—Hudson Valle 120—	.349 .177 .252 ey .220	18 48 45 34	63 158 151 118	18 21 17	28 38 26	9 6 ND NC	2 1 OT PLA	5 1 IY - No	18 17 Minor	0 0 Leagu	3 0 ie Sed	3 6 ason	11 3	0	54 40	5 4	5 0	3 4	.437 .314	.310 .276	5
GH SCHOOL: — JLL NAME: Pedro ar Club 116—Rays 1 (DSL) 117—Rays (GCL) 118—Princeton 119—Hudson Valle 120— 121—Angels (ACL)	.349 .177 .252 ey .220	18 48 45 34	63 158 151 118	18 21 17	28 38 26 <i>D</i> 7	9 6 OID NO 3	2 1 OT PLA 1	5 1 1 <i>Y - No</i> 0	18 17 Minor 5	0 0 Leagu 0	3 0 1e Sed 0	3 6 ason 2	11 3	0 0	54 40 22	5 4 0	5 0 0	3 4 0	.437 .314	.310 .276) ;
GH SCHOOL: — JLL NAME: Pedro ar Club 16—Rays 1 (DSL) 17—Rays (GCL) 18—Princeton 19—Hudson Valle 20— 21—Angels (ACL) Tri-City	.349 .177 .252 ey .220 .146 .129	18 48 45 34 14 11	63 158 151 118 48 31	18 21 17 3 3	28 38 26 7 4	9 6 01D NO 3 0	2 1 OT PLA 1 0	5 1 NY - No 0 0	18 17 Minor 5 1	0 0 Leagu 0 0	3 0 1e Sed 0 0	3 6 ason 2 0	11 3 2 0	0 0 0	54 40 22 23	5 4 0 0	5 0 0	3 4 0 0	.437 .314 .250 .129	.310 .276 .212 .129) ;
GH SCHOOL: — JLL NAME: Pedro ar Club 16—Rays 1 (DSL) 17—Rays (GCL) 18—Princeton 19—Hudson Valle 20— 21—Angels (ACL) Tri-City	.349 .177 .252 ey .220	18 48 45 34	63 158 151 118	18 21 17	28 38 26 <i>D</i> 7	9 6 OID NO 3	2 1 OT PLA 1	5 1 1 <i>Y - No</i> 0	18 17 Minor 5	0 0 Leagu 0	3 0 1e Sed 0	3 6 ason 2	11 3	0 0 0	54 40 22	5 4 0	5 0 0	3 4 0 0	.437 .314	.310 .276) ;
IGH SCHOOL: — JUL NAME: Pedro ear Club 216—Rays 1 (DSL) 217—Rays (GCL) 218—Princeton 219—Hudson Valle 220— 221—Angels (ACL) Tri-City UNOR TOTALS	.349 .177 .252 ey .220 .146 .129 .220	18 48 45 34 14 11 170	63 158 151 118 48 31 569	18 21 17 3 3 69	28 38 26 7 4 125	9 6 01D NO 3 0 27	2 1 DT PLA 1 0 4	5 1 NY - No 0 0	18 17 Minor 5 1 67	0 0 Leagu 0 0 1	3 0 0 8 Sed 0 0 5	3 6 ason 2 0 24	11 3 2 0 30	0 0 0 0	54 40 22 23	5 4 0 0 18	5 0 0 0 12	3 4 0 0 11	.437 .314 .250 .129	.310 .276 .212 .129 .285)
VRAYAN DIA GE: 19 BO	.349 .177 .252 ey .220 .146 .129 .220	18 48 45 34 14 11 170	63 158 151 118 48 31 569	18 21 17 3 3 69	28 38 26 7 4 125	9 6 01D NO 3 0 27	2 1 DT PLA 1 0 4	5 1 NY - No 0 0	18 17 9 Minor 5 1 67	0 0 Leagu 0 0 1	3 0 0 0 0 5	3 6 ason 2 0 24 Espa	11 3 2 0 30 rta, VZ	0 0 0 0	54 40 22 23 208	5 4 0 0 18	5 0 0 12	3 4 0 0 11	.437 .314 .250 .129 .350	.310 .276 .212 .129 .285) ;
GH SCHOOL: — JILI NAME: Pedro ar Club 11G—Rays (DSL) 117—Rays (GCL) 118—Princeton 119—Hudson Valle 120— 121—Angels (ACL) Tri-City INOR TOTALS JRAYAN DIA 5E: 19 BO	.349 .177 .252 ey .220 .146 .129 .220	18 48 45 34 14 11 170	63 158 151 118 48 31 569	18 21 17 3 3 69	28 38 26 7 4 125	9 6 01D NO 3 0 27	2 1 DT PLA 1 0 4	5 1 NY - No 0 0	18 17 9 Minor 5 1 67	0 0 Leagu 0 0 1	3 0 0 0 0 5	3 6 ason 2 0 24 Espa	11 3 2 0 30	0 0 0 0	54 40 22 23 208	5 4 0 0 18	5 0 0 12	3 4 0 0 11	.437 .314 .250 .129 .350	.310 .276 .212 .129 .285)
GH SCHOOL: — JILL NAME: Pedro ar Club 16—Rays 1 (DSL) 17—Rays (GCL) 18—Princeton 19— Hudson Valle 20— 21—Angels (ACL) Tri-City INOR TOTALS IRAYAN DIA GE: 19 BO ATS & THROWS: I	.349 .177 .252 ey .220 .146 .129 .220	18 48 45 34 14 11 170	63 158 151 118 48 31 569	18 21 17 3 3 69	28 38 26 7 4 125	9 6 01D NO 3 0 27	2 1 DT PLA 1 0 4	5 1 NY - No 0 0	18 17 9 Minor 5 1 67	0 0 Leagu 0 0 1 ES: Nu	3 0 0 0 0 5 sueva	3 6 ason 2 0 24 Espa	11 3 2 0 30 rta, VZ	0 0 0 0	54 40 22 23 208	5 4 0 0 18	5 0 0 12	3 4 0 0 11	.437 .314 .250 .129 .350	.310 .276 .212 .129 .285) ; !)
IGH SCHOOL: — JUL NAME: Pedro ear Club 1016—Rays 1 (DSL) 1017—Rays (GCL) 1018—Princeton 1019—Hudson Valle 1020— 1021—Angels (ACL) Tri-City INOR TOTALS	.349 .177 .252 .2y .220 .146 .129 .220 .220 RN: Se	18 48 45 34 14 11 170 pt. 2, 2	63 158 151 118 48 31 569	18 21 17 3 3 69	28 38 26 7 4 125	9 6 01D NO 3 0 27	2 1 DT PLA 1 0 4	5 1 NY - No 0 0	18 17 Minor 5 1 67 RESID ACQU	0 0 0 0 1 ES: No IRED:	3 0 0 0 0 5 5 ueva	3 6 ason 2 0 24 Espai	11 3 2 0 30 rta, VZ	0 0 0 0 0	54 40 22 23 208	5 4 0 0 18 HT	5 0 0 12 :: 6-2 gent	3 4 0 0 11	.437 .314 .250 .129 .350 WT.: :	.310 .276 .212 .129 .285) ! ! H
IGH SCHOOL: — JIL NAME: Pedro ar Club 116—Rays 1 (DSL) 117—Rays (GCL) 118—Princeton 119—Hudson Valle 120— 211—Angels (ACL) Tri-City INOR TOTALS VRAYAN DIA SE: 19 BO ATS & THROWS: I IGH SCHOOL: —	.349 .177 .252 .2y .220 .146 .129 .220 .220 RN: Se	18 48 45 34 14 11 170 pt. 2, 2	63 158 151 118 48 31 569 2002 ir	18 21 17 3 3 69	28 38 26 7 4 125	9 6 0 D NO 3 0 27 del Tu	2 1 0T PLA 1 0 4 y, VZ	5 1 NY - No 0 0	18 17 Minor 5 1 67 RESID ACQU	0 0 0 0 1 ES: No IRED:	3 0 0 0 0 5 5 ueva	3 6 ason 2 0 24 Espai ed as	11 3 2 0 30 rta, VZ intern	0 0 0 0 0	54 40 22 23 208 nal fr	5 4 0 0 18 HT ee a	5 0 0 12 :: 6-2 gent	3 4 0 0 11 2 , July	.437 .314 .250 .129 .350 WT.::	.310 .276 .212 .129 .285) : : H





	ETZ	ot. 20, 1	OOE	Orlan	d Dar	ı II			DECID	ES: Or	land I	Dark I				HT. : 6	_	VA/T	: 220	
AGE: 26 BOF BATS & THROWS: R)t. 2U, 1	.995,	Ullall	u Pai	K, IL				IRED:				or laa						1
	-	uc (O-l-	d D.	- al - 11	١.						-				gue II	cc ag	ciit, st	ille Se	, 202	
HIGH SCHOOL: Sand	_	•		ark, IL	.)					GE: Jo		_		_						
FULL NAME: : Mattl		•								D BY:		•								
Year Club	W-L	ERA	G	GS	CG		SHO	SV	IP	<u>H</u>	R	ER	HR	НВ	BB	IBB	SO	WP	BK	BA
2016—Aberdeen	0-3	4.82	7	7	0	0	0	0	18.2	22	14	10	0	0	10	0	8	1	0	.30
2017—Delmarva	3-10	4.93	26	26	0	0	0	0	129.2	144	83	71	6	10	50	0	92	15	3	.28
2018—Delmarva	6-2	3.56	13	13	0	0	0	0	65.2	56	26	26	2	4	36	0	67	9	1	.23
Fredrick	1-6	7.98	11	9	0	0	0	0	38.1	40	41	34	6	9	39	0	27	9	1	.27
2019—Orioles (GCL)	0-0	0.00	2	0	0	0	0	0	2.0	1	0	0	0	1	3	0	2	0	0	.16
Fredrick	1-8	10.29	18	2	0	4	0	0	35.0	29	46	40	2	16	51	0	39	19	0	.22
2020—					I	DID N	OT PL	AY - 1	No Minor	Leagu	e Seas	son								
2021—Tri-City	1-1	1.08	4	0	0	1	0	0	8.1	5	2	1	0	0	3	0	13	2	0	.17
Rocket City	1-1	4.20	9	0	0	1	0	0	15.0	13	8	7	2	6	7	0	15	2	0	.23
MINOR TOTALS	13-31	5.44	90	57	0	6	0	0	312.2	310	220	189	18	46	199	0	263	57	5	.26
DAKOTA DON	OVA	N																		RHI
AGE: 24 BOF	RN: July	25, 19	97 in	St. Ge	eorge	, UT			RESID	ES: Eu	gene,	OR				HT. : 6	-6	WT.:	: 230	
BATS & THROWS: R	ight								ACOU	IRED:	16th	round	of 20)19 F	irst-Ye	ar Pla	ver Dr	aft		
HIGH SCHOOL: Pine	-	is (St. G	ieorg	e UT)						GE: C									,	
FULL NAME: Dakota										D BY:				0,	_	,,, o.u.				
fear Club	W-L	ERA	G			GE	SHO	cv/	IP	Н	R		HR	HB	BB	IBB	so	WP	вк	ВА
2019—	VV-L	ENA		u ₃	CG	GF			OT PLAY			EN	пп	пв	DD	IDD	30	VVP	DI	DA
2019— 2020—						א חור			Vo Minor	Loggi	o Coa	on								
	4.2	1.70	23	0	0	או טוכ 10	01 PL	A7 - 1	42.1	33	17	8	2	5	12	0	53	4	0	.21
1021—Inland Empire																				
Tri-City VINOR TOTALS	1-1 5-3	4.02 2.33	12 35	0 0	0	6 16	0	2 7	15.2 58.0	18 51	10 27	7 15	1	2 7	6 18	0 0	21 74	0 4	0	.27
VIINOR TOTALS	5-3	2.33	33	U	U	10	U	′	36.0	51	21	15	3	′	10	U	/4	4	U	.22
ANGEL DUAR	TE																			2115
THALL DOAK	<u> 116 - </u>																			RHE
		. 28. 200	02 in S	an Fra	ncisc	o de	Maco	ris. D	R RESID	ES: Sa	n Fran	cisco o	le Ma	coris.	DR	HT. : 5	-11	WT.:	: 185	KHI
AGE: 20 BOF	RN: Jan	. 28, 200	02 in S	an Fra	ncisc	o de	Maco	ris, D	R RESID					,					: 185	KHI
AGE: 20 BOF BATS & THROWS: R	RN: Jan	. 28, 200)2 in S	an Fra	ncisc	o de	Maco	ris, D	ACQU	IRED:	Signe			,					: 185	KHI
AGE: 20 BOF BATS & THROWS: R HIGH SCHOOL: —	RN: Jan ight	,				o de	Maco	ris, D	COLLE	IRED: GE: –	Signe	d as ir	ntern	ation	al free	e agen	t, July	22, 2	: 185	KHI
AGE: 20 BOF BATS & THROWS: R HIGH SCHOOL: — FULL NAME: Angel	RN: Jan ight Arisme	endy Du	arte /	Alvare	z			ŕ	ACQU COLLE SIGNE	IRED: GE: – D BY:	Signe - Domi	d as ir ngo G	nterna arcia	ation	al free	e agen abrera	t, July (Ange	22, 2 els)	: 185 019	
AGE: 20 BOF BATS & THROWS: R HIGH SCHOOL: — FULL NAME: Angel Year Club	RN: Jan ight Arisme W-L	endy Du ERA	arte /	Alvare GS	z CG	GF	SHO	sv	ACQU COLLE SIGNE IP	IRED: GE: – D BY: H	Signe - Domi R	d as ir ngo G ER	nterna arcia HR	ation & Joo	al free chy Ca BB	e agen abrera IBB	t, July (Ange SO	22, 2 els) WP	: 185 019 BK	BA
AGE: 20 BOF BATS & THROWS: R HIGH SCHOOL: — FULL NAME: Angel Year Club 2019—Angels (DSL)	RN: Jan ight Arisme	endy Du	arte /	Alvare	z CG 0	GF 3	SHO 0	SV	COLLE SIGNE IP 16.1	IRED: GE: – D BY: H 9	Signe - Domi R 3	d as ir ngo G ER 2	nterna arcia	ation	al free	e agen abrera	t, July (Ange	22, 2 els)	: 185 019	BA
AGE: 20 BOF BATS & THROWS: R HIGH SCHOOL: — FULL NAME: Angel Year Club 2019—Angels (DSL) 2020—	RN: Jan ight Arisme W-L	endy Du ERA	arte /	Alvare GS	z CG 0	GF 3	SHO 0 OT PL	SV 0 AY - 1	ACQU COLLE SIGNE IP 16.1	IRED: GE: — ED BY: H 9	Signe - Domi R 3	d as ir ngo G ER 2	nterna arcia HR	ation & Joo	al free chy Ca BB	e agen abrera IBB	t, July (Ange SO	22, 2 els) WP	: 185 019 BK	BA
AGE: 20 BOF BATS & THROWS: R HIGH SCHOOL: — FULL NAME: Angel fear Club 2019—Angels (DSL) 2020—	RN: Jan ight Arisme W-L	endy Du ERA	arte /	Alvare GS	z CG 0	GF 3	SHO 0 OT PL	SV 0 AY - 1	COLLE SIGNE IP 16.1	IRED: GE: — ED BY: H 9	Signe - Domi R 3	d as ir ngo G ER 2	nterna arcia HR	ation & Joo	al free chy Ca BB	e agen abrera IBB	t, July (Ange SO	22, 2 els) WP	: 185 019 BK	ВА
AGE: 20 BOF SATS & THROWS: R HIGH SCHOOL: — FULL NAME: Angel (ear Club 2020— 2021—	R N: Jan ight Arisme <u>W-L</u> 3-0	endy Du ERA 1.65	arte /	Alvare GS	z CG 0	GF 3	SHO 0 OT PL	SV 0 AY - 1	ACQU COLLE SIGNE IP 16.1	IRED: GE: — ED BY: H 9	Signe - Domi R 3	d as ir ngo G ER 2	nterna arcia HR	ation & Joo	al free chy Ca BB	e agen abrera IBB	t, July (Ange SO	22, 2 els) WP	: 185 019 BK 0	BA .16
AGE: 20 BOF BATS & THROWS: R HIGH SCHOOL: — FULL NAME: Angel . (ear Club 2019 — Angels (DSL) 2020 — 2021 —	RN: Jan ight Arisme W-L 3-0	endy Du ERA 1.65	arte / G 6	Alvare GS 0	CG 0	GF 3 DID N	SHO 0 OT PL	SV 0 AY - 1	ACQU COLLE SIGNE IP 16.1 No Minor NOT PLAY	IIRED: EGE: — ED BY: H 9 Leagu	Signe Domi R 3 see Seas	d as ir ngo G ER 2 son	nterna arcia HR	ation & Joo	al free chy Ca BB 7	e agen abrera IBB 0	(Ange SO 16	22, 2 els) <u>WP</u> 7	: 185 019 BK 0	BA .16
AGE: 20 BOF BATS & THROWS: R HIGH SCHOOL: — FULL NAME: Angel : (ear Club 2019—Angels (DSL) 2020— 2021— BRANDON DI AGE: 23 BOF	RN: Jan ight Arisme W-L 3-0 JFAU	endy Du ERA 1.65	arte / G 6	Alvare GS 0	CG 0	GF 3 DID N	SHO 0 OT PL	SV 0 AY - 1	ACQU COLLE SIGNE IP 16.1 No Minor NOT PLAY	IRED: EGE: — ED BY: H 9 Leagu	Domi R 3 se Seas	d as inngo GER 2 son	arcia HR 0	& Joe HB 0	al free chy Ca BB 7	abrera IBB 0	(Ange SO 16	v 22, 2 els) WP 7	: 185 019 BK 0	<u>ва</u> .16
AGE: 20 BOF BATS & THROWS: R HIGH SCHOOL: — FULL NAME: Angel. Year Club 2019— Angels (DSL) 2020— 2021— BRANDON DI AGE: 23 BOF BATS & THROWS: R	RN: Jan ight Arisme W-L 3-0 JFAU RN: Octight	endy Du ERA 1.65	earte / G 6	Alvare GS 0	CG 0 L	GF 3 DID N	SHO 0 OT PL	SV 0 AY - 1	ACQU COLLE SIGNE IP 16.1 NO Minor NOT PLAY	IRED: GE: — D BY: H 9 Leagu CES: Hu	Domi R 3 se Seas	ngo G ER 2 son	arcia HR 0	& Joe HB 0	al free chy Ca BB 7	abrera IBB 0	(Ange SO 16	v 22, 2 els) WP 7	: 185 019 BK 0	BA .16
AGE: 20 BOF BATS & THROWS: R HIGH SCHOOL: — FULL MAME: Angel. Year Club 2020— 2021— BRANDON DU AGE: 23 BOF BATS & THROWS: R HIGH SCHOOL: Win	RN: Jan ight Arisme W-L 3-0 JFAU RN: Oct ight dham	endy Du ERA 1.65 LT 1.19, 19	G 6 6 998 in	Alvare GS 0	CG 0 L	GF 3 DID N	SHO 0 OT PL	SV 0 AY - 1	ACQU COLLE SIGNE IP 16.1 No Minor NOT PLAY	IRED: GE: — D BY: H 9 Leagu / ES: Hu IRED: GES: N	Domi R 3 se Seas udson, 16th orthe	ngo G ER 2 son , NH round	of 20	& Joo HB 0	al free chy Ca BB 7	abrera IBB 0	(Ange SO 16	v 22, 2 els) WP 7	: 185 019 BK 0	BA .16
AGE: 20 BOF BATS & THROWS: R HIGH SCHOOL: — Free Club 2019—Angels (DSL) 2020— 2021— BRANDON DI	RN: Jan ight Arisme W-L 3-0 JFAU RN: Oct ight dham	endy Du ERA 1.65 LT 1.19, 19	G 6 6 998 in	Alvare GS 0	CG 0 L	GF 3 DID N	SHO 0 OT PL	SV 0 AY - 1	ACQU COLLE SIGNE IP 16.1 No Minor NOT PLAY	IRED: GE: — D BY: H 9 Leagu CES: Hu	Domi R 3 se Seas udson, 16th orthe	ngo G ER 2 son , NH round	of 20	& Joo HB 0	al free chy Ca BB 7	abrera IBB 0	(Ange SO 16	v 22, 2 els) WP 7	: 185 019 BK 0	BA .16
AGE: 20 BOF BATS & THROWS: R HIGH SCHOOL: — FULL NAME: Angel .: fear Club 2019 — Angels (DSL) 2020 — BRANDON DU AGE: 23 BOF BATS & THROWS: R HIGH SCHOOL: Win FULL NAME: Brando	RN: Jan ight Arisme W-L 3-0 JFAU RN: Oct ight dham	endy Du ERA 1.65 LT 1.19, 19	G 6 6 998 in	Alvare GS 0	CG 0 L	GF 3 OID N	SHO 0 OT PL	SV 0 AY - 1	ACQU COLLE SIGNE IP 16.1 No Minor NOT PLAY	IRED: GE: — D BY: H 9 Leagu / ES: Hu IRED: GES: N	Domi R 3 se Seas udson, 16th orthe	ngo G ER 2 son , NH round	of 20	& Joo HB 0	al free chy Ca BB 7	abrera IBB 0	(Ange SO 16	v 22, 2 els) WP 7	: 185 019 BK 0	BA. .16
AGE: 20 BOF BATS & THROWS: R HIGH SCHOOL: — FULL NAME: Angel . fear Cub 2019—Angels (DSL) 2020— 2021— BRANDON DI AGE: 23 BOF BATS & THROWS: R HIGH SCHOOL: Win FULL NAME: Brando fear Club	RN: Jan ight Arisme W-L 3-0 JFAU RN: Oct ight dham on Dav W-L	endy Du ERA 1.65 LT t. 19, 19	6 998 in	Alvare GS 0 Lowe	cg 0 0 ell, Ni	GF 3 OID N	SHO 0 OT PL	SV 0 AY - I DID I	ACQU COLLE SIGNE IP 16.1 NO Minor NOT PLAY RESID ACQU COLLE SIGNE	ES: HUIRED:	Domi R 3 se Seas udson, 16th orthe	ngo G ER 2 son , NH round asterr	of 20	& Joo HB 0 021 F versiting (An	al free chy Ca BB 7 7 irst-Ye y gels)	abrera IBB 0 HT.: 6- ear Pla	(Ange SO 16	v 22, 2 els) WP 7 WT.:	: 185 019 BK 0	BA16
AGE: 20 BOF BATS & THROWS: R HIGH SCHOOL: — FULL NAME: Angel . fear Cub 2019—Angels (DSL) 2020— 2021— BRANDON DI AGE: 23 BOF BATS & THROWS: R HIGH SCHOOL: Win FULL NAME: Brando fear Club	RN: Jan ight Arisme W-L 3-0 JFAU RN: Oct ight dham on Dav W-L	endy Du ERA 1.65 LT t. 19, 19 High Sc id Dufa ERA	998 in hool	Alvare GS 0 Lowe (Wind	CG 0 0 0 0 0 0 0 0 0 0 0 0 0 0 0 0 0 0 0	GF 3 DID N H , NH) GF 6 1	SHO 0 O O O O O O O O O O O O O O O O O O	SV 0 AY - I DID I	ACQU COLLE SIGNE IP 16.1 NO Minor NOT PLAY RESID ACQU COLLE SIGNE IP	ES: HUIRED:	Domi R 3 se Seas udson, 16th orthe Drew R	ngo G ER 2 son , NH round asterr Domi ER 6 3	of 20 Univ	& Joo B Joo 0 0 0 0 0 0 0 0 0 0 0 0 0 0 0 0 0 0 0	al free chy Ca BB 7 7 irst-Ye y gels) BB	e agen abrera IBB 0 HT.: 6- ear Pla IBB 0 0	(Ange so 16	v 22, 2 els) WP 7 WT.:	: 185 019 BK 0 : 200	BA16
AGE: 20 BOF BATS & THROWS: R HIGH SCHOOL: — FULL NAME: Angel . Fear Club 2019 — Angels (DSL) 2020 — BRANDON DU AGE: 23 BOF BATS & THROWS: R HIGH SCHOOL: Win FULL NAME: Brando fear Club 2021 — Inland Empire Tri-City	RN: Jan ight Arisme W-L 3-0 JFAU RN: Oct ight dham on Dav W-L 0-0	endy Du ERA 1.65 LT t. 19, 19 High Sc id Dufa ERA 3.52	998 in hool lult	Alvare GS 0 Lowe (Wind	CG 0	GF 3 DID N H , NH)	SHO 0 OT PL SHO 0	SV 0 AY - I DID I	RESID ACQUE SIGNE IP 15.1	GES: HUBS: H	Domi R 3 se Seas udson, 16th orthe Drew R 9	ngo G ER 2 son , NH round asterr Domi ER 6	of 20 University of 20	& Joo HB 0 0 021 F versit: z (An, HB 0	al free chy Ca BB 7 7 irst-Ye y gels) BB 9	e agen abrera IBB 0 HT.: 6- ear Pla IBB 0	(Ange so 16	v 22, 2 els) WP 7 WT.: raft WP 2	: 185 019	BA .16
AGE: 20 BOF BATS & THROWS: R HIGH SCHOOL: — FULL NAME: Angel . (Page Club 2019—Angels (DSL) 2020— 2021— BRANDON DI AGE: 23 BOS: R HIGH SCHOOL: Win FULL NAME: Brando (Page Club 2021—Inland Empire Tri-City	RN: Jan ight Arismee W-L 3-0 JFAU RN: Oct ight dham on Dav W-L 0-0 0-1	Endy Du ERA 1.65 L. 19, 19 High Sc id Dufa ERA 3.52 13.50 4.67	998 in hool (ult G 9 2	Alvare GS 0 Lowe (Wind GS 0 0	CG 0 0 0 0 0 0 0 0 0 0 0 0 0 0 0 0 0 0 0	GF 3 DID N H , NH) GF 6 1	SHO 0 O O O O O O O O O O O O O O O O O O	\$V 0 AY - 1 DID 1	ACQU COLLE SIGNE IP 16.1 No Minor NOT PLAY RESID ACQU COLLE SIGNE IP 15.1 2.0	GES: Hulling BY: League ES: Hulling BY: ES: Hulling BY: ES: N ED BY: H 12 3	Domi R 3 se Seas udson, 16th orthe Drew R 9 3	ngo G ER 2 son , NH round asterr Domi ER 6 3	of 20 University of 4 University of 2 University of 2 University of 2 University of 4 Universi	& Joo B Joo 0 0 0 0 0 0 0 0 0 0 0 0 0 0 0 0 0 0 0	al free chy Ca BB 7 irst-Ye y gels) BB 9 1	e agen abrera IBB 0 HT.: 6- ear Pla IBB 0 0	(Ange so 16	22, 2 els) WP 7 WT.: raft WP 2 1	: 185 019	BA .21 .33 .22
AGE: 20 BOF BATS & THROWS: R HIGH SCHOOL: — FULL NAME: Angel: (ear Club 2029— Angels (DSL) 2020— 2021— BRANDON DI AGE: 23 BOF BATS & THROWS: R HIGH SCHOOL: Win FULL NAME: Brande fear Club 2021—Inland Empire Tri-City WINOR TOTALS ALEJANDRO	Arisme W-L 3-0 JFAU RN: Oct ight dham v W-L 0-0 0-1 0-1	Endy Du ERA 1.65 L. 19, 19 High Sc id Dufa ERA 3.52 13.50 4.67	998 in hool (Alvaree GS 0 Lowe (Wind	CG 0 0 0 0 0 0 0 0 0 0 0 0 0 0 0 0 0 0 0	GF 3 DID N H , NH) GF 6 1 7	\$HO 0 0 0 0 0 0 0 0 0 0 0 0 0 0 0 0 0 0 0	\$V 0 AY - 1 DID 1	RESID ACQUE SIGNE IP RESID ACQUE SIGNE IP 15.1 17.1	GES: Hulling BY: League ES: Hulling BY: ES: Hulling BY: ES: N ED BY: H 12 3	Signe Domi R 3 3 see Seas Idson, 16th orthe Drew R 9 3 12	d as in ngo G ER 2 Soon NH round asterr Domi ER 6 3 9	of 20 University of 20 States o	& Joo B Joo 0 0 0 0 0 0 0 0 0 0 0 0 0 0 0 0 0 0 0	al free chy Ca BB 7 representations of the second of t	e agen abrera IBB 0 HT.: 6- ear Pla IBB 0 0	(Ange SO 16 16 SO 20 4 24	wp. 22, 2 wp. 7 WT.: wp. 2 1 3	: 185 019	BAA16 RHI BAA21
AGE: 20 BOF BATS & THROWS: R HIGH SCHOOL: — FULL NAME: Angel: (ear Club 2029— Angels (DSL) 2020— 2021— BRANDON DI AGE: 23 BOF BATS & THROWS: R HIGH SCHOOL: Win FULL NAME: Brande fear Club 2021—Inland Empire Tri-City WINOR TOTALS ALEJANDRO	Arismee W-L 3-0 JFAU RN: Oct ight dham on Dav W-L 0-1 0-1 DUR	Endy Du ERA 1.65 L. 19, 19 High Sc id Dufa 3.52 13.50 4.67	998 in hool (Alvaree GS 0 Lowe (Wind	CG 0 0 0 0 0 0 0 0 0 0 0 0 0 0 0 0 0 0 0	GF 3 DID N H , NH) GF 6 1 7	\$HO 0 0 0 0 0 0 0 0 0 0 0 0 0 0 0 0 0 0 0	\$V 0 AY - 1 DID 1	RESID ACQU COLLE SIGNE IP 16.1 RO MINOR NOT PLAY RESID ACQU COLLE SIGNE IP 15.1 2.0 17.1	ES: Huller EGE: – 9 Leagur ES: Huller EGE: N 12 3 15	Signe Domi R 3 se Seas udson, 16th orthe Drew R 9 3 12	d as in ngo G FR 2 2 Soon NH round asterr Domi FR 6 3 9	of 20 Univ. ngue. HR 2 1 3	& Joo HB 0 021 F versit: z (An HB 0 0	al free chy Ca BB 7 7 risst-Ye y gels) BB 9 1 10	HT.: 6	(Ange so 16	v 22, 2 22, 2 wp 7 7 7 WT.:	: 185 019 BK 0 : 200 BK 0 0 0	BA .21 .33 .22
AGE: 20 BOF BATS & THROWS: R HIGH SCHOOL: — FULL NAME: Angel. Fear Club 2019—Angels (DSL) 2020— BRANDON DU AGE: 23 BOF BATS & THROWS: R HIGH SCHOOL: Win FULL NAME: Brando Fear Club 2021—Inland Empire Tri-City MINOR TOTALS ALEJANDRO AGE: 19 BOF BATS & THROWS: R	Arismee W-L 3-0 JFAU RN: Oct ight dham on Dav W-L 0-1 0-1 DUR	Endy Du ERA 1.65 L. 19, 19 High Sc id Dufa 3.52 13.50 4.67	998 in hool (Alvaree GS 0 Lowe (Wind	CG 0 0 0 0 0 0 0 0 0 0 0 0 0 0 0 0 0 0 0	GF 3 DID N H , NH) GF 6 1 7	\$HO 0 0 0 0 0 0 0 0 0 0 0 0 0 0 0 0 0 0 0	\$V 0 AY - 1 DID 1	RESID ACQUE TO THE TENT OF T	ES: Huller Best Best Best Best Best Best Best Best	Signe Domi R 3 se Seas udson, 16th orthe Drew R 9 3 12	d as in ngo G FR 2 2 Soon NH round asterr Domi FR 6 3 9	of 20 Univ. ngue. HR 2 1 3	& Joo HB 0 021 F versit: z (An HB 0 0	al free chy Ca BB 7 7 risst-Ye y gels) BB 9 1 10	HT.: 6	(Ange so 16	v 22, 2 22, 2 wp 7 7 7 WT.:	: 185 019 BK 0 : 200 BK 0 0 0	BA .21 .33 .22
AGE: 20 BOF BATS & THROWS: R HIGH SCHOOL: — FULL NAME: Angel Gear Club 2019—Angels (DSL) 2021— BRANDON DI AGE: 23 BOF BATS & THROWS: R HIGH SCHOOL: Win FULL NAME: Brandd Gear Club 2021—Inland Empire Tri-City MINOR TOTALS ALEJANDRO AGE: 19 BOF BATS & THROWS: R HIGH SCHOOL: —	N: Jan ight Arisme W-L 3-0 JFAU RN: Oct ight dham on Dav W-L 0-0 0-1 0-1 CH RN: Apr ight	ERA 1.65 1.65 1.19, 15 1.19, 15 1.19, 15 1.19, 16 1.19, 16 1.19, 16 1.19, 16 1.19, 16 1.19, 16 1.19, 16	998 in hool ult G 9 2 11	Alvaree GS 0 Lowe (Wind GS 0 0 Barqu	CG 0 L	GF 3 DID N H , NH) GF 6 1 7	\$HO 0 0 0 0 0 0 0 0 0 0 0 0 0 0 0 0 0 0 0	\$V 0 AY - 1 DID 1	RESID ACQUE SIGNE IP 16.1 No Minor PLAN COLLE SIGNE IP 15.1 2.0 17.1 RESID ACQUE COLLE COL	ES: Huller Herein Herei	Signe Domi R 3 are Seas John Sea	d as ir ngo G ER 2 son , NH round asterm Bomi ER 6 3 9	of 20 University of 3 Universi	& Joo HB 0 0221 F versitiz (An HB 0 0 0	al free BB 7 7 representation of the second of the seco	HT.: 6- BB O HT.: 6- BB O HT.: 5- BB O HT.: 5- BB HT.: 5-	(Ange so 16 16 16 16 16 16 16 16 16 16 16 16 16	wr.: v 22, 2 22, 2 w 2	: 185 019 BK 0 : 200 BK 0 0 0	BA .21 .33 .22
AGE: 20 BOF BATS & THROWS: R HIGH SCHOOL: — FULL NAME: Angel . Gear Club 2019—Angels (DSL) 2021— BRANDON DI AGE: 23 BOF BATS & THROWS: R HIGH SCHOOL: WINDON FINE TOTALS ALEJANDRO AGE: 19 BOF BATS & THROWS: R HIGH SCHOOL: — FULL NAME: BHROWS BHROWS BATS & THROWS: R HIGH SCHOOL: — FULL NAME: BHROWS: R HIGH SCHOOL: — FULL NAME: Alejan	XN: Jan ight Arisme W-L 3-0 JFAU JFAU 0-0 0-1 0-1 DUR DUR DUR ddram d	1.65 LT 1.65 LT 1.9, 15 1.19, 1	998 in hool ult G 9 2 11	Lowe (Wind GS 0 0 0 Barqu	CG 0 l	GF 3 Political No. 10 N	SHO	SV 0 0 AY - I DID I 1 1 1 1 1 1 1 1 1	ACQU COLLE SIGNR IP 16.1 16.1 16.1 NO MINOT PLAY RESID ACQU COLLE SIGNR IP 15.1 2.0 17.1 RESID RESID COLLE SIGNR IP COLLE SIGNR IP IP IS.1 IS.1 IS.1 IS.1 IS.1 IS.1 IS.1 IS.1	ES: Hu Parage ES: Hu RES: Hu RES: Hu RES: Hu RES: Hu RES: Hu RES: Ba RES: B	Signe Domi R 3 see Sees Judson, 16th orthe Drew R 9 3 12 Jurquisi Signe Market	d as ir ngo G ER 2 son , NH round asterr Domi ER 6 3 9	of 20 University 1 3	& Joo HB 0 0 021 F versit: z (An HB 0 0 0	al free thy Ca BB 7 ref ref gels) BB 9 1 10	HT.: 6 o o o o o o o o o o o o o o o o o o	(Ange so 16 16 16 16 16 16 16 16 16 16 16 16 16	wr.: wp wr.: wp wr.: a wr.:	: 185 019 BK 0 : 200 BK 0 0 0 0	BAA .166 RHI .333 .22
AGE: 20 BOF BATS & THROWS: R HIGH SCHOOL: — FULL NAME: Angel Fear Club 2019— Angels (DSL) 2021— BRANDON DU AGE: 23 BOF BATS & THROWS: R HIGH SCHOOL: Win FULL NAME: Brando Fear Club 2021—Inland Empire Tri-City WINOR TOTALS ALEJANDRO AGE: 19 BOF	N: Jan ight Arisme W-L 3-0 JFAU RN: Oct ight dham on Dav W-L 0-0 0-1 0-1 CH RN: Apr ight	ERA 1.65 1.65 1.19, 15 1.19, 15 1.19, 15 1.19, 16 1.19, 16 1.19, 16 1.19, 16 1.19, 16 1.19, 16 1.19, 16	998 in hool ult G 9 2 11	Alvaree GS 0 Lowe (Wind GS 0 0 Barqu	CG 0 L	GF 3 Political No. 10 N	\$HO 0 0 0 0 0 0 0 0 0 0 0 0 0 0 0 0 0 0 0	\$V 0 AY - 1 DID 1	RESID ACQUE SIGNE IP 16.1 No Minor PLAN COLLE SIGNE IP 15.1 2.0 17.1 RESID ACQUE COLLE COL	ES: Huller Herein Herei	Signe Domi R 3 are Seas John Sea	d as ir ngo G ER 2 son , NH round asterm Bomi ER 6 3 9	of 20 University of 3 Universi	& Joo HB 0 0221 F versitiz (An HB 0 0 0	al free BB 7 7 representation of the second of the seco	HT.: 6- BB O HT.: 6- BB O HT.: 5- BB O HT.: 5- BB HT.: 5-	(Ange so 16 16 16 16 16 16 16 16 16 16 16 16 16	wr.: v 22, 2 22, 2 w 2	: 185 019 BK 0 : 200 BK 0 0 0	BA .21 .33 .22



			$^{\prime\prime\prime\prime\prime\prime}$		α_{IIII}														
EMMANIIEI DIIDA	NI .																		2HF
<u>EMMANUEL DURA</u>																			ίПΙ
AGE: 20 BORN: Oct.	9, 2000	in Zu	lia, ∖	/Z				RESID		,					HT.: 6		WT.:		
BATS & THROWS: Right										-	ed as	ntern	ation	al free	e agen	t, July	6, 20	L7	
HIGH SCHOOL: —								COLLI											
FULL NAME: Emmanuel Ale															danet				
					_	SHO	SV	IP	Н	R		HR	НВ	BB	IBB	SO	WP	BK	BA
		14	9	0	0	0	0	38.1	25	37		3	8	33	0	42	21	0	.18
	6.81 1	12	2	0	1	0	0	37.0	34	33		1	3	43	0	40	16	0	.25
2020— 2021—Angels (ACL) 3-3	4.75 1	18	1	0	וט וענ 5	0 O	0	o Minoi 36.0	Leugi 29	ie sec 27	<i>15011</i> 19	1	4	18	1	48	12	0	.20
			12	0	6	0	0	111.1	88	97	75	5	15	94	1	130	49	0	.21
WINOR TOTALS 4 10	0.00			٠	٠	٠	٠		00	٠,	,,	•		J-1	-	130	73	٠	
MYLES EMMERSO	N																		IN
AGE: 23 BORN: May		2 in S	an D)iego	СД			RESID	FS · S	nring	Valley	, CA			HT.: 5	.11	WT.:	185	
BATS & THROWS: Right	13, 1330	0 111 3	un D	icgo,	Crt					-			امحما		e ager				
HIGH SCHOOL: El Capitan H	c (can D)iogo	CVI							-			-		Luis (J21	
FULL NAME: Myles Owen E			CA)					SIGNI						y, Saii	Luis	onisho			
ear Club AVG	G A		R	н	2B	3B	HR	RBI			-		BB S		SB CS	: GDE	SLG	ОВ	D
			11	18	5	0	1	8	0	0	3	15		23	0 2				
					-	-	_	-	-	-	-				-				-
VIXON ENCARNAC	ION																	F	RH
AGE: 17 BORN: Dec.	30 200	4 in S	anto	Don	ningo	DR		RESID	FS: Sa	nto [Omin	gn DF	₹		HT.: 6	.2	WT.:	180	
BATS & THROWS: Right	_0, _00	3		. 2011	60	,									e agen				
HIGH SCHOOL: —								COLLI		-	cu us		acioni	ui ii c	ugen	c, saii.	15, 2	,	
FULL NAME: Nixon Manuel	Encarna	cion						SIGNI			oll Ca	hrora	(Ango	ole)					
			GS	CG	GF '	ЭНО	sv	IP	. Н Н	R		HR		BB	IBB	so	WP	вк	BA
								onal de											
																			١u
MASON ERLA																			<u>(H</u>
MASON ERLA AGE: 24 BORN: Aug.	19, 199	7 in B	Bay C	itv. N	41			RESID	ES: Fa	st La	nsing.	MI			HT.: 6	-4	WT.:		RHI
AGE: 24 BORN: Aug.	19, 199	7 in B	Bay C	ity, N	11			RESID					021 F		HT.: 6		WT.:		<u>(H</u>
AGE: 24 BORN: Aug. BATS & THROWS: Right				City, N	11			ACQL	IRED:	17th	h roun	d of 2		irst-Ye	HT.: 6				<u>(H</u>
AGE: 24 BORN: Aug. BATS & THROWS: Right HIGH SCHOOL: Cass City HS	(Cass Ci			City, M	11			ACQL COLLI	IRED: GE: N	17tl Iichig	h roun gan Sta	d of 2 ate Un	iversi	irst-Ye					<u>(H</u>
AGE: 24 BORN: Aug. BATS & THROWS: Right HIGH SCHOOL: Cass City HS FULL NAME: Mason Andrew	(Cass Ci v Erla	ity, M	II)			 SHO	sv	ACQL	IRED: GE: N	17tl Iichig	h roun gan Sta v Dom	d of 2 ate Un	iversi	irst-Ye		yer D			
AGE: 24 BORN: Aug. BATS & THROWS: Right HIGH SCHOOL: Cass City HS FULL NAME: Mason Andrew Year Club W-L	(Cass Ci v Erla ERA	ity, M	II)			SHO 0	SV 0	ACQU COLLI SIGNI	IRED: GE: N D BY:	17tl Iichig Drev	h roun gan Sta v Dom ER	d of 2 ate Un ingue	iversi z (An	irst-Ye ity gels)	ear Pla		raft	215	BA .12
AGE: 24 BORN: Aug. BATS & THROWS: Right HIGH SCHOOL: Cass City HS FULL NAME: Mason Andrew Year Club W-L 2021—Angels (ACL) 1-0	(Cass Ci v Erla ERA 0.00	ity, M	II) GS	cg	GF S	_	_	ACQU COLLI SIGNI IP	IRED: GE: N D BY: H	17tl Iichig Drev R	h roun gan Sta v Dom <u>ER</u> 0	d of 2 ate Un ingue HR	iversi z (Anę HB	irst-Yeity gels) BB	ear Pla	so	raft WP	215 BK	BA .12
AGE: 24 BORN: Aug. BATS & THROWS: Right HIGH SCHOOL: Cass City HS FULL NAME: Mason Andrew fear Club W-L 1021—Angels (ACL) 1-0 Tri-City 0-1	(Cass Ci v Erla ERA 0.00 3.86	ity, M	II) GS 1	CG	GF :	0	0	COLLI SIGNI IP 5.0	IRED: GE: N D BY: H	17th Ilichig Drev R 0	h roungan Sta v Dom ER 0	d of 2 ate Un ingue HR 0	iversi z (Ang HB 0	irst-Yeity gels) BB 0	ear Pla	so 9	wp 0	215 BK 0	.12 .20
AGE: 24 BORN: Aug. BATS & THROWS: Right HIGH SCHOOL: Cass City HS FULL NAME: Mason Andrew fear Club W-L 1021—Angels (ACL) 1-0 Tri-City 0-1 MINOR TOTALS 1-1	(Cass Ci v Erla ERA 0.00 3.86 1.23	ity, M G 0 2 1	GS 1 1	CG 0 0	GF :	0	0	SIGNI IP 5.0 2.1	IRED: GE: N D BY: H 2 2	17th Ilichig Drev R 0 2	h roungan Sta v Dom ER 0	d of 2 ate Un ingue HR 0 0	z (Ang HB 0	irst-Ye ity gels) BB 0 0	IBB 0 0	so 9 2	wp 0 0	215 BK 0 0	.12 .20
AGE: 24 BORN: Aug. BATS & THROWS: Right HIGH SCHOOL: Cass City HS FULL NAME: Mason Andrew fear Club W-L 2021—Angels (ACL) 1-0 Tri-City 0-1 MINOR TOTALS 1-1	(Cass Ci v Erla ERA 0.00 3.86 1.23	ity, M G 0 2 1	GS 1 1	CG 0 0	GF :	0	0	SIGNI IP 5.0 2.1	IRED: GE: N D BY: H 2 2	17th Ilichig Drev R 0 2	h roungan Sta v Dom ER 0	d of 2 ate Un ingue HR 0 0	z (Ang HB 0	irst-Ye ity gels) BB 0 0	IBB 0 0	so 9 2	wp 0 0	215 BK 0 0	.12 .20
AGE: 24 BORN: Aug. BATS & THROWS: Right HIGH SCHOOL: Cass City HS FULL NAME: Mason Andrew Fear Club W-L 1021—Angels (ACL) 1-0 Tri-City 0-1 MINOR TOTALS 1-1 MILIFER ESTRELLA	(Cass Ci v Erla ERA 0.00 3.86 1.23	ity, M	GS 1 1 2	CG 0 0	GF 9 0 0 0	0	0	SIGNI IP 5.0 2.1	EGE: N ED BY: H 2 2 4	17th Nichig Drev R 0 2	h roungan Sta v Dom ER 0 1	d of 2 ate Un ingue HR 0 0	z (Ang HB 0	irst-Yeity gels) BB 0 0	IBB 0 0	9 2 11	wp 0 0	215 BK 0 0	.12 .20
AGE: 24 BORN: Aug. BATS & THROWS: Right HIGH SCHOOL: Cass City HS FULL NAME: Mason Andrew fear Club W-L 1021—Angels (ACL) 1-0 Tri-City 0-1 MINOR TOTALS 1-1 WILIFER ESTRELLA AGE: 17 BORN: Dec.	(Cass Ci v Erla ERA 0.00 3.86 1.23	ity, M	GS 1 1 2	CG 0 0	GF 9 0 0 0	0	0	ACQU COLLI SIGNI IP 5.0 2.1 7.1	EGE: NED BY: H 2 2 4	17th Aichig Drev R 0 2 2 uerto	y Dom ER 0 1	d of 2 ate Un ingue HR 0 0	z (Ang HB 0 0	irst-Yeity gels) BB 0 0	IBB 0 0 0 HT.: 5	so 9 2 11	wp 0 0 0 0 WT.:	215 BK 0 0 0 160	.12 .20 .15
AGE: 24 BORN: Aug. BATS & THROWS: Right HIGH SCHOOL: Cass City HS FULL NAME: Mason Andrew (ear Club W-L 2021—Angels (ACL) 1-0 Tri-City 0-1 MINOR TOTALS 1-1 WILIFER ESTRELLA AGE: 17 BORN: Dec. BATS: Switch THROWS: Ri	(Cass Ci v Erla ERA 0.00 3.86 1.23	ity, M	GS 1 1 2	CG 0 0	GF 9 0 0 0	0	0	ACQU COLLI SIGNI IP 5.0 2.1 7.1	EGE: N ED BY: H 2 2 4 ES: PU	17th Aichig Drev R 0 2 2 uerto Sign	y Dom ER 0 1	d of 2 ate Un ingue HR 0 0	z (Ang HB 0 0	irst-Yeity gels) BB 0 0	IBB 0 0 0 HT.: 5	so 9 2 11	wp 0 0 0 0 WT.:	215 BK 0 0 0 160	.12 .20 .15
AGE: 24 BORN: Aug. BATS & THROWS: Right HIGH SCHOOL: Cass City HS FULL NAME: Mason Andrew Fear Club W-L 2021—Angels (ACL) 1-0 Tri-City 0-1 MINOR TOTALS 1-1 WILLIFER ESTRELLA AGE: 17 BORN: Dec. BATS: Switch THROWS: Ri HIGH SCHOOL: —	(Cass Ci v Erla ERA 0.00 3.86 1.23 5, 2004	ity, M	GS 1 1 2	CG 0 0	GF 9 0 0 0	0	0	SIGNI IP 5.0 2.1 7.1	ES: PURED:	17th Nichig Drev R 0 2 2 uerto	roungan Stav Dom ER 0 1 1 Plata,	d of 2 ate Uningue HR 0 0 0 DR ntern	z (Ang FB 0 0 0 0	irst-Yeity gels) BB 0 0 0	IBB 0 0 0 HT.: 5	so 9 2 11	wp 0 0 0 0 WT.:	215 BK 0 0 0 160	.12 .20 .15
AGE: 24 BORN: Aug. BATS & THROWS: Right HIGH SCHOOL: Cass City HS FULL NAME: Mason Andrew Foar Club W-L 1021—Angels (ACL) 1-0 Tri-City 0-1 Tri-City 1-1 MILIFER ESTRELLA AGE: 17 BORN: Dec. BATS: Switch THROWS: Ri HIGH SCHOOL: —	(Cass Ci v Erla ERA 0.00 3.86 1.23 5, 2004	ity, M 2 1 3	GS 1 1 2	CG 0 0	GF 9 0 0 0	0	0	ACQU SIGNI IP 5.0 2.1 7.1 RESID ACQU COLLI SIGNI	IRED: GE: N D BY: H 2 2 4 IES: PU IRED: GE: - D BY:	17th Nichig Drev R 0 2 2 uerto Signo	opell Ca	d of 2 ate Uningue HR 0 0 0 DR ntern	z (Angentional (Angentiona) (Angentional (Angentional (Angentional (Angentional (Angentiona) (Angentional (Angentional (Angentional (Angentional (Angentional (Angentional (Angentiona) (Angentional (Angentiona) (An	irst-Yeity gels) BB 0 0 0 al free	IBB 0 0 0 HT.: 5	9 2 11 -11 t, Jan.	wp 0 0 0 0 WT.: 15, 20	215 BK 0 0 0 160 022	.12 .20 .15
AGE: 24 BORN: Aug. BATS & THROWS: Right HIGH SCHOOL: Cass City HS FULL NAME: Mason Andrew Foar Club W-L 2021—Angels (ACL) 1-0 Tri-City 0-1 Tri-City 1-1 WILLIFER ESTRELLA AGE: 17 BORN: Dec. BATS: Switch THROWS: Ri HIGH SCHOOL: — FULL NAME: Willifer Estrella	(Cass Ci v Erla ERA 0.00 3.86 1.23 5, 2004	ity, M 2 1 3	(S)	CG 0 0 0 Plata	GF 9 0 0 0	0 0 0	0 0 0	ACQU SIGNI IP 5.0 2.1 7.1 RESID ACQU COLLI SIGNI	ES: PURED:	17th Nichig Drev R 0 2 2 2 uerto Signo	Plata, ed as	d of 2 ate Uningue HR 0 0 0 DR ntern	z (Angentional (Angentiona) (Angentional (Angentional (Angentional (Angentional (Angentiona) (Angentional (Angentional (Angentional (Angentional (Angentional (Angentional (Angentiona) (Angentional (Angentiona) (An	irst-Yeity gels) BB 0 0 0 al free	IBB 0 0 0 HT.: 5	9 2 11 -11 t, Jan.	wp 0 0 0 0 WT.: 15, 20	215 BK 0 0 0 160 022	.12 .20 .15
AGE: 24 BORN: Aug. BATS & THROWS: Right HIGH SCHOOL: Cass City HS FULL NAME: Mason Andrew Fear Club W-L 2021—Angels (ACL) 1-0 Tri-City 0-1 Tri-City 1-1 WILLIFER ESTRELLA AGE: 17 BORN: Dec. BATS: Switch THROWS: Ri HIGH SCHOOL: — FULL NAME: Willifer Estrella fear Club AVG	(Cass Ci v Erla ERA 0.00 3.86 1.23 5, 2004	ity, M 2 1 3	(S)	CG 0 0 0 Plata	GF 9 0 0 0	0 0 0	0 0 0	ACQU SIGNI IP 5.0 2.1 7.1 RESID ACQU COLLI SIGNI RBI	ES: PURED:	17th Nichig Drev R 0 2 2 2 uerto Signo	Plata, ed as	d of 2 ate Uningue HR 0 0 0 DR ntern	z (Angentional (Angentiona) (Angentional (Angentional (Angentional (Angentional (Angentiona) (Angentional (Angentional (Angentional (Angentional (Angentional (Angentional (Angentiona) (Angentional (Angentiona) (An	irst-Yeity gels) BB 0 0 0 al free	IBB 0 0 0 HT.: 5	9 2 11 -11 t, Jan.	wp 0 0 0 0 WT.: 15, 20	215 BK 0 0 0 160 022	BAA .12 .20 .15 0
AGE: 24 BORN: Aug. BATS & THROWS: Right HIGH SCHOOL: Cass City HS FULL NAME: Mason Andrew Fear Club W-L 2021—Angels (ACL) 1-0 Tri-City 0-1 Tri-City 1-1 WILLIFER ESTRELLA AGE: 17 BORN: Dec. BATS: Switch THROWS: Ri HIGH SCHOOL: — FULL NAME: Willifer Estrella fear Club AVG	(Cass Ci v Erla ERA 0.00 3.86 1.23 5, 2004	ity, M 2 1 3	(S)	CG 0 0 0 Plata	GF 9 0 0 0	0 0 0	0 0 0	ACQU SIGNI IP 5.0 2.1 7.1 RESID ACQU COLLI SIGNI RBI	ES: PURED:	17th Nichig Drev R 0 2 2 2 uerto Signo	Plata, ed as	d of 2 ate Uningue HR 0 0 0 DR ntern	z (Angentional (Angentiona) (Angentional (Angentional (Angentional (Angentional (Angentiona) (Angentional (Angentional (Angentional (Angentional (Angentional (Angentional (Angentiona) (Angentional (Angentiona) (An	irst-Yeity gels) BB 0 0 0 al free	IBB 0 0 0 HT.: 5	9 2 11 -11 t, Jan.	wp 0 0 0 0 WT.: 15, 20	215 BK 0 0 0 160 022	BA .12 .20 .15 O
AGE: 24 BORN: Aug. BATS & THROWS: Right HIGH SCHOOL: Cass City HS FULL NAME: Mason Andrew Foar Club W-L 1021—Angels (ACL) 1-0 Tri-City 0-1 Tri-City 0-1 Tri-City 1-1 MILIFER ESTRELLA AGE: 17 BORN: Dec. BATS: Switch THROWS: Ri HIGH SCHOOL: — FULL NAME: Wilifer Estrella Foar Club AVG	(Cass Ci v Erla ERA 0.00 3.86 1.23 5, 2004 ight	G (2 2 1 3 3 in Pu	GS 1 1 2 Presented in the second seco	CG 0 0 0 0 Plata	0 0 0 0 a, DR	0 0 0	0 0 0	ACQU SIGNI IP 5.0 2.1 7.1 RESID ACQU COLLI SIGNI RBI	INRED: GGE: N GD BY: H 2 4 ES: Pt INRED: GGE: - GGE: - GD BY: SH but in	17tl Michig Drev R 0 2 2 2 2 uerto Sign Rusb SF 2022	h roungan Sta v Dom ER 0 1 1 Plata, ed as	d of 2 ate Uningue HR 0 0 0 DR ntern	z (Angentional (Angentiona) (Angentional (Angentional (Angentional (Angentional (Angentiona) (Angentional (Angentional (Angentional (Angentional (Angentional (Angentional (Angentiona) (Angentional (Angentiona) (An	irirst-Your person of the control of	IBB 0 0 0 HT.: 5	\$0 9 2 11 	wp 0 0 0 0 WT.: 15, 20	BK 0 0 0 1600 022 OB	BA .12 .20 .15 O
AGE: 24 BORN: Aug. BATS & THROWS: Right HIGH SCHOOL: Cass City HS FULL NAME: Mason Andrew Fear Club W-L 2021—Angels (ACL) 1-0 Tri-City 0-1 MINOR TOTALS 1-1 MILIFER ESTRELLA AGE: 17 BORN: Dec. BATS: Switch THROWS: Ri HIGH SCHOOL: — FULL NAME: Wilifer Estrella Fear Club AVG SAIAS FALCON AGE: 21 BORN: Oct.	(Cass Ci v Erla ERA 0.00 3.86 1.23 5, 2004 ight	G (2 2 1 3 3 in Pu	GS 1 1 2 Presented in the second seco	CG 0 0 0 0 Plata	0 0 0 0 a, DR	0 0 0	0 0 0	ACQU COLLI SIGNI IP 5.0 2.1 7.1 RESID ACQU COLLI SIGNI RBI onal de	IRED: EGE: N H 2 4 EES: Pt IRED: EGE: - ED BY: SH but in	17th Aichigan Drev R 0 2 2 2 2 2 2 2 2 2 2 2 2 2 2 2 2 2 2	h roungan St: v Dom ER 0 1 1 Plata, ed as	d of 2 date Uningue HR 0 0 0 DR ntern	iversi z (Ang HB 0 0 0 0 attiona (Ange	ity gels) BB 0 0 0	IBB	\$0 9 2 11	WP 0 0 0 0 WT.: 15, 20 WT.:	215 BK 0 0 0 160 022	BA .12 .20 .15 O
AGE: 24 BORN: Aug. BATS & THROWS: Right HIGH SCHOOL: Cass City HS FULL NAME: Mason Andrew PROPERTY OF THE PROP	(Cass Ci v Erla ERA 0.00 3.86 1.23 5, 2004 ight	G (2 2 1 3 3 in Pu	GS 1 1 2 Presented in the second seco	CG 0 0 0 0 Plata	0 0 0 0 a, DR	0 0 0	0 0 0	ACQU COLLI SIGNI IP 5.0 2.1 7.1 RESID ACQU COLLI SIGNI RBI onal de	IRED: GE: N H 2 4 ES: Pt IRED: GE: N H 2 SES: Pt IRED: GE: N H H CES: Ba	17th Alichighter Dreve R 0 2 2 2 uerto Signo Rusb SF 2022	h roungan St: v Dom ER 0 1 1 Plata, ed as	d of 2 date Uningue HR 0 0 0 DR ntern	iversi z (Ang HB 0 0 0 0 attiona (Ange	ity gels) BB 0 0 0	IBB	\$0 9 2 11	WP 0 0 0 0 WT.: 15, 20 WT.:	215 BK 0 0 0 160 022	BA .12 .20 .15 O
AGE: 24 BORN: Aug. BATS & THROWS: Right HIGH SCHOOL: Cass City HS FULL NAME: Mason Andrew LO21—Angels (ACL) 1-0 Tri-City 0-1 MINOR TOTALS 1-1 MILIFER ESTRELLA AGE: 17 BORN: Dec. AGE: 17 BORN: Dec. FULL NAME: Wilifer Estrella (rear Club AVG SAIAS FALCON AGE: 21 BORN: Oct. B	(Cass Ci v Erla ERA 0.00 3.86 1.23 5, 2004 ight	G (2 2 1 3 3 in Pu	GS 1 1 2 Presented in the second seco	CG 0 0 0 0 Plata	0 0 0 0 a, DR	0 0 0	0 0 0	ACQUESIGNN IP 5.0 2.1 7.1 RESID ACQUESIGNN RBI ACQUESIGNN ACQUESIGNN ACQUESIGN ACQUESITA ACQUESIGN ACQUESITA ACQUESI	ES: Pour SH but in ES: Ballineon:	17th Michigh Drev R 0 2 2 2 uerto Signo Rusb SF 2022	h roun n roun n roun n roun n roun ER 0 1 1 Plata, ed as	d of 2 date Uningue HR 0 0 0 DR ntern brera	iversi z (Angella de la companya de	irirst-Yidity gels) BB 0 0 0 0 all free	IBB	\$0 9 2 11 -11 t, Jan.	WP 0 0 0 WT.: 15, 20 WT.: 7, 20	215 BK 0 0 0 160 022	BA .12 .20 .15 O
AGE: 24 BORN: Aug. AGES & THROWS: Right HIGH SCHOOL: Cass City HS VULL NAME: Mason Andrew PARTS: Switch HIGH SCHOOL: 1-0 Tri-City O-1 MINOR TOTALS 1-1 MILIFER ESTRELLA AGE: 17 BORN: Dec. HATS: Switch HIGH SCHOOL: — VULL NAME: Wilifer Estrella Bear Club AVG SAIAS FALCON AGE: 21 BORN: Oct. AGES THROWS: Right HIGH SCHOOL: — VULL NAME: Wilifer Estrella BORN: Oct. AMES SAIAS FALCON CITY AND CONTROL OCT. CHARLES SAIAS FALCON CHARLES SAIAS	(Cass Ci v Erla ERA 0.00 3.86 1.23 5, 2004 ight	G (2 1 3 3 in Pu	GS 1 1 2 Presented in the second seco	CG 0 0 0 0 Plata	0 0 0 0 a, DR	0 0 0	0 0 0	ACQUESIGNN IP 5.00 2.11 7.1 RESID ACQUESIGNN RBI ACQUESIGNN ACQUESIGNN ACQUESIGNN ACQUESIGNN SIGNN ACQUESIGNN SIGNN ACQUESIGNN SIGNN ACQUESIGNN SIGNN SIGNN ACQUESIGNN ACQUESITA ACQUESIGNN ACQUESIGNN ACQUESITA ACQUE	ES: Pour SH but in ES: Ballineon:	17th Michige Drew R 0 2 2 2 uerto Signo Rush SF 2022 Signo Fran	h roun k roun k v Dom k roun l 1 l 1 l 1 l 1 l 1 l 1 l 1 l 1 l 1 l 1	d of 2 date Uningue HR 0 0 0 DR ntern brera	iversiz (Ange BB S	irirst-Yidity gels) BB 0 0 0 0 sels) Gelsi irity gels) BB 0 0 0 0 sels) Gelsi	IBB 0 0 0 0 HT.: 5: e agen	\$0 9 2 11 -11 t, Jan.	WP 0 0 0 0 WT.: 15, 20 WT.: : 7, 20	215 BK 0 0 0 160 0222 OB	BA .12 .20 .15 O
AGE: 24 BORN: Aug. AGE: 24 BORN: Aug. AGE: 8 THROWS: Right HIGH SCHOOL: Cass City HS VILL NAME: Mason Andrew LO21—Angels (ACL) 1-0 Tri-City 0-1 AINOR TOTALS 1-1 VILIFER ESTRELLA GE: 17 BORN: Dec. AGE: 17 BORN: Dec. AGE: 17 BORN: Dec. ULL NAME: Willifer Estrella lear Club AVG SAIAS FALCON AGE: 21 BORN: Oct. AGE:	(Cass Civerla ERA 0.000 3.86 1.23 5, 2004 ight	G (2 1 3 3 in Pu	GS 1 1 2 2 uerto	CG 0 0 0 Plata	GF 9 0 0 0 0 0 0 0 0 0 0 0 	3B kke pre	0 0 0 0	ACQUESIGNN IP 5.00 2.11 7.1 RESID ACQUESIGNN RBI Onal de RESID COLLI SIGNI RBI SIGNI RBI SIGNI RBI SIGNI RBI SIGNI RBI RBI SIGNI RBI RBI SIGNI RBI RBI RBI SIGNI RBI RBI RBI RBI RBI RBI RBI RBI RBI RB	ES: PublikeD: ES: BailineD:	17th Michige Drew R 0 2 2 2 uerto Signo Rush SF 2022 Signo Fran	h roun k roun k v Dom k roun l 1 l 1 l 1 l 1 l 1 l 1 l 1 l 1 l 1 l 1	d of 2 date Uningue HR 0 0 0 0 DR ntern ntern ntern dda & E	iversiz (Ange HB 0 0 0 0 0 0 0 0 0 0 0 0 0 0 0 0 0 0	irirst-Yity gels) BB 0 0 0 0 Bels) Free Bels) GO S Bels S S Bels S S S S S S S S S S S S S S S S S S S	IBB 0 0 0 0 HT.: 5: e agen	SO 9 2 11 -11 -11 -11 -10 t, Nov	WP 0 0 0 0 WT.: 15, 20 SIG	215 BK 0 0 0 160 022 OB 165 19	BAA .12 .20 .15 0
AGE: 24 BORN: Aug. AGES & THROWS: Right HIGH SCHOOL: Cass City HS VULL NAME: Mason Andrew Firicity 0-1 AMINOR TOTALS 1-1 MILIFER ESTRELLA AGE: 17 BORN: Dec. AGE: 17 BORN: Dec. HIGH SCHOOL: — VULL NAME: Wilifer Estrella Bear Club AVG SAIAS FALCON AGE: 21 BORN: Oct. AGES AGES THROWS: Right HIGH SCHOOL: — FIGH SCHOOL: —	(Cass Circle (Cass Circle) (Ca	G (2 1 3 3 in Pu	GS 1 1 2 2 I I I I I I I I I I I I I I I I	CG 0 0 0 Plata H Wi	GF 9 0 0 0 0 0 0 0 0 0 0 0 0 0 0 0 0 0 0	3B ke pro	O O O HR	ACQUESIGNN IP 5.00 2.11 7.1 RESID ACQUESIGNN RBI Onal de RESID COLLI SIGNI RBI SIGNI RBI SIGNI RBI SIGNI RBI SIGNI RBI RBI SIGNI RBI RBI SIGNI RBI RBI RBI SIGNI RBI RBI RBI RBI RBI RBI RBI RBI RBI RB	IRED: GE: N D BY: H 2 2 4 IES: Pt IRED: GE: - SH but in	17th Michigham Drew R 0 2 2 2 uerto Signo Russb SF 2022 Frani, D Signo Fran	h roungan Stirv Dom ER 0 1 1 Plata, ed as bell Ca HBP	d of 2 date Uningue HR 0 0 0 DR ntern brera BB I	iversiz (Ange HB 0 0 0 0 0 0 0 0 0 0 0 0 0 0 0 0 0 0	irirst-Yity gels) BB 0 0 0 0 Bels) Free Bels) GO S Bels S S Bels S S S S S S S S S S S S S S S S S S S	IBB	SO 9 2 11 -11 -11 -11 -10 t, Nov	WP 0 0 0 0 WT.: 15, 20 SIG	215 BK 0 0 0 160 022 OB 165 19 OB 0 34	BA .12 .20 .1! O
AGE: 24 BORN: Aug. BATS & THROWS: Right HIGH SCHOOL: Cass City HS FULL NAME: Mason Andrew Fear Club W-L 2021—Angels (ACL) 1-0 Tri-City 0-1 MINOR TOTALS 1-1 MILIFER ESTRELLA AGE: 17 BORN: Dec. BATS: Switch THROWS: Ri HIGH SCHOOL: — FULL NAME: Wilifer Estrella Fear Club AVG SAIAS FALCON AGE: 21 BORN: Oct. BATS & THROWS: Right HIGH SCHOOL: — FULL NAME: Wilifer Estrella Fear Club AVG SAIAS FALCON AGE: 21 BORN: Oct. BATS & THROWS: Right HIGH SCHOOL: — FULL NAME: Isaias Falcon	(Cass Circle (Cass Circle) (Ca	G (2 1 3 3 in Pu	GS 1 1 2 2 I I I I I I I I I I I I I I I I	CG 0 0 0 Plata H Wi	GF 9 0 0 0 0 0 0 0 0 0 0 0 0 0 0 0 0 0 0	3B ke pro	O O O HR	ACQUESIGNN IP 5.00 2.11 7.1 RESID ACQUESIGNN RBI Onal de RESID COLLI SIGNI RBI SIGNI RBI SIGNI RBI SIGNI RBI SIGNI RBI RBI SIGNI RBI RBI SIGNI RBI RBI RBI SIGNI RBI RBI RBI RBI RBI RBI RBI RBI RBI RB	IRED: GE: N D BY: H 2 2 4 IES: Pt IRED: GE: - SH but in	17th Michigham Drew R 0 2 2 2 uerto Signo Russb SF 2022 Frani, D Signo Fran	h roungan Stirv Dom ER 0 1 1 Plata, ed as bell Ca HBP	d of 2 date Uningue HR 0 0 0 DR ntern brera BB I	iversiz (Ange HB 0 0 0 0 0 0 0 0 0 0 0 0 0 0 0 0 0 0	irirst-Yity gels) BB 0 0 0 0 Bels) Free Bels) GO S Bels S S Bels S S S S S S S S S S S S S S S S S S S	IBB	SO 9 2 11 -11 -11 -11 -10 t, Nov	WP 0 0 0 0 WT.: 15, 20 SIG	215 BK 0 0 0 160 022 OB 165 19 OB 0 34	BAA .12.20 .15 0
AGE: 24 BORN: Aug. BATS & THROWS: Right HIGH SCHOOL: Cass City HS FULL NAME: MASON Andrew MYL 2021—Angels (ACL) 1-0 Tri-City 0-1 MINOR TOTALS 1-1 WILLIFER ESTRELLA AGE: 17 BORN: Dec. BATS: Switch THROWS: Ri HIGH SCHOOL: — FULL NAME: Wilifer Estrella Year Club AVG ISAIAS FALCON AGE: 21 BORN: Oct. BATS & THROWS: Right HIGH SCHOOL: — FULL NAME: Saias Falcon	((Cass Ci (G (2 2 1 3 3 3 1 1 1 1 1 1 1 1 1 1 1 1 1 1	(III) GS 1 1 2 Dierto R R 27	CG 0 0 0 Plata H Wi	GF : 0 0 0 0 0 0 0 0 0 0 0 0 0 0 0 0 0 0	3B ke pro	O O O HR	ACQUESIGNN IP 5.00 2.11 7.1 RESID ACQUESIGNN RBI Onal de RESID COLLI SIGNI RBI SIGNI RBI SIGNI RBI SIGNI RBI SIGNI RBI RBI SIGNI RBI RBI SIGNI RBI RBI RBI SIGNI RBI RBI RBI RBI RBI RBI RBI RBI RBI RB	IRED: GE: N D BY: H 2 2 4 IES: Pt IRED: GE: - D BY: SH but in IES: Ba: GE: - D BY: SH 1	17th Alichiga Drev R 0 2 2 2 Lerto Signo Rusk SF 2022 Fran Fran SF 0	h roungan Stive V Dom ER 0 1 1 1 1 Plata, ed as well Ca HBP	d of 2 date Uningue HR 0 0 0 DR ntern brera BB I	iversiz (Ange HB 0 0 0 0 0 0 0 0 0 0 0 0 0 0 0 0 0 0	irirst-Yity gels) BB 0 0 0 0 sels) S	IBB	\$0 9 2 11	WP 0 0 0 0 WT.: 15, 20 SIG	215 BK 0 0 0 160 022 OB 165 19 OB 0.34	BAA .12.20.15.10.1
AGE: 24 BORN: Aug. BATS & THROWS: Right HIGH SCHOOL: Cass City HS FULL NAME: Mason Andrew Fear Club W-L 2021—Angels (ACL) 1-0 Tri-City 0-1 Tri-City 0-1 Tri-City 1-1 MILIFER ESTRELLA AGE: 17 BORN: Dec. BATS: Switch THROWS: Ri HIGH SCHOOL: — FULL NAME: Wilifer Estrella Fear Club AVG SAIAS FALCON AGE: 21 BORN: Oct. BATS: SWITCH SRIght HIGH SCHOOL: — FULL NAME: Wilifer Estrella Fear Club AVG SAIAS FALCON AGE: 21 BORN: Oct. BATS & THROWS: Right HIGH SCHOOL: — FULL NAME: USAIAS FALCON AGE: 21 BORN: Oct. BATS & THROWS: Right HIGH SCHOOL: — FULL NAME: USAIAS FALCON AGE: 21 BORN: Oct. BATS & THROWS: Right HIGH SCHOOL: — FULL NAME: USAIAS FALCON AGE: 21 BORN: Oct. BATS & THROWS: Right HIGH SCHOOL: — FULL NAME: USAIAS FALCON BATS & THROWS: RIGHT BATS & THROWS: RIG	((Cass Ci (G (2 2 1 3 3 3 1 1 1 1 1 1 1 1 1 1 1 1 1 1	(III) GS 1 1 2 Dierto R R 27	CG 0 0 0 Plata H Wi	GF : 0 0 0 0 0 0 0 0 0 0 0 0 0 0 0 0 0 0	3B ke pro	O O O HR	ACQUESTION OF THE PROPERTY OF	ES: Po HES: Po HES: Po HES: Po HES: Ba HIRED: ES: Ba HIRED: ES: Ba HIRED: ES: Ba HIRED: ES: Ba HIRED:	17th flichighted fliching from the fliching fliching from the fliching fliching fliching from the fliching flic	Plata, ed as k Teja Red as k Teja a, DR	d of 2 ate Uningue HR 0 0 0 0 DR ntern othern others BB I 1 15	ationa (Ange BB S	irirst-Yity gels) BB 0 0 0 0 sels) S	IBB	\$0 9 2 11 -11 t, Jan 6 GDF 4 GDF 7	WP 0 0 0 0 0 15, 20 15	215 BK 0 0 0 160 022 OB 165 19 OB 155	BAA .12.20.15.10.1
AGE: 24 BORN: Aug. BATS & THROWS: Right HIGH SCHOOL: Cass City HS FULL NAME: Mason Andrew Fear Club W-L 2021—Angels (ACL) 1-0 Tri-City 0-1 WINDR TOTALS 1-1 WILLIFER ESTRELLA AGE: 17 BORN: Dec. BATS: Switch THROWS: Ri HIGH SCHOOL: — FULL NAME: Willifer Estrella Rear Club AVG ISAIAS FALCON AGE: 21 BORN: Oct. BATS & THROWS: Right HIGH SCHOOL: — FULL NAME: Wilser Estrella AVG ISAIAS FALCON AGE: 21 BORN: Oct. BATS & THROWS: Right HIGH SCHOOL: — FULL NAME: Isaias Falcon	((Cass Ci (G (2 2 1 3 3 3 1 1 1 1 1 1 1 1 1 1 1 1 1 1	(III) GS 1 1 2 Dierto R R 27	CG 0 0 0 Plata H Wi	GF : 0 0 0 0 0 0 0 0 0 0 0 0 0 0 0 0 0 0	3B ke pro	O O O HR	ACQUE COLLISIONIN IP RESID ACQUE COLLISIONIN RBI RESID ACQUE COLLISIONIN RBI 18 RESID ACQUE COLLISIONIN RBI 18 RESID ACQUE COLLISIONIN RBI 18	ES: Political Britannian Britanni	17th Michigan Drev R 0 0 2 2 2 2 2 2 2 2 2 2 2 2 2 2 2 2 2	Plata, ed as k Teja Red as k Teja a, DR	d of 2 ate Uningue HR 0 0 0 0 DR ntern othern others BB I 1 15	ationa (Ange BB S	irirst-Yity gels) BB 0 0 0 0 sels) S	IBB	\$0 9 2 11 -11 t, Jan 6 GDF 4 GDF 7	WP 0 0 0 0 0 15, 20 15	215 BK 0 0 0 160 022 OB 165 19 OB 155	BAA .12.20.15.10.1
AGE: 24 BORN: Aug. BATS & THROWS: Right HIGH SCHOOL: Cass City HS FULL NAME: Mason Andrew Fear Club W-L 2021—Angels (ACL) 1-0 Tri-City 0-1 MINOR TOTALS 1-1 MILIFER ESTRELLA AGE: 17 BORN: Dec. BATS: Switch THROWS: Right HIGH SCHOOL: — FULL NAME: Willifer Estrella AGE: 21 BORN: Oct. BATS & THROWS: Right HIGH SCHOOL: — FULL NAME: Isaias Falcon AGE: 21 BORN: Oct. BATS & THROWS: Right HIGH SCHOOL: — FULL NAME: Isaias Falcon AGE: 21 BORN: Oct. BATS & THROWS: Right HIGH SCHOOL: — FULL NAME: Isaias Falcon AGE: 21 BORN: Oct. BATS & THROWS: Right HIGH SCHOOL: — FULL NAME: Isaias Falcon AGE: 17 BORN: Oct. BORN: Oct. BATS & THROWS: Right HIGH SCHOOL: —	(Cass Ci (Ca	G (2 2 1 3 3 3 1 1 1 1 1 1 1 1 1 1 1 1 1 1	(III) GS 1 1 2 Dierto R R 27	CG 0 0 0 Plata H Wi	GF : 0 0 0 0 0 0 0 0 0 0 0 0 0 0 0 0 0 0	3B ke pro	O O O HR	ACQU COLLI SIGNII IP 5.0 2.1 7.1 RESIDIA ACQU COLLI SIGNII RBI ACQU COLLI 18 RESIDIA ACQU COLLI ACQU COLLI ACQU COLLI COLLI ACQU COLLI CO	IRED: GE: N H 2 4 EES: Ptc IRED: GGE: - D BY: H 2 1 EES: Btc IRED: GE: - D BY: SH 1 EES: Btc IRED: GE: - D BY: SH 1 EES: Btc IRED: GE: - D BY: SH 1	17th Michiga Drev R 0 2 2 2 uerto Signo Rusb SF 2022 Anni, D Signo Fran SF 0	n roungan Stagen	d of 2 ate Uningue HR 0 0 0 0 DR ntern others. BB I 15	ationa ationa O ationa ationa ationa ationa ationa	itirst-Yity gels) BB 0 0 0 0 selfs) GO 5 SERFICE SERFI	IBB	\$0 9 2 11 -11 t, Jan 6 GDF 4 GDF 7	WP 0 0 0 0 0 15, 20 15	215 BK 0 0 0 160 022 OB 165 19 OB 155	BAA .12.20 .15 0
AGE: 24 BORN: Aug. BATS & THROWS: Right HIGH SCHOOL: Cass City HS FULL NAME: Mason Andrew MINOR TOTALS HIGH SCHOOL: Cass City HS FULL NAME: WILE FER ESTRELL AGE: 17 BORN: Dec. HIGH SCHOOL: — FULL NAME: Wilifer Estrella fear Club AVG ISAIAS FALCON AGE: 21 BORN: Oct. BATS & THROWS: Right HIGH SCHOOL: — FULL NAME: Wilifer Estrella fear Club AVG ISAIAS FALCON AGE: 21 BORN: Oct. BATS & THROWS: Right HIGH SCHOOL: — FULL NAME: Isaias FALCON AGE: 21 BORN: Oct. BATS & THROWS: Right HIGH SCHOOL: — FULL NAME: Isaias FALCON	(Cass Ci (Ca	ity, M G 1 1 3 in Pu in Pu B 4 in S	(III) GS 1 1 2 Dierto R R 27	CG 0 0 0 Plata H Wi	GF : 0 0 0 0 0 0 0 0 0 0 0 0 0 0 0 0 0 0	3B ke pro	O O O HR	ACQU COLLI SIGNIN IP 5.0 2.1 7.1 RESID ACQU COLLI SIGNIN RBI 18 RESIDIA ACQU COLLI SIGNIN RBI 18	ES: Po But in	17th Michiga Drev R 0 2 2 uerto Signo Russts SF 2022 Anni, D Signo Fran SF 0 J Jona	Plata, ed as k Teja HBP 3 a, DR ed as than 0	d of 2 ate Uningue HR O O O O O O O O O O O O O O O O O O	ationa ationa (Ange SBB S	ity gels) BB 0 0 0 0 sels) Signature BB 0 0 0 0 sels) BB 0 0 0 0 0 sels) BB 0 0 0 0 0 0 0 0 0 0 0 0 0 0 0 0 0 0	IBB	\$0 9 2 11 -11 t, Jan. -10 t, Nov	wp 0 0 0 0 0 15, 20 SiG WT.: 27, 20 WT.: 27, 20	215 BK 0 0 0 160 022 OB 165 19 OB 0.34	BA .12 .20 .15 0





DARLIN FRAI					_														KHH
BATS & THROWS: F		v. 29, 2	.003 ir	1 Higu	iey, D	К		ACQU	IRED:			ntern	ation		HT.: 6			: 200 2021	
HIGH SCHOOL: — FULL NAME: Darlin	Manu	al Franc	cia Sai	nchaz				COLLE		lochy	Cahr	ora 8	Ληρι	ıdi M	orcad	o (And	rale)		
Year Club	W-L	ERA	G G	GS	CG	GF S	HO SV	IP	и вт Н	R	ER	HR		BB		SO		вк	ВА
2021—Angels (DSL)	2-0	1.29	5	2	0	0	0 0	14.0	11	5	2	0	1	7	0	9	6	0	.20
SADRAC FRA	NCC																		RHI
AGE: 21 BOI	RN: Jur	ne 4, 20	000 in	David	l. Pan	ama		RESID	ES: Ch	iriaui	. Pana	ama			HT.: 6	5-0	WT	: 155	
BATS & THROWS: F		,			,			ACQU	IRED:				ation						
FULL NAME: Sandra	ar Dan	ial Fran	nco Ca	hallar				SIGNE		Raul (Sonza	ا جماد	\naol	c)					
Year Club	W-L	ERA	G	GS	CG	GF S	HO SV	IP	Н.	R	ER	HR	HB	BB	IBB	so	WP	вк	ВА
2017—Angels (DSL)	1-3	3.45	7	1	0	1	0 0	15.2	15	8	6	0	0	3	0	14	0	0	.24
2018—Angels (AZL)	1-1	4.94	12	3	0	1	0 1	31.0	30	20	17	1	0	19	0	32	10	1	.25
Orem	1-1	14.54	2	0	0	0	0 0	4.1	7	7	7	0	3	2	0	4	4	0	.38
2019 — Orem	0-2	5.04	8	8	0	0	0 0	25.0	28	22	14	5	1	13	0	25	7	0	.27
2020—					E	DID NO	T PLAY -	No Minor	Leagu	e Seas	ion								
2021—								NOT PLAY											
MINOR TOTALS	3-7	5.21	29	12	0	2	0 1	76.0	80	57	44	6	4	37	0	75	21	1	.20
SAM FULLER																			RH
		t. 20, 1	998 in	Δtlar	nta G	Δ		RESID	F S · Sm	vrma	GΔ				HT.: 6	i-0	W/T	: 195	
BATS & THROWS: F		20, 1	JJ0 III	Atlai	ita, u	_		ACQU				1 of 2	017 5					. 155	
	•		/8	ا ما ما		- ^ \				14(11	ounc	1012	01 / F	1151-16	edi Pi	ayer D	Idil		
HIGH SCHOOL: Wh			iny (iv	lable	ton, e	JA)		COLLE				/	1-1						
FULL NAME: Sam A Year Club	w-L	-uller ERA	G	-		65 6		SIGNE	D BA:					ВВ	IBB	so	WP	вк	B/
2017—Angels (AZL)	0-0	0.00	2	GS 0	CG 0	GF S	0 0	2 2	<u>H</u>	R	ER 0	HR 0	HB ∩	0 BB	IBB 0	0	WP 0	0 0	.2
2018—			_	-	-	IN	JURED -	חום אוסד	DI AV	_	-	-	-	-	-	-	-	-	
								DID NOT F											
2019—					D	INJ	URED -		LAY	Seas	on								
2019— 2020—					D	INI TON OI	URED - I	DID NOT F	LAY League	Seas	on								
2019— 2020— 2021—	, DOI				D	INI TON OI	URED - I	OID NOT F Io Minor	LAY League	Seasi	on								
2019— 2020— 2021—	ARCI	A			D	INI TON OI	URED - I	OID NOT F Io Minor	LAY League	Seas	on								IN
2019— 2020— 2021— CRISTIAN GA		A y 26, 20	004 in	Herre		INI TON DIO INI	URED - I	OID NOT F Io Minor	LAY League LAY			go, D	R		HT.: 6	j-1	WT	: 170	IN
2019— 2020— 2021— CRISTIAN GA AGE: 17 BOI	RN: Jul	y 26, 20	004 in	Herre		INI TON DIO INI	URED - I	OID NOT F TO Minor F DID NOT F	LAY League LAY ES: Sai	nto D	omin								IN
2019— 2020— 2021— CRISTIAN GA AGE: 17 BOI BATS: Switch THF		y 26, 20	004 in	Herre		INI TON DIO INI	URED - I	OID NOT F IO Minor F OID NOT F RESID ACQU	LAY League LAY ES: Sai	nto Do	omin								<u>IN</u>
2019— 2020— 2021— CRISTIAN GA AGE: 17 BOI BATS: Switch THE HIGH SCHOOL: —	RN: Jul ROWS:	y 26, 20 Right		Herre		INI TON DIO INI	URED - I	RESID ACQU	LAY League LAY ES: Sai IRED:	nto De Signe	omin d as i	ntern	ation	al fre					IN
2019— 2020— 2021— CRISTIAN GA AGE: 17 BOI BATS: Switch THF HIGH SCHOOL: — FULL NAME: Cristia	RN: Jul ROWS:	y 26, 20 Right uel Gar	cia		era, D	INJ PID NOT INJ PR	URED - I	RESID ACQU COLLE SIGNE	LAY League LAY ES: Sai IRED: GE: — D BY:	nto Do Signe	omin d as i	ntern brera	ation (Ange	al fre	e age	nt, Jur	e 7, 2	021	
2019— 2020— 2021— CRISTIAN GA AGE: 17 BOI BATS: Switch THF HIGH SCHOOL: — FULL NAME: Cristia Year Club	RN: Jul ROWS: an Migu AVG	y 26, 20 Right uel Gard G	cia AB	R	era, D	INJ PID NOT INJ PR 2B	URED - I PLAY - I URED - I	RESID ACQU COLLE SIGNE R RBI	LAY League LAY ES: Sai IRED: GE: — D BY: SH	nto Do Signe Rusbe SF H	omin d as i ell Cal	ntern brera BB	(Ange	al freels) SO	e age	nt, Jur S GD	e 7, 2	021 G O E	ιP
2019— 2020— 2021— CRISTIAN GA AGE: 17 BOI BATS: Switch THF HIGH SCHOOL: — FULL NAME: Cristia Year Club	RN: Jul ROWS: an Migu AVG	y 26, 20 Right uel Gar	cia		era, D	INJ PID NOT INJ PR	URED - I	RESID ACQU COLLE SIGNE	LAY League LAY ES: Sai IRED: GE: — D BY:	nto Do Signe	omin d as i ell Cal	ntern brera	(Ange	al fre	e age	nt, Jur S GD	e 7, 2	021 G O E	iP.
2019— 2020— 2021— 2021— 2021— AGE: 17 BOI BATS: Switch THF HIGH SCHOOL: — FULL NAME: Cristia Year Club 2021—Angels (DSL)	RN: Jul ROWS: an Migu AVG .232	y 26, 20 Right uel Gard G 45	cia AB	R	era, D	INJ PID NOT INJ PR 2B	URED - I PLAY - I URED - I	RESID ACQU COLLE SIGNE R RBI	LAY League LAY ES: Sai IRED: GE: — D BY: SH	nto Do Signe Rusbe SF H	omin d as i ell Cal	ntern brera BB	(Ange	al freels) SO	e age	nt, Jur S GD	e 7, 2	021 G OE	i P
2019— 2020— 2021— 2021— AGE: 17 BOI BATS: Switch THF HIGH SCHOOL: — FULL NAME: Cristia Year Club 2021—Angels (DSL) LEONARD GA	RN: Juli ROWS: an Migu AVG .232	y 26, 20 Right uel Gard G 45	cia AB 125	R 14	era, D <u>H</u> 29	PR 2B 10	URED - I PLAY - I URED - I	RESID ACQU COLLE SIGNE R RBI 1 21	LAY League LAY ES: Sai IRED: GE: — D BY: SH 0	nto Do Signe Rusbe SF H 2	omin d as i ell Cal IBP 3	ntern brera BB 25	(Ange	al freels) SO 24	e age	nt, Jur S GD 7	e 7, 2 P SL 1 .35	021 G OE 52 .36	i P
2019— 2020— 2021— CRISTIAN GA AGE: 17 BOI BATS: Switch THE HIGH SCHOOL: — FULL NAME: Cristia Year Club 2021—Angels (DSL) LEONARD GA AGE: 19 BOI	RN: Juli ROWS: an Migu AVG .232 ARCI/ RN: Au	y 26, 20 Right uel Gard G 45	cia AB 125	R 14	era, D <u>H</u> 29	PR 2B 10	URED - I PLAY - I URED - I	RESID NOT F RESID ACQU COLLE SIGNE R RBI 1 21	LAY League LAY ES: Sail IRED: GE: — D BY: SH 0	nto Do Signe Rusbe SF H 2	omin d as i ell Cal IBP 3	ntern brera BB 25	(Ango IBB :	al freels) SO :	e age	nt, Jur S GD 7	P SL 1 .35	021 G OE 62 .36	i P
2019— 2020— 2021— CRISTIAN GA AGE: 17 BOI BATS: Switch THE HIGH SCHOOL: — FULL NAME: Cristia Year Club 2021—Angels (DSL) LEONARD GA AGE: 19 BOI	RN: Juli ROWS: an Migu AVG .232 ARCI/ RN: Au	y 26, 20 Right uel Gard G 45	cia AB 125	R 14	era, D <u>H</u> 29	PR 2B 10	URED - I PLAY - I URED - I	RESID ACQU COLLE SIGNE R RESID 1 21 RESID ACQU COLLE SIGNE R RBI ACQU COLLE C	LAY League LAY ES: Sai IRED: GE: — D BY: SH 0 ES: An IRED:	nto Do Signe Rusbe SF H 2	omin d as i ell Cal IBP 3	ntern brera BB 25	(Ango IBB :	al freels) SO :	e age	nt, Jur S GD 7	P SL 1 .35	021 G OE 62 .36	i P
2019— 2020— 2021— CRISTIAN GA AGE: 17 BATS: Switch THF HIGH SCHOOL: — FULL NAME: Cristia Year Club 2021—Angels (DSL) LEONARD GA AGE: 19 BOI BATS & THROWS: L HIGH SCHOOL: —	RN: Jul ROWS: an Migu AVG .232 ARCI/ RN: Au	y 26, 20 Right uel Gard 45 A g. 11, 2	cia AB 125	R 14 n Baro	era, D <u>H</u> 29	PR 2B 10	URED - I PLAY - I URED - I	RESID NOT F RESID ACQU COLLE SIGNE R RBI 1 21	LAY League LAY ES: Sai IRED: GE: — D BY: SH 0 ES: An IRED:	nto Do Signe Rusbe SF H 2	omin d as i ell Cal IBP 3	ntern brera BB 25	(Ango IBB :	al freels) SO :	e age	nt, Jur S GD 7	P SL 1 .35	021 G OE 62 .36	i P
2019— 2020— 2021— CRISTIAN GA AGE: 17 BOTS BATS: Switch THF HIGH SCHOOL: — FULL NAME: Cristia Year Club 2021—Angels (DSL) LEONARD GA AGE: 19 BOTS BATS & THROWS: L HIGH SCHOOL: —	RN: Jul ROWS: an Migu AVG .232 ARCI/ RN: Au	y 26, 20 Right uel Gard 45 A g. 11, 2	cia AB 125	R 14 n Baro	era, D <u>H</u> 29	PR 2B 10	URED - I PLAY - I URED - I	RESID ACQU COLLE SIGNE R RESID 1 21 RESID ACQU COLLE SIGNE R RBI ACQU COLLE C	LAY League LAY ES: Sail IRED: GE: — D BY: SH 0 ES: An IRED: GE: —	nto Do Signe Rusbe SF H 2 zoate Signe	omin d as i ell Cal IBP 3	ntern brera BB 25	(Ango IBB :	al freels) SO :	e age	nt, Jur S GD 7	P SL 1 .35	021 G OE 62 .36	i P
2019— 2020— 2021— 2021— CRISTIAN GA AGE: 17 BOI BATS: Switch THE HIGH SCHOOL: — FULL NAME: Cristia Year Club 2021—Angels (DSL) LEONARD GA AGE: 19 BOI BATS & THROWS: L HIGH SCHOOL: — FULL NAME: Leona Year Club	RN: Jul ROWS: an Migu AVG .232 RN: Au .eft	y 26, 20 Right uel Gard 45 45 A g. 11, 2	cia AB 125 2003 ir	R 14 Baro upo GS	H 29	PR 2B 10 GF S	URED - I PLAY - I URED - I	RESID ACQU COLLE SIGNE RESID ACQU COLLE SIGNE RESID ACQU COLLE SIGNE IP	ES: Sali IRED: GE: — D BY: 0	nto Do Signe Rusbe SF H 2 zoate Signe	omina d as i ell Cal IBP 3 gui, \ d as i	brera BB 25 /Z ntern	(Angolism)	al freels) SO 24 al free	SB C 8 HT.: 6 e agei	s GD 7 5-2 nt, Au	P SL 1 .35 WT. g. 11,	021 G OE 32 .36 : 165 2019	BA
2019— 2020— 2021— 2021— AGE: 17 BOI BATS: Switch THF HIGH SCHOOL: — FULL NAME: Cristia Year Club 2021—Angels (DSL) LEONARD GA	RN: Juli ROWS: an Migu AVG .232 RCI RN: Au .eft	y 26, 20 Right uel Gard 45 A g. 11, 2	cia AB 125 2003 ir	R 14 n Barc	H 29	PR 2B 10	URED - I PLAY - I URED - I	RESID ACQU COLLE RESID ACQU COLLE R RBI 1 21 RESID ACQU COLLE SIGNE	LAY League LAY ES: Sai RED: GE: — D BY: SH 0 ES: An IRED: GE: — D BY:	nto Do Signe Rusbe SF H 2 zoate Signe	omini d as i ell Cal IBP 3	brera BB 25 /Z ntern	(Ango	els) SO : 24	SB C 8	s GD 7 i-2 nt, Au	P SL 1 .35 WT. g. 11,	O21 G OE 2 .36 : 165 2019	iP i8 LH
2019— 2020— 2021— CRISTIAN GA AGE: 17 BOI HIGH SCHOOL: — FULL NAME: Cristia Kear Club 2021— Angels (DSL) LEONARD GA AGE: 19 BOI BATS & THROWS: L HIGH SCHOOL: — FULL NAME: Leona Kear Club 2021— Angels (ACL)	RN: Juli ROWS: an Migu AVG .232 RCI/ RN: Au .eft ard Jesu W-L 3-0	y 26, 20 Right uel Gard 45 A g. 11, 2 us Gard ERA 4.24	cia AB 125 2003 ir	R 14 Baro upo GS	H 29	PR 2B 10 GF S	URED - I PLAY - I URED - I	RESID ACQU COLLE SIGNE RESID ACQU COLLE SIGNE RESID ACQU COLLE SIGNE IP	ES: Sali IRED: GE: — D BY: 0	nto Do Signe Rusbe SF H 2 zoate Signe	omina d as i ell Cal IBP 3 gui, \ d as i	brera BB 25 /Z ntern	(Angolism)	al freels) SO 24 al free	SB C 8 HT.: 6 e agei	s GD 7 5-2 nt, Au	P SL 1 .35 WT. g. 11,	021 G OE 32 .36 : 165 2019	BA .20
2019— 2020— 2021— CRISTIAN GA AGE: 17 BOI BATS: Switch THF HIGH SCHOOL: — CULL NAME: Cristia Cear Club 2021—Angels (DSL) LEONARD GA AGE: 19 BOI BATS: 8 THROWS: L HIGH SCHOOL: — CULL NAME: Leona CEAR Club 2021—Angels (ACL) JAKE GATEW	RN: Juli ROWS: an Migu AVG .232 ARCI/ RN: Au .eft ard Jesu W-L 3-0	y 26, 20 Right uel Gard 45 A g. 11, 2 us Gardi ERA 4.24	2003 in G	R 14 n Barco upo GS 5	H 29 celona	PR 2B 10 GF S	URED - I PLAY - I URED - I	RESID ACQU COLLE SIGNE RESID ACQU COLLE SIGNE RESID ACQU COLLE SIGNE IP	ES: Sali IRED: GE: — D BY: 0	nto Do Signe Rusbe SF H 2 zoate Signe	omina d as i ell Cal IBP 3 gui, \ d as i	brera BB 25 /Z ntern	(Angolism)	al freels) SO 24 al free	SB C 8 HT.: 6 e agei	s GD 7 5-2 nt, Au	P SL 1 .35 WT. g. 11,	021 G OE 32 .36 : 165 2019	8P 58 LH .2
2019— 2020— 2021— CRISTIAN GA AGE: 17 BOI BHIGH SCHOOL: — FULL NAME: Cristia Year Club 2021—Angels (DSL) LEONARD GA AGE: 19 BOI BHIGH SCHOOL: — FULL NAME: Leona YEAR CLUB 2021—Angels (ACL) JAKE GATEW	RN: Juli ROWS: an Migu AVG .232 ARCI/ RN: Au .eft ard Jesu W-L 3-0	y 26, 20 Right uel Gard 45 A g. 11, 2 us Gardi ERA 4.24	2003 in G	R 14 n Barco upo GS 5	H 29 celona	PR 2B 10 GF S	URED - I PLAY - I URED - I	RESID ACQU COLLE SIGNE RESID ACQU COLLE SIGNE RESID ACQU COLLE SIGNE IP	ES: Sali IRED: GE: — D BY: 0	nto Do Signe Rusbe SF H 2 zoate Signe	omina d as i ell Cal IBP 3 gui, \ d as i	brera BB 25 /Z ntern	(Angolism)	al freels) SO 24 al free	SB C 8 HT.: 6 e agei	s GD 7 5-2 nt, Au	P SL 1 .35 WT. g. 11,	021 G OE 32 .36 : 165 2019	BA .20
2019— 2021— 2021— 2021— 2021— 2021— AGE: 17 BOI BATS: Switch THE HIGH SCHOOL: — FULL NAME: Cristia 2021—Angels (DSL) LEONARD GA AGE: 19 BOI BATS & THROWS: L HIGH SCHOOL: — FULL NAME: Leona fear Club 2021—Angels (ACL) JAKE GATEW FOR INFORMATION, See	RN: Juli ROWS: an Migu AVG .232 RN: Au.eft ard Jesu W-L 3-0 1000 2022 A	y 26, 20 Right uel Gard 45 A g. 11, 2 us Gardi ERA 4.24	2003 in G	R 14 n Barco upo GS 5	H 29 celona	PR 2B 10 GF S	URED - I PLAY - I URED - I	RESID ACQU COLLE SIGNE RESID ACQU COLLE SIGNE RESID ACQU COLLE SIGNE IP	ES: Sali IRED: GE: — D BY: 0	nto Do Signe Rusbe SF H 2 zoate Signe	omina d as i ell Cal IBP 3 gui, \ d as i	brera BB 25 /Z ntern	(Angolism)	al freels) SO 24 al free	SB C 8 HT.: 6 e agei	s GD 7 5-2 nt, Au	P SL 1 .35 WT. g. 11,	021 G OE 32 .36 : 165 2019	BA .20
2019— 2021— CRISTIAN GA AGE: 17 BOI BATS: Switch THE HIGH SCHOOL: — FULL NAME: Cristia Vear Club 2021—Angels (DSL) LEONARD GA AGE: 19 BOI BATS & THROWS: L HIGH SCHOOL: — FULL NAME: Leona Vear Club 2021—Angels (ACL) JAKE GATEW For information, see STARLIN GIL	RN: Juli ROWS: In Migu AVG 232 ARCI ARCI ARCI 3-0 JOOD 2022 A	y 26, 20 Right uel Gard 45 A g. 11, 2 us Gard 4.24 Jungels P	AB 125 125 12003 ir 12 12 12 12 12 12 12 12 12 12 12 12 12	R 14	H 29 celona 0	INJUID NOT	3B F 1	RESID ACQU COLLE SIGNE RESID ACQU COLLE SIGNE 1 21 RESID ACQU COLLE SIGNE IP 40.1	LAY League LAY ESS: Saai IRED: GE: — 0 ESS: Ann RED: GE: — D BY: 45	nto Do Signe Rusbe SF H 2 zoate Signe N/A R 28	omin _i d as i d as i lell Cal BBP 3 gui, \ \ d as i	brera BB 25 /Z ntern	(Angolism)	al freels) SO 24 al free	SB C 8 HT.: 6 e agei	s GD 7 5-2 nt, Au	P SL 1 .35 WT. g. 11,	021 G OE 32 .36 : 165 2019	BA .20
2019— 2021— CRISTIAN GA AGE: 17 BOI BATS: Switch THE HIGH SCHOOL: — FULL NAME: Cristia Vear Club 2021—Angels (DSL) LEONARD GA AGE: 19 BOI BATS & THROWS: L HIGH SCHOOL: — FULL NAME: Leona Vear Club 2021—Angels (ACL) JAKE GATEW For information, see STARLIN GIL	RN: Juli ROWS: In Migu AVG 232 ARCI ARCI ARCI 3-0 JOOD 2022 A	y 26, 20 Right uel Gard 45 A g. 11, 2 us Gard 4.24 Jungels P	AB 125 125 12003 ir 12 12 12 12 12 12 12 12 12 12 12 12 12	R 14	H 29 celona 0	INJUID NOT	3B F 1	RESID ACQU COLLE SIGNE RESID ACQU COLLE SIGNE RESID ACQU COLLE SIGNE IP	LAY League LAY ESS: Saai IRED: GE: — 0 ESS: Ann RED: GE: — D BY: 45	nto Do Signe Rusbe SF H 2 zoate Signe N/A R 28	omin _i d as i d as i lell Cal BBP 3 gui, \ \ d as i	brera BB 25 /Z ntern	(Angolism)	al freels) SO 24 al free BB 18	SB C 8 HT.: 6 e agei	s GD 7 5-2 nt, Au ₁ 80	P SL WT35	021 G OE 32 .36 : 165 2019	BA .20
2019— 2020— 2021— CRISTIAN GA AGE: 17 BOI BATS: Switch THF HIGH SCHOOL: — FULL NAME: Cristia Year Club 2021—Angels (DSL) LEONARD GA AGE: 19 BOI BATS: S HROWS: L HIGH SCHOOL: — FULL NAME: Leona Year Club 2021—Angels (ACL) JAKE GATEW For information, see STARLIN GIL AGE: 22 BOI BATS & THROWS: F	RN: Juli ROWS: In Migu AVG .232 ARCI RRN: Au Left JOOD 2022 A L RRN: Ma	y 26, 20 Right uel Gard 45 A g. 11, 2 us Gard 4.24 Jungels P	AB 125 125 12003 ir 12 12 12 12 12 12 12 12 12 12 12 12 12	R 14	H 29 celona 0	INJUID NOT	3B F 1	RESID ACQU COLLE SIGNE R RBI 1 21 RESID ACQU COLLE SIGNE R RBI 1 21 RESID ACQU COLLE SIGNE IP 40.1	LAY League LAY ES: Sai RED: GE: — D BY: SH 0 D BY: 45	nto Do Signe Rusbe SF H 2 zoate Signe N/A R 28	ooming d as i ell Cal BP 3 gui, \ d as i	brera BB 25 /Z ntern 5	(Angelis BB) 0 action	al freels) SSO 24 al free BBB 18	e agei	s GD 7 5-2 nt, Aug 80 48	WT. 2	021 G OE 22 .36 : 165 2019 BK 1	BA .20
2019— 2020— 2021— CRISTIAN GA AGE: 17 BOI HIGH SCHOOL: — FULL NAME: Cristia rear Club 2021—Angels (DSL) LEONARD GA AGE: 19 BOI BATS & THROWS: L HIGH SCHOOL: — FULL NAME: Leona rear Club 2021—Angels (ACL) JAKE GATEW For information, see STARLIN GIL AGE: 22 BOI BATS & THROWS: F HIGH SCHOOL: —	RN: Juli ROWS: In Migu AVG .232 ARCI, RRN: Au .eft 3-0 JOOOD 2022 A L	y 26, 20 Right uel Garre G 45 A A Sis Garci ERA 4.24	ccia AB 125 2003 ir ia Tayu G 12	R 14	H 29 celona 0	INJUID NOT	3B F 1	RESID ACQU COLLE SIGNE IP 40.1	ES: Salar BY: SH 0 ES: AnniRed: GE: — D BY: 45 ES: High	Rusbee SF H 2 zoate Signe N/A R 28	ominidas i das i das i das i das i das i	ntern brera BB 25 /Z ntern 5	(Angeles of the content of the conte	al freels) SO 24 al free BB 18	e agei	s GD 7 5-2 nt, Aug 80 48	WT. 2	021 G OE 22 .36 : 165 2019 BK 1	BA .26
2019— 2020— 2021— CRISTIAN GA AGE: 17 BOI BATS: Switch THE HIGH SCHOOL: — FULL NAME: Cristia Year Club 2021—Angels (DSL) LEONARD GA AGE: 19 BOI BATS & THROWS: L HIGH SCHOOL: — FULL NAME: Cona Year Club 2021—Angels (ACL) JAKE GATEW For information, see STARLIN GIL AGE: 22 BOI BATS & THROWS: E HIGH SCHOOL: — FULL NAME: Starlin	RN: Juli ROWS: an Migu AVG .232 RRN: Au .eft ord Jest. W-L 3-0 2022 A L L RN: Ma	y 26, 20 y 26, 20 Right Lel Gard 45 A A Let Gard 45 A Let Gard 45 A Let Gard A Let Gard Le	2003 ir 125 2003 ir 12 12 12 12 12 12 12 12 12 12 12 12 12	R 14 14 14 15 16 17 17 17 18 18 18 18 18 18 18	H 29 CG 0	INJUID NOT	38 F 1	RESID ACQU COLLE SIGNE ACQU COLLE SIGNE RESID ACQU COLLE SIGNE IP ACQU COLLE SIGNE IP ACQU COLLE SIGNE	ES: Sala RED: GE: — D BY: SH 0 ES: An RED: GE: — 45	zoate Signe Zoate Signe N/A R 28	ominidas i das i d	htern brera BB 25 /Z ntern 5	(Angeres of the second of the	al freels) SO 24 al free BB 18	e agei 8 HT.: 6 e agei 0 HT.: 9 e agei	s GD 7 5-2 at, Au _i 50 48	WT. WT. 25, 25,	021 G OP 1: 165 2019 BK 1: 150 2017	BA .26
2019— 2020— 2021— CRISTIAN GA AGE: 17 BO BATS: Switch THE HIGH SCHOOL: — FULL NAME: Cristia réar Club 2021—Angels (DSL) LEONARD GA AGE: 19 BOI BATS & THROWS: L HIGH SCHOOL: — FULL NAME: Leona réar Club 2021—Angels (ACL) JAKE GATEW FOI information, see STARLIN GIL AGE: 22 BOI BATS & THROWS: F HIGH SCHOOL: — FULL NAME: Starlin FEAT SCHOOL: —	RN: Juli ROWS: In Migu AVG .232 ARCI, RRN: Au .eft 3-0 JOOOD 2022 A L	y 26, 20 Right uel Garre G 45 A A Sis Garci ERA 4.24	ccia AB 125 2003 ir ia Tayu G 12	R 14	H 29 celona 0	INJUID NOT	38 F 1	RESID ACQU COLLE SIGNE IP 40.1	ES: Salired: ES: Salired: GE: — D BY: 0 ES: An irred: GE BY: 45 ES: Higher Hight Higher Higher Higher Hindown Higher Higher Higher Higher Hight Higher Higher Higher High	Rusbee SF H 2 zoate Signe N/A R 28	ominidas i das i d	htern brera BB 25 /Z ntern 5	(Angeres of the second of the	al freels) SO 24 al free BB 18	e agei	s GD 7 5-2 at, Au _i 50 48	WT. WT. 25, 25,	021 G OP 1: 165 2019 BK 1: 150 2017	BA .26
2019— 2020— 2021— CRISTIAN GA AGE: 17 BO BATS: Switch THF HIGH SCHOOL: — FULL NAME: Cristia Kear Club 2021—Angels (DSL) LEONARD GA AGE: 19 BOI BATS & THROWS: L HIGH SCHOOL: — FULL NAME: Leona Kear Club 2021—Angels (ACL) JAKE GATEW For information, see STARLIN GIL AGE: 22 BOI BATS & THROWS: F HIGH SCHOOL: — FULL NAME: Starlin Kear Club 2018—	RN: Juli ROWS: an Migu AVG .232 RRN: Au .eft ord Jest. W-L 3-0 2022 A L L RN: Ma	y 26, 20 y 26, 20 Right Lel Gard 45 A A Let Gard 45 A Let Gard 45 A Let Gard A Let Gard Le	2003 ir 125 2003 ir 12 12 12 12 12 12 12 12 12 12 12 12 12	R 14 14 14 15 16 17 17 17 18 18 18 18 18 18 18	H 29 CG 0	INJUID NOT	URED -	RESID ACQU COLLE SIGNE RESID ACQU COLLE SIGNE R RBI 1 21 RESID ACQU COLLE SIGNE IP 40.1	ES: Salired: ES: Salired: GE: — D BY: 0 ES: An irred: GE BY: 45 ES: Higher Hight Higher Higher Higher Hindown Higher Higher Higher Higher Hight Higher Higher Higher High	zoate Signe Zoate Signe N/A R 28	oming das i ell Cal iBP 3 gui, \ d as i ER 19 DR d as i	htern brera BB 25 /Z ntern HR 5	(Anguist of the control of the contr	al freels) 24 al free BB 18	e agei HT.: 5 e agei HT.: 5 e agei	s GD s GD	WT. WT. 25, 25,	021 G OE 2 .36 ∴165 2019 BK 1	BA 1N
2019— 2020— 2021— CRISTIAN GA AGE: 17 BOI BATS: Switch THE HIGH SCHOOL: — FULL NAME: Cristia (ear Club 2021—Angels (DSL) LEONARD GA AGE: 19 BOI BATS & THROWS: L HIGH SCHOOL: — FULL NAME: Leona (ear Club 2021—Angels (ACL) JAKE GATEW For information, see STARLIN GIL BATS & THROWS: F HIGH SCHOOL: — FULL NAME: Starlin (ear Club 2021—Angels (DSL) COURT OF THE COURT OF THE COURT COURT OF THE COURT OF THE COURT COURT OF THE COURT OF THE COURT OF THE COURT COURT OF THE COURT	RRN: Juli ROWS: an Migual AVG	y 26, 21 Y 26, 22 Y 26, 21 Y 26, 21 Y 27	2003 ir Tayu G 12 12 12 12 12 12 12 12 12 12 12 12 12	R 14 1 Barco 1 Barco 5 5 Section R	era, D H 29 ellona CG 0 n. Rafaee	INJUID NOT	URED -	RESID ACQU COLLE SIGNE R RBI 1 21 RESID ACQU COLLE SIGNE R RBI 1 21 RESID ACQU COLLE SIGNE IP 40.1	LAY League LAY ES: Sal IRED: GE: — D BY: 0 ES: An IRED: GE: — D BY: 45 ES: Hige GE: — D BY: 45	nto Di Signe Rusbe SF H 2 zoate Signe N/A R 28	omin _i d as i d as i l l Cal BBP 3 gui, \ d as i l l Cal BBP 19 DR d as i l l l l l l l l l l l l l l l l l l	ntern brera BB 25 /Z ntern 5	(Anguist of the control of the contr	al freels) 24 al free BB 18	e agei HT.: 5 e agei HT.: 5 e agei	s GD s GD	WT. WP 2 SL	021 G OE 2 .36 ∴165 2019 BK 1	BA .26 IN
2019— 2020— 2021— CRISTIAN GA AGE: 17 BOI AGE: 17 BOI HIGH SCHOOL: — FULL NAME: Cristia Fear Club 2021—Angels (DSL) LEONARD GA AGE: 19 BOI HIGH SCHOOL: — FULL NAME: Leona Fear Club 2021—Angels (ACL) JAKE GATEW For information, see STARLIN GIL AGE: 22 BOI BATS & THROWS: F HIGH SCHOOL: — FULL NAME: STARLIN GIL AGE: 22 BOI BATS & THROWS: F HIGH SCHOOL: — FULL NAME: STARLIN GIL AGE: 22 BOI BATS & THROWS: F HIGH SCHOOL: — FULL NAME: STARLIN GIL AGE: 21 BOI BATS & THROWS: F HIGH SCHOOL: — FULL NAME: STARLIN GIL AGE: 22 BOI BATS & THROWS: F HIGH SCHOOL: — FULL NAME: STARLIN GIL 2019—Angels (DSL) 2019—Angels (DSL)	RRN: Juli ROWS: an Migual AVG	y 26, 21 Y 26, 22 Y 26, 21 Y 26, 21 Y 27	2003 ir Tayu G 12 12 12 12 12 12 12 12 12 12 12 12 12	R 14 1 Barco 1 Barco 5 5 Section R	era, D H 29 ellona CG 0 n. Rafaee	INJUID NOT	URED -	RESID ACQU COLLE SIGNE R RBI 1 21 RESID ACQU COLLE SIGNE R RBI 1 21 RESID ACQU COLLE SIGNE IP 40.1	LAY League LAY ES: Sal IRED: GE: — D BY: 0 ES: An IRED: GE: — D BY: 45 ES: Hige GE: — D BY: 45	nto Di Signe Rusbe SF H 2 zoate Signe N/A R 28	ominidas i das i d	ntern brera BB 25 /Z ntern 5	(Angeles of the content of the conte	al freels) 24 al free BB 18	e agei HT.: 6 e agei HT.: 5 e agei	s GD s GD s GD s GD s GD	WT. WP 2 SL	021 G OBE 2 .36 : 165 2019 BK 1 :: 150 2017 G OBE 39 .39	BA .20 IN
2019— 2020— 2021— CRISTIAN GA AGE: 17 BOI BATS: Switch THE HIGH SCHOOL: — FULL NAME: Cristia Year Club 2021—Angels (DSL) LEONARD GA AGE: 19 BOI BATS & THROWS: L HIGH SCHOOL: — FULL NAME: Cona Year Club 2021—Angels (ACL) JAKE GATEW For information, see STARLIN GIL AGE: 22 BOI BATS & THROWS: E HIGH SCHOOL: — FULL NAME: Starlin FOR STARLIN GIL AGE: 22 BOI BATS & THROWS: — FULL NAME: Starlin FULL NAME: Starlin FULL NAME: Starlin FULL NAME: Starlin	RRN: Jul ROWS: AVG .232 ARCIJ RRN: Au .eft 3-0 2022 A L L RRN: Ma Right A Abrah AVG .303 .303	y 26, 21 Right usel Garrier 45 45 A gs. 11, 2 Is Garcier ERA 4.24	2000 ir Brito AB 2125	R 14 14 14 15 16 17 17 17 18 18 18 18 18 18 18	H 29 0 nn. Rafae	INJUID NOT	URED -	RESID ACQU COLLE SIGNE R RBI 1 21 RESID ACQU COLLE SIGNE R RBI 1 21 RESID ACQU COLLE SIGNE IP 40.1	LAY League LAY ES: Sai REE: D BY: SH 0 ES: An REED: GE: D BY: H 45 ES: Hig REED: D BY: H 1 League LAY	nto Dissigne Rusbee SF H 2 zoate Signe N/A R 28 Domin SF H 0 e Seas	ominidas i das i d	htern brera BB 25 /Z ntern 5	(Angeles of the content of the conte	al freels) SO 24 al free BBB 18 al freels) SO 19	HT.: 6 e agei	5-2 so 48 so GD 48 so GD 66 so	WT. 2 WT. 2 WT. 2 WT. 2	021 G OE G OE S S S S S S S S S S S S S S S S S S S	BA 1 1 1 1 1 1 1 1 1 1 1 1 1 1 1 1 1 1 1



AGE: 22 BOR	N: Jar	n. 11.	2000 ir	n Davi	d. Pan	ama			RESID	ES: Da	vid. F	anaı	ma			нт	:: 5-	10	WT.:		RHP
BATS & THROWS: R		,	2000		u, . u	umu			ACQL		Signe		intern	atio	nal fre						
	- EE 11-											c	-la- /		la\						
FULL NAME: Julio G Year Club	Oπ ID	arra ERA		-	CG	GF S	НО	sv	SIGNE					nge HB				so		DI/	
Year Club 2019—Angels (DSL)	1-2	9.2		GS 2	0	0	0	0	12.2	21	13	13		<u>пв</u> 1	BE		BB 0	13	WP 0	BK 0	.382
Angels (AZL)	1-2	3.73		3	0	1	0	0	31.1	30	16	13		0			0	34	4	0	.248
2020—		2.0	7 22	10					Minoi					_	20			07	_	_	220
2021—Inland Empire MINOR TOTALS	5-7 7-11	3.61 5.6 1		10 15	0 0	5 6	0 0	1 1	95.2 139.2	87 138	58 87	39 65	-	5 6			1 1	87 134	6 10	2 2	.239
JOSE GOMEZ																					INF
	N: De	c. 10,	1996 i	n Cara	icas, V	Z.			RESID	ES: Ca	racas	, VZ				нт	:: 5-	11	WT.:	175	
BATS & THROWS: R HIGH SCHOOL: —	ight								-	IRED: GE: -	_	d as	a min	or le	ague	free	age	nt, D	ec. 17	, 202	1
FULL NAME: Jose A	ntonic	Gom	Ω7									ndo F	ernan	ا حما	2. Orl:	nde	۰ M	adina	(Rock	ioc)	
Year Club	AVG	G	AB	R	н	2B	3B	HR	RBI	SH		HBP		IBB	so	SB	CS				P
2014—Rockies (DSL)		67	243	36	64	13	1	0	18	7	0	6	17	0	33	20	12				
2015—Rockies (DSL)		66	220	35	66	13	1	2	28	8	1	13	16	0	25	12	7	1			
2016—Grand Junction		66	267	54	98	14	2	3	51	6	2	6	23	1	24	23	13	-			
2017—Phillies (GCL)		2	6	1	3	0	0	0	1	0	0	0	0	0	0	0	0	(
Asheville	.324	81	318	54	103	20	2	4	33	6	1	8	18	0	57	18	11	3			
Clearwater	.250	22	92	8	23	2	0	0	3	1	0	1	4	0	19	0	1	3	.27	2 .28	89
018—Clearwater	.224	103	357	33	80	7	2	1	24	11	0	2	15	1	65	7	2	12	.26	3 .25	9
019—Clearwater	.348	14	46	4	16	4	0	0	6	1	0	0	5	0	14	0	1	(.43	5 .41	2
Reading	.253	91	292	31	74	10	3	3	30	1	4	5	20	1	73	5	6	7	.33	9 .30	8 1
020—					E	DID NO	T PLA	Y - No	o Minoi	· Leagu	ie Sea	son									
021—Hartford	.247	64	219	25	54	10	0	3	17	0	0	1	13	0	62	7	1	4	.33	3 .29	2
- 11	.202	29	84	13	17	2	1	2	6	0	1	0	6	0	30	0	1	3	3 .32	1 25	3 1
Albuquerque	.202	29	04	13	1,	_			U	U	1	0	U	U	50	_				1 .2.	,,
	.279	605	2144	294	598	95	12	18	217	41	9	42	-	-	402	92	55	46			_
MINOR TOTALS	.279					_			-		_		-	-						0 .33	3 11 RHF
MINOR TOTALS MIGUEL GOM AGE: 17 BOR	.279 EZ N: Jar	605		294	598	95	12	18	217	41 ES : Sa	9 n Mią	42 guelit	137 :o, Par	3 ama	402	92 HT	55	2	WT.:	1 70	3 11
MINOR TOTALS MIGUEL GOM AGE: 17 BOR BATS & THROWS: R	.279 EZ N: Jar	605	2144	294	598	95	12	18	RESID ACQU	41 ES: Sa URED:	n Mig Signe	42 guelit	137	3 ama	402	92 HT	55	2	WT.:	1 70	3 11
MINOR TOTALS MIGUEL GOM AGE: 17 BOR	.279 EZ N: Jar	605	2144	294	598	95	12	18	RESID ACQU	41 ES : Sa	n Mig Signe	42 guelit	137 :o, Par	3 ama	402	92 HT	55	2	WT.:	1 70	3 11
MINOR TOTALS MIGUEL GOM AGE: 17 BOR BATS & THROWS: R	.279 IEZ IN: Jar ight	605 n. 1, 2	2144 005 in	294 San M	598 ligueli	95 to, Pa	nama	18	RESID ACQUI	41 ES: Sa IIRED:	n Mig Signe	42 guelit	o, Pan intern	ama atio	nal fro	HT ee a	:: 6- gent	46 2 t, Jan.	WT.:	170 022	3 11 RHF
MIGUEL GOM MIGUEL GOM AGE: 17 BOR BATS & THROWS: R HIGH SCHOOL: — FULL NAME: Miguel	.279 IEZ IN: Jar ight	n. 1, 2	2144 005 in	294	598 ligueli	95 to, Pa	nama	18 3 SV	RESID ACQU COLLI SIGNI	41 ES: Sa IIRED: EGE: — ED BY:	n Mig Signe - Raul R	42 guelit	o, Pan intern	ama ation	nal fro	HT ee a	55	2	WT.:	1 70	3 11 RHI
MIGUEL GOM MIGUEL GOM AGE: 17 BOR BATS & THROWS: R HIGH SCHOOL: — FULL NAME: Miguel	.279 IEZ IN: Jar ight	605 n. 1, 2	2144 005 in	294 San M	598 ligueli	95 to, Pa	nama	18 3 SV	RESID ACQUI	41 ES: Sa IIRED: EGE: — ED BY:	n Mig Signe - Raul R	uelited as	o, Pan intern	ama atio	nal fro	HT ee a	:: 6- gent	46 2 t, Jan.	WT.:	170 022	3 11 RHF
MIGUEL GOM AGE: 17 BOR BATS & THROWS: R HIGH SCHOOL: — FULL NAME: Miguel YENDY GOME	.279 IEZ IN: Jar ight Ange W-L	605 n. 1, 2 el Gom ERA	2144 005 in	San M	598 ligueli CG W	95 to, Pa GF 5	nama	18 3 SV	RESID ACQU COLLI SIGNI IP	ES: SallRED: EGE: — ED BY: H but in	n Mig Signe - Raul <u>R</u> 2022	guelited as	to, Pan intern talez (A	ama ation	nal fre	HT ee a	55 :: 6- gent	2 t, Jan.	WT.: 15, 2	170 022 BK	3 11
MIGUEL GOM AGE: 17 BOF BATS & THROWS: R HIGH SCHOOL: — FULL NAME: Miguel fear Club YENDY GOME AGE: 18 BOF	.279 IEZ IN: Jaright I Ange W-L IXI: De	605 n. 1, 2 el Gom ERA	2144 005 in	San M	598 ligueli CG W	95 to, Pa GF 5	nama	18 3 SV	RESID ACQU COLLI SIGNI IP	ES: SallRED: EGE: — ED BY: H but in	n Mig Signe - Raul <u>R</u> 2022	guelited as	o, Pan intern	ama ation	nal fre	HT ee a	55 :: 6- gent	2 t, Jan.	WT.:	170 022 BK	BA
MIGUEL GOM AGE: 17 BOF BATS & THROWS: R HIGH SCHOOL: — FULL NAME: Miguel fear Club YENDY GOME AGE: 18 BOF	.279 IEZ IN: Jaright I Ange W-L IXI: De	605 n. 1, 2 el Gom ERA	2144 005 in	San M	598 ligueli CG W	95 to, Pa GF 5	nama	18 3 SV	RESID ACQUESTION OF THE PROPERTY OF THE PROPER	41 ES: Sa IRED: EGE: — D BY: H but in	n Mig Signe - Raul R 2022	guelited as Gonz ER	to, Pan intern talez (A	ama ation Ange HB	nal fro	HTTee a	55 :: 6- gent	2 t, Jan. SO	WT.: 15, 2	170 022 BK	BA
MIGUEL GOM AGE: 17 BOR BATS & THROWS: R HIGH SCHOOL: — FULL NAME: Migue YENDY GOME AGE: 18 BOR BATS & THROWS: R	.279 IEZ IN: Jaright I Ange W-L IXI: De	605 n. 1, 2 el Gom ERA	2144 005 in	San M	598 ligueli CG W	95 to, Pa GF 5	nama	18 3 SV	RESID ACQUE SIGNIF IP Donal de	41 ES: Sa IRED: EGE: — D BY: H but in	n Mig Signe - Raul R 2022	guelited as Gonz ER	to, Parrintern	ama ation Ange HB	nal fro	HTTee a	55 :: 6- gent	2 t, Jan. SO	WT.: 15, 2	170 022 BK	BA
MIGUEL GOM AGE: 17 BOR AGE: 17 BOR SATS & THROWS: R HIGH SCHOOL: — FULL NAME: Migue fear Club YENDY GOME AGE: 18 BOR SATS & THROWS: R HIGH SCHOOL: —	.279 IEZ tN: Jar ight I Ange W-L	605 n. 1, 2 el Gom ERA	2144 005 in nez A G	San M	598 ligueli CG W	95 to, Pa GF 5	nama	18 3 SV	RESID ACQUE SIGNIF IP COLLI	ES: SallRED: EGE: — ED BY: H but in ES: SallRED: EGE: —	n Mig Signe - Raul R 2022	guelited as Gonzancisco	to, Parrintern	3 ama aatior Ange HB	nal fre	HTTee a	55 :: 6- gent	2 t, Jan. SO	WT.: 15, 2	170 022 BK	BA
MIGUEL GOM AGE: 17 BOR AGE: 17 BOR AGE: 18 BOR AGE: 1	.279 IEZ tN: Jar ight I Ange W-L	605 n. 1, 2 el Gom ERA	2144 005 in nez A G	San M	598 ligueli CG W	95 to, Pa	12 nnama	18 3 SV	RESID ACQUE SIGNIF IP COLLI	ES: SallRED: EGE: — ED BY: H but in ES: SallRED: EGE: —	n Mig Signe - Raul R 2022	guelited as Gonzancisco	to, Pari interni ralez (A HR	3 ama aatior Ange HB	nal fre	HT ee a	55 :: 6- gent	2 t, Jan. SO	WT.: 15, 2	170 022 BK	BA
MIGUEL GOM AGE: 17 BOR AGE: 17 BOR AGE: 18	.279 IEZ RN: Jar ight I Ange W-L IN: De ight Germ	605 n. 1, 2	2144 005 in nez A G	San M GS n Pepi	tigueli CG W	95 to, Pa	12 nnama	18 SV ofessio	RESID ACQUE SIGNIE IP COLLI SIGNIE ACQUE COLLI SIGNIE SIGNIE SIGNIE SIGNIE SIGNIE COLLI COLLI SIGNIE COLLI SIGNIE COLLI	ES: SallRED: EGE: — but in ES: SallRED: EGE: — ED BY:	9 n Mię Signe Raul R 2022	guelitied as Gonz ER	o, Parrintern de la lez (A HR	ama ation Ange HB	mal from BE	HT ee a	55 :: 6- gent BB	22 so so 22 tt, Mai	WT.: 15, 2 WP	170 022 BK	BA RHI
MIGUEL GOM AGE: 17 BOR BATS & THROWS: R HIGH SCHOOL: — FULL NAME: Miguel fear Club	EZ N: Jar ight I Ange W-L RN: De ight Germ W-L 1-4	605 1. 1, 2 1 Gomera. 1 Gomera. 1 Gomera. 6.59	2144 005 in nez A G	San M GS n Pepi	598 ligueli CG W	95 tto, Pa GF 5	nama seho ke pro	18 SV ofession	RESID ACQUESIGNIE IP COLLI SIGNIE IP COLLI SIGNIE IP COLLI SIGNIE IP COLLI SIGNIE IP	ES: Sa IIRED: EGE: — ED BY: H but in ES: Sa IIRED: EGE: —	9 n Mig Signe Raul R 22022	guelit ed as Gonz ER	o, Parrintern de la lez (A HR	ama ation Ange HB	nal from BB	HT ee a	55 :: 6- gent	2 2 so so so	WT.: 15, 2 WP	170 022 BK 170 2021	BA RHI
MIGUEL GOM AGE: 17 BOR AGE: 17 BOR AGTS & THROWS: R HIGH SCHOOL: — FULL NAME: Miguel YENDY GOME AGE: 18 BOR BATS & THROWS: R HIGH SCHOOL: — FULL NAME: Yendy Year Club JENRRY GON	EZ N: Jar ight Ange W-L EX SER IN: De ight EX IN: De ight Ange III III III III III III III III III I	605 n. 1, 2 el Gom ERA 6.59 EZ	2144 005 in nez A G 2003 i	San M GS n Pepi GS 8	S98 CG W CG CG O	95 to, Pa GF 5 fill ma GF 5 2	nama BHO DR O	18 SV ofession	RESID ACQUES SIGNING PROPERTY OF THE PROPERTY	HES: Sa HIRED: EGE: — HES: Sa HIRED: EGE: — ED BY: HES: Sa HIRED: EGE: — ED BY: HED: EGE: — ED BY: HES: EGE: — ED BY: ED B	n Mig Signe - Raul R 2022 n Frar Signe - Jochy R	guelitied as Gonz ER acciscos ed as	o, Parrintern alez (/ HR o de Maintern alez (/ HR o de Maintern alez (/ HR o de Maintern alez (/ S o d	ama ation Ange HB	nal from BB	HT HT HT	SS 6-gent	22 t, Jan. SO 22 22 29	WT.: 15, 2 WP WT.: wr.: rch 9,	170 022 BK 170 2021	BA RHI
MIGUEL GOM AGE: 17 BOR AGE: 17 BOR AGE: 17 BOR AGE: 18 BOR AGE: 10 BOR AGE: 10 BOR AGE: 10 BOR AGE: 20 BOR	EZ N: Jar ight I Ange W-L I Common Minimum EZ IN: De ight Germ W-L 1-4 ZAL IN: Jun	605 n. 1, 2 el Gom ERA 6.59 EZ	2144 005 in nez A G	San M GS n Pepi GS 8	S98 CG W CG CG O	95 to, Pa GF 5 fill ma GF 5 2	nama BHO DR O	18 SV ofession	RESID ACQUE COLLI SIGNI IP DONAL DE COLLI SIGNI IP DONAL DE COLLI IP 41.0	ES: Sa RES: Sa	n Mig Signed Raul R 2022	guelited as Gonzelle	co, Parrintern co, Parrintern calez (HR	ama ation Ange HB	nal fro	HTT HTT	55 ∴: 6- gent BB ∴: 6- gent BB ○: 5-	2 2 50 50 29 110	WT.: 15, 2 WP WT.: wr.: wr.: wr.: wr.: wr.: wr.: wr.: wr	BK 1700 2021 BK 1 160	BA RHI
MIGUEL GOM AGE: 17 BOR AGE: 17 BOR AGE: 17 BOR AGE: 18 BOR AGE: 20 BOR BATS & THROWS: R BATS & THROWS: L AGE: 20 BOR BATS & THROWS: L	EZ N: Jar ight I Ange W-L I Common Minimum EZ IN: De ight Germ W-L 1-4 ZAL IN: Jun	605 n. 1, 2 el Gom ERA 6.59 EZ	2144 005 in nez A G 2003 i	San M GS n Pepi GS 8	S98 CG W CG CG O	95 to, Pa GF 5 fill ma GF 5 2	nama BHO DR O	18 SV ofession	RESID ACQUE COLLI SIGNI IP ACQUE COLLI SIGNI IP ACQUE COLLI SIGNI IP 41.0	ES: Sa IIRED: EGE: — ED BY: H but in ES: Sa IIRED: EGE: — ED BY: H 51	n Mig Signe - Raul R 2022 n Frar Signe - Jochy R 42	guelited as Gonzelle	o, Parrintern alez (/ HR o de Maintern alez (/ HR o de Maintern alez (/ HR o de Maintern alez (/ S o d	ama ation Ange HB	nal fro	HTT HTT	55 ∴: 6- gent BB ∴: 6- gent BB ○: 5-	2 2 50 50 29 110	WT.: 15, 2 WP WT.: wr.: wr.: wr.: wr.: wr.: wr.: wr.: wr	BK 1700 2021 BK 1 160	BA RHI
MIGUEL GOM AGE: 17 BOR BATS & THROWS: R HIGH SCHOOL: — "ULL NAME: Miguelear Club YENDY GOME AGE: 18 BOR BATS & THROWS: R HIGH SCHOOL: — "ULL NAME: Yendy (var Club 2021—Angels (DSL) JENRRY GON AGE: 20 BOR BATS & THROWS: L HIGH SCHOOL: —	.279 EZ N: Jange ight J Ange W-L Germ W-L 1-4 ZAL ZAL ZN: Juneft	605 a. 1, 2 cl Gomery ERV cc. 19, 6.59 EZ ne 7, 2	2144 005 in nez 2003 i mez A G 9 12	San M GS n Pepi R Merid	S98 CG W CG CG O	95 to, Pa GF 5 fill ma GF 5 2	nama BHO DR O	18 SV ofession	RESID ACQUESTION OF THE PROPERTY OF THE PROPER	ES: Sa BIRED: EGE: — But in Bu	n Mig Signe - Raul R 2022 n Frar Signe - Jochy R 42	gueliti ed as Gonz ER acciscced as y Cabb ER 30	o de Maintern rera (// HR	ama ation Ange HB Ange HB 10	nal fro	HT H	SS 6-gent BB 0	2 t, Jan. SO 2 t, Mai 2 t, Mai 29	WT.: 15, 2 WP WT.: 15, 2 WP WT.: 6, 20	BK 1700 2021 BK 1 160	BA RHI
MIGUEL GOM AGE: 17 BOR AGE: 17 BOR AGE: 18 BOR AGE: 10 BOR JENERY GON AGE: 20 BOR AGE: 20 BOR AGE: 30 BOR AGE: 30 BOR AGE: 40 BOR AGE: 50 BOR AGE: 50 BOR AGE: 50 BOR AGE: 10	.279 IEZ IN: Jaright I Ange W-L IZ IN: De ight 1-4 IZ IX: Jurial I	605 1. 1, 2 Gometic	2144 005 in 1005 in 2003 i 1005 in 1005 in	San M GS n Pepi 8 Merid	S98 ligueli CG W CG O	95 GF 5 GF 5 Icedo,	nama SHO DR BHO 0	SV ofession	RESID ACQUESTION OF THE PROPERTY OF THE PROPER	ES: Sa IIRED: GE: — D BY: H but in ES: Sa IIRED: GE: — ST IIRED: GE: — GE: — ST IIRED: GE: — ST IIRED: GE: — ST IIRED: GE: — GE: — ST IIRED: GE: — ST IIRED: GE: — ST IIRED: GE: — GE: — ST IIRED: GE: —	n Mig Signe - Raul R2022 n Frar Signe - Jochy R42	gueliti ed as Gonz ER aciscced as y Cab ER 30 Venned as	aco, Parrintern co, Parrintern calez (/ : HR co de Ma intern rera (// : HR co 5	ama ation Ange HB Ange HB 10	nal from the state of the state	HTTee a	SS S: 6-gent SB O S: 5-gent SB O S S S S S S S S S S S S S S S S S	22 t, Jan. SO 29 20 10 t, July a (Angle Jack)	WT.: 15, 2 WP WT.: rch 9, 17 WT.: 6, 20 gels)	170 022 BK 170 2021 BK 1 160 17	BA RHI
MIGUEL GOM AGE: 17 BOR AGE: 17 BOR AGE: 18 BOR AGE: 10 BOR AGE: 10 BOR AGE: 10 BOR AGE: 20	I Ange W-L I Ange	605 1. 1, 2 1. Gom ERA 6.59 EZ De 7, 2 GONZAI ERA	2144 005 in nez A G 2003 i mez A G 2001 in	San M GS n Pepi 8 Merid ittes GS	S98 ligueli CG W CG O CG CG CG CG	95 GF S GF S GF S GF S	nama BHO DR BHO 0	SV ofession SV O	RESID	ES: Sa IIRED: GE: — H but in ES: Sa IIRED: ES: M H 51 ES: Sa IIRED: GE: — 51 ES: M IIRED: GE: — 51 ES: M IIRED: GE: — ED: BY: H IIRED:	n Mig Signe - Raul R 2022 n Frar Signe - Jochy R 42	guelitied as Gonz ER acciscced as Cab ER 300 Venned as	o, Parrintern o de Mi intern rera (/ HR 5	ama ation Ange HB ation 10	nal from the state of the state	HTTee a	SS S: 6-gent SB O S: 5-gent SB S O S: 5-gent SB S S S S S S S S S S S S S S S S S S	so so 29 10 t, July	WT.: 15, 2 WP WT.: rch 9, 17 WT.: 6, 20 WP	170 022 BK 170 2021 BK 160 17	BA RHI
MIGUEL GOM AGE: 17 BOR BATS & THROWS: R HIGH SCHOOL: — FULL NAME: Miguel rear Club YENDY GOME AGE: 18 BOR SATS & THROWS: R HIGH SCHOOL: — FULL NAME: Yendy rear Club COLI — Angels (DSL) JENRRY GON AGE: 20 BOR SATS & THROWS: L HIGH SCHOOL: — FULL NAME: Yendy rear Club COLI — Angels (DSL)	I Ange W-L CALL TO THE TENT OF THE TENT O	605 1. 1, 2 1. Gom ERA 1. Cc. 19, 6.59 EZ EZ GGOnzal ERA 3.50	2003 in 2003 i mez A G 12001 in lez Bern A G 6 13	San M GS N Pepi B Merid S 11	S98 ligueli CG W CG O CG O	95 GF S GF S Inexue	nama BHO DR BHO 0	SV O	RESID ACQUE COLLISION IP 41.0	ES: Sa IRED: GGE: — ED BY: H but in ES: Sa IRED: GGE: — ES: M IRED: EG: — ED: M The same of	n Mig Signe - Raul R 20222 n Frar Signe - Jochy R 42	guelitied as Gonz ER acciscced as Cab ER 300 Venned as ER 17	o, Parrintern intern in	ama ation Ange HB 10	s, DR nal from the state of the	HTTee a	SS Gent BBB O Site 5-gent on the BBB O Site 5-	22 SO 22 2t, Jan. 30 29 10 10 10, July 31 38	WT.: 15, 2 WP WT.: 6, 20 WP 7	170 022 BK 170 2021 BK 160 17	BA .300 LHI
MIGUEL GOM AGE: 17 BOR AGE: 17 BOR AGE: 18 BOR AGE: 20	IN: Jaright Ange W-L IN: Delight Ange W-L I-4 IN: Juright In: Ju	605 n. 1, 2 cl Gomer, etc. 19, etc. 1	2144 005 in nez A G 2003 i mez A G 9 12 2001 in lez Bera A G 6 13 4 10	San M GS N Pepi GS 8 Merid 11 4	S98 ligueli CG W Ullo Sal	GF S C C C C C C C C C C C C C C C C C C	nama SHO DR SHO 0 0 0	SV O O 1	RESID ACQUE COLLISION IP RESID ACQUE COLLISION IP 41.0 RESID ACQUE COLLISION IP 43.0 37.1	ES: Sa IIRED: GGE: — ED BY: H bbut in ES: Sa IIRED: GE: — 51 ES: M HIRED: GGE: — 51 BY: H 39 32	n Mig Signe Raul R 2022 n Frar Signe Jochy R 42 erida, Signe - Andr R 25 25	guelitied as Gonza EF 30 Vened as GEF 17 18	o, Parrintern alez (// HR de Maintern rera (// HR sezuela intern finern	ama ation Ange HB	Hon L BE	HTTee a	SS Gentlement Services Service	22 t, Jan. SO 22 t, Mai t, July SO 38 53	WT.: 15, 2 WP WT.: cch 9, 4 WT.: 6, 20 WP 7	BK 1600 17 BK 1 1 1 1 1 1 1 1 1 1 1 1 1 1 1 1 1 1	BA .23 .22
MIGUEL GOM AGE: 17 BOR AGE: 17 BOR AGE: 17 BOR AGE: 18 BOR AGE: 10 BOR AGE: 10 BOR AGE: 20	I Ange W-L CALL TO THE TENT OF THE TENT O	605 1. 1, 2 1. Gom ERA 1. Cc. 19, 6.59 EZ EZ GGOnzal ERA 3.50	2144 005 in nez A G 2003 i mez A G 9 12 2001 in lez Bera A G 6 13 4 10	San M GS N Pepi B Merid S 11	CG W CG O O O O O O O O O O O O O O O O O O	GF S Compared to the second s	nama shO DR ShO 0 0 0 0	SV	RESID ACQUE COLLISIGNI IP RESID ACQUE COLLISIGNI IP 41.0 RESID ACQUE COLLISIGNI IP 43.0 37.1 6.2	ES: Sa	n Mig Signe Raul R 2022 nn Frar Signe - Jochy R 42	guelitied as Gonza ER School Venned as FR 17 18 4	o, Parrintern alez (// HR de Maintern rera (// HR sezuela intern finern	ama ation Ange HB 10	s, DR nal from the state of the	HTTee a	SS Gent BBB O Site 5-gent on the BBB O Site 5-	22 SO 22 2t, Jan. 30 29 10 10 10, July 31 38	WT.: 15, 2 WP WT.: 6, 20 WP 7	170 022 BK 170 2021 BK 160 17	BA .23 .22
MIGUEL GOM AGE: 17 BOR BATS & THROWS: R HIGH SCHOOL: — FULL NAME: Miguel rear Club YENDY GOME AGE: 18 BOR BATS & THROWS: R HIGH SCHOOL: — FULL NAME: Yendy rear Club COLOR AND COLOR COLOR AND COLOR COLOR AND COLOR CO	IN: Jaright Ange W-L IN: Delight Ange W-L I-4 Jose (W-L I-4 3-2	605 n. 1, 2 cl Gomer, etc. 19, etc. 1	2144 005 in nez A G 2003 i mez A G 9 12 2001 in lez Bera A G 6 13 4 10	San M GS N Pepi GS 8 Merid 11 4	CG W CG O O O O O O O O O O O O O O O O O O	GF S Compared to the second s	nama shO DR ShO 0 0 0 0	18	RESID ACQUE COLLII SIGNII IP 41.0 RESID ACQUE COLLII IP 43.0 ACQUE COLLII IP 6.2 ACQUE ACQ	ES: Sa allIRED: GE: — DBY: H	n Mig Signe Raul R 2022 nn Frar Signe - Jochy R 42	guelitied as Gonza ER School Venned as FR 17 18 4	o, Parrintern alez (// HR de Maintern rera (// HR sezuela intern finern	ama ation Ange HB	Hon L BE	HTTee a	SS Gentlement Services Service	22 t, Jan. SO 22 t, Mai t, July SO 38 53	WT.: 15, 2 WP WT.: cch 9, 4 WT.: 6, 20 WP 7	BK 1600 17 BK 1 1 1 1 1 1 1 1 1 1 1 1 1 1 1 1 1 1	BA RHI .30
MIGUEL GOM AGE: 17 BOR AGE: 17 BOR AGE: 18 BOR AGE: 20	IN: Jaright Ange W-L IN: Delight Ange W-L I-4 Jose (W-L I-4 3-2	605 n. 1, 2 cl Gomer, etc. 19, etc. 1	2144 005 in 2003 i 2003 i mez 2001 in 2001 in	San M GS N Pepi GS 8 Merid 11 4	CG W CG O O O O O O O O O O O O O O O O O O	GF S Compared to the second s	nama shO DR ShO 0 0 0 0	18	RESID ACQUE COLLISIGNI IP RESID ACQUE COLLISIGNI IP 41.0 RESID ACQUE COLLISIGNI IP 43.0 37.1 6.2	ES: Sa allIRED: GE: — DBY: H	n Mig Signe Raul R 2022 nn Frar Signe - Jochy R 42	guelitied as Gonza ER School Venned as FR 17 18 4	o, Parrintern intern intern (A HR S S S S S S S S S S S S S S S S S S	ama ation Ange HB	Hon L BE	HTT	SS Gentlement Services Service	22 t, Jan. SO 22 t, Mai t, July SO 38 53	WT.: 15, 2 WP WT.: cch 9, 4 WT.: 6, 20 WP 7	BK 1600 17 BK 1 1 1 1 1 1 1 1 1 1 1 1 1 1 1 1 1 1	BA BA 30 CH





OSMY GREGI AGE: 23 BOI	RN: Ma	v 27. 1	L998 i	n San	Pedro	de M	lacori	is. DR	RESID	ES: Bo	ca C	hica.	DR			н	Г.: 6-7	2	WT.:	175	
BATS & THROWS: F		,, -		50		. ac		.5, 5		IRED:				r lea	gue f						
HIGH SCHOOL: —									COLLE						Buc .			., 500	,-		
FULL NAME: Osmy	Gragor	io								D BY:	Emi	lio Do	Loc	anto	c/Ed	dv T	alada	· /N/a	inorc		
fear Club	AVG	G	АВ	R	н	2B	3В	HR	RBI			HBP	BB.	IBB	50 SO	SB		GDP			PE
2016 — Mariners (DSL)	_	46	172	26	39	26	3	1	10	<u>эп</u> 2	<u>эг</u> 0	по Р 5	24	1	30	<u>эв</u> 6		2		_	
:016— Mariners (DSL)		50	191	28	42	7	3	2	23	6	3	2	17	0	70	14		2			
Everett	.222	5	18	1	42	0	0	0	3	0	0	0	2	0	10	1		0			
2018—Princeton	.245	39	143	25	35	6	2	3	21	1	2	4	15	0	31	6		4			-
2019 — Princeton 2019 — Bowling Greer		115	408	58	82	14	2	7	37	1	4	5	36		111	19		9	.297		
2020—	201	110	.00	50	1				Minor	Leaau	• Sec		50	·					,	,	
2021 — Bowling Green	162	38	130	14	21	7	0	1	13	2	1	0	8	0	36	1	1	6	.238	.20	19
MINOR TOTALS	.210		1062	152	223	39	10	14	107		10	16		1	288	47			.305		
FERNANDO G	211AN	۸DE	:																		SHE
				Decemb	- 1 - 0	1/-		-1-	DECID	FC. D		1 n C n	\/		مام		.		1A/T .	_	XIIII
	RN: Jun	e 21, 2	003 IN	Puert	o La C	ruz, ve	enezu	eia		ES: Pu							Г.: 6-		WT.:		
BATS & THROWS: F	kignt									IRED: S	sign	ea as	inter	natio	nai ti	ee a	igent	, Jan.	15, 20)21	
HIGH SCHOOL: — FULL NAME: Ferna	ndo Ios	a Gua	nara l	Rodria	11107				COLLE	GE: — D BY: I	Ende	ar Go	172 0	, 2, Λ	ndra	: Ga	rcia (Λησοί	c)		
fear Club	W-L	ERA	G	GS	CG	GF S	НО	sv	IP	Н	R						BB	so	WP	ВК	ВА
2021—Angels (DSL)	4-1	1.96	9	9	1	0	1	0	46.0	40	13				•	1	0	49	5	2	.23
Angels (ACL)	0-0	0.00		1	0	0	0	0	4.0	1	0					0	0	4	0	0	.07
MINOR TOTALS	1-4	1.80	10	10	1	0	1	0	50.0	41	13	10	0		5	1	0	53	50	20	.21
DENZER GUZ	MAN																				INI
	RN: Feb		004 in	San P	edro	de Ma	coris	. DR	RESID	ES : Sar	n Per	dro d	e Ma	oris.	DR	н	Г.: 6-:	1	WT.:	180	
		,						,										_			
BAIS & IHROWS: F	Right								ACOU	IRFD: 9	Sign	ed as	inter	natio	nal fr	ee a	gent	lan 1	15 20	21	
	Right									IRED: S	Sign	ed as	inter	natio	nal fr	ee a	gent,	Jan.	15, 20	21	
HIGH SCHOOL: —	Ü	D.							COLLE	GE: —						ee a	gent,	, Jan. 1	15, 20	21	
HIGH SCHOOL: — FULL NAME: Denze	er Guzm			В	u	20	20	ШΒ	COLLE	GE: — D BY: I	Dom	ingo	Garci	a (Ar	igels)						р.
HIGH SCHOOL: — FULL NAME: Denze Year Club	er Guzm AVG	G	AB	<u>R</u>	H 30	2B	3B	HR 3	COLLE SIGNE RBI	GE: — D BY: I SH	Dom SF	ingo HBP	Garci BB	a (Ar IBB	igels) SO	SB	cs	GDP	SLG	ОВ	_
HIGH SCHOOL: — FULL NAME: Denze Year Club 2021—Angels (DSL)	er Guzm AVG .213	G 44		R 21	<u>н</u> 30	2B	3B	HR 3	COLLE	GE: — D BY: I	Dom	ingo	Garci	a (Ar	igels)		cs		SLG	OB .31	1 1
HIGH SCHOOL: — FULL NAME: Denze Year Club 2021—Angels (DSL)	er Guzm AVG .213	G 44	AB						COLLE SIGNE RBI	GE: — D BY: I SH	Dom SF	ingo HBP	Garci BB	a (Ar IBB	igels) SO	SB	cs	GDP	SLG	OB .31	•
HIGH SCHOOL: — FULL NAME: Denze Year Club 2021—Angels (DSL) EMILKER GU	er Guzm AVG .213	44 N	AB 141	21	30	10			SIGNE RBI 27	GE: — D BY: I SH	Dom <u>SF</u> 2	ingo HBP 1	Garci BB	a (Ar IBB	igels) SO	SB 11	cs	GDP 3	SLG	OB .31	1 1
HIGH SCHOOL: — FULL NAME: Denze Year Club 2021—Angels (DSL) EMILKER GU AGE: 23 BOI	er Guzm AVG .213 ZMA RN: Feb	44 N	AB 141	21	30	10			SIGNE RBI 27	GE: — D BY: I SH 0	Dom SF 2	ningo HBP 1	Garci BB 20	a (Ar IBB 0	so 24	SB 111	cs 7	GDP 3	SLG .362	OB .31	1 1
BATS & THROWS: F HIGH SCHOOL: — FULL NAME: Denze Year Club 2021—Angels (DSL) EMILKER GU AGE: 23 BOI BATS & THROWS: F HIGH SCHOOL: —	er Guzm AVG .213 ZMA RN: Feb	44 N	AB 141	21	30	10			SIGNE RBI 27	GE: — D BY: I SH 0 ES: Cai	Dom SF 2	ningo HBP 1	Garci BB 20	a (Ar IBB 0	so 24	SB 111	cs 7	GDP 3	SLG .362	OB .31	1 1
HIGH SCHOOL: — FULL NAME: Denze Year Club 2021—Angels (DSL) EMILKER GU AGE: 23 BOI BATS & THROWS: F HIGH SCHOOL: —	er Guzm AVG .213 ZMA RN: Feb Right	G 44 N o. 10, 1	141 1999 ii	21 n Cara	30	10			COLLE SIGNE RBI 27 RESID ACQU COLLE	GE: — D BY: I SH 0 ES: Cai	Dom SF 2 acas	ningo HBP 1 s, VZ ed as	Garci BB 20 inter	a (An IBB 0	so 24 nnal fi	SB 11 H	CS 7 T.: 5-:	GDP 3 10	SLG .362 WT.: 9, 20	OB .31	1 1
HIGH SCHOOL: — FULL NAME: Denze fear Club 2021—Angels (DSL) EMILKER GU AGE: 23 B01 BATS & THROWS: F HIGH SCHOOL: — FULL NAME: Emilke	er Guzm AVG .213 ZMA RN: Feb Right	G 44 N o. 10, 1	141 1999 ii	21 n Cara	30	10 /Z			COLLE SIGNE RBI 27 RESID ACQU COLLE	GE: — D BY: I SH 0 ES: Cai	Dom SF 2 acas	ningo HBP 1 s, VZ ed as	Garci BB 20 inter	a (Ar IBB 0 natio	so 24 nal fi	SB 11 HTee a	CS 7 T.: 5-:	GDP 3	SLG .362 WT.: 9, 20	OB .31	RHI
HIGH SCHOOL: — FULL NAME: Denze fear Club 2021—Angels (DSL) EMILKER GU AGE: 23 BOI 3ATS & THROWS: FHIGH SCHOOL: — FULL NAME: Emilke fear Club	er Guzm AVG .213 ZMA RN: Feb Right	G 44 N . 10, 10	AB 141 1999 in	21 n Cara	30	10 /Z	1	3	RESID ACQU COLLE	GE: — D BY: I SH 0 ES: Car IRED: ! GE: — D BY: J	Dom SF 2 racas Sign	ningo HBP 1 s, VZ ed as y Cab	Garci BB 20 inter	a (Ar IBB 0 natio	so 24 nnal fi	SB 11 HTee a	CS 7 F.: 5-: agent	GDP 3 10 1, May	SLG .362 WT.: 9, 20	OB : .31 160 17	T 1
HIGH SCHOOL: — FULL NAME: Denze fear Club 2021—Angels (DSL) EMILKER GU AGE: 23 BOI BATS & THROWS: F HIGH SCHOOL: — FULL NAME: Emilke fear Club 2017—Angels (DSL)	er Guzm AVG .213 ZMA RN: Feb Right er Jose W-L	44 N 0. 10, 1 Guzma	AB 141 1999 in an Bec G 17	21 n Cara	30 acas, \	10 /Z GF 5	1	3 SV	RESID ACQU COLLE SIGNE IP	GE: — D BY: I SH 0 ES: Car IRED: S GE: — D BY: J	Dom SF 2 racas Signo	ningo HBP 1 s, VZ ed as y Cab ER	Garci BB 20 inter	a (Ar IBB 0 natio	ngels) SO 24 nnal fi	SB 11 HTee a	CS 7 7.: 5-: agent n, Jr.	GDP 3 10 , May (Ange SO	SLG .362 WT.: 9, 20 ls) WP	OB 31 160 17	BA .16
HIGH SCHOOL: — FULL NAME: Denze fear Club 2021—Angels (DSL) EMILKER GU AGE: 23 BOI BATS & THROWS: F HIGH SCHOOL: — FULL NAME: Emilke fear Club 2017—Angels (DSL)	er Guzm AVG .213 ZMA RN: Feb Right er Jose W-L 6-0	G 44 N 20. 10, 1 Guzma ERA 1.02	AB 141 1999 in Bed G 17 11	21 n Cara omon GS 1	30 acas, \	10 /Z GF 5	1 SHO 0	3 <u>sv</u> 0	RESID ACQU COLLESIGNE IP 44.0	GE: — D BY: SH 0 ES: Cai IRED: ! GE: — D BY: H 24	Dom SF 2 racas Signoloch	ningo HBP 1 s, VZ ed as y Cab ER	Garci BB 20 inter rera HR	a (An IBB 0 natio	ngels) SO 24 nal fr	SB 11 HTree a	7 7 7 7 7 7 7 7 8 9 9 9 9 9 9 9 9 9 9 9 9	10 (Ange 50 30	SLG .362 WT.: 9, 20 ls) WP	0B .31 160 17 BK 0	BA .16
HIGH SCHOOL: — FULL NAME: Denze Year Club 2021 — Angels (DSL) EMILKER GU AGE: 23 BOI BHGH SCHOOL: — FULL NAME: Emilke Year Club 2017 — Angels (DSL) 2018 — Angels (AZL) Orem	er Guzm AVG .213 ZMA RN: Feb Right er Jose W-L 6-0 1-2	Guzma ERA 1.02 3.38	AB 141 1999 in Bed G 17 11	21 omon GS 1 9	30 acas, \	10 /Z GF 5	5 HO 0 0	3 SV 0 0	RESID ACQUICOLLE SIGNE IP 44.0 37.1	GE: — D BY: SH 0 ES: Cai IRED: ! GE: — D BY: H 24 36	Dom SF 2 racas Signoloch R 8	s, VZ ed as y Cab	Garci BB 20 inter rera HB	a (Ar IBB 0 onation	ngels) SO 24 nnal fi	SB 11 HTree a Thou	CS 7 7.: 5-: agent n, Jr. BB 3 0	GDP 3 10 , May (Ange SO 30 31	SLG .362 WT.: 9, 20 ls) WP 2 3	0B .31 160 17 BK 0	BA .16 .25
HIGH SCHOOL: — FULL NAME: Denze fear Club 2021—Angels (DSL) EMILKER GU AGE: 23 BOI BATS & THROWS: F HIGH SCHOOL: — FULL NAME: Emilke fear Club 2017—Angels (DSL) Orem 2019—Orem	er Guzm AVG .213 ZMA RN: Fet Right er Jose W-L 6-0 1-2 0-1	G 44 N 0. 10, 1 Guzma ERA 1.02 3.38 4.70	AB 141 1999 in Bee G 17 11 2	21 omon GS 1 9 12	30 acas, \	10 /Z GF 5 8 0 0 1	5 HO 0 0 0 0 0	3 SV 0 0 0 0	RESID ACQUE COLLE SIGNE IP 44.0 37.1 7.2	GE: — D BY: 1 0 ES: Car IRED: 5 GE: — D BY: 1 4 36 6 63	Pracasisignos SSignos SSignos A 4 4 4 2 2 Sec	s, VZ ed as y Cab ER 5 14 4 33	Garci BB 20 inter rera HB	a (Ar IBB 0 onation	ngels) SO 24 nnal fi	SB 11 HTree a Thorean 1 Thorean 7 4	CS 7 7.: 5-: 5-: 9 9 9 9 9 9 9 9 9 9 9 9 9 9 9 9 9 9 9	GDP 3 10 5, May (Ange SO 30 31 5 59	SLG .362 WT.: 9, 20 ls) WP 2 3 0 8	OB31 160 17 BK 0 0 0	BA .16 .25
HIGH SCHOOL: — FULL NAME: Denze fear Club 2021—Angels (DSL) EMILKER GU AGE: 23 BOI AGE: 23 BOI BHIGH SCHOOL: — FULL NAME: Emilke fear Club 2017—Angels (DSL) Orem 2020— 1020—Inland Empire	2MA 2MA RN: Fet Right 6-0 1-2 0-1 3-7 e 3-5	Guzma ERA 1.02 3.38 4.70 4.82 2.26	AB 141 1999 in Bed G 17 11 2 15	21 omon GS 1 9 1 12 0	30 CG 1 0 0 0 0 0	10 /Z GF 5 8 0 0 1 DID NO	5HO 0 0 0 0 0 0 0 0 T PLA	3 SV 0 0 0 0 0 0 0 12	RESID ACQUICOLLE SIGNE IP 44.0 37.1 7.2 61.2 Minor 51.2	GE: — D BY: I SH 0 ES: Cai IRED: S GE: — D BY: J H 24 36 6 63 League 43	2 2 2 2 2 2 2 2 2 2 2 2 2 2 2 2 2 2 2	hingo high 1 1 1 2 5 14 4 33 33 33 33	Garci BB 20 20 inter	o (An IBB 0) (An IBB 1) (An	24 24 nnal fi nkie 3 B 1 1 3 1 5 1	SB 11 HT ree a Thor B 1 7 4 4	CS 7 7.: 5-: 5-: 9gent 3 0 0 0 3	30 30 31 5 59 53	SLG .362 WT.: 9, 20 WP 2 3 0 8	OB : .31 160 17 BK 0 0 1 0	BA .16 .25 .23
HIGH SCHOOL: — FULL NAME: Denze fear Club 2021—Angels (DSL) EMILKER GU AGE: 23 BOI BATS & THROWS: F HIGH SCHOOL: — FULL NAME: Emilke fear Club 2011—Angels (DSL) 2018—Angels (AZL) Orem 2020— 2020—Inland Empire	2MA .213 .213 .2NA RN: Feb Right er Jose W-L 6-0 1-2 0-1 3-7	Guzma ERA 1.02 3.38 4.70 4.82	AB 141 1999 in 10 17 11 2 15	21 omon GS 1 9 12	30 acas, \ cg 1 0 0 1	10 /Z GF 9 8 0 0 1 DID NO	5HO 0 0 0 0 0 0 0 7T PLA	3 SV 0 0 0 0 0 0 0 12	RESID ACQU COLLE SIGNE IP 44.0 37.1 7.2 61.2 Minor	GE: — D BY: I SH 0 ES: Cai IRED: ! GE: — D BY: J H 24 36 6 63 League	Pracasisignos SSignos SSignos A 4 4 4 2 2 Sec	hingo high 1 1 1 2 5 14 4 33 33 33 33	Garci BB 20 20 inter	o (An IBB 0) (An IBB 1) (An	24 24 nnal fi nkie 3 B 1 1 3 1 5 1	SB 11 HT ree a Thor B 1 7 4	CS 7 7.: 5-: 5-: 8 7.: 5-: 9 7.: 5-: 0 7.: 5-: 0 7.: 5-: 0 8.: 0 9.: 0 9.: 0	GDP 3 10 5, May (Ange SO 30 31 5 59	SLG .362 WT.: 9, 20 ls) WP 2 3 0 8	OB 3.31 160 17 BK 0 0 0 1	1 1
HIGH SCHOOL: — FULL NAME: Denze Year Club 2021—Angels (DSL) EMILKER GU AGE: 23 B01 BATS & THROWS: F HIGH SCHOOL: — FULL NAME: Emilke Year Club 2017—Angels (DSL) Orem 2020— 2020—Inland Empire MINOR TOTALS	Pr Guzm AVG .213 ZMA RN: Feb Right er Jose W-L 6-0 1-2 0-1 3-7 e 3-5 13-15	Guzma ERA 1.02 3.38 4.70 4.82 2.26	AB 141 1999 in Bed G 17 11 2 15	21 omon GS 1 9 1 12 0	30 CG 1 0 0 0 0 0	10 /Z GF 5 8 0 0 1 DID NO	5HO 0 0 0 0 0 0 0 0 T PLA	3 SV 0 0 0 0 0 0 0 12	RESID ACQUICOLLE SIGNE IP 44.0 37.1 7.2 61.2 Minor 51.2	GE: — D BY: I SH 0 ES: Cai IRED: S GE: — D BY: J H 24 36 6 63 League 43	2 2 2 2 2 2 2 2 2 2 2 2 2 2 2 2 2 2 2	hingo high 1 1 1 2 5 14 4 33 33 33 33	Garci BB 20 20 inter	o (An IBB 0) (An IBB 1) (An	24 24 nnal fi nkie 3 B 1 1 3 1 5 1	SB 11 HT ree a Thor B 1 7 4 4	CS 7 7.: 5-: 5-: 9gent 3 0 0 0 3	30 30 31 5 59 53	SLG .362 WT.: 9, 20 WP 2 3 0 8	OB : .31 160 17 BK 0 0 1 0	BAA .166 .255 .23 .26 .21' .22
HIGH SCHOOL: — FULL NAME: Denze fear Club 2021—Angels (DSL) EMILKER GU AGE: 23 B01 BATS & THROWS: F HIGH SCHOOL: — FULL NAME: Emilke fear Club 2017—Angels (DSL) Orem 2020— 2020—Inland Empire MINOR TOTALS	Pr Guzm AVG .213 ZMA RN: Feb Right er Jose W-L 6-0 1-2 0-1 3-7 e 3-5 13-15	Guzma ERA 1.02 3.38 4.70 4.82 2.26	AB 141 1999 in Bed G 17 11 2 15	21 omon GS 1 9 1 12 0	30 CG 1 0 0 0 0 0	10 /Z GF 5 8 0 0 1 DID NO	5HO 0 0 0 0 0 0 0 0 T PLA	3 SV 0 0 0 0 0 0 0 12	RESID ACQUICOLLE SIGNE IP 44.0 37.1 7.2 61.2 Minor 51.2	GE: — D BY: I SH 0 ES: Cai IRED: S GE: — D BY: J H 24 36 6 63 League 43	2 2 2 2 2 2 2 2 2 2 2 2 2 2 2 2 2 2 2	hingo high 1 1 1 2 5 14 4 33 33 33 33	Garci BB 20 20 inter	o (An IBB 0) (An IBB 1) (An	24 24 nnal fi nkie 3 B 1 1 3 1 5 1	SB 11 HT ree a Thor B 1 7 4 4	CS 7 7.: 5-: 5-: 9gent 3 0 0 0 3	30 30 31 5 59 53	SLG .362 WT.: 9, 20 WP 2 3 0 8	OB : .31 160 17 BK 0 0 1 0	BA .166 .25 .23 .26 .21 .22
HIGH SCHOOL: — FULL NAME: Denze fear Club 2021—Angels (DSL) EMILKER GU BATS & THROWS: F HIGH SCHOOL: — FULL NAME: Emilke fear Club 2017—Angels (DSL) 2018—Angels (AZL) Orem 2020— 2020—Inland Empire MINOR TOTALS JOSE GUZMA	Pr Guzm AVG .213 ZMA RN: Feb Right er Jose W-L 6-0 1-2 0-1 3-7 e 3-5 13-15	G 44 N 0. 10, 1 0. 10, 1 1.02 3.38 4.70 4.82 2.26 3.07	AB 1411 1999 ii 1999 ii 17 11 2 15 35 80	21 21 21 21 21 21 21 21 21 21 21 21 21 2	30 acas, \\ CG 1 0 0 0 1	10 /Z GF 5 8 0 0 1 DID NO	1 0 0 0 0 0 0 0 0 0 0 0 0 0 0 0 0 0 0 0	3 SV 0 0 0 0 0 0 0 12	RESID ACQU COLLE SIGNE IP 44.0 37.1 7.2 61.2 0 Minor 51.2 202.1	GE: — D BY: I SH 0 ES: Cai IRED: S GE: — D BY: J H 24 36 6 63 League 43	2 racas: Signal loch: R 8 16 42 26 96	s, VZ ed as y Cab ER 5 14 4 33 ason 13 69	Garci BB 20 inter rera ()	a (An IBB 0) on a line of the	24 24 nnal fi nkie 3 B 1 1 3 1 5 1	## HT Thoree a Thoree 4 4 4 4 4 4 4 4 4 4 4 4 4 4 4 4 4 4	CS 7 7.: 5-: 5-: 9gent 3 0 0 0 3	GDP 3 110 (Ange SO 30 31 5 59 53 178	SLG .362 WT.: 9, 20 WP 2 3 0 8	OBB31 160 17 BK 0 0 0 1 0 1	BA .16 .25 .23
HIGH SCHOOL: — FULL NAME: Denze fear Club 2021—Angels (DSL) EMILKER GU BASE 323 B01 BASE & THROWS: F HIGH SCHOOL: — FULL NAME: Emilke fear Club 2017—Angels (DSL) 2018—Angels (AZL) Orem 2019—Orem 2020— 1019—Orem 2020—Inland Empire MINOR TOTALS JOSE GUZMA AGE: 21 B01	er Guzm AVG .213 ZMA RN: Feb Right er Jose W-L 6-0 1-2 0-1 3-7 2 3-5 13-15	G 44 1.00	AB 1411 1999 ii 1999 ii 17 11 2 15 35 80	21 21 21 21 21 21 21 21 21 21 21 21 21 2	30 acas, \\ CG 1 0 0 0 1	10 /Z GF 5 8 0 0 1 DID NO	1 0 0 0 0 0 0 0 0 0 0 0 0 0 0 0 0 0 0 0	3 SV 0 0 0 0 0 0 0 12	RESID 44.0 37.1 7.2 61.2 61.2 202.1	GE: — D BY: I SH 0 ES: Call IRED: 1 GE: — D BY: I H 24 6 6 6 63 League 43 172	racas Signification 16 8 16 4 42 26 96	s, VZ ed as y Cab ER 5 14 4 33 33 65	Garci BB 20 inter rera 8 HRR 0 2 0 10 10 10 10 10 10 10 1	a (An IBB 0 natio	nal finkie nkie nkie 1 1 1 1 1 1 1 1 1 1 1 1 1 1 1 1 1 1 1	SB 11 HT ree a a Thoras 1	CS 7 7: 5-: 5-: 8BB 3 0 0 0 3 6	GDP 3 110 (Ange SO 30 31 5 59 53 178	SLG .362 WT.: 9, 20 WP 2 3 0 8 2 15	OBB : .31 160 17 BK 0 0 0 1 162	BA .166 .25 .23 .26 .21 .22
HIGH SCHOOL: — FULL NAME: Denze fear Club 2021—Angels (DSL) EMILKER GU AGE: 23 BOI HIGH SCHOOL: — FULL NAME: Emilke fear Club 2017—Angels (DSL) 2018—Angels (AZL) Orem 2020— 2020—Inland Empire VINOR TOTALS JOSE GUZMA AGE: 21 BOI BATS: Switch THE	ZMA 213 ZMA RN: Feb Right 6-0 1-2 0-1 3-7 13-15	G 44 1.00	AB 1411 1999 ii 1999 ii 17 11 2 15 35 80	21 21 21 21 21 21 21 21 21 21 21 21 21 2	30 acas, \\ CG 1 0 0 0 1	10 /Z GF 5 8 0 0 1 DID NO	1 0 0 0 0 0 0 0 0 0 0 0 0 0 0 0 0 0 0 0	3 SV 0 0 0 0 0 0 0 12	RESID 44.0 37.1 7.2 61.2 61.2 202.1	GE: — D BY: I SH 0 ESS: Call IRED: 1 GE: — D BY: I H 24 36 6 63 League 43 172	racas Signification 16 8 16 4 42 26 96	s, VZ ed as y Cab ER 5 14 4 33 33 65	Garci BB 20 inter rera 8 HRR 0 2 0 10 10 10 10 10 10 10 1	a (An IBB 0 natio	nal finkie nkie nkie 1 1 1 1 1 1 1 1 1 1 1 1 1 1 1 1 1 1 1	SB 11 HT ree a a Thoras 1	CS 7 7: 5-: 5-: 8BB 3 0 0 0 3 6	GDP 3 110 (Ange SO 30 31 5 59 53 178	SLG .362 WT.: 9, 20 WP 2 3 0 8 2 15	OBB : .31 160 17 BK 0 0 0 1 162	BA .166 .25 .23 .26 .21 .22
HIGH SCHOOL: — FULL NAME: Denze fear Club 2021—Angels (DSL) EMILKER GU AGE: 23 BOI AGE: 23 BOI AGE: 23 BOI 2015—Angels (DSL) EMILKER GU AGE: 21 BOI AGE:	2	Guzma ERA 1.02 3.38 4.70 4.82 2.26 3.07	AB 141 141 1999 iii 1999 iii 17 11 2 15 35 80	21 21 21 21 21 21 21 21 21 21 21 21 21 2	30 acas, \\ CG 1 0 0 0 1	10 /Z GF 5 8 0 0 1 DID NO	1 0 0 0 0 0 0 0 0 0 0 0 0 0 0 0 0 0 0 0	3 SV 0 0 0 0 0 0 0 12	RESID ACQU COLLE SIGNE P RESID ACQU COLLE SIGNE IP 44.0 37.1 7.2 61.2 Minor 51.2 202.1 RESID ACQU COLLE	GE: — D BY: I SH 0 ESS: Can IRED: SGE: — D BY: H 24 36 6 3 43 172 ESS: Sar IRED: SGE: — GGE: — GGE: GGE: GGE: GGE: GGE: GG	Pooms SF 2 2 2 2 2 2 2 2 2 2 2 2 2 2 2 2 2 2	s, VZ ed as y Cabb EF 5 14 4 33 asson 13 69	Garci BB 20 inter rera & HRR 2 20 3 30 10 inter inter	natio	nnal fr nnal fr nnal fr nnal fr nnal fr	SB 11 HT ree a a Thoras 1	CS 7 7: 5-: 5-: 8BB 3 0 0 0 3 6	GDP 3 110 (Ange SO 30 31 5 59 53 178	SLG .362 WT.: 9, 20 WP 2 3 0 8 2 15	OBB : .31 160 17 BK 0 0 0 1 162	BAA .166 .255 .236 .226 .21
HIGH SCHOOL: — FULL NAME: Denze fear Club (2021—Angels (DSL) EMILKER GU AGE: 23 BOI SAITS & THROWS: F HIGH SCHOOL: — FULL NAME: Emilke fear Club (2017—Angels (DSL) (2018—Angels (AZL) (2019—Orem (2020— (2020—Inland Empire WINOR TOTALS JOSE GUZIM AGE: 21 BOI HIGH SCHOOL: — FULL NAME: JOSE A	213 2MA RRN: Fet Right er Jose W-L 0-1 1-2 0-1 3-7 2 3-5 13-15 AN RRN: Segr	Guzma ERA 1.02 3.38 4.70 4.82 2.26 3.07	AB 141 141 1999 iii 1999 iii 17 11 2 15 35 80	21 21 21 21 21 21 21 21 21 21 21 21 21 2	30 acas, \\ CG 1 0 0 0 1	10 /Z /Z /S	5HO 0 0 0 0 0 0 0 0 0 0 0 0 0 0 0 0 0 0 0	3 SV 0 0 0 0 0 0 12 12	RESID ACQU COLLE SIGNE P 44.0 37.1 7.2 61.2 Minor 51.2 202.1 RESID ACQU COLLE SIGNE SIGNE SIGNE SIGNE SIGNE SIGNE	GE: — D BY: I SH 0 0 0 0 0 0 0 0 0 0 0 0 0 0 0 0 0 0	Pracasisignos Signos Si	s, VZ ed as y Cab ER 5 14 4 33 65 Comin ed as k Teje	Garci BB 20 inter rera 8 10 20 3 10 10 10 10 10 10 10 10 10 10 10 10 10	natio	nal from the state of the state	HT HT 4 4 HT eee a	CS 7 7 F.: 5-: 5-: 8BB 3 0 0 0 3 6 6	GDP 3 110 (Ange 50 30 31 5 59 53 178	SLG .362 WT.: 9, 20 ls) WP 2 3 0 8 2 15	OBB31 160 17 BK 0 0 0 1 0 1 162 118	BA .16 .25 .23 .26 .21
HIGH SCHOOL: — FULL NAME: Denze fear Club 2021—Angels (DSL) EMILKER GU AGE: 23 BOI BIGH SCHOOL: — FULL NAME: Emilke fear Club 2017—Angels (DSL) 2018—Angels (AZL) Orem 2019—Orem 2020—Inland Empire MINOR TOTALS JOSE GUZMI AGE: 21 BOI 3ATS: Switch THE HIGH SCHOOL: — FULL NAME: JOSE A GEAR CLUB AGE: 21 BOI 3ATS: Switch THE HIGH SCHOOL: — FULL NAME: JOSE A fear Club	zr Guzm AvG	G 44 N 0. 10, 10, 10, 10, 10, 10, 10, 10, 10, 10,	AB 141 141 141 1999 iii 141 15 15 15 2000 2000 2000	21 21 21 21 21 21 21 21 21 21 21 21 21 2	30 30 30 30 30 30 30 30 30 30 30 30 30 3	GF 5 8 0 0 1 1 DDD NO 24 33	1	3 SSV 0 0 0 0 17 - No	RESID ACQUE 11. T. 2002.1	GE: — D BY: I SH 0 0 0 0 0 0 0 0 0 0 0 0 0 0 0 0 0 0	Pracasisignos Signos Si	s, VZ ed as y Cab ER 5 14 4 33 33 65 Domini ed as	Garci BB 20 inter rera 8 2 0 5 10 ngo, E inter eda (A BB	natio	nal from the state of the state	SB 11 HT ree a a Thorac 11 Thorac 11 HT ree a a SB	CS 7 T.: 5-: 5-: 8BB 3 0 0 0 3 6 6 T.: 5-: gent, CS CS	GDP 3 10 10 (Angee SO 30 31 5 59 178 11 Feb.	SLG 362 WT.: 9, 20 ls) WP 2 3 0 8 2 15 WT.:	OB	BA .16 .25 .23 .26 .21 .22
HIGH SCHOOL: — FULL NAME: Denze fear Club 1021—Angels (DSL) EMILKER GU AGE: 23 BOI AGE: 23 BOI AGIS & THROWS: F HIGH SCHOOL: — FULL NAME: Emilke fear Club 1017—Angels (DSL) 1020— 1020—Inland Empire 1020—Inland Empire 1030—Inland Empire 1040—Inland Empire 1050 GUZIM 1050 GUZIM 1061—Angels (DSL) 1071—Angels (DSL)	er Guzm AVG	G 44 N 10, 10, 10, 11 Guzmmer 10, 10, 11 1.02 2.26 3.07 bt. 15, Right Guzmis G 44	AB 141 141 141 1999 iii 141 15 15 35 80 2000 2000 2000	21 21 21 21 21 21 21 21 21 21 21 21 21 2	30 30 30 30 30 30 30 30 30 30 30 30 30 3	10 /Z /Z /S	1 0 0 0 0 0 0 0 0 0 0 0 0 0 0 0 0 0 0 0	3 SV 0 0 0 0 0 0 12 12	RESID ACQU COLLE SIGNE P 44.0 37.1 7.2 61.2 Minor 51.2 202.1 RESID ACQU COLLE SIGNE SIGNE SIGNE SIGNE SIGNE SIGNE	GE: — D BY: I SH 0 0 0 0 0 0 0 0 0 0 0 0 0 0 0 0 0 0	Pracasisignos Signos Si	s, VZ ed as y Cab ER 5 14 4 33 65 Comin ed as k Teje	Garci BB 20 inter rera 8 10 20 3 10 10 10 10 10 10 10 10 10 10 10 10 10	natio	nal from the state of the state	SB 11 HT ree a a Thorist 1	CS 7 7 7.: 5-: 9gent 3 0 0 0 3 6 7.: 5-: 9gent 3 0 0 0 3 6	GDP 3 10 (Ange s0 30 31 5 59 178 11 Feb.	SLG .362 WT.: 9, 20 WP 2 3 0 8 2 15 WT.: 226, 20	OB	BAA .166 .25 .23 .26 .21 .22 IN
IGH SCHOOL: — IULL NAME: Denze lear Club 021—Angels (DSL) EMILKER GU IGE: 23 BOI AMTS & THROWS: F IGH SCHOOL: — IULL NAME: Emilke lear Club 017—Angels (DSL) 018—Angels (AZL) 07em 020— 020—Inland Empire INNOR TOTALS IOSE GUZMA INGE: 21 BOI INGE: 21 BO	zr Guzm AvG	Guzma ERA 1.02 3.38 4.70 4.82 2.26 3.07 bt. 15, Right Guzma Guzma Guzma 444 49	AB 141 141 141 1999 iii 141 15 15 15 2000 2000 2000	21 21 21 21 21 21 21 21 21 21 21 21 21 2	30 30 30 30 30 30 30 30 30 30 30 30 30 3	10 /Z /Z /S	5HO 0 0 0 0 0 0 0 0 0 0 0 0 0 0 0 0 0 0 0	3 SV 0 0 0 0 17 - No 12 12 HR 1 1 1	RESID 44.0 37.1 7.2 61.2 202.1 RESID ACQUE SIGNE FIRE RESID ACQUE SIGNE RESID ACQUE RBII 7	GE: — D BY: I SH 0 0	Dommon SF 2 2 2 2 2 2 2 2 2 2 2 2 2 2 2 2 2 2	singo HBP 1 s, VZ ed as FF 14 4 33 65 Domini ed as k Tejee HBP 2	Garci BB 20 inter rera 8 20 3 10 ngo, E inter cda (A BB 21	natio	nal from the state of the state	SB 11 HT ree a Thoring 1 7 4 4 5 1 H3 6 3	CS 7 7.: 5-: 5-: 8BB 3 0 0 0 3 6 6 CS 3 1	GDP 3 10 10 (Angee SO 30 31 5 59 178 11 Feb.	SLG .362 WT.: 9, 20 Is) WP 2 3 0 8 2 15 WT.: 226, 20 SLG .412 .240	OBB : .311 160 17 BK 0 0 0 1 162 118 OB : .399 .300	BAA .166 .25 .23 .26 .21 .22 IN
HIGH SCHOOL: — FULL NAME: Denze fear Club 2021—Angels (DSL) EMILKER GU AGE: 23 BOI BIGH SCHOOL: — FULL NAME: Emilke fear Club 2017—Angels (DSL) 2018—Angels (AZL) Orem 2020—Inland Empire MINOR TOTALS JOSE GUZMI AGE: 21 BOI BATS: Switch THH HIGH SCHOOL: — FULL NAME: Jose A fear Club 2018—Angels (DSL) 2019—Angels (DSL) 2019—Angels (DSL) 2019—Angels (DSL) 2019—Angels (DSL) 2019—Angels (DSL) Orem	2 MA AVG 213 2 MA RRN: Fet 6-0 1-2 0-1 3-7 2 3-5 13-15 AN RRN: Sep RRN: Sep AVG 2 282 .189	G 44 N 10, 10, 10, 11 Guzmmer 10, 12 1,02 1,	AB 141 141 141 141 141 141 15 15 15	21 21 21 21 21 21 21 21 21 21 21 21 21 2	30 30 30 30 30 30 30 30 30 30 30 30 30 3	10 /Z /Z /S	5HO 0 0 0 0 0 0 0 0 0 0 0 0 0 0 0 0 0 0 0	3 SSV 0 0 0 0 17 - No 12 12 12	RESID ACQU COLLE RESID 44.0 37.1 7.2 61.2 01.2 02.1 02.1 03.1 03.1 03.1 04.1 05.1 05.1 05.1 05.1 05.1 05.1 05.1 05	GE: — D BY: I SH 0 0	Dommon SF 2 2 2 2 2 2 2 2 2	singo HBP 1 1 Ss, VZ ed as FF 14 4 33 33 69 Domili ed as k Teje HBP 2 0	Garci BB 20 inter rera 8 HR 20 3 10 10 10 10 10 10 10 10 10	natio	nal from the state of the state	SB 11 HT ree a a Thorist 1	CS 7 7.: 5-: 5-: 8BB 3 0 0 0 3 6 CS gent, Second S	GDP 3 10 (Ange SO 30 31 5 59 11 Feb.	SLG 362 WT.: 9, 20 Is) WP 2 3 0 8 2 15 WT.: 226, 20 SLG .412 .240	OBB : .311 160 17 BK 0 0 0 1 162 118 OB : .399 .300	BAA .166 .255 .231 .222 IN
HIGH SCHOOL: — FULL NAME: Denze fear Club 2021—Angels (DSL) EMILKER GU AGE: 23 BOI BAITS & THROWS: F HIGH SCHOOL: — FULL NAME: Emilke fear Club 2020—ROTE OF THE SCHOOL: — FULL NAME: Emilke fear Club 2020—Inland Empire WINOR TOTALS JOSE GUZMA AGE: 21 BOI BATS: Switch THE HIGH SCHOOL: — FULL NAME: JOSE A FULL NAME: J	r Guzm AVG 213	Guzmm. 1.02 3.38 4.70 4.82 2.26 3.07 bt. 15, Right Guzmm. G 44 49 6	AB 141 141 141 141 141 141 15 15 15	21 21 21 21 21 21 21 21 21 21 21 21 21 2	30 30 30 30 30 30 30 30 30 30 30 30 30 3	10 /Z /Z /S	5HO 0 0 0 0 0 0 0 0 0 0 0 0 0 0 0 0 0 0 0	3 SSV 0 0 0 0 0 12 12 12 12 13 14 17 17 18 18 18 18 18 18 18 18 18 18	RESID 44.0 37.1 7.2 202.1 RESID ACQU COLLE SIGNER RESID ACQU COLLE SIGNER RESID ACQU COLLE SIGNER RESID ACQU COLLE SIGNER RESID 7 17	GE: — D BY: I SH 0 0	Dommon SF 2 2 2 2 2 2 2 2 2	singo HBP 1 1 Ss, VZ ed as FF 14 4 33 33 69 Domili ed as k Teje HBP 2 0	Garci BB 20 inter rera 8 10 10 10 10 10 10 10 10 10 1	natio	nal frinkie 3 B 11) 3 1 12 5 3 22 56 6	SB 11 HT ree a Thore SB 11 Thore SB 11 Thore SB 11 Thore SB 12 Thore SB 13 Thore SB 13 Thore SB 14 Thore Thore	CS 7 7.: 5-: 5-: 9genth 3 0 0 0 3 6 C: 5-: 5-: 9genth 3 0 0 0 0 3 6	GDP 3 10 (Ange SO 30 31 5 59 11 Feb.	SLG 362 WT.: 9, 20 8 2 15 WT.: 226, 20 SLG .412 .240 .208	OB 1600 177 BK 0 0 0 1 162 118 OB 0 0 1 162 178	BAA .166 .255 .233 .266
HIGH SCHOOL: — FULL NAME: Denze fear Club 2021—Angels (DSL) EMILKER GU BAGE: 23 BOI BATS & THROWS: F HIGH SCHOOL: — FULL NAME: Emilke fear Club 2017—Angels (DSL) 2018—Angels (AZL) Orem 2020— 2020—Inland Empire WINOR TOTALS JOSE GUZMA AGE: 21 BOI BATS: Switch THE HIGH SCHOOL: — FULL NAME: Jose A fear Club 2018—Angels (DSL) 2019—Angels (DSL) 2019—Angels (DSL) 2019—Angels (DSL) 2019—Angels (DSL) 2019—Angels (DSL) 2019—Angels (AZL)	r Guzm AVG 213	Guzma ERA 1.02 3.38 4.70 4.82 2.26 3.07 bt. 15, Right Guzma Guzma Guzma 444 49	AB 141 1999 in Bee G 17 11 2 15 35 80 2000 20000 AB 131 175 24	21 21 21 21 21 21 21 21 21 21 21 21 21 2	30 acas, \\ CG 1 0 0 0 L 0 1 arto Do H 37 33 35 5 L	10 GF 5 8 0 0 1 10 24 33 00 00 24 33 00 00 00 00 00 00 00 00 0	1 0 0 0 0 0 0 0 0 0 0 0 0 0 0 0 0 0 0 0	3 SSV 0 0 0 0 17 - No 12 12 12	RESID 44.0 37.1 7.2 61.2 202.1 RESID ACQUESTION MINOR TO 1.7 1.7 1.7 1.7 1.7 1.7 1.7 1.7 1.7 1.7	GE: — D BY: I SH 0 0 0 0 0 0 0 0 0 0 0 0 0 0 0 0 0 0	2 com SF 2 com Signature 16 com Signatur	singo HBP 1 1 1 1 1 1 1 1 1 1 1 1 1 1 1 1 1 1 1	Garci BB 20 inter rera 8 HR 20 3 10 10 10 10 10 10 10 10 10	nation of the state of the stat	nal from the state of the state	SB 11 HT ree a Thoring 1 7 4 4 5 1 H3 6 3	CS 7 I.: 5-: agent agent 0 0 0 3 6 C: 5-: gent, I.: 5-: 3 1 0 7	GDPP 3 100 (Ange SO) 31 5 59 53 178 11 , Feb. GDP	SLG .362 WT.: 9, 20 ls) WP 2 3 0 8 2 15 WT.: 226, 20 SLG .412 .240 .208	OB : .31 160 17 BK 0 0 1 162 118 OB : .39 1.30 1.30 1.30 1.30 1.30 1.30 1.30 1.30	BAA .16 .25 .23 .26 .21 .22 IN



MO HANLEY LHP BORN: July 19, 1999 in St. Thomas, US Virgin Islands RESIDES: Tampa, FL HT.: 6-2 BATS & THROWS: Left ACQUIRED: 13th round of 2021 First-Year Player Draft HIGH SCHOOL: Chamberlain HS (Tampa, FL) COLLEGE: Adrian College FULL NAME: Jahshimo Shakeem Hanley SIGNED BY: Jayson Durocher (Angels) GF SHO SV CG ER HR HB BB IBB SO WP W-L ERA IΡ H R Will make professional debut in 2022 HOUSTON HARDING LHP BORN: May 22, 1998 in Coldwater, MS RESIDES: Walls, MS **BATS & THROWS: Left** ACQUIRED: Signed as minor league free agent, July 21, 2021 HIGH SCHOOL: Evangelical Christian School (TN) **COLLEGE:** Mississippi State University FULL NAME: Charles Houston Harding SIGNED BY: N/A Year Club W-L ERA GS CG GF SHO SV ΙP н R HR ΗВ вв IBB so WP BAA 0 0 0 5.0 5 2 0 0 0 .250 2021-Angels (ACL) 0-0 3.60 2 0 0 2 0 1 0 5 Rocket City 5 40 n n n 7 n n n Ω 318 0-0 n 5.0 3 3 1 n 3 MINOR TOTALS 0-0 4.50 n n n 10.0 12 n n .286 AARON HERNANDEZ RHP BORN: Dec. 2, 1996 in Corpus Christi, TX RESIDES: Denver. CO HT.: 6-1 WT.: 170 BATS & THROWS: Right ACQUIRED: Third round of 2018 First-Year Player Draft HIGH SCHOOL: Foy H. Moody HS (Corpus Christi, TX) COLLEGE: Texas A&M-Corpus Christi FULL NAME: Aaron Alexander Hernandez SIGNED BY: Rudy Vasquez (Angels) W-L GS CG GF SHO SV so 2018-DID NOT PLAY 2019-Inland Empire 1-4 4.46 20 0 72.2 75 46 .269 2020-DID NOT PLAY - No Minor Leggue Season 2021-Tri-City 1-2 1.93 5 5 0 0 0 18.2 11 4 0 0 13 0 20 1 0 .175 Rocket City 3-4 7 11 10 44 1 52 7 58 278 11 1 n n n 44 35 3 31 n 1 n MINOR TOTALS 5-10 4.98 36 30 n 135.2 138 86 75 10 n 159 11 .261 RHP BRYAN HERNANDEZ BORN: May 25, 2004 in Sabana de la Mar, DR RESIDES: San Pedro de Macoris, DR BATS & THROWS: Right ACQUIRED: Signed as international free agent, April 20, 2021 HIGH SCHOOL: -COLLEGE: -SIGNED BY: Domingo Garcia (Angels) FULL NAME: Bryan Hernandez Year Club W-L **ERA** G GS CG GF SHO SV н R ER HR HB IBB so WP вк BB 2021—Angels (DSL) 1-2 1.96 13 n Ω 23.0 12 2 6 18 Λ 21 Λ .152 GABRIEL HERNANDEZ RHP **AGE: 20** BORN: Jan. 22, 2002 in Araya, VZ RESIDES: Araya, VZ HT.: 6-1 WT.: 160 BATS & THROWS: Right ACQUIRED: Signed as international free agent, July 2, 2018 HIGH SCHOOL: -COLLEGE: -FULL NAME: Gabriel Jose Hernandez Millan SIGNED BY: Ender Gonzalez & Marlon Urdaneta (Angels) GF SHO SV W-L ERA CG ΙP R ER HR HB BB 2019-DID NOT PLAY 2020-DID NOT PLAY - No Minor League Season 2021—Angels (ACL) 1-2 4.50 0 15 0 8 22.0 .244 22 13 11 10 **ALEJANDRO HIDALGO** RHP BORN: May 22, 2003 in Maracay, VZ RESIDES: Aragua, VZ HT.: 6-1 WT.: 160 ACQUIRED: Signed as international free agent, July 2, 2019 BATS & THROWS: Right HIGH SCHOOL: -COLLEGE: -FULL NAME: Alejandro Hidalgo SIGNED BY: Andres Garcia, Joel Chicarelli, Aneudi Mercado & Rusbell Cabrera (Angels) W-L GS CG GF SHO ΙP ER HR HB BB IBB SO WP ERA 4.67 26 18 14 6 **EDWIN HIDALGO** BORN: Aug. 12, 2003 in Atalaya, Panama **AGF: 18** RESIDES: Santiago, Panama HT.: 6-1 WT.: 177 BATS & THROWS: Right ACQUIRED: Signed as an international free agent, Jan. 15, 2021 HIGH SCHOOL: -COLLEGE: -SIGNED BY: Raul Gonzalez (Angels) FULL NAME: Edwin Zaid Hidalgo Osorio RBI SH SF HBP BB IBB SO Year Club AVG G AB н 2R **3**R HR SB CS GDP SLG OBP 2021-Angels (DSL) .220 10 0 31 356 36 118 26



ANGELS.COM



AA																					
CONNOR HIG	GINS	S																			LHP
AGE: 25 BOI	RN: Jul	y 21, 19	996 in	Allen	town	, PA			RESID	ES: Do	ougla	sville	, GA			Н	T.: 6-	5	WT.:	240	
	ROWS:									IIRED:						Yea	r Play	er Dr	aft		
HIGH SCHOOL: Parl				n, PA)						GE: A					•						
FULL NAME: Conno Year Club	W-L	ERA	G	GS	CG	GF	SHO	sv	IP	D BY:	Jayso R						IBB	so	WP	вк	ВАА
2018—Angels (AZL)	2-1	3.86	14	0	0	5	0	1	21.0	16	11				2 1		0	24	3	1	.198
Orem	0-0	0.00	2	0	0	1	0	0	1.0	0	0					1	0	0	1	0	.000
2019—Burlington Inland Empire	3-2	0.46 5.11	12 24	0	0	8 11	0	3	19.2 37.0	12 30	9 23	1 21			1 1		0	26 48	1	0	.167
2020—	0-3	3.11	24	U					lo Minoi				. 0	•		o	U	40	3	U	.224
2021—Rocket City	1-2	3.55	30	0	0	18	0	8	38.0	41	17	15					0	43	2	0	.283
Salt Lake VINOR TOTALS	0-1 6-9	12.00 3.96	8 90	0 0	0 0	4 47	0	0 15	6.0 122.2	6 105	8 68				7 8		0 0	5 146	3 13	0 1	.273 .230
			90	U	U	47	U	15	122.2	105	00	34	10		, ,	-	U	140			
<u>NILLIAM HO</u>	LME	<u>S</u>																	R	HP.	/DH
		c. 22, 2	ii 000	n Wya	ndot	te, MI				ES: Ta							T.: 6-		WT.:	185	
BATS & THROWS: F	_			(5						IIRED:		roun	d of 2	018	First-	Yea	r Play	er Dr	aft		
HIGH SCHOOL: We: FULL NAME: Willian				HS (D	etroit	t, MII)				GE: -		v Dor	ninau	o= (A	ngolo	٠,					
Pitching:	III Advit	ei noili	iles						SIGINI	D BY:	Diev	v Doi	ııııgu	ez (A	ingeis)					
ear Club	W-L	ERA	G	GS	CG	GF	SHO		IP	Н	R	ER	HR	_HE	3 B	В	IBB	so	WP	ВК	BAA
1018—	0.2	F 74	-	_		0			OT PITCH		12		,			_		25		^	220
O19—Angels (AZL) Orem	0-2 0-0	5.71 3.86	7	6 2	0	0	0	0	17.1 7.0	15 4	12 3					ь 4	0	25 13	8	0	.238 .182
2020—			_						oated at								-			-	
2021—Angels (ACL)	0-0		1	0	0	0	0	0 0	0.0	0	1	1			3 2	2	0	0	1 9	0	.000
VINOR TOTALS	0-2	5.55	10	8	0	0	0		24.1	19	16	15	- 4				0	38	9	0	.224
Batting: Year Club	AVG	G	АВ	R	н	2B	3В	н	R RBI	SH	SE	НВР	ВВ	IBB	so	SE	cs	GDP	SLG	OB	P E
2018—Angels (AZL)	.220	30	100	13	22	4			0 8	0	1	5	11	0	34	4					
2019—Angels (AZL)	.306	9	36	2	11	1	1		8 0	0	0	1	5	0	13	3					
Orem :020—	.429	2	7	1	10 NC	1 OT PLA	0 v - Do		1 6 ated at .	0 Angels	0 Alter	nate:	2 Trainir	0 na Sit	2	C	0	C	1.000	.55	6 0
021—Angels (ACL)	.150	8	20	1	3	0	0		0 1	0	0	0	1	19 31t 0	11	C	0 (C	.150	.19	0 0
INOR TOTALS	.252	41	143	16	36	6	1	. :	1 22	0	1	6	18	0	49	7	1	5	.329	.3	57 0
ZACH HUMP	HRE	YS																			C
or information, see	2022 A	ngels P	layers	Sectio	n.																
ORII HUNTE	R JR	₹.																			0F
		ne 7, 19	995 in	Pine I	Bluff,	AR			RESID	ES: No	orthr	idge,	CA			Н	T.: 6-	2	WT.:	180	
BATS & THROWS: F										IIRED:				2016	First-	Yea	r Play	er Dr	aft		
HIGH SCHOOL: Pro:	•		per, T	X)						EGE: U						IN)					
FULL NAME: Torii K				_		20	20			D BY:				_	,	cr		CDE		-	
Year Club 2017—Orem	.352	G 52	213	R 48	<u>H</u> 75	2B 10	3B 3		R RBI 1 28	<u>SH</u> 4	SF 0	HBP 7	BB 23	IBB 1	SO 44						
2018—Burlington	.255	97	381	59	97	14	8		2 27	0	4	4	44		106	24					
Inland Empire		13	55	4	18	1	1		0 1	1	0	2	2	0	18	5					
019—Inland Empire Orem	.251	73 4	259 15	29 3	65 3	7 1	4 0		1 27 0 2	1 0	1	7 0	38 0	1	76 6	16					
1020—	.200	-	13	,		DID NO			lo Minoi				Ü	Ü	Ü		. 0		.207	.20	.0 1
Rocket City	.239	91	293	37	70	14	1		7 24	2	1	3	31		109	12					
Salt Lake MINOR TOTALS	.125 . 268	5 391 :	16	3 183	2 330	0 47	0 17		1 2 2 111	0 8	0 6	0 23	2 140	0	7 366	71					
			1232	103	330	٠,	1,	1.	2 111	0	Ü	23	140	-	300	,,	. 10	10	.505		
KOLTON INGI	RAM																				LHP
		t. 21, 1	996 ir	Stoc	kbrid	ge, G	Д			ES: Ha							T.: 5-		WT.:		
BATS & THROWS: L									-	IIRED:	_				_		_			2, 20)21
HIGH SCHOOL: Lue FULL NAME: Koltor	_			cust G	rove,	GA)				GE: C D BY:						(Co	lumb	ous, G	۹)		
rock NAIVIE: ROROR	W-L	ERA	G	GS	CG	GF	SHO	sv	IP	ты от. Н	. DIY			(TIR		В	IBB	so	WP	вк	BAA
2019—Tigers East (GC		4.15	15	1	0	7	0	1	30.1	29	14				1 1		1	28	1	0	.252
2020—		2.00	^	_					No Mino							_		40		_	200
2021 Inland Empire 2021 Tri-City	0-1 1-0	3.09 5.23	8 16	0	0	6 5	0	4 2	11.2 20.2	9 15	5 12) 1	6 3	0	19 31	1 2	1 0	.209
2021 Rocket City	0-0	1.26	12	0	0	7	0	4	14.1	9	2					6	0	17	1	0	.184
MINOR TOTALS	2-2	3.74	51	1	0	25	0	11	77.0	62	33	32	. 4		1 3	6	1	95	5	1	.221



							HOST			BIR		mn	M								
JEREMIAH J	ACKS	SON					llike			HHH											N F
AGE: 22 BOF	RN: Ma		ii 000	n Anti	och, 1	N			RESID								.: 6-0		WT.: 1	165	
SATS & THROWS: R	-								ACQU			nd rou	ınd of	201	ii 8.	st-Ye	ar P	layer I	Draft		
HIGH SCHOOL: St. I						e, AL)			COLLE												
ULL NAME: Jerem			,						SIGNE			•									_
<u>ear Club</u> 2018—Angels (AZL)	.317	<u>G</u> 21	AB 82	13	26	2B 4	3B 2	HR 5	14	SH 0	SF 1	1BP 1	<u>ВВ I</u> 7	BB 0	SO 25	SB	<u>cs</u> 1	GDP 2	.598	.374	
Orem	.198	22	91	13	18	6	3	2	9	0	1	0	8	0	34	4	1	2	.395	.260	
1019—Orem	.266	65	256	47	68	14	2	23	60	0	6		24	0	96	5	1	4	.605	.333	
020—LAA	.200	05	250			T PLA			pated a							,	•	7	.003	.555	-
021—Inland Empire	.264	45	167	29	44	14	3	8	46	0	4		24	1	65	11	3	4	.527	.352	1
Angels (ACL)	.381	6	21	5	8	1	0	2	4	0	0	0	1	0	7	2	0	0	.714	.409	
INOR TOTALS	.266	159		107	164	39	10	40	133	0	12		64	1		28	6	12	.556	.336	
JORGE JIME	NEZ																			- 1	N
AGE: 19 BOF	RN: Jun	e 9, 20	002 in	Tinac	o, VZ				RESID	ES: Ti	naco,	VZ				HT	: 5-9)	WT.: 1	L50	
BATS & THROWS: R HIGH SCHOOL: —	light								COLLE		-	d as i	ntern	atio	nal fr	ee a	gent	, Sept	1, 20	18	
ULL NAME: Jorge I	Luis Jim	enez [Delgad	do					SIGNE	D BY:						Urda					
ear Club	AVG	G	AB	R	Н	2B	3B	HR	RBI	SH	SF I			BB	so	SB		GDP	SLG	OBF	
2019—Angels (DSL)	.296	43	159	28	47	5	2	0	23		2		28	0	27	13	4	1	.352	.400	1
2020— 2021—Angels (ACL)	.180	21	50	9	9 9	ND NC 1	T PLA 0	1Y - No O	o Minor 4	· Leagı 1	ie Sea. 1		10	0	10	4	0	0	.200	.323	
MINOR TOTALS	.268	64	209	37	56	6	2	0	27	3	3		38	0	37	17	4	1	.323	.381	
VICK JONES																				L	НΙ
	RN: Jan	. 22, 19	999 in	John:	s Cree	k, GA			RESID	ES: Jo	hns C	reek,	GA			НТ	: 6-7	7	WT.: 2		
ATS & THROWS: L									ACQU	IRED:	8th r	ound	of 20:	18 Fi	rst-Y	ear P	laye	r Draf	t		
HIGH SCHOOL: Cha	ttahoo	chee H	S (Joh	ins Cr	eek, 0	iA)			COLLE								,				
ULL NAME: Nichol					,	•			SIGNE		_					•					
ear Club	W-L	ERA	G	GS	CG	GF S	НО	SV	IP	Н	R	ER	HR	НВ	В	B II	зв	SO	WP	BK	<u>B</u> A
021—Angels (ACL)	1-0	ERA 3.27	7	0	0	1	0	0	11.0	10	6	4	0	1		3	0	15	1	1	.22
021—Angels (ACL) Inland Empire	1-0 9 0-0	3.27 13.50	7 3	0 0	0 0	1	0	0	11.0 3.1	10 5	6 5	4 5	0 1	1		3 3	0	15 4	1 0	1 0	.22
021—Angels (ACL) Inland Empire	1-0	ERA 3.27	7	0	0	1	0	0	11.0	10	6	4	0	1		3	0	15	1	1 0	.22
2021—Angels (ACL) Inland Empire MINOR TOTALS	1-0 9 0-0 1-0	3.27 13.50	7 3	0 0	0 0	1	0	0	11.0 3.1	10 5	6 5	4 5	0 1	1		3 3	0	15 4	1 0	1 0 1	.22 .33 .22
2021—Angels (ACL) Inland Empire MINOR TOTALS JAKE KALISH	1-0 9 0-0 1-0	3.27 13.50 6.91	7 3 10	0 0 0	0 0 0	1 1 2	0	0	11.0 3.1 14.1	10 5 15	6 5 11	4 5 9	0 1 1	1		3 3 6	0 0 0	15 4 19	1 0 1	1 0 1	.22 .33 .22
2021—Angels (ACL) Inland Empire MINOR TOTALS JAKE KALISH AGE: 30 BOR	1-0 2 0-0 1-0 RN: July	3.27 13.50 6.91	7 3 10	0 0 0	0 0 0	1 1 2	0	0	11.0 3.1 14.1	10 5 15 ES: Sc	6 5 11 ottsda	4 5 9 ale, A	0 1 1	1 0 1		3 3 6 HT	0 0 0	15 4 19	1 0 1 WT.: 2	1 0 1 L	.22 .33 .22
2021—Angels (ACL) Inland Empire MINOR TOTALS JAKE KALISH AGE: 30 BOF BATS: Switch THR	1-0 2 0-0 1-0 RN: July	3.27 13.50 6.91 7 9, 199 Left	7 3 10 91 in F	0 0 0 Red Ba	0 0 0 enk, N	1 1 2	0	0	11.0 3.1 14.1 RESID ACQU	10 5 15 ES: Sc	6 5 11 ottsda	4 5 9 ale, A	0 1 1 2 minor	1 0 1	ue f	3 6 HT	0 0 0	15 4 19	1 0 1 WT.: 2	1 0 1 L	.22 .33 .22
2021—Angels (ACL) Inland Empire MINOR TOTALS JAKE KALISH AGE: 30 BOF BATS: Switch THR HIGH SCHOOL: Red	1-0 2 0-0 1-0 RN: July ROWS: I	3.27 13.50 6.91 7 9, 199 Left	7 3 10 91 in F	0 0 0 Red Ba	0 0 0 enk, N	1 1 2	0	0	11.0 3.1 14.1 RESID ACQU	10 5 15 ES: Scoli RED :	6 5 11 ottsda Signe	4 5 9 ale, A	0 1 1 2 minor	1 0 1	ue f	3 6 HT	0 0 0	15 4 19	1 0 1 WT.: 2	1 0 1 L	.22 .33 .22
1021—Angels (ACL) Inland Empire WINOR TOTALS JAKE KALISH AGE: 30 BOF SATS: Switch THR HIGH SCHOOL: Red FULL NAME: Jacob	1-0 2 0-0 1-0 RN: July ROWS: I Bank F Louis K	3.27 13.50 6.91 7 9, 199 Left Regionalish	7 3 10 91 in F	0 0 0 Red Ba	0 0 0 ank, N	1 1 2 IJ	0 0 0	0 0 0	11.0 3.1 14.1 RESID ACQU COLLE SIGNE	10 5 15 ES: ScoliRED: EGE: G	6 5 11 ottsda Signe eorge Jim F	4 5 9 ale, Ai ed as r e Maso arr (R	0 1 1 2 minor on Un	1 1 leag	ue fi	3 6 HT ree a VA)	0 0 0 :: 6-2 gent	15 4 19 2 2 3, Mare	1 0 1 WT.: 2 ch 9, 2	1 0 1 1 210 022	.22 .33 .22
1021—Angels (ACL) Inland Empire MINOR TOTALS JAKE KALISH MGE: 30 BOF MATS: Switch THR MIGH SCHOOL: Red ULL NAME: Jacob lear Club	1-0 2 0-0 1-0 RN: July ROWS: I Bank F Louis K W-L	3.27 13.50 6.91 7 9, 199 Left Regionalish ERA	7 3 10 91 in F al HS (0 0 0 Red Ba	0 0 0 ank, N Silver	1 1 2 IJ , NJ)	0 0 0	0 0 0	11.0 3.1 14.1 RESID ACQU COLLE SIGNE IP	10 5 15 ES: So IIRED: EGE: G	6 5 11 ottsda Signe eorge Jim F	4 5 9 ale, A ed as r e Mase arr (R ER	0 1 1 2 minor on Un oyals) HR	leag	ue fi	3 6 HT ree a VA)	0 0 0 :: 6-2 gent	15 4 19	1 0 1 WT.: 2 ch 9, 2	1 0 1 210 022	.22 .33 . 22 HI
INOR TOTALS JAKE KALISH MGE: 30 BOF MATS: Switch THR HIGH SCHOOL: Red CULL NAME: Jacob ear Club 015—Royals (AZL)	1-0 2 0-0 1-0 RN: July ROWS: I Bank F Louis K	3.27 13.50 6.91 7 9, 199 Left Regionalish	7 3 10 91 in F al HS (0 0 0 Red Ba	0 0 0 ank, N	1 1 2 IJ	0 0 0	0 0 0	11.0 3.1 14.1 RESID ACQU COLLE SIGNE	10 5 15 ES: ScoliRED: EGE: G	6 5 11 ottsda Signe eorge Jim F	4 5 9 ale, Ai ed as r e Maso arr (R	0 1 1 2 minor on Un	1 1 leag	ue fi sity (3 6 HT ree a VA)	0 0 0 :: 6-2 gent	15 4 19 2 2 3, Mare	1 0 1 WT.: 2 ch 9, 2	1 0 1 210 022 BK	.22 .33 . 22 HI
IO21—Angels (ACL) Inland Empire Inland Empire Inland Empire MINOR TOTALS JAKE KALISH AGE: 30 BOT BATS: Switch THR HIGH SCHOOL: Red FULL NAME: Jacob Gear Club Burlington	1-0 2 0-0 1-0 RN: July ROWS: I Bank F Louis K W-L 0-2	3.27 13.50 6.91 7 9, 199 Left Regionalish ERA 5.40	7 3 10 91 in F al HS (0 0 0 Red Ba (Little GS 0	0 0 0 ank, N Silver	1 1 2 IJ (, NJ)	0 0 0	0 0 0	RESID ACQU COLLE SIGNE IP 5.0	10 5 15 ES: So IIRED: EGE: G ED BY: H	6 5 11 ottsda Signe eorge Jim F	4 5 9 ale, Ai ed as r e Mase arr (R ER 3	0 1 1 2 minor on Un oyals) HR	leagiver	ue fi sity (3 6 HT ree a VA)	0 0 0 :: 6-2 gent	15 4 19 2 ., Mare	1 0 1 WT.: 2 ch 9, 2	1 0 1 210 022 BK 1 0	.22 .33 .22 HI
IO21—Angels (ACL) Inland Empire Inland Empire Inland Empire MINOR TOTALS JAKE KALISH AGE: 30 BOT BATS: Switch THR HIGH SCHOOL: Red FULL NAME: Jacob Gear Club Burlington	1-0 2 0-0 1-0 1-0 RN: July ROWS: I Bank F Louis K W-L 0-2 3-1	3.27 13.50 6.91 7 9, 199 Left Regionalish ERA 5.40 2.20	7 3 10 91 in F al HS (G 4 10	0 0 0 Red Ba (Little GS 0 1	o o o Silver	1 1 2 IJ (, NJ) GF 5	0 0 0	0 0 0 0	11.0 3.1 14.1 RESID ACQU COLLE SIGNE IP 5.0 28.2	10 5 15 15 ES: So IIRED: EGE: G ED BY: H 5 20	6 5 11 ottsda Signe eorge Jim F R 3 9	4 5 9 ale, Ai ed as r e Mase arr (R ER 3 7	0 1 1 minor on Un oyals) HR 0 1	leagiver:	ue fi sity (3 3 6 HT. ree a VA) B II	0 0 0 :: 6-2 gent	15 4 19 2 5, Mare	1 0 1 WT.: 2 ch 9, 2 WP 0 2	1 0 1 210 022 BK	.22 .33 .22 HI
IO21—Angels (ACL) Inland Empire Inland Empir	1-0 2 0-0 1-0 1-0 RN: July ROWS: I Bank F Louis K W-L 0-2 3-1 0-0	3.27 13.50 6.91 7 9, 199 Left Regionalish ERA 5.40 2.20 2.38	7 3 10 91 in F al HS (6 4 10 5	0 0 0 Red Ba	0 0 0 ank, N Silver	1 1 2 (, NJ) (GF 5 3 4 3	0 0 0 0	0 0 0	11.0 3.1 14.1 RESID ACQU COLLE SIGNE IP 5.0 28.2 11.1	10 5 15 ES: ScoliRED: EGE: G ED BY: H 5 20 6	ottsda Signe eorge Jim F R 3 9	4 5 9 alle, Ai ed as re Maso arr (Re ER 3 7 3	0 1 1 minor on Un oyals) HR 0 1	leag	ue fisity (3 3 6 HT. ree a VA) B II	0 0 0 0 0 0 838 0 0	15 4 19 2 2, Mare 50 6 31 13	1 0 1 WT.: 2 ch 9, 2 wp 0 2 0	1 0 1 210 022 BK 1 0 1	.22 .33 .22 HI
1021—Angels (ACL) Inland Empire MINOR TOTALS JAKE KALISH AGE: 30 BOD BATS: Switch THR HIGH SCHOOL: Red FULL NAME: Jacob Year Club Burlington 1016—Lexington Wilmington NW Arkansas	1-0 2 0-0 1-0 1-0 RN: July ROWS: I Bank F Louis K W-L 0-2 3-1 0-0 3-0 1-1 0-7	3.27 13.50 6.91 7 9, 199 Left Regionalish ERA 5.40 2.20 2.38 2.48 1.93 3.77	7 3 10 91 in F al HS (6 4 10 5 18 10 18	0 0 0 Exed Bases (Little GS 0 1 0 0 0 9	0 0 0 Silver	1 1 2 (, NJ) (GF S 3 4 3 10 6 1	0 0 0 0	SV 0 1 1 2 1 0	11.0 3.1 14.1 RESID ACQU COLLE SIGNE 5.0 28.2 11.1 36.1 18.2 71.2	10 5 15 15 18ES: Sco IRED: GE: G ED BY: H 5 20 6 27 13 83	ottsda Signe eorge Jim F R 3 9 3 12 4 32	4 5 9 ed as r (Ro ER 3 7 3 10 4 30	o 1 1 minor on Un oyals) HR 0 1 0 3 0 4	11 00 11 leagure 11 11 11 00 44 00 44	ue fisity (3 3 6 HT. ree a VA) B II 2 3 1 1 0 6 6	0 0 0 0 0 3 3 8 8 0 0 0 0 1 2 0	15 4 19 2 5, Marc 50 6 31 13 35 23 49	1 0 1 wr.: 2 ch 9, 2 wp 0 2 0 5 1 2	1 0 1 210 022 BK 1 0 1 0 0	.22 .33 .22 HI .27 .18 .15 .20 .19
1021—Angels (ACL) Inland Empire MINOR TOTALS JAKE KALISH MGE: 30 BOF MATS: Switch THR MIGH SCHOOL: Red ULL NAME: Jacob fear Club 015—Royals (AZL) 016—Lexington Wilmington NW Arkansas Omaha	1-0 2 0-0 1-0 1-0 RN: July ROWS: I Bank F Louis K W-L 0-2 3-1 0-0 3-0 1-1 0-7 1-0	9, 199 Left Regionalish ERA 2.20 2.38 2.48 1.93 3.77 2.35	7 3 10 91 in F al HS (6 4 10 5 18 10 18 3	0 0 0 (Little (SS) 0 1 0 0 0 9 3	0 0 0 Silver	1 1 2 3 4 3 10 6 1 0	0 0 0 0	SV 0 1 1 2 1 0 0 0	11.0 3.1 14.1 RESID ACQU COLLE SIGNE IP 5.0 28.2 11.1 36.1 18.2 71.2 15.1	10 5 15 15 ES: So IIRED: EGE: G ED BY: H 5 20 6 27 13 83 18	ottsda Signe eorge Jim F. R 3 9 3 12 4 32 4	4 5 9 9 Massian (RER 3 7 3 10 4 30 4 4 30 4	0 1 1 2 2 2 2 2 2 3 0 1 0 3 0 4 1	100 11 leaguiver:	ue fisity (HT. ree a a VA) B II 0 6 6 7 7 5 5	0 0 0 0 0 3:: 6-2 gent 0 0 0 0 1 2 0 0	15 4 19 2 5, Mare 50 6 31 13 35 23 49 16	1 0 1 WT.: 2 ch 9, 2 WP 0 2 0 5 1 2 2	1 0 1 210 0022 BK 1 0 1 0 0 1	.22 .33 .22 HI .27 .18 .15 .20 .29 .30
1021—Angels (ACL) Inland Empire Inland Empire Inland Empire MINOR TOTALS JAKE KALISH GE: 30 BOF ARTS: Switch THR HIGH SCHOOL: Red ULL NAME: Jacob ear Club 015—Royals (AZL) Burlington 016—Lexington Wilmington NW Arkansas Omaha 018—NW Arkansas	1-0 2 0-0 1-0 1-0 RN: July ROWS: I Bank F Louis K W-L 0-2 3-1 0-0 3-0 1-1 0-7 1-0 2-2	3.27 13.50 6.91 (9, 199 Left Regionalish ERA 5.40 2.20 2.38 2.48 1.93 3.77 2.35 5.12	7 3 10 10 10 11 11 11 11 11 11 11 11 11 11	0 0 0 0 Exed Ba	0 0 0 0 Silver 0 0 0 0 0	1 1 2 3 4 3 10 6 1 0 4	0 0 0 0	SSV 0 1 1 2 1 0 0 0 0	11.0 3.1 14.1 RESID ACQU COLLE SIGNE IP 5.0 28.2 11.1 36.1 18.2 71.2 15.1 38.2	10 5 15 15 15 15 15 15 15 15 15 15 15 15 1	6 5 11 oottsda Signe eorgee Jim F. R 3 9 3 12 4 32 4 28	4 5 9 9 et al. (Richard as r r r (Richard as r r r r r r r r r r r r r r r r r r	0 1 1 1 2 2 2 2 2 3 0 1 0 3 0 4 1 6	100 1 1 1 1 1 1 1 1 1 1 1 1 1 1 1 1 1 1	ue fisity (HT. ree a aVA) B III 0 6 6 7 7 5 8 8	0 0 0 0 :: 6-2 gent 0 0 0 0 1 2 0 0	15 4 19 2 2 50 6 31 13 35 23 49 16 39	1 0 1 WT.: 2 ch 9, 2 WP 0 5 1 2 2 2 1	1 0 1 210 0022 BK 1 0 1 0 0 1	.22 .33 .22 HI .27 .18 .15 .20 .19 .29
1021—Angels (ACL) Inland Empire Inland Empir	1-0 2 0-0 1-0 1-0 RN: July ROWS: I Bank F Louis K W-L 0-2 3-1 0-0 3-0 1-1 0-7 1-0 2-2 6-6	2,9,199 Left Regionalish ERA 2.20 2.38 2.48 3.77 2.35 5.12 3.34	7 3 10 91 in F 6 4 10 5 18 10 18 3 16 17	0 0 0 0 Exect Basel (Little) GS 0 0 0 0 0 9 3 4 14	0 0 0 0 Silver 0 0 0 0 0 0	1 1 2 3 4 3 10 6 1 0 4 1	0 0 0 0 0 0 0 0 0 0 0 0 0	SV 0 1 1 2 1 0 0 0 0 0 0	11.0 3.1 14.1 RESID ACQU COLLE SIGNE IP 5.0 28.2 11.1 36.1 18.2 71.2 15.1 38.2 89.0	10 5 15 15 15 15 15 16 16 16 16 16 16 16 16 16 16 16 16 16	6 5 11 oottsda Signe eorgee Jim F. R 3 9 3 12 4 32 4 28 35	4 5 9 9 et al. (Red as r r r (Red as r r r (Red as r r r r r r r (Red as r r r r r r r r r r r r r r r r r r	0 1 1 1 2 2 2 2 2 3 0 1 0 3 0 4 1 6 3	100 1 1 1 1 1 1 1 1 1 1 1 1 1 1 1 1 1 1	ue fisity (B 1	33 66 HT. ree a aVA) B III 22 33 11 00 66 77 55 88 33	0 0 0 0 0 3BB 0 0 0 0 1 2 0 0 0	15 4 19 2, Mari	1 0 1 WT.: 2 ch 9, 2 WP 0 0 5 1 2 2 2 1 0	1 0 1 210 0022 BK 1 0 1 0 0 1 0 1	.22 .33 .22 HI .27 .18 .15 .20 .19 .29 .30
IO21—Angels (ACL) Inland Empire WINOR TOTALS JAKE KALISH AGE: 30 BOF SATS: Switch THR HIGH SCHOOL: Red IO11—Royals (AZL) Burlington Wilmington NW Arkansas Omaha 1019—NW Arkansas	1-0 2 0-0 1-0 1-0 RN: July ROWS: I Bank F Louis K W-L 0-2 3-1 0-0 3-0 1-1 0-7 1-0 2-2 6-6 0-0	29, 199 Left Regions alish 2,20 2,20 2,28 2,48 1,93 3,77 2,35 5,12 3,34 1,00	7 3 10 91 in F 4 10 5 18 10 18 3 16 17 3	0 0 0 0 ERed Ba (Little 6S 0 1 0 0 0 0 9 3 4 14 1	0 0 0 Silver 0 0 0 0 0 0 0	1 1 2 3 4 3 10 6 1 0 4 1	0 0 0 0	SV 0 1 1 2 1 0 0 0 0 1 1	11.0 3.1 14.1 RESID ACQU COLLE SIGNE IP 5.0 28.2 11.1 36.1 18.2 71.2 15.1 38.2 89.0 9.0	10 5 15 15 15 15 15 16 16 16 16 16 16 16 16 16 16 16 16 16	6 5 11 oottsda Signe eorge Jim F R 3 9 3 12 4 32 4 4 28 35 1	4 5 9 9 et alale, Ai et as rr (R ER 3 7 3 10 4 30 4 22 33 1 1	0 1 1 2 2 2 2 2 2 3 0 1 0 3 0 4 1 6 3 0	100	ue fisity (B 1	HT. ree a a VVA) B II 7 7 5 8 8 3 1	0 0 0 0 0 2 0 0 0 0 0 0 0 0 0	15 4 19 2 2 50 6 31 13 35 23 49 16 39 85 13	1 0 1 WT.: 2 0 0 5 1 2 2 1 0 0	1 0 1 210 0022 BK 1 0 0 1 0 0 1	.22 .33 .22 HI .27 .18 .15 .20 .19 .29 .27 .27
JO21—Angels (ACL) Inland Empire Inland Empire Inland Empire MINOR TOTALS JAKE KALISH AGE: 30 BOB AGTS: Switch THR HIGH SCHOOL: Red FULL NAME: Jacob Gear Club Burlington 1016—Lexington Wilmington 1017—Wilmington NW Arkansas Omaha 1019—NW Arkansas Omaha Omaha Omaha	1-0 2 0-0 1-0 1-0 RN: July ROWS: I Bank F Louis K W-L 0-2 3-1 0-0 3-0 1-1 0-7 1-0 2-2 6-6	2,9,199 Left Regionalish ERA 2.20 2.38 2.48 3.77 2.35 5.12 3.34	7 3 10 91 in F 4 10 5 18 10 18 10 18 10 18 10 18 10 18 10 18 19 19 19 19 19 19 19 19 19 19 19 19 19	0 0 0 (Little 6S 0 1 0 0 0 9 3 4 14 1	0 0 0 Silver 0 0 0 0 0 0 0 0	1 1 2 3 4 3 10 6 1 0 4 1 1	0 0 0 0 0 0 0 0 0 0 0 0 0 0	SV 0 1 1 2 1 0 0 0 0 1 1 1	11.0 3.1 14.1 14.1 RESID ACQU COLLE SIGNE IP 5.0 28.2 11.1 18.2 71.2 15.1 18.2 71.2 9.0 9.0	10 5 15 15 15 15 15 16 15 16 16 16 16 16 16 16 16 16 16 16 16 16	6 5 11 oottsda Signe eorge Jim F R 3 9 3 12 4 32 4 28 35 1 77	4 5 9 9 et alale, Ai et as ri (R ER 3 7 3 10 4 30 4 22 33 1 68	0 1 1 2 2 2 2 2 3 0 4 1 6 3 0 26	100 1 1 1 1 1 1 1 1 1 1 1 1 1 1 1 1 1 1	ue fisity (B 1	HT. ree a a VVA) B II 7 7 5 8 8 3 1	0 0 0 0 0 38B 0 0 0 0 1 2 0 0 0	15 4 19 2, Mari	1 0 1 WT.: 2 ch 9, 2 WP 0 0 5 1 2 2 2 1 0	1 0 1 210 0022 BK 1 0 0 1 0 0 1	.22 .33 .22 HI .27 .18 .15 .20 .19 .29 .27 .27
JO21—Angels (ACL) Inland Empire Inland Empir	1-0 2 0-0 1-0 1-0 RN: July ROWS: I Bank F Louis K W-L 0-2 3-1 0-0 3-0 1-1 0-7 1-0 2-2 6-6 0-0	29, 199 Left Regions alish 2,20 2,20 2,28 2,48 1,93 3,77 2,35 5,12 3,34 1,00	7 3 10 91 in F 4 10 5 18 10 18 10 18 10 18 10 18 10 18 10 18 19 19 19 19 19 19 19 19 19 19 19 19 19	0 0 0 (Little 6S 0 1 0 0 0 9 3 4 14 1	0 0 0 Silver 0 0 0 0 0 0 0 0	1 1 2 3 4 3 10 6 1 0 4 1 1	0 0 0 0 0 0 0 0 0 0 0 0 0 0	SV 0 1 1 2 1 0 0 0 0 1 1 1	11.0 3.1 14.1 RESID ACQU COLLE SIGNE IP 5.0 28.2 11.1 36.1 18.2 71.2 15.1 38.2 89.0 9.0	10 5 15 15 15 15 15 16 15 16 16 16 16 16 16 16 16 16 16 16 16 16	6 5 11 oottsda Signe eorge Jim F R 3 9 3 12 4 32 4 28 35 1 77	4 5 9 9 et alale, Ai et as ri (R ER 3 7 3 10 4 30 4 22 33 1 68	0 1 1 2 2 2 2 2 3 0 4 1 6 3 0 26	100	ue fisity (B 1	33 36 66 HT. ree a a VVA) B II 00 66 77 55 88 31 15	0 0 0 0 3:6-2 gent 0 0 0 0 0 0 0 0 0 0 0	15 4 19 2 2 50 6 31 13 35 23 49 16 39 85 13	1 0 1 WT.: 2 0 0 5 1 2 2 1 0 0	1 0 1 210 0022 BK 1 0 1 0 0 1 0 0 0 0 0 0 0 0 0 0 0 0 0	.22 .33 .22 HI .27 .18 .15 .20 .29 .30 .27 .27
1021—Angels (ACL) Inland Empire Inland Empir	1-0 1-0 1-0 1-0 1-0 1-0 1-0 1-0 1-0 1-0	2,9,199 Left Regional alish ERA 5.40 2.20 2.38 2.48 1.93 3.77 2.35 5.12 3.34 1.00 5.16	7 3 10 91 in F 4 10 5 18 10 18 3 16 17 3 24 0 30	0 0 0 0 0 0 0 0 0 0 0 0 0 0 0 0 0 0 0	0 0 0 Silver 0 0 0 0 0 0 0 0 0 0 7 7 7 7 7	1 1 2 IJ (; NJ) (GF S 3 4 3 10 6 1 0 4 1 1 1 1 7 7 7 7	6HO 0 0 0 0 0 0 0 0 0 0 0 0 0 0 0 0 0 0 0	SV 0 1 1 2 1 0 0 0 0 1 1 ted at 0	11.0 3.1 14.1 RESID ACQU COLLE 5.0 28.2 11.1 36.1 18.2 71.2 15.1 38.2 89.0 0.118.2	10 5 15 15 15 16 15 16 16 16 16 16 16 16 16 16 16 16 16 16	00ttsda Signe eeorge Jim F R 3 9 3 12 4 32 4 28 35 1 77	4 5 9 9 Report of the state of	0 1 1 2 2 2 2 2 3 0 4 1 6 3 0 2 6 3 0 2 6	10 0 1 1 1 1 1 1 1 1 1 1 1 1 1 1 1 1 1	ue fisity (B 1 1 2	HT. ree a aVA) B III 1 1 1 1 1 1 1 1	0 0 0 0 3:6-2 gent 0 0 0 0 0 0 0 0 0 0 0	15 4 19 2 SO 6 31 13 35 23 49 16 39 85 13 89	1 0 1 WT.: 2 WP 0 5 1 2 2 2 2 1 0 0 3	1 0 1 210 0222 BK 1 0 1 0 0 1 0 0 0 1	.22 .33 .22 HI .27 .18 .15 .20 .19 .29 .30 .27 .27 .27
IO21—Angels (ACL) Inland Empire Inland Empir	1-0 1-0 1-0 1-0 1-0 1-0 1-0 1-0 1-0 1-0	27, 193, 193, 193, 193, 193, 193, 193, 193	7 3 10 91 in F 4 10 5 18 10 18 3 16 17 3 24 0 30	0 0 0 Clittle GS 0 1 0 0 0 9 3 4 4 1 1 10 0 0 0 15 0 0 0 0 15 0 0 0 0 0 0	0 0 0 Silver 0 0 0 0 0 0 0 0 0 0 0 0 7 7 7 1 1	1 1 2 3, NJ) GF 5 3 4 3 10 6 1 0 4 1 1 1 1 7	0 0 0 0 0 0 0 0 0 0 0 0 0 0 0 0 0 0 0	SV 0 1 1 2 1 0 0 0 0 1 1 ted at 0	11.0 3.1 14.1 14.1 14.1 RESID ACQU COLLE SIGNE IP 5.0 71.2 11.1 18.2 89.0 9.0 9.0 9.0	ES: Scolline GE:	0ttsdd Signe eorge eorge 1 Jim F R 3 9 3 12 4 32 4 28 35 1 77 75	4 5 9 9 Real Real Real Real Real Real Real Real	0 1 1 2 2 2 2 2 3 0 4 1 6 3 0 4 1 6 3 0 26 2 8 1 8 1 1 1 1 1 1 1 1 1 1 1 1 1 1 1 1	11 leaguivers HBB 11 10 00 44 00 00 88 00 55 33	ue fisity (B 1 1 2	HT. ree a aVA) B III 1 1 1 1 1 1 1 1	0 0 0 0 3:6-2 gent 0 0 0 0 0 0 0 0 0 0 0	15 4 19 2 50 6 31 13 35 23 49 16 39 85 13 89	1 0 1 1 WT.: 2 ch 9, 2 WP 0 2 0 5 5 1 2 2 1 0 0 3 3 3	1 0 1 210 0022 BK 1 0 1 0 0 1 0 0 0 1 0 0 0 1 0 0 0 1 0	BA. .27 .18 .15 .20 .27 .27 .27 .27 .27
021—Angels (ACL) Inland Empire MINOR TOTALS JAKE KALISH GE: 30 BOD ATS: Switch THR HIGH SCHOOL: Red ULL NAME: Jacob ear Club 015— Royals (AZL) Burlington 016— Lexington Wilmington 017— Wilmington 017— Wilmington 018— NW Arkansas Omaha 018— NW Arkansas Omaha 019— NW Arkansas Omaha 020— 021—Omaha MINOR TOTALS KYLE KASSEI	RN: July (OWS: I Bank F Louis K W-L 0-2 3-1 1-0 1-0 1-0 2-2 6-6 0-0 8-8 8-8 RN: Oct RN	8 9, 199 Left Regions alish ERA 1.93 3.77 5.40 1.00 5.16 6.94 4.33	7 3 10 91 in F 4 10 5 18 10 11 18 3 16 17 3 24 D 30 158	0 0 0 0 CLittle GS 0 1 0 0 0 0 0 0 0 0 0 0 0 0 0 0 0 0 0	0 0 0 0 0 0 0 0 0 0 0 0 0 0 0 0 0 0 0	1 1 2 3, NJ) GF 5 3 4 3 10 6 1 0 4 1 1 1 1 7	0 0 0 0 0 0 0 0 0 0 0 0 0 0 0 0 0 0 0	SV 0 1 1 2 1 0 0 0 0 1 1 ted at 0	11.0 3.1 14.1 14.1 RESID COLLE SIGNE IP 5.0 28.2 11.1 18.2 71.2 89.0 9.0 9.0 118.2 Reyals 96.0 538.1	10 5 15 15 15 15 15 15 15 15 15 15 15 15 1	6 5 11 oottsda Signe eorge eorge 1 3 3 12 4 32 4 28 35 1 77 75 283	4 5 9 9 Hale, Ai ed as r 12 Massarr (R ER 3 7 7 3 10 4 4 30 4 4 22 33 1 6 68 8 raining 7 4 259	0 1 1 2 2 2 3 0 4 1 1 6 3 0 4 1 1 6 3 0 2 6 5 5 7 5	100 11 11 11 11 11 11 11 11 11 11 11 11	1 1 2 3 122	33 66 HT. ree a a VA) B III 22 33 11 00 66 77 75 58 83 31 15 55	0 0 0 0 1 2 0 0 0 0 0 0 0 0 0 0 0 0	15 4 19 2 2 50 6 31 13 35 23 49 16 39 85 13 89 106 505	1 0 1 1 WT.: 2 2 0 0 5 1 2 2 2 1 0 0 3 3 19 WT.: 2	1 0 1 210 0022 BK 1 0 1 0 0 1 0 0 0 1 0 0 0 1 0 0 1 0	BA. .27 .18 .15 .20 .27 .27 .27 .27 .27
1021—Angels (ACL) Inland Empire Inland Empir	1-0 1-0 1-0 1-0 1-0 1-0 1-0 1-0 1-0 1-0	29, 199 Left Regional alish ERA 2.20 2.20 2.33 4.193 3.77 5.12 3.34 1.00 6.94 4.33	7 3 10 91 in F 4 10 5 18 3 16 17 3 24 D 158	0 0 0 0 0 Clittle GS 0 0 0 0 0 0 0 0 0 0 0 0 0 0 0 0 0 0	0 0 0 0 0 0 0 0 0 0 0 0 0 0 0 0 0 0 0	1 1 2 3, NJ) GF 5 3 4 3 10 6 1 0 4 1 1 1 1 7	0 0 0 0 0 0 0 0 0 0 0 0 0 0 0 0 0 0 0	SV 0 1 1 2 1 0 0 0 0 1 1 ted at 0	11.0 3.1 14.1 14.1 RESID ACQUU COLLE 5.0 19.5 10.1 18.2 15.1 18.2 15.1 18.2 15.1 18.2 89.0 9.0 118.2 89.0 9.0 118.2 Royals Royal	10 5 15 15 15 15 15 15 15 15 15 15 15 15 1	6 5 11 oottsda Signee eorge Jim F R 3 9 3 12 4 4 32 4 4 28 8 35 1 77 75 283 crea, C/C Signee	4 5 9 9 Hale, Ai ed as r 6 Massarr (Re ER 3 7 7 3 10 4 4 30 4 4 22 33 1 68 8 259 A ed as as a ded as a	0 1 1 1 2 2 minor on Unoyals) HR 0 1 0 3 0 4 1 1 6 3 0 26 6 Site 31 75	100 11 11 11 11 11 11 11 11 11 11 11 11	1 1 2 3 122	33 66 HT. ree a a VA) B III 22 33 11 00 66 77 75 58 83 31 15 55	0 0 0 0 1 2 0 0 0 0 0 0 0 0 0 0 0 0	15 4 19 2 2 50 6 31 13 35 23 49 16 39 85 13 89 106 505	1 0 1 1 WT.: 2 2 0 0 5 1 2 2 2 1 0 0 3 3 19 WT.: 2	1 0 1 210 0022 BK 1 0 1 0 0 1 0 0 0 1 0 0 0 1 0 0 1 0	.22 .33 .22 .23 .27 .18 .15 .20 .19 .29 .30 .27 .27 .27
021—Angels (ACL) inland Empire	1-0 1-0 1-0 1-0 1-0 1-0 1-0 1-0 1-0 1-0	ERA 3.27 13.50 6.91 4,93 3.77 2.35 5.12 4.33 4.33 4.33 4.5 (6.94 4.33 4.5 (6.94 4.35 6.94 4.35 6.94 4.35 6.94 6.94 6.94 6.94 6.94 6.94 6.94 6.94	7 3 10 91 in F 6 4 10 5 18 10 18 3 16 17 3 24 D 30 158	0 0 0 0 0 Clittle GS 0 0 0 0 0 0 0 0 0 0 0 0 0 0 0 0 0 0	0 0 0 0 0 0 0 0 0 0 0 0 0 0 0 0 0 0 0	1 1 2 3, NJ) GF 5 3 4 3 10 6 1 0 4 1 1 1 1 7	0 0 0 0 0 0 0 0 0 0 0 0 0 0 0 0 0 0 0	SV 0 1 1 2 1 0 0 0 0 1 1 ted at 0	11.0 3.1 14.1 14.1 RESID COLLE IP 5.0 5.0 18.2 15.1 38.2 15.1 38.2 89.0 9.0 118.2 89.0 9.0 538.1	10 5 15 15 15 15 15 15 15 15 15 15 15 15 1	ottsd: Signee eorge Jim F R 3 9 3 12 4 28 35 1 77 75 283	4 5 9 9 Red as r (R ER 3 10 4 30 4 22 33 1 68 8 aaining 74 259	0 1 1 1 2 2 minor on Unoyals) HR 0 1 0 3 0 4 1 1 6 3 0 26 6 Site 31 75	1 1 1 1 1 1 1 1 1 1 1 1 1 1 1 1 1 1 1	1 1 2 3 122	33 66 HT. ree a a VA) B III 22 33 11 00 66 77 75 58 83 31 15 55	0 0 0 0 1 2 0 0 0 0 0 0 0 0 0 0 0 0	15 4 19 2 2 50 6 31 13 35 23 49 16 39 85 13 89 106 505	1 0 1 1 WT.: 2 2 0 0 5 1 2 2 2 1 0 0 3 3 19 WT.: 2	1 0 1 210 0022 BK 1 0 1 0 0 1 0 0 0 1 0 0 0 1 0 0 1 0	.22 .33 .22 .23 .27 .18 .15 .20 .19 .29 .30 .27 .27 .27
1021—Angels (ACL) Inland Empire Inland Empir	1-0 2 0-0 1-0 1-0 1-0 1-0 1-0 1-0 1-0 1-0 1-0	ERA 3.27 13.50 6.91 13.50 6.91 14.50 15.10	7 3 10 91 in f 6 4 10 5 18 10 15 8 16 6 17 3 30 158 9995 ir	0 0 0 0 0 0 0 0 0 0 0 0 0 0 0 0 0 0 0	0 0 0 0 0 0 0 0 0 0 0 0 0 0 0 0 0 0 0	1 1 2 3 4 3 10 6 1 0 4 1 1 1 1 7 - Pari 0 34	0 0 0 0 0 0 0 0 0 0 0 0 0 0 1 0 0 0 1	SSV 0 1 1 2 1 0 0 0 0 1 1 1 tet d at 0 7	11.0 3.1 14.1 14.1 14.1 14.1 14.1 14.1 15.0 15.0 15.0 18.2 17.1 18.2 17.1 18.2 19.0 9.0 9.0 9.0 9.0 9.0 118.2 18.2 18.2 18.2 18.2 18.2 18.2 18.	10 5 15 15 15 15 15 15 15 15 15 15 15 15 1	ottsdd Signe eorge Jim F. R 3 9 3 12 4 4 28 35 17 75 283	4 5 9 9 Radio A 4 30 4 4 22 33 1 6 8 6 8 6 8 6 8 6 8 6 8 6 8 6 8 6 8 6	0 1 1 1 2 2 minor on Un Opyals) HR 0 3 0 4 1 1 6 3 0 26 e Site 31 75	1 1 1 1 1 1 1 1 1 1 1 1 1 1 1 1 1 1 1	1 1 2 3 12 asgue	33 66 HT. ree a a VA) B II 2 33 11 06 67 75 88 33 11 55 66	0 0 0 0 1:6-2 0 0 0 0 0 0 0 0 0 0 0 0 0 0 0 0 0 0 0	15 4 19 2 2 50 6 31 13 35 23 49 166 505 10 nnt, App	1 0 1 1 WT.: 2 1 0 0 2 0 0 3 3 19 WT.: 1 6, 2	1 0 1	BA27 .18 .15 .20 .27 .27 .27 .28 .27
JO21—Angels (ACL) Inland Empire Inland Empir	1-0 1-0 1-0 1-0 1-0 1-0 1-0 1-0 1-0 1-0	ERA 3.27 13.50 6.91 4,93 3.77 2.35 5.12 4.33 4.33 4.33 4.5 (6.94 4.33 4.5 (6.94 4.35 6.94 4.35 6.94 4.35 6.94 6.94 6.94 6.94 6.94 6.94 6.94 6.94	7 3 10 91 in F 6 4 10 5 18 10 18 3 16 17 3 24 D 30 158	0 0 0 0 0 Clittle GS 0 0 0 0 0 0 0 0 0 0 0 0 0 0 0 0 0 0	0 0 0 0 0 0 0 0 0 0 0 0 0 0 0 0 0 0 0	1 1 2 3, NJ) GF 5 3 4 3 10 6 1 0 4 1 1 1 1 7	0 0 0 0 0 0 0 0 0 0 0 0 0 0 0 0 0 0 0	SV 0 1 1 2 1 0 0 0 0 1 1 ted at 0	11.0 3.1 14.1 14.1 RESID COLLE IP 5.0 5.0 18.2 15.1 38.2 15.1 38.2 89.0 9.0 118.2 89.0 9.0 538.1	10 5 15 15 15 15 15 15 15 15 15 15 15 15 1	ottsd: Signee eorge Jim F R 3 9 3 12 4 28 35 1 77 75 283	4 5 9 9 A A A A A A A A A A A A A A A A A	0 1 1 1 2 2 minor on Un Opyals) HR 0 3 0 4 1 1 6 3 0 26 e Site 31 75	1 1 1 1 1 1 1 1 1 1 1 1 1 1 1 1 1 1 1	1 1 2 3 122	33 66 HT. ree a a VA) B III 22 33 11 00 66 77 75 58 83 31 15 55	0 0 0 0 1 2 0 0 0 0 0 0 0 0 0 0 0 0	15 4 19 2 2 50 6 31 13 35 23 49 16 39 85 13 89 106 505	1 0 1 1 WT.: 2 2 0 0 5 1 2 2 2 1 0 0 3 3 19 WT.: 2	1 0 1 210 0022 BK 1 0 1 0 0 1 0 0 0 1 0 0 0 1 0 0 1 0	BA27 .18 .15 .20 .27 .27 .27 .28 .21 .22
2021—Angels (ACL) Inland Empire MINOR TOTALS JAKE KALISH AGE: 30 Boff SarTs: Switch THR HIGH SCHOOL: Red FULL NAME: Jacob Gear Club 2015—Royals (AZL) Burlington Wilmington NW Arkansas Omaha 2018—NW Arkansas Omaha 2019—NW Arkansas Omaha MINOR TOTALS KYLE KASSEI AGE: 26 BOFF SARTS: Left THR HIGH SCHOOL: Breitull NAME: Kyle V (ear Club 2018—Idaho Falls	1-0 1-0 1-0 1-0 1-0 1-0 1-0 1-0 1-0 1-0	ERA 3.27 (9, 1982) Left legionalish ERA (20, 2.38 2.48 1.93 3.77 2.35 5.12 3.34 1.00 5.16 6.94 4.33	7 3 10 91 in F 4 10 5 18 3 16 17 3 24 D 158 995 ir 8 8 rea, (0 0 0 0 CLittle GS 0 1 0 0 0 0 0 0 0 0 0 0 0 0 0 0 0 0 0	0 0 0 0 0 0 0 0 0 0 0 0 0 0 0 0 0 0 0	1 1 2 3 4 3 10 6 1 1 0 4 1 1 1 1 7 - Parri 0 34	0 0 0 0 0 0 0 0 0 0 0 0 0 0 0 0 1	SV 0 1 1 2 1 0 0 0 0 1 1 1 tet d at t 0 7	11.0 3.1 14.1 RESID ACQUU COLLE SIGNE IP 5.0 28.2 11.1 136.1 118.2 71.2 15.1 18.2 71.2 15.1 118.2 89.0 9.0 9.0 9.0 9.6 9.0 9.0 9.6 9.0 118.2 Residential of the second of	10 5 15 15 15 15 15 15 15 15 15 15 15 15 1	ottsda Signe eorge Jim F R 3 9 3 12 4 32 4 32 4 35 1 77 75 283	4 5 9 9 A A A A A A A A A A A A A A A A A	0 1 1 1 2 2 minor on Unoyals) HR 0 1 0 2 6 6 5 Site 3 1 7 5 1 minor of Oreg Royal BB 1 1	1 0 1 1 1 1 1 1 1 1 1 1 1 1 1 1 1 1 1 1	ue frisity (B 1 1 2 3 12	3 3 3 6 6 HT. ree a a a a a a a a a a a a a a a a a a	0 0 0 0 1:6-2 gent 0 0 0 0 0 0 0 0 0 0 0 0 0 0 0 0 0 0 0	15 4 19 2 2 50 6 31 13 35 23 49 16 39 85 505 10 nt, App	1 0 1 1 WT.: 2 ch 9, 2 WP 0 2 0 5 1 2 2 1 1 0 0 3 3 19 WT.: 1 fill 6, 2 SLG	1 0 1 1 210 0022 BK 1 0 0 1 1 0 0 0 1 1 5 180 0021	BA. .22 HII .27 .18 .15 .20 .27 .27 .27 .27
2021—Angels (ACL) Inland Empire MINOR TOTALS JAKE KALISH AGE: 30 BOD SATS: Switch THR HIGH SCHOOL: Red FULL NAME: Jacob fear Club 2015—Royals (AZL) Burlington Wilmington NW Arkansas Omaha 2018—NW Arkansas Omaha 2019—NW Arkansas Omaha 2020— 2021—Omaha MINOR TOTALS KYLE KASSEI AGE: 26 BOF	1-0 1-0 1-0 1-0 1-0 1-0 1-0 1-0 1-0 1-0	ERA 3.27 13.50 6.91 2 9, 19% Left Regionalish 2.20 2.38 1.93 3.77 5.12 3.34 4.33 4.35 5.12 4.35 6.94 4.33 6.94 6.94 6.94 6.94 6.94 6.94 6.94 6.94	7 3 10 10 11 16 11 16 11 16 11 16 11 16 11 16 11 16 11 16 11 17 16 11 16	0 0 0 0 0 0 0 0 0 0 0 0 0 0 0 0 0 0 0	0 0 0 0 0 0 0 0 0 0 0 0 0 0 1 0 0 0 1 1 0 0 0 1 1 0 0 1 1 0 0 1 1 0 0 1 1 0 0 1 1 0 0 1 1 0 0 1 1 0 0 1 1 0 1 0 1 1 0 1 1 0 1 1 0 1 1 0 1 1 0 1 1 0 1 1 0 1 1 0 1 1 0 1 1 0 1	1 1 2 3 4 3 10 6 1 1 1 1 1 1 1 2 8 8 9 9 9 9 9 9 9 9 9 9 9 9 9 9 9 9 9	0 0 0 0 0 0 0 0 0 0 0 0 0 0 0 0 1 1 0 1	SSV 0 1 1 2 1 0 0 0 0 1 1 1 ted at 0 7	11.0 3.1 14.1 14.1 RESID COLLE SIGNE IP 28.2 11.1 18.2 71.2 89.0 9.0 118.2 Royals Forestalland SIGNE Royals COLLE SIGNE Royals SIGNE Royals COLLE SIGNE Royals SIGNE COLLE SIGNE COLLE SIGNE Royals SIGNE COLLE SIGNE COLLE SIGNE COLLE SIGNE COLLE SIGNE COLLE SIGNE COLLE SIGNE COLLE SIGNE COLLE SIGNE SI	10 5 15 15 15 15 15 15 15 15 15 15 15 15 1	6 5 11 oottsda Signe eorge Jim F R R R 3 9 3 12 4 4 28 35 1 7 75 283 eea, C.C. Signe niver: : Joe E F F 1 1	4 5 9 9 Massarr (RR ER 3 7 7 3 10 4 4 30 4 4 22 33 1 6 8 8 araining 74 259 A add as a sisty of Ross (HBP 0 0 0 0	0 1 1 1	100 11 11 11 11 11 11 11 11 11 11 11 11	1 1 2 3 12 segue	3 3 3 6 6 HT. ree a a a a a a a a a a a a a a a a a a	0 0 0 0 0 0 0 0 0 0 0 0 0 0 0 0 0 0 0	15 4 19 2 2 50 6 31 13 35 23 49 16 39 85 13 89 106 505	1 0 1 1 WT.: 2 ch 9, 2 wp 0 2 0 5 1 2 2 1 0 0 3 3 19 WT.: 1 ch 6, 2 st.6 6, 2 st.6 6.409	1 0 1 210 022 BBK 1 0 0 1 1 0 0 0 1 5 5 1880 0221 OBP .4000	BAA
1021—Angels (ACL) Inland Empire MINOR TOTALS JAKE KALISH AGE: 30 Boff	1-0 1-0 1-0 1-0 1-0 1-0 1-0 1-0 1-0 1-0	ERA 3.27 13.50 6.91 13.50 6.91 14.50 15.40	7 3 10 91 in f 6 4 10 5 18 3 16 6 17 3 3 24 158 8 158 8 158 8 17 3 3 2 4 17 3 3 2 4 17 3 3 2 4 17 3 3 2 4 17 3 3 3 2 4 17 3 3 3 3 3 4 4 17 3 3 3 4 17 3 3 4 17 3 3 4 17 3 3 5 17	0 0 0 0 0 0 0 0 0 0 0 0 0 0 0 0 0 0 0	0 0 0 0 0 0 0 0 0 0 0 0 0 1 0 0 0 1 1	1 1 2 3 4 3 10 6 1 0 4 1 1 1 1 1 2 7 - Pari 0 3 3 4	0 0 0 0 0 0 0 0 0 0 0 0 0 0 0 0 0 0 0	SV 0 1 1 2 1 0 0 0 0 1 1 1 teted at 0 0 7	11.0 3.1 14.1 14.1 14.1 11.1 11.1 11.1 11.1	10 5 15 15 15 15 15 15 15 15 15 15 15 15 1	6 5 11 oottsda Signe eorge Jim F. R. 3 9 3 3 12 4 4 28 35 5 1 77 75 283 eea, C.C. Signe niver: : Joe to 1 0 1 ee Sea	4 5 9 9 et al. das r r (Re FR ST Re	0 1 1	100 11 11 11 11 11 11 11 11 11 11 11 11	1 1 2 3 12 ague	3 3 3 3 3 6 6 HT. ree a a a VA) B III 0 6 6 7 7 5 5 6 6 HT. free	0 0 0 0 sass 5-2 age of 6 0 0 0 0 0 0 0 0 0 0 0 0 0 0 0 0 0 0	15 4 19 2 2 50 6 31 13 35 23 49 16 505 13 89 106 505 10 nnt, Ap	1 0 1 1 WT.: 2 2	1 0 1 210 0022 BK 1 0 0 1 0 0 1 0 0 0 1 5 5 180 021 OBP .4000 .362	BAL .27 .18 .15 .20 .27 .27 .27 .27 .28 .26 NI
JO21—Angels (ACL) Inland Empire MINOR TOTALS JAKE KALISH AGE: 30 BOD SATS: Switch THR HIGH SCHOOL: Red FULL NAME: Jacob Gear Club 1015—Royals (AZL) Burlington 1016—Lexington Wilmington 1017—Wilmington 1017—Wilmington 1018—NW Arkansas Omaha 1018—NW Arkansas Omaha 1019—NW Arkansas Omaha 1019—NW Arkansas Omaha 1019—NW Arkansas Omaha 1019—SW Ark	1-0 2 0-0 1-10 1-10 1-10 1-10 1-10 1-10	ERA 3.27 13.50 6.91 13.50 6.91 14.50 15.10	7 3 10 91 in F 6 4 10 5 18 3 16 6 17 3 24 24 25 158 3 158 3 158 3 16 6 17 3 3 24 17 1 30 158	0 0 0 0 0 0 0 0 0 0 0 0 0 0 0 0 0 0 0	0 0 0 0 0 0 0 0 0 0 0 0 0 1 0 0 0 0 1 0	1 1 2 3 4 3 10 6 1 0 4 1 1 1 1 1 2 8 8 8 8 8 8 8 8 8 8 8 8 8 8	0 0 0 0 0 0 0 0 0 0 0 0 0 0 0 0 0 0 0	SV 0 1 1 1 0 0 0 0 1 1 1 1 teted at 1 0 7 7	11.0 3.1 14.1 14.1 14.1 11.1 14.1 14.1 15.0 15.0 16.0 18.2 17.1 18.2 17.1 18.2 17.1 18.2 18.2 19.0 118.2 19.0 19.0 19.0 19.0 19.0 19.0 19.0 19.0	10 5 15 15 15 15 15 15 15 15 15 15 15 15 1	6 5 11 oottsda Signe eorge Jim F R R 3 3 9 3 12 4 4 28 35 1 77 75 283 eea, CA Signe nivers: Joe SF F 1 0 1	4 5 9 9 Masical and the state of the state o	0 1 1	100 11 11 11 11 11 11 11 11 11 11 11 11	1 1 2 3 12 17 2 17 2 17 2 17 2	3 3 3 3 6 6 HTT ree a a a a a a a a a a a a a a a a a a	0 0 0 0 1:6-2 0 0 0 0 0 0 0 3	15 4 19 2 2 2 5 5 5 6 6 31 13 35 23 49 16 39 85 13 89 106 505 10 10 mt, Ap	1 0 1 1 WT.: 2 1 0 0 0 5 1 1 0 0 0 3 1 1 1 1 1 1 1 1 1 1 1 1 1 1	1 0 1 210 022 BK 1 0 0 1 1 0 0 0 1 5 180 021	:



H I																				
BRETT KERR	Υ	correct			*****								******		evive.				F	RHF
AGE: 22 BOF	RN: Apr	ril 12, 1	1999 i	n Cler	nmor	ıs, NC	:		RESID	ES: Cl	emmo	ns, N	С			HT. : 6	-0	WT.:	205	
BATS & THROWS: R	ight								ACQU	IRED:	5th ro	und	of 202	21 Fi	rst-Yea	ar Play	er Dra	ıft		
HIGH SCHOOL: Wes	sleyan (Christia	an Aca	dem	/ (Hig	h Poi	nt, N	C)	COLLE	GE: U	nivers	ity of	Sout	h Ca	rolina					
FULL NAME: Brett [Dustin I	Kerry							SIGNE	D BY:	Nick G	orne	ault (Ange	els)					
Year Club	W-L	ERA	G	GS	CG	GF	SHO	SV	IP	Н	R	ER	HR	НВ	BB	IBB	SO	WP	BK	BA
2021—Inland Empire		1.93	4	4	0	0	0	0	9.1	6	2	2	0	0	4	0	17	1	0	.18
Rocket City	0-0	0.00	1	1	0	0	0	0	5.0	2	0	0	0	0	1	0	2	0	0	.13
MINOR TOTALS	0-0	1.26	5	5	0	0	0	0	14.1	8	2	2	0	0	5	0	19	1	0	.16
KEYTHEL KEY	1																		F	RHI
AGE: 18 BOF	RN: Oct	10, 20	003 ir	El Ti	grito,	VZ			RESID	ES: Va	lencia	, VZ				HT. : 6	-3	WT.:	180	
BATS & THROWS: R	ight								ACQU	IRED:	Signe	d as a	n inte	erna	tional	free a	gent, I	Feb. 20	6, 202	1
HIGH SCHOOL: —	•								COLLE		-									
FULL NAME: Keythe	el David	d Kev							SIGNE	D BY:	Brian	Parke	er (An	gels)					
Year Club	W-L	ERA	G	GS	CG	GF	SHO	sv	IP	н	R	ER	НR	НВ	ВВ	IBB	so	WP	ВК	ВА
2021—Angels (DSL)	0-0	1.64	4	3	0	1	0	0	11.0	6	2	2	0	0	3	0	7	1	0	.15
BRENT KILLA	M																			.HI
AGE: 24 BOF	RN: Ma	r 26 1	998 ii	n Sara	sota	FI			RESID	FS: No	komis	; FI				HT.: 5	-11	WT.	: 180	
BATS & THROWS: L		, _			,				ACQU				l of 20	119						
HIGH SCHOOL: Ven		(Venice	- FI)						COLLE											
FULL NAME: Brent									SIGNE								JII, DC	.,		
Year Club	W-L	ERA	'' G	GS	CG	GF	SHO	sv	IP	Н.	R		HR			IBB	so	WP	вк	ВА
2019—									OT PLAY		- ''-									
2020—					1	DID N			lo Minor	Leagu	e Seas	on								
2021—Angels (ACL)	0-0	0.00	1	1	0	0	0	0	1.0	3	0	0	0	0	0	0	2	0	0	.60
Inland Empire	1-2	2.63	5	5	0	0	0	0	24.0	14	8	7	2	0	9	0	41	0	0	.17
Tri-City .	0-2	4.24	5	5	0	0	0	0	17.0	11	8	8	2	2	11	0	21	1	1	.20
/INOR TOTALS	1-4	3.21	11	11	0	0	0	0	42.0	28	16	15	4	2	20	0	64	1	1	.19
DVI ANI IZINIO																				ы
<u>DYLAN KING</u>																			r	RHI
AGE: 25 BOF	RN: De	c. 5, 19	96 in	Murfi	reesb	oro, T	N		RESID	ES: M	urfree	sboro	o, TN			HT.: 6	-3	WT.:	190	
BATS & THROWS: R	ight								ACQU	IRED:	18th r	ounc	l of 20)18 F	irst-Ye	ear Pla	ıyer Dı	raft		
HIGH SCHOOL: Rive	rdale I	HS (Mu	rfrees	boro,	TN)				COLLE	GE: B	elmon	t Uni	versit	1T) y	۷)					
	Tyler K	ing							SIGNE	D BY:	Joel N	1urrie	(Ang	els)						
-ULL NAME: Dylan	· yıcı K		G	GS	CG	GF	SHO	SV	IP		- п	ER	HR	НВ	BB	IBB	SO	WP	BK	BA
	W-L	ERA						NO M	IF	Н	R							•••		
Year Club 2018—	W-L								OT PLAY											
Year Club 2018— 2019—Orem	W-L 0-1	5.40	2	2	0	0	0	0	OT PLAY 6.2	8	7	4	0	1	3	0	8	0	0	.29
Year Club 2018— 2019—Orem Burlington	W-L		2 11	2 2	0	1	0	0 0	OT PLAY 6.2 31.2	8 18	7 20	15	0 1	1	3 24	0	8 40		0	.29
Year Club 2018— 2019—Orem Burlington 2020—	0-1 1-1	5.40 4.26	11	2	0	1 DID N	0 0 OT PL	0 0 AY - N	OT PLAY 6.2 31.2 Io Minor	8 18 Leagu	7 20 e Seas	15 on	1	1	24	0	40	0 5	0	.29
Year Club 2018— 2019—Orem Burlington 2020— 2021—Angels (ACL)	0-1 1-1 0-0	5.40 4.26 0.00	11	2	0	1 DID NO 0	0 0 OT PL 0	0 0 AY - N 0	OT PLAY 6.2 31.2 Io Minor 3.0	8 18 Leagu 0	7 20 e Seas 0	15 on 0	0	0	24	0	40	0 5	0	.29
rear Club 2018— 2019—Orem Burlington 2020— 2021—Angels (ACL) Tri-City	W-L 0-1 1-1 0-0 2-4	5.40 4.26 0.00 7.55	11 2 12	2 2 5	0 0 0	1 DID NO 0 3	0 0 OT PL 0 0	0 0 AY - N 0 1	0T PLAY 6.2 31.2 Io Minor 3.0 39.1	8 18 <i>Leagu</i> 0 43	7 20 e Seas 0 36	15 on 0 33	1 0 10	1 0 2	24 0 14	0 0	40 3 64	0 5 0 6	0 0 0	.29
rear Club 2018— 2019—Orem Burlington 2020— 2021—Angels (ACL) Tri-City	0-1 1-1 0-0	5.40 4.26 0.00	11	2	0	1 DID NO 0	0 0 OT PL 0	0 0 AY - N 0	OT PLAY 6.2 31.2 Io Minor 3.0	8 18 Leagu 0	7 20 e Seas 0	15 on 0	0	0	24	0	40	0 5	0	.29
Vear Club 2018— 2019—Orem Burlington 2020— 2021—Angels (ACL) Tri-City MINOR TOTALS	W-L 0-1 1-1 0-0 2-4 3-6	5.40 4.26 0.00 7.55 5.80	11 2 12	2 2 5	0 0 0	1 DID NO 0 3	0 0 OT PL 0 0	0 0 AY - N 0 1	0T PLAY 6.2 31.2 Io Minor 3.0 39.1	8 18 <i>Leagu</i> 0 43	7 20 e Seas 0 36	15 on 0 33	1 0 10	1 0 2	24 0 14	0 0	40 3 64	0 5 0 6	0 0 0	.29 .16 .00 .26
Year Club 2018— 2019—Orem Burlington 2020— 2021—Angels (ACL) Tri-City MINOR TOTALS D'SHAWN KN	0-1 1-1 0-0 2-4 3-6	5.40 4.26 0.00 7.55 5.80	11 2 12 27	2 5 11	0 0 0 0	1 DID NO 0 3 4	0 0 0T PL 0 0 0	0 0 AY - N 0 1 1	0T PLAY 6.2 31.2 Io Minor 3.0 39.1 80.2	8 18 <i>Leagu</i> 0 43 69	7 20 e Seas 0 36 63	15 on 0 33 52	1 0 10 11	1 0 2	0 14 41	0 0	40 3 64 115	0 5 0 6 11	0 0 0	.29 .16 .00 .26
Year Club 2018— 2019—Orem Burlington 2020— 2021—Angels (ACL) Tri-City MINOR TOTALS D'SHAWN KN AGE: 20 BOF	W-L 0-1 1-1 0-0 2-4 3-6 OWL	5.40 4.26 0.00 7.55 5.80 ES	11 2 12 27	2 5 11	0 0 0 0	1 DID NO 0 3 4	0 0 0T PL 0 0 0	0 0 AY - N 0 1 1	6.2 31.2 Jo Minor 3.0 39.1 80.2	8 18 Leagu 0 43 69	7 20 se Seas 0 36 63	15 on 0 33 52 eld, C	1 0 10 11	1 0 2 4	0 14 41	0 0 0 HT.: 6	40 3 64 115	0 5 0 6 11	0 0 0 0	.29 .16 .00 .26
Year Club 2018— 2019— Orem Burlington 2020— 2021—Angels (ACL) Tri-City MINOR TOTALS D'SHAWN KN AGE: 20 BOF BATS: Switch THR	0-1 1-1 0-0 2-4 3-6	5.40 4.26 0.00 7.55 5.80 ES	11 2 12 27	2 5 11	0 0 0 0	1 DID NO 0 3 4	0 0 0T PL 0 0 0	0 0 AY - N 0 1 1	07 PLAY 6.2 31.2 Io Minor 3.0 39.1 80.2	8 18 Leagu 0 43 69 ES: Br	7 20 e Seas 0 36 63	15 on 0 33 52 eld, C	1 0 10 11	1 0 2 4	0 14 41	0 0 0 HT.: 6	40 3 64 115	0 5 0 6 11	0 0 0 0	.29 .16 .00 .26
Year Club 2018— 2019—Orem Burlington 2020— 2021—Angels (ACL) Tri-City MINOR TOTALS D'SHAWN KN AGE: 20 BOF BATS: Switch THR HIGH SCHOOL: —	0-1 1-1 0-0 2-4 3-6 OWL	5.40 4.26 0.00 7.55 5.80 ES . 16, 20 Right	11 2 12 27 27	2 5 11 New	0 0 0 0	1 DID NO 0 3 4	0 0 0T PL 0 0 0	0 0 AY - N 0 1 1	07 PLAY 6.2 31.2 Io Minor 3.0 39.1 80.2	8 18 Leagu 0 43 69 ES: Br IRED:	7 20 ee Seas 0 36 63 coomfie	15 on 0 33 52 eld, C	1 0 10 11	1 0 2 4 atior	0 14 41	0 0 0 HT. : 6	40 3 64 115 -0 nt, July	0 5 0 6 11 WT.:	0 0 0 0 : 165	.29 .16 .00 .26 .22
Year Club 2018— 2019—Orem Burlington 2020— 2021—Angels (ACL) Tri-City MINOR TOTALS D'SHAWN KN AGE: 20 BOFA BATS: Switch THR HIGH SCHOOL:— FULL NAME: D'Shav	0-1 1-1 0-0 2-4 3-6 OWL	5.40 4.26 0.00 7.55 5.80 ES . 16, 20 Right	11 2 12 27 27	2 5 11 New	0 0 0 0 Prov	1 DID NO 0 3 4	0 0 0 0 0 0 e, Ba	0 0 AY - N 0 1 1	07 PLAY 6.2 31.2 31.0 Minor 3.0 39.1 80.2 as RESID ACQU COLLE SIGNE	8 18 Leagu 0 43 69 ES: Br IRED:	7 20 e Seas 0 36 63 coomfid Signed	15 on 0 33 52 eld, C	1 0 10 11 CO ntern	1 0 2 4 atior	0 14 41 nal free	0 0 0 0 HT.: 6 e ager	40 3 64 115 -0 nt, July	0 5 0 6 11 WT.: 7 2, 20	0 0 0 0 : 165 17	.29 .16 .00 .26 .22
/ear Club 2018— Burlington 2020— 2021—Angels (ACL) Tri-City WINOR TOTALS D'SHAWN KN AGE: 20 BOF BATS: Switch THR HIGH SCHOOL: — FULL NAME: D'Shav fear Club	0-1 1-1 0-0 2-4 3-6 OWL RN: Jan cows:	5.40 4.26 0.00 7.55 5.80 ES . 16, 20 Right	11 2 12 27 001 in	2 5 11 New	0 0 0 0	1 DID NO 0 3 4	0 0 0T PL 0 0 0	0 0 AY - N 0 1 1 hama	07 PLAY 6.2 31.2 Io Minor 3.0 39.1 80.2 as RESID ACQU COLLE SIGNE R RBI	8 18 Leagu 0 43 69 ES: Br IRED:	7 20 ee Seas 0 36 63 coomfie	15 on 0 33 52 eld, C d as i	1 0 10 11 CO ntern	1 0 2 4 atior	0 14 41 nal free	0 0 0 0 HT.: 6 e ager es & F SB C	40 3 64 115 -0 nt, July Rick W	0 5 0 6 11 WT.: 7 2, 20	0 0 0 0 : 165 17 Angel	.29 .16 .00 .26 .22 0
rear Club 2018— Burlington 2021—Angels (ACL) Tri-City MINOR TOTALS D'SHAWN KN AGE: 20 BOF SATS: Switch THR HIGH SCHOOL: — FULL NAME: D'Shav fear Club	0-1 1-1 0-0 2-4 3-6 OWL RN: Jan ROWS:	5.40 4.26 0.00 7.55 5.80 ES 1.16, 20 Right	11 2 12 27 001 in	2 5 11 New	0 0 0 0 Prov	1 DID NO 0 3 4	0 0 0 0 0 0 e, Ba	0 0 AY - N 0 1 1	07 PLAY 6.2 31.2 10 Minor 3.0 39.1 80.2 85 RESID ACQU COLLE SIGNE R RBI 1 14	8 18 Leagu 0 43 69 ES: Br IRED: GE: —	7 20 e Seas 0 36 63 coomfie Signed	15 on 0 33 52 eld, Cd as in ie Tho	0 10 11 CO ntern	1 0 2 4 atior Ralp BB	0 14 41 anal free	0 0 0 HT.: 6 e ager es & F SB C	40 3 64 115 -0 nt, July Rick W S GDI	0 5 0 6 11 WT.: (2, 20	0 0 0 0 : 165 17 (Angel 6 OB	.29 .16 .00 .26 .22 0
Year Club 1018— 1019—Orem 1019—Orem 1020— 1021—Angels (ACL) 177-City 101NOR TOTALS D'SHAWN KN AGE: 20 1045 1055 1055 1055 1055 1055 1055 105	0-1 1-1 0-0 2-4 3-6 OWL RN: Jan ROWS: wn Ber AVG .301	5.40 4.26 0.00 7.55 5.80 ES 1.16, 20 Right	11 2 12 27 001 in nowled AB 113	2 5 11 New es R 19	0 0 0 0 Prov	1 DID NO 0 3 4 idenc	0 0 0 0 0 0 e, Ba	0 0 AY - M 0 1 1	07 PLAY 6.2 31.2 10 Minor 3.0 39.1 80.2 85 RESID ACQU COLLE SIGNE R RBI 1 14	8 18 Leagu 0 43 69 ES: Br IRED: GE: — D BY: SH 0	7 20 se Seass 0 36 63 coomfie Signed Franki SF H	15 on 0 33 52 eld, Cd as in	1 0 10 11 CO nternon Jr., BB I	1 0 2 4 4 ation Ralp BB 1	0 14 41 anal free oh Rey 50 9 27	0 0 0 HT.: 6 e ager es & F SB C	40 3 64 115 -0 nt, July Rick W S GDI 4 (3	0 5 0 6 11 WT.: v 2, 20 iilson (P SLG	0 0 0 0 : 165 17 Angel 6 OB 1 .38 0 .39	.29 .16 .00 .26 .22 0
rear Club 1018— Burlington 1020— 1021—Angels (ACL) Tri-City MINOR TOTALS D'SHAWN KN AGE: 20 BOF SATS: Switch THR HIGH SCHOOL: — 101L NAME: D'Shaw 1018—Angels (AZL) Orem 1019—Orem	0-1 1-1 0-0 2-4 3-6 OWL RN: Jan ROWS: wn Ber AVG .301 .321	5.40 4.26 0.00 7.55 5.80 ES 1. 16, 20 Right tram Kr G 30 28	11 2 12 27 001 in nowle AB 113 109	2 5 11 New es R 19 27	0 0 0 0 Prov	1 DID NO 0 3 4 idenc	0 0 0 0 0 0 0 0 0 e, Ba	0 0 0 0 0 0 1 1 1 1 1 1 1 1 1 1 1 1 1 1	07 PLAY 6.2 31.2 31.2 31.0 Minor 3.0 39.1 80.2 35 RESID ACQU COLLE SIGNE R RBI 1 14 1 15	8 18 Leagu 0 43 69 ES: Br IRED: GE: — D BY: SH 0 0	7 20 se Seas 0 36 63 coomfie Signed 5 Franki 1 0 8	15 on 0 33 52 Eld, Cd as in the Thickness of the Thicknes	0 10 11 CO nterno on Jr., BB I 15 13	1 0 2 4 4 ation Ralp BB 1 0	24 0 14 41 nal free oh Rey SO 9 27 38	0 0 0 HT.: 6 e ager es & F SB C	40 3 64 115 -0 nt, July Rick W S GDI 4 (3	0 5 0 6 11 WT.: 7 2, 20 iilson (P SLG	0 0 0 0 : 165 17 Angel 6 OB 1 .38 0 .39	.29 .16 .00 .26 .22 0
ear Club 018— 019—Orem Burlington 020— 021—Angels (ACL) Tri-City MINOR TOTALS D'SHAWN KN GE: 20 BOR MATS: Switch THR HIGH SCHOOL: — THR THR THR THR THR THR THR THR	W-L 0-1 1-1 0-0 2-4 3-6 OWL RN: Jan ROWS: wn Ber AVG .301 .321	5.40 4.26 0.00 7.55 5.80 ES 1. 16, 20 Right tram Kr G 30 28	11 2 12 27 001 in nowle AB 113 109	2 5 11 New es R 19 27	0 0 0 0 Prov	1 DID NO 0 3 4 idenc	0 0 0 0 0 0 0 0 0 e, Ba	0 0 0 0 0 0 0 0 0 0 0 0 0 0 0 0 0 0 0	07 PLAY 6.2 31.2 10 Minor 3.0 39.1 80.2 08 RESID ACQU COLLE SIGNE R RBI 1 14 1 15 5 28	8 18 Leagu 0 43 69 ES: Br IRED: GE: — D BY: SH 0 0	7 20 se Seas 0 36 63 coomfie Signed 5 Franki 1 0 8	15 oon 0 33 52 Eeld, Cd as i	0 10 11 CO nterno on Jr., BB I 15 13	1 0 2 4 4 ation Ralp BB 1 0	24 0 14 41 nal free oh Rey 50 27 38 76	0 0 0 HT.: 6 e ager es & F SB C:	40 3 64 115 -0 nt, July Rick W 8 GDI 4 (3 :	0 5 0 6 11 WT.: 7 2, 20 iilson (P SLG	0 0 0 0 165 17 Angel 6 OB 1 .38 0 .39 7 .31	.29 .16 .00 .26 .22 0
ear Club 018— 019—Orem Burlington 020— 021—Angels (ACL) Trī-City MINOR TOTALS D'SHAWN KN GE: 20 BOF ATS: Switch THR IIGH SCHOOL: — ULL NAME: D'Shave ear Club 018—Angels (AZL) Orem 020— 021—Inland Empire	W-L 0-1 1-1 0-0 2-4 3-6 OWL RN: Jan ROWS: wn Ber AVG .301 .321	5.40 4.26 0.00 7.55 5.80 ES . 16, 20 Right tram Kr G 30 28 64	11 2 12 27 001 in nowled AB 113 109 253	2 2 5 111 New 19 27 38 61	0 0 0 0 Prov	1 DID NO 0 3 4 iidenc	0 0 0 0 0 0 0 0 0 0 0 0 0 0 0 0 0 0 0	0 0 0 0 0 0 1 1 1 1 1 1 1 1 1 1 1 1 1 1	07 PLAY 6.2 31.2 40 Minor 3.0 39.1 80.2 8 RESID ACQU COLLE SIGNE R RBI 1 14 1 15 6 28 48 4 15 6 28 6 Minor 6 48	8 18 Leagu 0 43 69 ES: Br IRED: GE: — D BY: SH 0 0 0 Leagu 4	7 20 se Seas 0 36 63 signer - Franki 5F H 1 0 8 e Seas	15 on 0 33 52 eld, Cd as ii	1 0 10 11 11 11 11 11 11 11 11 11 11 11	1 0 2 4 4 ation Ralp BB 1 0 1	24 0 14 41 anal free oh Rey SO 27 38 76	0 0 0 HT.: 6 e ager es & F SB C:	40 3 64 115 -0 nt, July 8 8 6 1 1 1 1 1 1	0 5 0 6 11 WT.: 7 2, 20 Gilson (P SLG 0 .38: 2 .556 5 .38:	0 0 0 0 :165 17 Angel 3 OB 1 .38 0 .39 7 .31	.29 .16 .00 .26 .22 0
rear Club 1019—Orem Burlington 1020— 1021—Angels (ACL) Tri-City MINOR TOTALS D'SHAWN KN AGE: 20 BOF BATS: Switch THR HIGH SCHOOL: — FULL NAME: D'Sha 1018—Angels (AZL) Orem 1020— 1021—Inland Empire MINOR TOTALS	0-1 1-1 0-0 2-4 3-6 0WL RN: Jan 20WS: wn Ber AVG .301 .321 .241	5.40 4.26 0.00 7.55 5.80 ES . 16, 20 Right tram Kr G 30 28 64 84 206	11 2 12 27 27 0001 in nowlee AB 113 109 253 361	2 2 5 111 New 19 27 38 61	0 0 0 0 Prov	1 DDID NN 0 3 4 idenc	0 0 0 0 0 0 0 0 0 0 0 0 0 0 0 0 0 0 0	0 0 0 0 0 0 1 1 1 1 1 1 1 1 1 1 1 1 1 1	07 PLAY 6.2 31.2 40 Minor 3.0 39.1 80.2 8 RESID ACQU COLLE SIGNE R RBI 1 14 1 15 6 28 48 4 15 6 28 6 Minor 6 48	8 18 Leagu 0 43 69 ES: Br IRED: GE: — D BY: SH 0 0 0 Leagu 4	7 20 e Seas 0 36 63 oomfii Signed - Franki \$ \$ \$ \$ \$ \$ \$ \$ \$ \$ \$ \$ \$ \$ \$ \$ \$ \$ \$	15 on 0 33 52 eld, Cd as ii	1 0 10 11 11 CO ntern on Jr., 15 13 226 225	1 0 2 4 4 ation Ralp 1 0 1 0 1	24 0 14 41 anal free oh Rey SO 27 38 76	0 0 0 0 HT.: 6 e ager es & F SB C:	40 3 64 115 -0 nt, July 8 8 6 1 1 1 1 1 1	0 5 0 6 11 WT.: v 2, 20 0 38: 35: 5 38: 35: 5 38: 35: 35: 35: 35: 35: 35: 35: 35: 35: 35	0 0 0 0 1:165 17 Angel 3: OB 1: .38 0 .39 7 .31 5 .28 4 .32	.29 .16 .00 .26 .22 0
Year Club 2018— 20219—Orem Burlington 2020— 2021—Angels (ACL) Tri-City WINOR TOTALS D'SHAWN KN AGE: 20 BOR BATS: Switch THR HIGH SCHOOL: — FULL NAME: D'Shav Year Club 2018—Angels (AZL) Orem 2020— 2021—Inland Empire WINOR TOTALS JACK KOCHA	0-1 1-1 0-0 2-4 3-6 0WL RN: Jan cows: wn Ber AVG 301 321 .241	5.40 4.26 0.00 7.55 5.80 ES . 16, 20 Right tram KI G 30 28 64 84 206	11 2 12 27 27 0001 in nowlee AB 113 109 253 361 836	2 2 5 11 New 19 27 38 61 145	0 0 0 0 Prov	1 DID NN 0 3 4 iidenc	0 0 0 0 0 0 0 0 0 0 0 0 0 0 0 0 0 0 0	0 0 0 0 0 0 1 1 1 1 1 1 1 1 1 1 1 1 1 1	6.2 31.2 do Minor 3.0 39.1 80.2 SESID ACQU COLLE SIGNER REI 1 14 15 5 28 do Minor 5 48 6 105	8 18 Leagu 0 43 69 ES: Br IRED: GE: — D BY: SH 0 0 0 Leagu 4	7 20 0 36 63 oomfii Signer 1 0 8 8 e Seas 1 10	15 on 0 33 52 eld, Cd as i	1 0 10 11 11 12 12 12 12 12 12 12 12 12 12 12	1 0 2 4 4 ation Ralp 1 0 1 0 1	24 0 14 41 14 15 16 16 17 16 17 17 17 17 17 17 17 17 17 17 17 17 17	0 0 0 0 0 HT.: 6 e ager	40 3 64 115 -0 at, July Rick W 8 GDD 4 (1) 3 3 2 4 4 1	0 5 0 6 11 WT.: v7 2, 20 0 iilson (i 2, 20 0 38:85 5 38:8 35:5 394	0 0 0 0 : 165 17 Angel 6 OB 1 .38 0 .39 7 .31	.29 .16 .00 .26 .22 0
Year Club 2018— 2019—Orem Burlington 2020— 2021—Angels (ACL) Tri-City MINOR TOTALS D'SHAWN KN AGE: 20 BOF BATS: Switch THR HIGH SCHOOL: — FULL NAME: D'Sha Year Club 2018—Angels (AZL) Orem 2020—Orem 2021—Inland Empire MINOR TOTALS JACK KOCHA AGE: 21 BOF	0-1 1-1 0-0 2-4 3-6 10WL RN: Jan 10WS: wn Berr AVG 301 321 241 227 254	5.40 4.26 0.00 7.55 5.80 ES . 16, 2(Right tram KI G 30 28 64 206 VICZ c. 22, 2	11 2 12 27 27 0001 in nowlee AB 113 109 253 361 836	2 2 5 11 New 19 27 38 61 145	0 0 0 0 Prov	1 DID NN 0 3 4 iidenc	0 0 0 0 0 0 0 0 0 0 0 0 0 0 0 0 0 0 0	0 0 0 0 0 0 1 1 1 1 1 1 1 1 1 1 1 1 1 1	07 PLAY 6.2 31.2 31.2 31.2 31.2 31.2 31.2 31.2 31	8 18 Leagu 0 43 69 ES: Br IRED: GE: — D BY: SH 0 0 0 Leagu 4	7 20 0 36 63 soomfile Signer - Franki SF H 1 0 8 e Seas 1 10	15 on 0 33 52 eld, Cd as il 1 3 on 2 7	1 0 10 11 11 11 11 11 11 11 11 11 11 11	1 0 2 4 4 attion	24 0 14 41 41 41 41 41 41 41 41 41 41 41 41	0 0 0 0 0 HT.: 66 e ager C 4 2 5 5 4 4 5 1 1 3 HT.: 6 6 HT.: 6 HT.	40 3 64 115 -0 -0 nt, July dick W S GDI 4 (1) 1 1 1 1 1 1 1 1 1 1 1 1 1 1 1 1 1 1 1	0 5 0 6 11 WT.: wT.: 2 2 .550 38 8 .355 39 WT.:	0 0 0 0 : 165 17 Angel 6 OB 1 .38 0 .39 7 .31	.29 .16 .00 .26 .22 0
Year Club 2018— 2019—Orem Burlington 2020— 2021—Angels (ACL) Tri-City MINOR TOTALS D'SHAWN KN AGE: 20 BOF BATS: Switch THR HIGH SCHOOL: — FULL NAME: D'SHA 2018—Angels (AZL) Orem 2020— 2021—Inland Empire MINOR TOTALS JACK KOCHA AGE: 21 BOF BATS: Left THR	0-1 1-1 0-0 2-4 3-6 10WL RN: Jan 20WS: 301 301 321 241 227 254 NOVS:	5.40 4.26 0.00 7.55 5.80 ES . 16, 20 Right tram Ki G . 28 64 84 206 VICZ C: 22, 2	11 2 12 27 0001 in nowled AB 113 109 253 361 836	2 5 11 New Philippe 1 145	0 0 0 0 Prov	1 DID NN 0 3 4 iidenc	0 0 0 0 0 0 0 0 0 0 0 0 0 0 0 0 0 0 0	0 0 0 0 0 0 1 1 1 1 1 1 1 1 1 1 1 1 1 1	07 PLAY 6.2 31.2 10 Minor 3.0 39.1 80.2 ACQU COLLE RBI 1 14 1 15 2 28 10 Minor 5 48 10 Minor COLLE RESID ACQU COLLE RBI 1 14 1 15 2 8 10 Minor	8 18 18 Leagu 0 43 69 ES: BriRED: GE: — D BY: SH 0 0 Leagu 4 4 ES: BaireD: GE: BriRED: GE:	7 20 20 e Seass 0 36 63 coomfile Signer - 5 Frankii SF H 1 0 8 e Seas 1 10 la Cyn Third	15 on 0 33 52 eld, Cd as il 1 3 on 2 7	1 0 10 11 11 11 11 11 11 11 11 11 11 11	1 0 2 4 4 attion	24 0 14 41 41 41 41 41 41 41 41 41 41 41 41	0 0 0 0 0 HT.: 66 e ager C 4 2 5 5 4 4 5 1 1 3 HT.: 6 6 HT.: 6 HT.	40 3 64 115 -0 -0 nt, July dick W S GDI 4 (1) 1 1 1 1 1 1 1 1 1 1 1 1 1 1 1 1 1 1 1	0 5 0 6 11 WT.: wT.: 2 2 .550 38 8 .355 39 WT.:	0 0 0 0 : 165 17 Angel 6 OB 1 .38 0 .39 7 .31	.29 .16 .00 .26 .22 0
Year Club 2018— 2021—Angels (ACL) Tri-City MINOR TOTALS D'SHAWN KN AGE: 20 BOF BATS: Switch THR HIGH SCHOOL: FULL NAME: D'SHA Year Club 2018—Angels (AZL) Orem 2020— 2021—Inland Empire WINOR TOTALS JACK KOCHA AGE: 21 BOF BATS: Left THR	0-1 1-1 0-0 2-4 3-6 10WL RN: Jan 20WS: 301 301 321 241 227 254 NOVS:	5.40 4.26 0.00 7.55 5.80 ES . 16, 20 Right tram Ki G . 28 64 84 206 VICZ C: 22, 2	11 2 12 27 0001 in nowled AB 113 109 253 361 836	2 5 11 New Philippe 1 145	0 0 0 0 Prov	1 DID NN 0 3 4 iidenc	0 0 0 0 0 0 0 0 0 0 0 0 0 0 0 0 0 0 0	0 0 0 0 0 0 1 1 1 1 1 1 1 1 1 1 1 1 1 1	07 PLAY 6.2 31.2 31.2 31.2 31.2 31.2 31.2 31.2 31	8 18 18 18 18 18 18 18 18 18 18 18 18 18	7 20 20 e Seass 0 36 63 coomfii Signed 5 Franki SF H 1 0 8 1 1 10 coope 10 10 Coope	15 on 0 33 52 eld, Cd as iii 1 3 on 2 7 wyd, round	1 0 10 10 11 11 12 12 12 12 12 12 12 12 12 12 12	1 0 2 4 4 ation Ralph 1 0 1 2 2 2 2 2 2 2 2 2 2 2 2 2 2 2 2 2	24 0 14 41 14 15 16 16 16 16 16 16 16 16 16 16 16 16 16	0 0 0 0 0 HT.: 66 e ager C 4 2 5 5 4 4 5 1 1 3 HT.: 6 6 HT.: 6 HT.	40 3 64 115 -0 -0 nt, July dick W S GDI 4 (1) 1 1 1 1 1 1 1 1 1 1 1 1 1 1 1 1 1 1 1	0 5 0 6 11 WT.: wT.: 2 2 .550 38 8 .355 39 WT.:	0 0 0 0 : 165 17 Angel 6 OB 1 .38 0 .39 7 .31	.29 .16 .00 .26 .22 0
rear Club Burlington Porem Burlington Porem Burlington Porem Burlington Porem Burlington Porem P	0-1 1-1 0-0 2-4 3-6 0WI WN: Jan OWS: AVG 301 321 .227 .254	5.40 4.26 0.00 7.55 5.80 ES . 16, 20 Right tram Ki G 30 28 64 84 206 VICZ c. 22, 2	11 2 12 27 27 27 20001 in 109 253 361 836	2 2 5 11 New Phila 145 1 Phila 145	0 0 0 0 Prov	1 1	0 0 0 0 0 0 0 0 0 0 0 0 0 0 0 0 0 0 0	0 0 0 1 1 1 hama	07 PLAY 6.2 31.2 10 Minor 3.0 39.1 80.2 ACQU COLLE RBI 1 14 1 15 2 28 10 Minor 5 48 10 Minor COLLE RESID ACQU COLLE RBI 1 14 1 15 2 8 10 Minor	8 18 18 18 18 18 18 18 18 18 18 18 18 18	7 20 20 e Seass 0 36 63 coomfii Signed 5 Franki SF H 1 0 8 1 1 10 coope 10 10 Coope	15 on 0 33 52 eld, Cd as iii 1 3 on 2 7 wyd, round	1 0 10 10 11 11 12 12 12 12 12 12 12 12 12 12 12	1 0 2 4 4 ation Ralph 1 0 1 2 2 2 2 2 2 2 2 2 2 2 2 2 2 2 2 2	24 0 14 41 14 15 16 16 16 16 16 16 16 16 16 16 16 16 16	0 0 0 0 0 HT.: 66 e ager C 4 2 5 5 4 4 5 1 1 3 HT.: 6 6 HT.: 6 HT.	40 3 64 115 -0 -0 nt, July dick W S GDI 4 (1) 1 1 1 1 1 1 1 1 1 1 1 1 1 1 1 1 1 1 1	0 5 0 6 11 WT.: v 2, 20 0 0 38: 8 .35: 5 .39	0 0 0 0 : 165 17 Angel 6 OB 1 .38 0 .39 7 .31	.29 .16 .00 .26 .22 0
Year Club 2018— 2021— 2021—Angels (ACL) Tri-City MINOR TOTALS D'SHAWN KN AGE: 20 BOF BATS: Switch THR HIGH SCHOOL: — FULL NAME: D'Sha 2020—Orem 2021—Inland Empire MINOR TOTALS JACK KOCHA AGE: 21 BOF BATS: Left THR HIGH SCHOOL: HAR FULL NAME: JACK VO EARL AGE: 21 BOF BATS: Left THR HIGH SCHOOL: HAR FULL NAME: JACK VO EARL FULL NAME: JACK V	0-1 1-1 0-0 2-4 3-6 0WI WN: Jan OWS: AVG 301 321 .227 .254	5.40 4.26 0.00 7.55 5.80 ES . 16, 20 Right tram Ki G 30 28 64 84 206 VICZ c. 22, 2	11 2 12 27 27 27 20001 in 109 253 361 836	2 5 11 New Philippe 1 145	0 0 0 0 Prov	1 1	0 0 0 0 0 0 0 0 0 0 0 0 0 0 0 0 0 0 0	0 0 AY - N 0 1 1 hama	6.2 31.2 31.2 31.2 31.2 31.2 31.2 31.2 31	8 8 8 18 18 18 18 19 19 19 19 19 19 19 19 19 19 19 19 19	7 20 e Seas 0 36 63 Signed - Franki SF H 1 0 8 e Seas 1 10 Ila Cyn Third . Kenna	15 on 0 33 52 eld, Cd as iii 1 3 on 2 7 ewyd, round Journal Jo	1 0 10 10 11 11 12 12 12 12 12 12 12 12 12 12 12	1 0 2 4 4 4 4 4 4 4 4 4 4 4 4 4 4 4 4 4 4	24 0 14 41 14 15 16 16 16 16 16 16 16 16 16 16 16 16 16	0 0 0 0 0 HT.: 66 e ager C 4 2 5 5 4 4 5 1 1 3 HT.: 6 6 HT.: 6 HT.	40 3 64 115 -0 -0 nt, July dick W S GDI 4 (1) 1 1 1 1 1 1 1 1 1 1 1 1 1 1 1 1 1 1 1	0 5 0 6 11 WT.: wT.: 2 2 .550 38 8 .355 39 WT.:	0 0 0 0 : 165 17 Angel 6 OB 1 .38 0 .39 7 .31	.29 .16 .20 .22 0
// rear Club // Club	0-1 1-1 0-0 2-4 3-6 0WL RN: Jan ROWS: 301 321 221 227 254 NOW RN: Dec	5.40 4.26 0.00 7.55 5.80 ES . 16, 20 Right tram Ki G 30 28 64 84 206 VICZ Right S (Bryn hanow	11 2 12 27 27 0001 in nowlee AB 113 109 253 361 836 0000 ir n Maw	2 2 5 111 New Phila 61 145 GS GS	0 0 0 0 Prov	1	0 0 0 0 0 0 0 0 0 0 0 0 0 0 0 0 0 0 0	0 0 0 1 1 1 hama	0.7 PLAY 6.2 31.2 31.2 31.2 31.0 Minor 3.0 39.1 80.2 15 RESID COLLE SIGNE R RBI 15 28 16 Mar 16 105 RESID ACQU COLLE SIGNE RU	8 8 8 8 8 8 8 8 8 8 8 9 9 9 9 9 9 9 9 9	7 20 e Seas 0 36 63 Signer 1 10 Signer 1 10 Signer 1 10 Signer 1 1 1 1 1 1 1 1 1 1 1 1 1 1 1 1 1 1 1	15 on 0 33 52 eld, C d as ii e Tho BP 1 1 3 on 2 7	1 0 10 11 15 15 15 15 17 17 17 17 17 17 17 17 17 17 17 17 17	1 0 2 4 4 4 4 4 4 4 4 4 4 4 4 4 4 4 4 4 4	24 0 14 41 14 15 16 16 16 16 16 16 16 16 16 16 16 16 16	0 0 0 0 0 HT.: 6 e ager es & F C 7 4 2 2 3 3 1 1 3 3 1 1 1 1 1 1 1 1 1 1 1 1	40 3 64 115 -0 -0 tit, July 8 is GDD 4 (2) 11 11 12 11	0 5 0 6 11 WT.: v 2, 20 0 0 38: 8 .35: 5 .39	0 0 0 0 117 Angel 6 OB 1 .38 0 .39 7 .31 5 .28 4 .32	.29 .16 .00 .26 .22 0
2018— 2019—Orem Burlington 2020— 2021—Angels (ACL) Tri-City MINOR TOTALS D'SHAWN KN AGE: 20 BOF BATS: Switch THR HIGH SCHOOL: — FULL NAME: D'Shav Year Club 2018—Angels (AZL) Orem 2020— 2021—Inland Empire MINOR TOTALS JACK KOCHA AGE: 21 BOF	W-L 0-1 1-1 0-0 2-4 3-6 NN: Jan OWS: Wn Ber AVG 3:01 3:21 2:241 NOW NN: Dec W-L	5.40 4.26 0.00 7.55 5.80 ES . 16, 20 Right tram Ki G 30 28 64 84 206 VICZ Right S (Bryn hanow	11 2 12 27 27 0001 in nowlee AB 113 109 253 361 836 0000 ir n Maw	2 2 5 111 New Phila 61 145 GS GS	0 0 0 0 Prov	1	0 0 0 0 0 0 0 0 0 0 0 0 0 0 0 0 0 0 0	0 0 0 0 0 1 1 1 1 1 1 1 1 1 1 1 1 1 1 1	6.2 31.2 31.2 31.2 31.2 31.2 31.2 31.2 31	8 8 18 18 18 18 18 18 18 19 19 19 19 19 19 19 19 19 19 19 19 19	7 20 e Seas 0 36 63 Signer 1 10 Signer 1 10 Signer 1 10 Signer 1 1 1 1 1 1 1 1 1 1 1 1 1 1 1 1 1 1 1	15 on 0 33 52 eld, C d as ii e Tho BP 1 1 3 on 2 7	1 0 10 11 15 15 15 15 17 17 17 17 17 17 17 17 17 17 17 17 17	1 0 2 4 4 4 4 4 4 4 4 4 4 4 4 4 4 4 4 4 4	24 0 14 41 14 15 16 16 16 16 16 16 16 16 16 16 16 16 16	0 0 0 0 0 HT.: 6 e ager es & F C 7 4 2 2 3 3 1 1 3 3 1 1 1 1 1 1 1 1 1 1 1 1	40 3 64 115 -0 -0 tit, July 8 is GDD 4 (2) 11 11 12 11	0 5 0 6 11 WT.: v 2, 20 0 0 38: 8 .35: 5 .39	0 0 0 0 117 Angel 6 OB 1 .38 0 .39 7 .31 5 .28 4 .32	.29 .16 .00 .26 .22 0



ZAC KRISTOFAK RHPBORN: Dec. 8, 1997 in Atlanta, GA RESIDES: Oregon, OH HT.: 5-9 WT.: 185 BATS & THROWS: Right ACQUIRED: 14th round of 2019 First-Year Player Draft HIGH SCHOOL: Walton HS (Marietta, GA) COLLEGE: University of West Georgia, University of Georgia FULL NAME: Zachary Kristofak SIGNED BY: Todd Hogan (Angels) GF SHO IBB GS CG so WP Year Club W-L ERA ΙP н R ER HR HB BB BAA 2019-Orem 2-3 6.15 19 0 0 8 0 26.1 36 19 24 3 0 .330 2020-DID NOT PLAY - No Minor League Season 2021-Tri-City 1-2 6.14 38 0 17 0 3 44.0 53 33 30 2 20 46 4 0 .301 MINOR TOTALS 6.14 57 0 0 70.1 89 48 3 27 70 0 .312 3-5 25 0 52 1 DARIO LAVERDE C BORN: Feb. 26, 2005 in Caracas, VZ HT.: 5-10 AGF: 17 RESIDES: Caracas, VZ WT.: 160 BATS: Left THROWS: Right ACQUIRED: Signed as international free agent, Jan. 15, 2022 HIGH SCHOOL: -COLLEGE: -FULL NAME: Dario Sorocaima Laverde SIGNED BY: Marlon Urdaneta (Angels) 3B HR RBI SH SF HBP BB IBB SO SB CS GDP SLG OBP AVG G Will make professional debut in 2022 LUIS LEDO RHPFor information, see 2022 Angels Players Section. **JAKE LEE** RHP **AGE**: 26 BORN: June 30, 1995 in Milford, MI RESIDES: Pelham, NY HT.: 6-4 WT.: 215 BATS & THROWS: Right ACQUIRED: Ninth round of 2018 First-Year Player Draft HIGH SCHOOL: Milford HS (Highland Township, MI) COLLEGE: Oakland University (MI) FULL NAME: Jacob Michael Lee SIGNED BY: Drew Dominguez (Angels) CG GF SHO SV IBB WP BAA W-L ERA GS ΙP HR so вк Year Club н R ER HB BB 0 0 23.2 12 0 0 0 .223 2018-Orem 0-1 2.66 17 12 0 5 21 4 30 1-0 3.27 3 2 0 0 0 11.0 8 4 4 2 0 0 0 15 0 0 .205 2019 - Burlington 1 Inland Empire 1-2 4.50 6 4 0 0 0 0 24.0 19 14 12 3 O 11 0 34 6 1 .209 DID NOT PLAY - No Minor League Season 2021-Rocket City 1-3 5 31 5 5 O 0 0 0 20.1 23 17 12 1 8 0 23 0 .288 MINOR TOTALS 3-6 3.99 31 11 0 0 5 79.0 47 35 102 7 .234 **JONATHAN LINARES** C BORN: April 2, 2005 in Baymo, Cuba RESIDES: San Pedro de Macoris. DR HT.: 6-0 WT.: 200 BATS: Switch THROWS: Right ACQUIRED: Signed as international free agent, Jan. 15, 2022 HIGH SCHOOL: -COLLEGE: -FULL NAME: Jonathan Linares SIGNED BY: Domingo Garcia (Angels) 2B 3B HR RBI SH SF HBP BB IBB SO Year Club AVG ΑB н SB CS GDP OBP Will make professional debut in 2022 ZACH LINGINFELTER RHP BORN: Apr. 10, 1997 in Knoxville, TN RESIDES: Sevierville, TN HT.: 6-5 WT.: 225 THROWS: Right ACQUIRED: Ninth round of 2019 First-Year Player Draft HIGH SCHOOL: Sevier County HS (Sevierville, TN) **COLLEGE:** University of Tennessee FULL NAME: Zachary Thomas Linginfelter SIGNED BY: Joel Murrie (Angels) ERA CG GF SHO SV ΙP IBB Year Club W-L G GS н ER HR BB so WP ВК BAA 2019 DID NOT PLAY 2020-DID NOT PLAY - No Minor League Season 2021-Tri-City 2-6 4 26 21 13 n 3 n 1 63 1 59 40 30 8 5 41 n 73 9 n 239 0 2 2 0 0 Rocket City 0-1 2.70 6 O 0 0 6.2 3 2 1 6 0 6 0 .136 MINOR TOTALS 2-7 5.40 27 13 n 5 n 70.0 62 42 32 9 5 47 n 79 .230 LHP DAVID LOPEZ AGF: 17 BORN: Oct. 8, 2004 in Colon, Panama RESIDES: Colon, Panama HT.: 6-4 WT.: 140 BATS & THROWS: Left ACQUIRED: Signed as international free agent, Jan. 15, 2022 HIGH SCHOOL: -COLLEGE: -FULL NAME: David Alfonso Lopez SIGNED BY: Raul Gonzalez (Angels) GS CG GF SHO SV ΙP Н R ER HR HB BB IBB Will make professional debut in 2022



ANGELS.COM



							1881					SHE	1919	13.20	(11.1)						
KLEIVER LOP	EZ																				INF
AGE: 17 BOF BATS & THROWS: R HIGH SCHOOL: —		ly 14, 2	2004 ir	n Cum	ana, V	enezu	ıela		ACQL	DES: C JIRED: EGE: -	: Sigr	,			nal f		7.: 5-1 gent,	l0 Jan. 1	WT.: 1		
FULL NAME: Kleiver	r Javie	r Lope	z Figu	eroa								er Go	nzale	ez & N	/arlc	n Urc	danet	ta (Ang	gels)		
Year Club	AVG	G	AB	R	н	2B	3B	HR	RBI	SH		НВР			so			GDP		ОВЕ	
2021—Angels (DSL)	.211	42	123	21	26	6	0	0	6	1	1	3	16	0	26	9	5	1	.260	.315	5 5
KYLE LOVELA	ACE																				C
For information, see	2022 <i>A</i>	Angels	Players	Section	n.																
JEAN CARLO	S LU	JCAS	3																	R	HP
AGE: 21 BOF	RN: De	ec. 2, 2		San C	ristob	al, DR	t			ES: Sa			,				.: 6-3		WT.: 1		
BATS & THROWS: R	light										-	ied as	inte	rnatio	nal t	ree a	gent,	, July 2	2, 201	7	
HIGH SCHOOL: — FULL NAME: Jean C	arlac	Lucaci	Hornor	ndo.						EGE: - ED BY:		scicco	Toio	da (A	معماد	-1					
Year Club	W-L	ER/		GS	CG	GF S	НО	sv	IP	товт. Н				ua (Al R H			ВВ	so	WP	ВК	ВАА
2018—Angels (DSL)	2-3	2.98		12	0	1	0	0	51.1	52	20		7	3		15	0	39	14	0	.267
2019—Angels (AZL)	0-0	4.32	2 7	2	0	1	0	0	25.0	. 27	23		2	2	3	13	0	20	10	0	.262
2020— 2021—Angels (ACL)	2-0	2.91	l 15	0	0	טא עוי 6	11 PLA 0	1 <i>Y - NC</i> 1	Mino. 21.2	r Leagi 20	ue Se		7	1	6	11	0	21	3	0	270
MINOR TOTALS	4-3	3.31		14	o	8	0	1	98.0	99	5	-	•	6 1	-	39	0	80	27	0	.266
BRENNON LU	IND																				0F
		ov. 27,	1994 i	n Salt	Lake (itv U	IT		RESID	ES : So	outh	Iorda	ın U	г		нт	.: 5-9	9	WT.: 1	185	<u> </u>
		: Right	233	54.0	zanc c	,, 0	•						,		7 Firs			er Dra			
HIGH SCHOOL: Bing		_)							EGE: E							,				
FULL NAME: Brenn	-									ED BY:											
Year Club	AVG	G	AB	R	Н	2B	3B	HR	RBI	SH	SF	HBP	ВВ	IBB	SO	SB	CS	GDP	SLG	OBF	<u> </u>
2016—Orem	.397	18	73	15	29	3	0	2	11	2	0	2	7	0	11	7	2	0	.521	.463	
Burlington	.271	45	181	19	49	9	2	1	19	4	2	1	12	0	33	8	1	4	.359	.316	
2017—Burlington	.306	46	173	25	53	7	4	2	18 23	1	0	3 5	24	1	26 41	14	3	3	.425	.400	
Inland Empire Mobile	.321	46 29	196 122	26 17	63 35	11 3	0	3 1	23 6	0	1 2	2	16 3	0	33	5 1	2	3	.423	.385	
2018—Mobile	264	100	401	63	106	20	6	8	59	1	2	6	43	0	102	21	5	6	404	.343	
2019—Salt Lake	.284	96	352	62	100	26	5	8	51	0	6	3	36	1	91	6	3	3	.455	.350	
2020—LAA						ID NO	T PLA	N — N	lo Min	or Lea	que S	easor	1								
2021—Salt Lake	.224	79	286	34	64	16	2	11	38	0	2	5	17	0	86	3	2	0	.409	.277	7 3
MINOR TOTALS	.280	459	1784	261	499	95	19	36	225	8	15	27	158	2	423	65	22	19	.415	.345	20
JOHAN MAC	IAS																				INF
AGE: 19 BOF	RN: Jai	n. 6, 20	003 in	Bejun	na, VZ				RESID	ES: C	arab	bo, ۱	/Z			нт	:: 5-9)	WT.: 1	150	
	ROWS:	: Right									-	ed as	inte	rnatio	nal t	free a	gent,	, July 2	2, 201	9	
HIGH SCHOOL: —										EGE: -											
FULL NAME: Johan Year Club			AB	R	н	2B	3B	HR	SIGN RBI	ED BY: SH		res G	arcia BB	& Joe					61.0	ОВЕ	
2020—	AVG	G	Ab	ĸ					Minor				DD	IDD	so	SB	LS	GDP	SLG	UBI	<u> </u>
2021—Angels (DSL)	.221	37	77	15	17	3	2	0	9	6	0	6	10	0	13	5	3	0	.312	.355	5 5
DAVID MACK	INN	ON																			INF
		ec. 15,	1994 i	n East	on, M	A				ES: Ea							.: 6-2		WT.: 2	200	
BATS & THROWS: R	-																r Play	er Dra	aft		
HIGH SCHOOL: Oliv										EGE: L)					
FULL NAME: David Year Club	Christ AVG	opher. G	MacKi AB	nnon R	н	2B	3B	HR	SIGN	ED BY: SH		n Lea HBP	hy (A BB	ngels IBB) SO	SB	cs	GDP	SLG	ОВЕ	E
2017—Orem	.398	33	113	29	45	- <u>2B</u>	2 2		27	<u>эп</u> 0	<u> </u>	пвР 6	25	0	11	<u>зв</u> 1	0	2	.549	.514	
Angels (AZL)	.286	2	7	0	2	0	0	0	0	0	0	0	0	0	2	0	0	0	.286	.286	5 0
2018—Burlington	.261	35	111	21	29	7	0	1	13	0	0	0	35	0	30	0	0	1	.351	.438	
Inland Empire 2019—Inland Empire		90 18	305 57	51 5	87 8	22 1	0	5 0	47 4	0	5 0	7	60 19	0	73 18	0	0	12	.407	.408	
2019—Inland Empire 2020—	.140	10	5/	э		ID NO			4 Mino				19	U	19	U	U	3	.136	.35	. 1
2021—Rocket City	.285	99	365	53	104	30	0	13	65	0	3	6	52	0	83	2	2	5	.474	.380	
MINOR TOTALS	.287	278	958	159	275	67	2	21	156	0	13	19	191	0	217	3	2	23	.427	.411	1 15



KEVIN MAITA	N					THIN	HHH	Hilk		IIIIII											NF
	RN: Feb	,	2000 ii	n Puei	rto Ca	bello,	VZ		RESID								: 6-2		WT.:		
BATS: Switch THR HIGH SCHOOL: —	ows:	Right							ACQU		-	ed as	minor	leag	ue fr	ee a	gent	, Dec.	. 15, 2	017	
HIGH SCHOOL: — FULL NAME: Kevin F	Francis	sco Ma	aitan F	lernar	ndez				COLLE			ndo P	etit (R	rave	(2						
Year Club	AVG	G	AB	R	Н	2B	3B	HR	RBI	SH	SF I			BB	so	SB	cs	GDP	SLG	OBF	<u> </u>
	.314	9	35	5	11	3	0	0	3	0	0	0	2	0	10	1	0	1	.400		
Danville 2018—Orem	.220	33 63	127 262	10 42	28 65	5 13	1	2 8	15 26	0	2	1	9 19	1	39 66	1	0	2 7	.323		10
2019—Burlington	.214	123	486	56	104	11	3	12	46	0	2	5	39	1 :	164	7	4	14	.323		
2020— 2021—Angels (ACL)	.273	5	11	1	3	OID NC 0	T PLA 0	Y - N 0	o Mino 1	r Leag 0	ue Sed O	ison 0	1	0	3	0	0	0	.273	.333	3
Tri-City	.207	32	121	9	25	3	0	1	12	0	1	2	6	0	33	0	0	5			
MINOR TOTALS	.227	265	1042	123	236	35	5	23	103	0	5	11	76	2 :	315	10	6	29	.336	.285	79
JUNIOR MAN	ON																				NF
	RN: Feb		003 in	Santo	Dom	ingo,	DR		RESID								: 5-1		WT.:		
BATS: Left	ows:	Right							COLLE		-	ed as	intern	atior	nal fr	ee ag	gent,	Jan.	20, 20	120	
FULL NAME: Junior	Franci	sco M	anon						SIGNE			ell Ca	brera	(Ang	els)						
Year Club	AVG	G	AB	R	н	2B	3B	HR	RBI	SH	SF I			BB		SB	cs	GDP	SLG	ОВР	<u> </u>
2020— 2021—Angels (DSL)	005	21	42	5	4	DID NO 2	T PLA 0	Y - No 0	Minor 5	Leagu 1	ıe Sea 2	son 2	10	0	16	1	0	0	.143	200	5
			42	3	4	2	U	U	3	1	2	2	10	U	10	1	U	U	.143	.200	
<u>LANDON MAF</u>	RCE/	<u> 4UX</u>																		R	HP
	RN: Oct	t. 8, 19	999 in	Meta	irie, L	4			RESID	ES: De	estreh	an, L	Α			HT.	: 6-0)	WT.:	185	
BATS & THROWS: R		/1	• \						ACQU							Year	Play	er Dr	aft		
HIGH SCHOOL: Dest FULL NAME: Landor		•	,						SIGNE							lc\					
Year Club	W-L	ERA		GS	CG	GF S	но :	sv	IP	Н	R	ER		HB	BE	•	ВВ	so	WP	ВК	ВАА
2021—Angels (ACL)	0-1	14.73	2	2	0	0	0	0	3.2	7	6	6	0	0	()	0	6	1	0	.389
JORGE MARC	HEC	חי																		D	ΗР
	RN: Au		002 in	Dava	man /	Cuba			DECID	EC. Ca	n Cris	toho	I DB			ЦΤ	: 6-1		WT.:		
BATS & THROWS: Ri		g. 0, 20	JUZ III	Dayai	111011, 1	cuba			RESID ACQU					atior	nal fr						
HIGH SCHOOL: —	.6								COLLE					u ()		- u	50,	осре	. 0, 20		
FULL NAME: Jorge									SIGNE	D BY:	Frank	(Teje		igels							
Year Club 2021—Angels (DSL)	W-L 0-0	0.00		GS 3	CG 0	GF 5	0 O	SV 0	9.0	<u>н</u> 0		ER 0		<u>НВ</u> 1	BE (0 0	SO 20	WP 1	BK 0	.000
		0.00	, ,	,	U	U	U	U	5.0	U	U	U	U	1		,	U	20	1	_	.000
<u>alex martin</u>	VEZ																			R	<u>HP</u>
AGE: 19 BOR	RN: Sep	ot. 15,	2002	in San	itiago,	DR			RESID	ES: Sa	ntiag	o, DR				HT.	: 5-1	.0	WT.:	170	
BATS & THROWS: R	ight								ACQU			ed as	intern	atior	nal fr	ee ag	gent,	Sept	. 6, 20	19	
HIGH SCHOOL: —	امسسما	Martin	noz Do	nifaci	_				COLLE			ماا رە	broro	- Fran	ık Toi	ada	0.10	chu C	ahrar	- / A no	role)
FULL NAME: Alex Sa Year Club	W-L	ERA		GS	cG	GF S	НО	sv	SIGNE	: זפט: H	RUSD R	en Ca ER			ik iej BE				wP		BAA
2020—					D	ID NO	T PLAY	- No	Minor	Leagu	e Seas	on									
2021—Angels (ACL) Inland Empire	3-1	0.83 9.00		0	0	5 0	0 0	0	21.2	16	4	2		1	10		0	33 0	2	0	.203
MINOR TOTALS	0-0	5.00		U	U											•	U		U		.200
	3-1	1.52	17	0	0	5	Ō	0	23.2	2 18	6	4		1	13	3	0	33	2	0	.209
RRAXTON MA				0	0			0						1	13	3	0	33	2		
	ARTI	NEZ				5		0	23.2	18	6	4	0	1	13						.209 <u>NF</u>
AGE: 28 BOR	ARTI RN: Ma	NEZ				5		0		18 ES: St	6 . Pete	rs, M	0			нт.	: 6-3	}	WT.:	220	
AGE: 28 BOR BATS & THROWS: Ri HIGH SCHOOL: Fran	ARTI RN: Ma light ncis Ho	NEZ ar. 3, 19	994 in	St. Pe	eters,	5 MO		0	23.2 RESID	18 ES: St IRED:	. Pete	rs, M	O minor	leag		нт.	: 6-3	}	WT.:	220	
AGE: 28 BOR BATS & THROWS: Ri HIGH SCHOOL: Fran FULL NAME: Braxto	ARTI RN: Ma light ncis Ho n A. M	NEZ ar. 3, 19 owell N lartine	994 in Jorth (St. Pe	eters,	MO MO)	0		RESID ACQU COLLE SIGNE	18 ES: St IRED: GE: S	. Pete Signe t. Lou	rs, Med as	O minor iversit	leag y	ue fr	HT.	: 6-3 gent	, Dec	WT.: . 12, 2	220 019	<u>NF</u>
AGE: 28 BOR BATS & THROWS: Ri HIGH SCHOOL: Fran FULL NAME: Braxtor Year Club	ARTI RN: Ma light ncis Ho n A. M AVG	NEZ ar. 3, 19 owell N lartine G	994 in Jorth (St. Pe St. Ch	eters, larles, arles,	MO MO)	0 3B	HR	RESID ACQU COLLE SIGNE RBI	18 ES: St IRED:	. Pete Signe t. Lou — SF I	rs, Med as is Un	O minor iversit	leag y BB	ue fr	HT. ee a	: 6-3 gent	, Dec.	WT.: . 12, 2 SLG	220 019 OBF	NF E
AGE: 28 BOR BATS & THROWS: RI HIGH SCHOOL: Fran FULL NAME: Braxtol Year Club 2015—Hyannis (Ind.) Laconia (Ind.)	RN: Maight ncis Ho n A. M	NEZ ar. 3, 19 owell N fartine G 3 25	994 in North (ez AB 10 82	St. Pe	eters, larles, arles, 0 22	MO MO) 2B 0 5	3B 0 0	HR 0 3	RESID ACQU COLLE SIGNE RBI 0 14	18 ES: St IRED: GE: S ED BY: SH 0 0	. Pete Signe t. Lou — SF I	rs, Med as is Un	O minor iversit	leag y BB 0 2	ue fr <u>so</u> 2 16	HT. ee a	: 6-3 gent CS 0 2	, Dec.	WT.: 12, 2 SLG .000 .439	220 019 .000 .422	NF
AGE: 28 BOR BATS & THROWS: RI HIGH SCHOOL: Fran FULL NAME: Braxtor Year Club 2015—Hyannis (Ind.) Laconia (Ind.) 2016—River City (Ind.)	RN: Maight ncis Ho n A. M AVG .000 .268	NEZ ar. 3, 19 owell N flartine G 3 25 46	994 in North (ez AB 10 82 139	St. Pe St. Ch R 0 15 17	eters, larles,	5 MO MO) 2B 0 5 2	3B 0 0	HR 0 3 1	RESID ACQU COLLE SIGNE RBI 0 14 13	18 ES: St IRED: GE: S D BY: SH 0 0 0	. Pete Signe t. Lou — SF I 0 3	rs, Med as is Un HBP 0 2 1	O minor iversit	leag y BB 0 2 0	so 2 16 27	HT. ee ap	cs 0 2 0	GDP 0 0	WT.: .12, 2 .000 .439 .230	220 019 0BF .000 .422 .288	NF 1 2 4
AGE: 28 BOR BATS & THROWS: RI HIGH SCHOOL: Fran FULL NAME: Braxtor Year Club 2015—Hyannis (Ind.) Laconia (Ind.) 2016—River City (Ind.) 2017—River City (Ind.)	ARTI RN: Ma light ncis Ho n A. M AVG .000 .268).194).240	NEZ ar. 3, 19 owell N lartine G 3 25 46 85	994 in North (ez AB 10 82 139 271	St. Pe	eters, arles, H 0 22 27 65	MO MO) 2B 0 5 2 9	3B 0 0 0	HR 0 3 1 15	RESID ACQU COLLE SIGNE RBI 0 14 13 39	18 ES: St IRED: GE: S D BY: SH 0 0 0 0	. Pete Signe t. Lou — SF I 0 3 2 2	rs, Med as is Un HBP 0 2 1 5	O minor iversit	leag y BB 0 2 0 0	so 2 16 27 66	HT. ee as 0 0 0 4	cs 0 2 0	GDP 0 0 0	WT.: .12, 2 .000 .439 .230 .439	220 019 .000 .422 .288 .358	NF 1 1 2 4 7
AGE: 28 BOR BATS & THROWS: Ri HIGH SCHOOL: Fran FULL MAME: Braxto Year Club 2015—Hyannis (Ind.) Laconia (Ind.) 2017—River City (Ind.) 2017—River City (Ind.) 2018—River City (Ind.)	ARTI RN: Ma light ncis Ho nn A. M AVG .000 .268).194).240).252	NEZ ar. 3, 19 owell N flartine G 3 25 46	994 in North (ez AB 10 82 139	St. Pe St. Ch R 0 15 17	eters, larles,	5 MO MO) 2B 0 5 2	3B 0 0	HR 0 3 1	RESID ACQU COLLE SIGNE RBI 0 14 13	18 ES: St IRED: GE: S D BY: SH 0 0 0	. Pete Signe t. Lou — SF I 0 3	rs, Med as is Un HBP 0 2 1	O minor iversit	leag y BB 0 2 0	so 2 16 27	HT. ee ap	cs 0 2 0	GDP 0 0	WT.: .12, 2 .000 .439 .230	220 019 .000 .422 .288 .358	NF 1 1 2 4 7
AGE: 28 BOR BATS & THROWS: RI HIGH SCHOOL: Fran FULL NAME: Braxto Year Club 2015—Hyannis (Ind.) Laconia (Ind.) 2016—River City (Ind.) 2017—River City (Ind.) 2019—River City (Ind.) 2020—	ARTI RN: Ma cight ncis Ho nn A. M AVG .000 .268).194).240).252).275	NEZ ar. 3, 19 owell N lartine	994 in North (PZ AB 10 82 139 271 301 309	St. Pe St. Ch R 0 15 17 46 45 60	eters, larles,	5 MO MO) 2B 0 5 2 9 8 24	3B 0 0 0 0 1	HR 0 3 1 15 12 13 - No	RESID ACQU COLLE SIGNE RBI 0 14 13 39 51 75 Minor	18 ES: St IRED: GE: S D BY: SH 0 0 0 0 0 Leagu	Peter Signer t. Lou — SF I 0 3 2 2 3 7 e Seas	rs, Med as is Un HBP 0 2 1 5 9 9 con	0 minor iversit 0 0 18 46 56 82	leagy BB 0 2 0 0 2 1	so 2 16 27 66 80 74	SB 0 0 0 4 9 2	CS 0 2 0 1 1 2	GDP 0 0 0 0	WT.: 12, 2 SLG .000 .439 .230 .439 .399 .485	220 019 .000 .422 .288 .358 .382 .432	NF 1 1 2 3 4 4 7 5 16 16
AGE: 28 BOR BATS & THROWS: Ri HIGH SCHOOL: Fran FULL NAME: Braxto Year Club 2015—Hyannis (Ind.) Laconia (Ind.) 2016—River City (Ind. 2017—River City (Ind. 2019—River City (Ind. 2020— 2021—Inland Empire	ARTI RN: Ma ight ncis Ho nn A. M AVG .000 .268).194).240).252).275	NEZ ar. 3, 19 well N fartine G 3 25 46 85 92 96	994 in North (P2 AB 10 82 139 271 301 309	St. Pe St. Ch R 0 15 17 46 45	eters, arles, H 0 22 27 65 76 85 D 94	5 MO) 2B 0 5 2 9 8 24 ID NO 27	3B 0 0 0 0 1 T PLAY	HR 0 3 1 15 12 13 - No 12	RESID ACQU COLLE SIGNE RBI 0 14 13 39 51 75 Minor 59	18 ES: St IRED: GE: S D BY: SH 0 0 0 0 0 Leagu	Peter Signer t. Lou — SF I O 3 2 2 3 7 e Seas 5	4 as is Un HBP 0 2 1 5 9 9 9 000 5	0 minor iversit 0 0 18 46 56 82	leagy BB 0 2 0 0 2 1	so 2 16 27 666 80 74 52	SB 0 0 0 4 9 2 1	CS 0 2 0 1 1 2 2	GDP 0 0 0 0 0	WT.: 12, 2 SLG .000 .439 .230 .439 .485	220 019 .000 .422 .288 .358 .382 .432	NF 1 1 2 3 4 4 7 7 1 5 1 16 6 6
BATS & THROWS: Ri HIGH SCHOOL: Fran FULL NAME: Braxtol Year Club 2015—Hyannis (Ind.)	ARTI RN: Ma cight ncis Ho nn A. M AVG .000 .268).194).240).252).275	NEZ ar. 3, 19 well N fartine G 3 25 46 85 92 96 79 7	994 in North (PZ AB 10 82 139 271 301 309	St. Per St. Ch R 0 15 17 46 45 60 50	eters, larles,	5 MO MO) 2B 0 5 2 9 8 24	3B 0 0 0 0 1	HR 0 3 1 15 12 13 - No	RESID ACQU COLLE SIGNE RBI 0 14 13 39 51 75 Minor	18 ES: St IRED: GE: S D BY: SH 0 0 0 0 0 Leagu	Peter Signer t. Lou — SF I 0 3 2 2 3 7 e Seas	rs, Med as is Un HBP 0 2 1 5 9 9 con	0 minor iversit 0 0 18 46 56 82 56 3	leagy BB 0 2 0 0 2 1 2 0 0	so 2 16 27 66 80 74	SB 0 0 0 4 9 2	CS 0 2 0 1 1 2	GDP 0 0 0 0	WT.: 12, 2 SLG .000 .439 .230 .439 .399 .485	220 019 .000 .422 .288 .358 .432 .445	E 1 1 2 3 4 4 7 7 5 16 16 6 6



A																				
ORLANDO M	ART	NEZ	accur.	cere	enen		Cell	estere.	*********	West.				erete.	11/1///					01
AGE: 24 BO	RN: Fel	b. 17, 1	.998 ir	ı La H	abana	a, Cub	a		RESID	ES: Fr	ankli	n, TN				HT.: 6	5-0	WT.:	185	
BATS & THROWS:	Left								ACQU	IIRED:	Sign	ed as	inter	natio	nal fre	e age	nt, Aug	. 30, 2	017	
HIGH SCHOOL: —									COLLI	EGE: -	-									
FULL NAME: Orlan	do Mai	rtinez N	Лоуа						SIGN	D BY:	Fran	kie Tl	hon Jr	: (Ang	gels)					
rear Club	AVG	G	AB	R	Н	2B	3B			SH	SF	HBP	BB	IBB	SO	SB C	S GDF	SLG	OBP	1
2018—Orem	.375	12	48	11	18	5	0			0	1	0	4	0	9		2 (
Burlington	.289	53	218	27	63	12	1			0	2	1	17	0	56		5 3			
2019—Inland Empiro 2020—	e .263	88	380	55	100	21	4 T DI /		49 Minor	0	5 • Coo	1	36	3	79	5	4 8	.434	.325	
1021—Rocket City	.258	102	400	58	103	טא טו 23	2			Leugu 0	e seu 2	3	30	2	119	5	3 6	.445	.313	
MINOR TOTALS	.272	255 1		151	284	61	7			0	10	5	87				4 17			
CARSON MA	ттні	2W5																	- 1	N
		n. 27, 20	000 in	San (Cleme	nte. (RESID	ES : Sa	ın Cle	emen	te. CA			HT.: 5	5-10	WT.:		
BATS & THROWS:									ACQL	IIRED:	Sign	ed as	non-	drafte	ed free	agen	t, July :	15, 20	21	
HIGH SCHOOL: Cap	-	o Valley	/ Chris	tian H	IS (CA	()					-					-	o State			
ULL NAME: Carso	n Walk	er Adai	ir Mat	thews					SIGN	D BY:	_				•					
ear Club	AVG	G	AB	R	Н	2B	3B	HR		SH		НВР	ВВ	IBB	SO	SB C	S GDF	SLG	OBP	•
021—Inland Empir	e .253	23	95	15	24	6	0	1	11	0	0	1	8	0	32	6	2 (.347	.317	
Rocket City	.273	3	11	0	3	0	0			0	0	0	0	0	2		1 (
INOR TOTALS	.255	26	106	15	27	6	0	1	. 12	0	0	1	8	0	34	6	3 (.340	.313	
GABE MATTI	HEW:	S																	I	N
GE: 24 BO	RN: No	v. 24, 1	1997 ir	n Dalla	as, OF	₹			RESID	ES: Sa	ılem,	OR				HT.: 6	5-2	WT.:	220	
	ROWS:				•				ACQL	IIRED:	Sign	ed as	non-	drafte	ed free	agen	t, July :	14, 20	21	
IIGH SCHOOL: Sou		-	OR)							GE: U	-					•		,		
ULL NAME: Gabe										D BY:		•		_	ngels)					
ear Club	AVG	G	AB	R	н	2B	3В	HR		SH		HBP	BB	IBB		SB C	S GDF	SLG	ОВР	,
021—Inland Empir		25	93	16	25	6	1			0	0	5	17	1	29		0 3			
Salt Lake	.107	16	56	3	6	2	0			0	0	1	6	0	19		0 1			
/INOR TOTALS	.208	41	149	19	31	8	1	. 4	24	0	0	6	23	1	48	2	0 4	.356	.337	
ATS & THROWS: I	Right orpark			14113310	ni vic	.jo, cr	`		COLL	IIRED: EGE: U	Sign IC Irv	ed as	non-		ed free f Mich	-	t, July :	WT.: 14, 20		
ULL NAME: Griffir				_						D BY:										,
O21—Tri-City	.296	G 17	AB 54	<u>R</u> 8	16	2B 3	3B 0			SH 0	2 2	HBP 0	BB	IBB 0	SO 18		S GDF 0 1		.385	
021—III-City	.230	1/	34	٥	10	3	U	1	10	U	2	U	9	U	10	U	0 1	.407	.363	
EAN MCLA	UGHI	_IN																	R	H
		ay 16, 1	.994 ir	n Bost	on, N	1A				ES: M						HT.: 6		WT.:		
	ROWS:	-									-			-	gue fre	e age	nt, Nov	<i>i</i> . 10, 2	021	
HIGH SCHOOL: No										GE: U				-						
ULL NAME: Sean										D BY:										
ear Club	W-L	ERA	G_	GS	CG		SHO	SV	IP 22.4	<u>H</u>	R					IBB	SO	WP		BA
015—Danville	0-1 0-0	4.43	11 9	0	0	3 4	0	3 2	22.1 17.2	24 15	11					1	24 20	2 1		.27
Rome 016—Carolina	0-0 4-6	1.02 3.08	41	0	0	23	0	7	61.1	57	31	-				4	41	1		.2. 24.
017—Carolina 017—Florida	4-0	3.97	35	0	0	15	0	3	65.2	66	30					2	58	5		.2
018—Florida	1-5	5.53	29	0	0	15	0	2	40.2	50	32					1		8		.30
Mississippi	0-2	7.50	11	0	0	1	0	0	18.0	27	16					ō	9	1		.30
019—Florida	3-5	2.96	35	0	0	25	0	4	54.2	61	29					0	49	7		.28
020—								AY - No	Minor											
021 — Mississippi	4-1	5.25	29	0	0	4	0	0	36.0	44	23	21	. 4	2	12	0	38	1	0	.29
IINOR TOTALS	16-24	4.04	200	1	0	90	0	21	316.1	344	176	142	2 17	18	112	8	261	26	4	.27
NATTHEW N	<u>ICMI</u>	LLAN	V																R	Н
	ROWS:		1999 ir	ո Pfluլ	gervil	le, TX			ACQL	IRED: GE: U	Sign	ed as	non-			HT.: 6	5-5 t, July :	WT.: 14, 20		
ULL NAME: Matth			14614:1	lan						D BY:										
ULL NAME: Maπr ear Club	new Ha W-L	rrison i		ian GS	CG	GF S	SHO	SV	SIGNI IP	H BY:	Bria R			0 -	- /	IBB	so	WP	вк	ΒA
021—Angels (ACL)	1-0	1.80		4	0	0	0	0	15.0	16						0		3		.26
Tri-City	0-0	1.50		1	0	0	0	0	6.0	4	1					0		0		.20
MINOR TOTALS	1-0	1.71		5	0	0	0	0	21.0	20	7		. 0		. 1	0	16	3	0	.2!

C

MINOR LEAGUE



KODI MEDEIROS LHP **AGE: 25** BORN: May 25, 1996 in Hilo, HI RESIDES: Hilo, HI HT.: 6-1 BATS & THROWS: Left ACQUIRED: Signed as minor league free agent, Mar. 8, 2022 HIGH SCHOOL: Waiakea HS (HI) COLLEGE: -SIGNED BY: Josh Belovsky (Brewers) FULL NAME: Kodi Mitsugi-Kaiana Medeiros Year Club W-L ERA GS SHO ΗВ IBB WP BAA ER HR BB 2014-Brewers (AZL) 0-2 7.13 Δ 3 0 1 17.2 24 21 14 2 13 0 26 5 0 .308 2015 - Wisconsin 4.44 25 16 5 1 79 0 94 9 0 .228 5 93 23 n Λ 85 N 69 56 1 6 63 Λ 64 q 300 2016 - Brevard County 4-12 Λ 102 2 2017 - Carolina 4.98 27 18 0 5 0 75 71 7 20 53 0 121 0 .241 8-9 1 128.1 12 2018 - Biloxi 7-5 3.05 20 n 103 1 90 45 q 12 45 107 Ω 234 15 1 n n 35 2 6 Birmingham 0-2 4.98 7 7 O 0 0 0 34.1 31 21 19 Δ 3 22 0 34 3 0 .250 2019—Birmingham 4-8 5.10 28 9 0 5 0 0 83.0 80 56 47 11 11 75 .257 2020-DID NOT PLAY Participated at White Sox Alternate Training Site 29.1 2021—Charlotte 0-1 5.52 30 0 O 0 0 24 18 18 0 37 .218 MINOR TOTALS 4.80 169 0 0 574.1 545 558 56 .251 91 20 3 355 306 69 312 3 HAMINTON MENDEZ RHP BORN: June 5, 2004 in San Cristobal, DR **∆GE** 17 RESIDES: San Cristobal, DR

SIGNED BY: Frank Tejeda (Angels) FULL NAME: Haminton Mendez CG GF SHO SV IBB SO WP W-L ERA GS IΡ н ER HR BB 2021—Angels (DSL) 0-2 15.0 6.00 9 3 0 1 0 0 16 11 10 0 3 13 0 11

COLLEGE: -

VOJTECH MENSIK

BATS & THROWS: Right

HIGH SCHOOL: -

INF HT.: 6-0 WT.: 180 RESIDES: Brno, Czech Republic

HT.: 6-1

WT.: 175

0 .276

BORN: May 24, 1998 in Brno, Czech Republic BATS & THROWS: Right HIGH SCHOOL: -

ACQUIRED: Signed as minor league free agent, June 7, 2021 COLLEGE: North Carolina State University

ACQUIRED: Signed as international free agent, June 7, 2021

FULL NAME: Voitech Mensik

SIGNED BY: Nick Gorneault (Angels)

G ΑB 2B 3B HR RBI SH SF HBP BB IBB SO SB CS GDP SLG OBP Will make professional debut in 2022

CHRISTIAN MOLFETTA

HT.: 5-10 RESIDES: Laguna Beach, CA WT.: 190

AGE: 25 BORN: Oct. 17, 1996 in Newport Beach, CA BATS & THROWS: Right HIGH SCHOOL: JSerra Catholic HS (CA)

ACQUIRED: Signed as non-drafted free agent, July 13, 2021 COLLEGE: Stanford University/University of Michigan

FULL NAME: Christian Romano Molfetta

SIGNED BY:

SF HBP BB IBB SO SB CS GDP SLG Year Club AVG G ΔR н 2R 3R HR RBI SH ORP 2021-Rocket City 14 .258 .297 .161

CRISTOPHER MOLINA

RHPWT.: 170

BORN: June 10, 1997 in Moca, DR BATS & THROWS: Right HIGH SCHOOL: -

RESIDES: Moca DR HT.: 6-3 ACQUIRED: Signed as international free agent Nov. 13, 2013 COLLEGE: -SIGNED BY: Rene Rojas (Angels)

FULL NAME: Cristopher Junior Molina Brito Year Club W-L ERA

GF SHO ΙP н HR ВВ IBB so WP ВК BAA 2014-Angels (DSL) 1-3 3.49 13 0 0 49.0 42 29 19 22 0 43 q 1 .228 2015-Angels (DSL) 1-3 3.86 15 15 n n n n 60.2 59 38 26 n 7 32 2 52 13 n 255 2016-Angels (DSL) 5.48 6 1 1 50 19 41 7 .276 1 8 5 0 0 28.1 43 10 5 20 40 2017-Orem 1-3 11.12 0 41 35 0 6 .371 1 1 Angels (AZL) 0-1 11.42 4 3 0 0 0 0 8.2 7 11 11 1 1 6 0 10 3 0 .206 5.23 0 0 65.1 52 44 70 .209 2018-Orem 4-4 16 12 O 0 38 8 2 35 0 16 1 2019-Burlington 3-5 2 69 13 10 0 0 0 63.2 48 21 19 2 8 23 0 65 4 Λ .208 Inland Empire 2-6 12 0 0 0 0 65.1 75 45 4 20 0 0 .291 2020-DID NOT DI A - No Minor League Season 25 2021-Tri-City 4-2 3.27 19 2 5 2 52.1 2 4 20 59 8 0 .253 19 6-1 3 51 8 6 n 1 n n 41 N 28 17 4 3 14 n 40 5 n 193 Rocket City 16 MINOR TOTALS 24-31 4.57 0 0 3 480.1 454 310 244 37 44 211 3 477 76 .248



	v 1/1 1	1006 ir	Alice	Vioi	- CA			RESID	EC - 1	ico Vi	oio C	٠,			HT.:	6.2		WT.:		RHP
AGE: 25 BORN: No BATS & THROWS: Right	v. 14, .	1990 11	I Allsc	viejo	J, CA			ACQU					010 F						210	
HIGH SCHOOL: Aliso Nigu	al HS (CV)						COLLE									Dia	ii C		
FULL NAME: Kyle Steven N								SIGNE						, LU3 /	Tilge	ics				
Year Club W-L	ERA		GS	CG	GF SH	ın (sv.	IP	Н	R			HB	ВВ	IBB		0	WP	ВК	BA
2019—	LIVA				G. 3.			T PLAY					-110					•••	DIC	<u> </u>
2020—				D	ID NOT I				Leagu	e Seas	on									
2021—Tri-City 2-1	3.28	14	0	0	3	0	1	24.2	27	13	9	0	1	10	0) 2	27	5	1	.27
Rocket City 0-2	13.21	11	0	0	7	0	1	15.2	30	27	23	3	4	11	0) 1	16	2	0	.40
VIINOR TOTALS 2-3	7.14	25	0	0	10	0	2	40.1	57	40	32	3	5	21	0) 4	13	7	1	.33
NICK MONDAK																			ı	LHI
AGE: 23 BORN: Jur	ne 2, 19	998 in	Wate	rbury	, CT			RESID	ES: W	atert	own,	СТ			HT.:	6-4		WT.:	200	
BATS & THROWS: Left	,							ACQU	IRED:	18th	roun	d of 2	021 F	irst-Ye	ear Pl	layer				
HIGH SCHOOL: Watertown	n HS (0	CT)						COLLE								•				
FULL NAME: Nicholas Jose								SIGNE												
rear Club W-L	ERA		GS	CG	GF SH	10 9	sv	IP	Н	R	ER	_	НВ	BB	IBB	S	0	WP	ВК	BA
2021—Angels (ACL) 1-1	3.97	5	3	0	0	0	0	11.1	11	6	5	1	0	3	0) 1	L4	1	0	.26
Inland Empire 2-0	0.00		0	0	1	0	0	10.0	5	0	0	0	0	0	0		12	0	0	.14
MINOR TOTALS 3-1	2.11	7	3	0	1	0	0	21.1	16	6	5	1	0	3	0) 2	26	1	0	.21
DARIMEN MORA																				INI
AGE: 19 BORN: Jul	v 16, 2	002 in	Higue	ey, DR	1			RESID	ES: Hi	guey,	DR				HT.:	5-11		WT.:	160	
BATS: Switch THROWS:			0	- ,,				ACQU				intern	ation							
HIGH SCHOOL: —	0							COLLE		-						,	,	-,		
FULL NAME: Daniel Alban	iel Mo	ra Ran	nos					SIGNE			/ Cab	rera (A	Angel	s)						
ear Club AVG	G	AB	R	н	2B	3B	HR	RBI	SH		НВР				SB (cs G	DP	SLG	ОВ	Р
2019—Angels (DSL) .210	57	224	32	47	5	1	1	13	1	0	1	22	0		11	9	2			
2020—				D	ID NOT I		- No	Minor	Leagu	e Seas	on									
2021—Angels (ACL) .190	18	42	10	8	0	0	1	7	0	0	1	8	0	11	4	1	0	.262		-
Inland Empire .000	2	8	1	0	0	0	0	0	0	0	0	0	0	3	0	0	0	.000		•
MINOR TOTALS .201	77	274	43	55	5	1	2	20	1	0	2	30	0	53	15 1	10	2	.248	.28	4 2
																			- 1	НЕ
BRIAN MORAN	naole F	Navara	Costio																	LHF
BRIAN MORAN	ngels P	Players	Sectio	n.															ı	LHF
BRIAN MORAN For information, see 2022 A	_	Players	Sectio	n.															ļ	
BRIAN MORAN For information, see 2022 A DARWIN MOREN)				7			DECID	FC: C-											
BRIAN MORAN For information, see 2022 A DARWIN MOREN AGE: 20 BORN: Jan)				Z			RESID							HT.:			WT.:	175	
BRIAN MORAN For information, see 2022 A DARWIN MOREN AGE: 20 BORN: Jan BATS & THROWS: Right)				Z			ACQU	IRED:	Signe		intern	ation						175	
BRIAN MORAN For information, see 2022 A DARWIN MOREN AGE: 20 BORN: Jan BATS & THROWS: Right HIGH SCHOOL: —) i. 26, 2	002 in	Cara	cas, V	Z			ACQU COLLE	IRED: GE: -	Signe -	ed as			al free	e age	nt, Ju	uly 2	2, 201	175	
BRIAN MORAN For information, see 2022 A DARWIN MOREN AGE: 20 BORN: Jan BATS & THROWS: Right HIGH SCHOOL: — FULL NAME: Darwin Alexa) i. 26, 2	002 in	Cara	cas, V		20	ЦВ	ACQU COLLE SIGNE	IRED: GE: - D BY:	Signe - Ende	ed as	ızalez	& Ma	al free	e age Urda	nt, Ju neta	uly 2 (An	2, 201 gels)	175 8	0
BRIAN MORAN For information, see 2022 A DARWIN MORENO AGE: 20 BORN: Jan BATS & THROWS: Right HIGH SCHOOL: FULL NAME: Darwin Alexa Vear Club AVG) 1. 26, 2 ander I G	002 in Moren AB	Cara	cas, V lien H	2B	3B	HR	ACQU COLLE SIGNE RBI	IRED: GE: – D BY: SH	Signe - Ende SF I	ed as r Gor H BP	ızalez BB	& Ma IBB	al free	e age Urda SB (nt, Ju neta CS G	uly 2 (An	2, 201: gels) SLG	175 8 OB	0
BRIAN MORAN For information, see 2022 A DARWIN MORENCE AGE: 20 BORN: Jan BATS & THROWS: Right HIGH SCHOOL: — FULL NAME: Darwin Alexa fear Club AVG 2019—Angels (DSL) .188) i. 26, 2	002 in	Cara	cas, V lien H 12		0	0	ACQU COLLE SIGNE	IRED: GE: - D BY: SH 0	Signe - Ende SF I	r Gor H BP	ızalez	& Ma	al free	e age Urda	nt, Ju neta	uly 2 (An	2, 201 gels)	175 8 OB	0
BRIAN MORAN For information, see 2022 A DARWIN MORENI AGE: 20 BORN: Jan BATS & THROWS: Right HIGH SCHOOL: — FULL NAME: Darwin Alexa fear Club AVG 2019—Angels (DSL) .188) 1. 26, 2 ander I G	002 in Moren AB	Cara	cas, V lien H 12	2B 5	0	0	ACQU COLLE SIGNE RBI	IRED: GE: - D BY: SH 0	Signe - Ende SF I	r Gor H BP	ızalez BB	& Ma IBB	al free	e age Urda SB (nt, Ju neta CS G	uly 2 (An	gels) SLG .266	175 8 OB	O I
BRIAN MORAN For information, see 2022 A DARWIN MORENC AGE: 20 BORN: Jan BATS & THROWS: Right HIGH SCHOOL: — FULL NAME: Darwin Alexa fear Club AVG 2019—Angels (DSL) .188 2020— 2021—Inland Empire .000 Angels (ACL) .206	19 1. 26, 2 26, 2 26, 2 19 19	002 in Moren AB 64 4 68	O Gull R 14 0 10	tien H 12 D 0 14	2B 5 ID NOT I 0 3	0 PLAY 0 0	0 - <i>No</i> 0 0	ACQU COLLE SIGNE RBI 6 Minor 0 7	IRED: GE: - D BY: SH 0 League 0	Signe Ende SF 0 e Seas 0	ed as er Gor HBP 3 son 0 4	nzalez BB 18 0 8	& Ma IBB 0 0 0	arlon SO 25 4 34	Urdar SB (nt, Juneta CS G 0 0 3	(Ang (DP	gels) SLG .266	175 8 OB 6 .38	O I
BRIAN MORAN For information, see 2022 A DARWIN MOREN(AGE: 20 BORN: Jan BATS & THROWS: Right HIGH SCHOOL: — FULL NAME: Darwin Alexa Vear Club AVG 2019—Angels (DSL) .188 2020— 2021—Inland Empire .000 Angels (ACL) .206	26, 2 ander f G 19	002 in Moren AB 64	o Gull	lien H 12 D 0	2B 5 ID NOT I	0 PLAY 0	0 - <i>No</i> 0	ACQU COLLE SIGNE RBI 6 Minor 0	IRED: GE: - D BY: SH 0 League	Signe Ende SF I 0 e Seas 0	ed as r Gor HBP 3 son 0	nzalez BB 18	& Ma IBB 0	arlon SO 25	Urdan SB (nt, Juneta CS G 0	(Ang OP 1	gels) SLG .266	175 8 OB 6 .38	8 10 15
BRIAN MORAN For information, see 2022 A DARWIN MORENO AGE: 20 BORN: Jan BATS & THROWS: Right HIGH SCHOOL: FULL NAME: Darwin Alexa Year Club AVG 2019—Angels (DSL) .188 2020— 2021—Inland Empire .000 Angels (ACL) .206 MINOR TOTALS .191	19 1. 26, 2 26, 2 26, 2 19 19	002 in Moren AB 64 4 68	O Gull R 14 0 10	tien H 12 D 0 14	2B 5 ID NOT I 0 3	0 PLAY 0 0	0 - <i>No</i> 0 0	ACQU COLLE SIGNE RBI 6 Minor 0 7	IRED: GE: - D BY: SH 0 League 0	Signe Ende SF 0 e Seas 0	ed as er Gor HBP 3 son 0 4	nzalez BB 18 0 8	& Ma IBB 0 0 0	arlon SO 25 4 34	Urdar SB (nt, Juneta CS G 0 0 3	(Ang GDP 1 0	gels) SLG .266	175 8 OB 6 .38 0 .00 0 .32 0 .34	OI
BRIAN MORAN For information, see 2022 A DARWIN MORENO AGE: 20 BORN: Jan BATS & THROWS: Right HIGH SCHOOL: FULL NAME: Darwin Alexa Vear Club AVG 2019—Angels (DSL) .188 2020— 2021—Inland Empire .000 Angels (ACL) .206 MINOR TOTALS .191 VICTOR MORIN	1 25 45	Moren AB 64 4 68 136	0 Gull R 14 0 10 24	tien H 12 D 0 14 26	2B 5 ID NOT I 0 3 8	0 PLAY 0 0	0 - <i>No</i> 0 0	ACQU COLLE SIGNE RBI 6 Minor 0 7	IRED: GE: - D BY: SH 0 League 0 0	Signe Ende SF I 0 e Seas 0 0	ed as er Gor HBP 3 son 0 4 7	18 0 8 26	& Ma IBB 0 0 0	arlon SO 25 4 34 63	Urdan SB (3 0 2 5	nt, Juneta CS G 0 0 3 3	(An; iDP 1 0 0 1	gels) SLG .266 .000 .250	0B 0B 0 .38	O I
BRIAN MORAN For information, see 2022 A DARWIN MORENO AGE: 20 BORN: Jan BATS & THROWS: Right HIGH SCHOOL: — FULL NAME: Darwin Alexa Year Club AVG 2019—Angels (DSL) .188 2020— 2021—Inland Empire .000 Angels (ACL) .206 MINOR TOTALS .191 VICTOR MORIN AGE: 19 BORN: Oct	1 25 45	Moren AB 64 4 68 136	0 Gull R 14 0 10 24	tien H 12 D 0 14 26	2B 5 ID NOT I 0 3 8	0 PLAY 0 0	0 - <i>No</i> 0 0	ACQU COLLE SIGNE RBI 6 Minor 0 7 13	IRED: IGE: — ID BY: SH 0 League 0 0 0	Signe Ende SF 0 e Seas 0 0 0	er Gor HBP 3 son 0 4 7	nzalez BB 18 0 8 26	& Mi IBB 0 0 0 0	arlon SO 25 4 34 63	Urdar SB (3 0 2 5	nt, Juneta CS G 0 0 3 3	(Ang GDP 1 0 0 1	gels) SLG .266 .000 .250 .250	0B 0B 0 .38 0 .00 0 .32 190	OI
BRIAN MORAN For information, see 2022 A DARWIN MOREN(AGE: 20 BORN: Jan BATS & THROWS: Right HIGH SCHOOL: — FULL NAME: Darwin Alexa fear Club AVG 2019—Angels (DSL) .188 2020— 2021—Inland Empire .000 Angels (ACL) .206 MINOR TOTALS .191 VICTOR MORIN AGE: 19 BORN: Oct BATS & THROWS: Right	1 25 45	Moren AB 64 4 68 136	0 Gull R 14 0 10 24	tien H 12 D 0 14 26	2B 5 ID NOT I 0 3 8	0 PLAY 0 0	0 - <i>No</i> 0 0	ACQU COLLE SIGNE RBI 6 Minor 0 7 13	IRED: GE: - D BY: SH 0 League 0 0 0 IRED:	Signe Ende SF I 0 e Seas 0 0 0	er Gor HBP 3 son 0 4 7	nzalez BB 18 0 8 26	& Mi IBB 0 0 0 0	arlon SO 25 4 34 63	Urdar SB (3 0 2 5	nt, Juneta CS G 0 0 3 3	(Ang GDP 1 0 0 1	gels) SLG .266 .000 .250 .250	0B 0B 0 .38 0 .00 0 .32 190	0 P 8 8 0 5 9
BRIAN MORAN For information, see 2022 A DARWIN MORENCE AGE: 20 BORN: Jan BATS & THROWS: Right HIGH SCHOOL: — FULL NAME: Darwin Alexa Fear Club AVG 2019—Angels (DSL) .188 2020— 2021—Inland Empire .000 Angels (ACL) .206 MINOR TOTALS .191 VICTOR MORIN AGE: 19 BORN: Oct BATS & THROWS: Right HIGH SCHOOL: —	1 25 45 tt. 30, 2	Moren AB 64 4 68 136	0 Gull R 14 0 10 24	tien H 12 D 0 14 26	2B 5 ID NOT I 0 3 8	0 PLAY 0 0	0 - <i>No</i> 0 0	COLLE SIGNE RBI 6 Minor 0 7 13 RESID ACQU	IRED: GE: - D BY: SH 0 League 0 0 0 ES: M IRED:	Signe Ende SF I 0 e Seas 0 0 0 argar Signe	er Gor HBP 3 son 0 4 7	nzalez BB 18 0 8 26 Z	& Mail	arlon SO 25 4 34 63	Urdar SB (3 0 2 5	nt, Juneta CS G 0 0 3 3	(Ang GDP 1 0 0 1	gels) SLG .266 .000 .250 .250	0B 0B 0 .38 0 .00 0 .32 190	0 P 8 8 0 5 9
BRIAN MORAN for information, see 2022 A DARWIN MORENI AGE: 20 BORN: Jan SATS & THROWS: Right HIGH SCHOOL: — 1021—Inland Empire .000 Angels (ACL) .206 WINOR TOTALS .191 VICTOR MORIN AGE: 19 BORN: Oct BATS & THROWS: Right HIGH SCHOOL: — 1021—1021—1021—1021—1021—1021—1021—102	19 1, 25 45 19 1, 25 45	0002 in Moren AB 64 4 68 136	0 Gull R 14 0 10 24	cas, V lien H 12 D 0 14 26	2B 5 IJD NOT I 0 3 8	0 PLAY 0 0 0	0 - No 0 0 0	ACQU COLLE SIGNE RBI 6 Minor 0 7 13 RESID ACQU COLLE SIGNE	IRED: GE: - D BY: SH 0 League 0 0 0 ES: M IRED: GE: - D BY:	Signe Ende SF 1 0 e Seas 0 0 0 argar Signe	ed as er Gorenser Gorense Gore	nzalez BB 18 0 8 26 Z intern	& Maile Mail	arlon SO 25 4 34 63 anal freess)	e age Urdai SB (3 0 2 5	neta	(Angine (Angin	gels) SLG .266 .000 .250 .250 WT.: 12, 20	0B OB	0 P 88 88 99 RHI
BRIAN MORAN or information, see 2022 A DARWIN MORENI MGE: 20 BORN: Jan MATS & THROWS: Right MIGH SCHOOL: — ULL NAME: Darwin Alexa ear Club AVG 019—Angels (DSL) .188 020— 021—Inland Empire .000 Angels (ACL) .206 ANGELS (ACL) .206 ANTOR TOTALS .191 ///CTOR MORIN MGE: 19 BORN: Oct ALTS & THROWS: Right MIGH SCHOOL: — ULL NAME: Victor Alejan	1 25 45 tt. 30, 2	Moren AB 64 4 68 136	0 Gull R 14 0 10 24	cas, V dien H 12 D 0 14 26	2B 5 ID NOT I 0 3 8 VZ	0 0 0 0	0 - <i>No</i> 0 0 0	ACQU COLLE SIGNE RBI 6 Minor 0 7 13 RESID ACQU COLLE SIGNE IP	IRED: GE: - D BY: SH 0 League 0 0 0 ES: M IRED: GE: - D BY:	Signe Ende SF 0 e Seas 0 0 0 argar Signe Joel (R	ed as or Gor HBP 3 son 0 4 7	nzalez BB 18 0 8 26 Z	& Maile Mail	arlon SO 25 4 34 63 anal freess)	e age Urdai SB (3 0 2 5	neta	(Angine (Angin	gels) SLG .266 .000 .250 .250	0B 0B 0 .38 0 .00 0 .32 190	0 P 88 88 99 RHI
BRIAN MORAN for information, see 2022 A DARWIN MORENI AGE: 20 BORN: Jan SATS & THROWS: Right HIGH SCHOOL: - 1021—Inland Empire .000 Angels (ACL) .206 WINOR TOTALS .191 VICTOR MORIN AGE: 19 BORN: Oct BIGHT STHOOL: - 1011 NAME: Victor Alejan Gear Club W-L 1024—Inland Empire .000 Angels (ACL) .206 WINOR TOTALS .191 VICTOR MORIN AGE: 19 BORN: Oct BIGHT SCHOOL: - 1011 NAME: Victor Alejan Gear Club W-L	19 1, 26, 2 19 1, 25 45 1, 30, 2	0002 in Moren AB 64 4 68 136	O Gull R 14 0 10 24	cas, V dien H 12 D 0 14 26	2B 5 IJD NOT I 0 3 8	0 0 0 0	0 - <i>No</i> 0 0 0	ACQU COLLE SIGNE RBI 6 Minor 0 7 13 RESID ACQU COLLE SIGNE IP	IRED: GE: - D BY: SH 0 League 0 0 0 ES: M IRED: GE: - D BY:	Signe Ende SF 0 e Seas 0 0 0 argar Signe Joel (R	ed as or Gor HBP 3 son 0 4 7	nzalez BB 18 0 8 26 Z intern	& Maile Mail	arlon SO 25 4 34 63 anal freess)	e age Urdai SB (3 0 2 5	neta	(Angine (Angin	gels) SLG .266 .000 .250 .250 WT.: 12, 20	0B OB	0 8 0 5 9 RHI
BRIAN MORAN For information, see 2022 A DARWIN MORENU AGE: 20 BORN: Jan SATS & THROWS: Right HIS CHOOL: — FULL NAME: Darwin Alexa fear Club AVG 2020— 2021— Inland Empire .000 Angels (ACL) .206 MINOR TOTALS .191 VICTOR MORIN AGE: 19 BORN: Oct HIGH SCHOOL: — FULL NAME: Victor Alejan fear Club W-L	19 1, 26, 2 19 1, 25 45 1, 30, 2	0002 in Moren AB 64 4 68 136	O Gull R 14 0 10 24	cas, V dien H 12 D 0 14 26	2B 5 ID NOT I 0 3 8 VZ	0 0 0 0	0 - <i>No</i> 0 0 0	ACQU COLLE SIGNE RBI 6 Minor 0 7 13 RESID ACQU COLLE SIGNE IP	IRED: GE: - D BY: SH 0 League 0 0 0 ES: M IRED: GE: - D BY:	Signe Ende SF 0 e Seas 0 0 0 argar Signe Joel (R	ed as or Gor HBP 3 son 0 4 7	nzalez BB 18 0 8 26 Z intern	& Maile Mail	arlon SO 25 4 34 63 anal freess)	e age Urdai SB (3 0 2 5	neta	(Angine (Angin	gels) SLG .266 .000 .250 .250 WT.: 12, 20	0B OB	0 8 0 5 9 RHI
BRIAN MORAN For information, see 2022 A DARWIN MORENO AGE: 20 BORN: Jan BATS & THROWS: Right HIGH SCHOOL: — FULL NAME: Darwin Alexe Year Club AVG 2020— 2021—Inland Empire .000 Angels (ACL) .206 MINOR TOTALS .191 VICTOR MORIN AGE: 19 BORN: Oct BATS & THROWS: Right HIGH SCHOOL: — FULL NAME: Victor Alejan	19 1, 25, 45 19 1, 25 45 45 45	Moren AB 64 4 68 136 2002 ir	0 Gull R 14 0 10 24 POPULATION OF THE POPULATION	12 D 0 14 26 V	2B 5 ID NOT I 0 3 8 VZ	0 0 0 0	0 - <i>No</i> 0 0 0	ACQU COLLE SIGNE RBI 6 Minor 0 7 13 RESID ACQU COLLE SIGNE IP	IRED: GE: - D BY: 0 Leagur 0 0 0 ES: M IRED: GE: - D BY:	Signed Si	ed as or Gorr HBP 3 son 0 4 7 ita, V.ed as Chical	nzalez BB 18 0 8 26 Z intern relli (A	& Maile Mail	al free arion SSO 25 4 34 63 63 63 63 65 65 65 65	e age Urdai SB (3 0 2 5	neta CS G O O 3 3 3 G-6-6 Sent, C	(An; GDP 1 0 0 1 1) Oct.	gels) SLG .266 .000 .250 .250 WT.: 12, 20	OB O	0 P 8 8 0 5 9
BRIAN MORAN For information, see 2022 A DARWIN MORENO AGE: 20 BORN: Jan SATS & THROWS: Right HIGH SCHOOL: — FULL NAME: Darwin Alexa fear Club AVG 2020— 2021— Inland Empire .000 Angels (ACL) .206 MINOR TOTALS .191 VICTOR MORIN AGE: 19 BORN: Oct SATS & THROWS: Right HIGH SCHOOL: — FULL NAME: Victor Alejan fear Club W-L JUAN MOTA AGE: 18 BORN: Oct	19 1, 26, 2 19 1, 25 45 tt. 30, 2 dro M ERA	Moren AB 64 4 68 136 2002 ir	0 Gull R 14 0 10 24 POPULATION OF THE POPULATION	12 D 0 14 26 V	2B 5 ID NOT I 0 3 8 VZ	0 0 0 0	0 - <i>No</i> 0 0 0	ACQU COLLE SIGNE RBI 6 Minor 0 7 13 RESID ACQU COLLE IP RESID	IRED: GE: - D BY: SH 0 0 0 0 IRED: GES: M IRED: GEE: - D BY: H but in	Signed Si	ed as or Gor HBP 3 son 0 4 7	nzalez BB 18 0 8 26 Z intern relli (A HR	& Maile Mail	aal free so 25 4 34 63 63	Urdai SB (3 0 2 5 HT.: e age	neta	(Angaret (An	gels) SLG .2666 .0000 .2500 .250 WT.: 12, 20	0B 0B 0.000 0.320 0.324 0.34 0.34 0.34 0.34 0.34 0.34 0.34 0.3	0 8 0 5 9 RHI
BRIAN MORAN Or information, see 2022 A DARWIN MORENO AGE: 20 BORN: Jan BATS & THROWS: Right HIGH SCHOOL: — 2012—Inland Empire .000 Angels (ACL) .206 MINOR TOTALS .191 MCTOR MORIN AGE: 19 BORN: Oct BATS & THROWS: Right HIGH SCHOOL: — 2012—Inland Empire .000 Angels (ACL) .206 MINOR TOTALS .191 MCTOR MORIN AGE: 19 BORN: Oct BATS & THROWS: Right HIGH SCHOOL: — 2012—Inland Empire .000 MINOR TOTALS .191 MCTOR MORIN AGE: 19 BORN: Oct BATS & THROWS: Right HIGH SCHOOL: — 2012 MORIN MCTA BEE: 18 BORN: Oct BATS: Left THROWS:	19 1, 26, 2 19 1, 25 45 tt. 30, 2 dro M ERA	Moren AB 64 4 68 136 2002 ir	0 Gull R 14 0 10 24 POPULATION OF THE POPULATION	12 D 0 14 26 V	2B 5 ID NOT I 0 3 8 VZ	0 0 0 0	0 - <i>No</i> 0 0 0	ACQU COLLE SIGNE RBI 6 Minor 0 7 13 RESID ACQU COLLE IP onal de	IRED: GE: - D BY: SH 0 League 0 0 ES: M IRED: D BY: H but in	Signed O O O O O O O O O O O O O O O O O O O	ed as or Gor HBP 3 son 0 4 7	nzalez BB 18 0 8 26 Z intern relli (A HR	& Maile Mail	aal free so 25 4 34 63 63	Urdai SB (3 0 2 5 HT.: e age	neta	(Angaret (An	gels) SLG .2666 .0000 .2500 .250 WT.: 12, 20	0B 0B 0.000 0.320 0.324 0.34 0.34 0.34 0.34 0.34 0.34 0.34 0.3	0 8 0 5 9 RHI
BRIAN MORAN Or information, see 2022 A DARWIN MORENO AGE: 20 BORN: Jan BATS & THROWS: Right HIGH SCHOOL: — "ULL NAME: Darwin Alexa Gear Club AVG Angels (ACL) .206 MINOR TOTALS .191 "ICTOR MORIN AGE: 19 BORN: Oct BATS & THROWS: Right HIGH SCHOOL: — "ULL NAME: Victor Alejan Gear Club W-L JUAN MOTA AGE: 18 BORN: Oct BATS: Left THROWS: HIGH SCHOOL: —	1 1 25 45 45 dro M ERA Right	Moren AB 64 4 68 136 2002 ir	0 Gull R 14 0 10 24 POPULATION OF THE POPULATION	12 D 0 14 26 V	2B 5 ID NOT I 0 3 8 VZ	0 0 0 0	0 - <i>No</i> 0 0 0	ACQU COLLE SIGNE RBI 6 Minor 7 13 RESID ACQU COLLE IP RESID ACQU COLLE	IRED: GE: - D BY: SH 0 League 0 0 ES: M IRED: D BY: H but in ES: Sa IRED: GE: -	Signed - Sig	ed as or Gorr HBP 3 son 0 4 7 iita, V ed as Chical ER	nzalez BB 18 0 8 26 Z Z intern HR	& Miles O O O O O O O O O O O O O O O O O O O	al free arion in SO 25 4 34 63 4 63 BB	Urdai SB (3 0 2 5 HT.: e age	neta	(Angaret (An	gels) SLG .2666 .0000 .2500 .250 WT.: 12, 20	0B 0B 0.000 0.320 0.324 0.34 0.34 0.34 0.34 0.34 0.34 0.34 0.3	0 8 8 9 8 8 8 8 8 8 8 8 8 8 8 8 8 8 8 8
BRIAN MORAN For information, see 2022 A DARWIN MORENO AGE: 20 BORN: Jan SATS & THROWS: Right HIGH SCHOOL: — FULL NAME: Darwin Alexa fear Club AVG 2020— 2021— Inland Empire .000 Angels (ACL) .206 MINOR TOTALS .191 VICTOR MORIN AGE: 19 BORN: Oct SATS & THROWS: Right HIGH SCHOOL: — FULL NAME: Victor Alejan fear Club W-L JUAN MOTA AGE: 18 BORN: Oct	1 1 25 45 45 dro M ERA Right	Moren AB 64 4 68 136 2002 ir	0 Gull R 14 0 10 24 POPULATION OF THE POPULATION	12 D 0 14 26 V	2B 5 5 1D NOT I 0 3 8 8	0 0 0 0	0 - <i>No</i> 0 0 0	ACQU COLLE SIGNE RBI 6 Minor 0 7 13 RESID ACQU COLLE IP onal de	IRED: GE: - D BY: SH 0 League 0 0 ES: M IRED: D BY: H but in ES: Sa IRED: GE: -	Signed - Sig	ed as or Gorr HBP 3 son 0 4 7 tita, V. ed as Chical ER	nzalez BB 18 0 8 26 Z intern HR HR	& Males Male	al free arlon SO 25 4 34 63 all free BB BB BB BB BB BB BB	Urdai SB (3 0 2 5 HT.: e age	nt, Juneta (CS) 6 0 0 0 3 3 3 3 6-6 6 5 5 5 6-2 ent, A	(Angaret (An	gels) SLG .2666 .0000 .2500 .250 WT.: 12, 20	0B OB	0 8 8 9 8 8 10 5 9 8 8 10 8 10 10 10 10 10 10 10 10 10 10 10 10 10



ANTHONY MULRINE C For information, see 2022 Angels Players Section. KRISTIN MUNROE INF BORN: Aug. 6, 2004 in Nassau, Bahamas RESIDES: Nassau, Bahamas HT.: 6-1 WT.: 175 BATS & THROS: Right ACQUIRED: Signed as international free agent, May 6, 2021 HIGH SCHOOL: -COLLEGE: -FULL NAME: Kristin Dirk Munroe SIGNED BY: Brian Parker (Angels) G RBI SH SF HBP BB IBB SO SB CS GDP SLG OBP 2021—Angels (DSL) .207 32 92 14 19 2 0 9 0 0 4 15 0 44 8 LUKE MURPHY RHP BORN: Nov. 5, 1999 in Nashville, TN RESIDES: Springfield, TN HT.: 6-5 WT.: 190 BATS & THROWS: Right ACQUIRED: Fourth round of 2021 First-Year Player Draft COLLEGE: Vanderbilt University (TN) HIGH SCHOOL: East Robertson HS (TN) FULL NAME: Luke Evan Murphy SIGNED BY: Joel Murrie (Angels) GS CG GF SHO SV ΙP IBB SO WP W-L ERA R ER HR HB BB 2021—Tri-City 0 15 0-13.00 0 0 0 0 1 0 DANIEL NUNAN LHP BORN: May 25, 2000 in Somers Point, NJ RESIDES: Ocean City, NJ HT.: 6-6 WT.: 215 ACQUIRED: 12th round of 2018 First-Year Player Draft BATS & THROWS: Left HIGH SCHOOL: Ocean City HS (NJ) COLLEGE: -FULL NAME: Daniel Desmond Nunan SIGNED BY: Ryan Leahy (Angels) W-L ERA GS CG GF SHO SV ΙP н ER ВВ IBB SO WP BAA 2018 INJURED - DID NOT PLAY 0 0 0 15 2019-Angels (AZL) 1-1 6.11 17.2 19 12 13 25 1 0 .264 DID NOT PLAY - No Minor League Season 2020-2021-Angels (ACL) 4.50 9 0 14.0 9 10 0 2 0 .184 1-1 1 4 2 11 21 MINOR TOTALS 2-2 5.40 16 3 0 Δ 0 2 31.2 28 25 19 2 24 0 46 3 0 .231 **LUIS NUÑEZ** RHP BORN: Sept. 19, 2001 in San Francisco de Macoris, DR RESIDES: San Francisco de Macoris, DR HT.: 6-2 ACQUIRED: Signed as international free agent, July 2, 2018 BATS & THROWS: Right HIGH SCHOOL: -COLLEGE: -SIGNED BY: Frank Tejeda (Angels) FULL NAME: Luis Manuel Nuñez Arias Year Club W-L ERA G GS CG GF SHO SV ΙP н R ER HR ΗВ ВВ IBB so WP вк BAA 2019-Angels (DSL) 5.56 12 10 0 0 0 0 43.2 54 39 27 3 22 0 56 15 .298 1-4 2 DID NOT PLAY - No Minor League Season 2020-2021-Angels (ACL) 1-0 2.51 10 Λ 4 0 0 14.1 5 4 1 11 0 16 5 0 .104 MINOR TOTALS 4.81 58.0 .258 **BRADEN OLTHOFF** RHP BORN: Mar. 12, 1999 in Oceanside, CA RESIDES: Oceanside, CA HT.: 6-4 BATS & THROWS: Right ACQUIRED: Ninth round of 2021 First-Year Player Draft HIGH SCHOOL: El Camino HS (CA) **COLLEGE:** Tulane University FULL NAME: Braden Richard Olthoff SIGNED BY: Joel Murrie (Angels) GE SHO ΙP FR HR HR RR IBB WP Year Club W-I FRΔ G GS CG SV R SO ВK RΔΔ 3 9.0 0 2 16 0 .194 2021-Angels (ACL) 0-1 2.00 3 0 0 0 6 2 0 1 Inland Empire 0-1 10 57 2 2 n n n n 72 13 q 9 n 2 n 10 n n 371 1 MINOR TOTALS 0-2 5.94 n n n 16.2 20 15 11 1 n n 26 1 n .282 JESUS ORTEGA 0F

RESIDES: Valencia, VZ

COLLEGE: -

ANGELS.COM



ACQUIRED: Signed as international free agent, Oct. 12, 2019

1 44 14 5

SIGNED BY: Marlon Urdaneta & Joel Chicarelli (Angels) RBI SH SF HBP BB IBB SO SB CS GDP SLG

11



.347 .337

HT.: 6-0

52 150 32 39 5 1 2 24 5 1

BORN: Jan. 18, 2001 in Valencia, VZ

н 2B 3B HR

BATS & THROWS: Right

2021-Angels (DSL) .260

FULL NAME: Jesus Enrique Ortega Duran

AVG G AB

HIGH SCHOOL: -

Year Club



						41171	N. S.	WHEN Y		ALL SALV	terr	CASTAS.	(Kett)		9210			1011101		
CAPRI ORTIZ																				NF
AGE: 16 BORN: A BATS & THROWS: Right	or. 1, 2	005 in	Santo	Domi	ngo, [OR		ACQU	IRED:	Signe		-		nal fr		: 6-0 gent,		WT.: 15, 20		
HIGH SCHOOL: — FULL NAME: Capri Ortiz								SIGNE			م الم	ahrar	a (And	اعامت						
Year Club AVG	G	АВ	R	н	2B	3B	HR			SF I				SO.	SB	cs	GDP	SLG	ОВР	E
								nal del												
PRESTON PALM																				NF
AGE: 27 BORN: Ja		1995 ir	1 Colle	yville,	TX			RESID								.: 5-1		WT.:		
BATS: Left THROWS HIGH SCHOOL: Heritage	_	co TY	1					COLLE								gent	, Apr.	3, 202	11	
FULL NAME: Preston Cor	•		•					SIGNE							isicy					
Year Club AVG	G	AB	R	Н	2B	3B	HR	RBI	SH	SF I		ВВ	IBB	śo	SB	CS	GDP	SLG	OBP	
2016—Aberdeen .258 2017—Delmarya .253	34 127	128 491	13 55	33 124	6 27	1	0 13	18 77	0	0	0	8 43	0	36 133	2	2	3 9	.320	.301	
2017—Delmarva .253 2018—Frederick .253	131	491	62	124	19	2	17	64	1 2	3	6 4	39	_	105	0	1	13	.399	.319	
2019—Bowie .237	105	350	50	83	21	1	5	42	3	4	1	26	0	85	2	1	6	.346	.289	
2020 — SL L. Sloths (Ind.) . 261	18	46	7	12	5	0	1	3	0	0	0	5	0	13	2	0	1	.435	.333	
SL Skeeters (Ind.).071	6	14	1	1	0	0	0	0	0	0	0	1	0	7	0	0	0	.071	.133	
2021—Tri-City .000 Salt Lake .243	1 109	2 399	0 53	0 97	0 18	0	0 14	0 48	0	0	0	2 32	0	1 94	0 5	0	0	.000	.500	
IND. TOTALS .243	109 24	399 60	53 8	97 13	18	0	14	48 3	0	0	1	32 6	0	94 20	2	0	8 1	.350	.288	
MINOR TOTALS .248	507	1864	233	462	91	9	49	249	6	13	•	150	•	454	10	9	39	.385	.306	
LAND IN DVDIG																				ME
KYREN PARIS																				INF
AGE: 20 BORN: N	ov. 11,	2001 i	n Berk	eley, (CA			RESID					- (20/			.: 6-0		WT.:	165	
BATS & THROWS: Right	(0							ACQU			nd r	ound	of 201	19 Fir	st-Ye	ar Pi	ayer I	Oraft		
HIGH SCHOOL: Freedom		ікіеу, с	.A)					COLLE			T	/ ^	املمت							
FULL NAME: Kyren Terre Year Club AVG	ii Paris G	AB	R	н	2B	3B	HR	SIGNE	SH	SF I		ρ (An BB	igeis)	so	SB	cs	GDP	SLG	ОВР	E
2019—Angels (AZL) .300	3	10	4	3	1	0	0	2	0	0	0	3	0	4	0	0	0	.400	.462	
2020—			E	DID NO	T PLA	r - Pai	rticipa	ted at	Angels	Alter	nate	Traini	ing Sit	е						
2021—Inland Empire .274	29	106	29	29	5	6	2	18	0	0	3	27	0	41	16	4	1	.491	.434	
Angels (ACL) .357	5	14	3	5	0	0	1	1	0	0	0	1	0	3	2	0	0	.571	.400	
Tri-City .231 MINOR TOTALS .269	13 50	52 182	6 42	12 49	2 8	1 7	1 4	6 27	0 0	0 0	1 4	2 33	0 0	20 68	4 22	0 4	2 3	.365 .456	.273	
MIKE PEABODY																				0F
AGE: 23 BORN: O	ct. 1, 1	998 in	Orang	e, CA				RESID	ES: Tu	stin,	CA				HT	: 6-4	ļ.	WT.:	200	
BATS: Left THROWS				, - , -				ACQU		,		non-	drafte	ed fre						
HIGH SCHOOL: Mater De	i HS (S	anta A	na, CA	١)				COLLE	GE: U	niver	sity	of Cal	ifornia	a, Irvi	ine					
FULL NAME: Michael The	omas P	eabod	у					SIGNE	D BY:	Ben [Diggi	ins (A	ngels)							
Year Club AVG	G	AB	R	Н	2B	3B	HR	RBI	SH	SF I		BB		SO	SB		GDP		OBP	
2021—Tri-City .000	2	5	0	0	0	0	0	0	0	0	0	0	0	2	0	0	0	.000	.000	0
<u>adrian peña</u>																			R	HP
AGE: 19 BORN: N	ov. 11,	2002 i	n Mira	nda, ۱	/Z			RESID	ES: M	irand	a, Vz	7			HT	: 6-4	ļ	WT.:	180	
BATS & THROWS: Right								ACQU	IRED:	Signe	ed as	inter	natio	nal fr	ee a	gent,	July :	2, 201	9	
HIGH SCHOOL: —								COLLE	GE: -	-										
FULL NAME: Adrian Albe								SIGNE												
Year Club W-L	ERA	A G	GS	CG	GF S		sv	IP .	н_	R	EI	R HF	R HB	В	B_IE	BB_	so	WP	BK	BAA
2020— 2021—Angels (DSL) 3-1	1.94	1 10	8	טוט 0	2	PLAY - 0	0 NO N	1inor Le 41.2	eague 24	Seaso 15		9 1	1 3	1	4	0	36	6	0	.160
DIEGO PEREZ																				<u> </u>
AGE: 18 BORN: Ju		003 in :	San Cr	istoba	I, DR			RESID				,				: 6-3		WT.:		
BATS: Left THROWS	: Right							ACQU			ed as	inter	natio	nal fr	ee a	gent,	July	8, 201	9	
HIGH SCHOOL: —	D -	D. J.						COLLE												
FULL NAME: Diego Sami			uez R	U	20	20	ше	SIGNE							CD	cc	CDP	SI C	OPP	
Year Club AVG 2020—	G	AB	ĸ	H DID	2B NOT I	3B PLAY -	HR No N	RBI 1inor Le	SH eague	SF I Seaso		BB	IBB	so	SB	cs	GDP	SLG	OBP	<u> </u>
2021—Angels (DSL) .184	23	38	6	7	0	0	2	13	0	0	5	7	0	20	7	1	1	.342	.380	1



ANDREW PETERS																			SHE
		000:-	Deles	. IIaia	-1-4 1			DECID	FC. 14						шт. с		14/T.		RHF
AGE: 23 BORN: No BATS & THROWS: Right	V. 25, 19	998 IN	Palos	Heig	gnts, i	L		RESID ACQU		,		1 of 20	121 F		HT.: 6		WT.:	190	
HIGH SCHOOL: Morris HS	(11.)							COLLE							.ai i ia	yei Di	ait		
FULL NAME: Andrew Wal	. ,	rs						SIGNE											
Year Club W-L	ERA	G	GS	CG	GF S	SHO	sv	IP	Н	R	ER	HR	HB	ВВ	IBB	so	WP	ВК	ВА
2021—Inland Empire 2-4	9.26	10	2	0	3	0	0	11.2	13	14	12	1	1	9	1	20	4	0	.28
ROBINSON PINA																		F	RHI
AGE: 23 BORN: No	v. 26, 19	998 in	San (Cristo	bal, [DR		RESID	ES : Sa	n Cris	tobal	, DR			HT. : 6	-4	WT.:	180	
BATS & THROWS: Right								ACQU	IRED:	Signe	d as i	ntern	ation	al fre	e ager	ıt, Feb	. 15, 2	017	
HIGH SCHOOL: —								COLLE	GE: -	-									
FULL NAME: Robinson Pir								SIGNE											
Year Club W-L	ERA	G	GS	CG		SHO	SV	IP	Н	R	ER	HR	НВ	BB	IBB	SO	WP	BK	BA
2017—Angels (DSL) 1-2	3.68	15	11	0	0	0	0	51.1	35	26	21	0	3	24	0	47	8	1	.18
2018—Angels (DSL) 2-0 Angels (AZL) 1-1	4.02 3.14	8 6	0 1	0	8	0	1	15.2 14.1	12 12	10	7 5	0	2	6 5	0	26 17	2	0	.21 .21
Orem 1-1	3.21	5	0	0	0	0	0	14.0	13	6	5	1	3	8	0	18	2	0	.24
2019—Burlington 5-8	3.83	26	21	0	4	0		108.0	85	58	46	5	9	61	0	146	7	1	.21
2020—					NOT			Ainor Le											
2021—Tri-City 2-7	4.40	13	13	0	0	0	0	57.1	38	29	28	4	4	41	0	85	5	2	.19
Inland Empire 0-0	1.19	4	4	0	0	0	0	22.2	15	3	3	2	0	6	0	33	2	0	.18
Rocket City 0-3	9.39	4	4	0	0	0	0	15.1	19	16	16	7	4	9	0	22	3	0	.29
MINOR TOTALS 12-22	3.95	81	54	0	13	0	2	298.2	229	157	131	19	25	160	0	394	33	4	.21
ADRIAN PLACEN	CIA																		IN
AGE: 18 BORN: Jur	ne 2, 20	03 in L	os Al	carriz	os, D	R		RESID	ES : Sa	ntiago	o, DR				HT.: 5	-11	WT.:	155	
BATS: Switch THROWS:	Right							ACQU	IRED:	Signe	d as i	ntern	ation	al fre	e ager	it, July	2, 20	19	
HIGH SCHOOL: —	Ü							COLLE	GE: -	-					Ŭ		,		
FULL NAME: Adrian Place	ncia Fel	iz						SIGNE	D BY:	Jochy	Cabr	era &	Rusb	ell Ca	brera	(Ange	ls)		
Year Club AVG	G	AB	R	Н	2B	3B	HR	RBI		SF F						GDI		i OB	BP.
2020—								1inor Le	ague	Seaso									
2021—Angels (ACL) .175	43	143	29	25	3	3	5	19	0	0	4	28	0	49	4 2	2 3	3 .343	3 37	
																			26 1
STRATON PODAR	AS																		26 I (
		97 in N	lew F	lvde	Park.	NY		RESID	ES: GI	en He	ad. N	Y			HT.: 6	-1	WT.:		
AGE: 24 BORN: De		97 in N	lew F	lyde	Park,	NY		RESID			,		rafte					210	
BATS & THROWS: Right	c. 9, 199		lew H	lyde	Park,	NY		ACQU	IRED:	Signe	d as i	non-d						210	
AGE: 24 BORN: De BATS & THROWS: Right HIGH SCHOOL: Chaminad	c. 9, 199	Y	lew H	lyde	Park,	NY		ACQU COLLE	IRED: GE: R	Signe adfor	d as i	non-d						210	
AGE: 24 BORN: De BATS & THROWS: Right HIGH SCHOOL: Chaminad FULL NAME: Straton Conr	c. 9, 199	Y	lew F	lyde H	Park,	NY 3B	HR	ACQU	IRED: GE: R	Signe adford	d as i	non-d versity	/	d free		, July	16, 20	210 21	(
AGE: 24 BORN: De BATS & THROWS: Right HIGH SCHOOL: Chaminad FULL NAME: Straton Conr Year Club AVG	ec. 9, 199 le HS (N' nor Poda	Y aras					HR 1	ACQU COLLE SIGNE	IRED: GE: R D BY:	Signe adford	d as i	non-d versity	/ BB :	d free	agent	July	16, 20	210 21 6 OB	BP.
AGE: 24 BORN: De BATS & THROWS: Right HIGH SCHOOL: Chaminad FULL NAME: Straton Conr Year Club AVG 2021—Angels (ACL) .375	le HS (N' nor Poda G	Y aras AB 48	R	н	2B	3B		ACQU COLLE SIGNE RBI	IRED: GE: R D BY:	Signe adford — SF F	d as i	non-d versity	/ BB :	free	agent	July	16, 20	210 21 6 OB	BP.
AGE: 24 BORN: De BATS & THROWS: Right HIGH SCHOOL: Chaminad FULL NAME: Straton Conr Year Club AVG 2021—Angels (ACL) .375 DANIEL PONCE D	le HS (N' nor Poda G 17	Y aras AB 48	R 9	H 18	2B	3B		ACQU COLLE SIGNE RBI	IRED: GE: R D BY:	Signe adford — SF F	d as i	non-d versity	/ BB :	free	agent	July	16, 20	210 21 6 OB	BP.
AGE: 24 BORN: De BATS & THROWS: Right HIGH SCHOOL: Chaminad FULL NAME: Straton Conr Vear Club AVG 2021—Angels (ACL) .375 DANIEL PONCE D For information, see 2022 A	le HS (N' nor Poda G 17	Y aras AB 48	R 9	H 18	2B	3B		ACQU COLLE SIGNE RBI	IRED: GE: R D BY:	Signe adford — SF F	d as i	non-d versity	/ BB :	free	agent	July	16, 20	210 21 6 OB	() BP 16 RH
AGE: 24 BORN: De BATS & THROWS: Right HIGH SCHOOL: Chaminad FULL NAME: Straton Conr Year Club AVG	ec. 9, 199 le HS (N'nor Poda G 17 E LEO	Y aras AB 48)N ayers S	R 9 ection	H 18	2B 5	3B		ACQU COLLE SIGNE RBI	IRED: GE: R D BY: SH 0	Signe adford — SF F 0	d as i d Univ HBP 7	non-d versity BB I 7	/ BB :	free	agent	;, July :	16, 20	210 21 6 OB 3 .51	8 <u>P</u> 16
AGE: 24 BORN: De BATS & THROWS: Right HIGH SCHOOL: Chaminad FULL NAME: Straton Conr Year Club AVG 2021—Angels (ACL) .375 DANIEL PONCE D For information, see 2022 A EDGAR QUERO	ec. 9, 199 le HS (N'nor Poda G 17 E LEO Angels Pla	Y aras AB 48)N ayers S	R 9 ection	H 18	2B 5	3B		ACQU COLLE SIGNE RBI 13	IRED: GE: R D BY: SH 0	Signe adford — SF F 0	d as i d Univ d Univ 1BP 7	BB I	/ BB 5 0	of free	SB CS 1 (., July :	16, 20 P SLG L .583	210 21 6 OB 3 .51	() 16 18
AGE: 24 BORN: De BATS & THROWS: Right HIGH SCHOOL: Chaminad FULL NAME: Straton Conr Year Club AVG 2021—Angels (ACL) .375 DANIEL PONCE D For information, see 2022 A EDGAR QUERO AGE: 18 BORN: Ap	ec. 9, 199 le HS (N'nor Poda G 17 E LEO Angels Pla	Y aras AB 48)N ayers S	R 9 ection	H 18	2B 5	3B		ACQU COLLE SIGNE RBI 13	IRED: GE: R D BY: SH O ES: Sa IRED:	Signe adford — SF H 0	d as i d Univ d Univ 1BP 7	BB I	/ BB 5 0	of free	SB CS 1 (., July :	16, 20 P SLG L .583	210 21 6 OB 3 .51	() 16 18
AGE: 24 BORN: De BATS & THROWS: Right HIGH SCHOOL: Chaminad FULL NAME: Straton Conr Year Club AVG 2021—Angels (ACL) .375 DANIEL PONCE D For information, see 2022 A EDGAR QUERO AGE: 18 BORN: Ap BATS: Switch THROWS: HIGH SCHOOL: —	le HS (N'nor Poda G 17 E LEO Angels Plater, 6, 200 Right	Y aras AB 48)N ayers S	R 9 ection	H 18	2B 5	3B		ACQU COLLE SIGNE RBI 13	IRED: GE: R D BY: SH O ES: Sa IRED: GE: -	Signe adford — SF H 0	d as i d Univ d Univ d BP 7	non-diversity BB I 7 Maccontern	BB S	of free	SB CS 1 (., July :	16, 20 P SLG L .583	210 21 6 OB 3 .51	() BP 16 RH
AGE: 24 BORN: De BATS & THROWS: Right HIGH SCHOOL: Chaminad FULL NAME: Straton Conr Year Club AVG 2021—Angels (ACL) .375 DANIEL PONCE D For information, see 2022 A EDGAR QUERO AGE: 18 BORN: Ap BATS: Switch THROWS: HIGH SCHOOL: — FULL NAME: Edgar Yoel Q Year Club AVG	le HS (N'nor Poda G 17 E LEO Angels Plater, 6, 200 Right	Y aras AB 48)N ayers S	R 9 ection	H 18	2B 5	3B		ACQU COLLE SIGNE RBI 13	IRED: GE: R D BY: SH O ES: Sa IRED: GE: -	Signe adford — SF H 0	ro de das i	BB I 7 Maccontern er (An	oris, Eation	SO SON	SB CS 1 (., July : 5 GDF 1 1	MT.:	210 221 3 OB 3 .51	() BBP 16 RHI
AGE: 24 BORN: De BATS & THROWS: Right HIGH SCHOOL: Chaminad FULL NAME: Straton Conr Vear Club AVG 2021—Angels (ACL) .375 DANIEL PONCE D For information, see 2022 A EDGAR QUERO AGE: 18 BORN: Ap BATS: Switch THROWS: HIGH SCHOOL: FULL NAME: Edgar Yoel Q Vear Club AVG	le HS (N'nor Poda G 17 E LEO Angels Pla rr. 6, 200 Right	Y aras AB 48)N ayers S	R 9 ection	H 18 n. egos,	2B 5	3B 1	1	RESID ACQU COLLE	IRED: GE: R D BY: SH 0 ES: Sa IRED: GE: — D BY:	Signe adford — SF F O O O O O O O O O O O O O O O O O	d as i d Univ HBP 7 ro de d as i Parke	BB I 7 Maccontern er (An	oris, Eation	SO SON	SB CO 1 (GDF	WT.: . 26, 2	210 221 3 OB 3 .51 170 0021 3 OB 6 .44	BP 16 RHI
AGE: 24 BORN: De BATS & THROWS: Right HIGH SCHOOL: Chaminad FULL NAME: Straton Conr Vear Club AVG 2021—Angels (ACL) .375 DANIEL PONCE D For information, see 2022 A EDGAR QUERO AGE: 18 BORN: Ap BATS: Switch THROWS: HIGH SCHOOL: — FULL NAME: Edgar Yoel Q Vear Club AVG 2021—Angels (ACL) .325	le HS (N'nor Poda G 17 E LEO Angels Pla ir. 6, 200 Right	Y aras AB 48)N ayers S 03 in Ci	R 9	# 18 egos,	28 5 Cuba	3B 1	HR 4 1	RESID ACQU COLLE SIGNE RBI	ES: Sa IRED:	Signe SF F O Ped Signe Brian SF F O 2	d as i d Univ HBP 7 ro de d as i Parke	Maccontern er (An	O O O O O O O O O O O O O O O O O O O	or so	Agent SB C: HT.: 5 e agen	., July : 5 GDF -11 -11 -t, Feb	WT.: . 26, 2	210 221 3 OB 3 .51 170 0021 3 OB 6 .44	() BPP L6 RHI
AGE: 24 BORN: De BATS & THROWS: Right HIGH SCHOOL: Chaminad Free Club AVG 2021—Angels (ACL) .375 DANIEL PONCE D For information, see 2022 A EDGAR QUERO AGE: 18 BORN: Ap BATS: Switch THROWS: HIGH SCHOOL: — FULL NAME: Edgar Yoel Q fear Club AVG 2021—Angels (ACL) .253 Inland Empire .203	le HS (N'nor Poda G 17 E LEC Inr. 6, 200 Right Luero G 29	Y aras AB 48 N ayers S AB 33 in Ci	R 9 ection	# 18 nn. egos,	2B 5 Cuba	3B 1	1 HR 4	RESID ACQU COLLE SIGNE RBI 24	IRED: GE: R D BY: SH 0 ES: Sa IRED: GE: - D BY: SH 0	Signe adford SF F F F F F F F F F F F F F F F F F F	d as i d Univ HBP 7	Maccontern er (An BB I 23	oris, E ation gels)	1 free 1 free 2	Agent SB C: HT.: 5 e agen	-11 at, Feb	WT.: . 26, 2	210 221 3 OB 3 .51 170 0021 3 OB 6 OB 6 .44	BP (6)
AGE: 24 BORN: De BATS & THROWS: Right HIGH SCHOOL: Chaminad FULL NAME: Straton Conr Vear Club AVG 2021—Angels (ACL) .375 DANIEL PONCE D For information, see 2022 A EDGAR QUERO AGE: 18 BORN: Ap BATS: Switch THROWS: HIGH SCHOOL: — FULL NAME: Edgar Yoel Q 2021—Angels (ACL) .253 Inland Empire .206 MINOR TOTALS .240	le HS (N'nor Poda G 17 E LEO Angels Pla er. 6, 200 Right Luero G 29 10	Y aras AB 48 ON ayers S AB 87 34	R 9 ection	# 18 egos,	2B 5 Cuba	3B 1 3B 1 0	HR 4 1	RESID ACQU COLLE SIGNE RBI 24 6	RED: RED: SH	Signe SF F O Ped Signe Brian SF F O 2	d as i d Univ HBP 7	Maccontern (An BB I 23 5	oris, E ation gels)	00 9 9 9 9 9 9 9 9 9 9 9 9 9 9 9 9 9 9	#T.: 5 e ager	-11 at, Feb	WT.: . 26, 2	210 221 3 .51 170 0021 6 .44 3 .31 3 .40	BP (10 to 0.5)
AGE: 24 BORN: De BATS & THROWS: Right HIGH SCHOOL: Chaminad FULL NAME: Straton Conr Vear Club AVG 2021—Angels (ACL) .375 DANIEL PONCE D For information, see 2022 A EDGAR QUERO AGE: 18 BORN: Ap BATS: Switch THROWS: HIGH SCHOOL: — FULL NAME: Edgar Yoel Q Year Club AVG 2021—Angels (ACL) .253 Inland Empire .206 MINOR TOTALS .240 SANTIAGO QUINT	le HS (N'nor Poda G 17 E LEO Angels Pla or. 6, 200 Right Lucro G 29 10 39	y aras AB 48	R 9 ection R 21 2 23	H 18 n. egos, 422 729	2B 8 2 10	3B 1 0 1	HR 4 1	RESID ACQU COLLE SIGNE RBI 24 6	ES: Sa IRED: 0	Signe adford O	d as i d Univ 7 7 7 Parke 6 1 7	Maccontern (An BB I 23 5 28	oris, E ation gels)	DR al free	#T.: 5 e ager	-11 1	WT.: . 26, 2	210 221 3 OB 3 .51 170 0021 6 OB 6 .44 3 .31 3 .40	() BP 16 () BP
AGE: 24 BORN: De BATS & THROWS: Right HIGH SCHOOL: Chaminad FULL NAME: Straton Conr Year Club AVG 2021—Angels (ACL) .375 DANIEL PONCE D For information, see 2022 A EDGAR QUERO AGE: 18 BORN: Ap BATS: Switch THROWS: HIGH SCHOOL: — FULL NAME: Edgar Yoel Q Year Club AVG 2021—Angels (ACL) .253 Inland Empire .206 MINOR TOTALS .240 SANTIAGO QUINT AGE: 16 BORN: Ap	le HS (N'nor Poda G 17 E LEO Angels Pla or. 6, 200 Right Lucro G 29 10 39	y aras AB 48	R 9 ection R 21 2 23	H 18 n. egos, 422 729	2B 8 2 10	3B 1 0 1	HR 4 1	RESID ACQU COLLE SIGNE RBI 13 RESID ACQU COLLE SIGNE RBI 24 6 30	ES: Sa (GE: R D BY: SH 0 0 ES: Sa (RED: GE: - 0 0 0	Signed addord Signed Si	d as i d University of the description of the descr	Maccontern Maccon	oris, E ation gels)	DR al free	HT.: 5 CS	-11 1tt, Feb	WT.:: WT.:: WT.:: WT.:: WT.:: WT.:: WT.:: WT.::	210 221 3 OB 3 .51 170 0021 6 0.44 3 .31 3 .40	() BP 16 () BP
AGE: 24 BORN: De BATS & THROWS: Right HIGH SCHOOL: Chaminad FULL NAME: Straton Conr Year Club AVG 2021—Angels (ACL) .375 DANIEL PONCE D For information, see 2022 A EDGAR QUERO AGE: 18 BORN: Ap BATS: Switch THROWS: HIGH SCHOOL: — FULL NAME: Edgar Yoel Q 2021—Angels (ACL) .253 Inland Empire .206 MINOR TOTALS .240 SANTIAGO QUINT	le HS (N'nor Poda G 17 E LEO Angels Pla or. 6, 200 Right Lucro G 29 10 39	y aras AB 48	R 9 ection R 21 2 23	H 18 n. egos, 422 729	2B 8 2 10	3B 1 0 1	HR 4 1	RESIDNE RBI 13 RESIDNE RBI 24 6 30	ES: Sa O O O O O O O O O O O O O O O O O O	Signe adford Signe Signe Brian Signe 2 2 2 Signe Signe Signe 2 2 Signe Signe Signe 2 2 Signe Sig	d as i d University of the description of the descr	Maccontern Maccon	oris, E ation gels)	DR al free	HT.: 5 CS	-11 1tt, Feb	WT.:: WT.:: WT.:: WT.:: WT.:: WT.:: WT.:: WT.::	210 221 3 OB 3 .51 170 0021 6 0.44 3 .31 3 .40	() BP 16 () BP
AGE: 24 BORN: De BATS & THROWS: Right HIGH SCHOOL: Chaminad FULL NAME: Straton Conr Year Club AVG 2021—Angels (ACL) .375 DANIEL PONCE D For information, see 2022 A EDGAR QUERO AGE: 18 BORN: Ap BATS: Switch THROWS: HIGH SCHOOL: — FULL NAME: Edgar Yoel Q Year Club AVG 2021—Angels (ACL) .320 MINOR TOTALS .240 SANTIAGO QUINT AGE: 16 BORN: Ap BATS & THROWS: Left	cc. 9, 190 e HS (N) from Podd G 17 E LEC g 17 F LEC Right uero G 39 ERO ERO CO CO CO CO CO CO CO CO CO	y aras AB 48	R 9 ection R 21 2 23	H 18 n. egos, 422 729	2B 8 2 10	3B 1 0 1	HR 4 1	RESID ACQU COLLE SIGNE RBI 13 RESID ACQU COLLE SIGNE RBI 24 6 30 RESID ACQU	RED: GE: R GE: R	Signe	d as i d Univ	Maccontern Maccon	oris, E ation gels) 0 0 0 ation	1 free 50 : 111 DR al free 28 16 44 al free	HT.: 5 CS	-11 1tt, Feb	WT.:: WT.:: WT.:: WT.:: WT.:: WT.:: WT.:: WT.::	210 221 3 OB 3 .51 170 0021 6 .44 4.33 .31 3 .40	() BP 16 () BP
AGE: 24 BORN: De BATS & THROWS: Right HIGH SCHOOL: Chaminad Fred Club AVG 2021—Angels (ACL) .375 DANIEL PONCE D For information, see 2022 A EDGAR QUERO AGE: 18 BORN: Ap BATS: Switch THROWS: HIGH SCHOOL: —FULL NAME: Edgar Yoel Q Year Club AVG 2021—Angels (ACL) .253 Inland Empire. 206 MINOR TOTALS .240 SANTIAGO QUINT AGE: 16 BORN: Ap BATS & THROWS: Left HIGH SCHOOL: —	cc. 9, 190 e HS (N) from Podd G 17 E LEC g 17 F LEC Right uero G 39 ERO ERO CO CO CO CO CO CO CO CO CO	y aras AB 48	R 9 ection R 21 2 23	H 18 n. egos, 422 729	28 5 Cuba 8 2 10	3B 1 0 1	HR 4 1 5	RESID ACQU COLLE RBI 13 RESID ACQU COLLE 24 6 30 RESID ACQU COLLE COLL	RED: GE: R GE: R	Signe	d as i d Univ	Maccontern Maccon	oris, E ation gels) 0 0 0 ation	1 free 50 : 111 DR al free 28 16 44 al free	HT.: 5 CS	-11 1tt, Feb	WT.: 26, 2 WT.: 26, 2 WT.: 25, 2 WT.: 25, 2	210 221 3 OB 3 .51 170 0021 6 .44 4.33 .31 3 .40	() () () () () ()





NELSON RADA C BORN: Aug. 24, 2005 in Valencia, VZ RESIDES: Valencia, VZ HT.: 5-10 WT.: 160 BATS & THROWS: Left ACQUIRED: Signed as international free agent, Jan. 15, 2022 HIGH SCHOOL: -COLLEGE: -FULL NAME: Nelson Gabriel Rada SIGNED BY: Marlon Urdaneta & Joel Chicarelli (Angels) AVG 2B 3B HR RBI SH SF HBP BB IBB SO SB CS GDP SLG OBP E G R Will make professional debut in 2022 0F ALEXANDER RAMIREZ **AGE**: 19 BORN: Aug. 29, 2002 in San Cristobal, DR RESIDES: San Cristobal, DR HT.: 6-2 WT.: 180 BATS & THROWS: Right ACQUIRED: Signed as international free agent, Aug. 29, 2018 HIGH SCHOOL: -COLLEGE: -SIGNED BY: Frank Tejeda (Angels) FULL NAME: Alexander Ramirez 2B HR SH SF HBP BB IBB SO SB CS GDP SLG OBP Year Club AVG G AB 3B .234 2019-Angels (AZL) 39 154 37 36 8 5 4 19 0 1 0 59 6 n Ω 429 328 DID NOT PLAY No Minor League Season 30 7 50 2021-Angels (ACL) .276 35 35 4 5 27 0 1 Δ Λ 3 3 3 .512 .396 Inland Empire .083 19 72 4 6 0 0 4 0 0 2 7 34 1 .111 MINOR TOTALS 218 93 q 50 n 2 0 143 10 394 325 5 353 71 77 15 10 12 45 **AJ RAMOS** RHP For information, see 2022 Angels Players Section. CARLOS REINA AGE: 23 BORN: Dec. 11, 1998 in Maracay, VZ RESIDES: Mariara, VZ HT.: 6-0 WT.: 175 BATS: Switch THROWS: Right ACQUIRED: From Cincinnati in AAA Rule 5 Draft, Dec. 12, 2019 HIGH SCHOOL: -COLLEGE: -FULL NAME: Carlos Ruben Reina SIGNED BY: Jose Fuentes (Reds) Year Club AVG G ΑB R н 2B **3B** HR RBI SH SF HBP RR IRR SO SB CS GDP SLG OBP E 2016-Rojos (DSL) .255 49 149 23 38 4 0 17 0 2 3 24 O 33 2 3 .356 .365 6 46 27 45 6 2 0 0 5 2017-Rojos (DSL) .324 139 1 20 3 17 0 24 3 2 .417 .390 3 2018-Reds (AZL) .220 26 82 14 18 4 2 2 11 0 1 3 10 0 18 3 0 2 .390 .323 2019—Billings .000 3 7 1 0 0 0 O 0 0 0 1 0 0 4 0 0 0 .000 .125 1 0 0 0 Greeneville .194 139 22 27 13 2 15 3 40 2020-NOT F DID AY No Minor League Season 2021-Tri-City .133 4 15 1 2 0 0 0 O 0 0 O 1 0 7 0 0 0 .133 .188 104 Inland Empire .192 30 0 0 0 .260 292 13 20 4 1 7 0 1 3 12 35 0 6 .100 n .100 Angels (ACL) 3 10 n 1 n n n n n n n Λ 7 n n n .100 1 MINOR TOTALS 204 645 101 151 8 70 0 7 13 15 17 .340 .336 DAYAN REINOSO RHP **AGE:** 23 BORN: Aug. 27, 1998 in Paterson, NJ RESIDES: Hazelton, PA HT.: 6-1 WT.: 210 BATS & THROWS: Right ACQUIRED: Signed as non-drafted free agent, July 31, 2021 COLLEGE: Erskine College (SC) HIGH SCHOOL: Hazleton Area HS (PA) FULL NAME: Dayan Reinoso SIGNED BY: -Year Club W-L FRΔ G GS CG GF SHO SV ΙP н ER HR ΗВ BB IBB SO WP RK 0.00 1 1 RHP **GERARDO REYES** BORN: May 13, 1993 in Ciudad Victoria, Mexico RESIDES: Ciudad Victoria, Mexico BATS & THROWS: Right ACQUIRED: From San Diego for C Jason Castro, Aug. 30, 2020 HIGH SCHOOL: Hidalgo HS (TX) COLLEGE: Galveston College (TX) FULL NAME: Gerardo Reyes SIGNED BY: Pat Murphy (Rays) Year Club GF SHO SV ΙP н ER HR IBB W-L **ERA** G GS CG R ΗВ BB so WP ВК BAA 2014-Hudson Valley 2-1 4.09 20 0 0 3 33.0 32 16 51 5 9 39 5 .258 8 0 2 1 1 2015-Lake Elsinore INJURED DID NOT PLAY 2016-Fort Wayne 3-2 2 10 18 n n 17 n 5 25.2 23 8 6 1 2 10 2 18 3 n 247 Lake Elsinore 1-3 5.00 22 0 O 0 1 27.0 24 18 15 2 3 14 1 29 3 0 .242 2017- Lake Elsinore 3-3 2.63 47 O 30 5 54 0 65 10 0 .240 0 0 61.2 18 3 2 31 2.20 2018-Lake Elsinore 0-1 14 0 0 8 1 16.1 11 4 4 0 2 12 1 20 0 n .200

26.0 24

26.0 24 22

DID NOT PLAY — Participated at Padres Alternate Training Site

DID NOT PLAY — Participated at Angels Alternate Training Site

INITIRED - DID NOT PLAY

215 110

22

89 17 21 113

22

240

.240

1 .237

38

11 1 38

5 281 23

San Antonio

SAN DIEGO

2019-El Paso

2021-IAA

2020-SAN DIEGO

LAA

MAJOR TOTALS

MINOR TOTALS

1-2 3.00 31 0 O 14 0 1 39.0 32 20 13 1 5 17 0 49 1 0 .222

4-2 3.57 34 0 O 16 0 3 45.1 39 22 18 8 2 20 0 61 1 0 .232

4-0 7.62

4-0 7.62 27

14-14

27

0 0 97

3.23 186

9

0 19 248.0



			HHH	111111	11111	1154416				HILL	HAR							HHH.	Ŋ.
JOSE REYES																			0
	l: Sept. 22,	2000 ii	n Sant	iago	DR		RESI	DES: Sa	ntian	n DR				HT.:	6-2		WT.: 1	120	
	WS: Right	2000 11	ii Jani	iago,	DIN			UIRED:	-			natio	nal fre						
	wy. Mgm									u as	iiiceii	iatioi	iai ii c	.c age	:110,	July 2	., 201	,	
HIGH SCHOOL: —	on Doves I	Mauria						LEGE: -		, Cab	roro l	۸۵۵۵	le\						
FULL NAME: Jose Sime Year Club A'	IVG G	AB	R	н	2B	3B H	IR RBI	IED BY: I SH	SF F			Ange IBB	50	SB	rs	GDP	SLG	ОВР	
	225 63	227	36	51	12	8	2 27		2	4	37	1	74	9	6	4	.374	.341	
	237 47	186	28	44	11	6	1 22		0	1	22	1	59	5	3	2	.376	.321	
	263 10	38	6	10	1	0	3 8	3 0	0	1	4	0	13	0	0	0	.526	.349	
2020—							o Minor												
2021—Inland Empire .2		325	35	69	13	4	6 45	-	4	2	25		117	1	2		.332	.270	_
MINOR TOTALS .2	224 210	776	105	174	37	18	12 102	2 0	6	8	88	2	263	15	11	10	.365	.308	1
YOKELVIN REY																		LI	Н
	l: Mar. 29, :	2004 in	ı San C	ristol	oai, Di	≺		DES: Sa				atio	aal fra	HT.:			WT.: 1		
BATS & THROWS: Left	ι							UIRED:	-	u as	interi	iatioi	nai ire	e age	ant,	Apr. 1	15, 20	21	
HIGH SCHOOL: —	Davisa							LEGE: -		ماا دم	h		۱۵۱ -						
FULL NAME: Yokelvin Year Club W	neyes V-L ERA	G	GS	CG	GF S	HO SV		IED BY: H	Russi R	ER				IBE	2	so 1	WP	BK I	BA.
	3-1 3.10		1	0	2	0 1			- 8	7		2				26	4		23
																			_
<u>Steven rivas</u>															_				0
	l: June 28,	1999 ir	1 Loma	a Lind	a, CA			DES: Ra				-		HT.:			WT.: 2		
BATS & THROWS: Left								UIRED:	_					_		,	,		
HIGH SCHOOL: Etiwar								LEGE: L	-					thern	Nev	ada/U	Jniv. of	Hous	tor
FULL NAME: Steven G					20	20 1		IED BY:						CD /	cc	CDD	cı c	ODD	
	IVG G 145 27	AB 83	<u>R</u> 8	12	2B	3B F	1R RBI 3 6		SF 1	1	BB	IBB 0	32	2	0	GDP 2	.277	.209	_
1021 0.0,		05	·		-	Ü	5		-	-	•	•	J_	-	•	-	,	.203	
HIGH SCHOOL: Puerto FULL NAME: Erik Man			adem	y (Gu	rabo)			LEGE: - IED BY:		. Dov	oc (A)	agolc'							
Pitching:	idelie itive	ı					Jidi	LD 01.	Naipi	i itc y	C3 (A)	igeis	'						
	V-L ERA	G	GS	CG	GF S	HO SV		Н	R	ER	HR	НВ	BB	IBE	3	SO 1	WP	BK I	BA
2019—					0.0		DID NOT			_									
2020— 2021 - Inland Empiro (0-0 0.00	1	1	0	0 0	0 0	۲ <i>Y - No N</i> 3.1		ague : 0	seaso 0		1	1	C	1	6	0	0 .	.09
2021—Inland Empire(J-0 0.00	1	1	U	0	0 0	3.1		0		- 0	1						0 .	.05
Batting: Year Club A'	IVG G	AB	R	н	2B	3B H	IR RBI	I SH	SF I	НВР	ВВ	IBB	so	SB	cs	GDP	SLG	ОВР	
	208 21	72	- 8	15	4	0	0 9		0	2	9	0	31	0	0	0	.264	.313	
2020—					DID I	NOT DI													
2021—Inland Empire						VOITE	۱Y - No N	1inor Le	ague S	Seaso	n				Ŭ	U	.204	.515	
							AY - NO N ID NOT E		ague S	Seaso	n				Ü	U	.204	.515	
WILLIAM RIVE	RA								ague S	Seaso	n						.204		
AGE: 21 BORN	l: Apr. 21, 2	.000 in	San Ju	uan, P			ID NOT E				n			HT.:			.264 WT.: 1		0
AGE: 21 BORN	l: Apr. 21, 2	2000 in	San Ju	uan, P			RESI	BAT	urabo	, PR		018	First-Y		6-3		WT.: 1		
AGE: 21 BORN: BATS & THROWS: Right HIGH SCHOOL: Puerto	l: Apr. 21, 2 ht o Rico Base	eball Ac	adem		R		RESI ACQ COLI	DES: G UIRED: LEGE: -	urabo, 23rd	, PR roun	d of 2				6-3		WT.: 1		
AGE: 21 BORN: BATS & THROWS: Right HIGH SCHOOL: Puerto FULL NAME: William I	l: Apr. 21, 2 ht o Rico Base Miguel Riv	eball Ad	adem dan	y (Gu	R rabo)	D	RESI ACQ COLI SIGN	DES: G UIRED: LEGE: -	urabo, 23rd - Ralph	, PR roun n Rey	d of 2	ngels)	ear Pl	6-3 laye	r Draf	WT.: 1	185	0
AGE: 21 BORN: BATS & THROWS: Right HIGH SCHOOL: Puerto FULL NAME: William I Year Club A	l: Apr. 21, 2 ht o Rico Base Miguel Riv NG G	eball Ad era Rol AB	adem dan R	у (Gu <u>н</u>	R rabo) 2B	3B H	RESI ACQ COLI SIGN	DES: G UIRED: LEGE: - IED BY: I SH	urabo 23rd - Ralph	, PR roun n Rey 1BP	d of 2 es (Ai	ngels)	so_	ear Pl	6-3 laye	r Draf	WT.: 1 ft SLG	185 ОВР	0
AGE: 21 BORN: BATS & THROWS: Righther School: Puertor FULL NAME: William Notes Club AN 2018—Angels (AZL) .1	l: Apr. 21, 2 ht o Rico Base Miguel Riv WG G 152 27	eball Ad era Rol AB 92	dan R 5	y (Gu <u>H</u> 14	R rabo) 2B 1	3B F	RESI ACQ COLI SIGN 1R RBI 0 2	DES: G UIRED: LEGE: - NED BY: 1 SH	urabo 23rd - Ralph SF I	, PR roun n Rey HBP 2	d of 2 es (Ai BB 8	ngels IBB 0	SO 36	SB 0	6-3 layer	r Draf	WT.: 1 ft SLG .163	185 <u>OBP</u> .235	0
AGE: 21 BORN BATS & THROWS: Right HIGH SCHOOL: Puerto FULL NAME: William I Year Club AI 2018—Angels (AZL) .1 2019—Angels (AZL) .1	l: Apr. 21, 2 ht o Rico Base Miguel Riv NG G	eball Ad era Rol AB	adem dan R	y (Gu <u>H</u> 14 18	R rabo) 2B 1 3	3B F	RESI ACQ COLI SIGN HR RBI 0 2 0 13	DES: G UIRED: LEGE: - IED BY: I SH	urabo 23rd - Ralph SF I	, PR roun Rey HBP 2 3	d of 2 es (Ai	ngels)	so_	ear Pl	6-3 laye	r Draf	WT.: 1 ft SLG	185 ОВР	0
AGE: 21 BORN BATS & THROWS: Rigi HIGH SCHOOL: Puerto FULL NAME: William I Year Club A 2018—Angels (AZL) .1 2019—Angels (AZL) .1	ht o Rico Base Miguel Riv VG G 152 27 194 26	eball Ad era Rol AB 92	dan R 5	y (Gu <u>H</u> 14 18	R rabo) 2B 1 3	3B F	RESI ACQ COLI SIGN 1R RBI 0 2	DES: G UIRED: LEGE: - NED BY: S O O C League	urabo 23rd - Ralph SF I	, PR roun Rey HBP 2 3	d of 2 es (Ai BB 8	ngels IBB 0	SO 36	SB 0	6-3 layer	r Draf	WT.: 1 ft SLG .163 .226	OBP .235 .299	0
AGE: 21 BORN BATS & THROWS: Rigi HIGH SCHOOL: Puerto FULL NAME: William I Year Club A 2018—Angels (AZL) .1 2019—Angels (AZL) .1	l: Apr. 21, 2 ht o Rico Base Miguel Riv VG G 152 27 194 26	eball Adverse Rol AB 92 93	cadem dan R 5 18	y (Gu H 14 18 DID	R rabo) 2B 1 3 NOT	3B I 0 0 PLAY - N	RESI ACQ COLI SIGN HR RBI 0 2 0 13	DES: G UIRED: LEGE: - NED BY: SH SO SO Ceague	urabo, 23rd - Ralph SF I 0 0	, PR roun n Rey HBP 2 3	d of 2 es (Ai BB 8 11	ngels) IBB 0 0	SO 36 29	SB 0	6-3 layer	r Draf	WT.: 1 ft SLG .163	OBP .235 .299	0
AGE: 21 BORN: BATS & THROWS: RighthGH SCHOOL: Puerto FULL NAME: William Nover Club AV 2018—Angels (AZL) . 1. 2019—Angels (AZL) . 1. 2020— 2021—Inland Empire . 2 Angels (ACL) . 1.	l: Apr. 21, 2 ht o Rico Base Miguel Riv VG G 152 27 194 26	eball Aderera Rol AB 92 93	dan R 5 18	y (Gu H 14 18 DID 6	R rabo) 2B 1 3 NOT 0	3B F 0 0 0 PLAY - N	RESI ACQ COLI SIGN HR RBI 0 2 0 13 Io Minor 0 2	DES: G UIRED: LEGE: - NED BY: S O S O League 2 O 3 O	urabo, 23rd - Ralph SF I 0 0	, PR roun Rey HBP 2 3	d of 2 es (Ai BB 8 11	ngels IBB 0 0	\$0 36 29	SB (6-3 layer	r Draf	WT.: 1 ft SLG .163 .226 .286	.235 .299 .423 .268	0
AGE: 21 BORN BATS & THROWS: Right HIGH SCHOOL: Puerto FULL NAME: William M Year Club Al 2018—Angels (AZL) .1 2019—Angels (AZL) .1 2020— 2021—Iland Empire .2 Angels (ACL) .1 Tri-City .0	l: Apr. 21, 2 ht o Rico Base Miguel Riv VG G 152 27 194 26 286 6 189 14	eball Adera Rol AB 92 93 21 37	cadem dan R 5 18 6 2	y (Gu H 14 18 DID 6 7	R rabo) 2B 1 3 NOT 0 0	3B F 0 0 PLAY - N 0 0	RESI ACQ COLI SIGN HR RBI 0 2 0 13 Io Minor 0 2 0 3	DES: G UIRED: LEGE: - NED BY: NED BY:	urabo, 23rd - Ralph SF I 0 0 Seaso 0 0	, PR roun Rey HBP 2 3 on 0 2	d of 2 es (Ai BB 8 11 5 2	ngels; IBB 0 0 0	36 29 4 10	SB 1 1 1 2 1	6-3 layer	r Draf	WT.: 1 ft SLG .163 .226 .286 .189	OBP .235 .299 .423 .268 .056	0
AGE: 21 BORN: BATS & THROWS: Right HIGH SCHOOL: Puerto FULL NAME: William I Year Club A' 2018—Angels (AZL) . 1. 2019—Angels (AZL) . 1. 2020— 2021—Inland Empire . 2. Angels (ACL) . 1. Tri-City . 0. MINOR TOTALS . 1.	l: Apr. 21, 2 ht o Rico Base Miguel Riv WG G 152 27 194 26 286 6 189 14 059 5	eball Acera Rol AB 92 93 21 37 17	cadem dan R 5 18 6 2	y (Gu H 14 18 DID 6 7 1	R rabo) 2B 1 3 NOT 0 0 0	3B F 0 0 0 PLAY - N 0 0	RESI ACQ COLI SIGN 13 10 Minor 0 2 0 3 0 1 1	DES: G UIRED: LEGE: - NED BY: NED BY:	urabo, 23rd - Ralph SF I 0 0 Seaso 0 0 1	PR roun Rey BP 2 3 on 0 2 0	d of 2 es (Ai BB 8 11 5 2	0 0 0 0	36 29 4 10 7	SB (6-3 layer	r Draf	WT.: 1 ft SLG .163 .226 .286 .189 .059	OBP .235 .299 .423 .268 .056	0
BATS & THROWS: Rigit HIGH SCHOOL: Puerto FULL NAME: William I Year Club A 2018—Angels (AZL) .1. 2019—Angels (AZL) .1. 2020—2021—Inland Empire .2 Angels (ACL) .1 Tri-City .0 MINOR TOTALS .1	1: Apr. 21, 2 ht to Rico Base Miguel Riv WG G 152 27 194 26 286 6 189 14 059 5 177 78	92 93 21 37 17 260	cadem dan R 5 18 6 2 0 31	y (Gu H 14 18 DID 6 7 1 46	R (3B F 0 0 0 PLAY - N 0 0	RESI ACQ COLI SIGN HR RBI 0 2 0 13 1/10 Minor 0 2 0 3 0 1 1 0 21	DES: G UIRED: LEGE: - ISD BY: I SH 0 0 League 0 0	urabo 23rd 	, PR roun Rey HBP 2 3 0 0 2 0 7	d of 2 es (Ai BB 8 11 5 2	0 0 0 0	36 29 4 10 7	SB 1 1 1 2 1 0 5	6-3 layer 0 2 0 0 0	r Draf	WT.: 16 ft SLG .163 .226 .286 .189 .059 .192	OBP .235 .299 .423 .268 .056	0
AGE: 21 BORN. BATS & THROWS: Rightled SCHOOL: Puerto FULL NAME: William Novar Club AN 2018—Angels (AZL) . 1. 2019—Angels (AZL) . 1. 2020— 2021—Inland Empire . 2. Angels (ACL) . 1. Tri-City . 0. MINOR TOTALS . 1. ELIEZER RIVER AGE: 17 BORN.	I: Apr. 21, 2 ht to Rico Base Miguel Riv WG G 152 27 194 26 889 14 0559 5 177 78 80	92 93 21 37 17 260	cadem dan R 5 18 6 2 0 31	y (Gu H 14 18 DID 6 7 1 46	R (3B F 0 0 0 PLAY - N 0 0	RESI ACQ COLI SIGN HR RBI 0 2 0 13 1/10 Minor 0 2 0 3 0 1 1 0 21	DES: G UIRED: LEGE: - IED BY: I SH E 0 G 0 G League E 0 G 0 DES: Va	urabo, 2 23rd 	, PR roun 1 Rey 1 Rey 2 3 3 00 0 2 0 7	d of 2 es (Ai BB 11 5 2 0 26	0 0 0 0 0 0	\$0 36 29 4 10 7 86	SB 1 1 1 2 1 0 5 HT.:	6-3 layer 0 2 0 0 0 2	r Draf	WT.: 1 ft \$163 .226 .286 .189 .059 .192	OBP -235 -299 -423 -268 -056 -269	0
AGE: 21 BORN: BATS & THROWS: Rightlift SCHOOL: Puertor FULL NAME: William I Year Club A' 2019—Angels (AZL) .1 2020— 2021—Inland Empire .2 Angels (ACL) .1 Tri-City .0 MINOR TOTALS .1 ELIEZER RIVER AGE: 17 BORN: BATS & THROWS: Right	I: Apr. 21, 2 ht to Rico Base Miguel Riv WG G 152 27 194 26 889 14 0559 5 177 78 80	92 93 21 37 17 260	cadem dan R 5 18 6 2 0 31	y (Gu H 14 18 DID 6 7 1 46	R (3B F 0 0 0 PLAY - N 0 0	RESI ACQ COLI SIGN MR RBI O 23 O 13 O 21 RESI ACQ	DES: G UIRED: LEGE: - NED BY: SH O LEGE: 0 O DES: Va	urabo, 2 23rd Ralph SF I 0 0 0 2 Seasc 0 1 1	, PR roun 1 Rey 1 Rey 2 3 3 00 0 2 0 7	d of 2 es (Ai BB 11 5 2 0 26	0 0 0 0 0 0	\$0 36 29 4 10 7 86	SB 1 1 1 2 1 0 5 HT.:	6-3 layer 0 2 0 0 0 2	r Draf	WT.: 1 ft \$163 .226 .286 .189 .059 .192	OBP -235 -299 -423 -268 -056 -269	0
AGE: 21 BORN- BATS & THROWS: Rightlight SCHOOL: Puertor Fould NAME: William I Found Page 1 Club A 2018—Angels (AZL) .1 2019—Angels (AZL) .1 2020— 2021—Inland Empire .2 Angels (ACL) .1 Tri-City .0 MINOR TOTALS .1 ELIEZER RIVER AGE: 17 BORN- BATS & THROWS: Rightlight SCHOOL: —	I: Apr. 21, 2 ht to Rico Base Miguel Riv G 152 27 194 26 286 6 189 14 059 5 177 78 RO I: Mar. 29, 1 ht	92 93 21 37 17 260	cadem dan R 5 18 6 2 0 31	y (Gu H 14 18 DID 6 7 1 46	R (rabo) 2B 1 3 NOT 0 0 0 4	3B F 0 0 0 PLAY - N 0 0	RESI ACQ COLI	DES: G UIRED: LEGE: - IED BY: SH O LEGGU O DES: V UIRED: LEGGU UIRED: LEGE: -	urabo, 23rd Ralph SF I 0 0 0 1 1 alencia	, PR roun n Rey HBP 2 3 on 0 2 0 7	d of 2 es (Ai BB 8 11 5 2 0 26	ngels; IBB 0 0 0 0 0 0 nation	\$0 36 29 4 10 7 86	SB 1 1 2 1 0 5 5 HT.:	6-3 layer	r Drafi	WT.: 1 ft SLG .163 .226 .286 .189 .059 .192 WT.: 1	OBP -235 -299 -423 -268 -056 -269	0
AGE: 21 BORN- BATS & THROWS: Rigit HIGH SCHOOL: Puerto FULL NAME: William I Year Club A' 2018—Angels (AZL) .1 2019—Angels (AZL) .1 2021—Inland Empire .2 Angels (ACL) .1 Tri-City .0 MINOR TOTALS .1 ELIEZER RIVER AGE: 17 BORN- BATS & THROWS: Rigit HIGH SCHOOL: — FULL NAME: Eliezer Jo	I: Apr. 21, 2 ht to Rico Base Miguel Riv G 152 27 194 26 286 6 189 14 059 5 177 78 RO I: Mar. 29, 1 ht	92 93 21 37 17 260	cadem dan R 5 18 6 2 0 31	y (Gu H 14 18 DID 6 7 1 46	R (rabo) 2B 1 3 NOT 0 0 0 4	3B 10 0 0 0 0 0 0 0 0	RESI ACQ COLI	DES: G UIRED: LEGE: - IED BY: SH SO	urabo, 23rd Ralph SF F 0 0 0 2 Seasc 0 1 1 alencia Signe Marle	, PR roun Rey HBP 2 3 on 0 2 0 7	d of 2 es (Ai BB 8 11 5 2 0 26	ngels; IBB	36 29 4 10 7 86	SB 1 1 2 1 0 5	6-3 layer 0 2 0 0 0 2 6-0 ent,	r Draff GDP 2 1 0 3 3 9	WT.: 1 ft SLG .163 .226 .189 .059 .192 WT.: 1	OBP .235 .299 .423 .268 .056 .269	0

Will make professional debut in 2022



ALEJANDRO RODRIGUEZ LHP RESIDES: Porlamar, VZ HT.: 6-0 BORN: Nov. 15, 2004 in Porlamar, VZ BATS & THROWS: Left ACQUIRED: Signed as international free agent, Jan. 15, 2022 HIGH SCHOOL: -COLLEGE: -FULL NAME: Alejandro Jose Rodriguez SIGNED BY: Vicente Lupo (Angels) GF SHO SV W-L G GS CG ΙP н R ER HR HB IBB BAA Will make professional debut in 2022 GABRIEL RODRIGUEZ BORN: Sept. 29, 2002 in Barquisimeto, VZ HT.: 6-1 RESIDES: Lara, VZ WT.: 155 BATS & THROWS: Right ACQUIRED: Signed as international free agent, July 2, 2019 HIGH SCHOOL: -COLLEGE: -FULL NAME: Gabriel Antonio Rodriguez Salazar SIGNED BY: Andres Garcia & Joel Chicarelli (Angels) G AB 2B 3B HR RBI SH SF HBP BB IBB SO SB CS GDP SLG OBP 2020-DID NOT PLAY - No Minor Leggue Season 2021-Angels (ACL) .286 63 6 18 5 Λ 10 0 1 15 0 1 .413 .333 4 **LUIS RODRIGUEZ** INF BORN: Dec. 22, 2004 in Valencia, VZ RESIDES: Valencia, VZ HT.: 6-1 WT.: 175 BATS & THROWS: Right ACQUIRED: Signed as international free agent, Jan. 15, 2022 HIGH SCHOOL: -COLLEGE: -FULL NAME: Luis Eduardo Rodriguez SIGNED BY: Marlon Urdaneta/Joel Chicarelli (Angels) 2B 3B HR RBI SH SF HBP BB IBB SO SB CS GDP SLG OBP E AVG G AB н Will make professional debut in 2022 KEITH ROGALLA RHP BORN: Sept. 15, 1995 in Melrose Park, IL RESIDES: Oak Park, IL HT.: 6-3 BATS & THROWS: Right ACQUIRED: 12th round of 2017 First-Year Player Draft HIGH SCHOOL: Oak Park-River Forest HS (IL) COLLEGE: Creighton University (Omaha, NE) FULL NAME: Keith Edward Rogalla SIGNED BY: Joel Murrie (Angels) Year Club 2017—Orem GS CG GF SHO R ER BAA 0-1 4 38 14 n n 2 n n 24 2 21 12 12 1 1 18 1 26 2 n 228 2018-Burlington 0 4.2 .222 0-0 1.93 2 0 4 4 0 7 0 18.47 5 0 0 4 0 6.1 14 0 0 8 0 0 2019 - Angels (AZL) 0 - 30 17 13 11 .412 1 Orem 0-1 7.94 2 2 0 0 0 0 5 2 10 5 5 0 0 1 0 6 0 0 .400 3.80 0 0 0 23.2 22 .244 Burlington 1-2 4 1 10 10 O 10 0 29 2 1 2020-DID NOT PLAY - No Minor League Season 2021-Rocket City 2-3 3.83 0 13 0 3 42.1 44 19 2 14 0 5 .270 0.002 n Λ Λ Salt Lake $\Omega = \Omega$ 0 Λ 0 Λ 2.1 0 0 1 Λ 0 Λ nnn MINOR TOTALS 3-10 4.84 109.2 115 .268 AUSTIN ROMINE C For information, see 2022 Angels Players Section. KENNY ROSENBERG LHP AGF: 26 BORN: July 9, 1995 in New York, NY RESIDES: Santa Clarita, CA HT.: 6-1 WT.: 195 BATS & THROWS: Left ACQUIRED: From Tampa Bay in AAA Rule 5 Draft, Dec. 8, 2021 HIGH SCHOOL: Tamalpais HS (CA) COLLEGE: California State University, Northridge SIGNED BY: Greg Whitworth (Rays) FULL NAME: Kenneth Rosenberg Year Club W-L GS CG GF SHO SV н ER HR ΗВ BB IBB so WP BK BAA R 2016-Princeton 0-1 5.87 3 1 n n n n 7 2 8 5 5 1 n 2 n 6 1 n .286 Rays (GCL) 1.31 9 0 2 20.2 15 4 0 27 0 .208 2 133 9 2017-Bowling Green 7-7 4.28 24 20 O 0 1 113.2 118 62 54 15 4 40 1 1 .270 17 0 49 2018-Charlotte 11-2 4.86 25 0 0 0 113.0 119 67 61 10 7 106 13 .267 2019-Montgomery 11-4 3.29 25 0 2 0 134.0 118 49 10 0 108 7 .240 16 0 52 55 0-1 7.20 O 0 0 0 5.0 5 Δ Δ O 0 0 .278 6 2020-DID NOT PLAY - No Minor League Season 2021 - Rays (FCL) 0-0 4.50 2 2 O 0 0 0 6.0 5 3 3 0 10 0 Λ .217 0-1 3.60 2 2 0 0 0 5.0 3 2 1 0 4 0 0 .176 Montgomery 6 Durham 4-0 2 35 14 n n 4 n 1 30.2 26 8 8 4 1 11 1 43 2 n 239

435.2

210 189

MINOR TOTALS

34-17 3.90

59 0



JORGE RUIZ	
AGE: 17 BORN: June 30, 2004 in Valencia, VZ BATS & THROWS: Left	RESIDES: San Cristobal, DR HT.: 5-10 WT.: 165 ACQUIRED: Signed as international free agent, May 12, 2021
HIGH SCHOOL: –	COLLEGE: —
FULL NAME: Jorge Alejandro Ruiz	SIGNED BY: Felix Feliz (Angels)
Year Club AVG G AB R H 2B 3B	HR RBI SH SF HBP BB IBB SO SB CS GDP SLG OBP
2021—Angels (DSL) .270 53 174 32 47 9 2	1 15 2 3 11 22 0 25 19 6 1 .362 .381
JOSE SALVADOR	LH
AGE: 22 BORN: Sept. 21, 1999 in Santa Domingo, DR BATS & THROWS: Left HIGH SCHOOL: —	RESIDES: Santo Domingo, DR HT.: 6-2 WT.: 170 ACQUIRED: From Reds for Brian Goodwin, Sept. 2, 2020 COLLEGE: —
FULL NAME: Jose Daniel Salvador	SIGNED BY: Gary Peralta (Reds)
Year Club W-L ERA G GS CG GF SHO	SV IP H R ER HR HB BB IBB SO WP BK B
2018—Reds (DSL) 3-0 1.18 14 12 0 0 0	0 53.1 28 8 7 0 3 20 0 72 10 1 .1
2019—Billings 0-0 3.86 3 3 0 0 0	0 11.2 10 5 5 1 0 3 0 15 1 0 .2
Greeneville 2-3 5.05 11 11 0 0 0	0 46.1 50 27 26 6 1 16 0 57 9 1 .2
2020—	ted at Reds Alternate Training Site 0 96.0 100 66 63 10 6 47 0 115 14 0 .2
MINOR TOTALS 11-9 4.38 48 43 0 0 0	0 207.1 188 106 101 17 10 86 0 259 34 2 .2
	RH
EDWIN SANCHEZ	
AGE: 21 BORN: Nov. 3, 2000 in Caguas, PR	RESIDES: Gurabo, PR HT.: 6-0 WT.: 160
BATS & THROWS: Right	ACQUIRED: 13th round of 2019 First Year Player Draft
HIGH SCHOOL: B-You Academy (PR)	COLLEGE: —
FULL NAME: Edwin Jonays Sanchez Year Club W-L ERA G GS CG GF SHO	SIGNED BY: Ralph Reyes (Angels) SV IP H R ER HR HB BB IBB SO WP BK B.
2019—	DID NOT PLAY
	Y - No Minor League Season
2021—Angels (ACL) 2-1 2.39 7 3 0 0 0	0 26.1 23 9 7 1 1 7 0 22 1 1 .2
NATANAEL SANTANA	
AGE: 20 BORN: July 27, 2001 in Maimon, DR	RESIDES: Higuey, DR HT.: 6-3 WT.: 190
BATS & THROWS: Right	ACQUIRED: Signed as international free agent, Apr. 1, 2019
HIGH SCHOOL: —	COLLEGE: —
FULL NAME: Natanael Santana Louis	SIGNED BY: Giovanni Hernandez, Aneudi Mercado & Joel Chicarelli (Angels)
Year Club AVG G AB R H 2B 3B	HR RBI SH SF HBP BB IBB SO SB CS GDP SLG OBP
2019—Angels (DSL) .258 54 182 34 47 5 1	5 27 0 2 10 34 0 66 12 4 0 .379 .399
2020— DID NOT PLA	AY - No Minor League Season
2021—Angels (ACL) .239 48 163 30 39 8 2	2 14 0 1 7 11 0 70 13 2 0 .350 .313
MINOR TOTALS .249 102 345 64 86 13 3	7 41 0 3 17 45 0 136 25 6 0 .365 .361
ANTHONY SCULL	(
AGE: 18 BORN: Jan. 26, 2004 in La Habana, Cuba	RESIDES: Dominican Republic HT.: 6-0 WT.: 165
BATS & THROWS: Left	ACQUIRED: Signed as international free agent, Sept. 6, 2021
HIGH SCHOOL: —	COLLEGE: —
	SIGNED BY: Rusbell Cabrera (Angels)
FULL NAME: Anthony Bruno Scull	
Vear Club ΔVG G ΔR R H 2R 3R	
	HR RBI SH SF HBP BB IBB SO SB CS GDP SLG OBP
2021—Angels (DSL) .115 10 26 6 3 0 1	HR RBI SH SF HBP BB IBB SO SB CS GDP SLG OBP 0 7 0 2 2 3 0 11 3 0 0 .192 .242
	HR RBI SH SF HBP BB IBB SO SB CS GDP SLG OBP
2021—Angels (DSL) .115 10 26 6 3 0 1 DAWRY SEGURA	HR RBI SH SF HBP BB IBB SO SB CS GDP SLG OBP 0 7 0 2 2 3 0 11 3 0 0 .192 .242
DAWRY SEGURA AGE: 18 BORN: Aug. 5, 2003 in Moca, DR	HR RBI SH SF HBP BB IBB SO SB CS GDP SLG OBP
DAWRY SEGURA AGE: 18 BORN: Aug. 5, 2003 in Moca, DR BATS & THROWS: Right	RESIDES: Moca, DR ACQUIRED: Signed as international free agent, Aug. 5, 2019
DAWRY SEGURA AGE: 18 BORN: Aug. 5, 2003 in Moca, DR BATS & THROWS: Right HIGH SCHOOL: —	RESIDES: Moca, DR ACQUIRED: Signed as international free agent, Aug. 5, 2019 COLLEGE: — COLLEGE: — CS
### DAWRY SEGURA AGE: 18 BORN: Aug. 5, 2003 in Moca, DR BATS & THROWS: Right HIGH SCHOOL: — FULL NAME: Dawry Segura Almanzar	RRSI
### DAWRY SEGURA ### AGE: 18	RRSI SH SF HBP BB IBB SO SB CS GDP SLG OBP
DAWRY SEGURA AGE: 18 BORN: Aug. 5, 2003 in Moca, DR BATS & THROWS: Right HIGH SCHOOL: — FULL NAME: Dawry Segura Almanzar Vear Club W-L ERA G GS CG GF SHO 2020— DID NOT PU	RESIDES: Moca, DR
DAWRY SEGURA Age	RESIDES: Moca, DR
DAWRY SEGURA Segura Almanzar Club W-L ERA G G G G SHO CO201—Angels (DSL) 1-0 2.97 8 5 0 2 0 C C C C C C C C C	RESIDES: Moca, DR
DAWRY SEGURA AGE: 18 BORN: Aug. 5, 2003 in Moca, DR BATS & THROWS: Right HIGH SCHOOL: — FULL NAME: Dawry Segura Almanzar Year Club W-L ERA G GS CG GF SHO 2020— 2021—Angels (DSL) 1-0 2.97 8 5 0 2 0 HAYDEN SEIG AGE: 23 BORN: Sept. 10, 1998 in Mechanicsburg, PA	RESIDES: Moca, DR
DAWRY SEGURA AGE: 18 BORN: Aug. 5, 2003 in Moca, DR BATS & THROWS: Right HIGH SCHOOL: — FULL NAME: Dawry Segura Almanzar Vear Club W-L ERA G GS CG GF SHO 2020— DID NOT PU 2021—Angels (DSL) 1-0 2.97 8 5 0 2 0 HAYDEN SEIG AGE: 23 BORN: Sept. 10, 1998 in Mechanicsburg, PA BATS & THROWS: Right	HR RBI SH SF HBP BB IBB SO SB CS GDP SIG OBP RESIDES: Moca, DR HT.: 6-2 WT.: 140 ACQUIRED: Signed as international free agent, Aug. 5, 2019 COLLEGE: — SIGNED BY: Jochy Cabrera & Aneudi Mercado (Angels) SV IP H R ER HR HB BB IBB SO WP BK B WY-No Minor League Season BW SO W BW BW BW SO WP BK BR RESIDES: Mechanicsburg, PA HT.: 6-5 WT.: 225 ACQUIRED: Signed as non-drafted free agent, Aug. 9, 2021
### DAWRY SEGURA AGE: 18	RESIDES: Moca, DR
### DAWRY SEGURA AGE: 18	RESIDES: Mochanicsburg, PA
### DAWRY SEGURA AGE: 18	RESIDES: Mochanicsburg, PA



BLAKE SEIGLER	RHP
AGE: 24 BORN: Feb. 16, 1998 in North Augusta, SC	RESIDES: North Augusta, SC HT.: 6-3 WT.: 205
BATS & THROWS: Right	ACQUIRED: Signed as non-drafted free agent, Aug. 18, 2021
HIGH SCHOOL: North Augusta HS (SC) FULL NAME: Blake Perry Seigler	COLLEGE: University of South Carolina Aiken SIGNED BY: —
Year Club W-L ERA G GS CG GF SHO SV	IP H R ER HR HB BB IBB SO WP BK BAA
2021—Angels (ACL) 0-0 0.00 2 0 0 0 0 0	3.1 0 0 0 0 1 1 0 4 0 0 .000
Inland Empire 0-0 20.25 1 0 0 0 0 0 MINOR TOTALS 0-0 5.79 3 0 0 0 0 0	1.1 1 3 3 0 0 5 0 2 1 0 .200 4.2 1 3 3 0 1 6 0 6 1 0 .063
QUENTIN SELMA	INF
AGE: 23 BORN: June 8, 1998 in Clovis, CA	RESIDES: Clovis, CA HT.: 6-3 WT.: 205
BATS: Left THROWS: Right	ACQUIRED: Signed as non-drafted free agent, July 28, 2021
HIGH SCHOOL: Buchanan HS (CA)	COLLEGE: University of California, Berkeley
FULL NAME: Quentin Bjorn Selma Year Club AVG G AB R H 2B 3B H	SIGNED BY: Scott Richardson (Angels) R RBI SH SF HBP BB IBB SO SB CS GDP SLG OBP E
	1 7 0 0 0 6 0 11 1 0 0 .425 .370 0
Tri-City .143 5 14 0 2 0 0	0 0 0 1 3 0 8 0 0 0 .143 .333 0
MINOR TOTALS .241 17 54 8 13 3 0	1 7 0 0 1 9 0 19 1 0 0 .352 .359 0
ADAM SEMINARIS	LHP
AGE: 23 BORN: Oct. 19, 1998 in Pomona, CA	RESIDES: Chino Hills, CA HT.: 6-0 WT.: 185
BATS: Right THROWS: Left	ACQUIRED: Fifth Round of 2020 First-Year Player Draft
HIGH SCHOOL: Ruben S. Ayala HS (Chino Hills, CA) FULL NAME: Adam Joseph Seminaris	COLLEGE: California State University, Long Beach SIGNED BY: Ben Diggins (Angels)
Year Club W-L ERA G GS CG GF SHO SV	IP H R ER HR HB BB IBB SO WP BK BAA
	ated at Angels Alternate Training Site
2021—Inland Empire 4-5 5.46 16 14 0 0 0 0 0 Tri-City 2-0 2.84 4 4 0 0 0 0	64.1 73 47 39 9 5 19 0 94 5 0 .275 19.0 15 6 6 0 0 7 0 18 2 0 .217
MINOR TOTALS 6-5 4.86 20 18 0 0 0 0	83.1 88 53 45 9 5 19 0 112 7 0 .263
MAGNEURIS SIERRA	OF
For information, see 2022 Angels Players Section.	
ENDERJER SIFONTES	RHP
AGE: 19 BORN: Nov. 19, 2002 in Barcelona, VZ	RESIDES: Bellflower, CA HT.: 6-0 WT.: 135
BATS & THROWS: Right	ACQUIRED: Signed as international free agent, July 2, 2019
HIGH SCHOOL: —	COLLEGE: —
FULL NAME: Enderjer Jose Sifontes Diaz	
Year Club W-L ERA G GS CG GF SHO SV	SIGNED BY: Edner Gonzalez (Angels)
	IGNED BY: Edner Gonzalez (Angels) IP H R ER HR HB BB IBB SO WP BK BAA Io Minor League Season
	SIGNED BY: Edner Gonzalez (Angels) IP H R ER HR HB BB IBB SO WP BK BAA
2020— DID NOT PLAY - I 2021—Angels (DSL) 0-1 5.87 3 3 0 0 0 0 CHASE SILSETH	SIGNED BY: Edner Gonzalez (Angels) IP
2020— 2021—Angels (DSL) 0-1 5.87 3 3 0 0 0 0 0 CHASE SILSETH AGE: 21 BORN: May 18, 2000 in Farmington, NM	SIGNED BY: Edner Gonzalez (Angels) Fig. Fig.
2020— 2021—Angels (DSL) 0-1 5.87 3 3 0 0 0 0 0 CHASE SILSETH AGE: 21 BORN: May 18, 2000 in Farmington, NM BATS & THROWS: Right	SIGNED BY: Edner Gonzalez (Angels) IP
2020— 2021—Angels (DSL)	SIGNED BY: Edner Gonzalez (Angels) Fig. Fig.
2020— 2021—Angels (DSL)	SIGNED BY: Edner Gonzalez (Angels) IP
2020— 2021—Angels (DSL)	SIGNED BY: Edner Gonzalez (Angels) Fig. 18
2020— 2021—Angels (DSL)	SIGNED BY: Edner Gonzalez (Angels) IP
2020	SIGNED BY: Edner Sonzalez (Angels) Fig. Properties Properties Properties Properties Properties Properties Properties Properties Properties Properties Properties Properties Properties Properties Properties Properties Properties Properties
2020— 2021—Angels (DSL)	SIGNED BY: Edner Gonzalez (Angels) Page 1
2020— 2021—Angels (DSL)	SIGNED BY: Edward Solution Signed Signed
2020— 2021—Angels (DSL)	SIGNED BY: Edner Sonzalez (Angels) IP
2020— 2021—Angels (DSL)	SIGNED BY: Edward Solution Signed Signed



AGE: 24 BOI	RN: Au	g. 13, 1	1997 ir	n Que	ens, N	١Y			RESID	ES: Ga	arden	City,	NY			нт	.: 5-	11	WT.:	185	
BATS & THROWS: L	.eft								ACQU	IRED:	18th	round	d of 20)19	First-\	/ear	Play	er Dr	aft		
HIGH SCHOOL: Gar		tv HS (I	NY)							GE: P											
FULL NAME: Ryan \										D BY:					,						
Year Club	W-L	ERA	G	GS	CG	GF S	но	sv	IP	н	R	ER	HR	HB	ВЕ	3 1	вв	so	WP	ВК	BAA
2019—Orem	0-2	5.26	19	0	0	6	0	0	25.2	25	17	15	5	1	12		0	37	1	0	.250
2020—					E	DID NO	T PL	4Y - N	lo Minor	Leagu	e Sea	son									
2021—Inland Empire	e 2-1	1.63	5	4	0	0	0	0	27.2	14	5	5	2	2	7	7	0	44	2	0	.147
Tri-City	3-3	3.74	8	8	0	0	0	0	45.2	32	21	19	7	2	7	7	0	52	2	0	.19
Rocket City	2-2	4.28	6	6	0	0	0	0	33.2	42	18	16	5	0			0	36	1	0	.30
Salt Lake	0-1	8.46	5	5	0	0	0	0	22.1	28	24	21	6	0			0	21	1	0	.29
MINOR TOTALS	7-9	4.41	43	23	0	6	0	0	155.0	141	85	76	25	5	45	,	0	190	7	0	.23
<u>Jose Soriai</u>	NO_																				H
AGE: 23 BOI	RN: Oc	t. 20, 1	.998 ir	Sant	o Don	ningo,	DR		RESID	ES: Bo	ca Ch	ica, D	R			нт	.: 6-	3	WT.:	170	
BATS & THROWS: F		·				Ο,			ACQU	IRED:	Retur			ttsbu	ırgh (2	2020) Rul	e 5 pio	ck), No	v. 14,	2021
HIGH SCHOOL: —		Caulam	- C						COLLE					0 4	الديد ما د		/	۸ ا	la\		
FULL NAME: Jose Jo Year Club	W-L	ERA	10 San G	GS	CG	GF S	НО	sv	SIGNE	:אם ט: H	DOM:	ngo c	HR	MB			10a (BB	Angei SO	WP	ВК	BA
2016—Angels (DSL)	3-5	1.58	14	14	0	0	0	0	57	37	22	10	2	7	30		0	45	8	0	.18
2017—Angels (AZL)	2-2	2.94	12	10	0	0	0	0	49	43	23	16	2	2			0	37	9	1	.23
Orem	0-0	2.70	1	1	0	0	0	0	3.1	4	1	1	0	0			0	2	0	0	.30
2018—Burlington	1-6	4.47	14	14	0	0	0	0	46.1	34	24	23	1	4			0	42	10	1	.21
2019—Burlington	5-6	2.55	17	15	0	0	0	0	77.2	53	31	22	5	2			0	84	9	0	.19
Angels (AZL)	0-1	1.93	3	3	0	0	0	0	4.2	5	5	1	0	0	3	5	0	8	2	0	.26
2020— 2021—Bradenton	0-0	14.73	2	2	0	טאו עווי 0	11 PL/ 0	4 <i>r - 1</i> 1 0	lo Minor 3.2	Leagu 6	ie sea: 7	son 6	0	0	3	,	0	6	0	0	.35
	0-0				-	0	0														
MINOR TOTALS	11-20	2.94	h3						741.7	187				15				,,,	ЗX	7	.21
MINOR TOTALS	11-20	2.94	63	59	0	U	U	0	241.2	182	113	79	10	15	13/		0	224	38	2	.21
	11-20	2.94	63	59	U	U	Ü	U	241.2	182	113	79	10	15	137		U	224	38	2	.212 INF
MINOR TOTALS LIVAN SOTO AGE: 21 BOI	11-20 RN: Jur									182 ES: Or			10	15	13/		T.: 6-		38 WT.:		
LIVAN SOTO AGE: 21 BOI		ne 22, 2							RESID	ES: Or	lando	, FL				нт	T.: 6-	0		160	
LIVAN SOTO AGE: 21 BOI BATS: Left THE	RN: Jur	ne 22, 2							RESID ACQU	ES: Or	lando Signe	, FL				нт	T.: 6-	0	WT.:	160	
LIVAN SOTO AGE: 21 BOI BATS: Left THE	RN: Jur	ne 22, 2 Right							RESID ACQU	ES: Or IIRED:	lando Signe	, FL d as i	ntern	atio	nal fre	нт	T.: 6-	0	WT.:	160	
LIVAN SOTO AGE: 21 BOI BATS: Left THF HIGH SCHOOL: — FULL NAME: Livan	RN: Jur	ne 22, 2 Right					3B	Н	RESID ACQU COLLE	ES: Or IIRED:	lando Signe - Rolan	, FL d as i	ntern	atio	nal fre	нт	T.: 6-	0 t, Dec	WT.: 15, 2	160	INF
LIVAN SOTO AGE: 21 BOI BATS: Left THE HIGH SCHOOL: — FULL NAME: Livan Year Club	RN: Jur ROWS: Enriqu	ne 22, 2 Right e Soto	2000 ii	n Vale	ncia,	VZ		н	RESID ACQU COLLE	ES: Or IIRED: EGE: —	lando Signe - Rolan	, FL d as i do Pe IBP	ntern etit (B BB I	atioi rave BB	nal fre	HT ee a	:: 6- gen	0 t, Dec	WT.: 15, 2	160	INI
AGE: 21 BOI BATS: Left THE HIGH SCHOOL: — FULL NAME: Livan Year Club 2017—Braves (GCL)	RN: Jur ROWS: Enriqu AVG	ne 22, 2 Right e Soto G	2000 ii	n Vale	ncia,	VZ 2B	3В	н	RESID ACQU COLLE SIGNE R RBI	ES: Or IIRED: EGE: — ED BY: SH	lando Signe - Rolan	, FL d as i do Pe IBP	ntern etit (B BB I	ation rave BB 0	nal fro s) SO	HT ee a	T.: 6- gen	0 t, Dec	WT.: . 15, 2	: 160 !017 6 OB	P
LIVAN SOTO AGE: 21 BOI BATS: Left THH HIGH SCHOOL: — FULL NAME: Livan I Year Club 2017—Braves (GCL) 2018—Orem 2019—Burlington	RN: Jur ROWS: Enriqu AVG .225 .291 .220	ne 22, 2 Right e Soto G 47 44 64	AB 173 172 245	R 24 31 24	ncia, H 39 50 54	VZ 2B 5 10 5	3B 0 0	HI	RESID ACQU COLLE SIGNE R RBI 0 14 0 11 1 20	ES: Or IIRED: EGE: — ED BY: SH 3 0 2	Rolan SF F 3 1	do Perindo Per	ntern etit (B BB I 27 24 32	rave BB 0 0	nal fre s) SO 26 24 40	HT ee a	CS 3 3 2	0 t, Dec GDP 3 4 7	WT.: 15, 2 SLG 254 349 253	. 160 .017 .332 .385 .311	P 1: 20
LIVAN SOTO AGE: 21 BOI BATS: Left THE HIGH SCHOOL: — FULL NAME: Livan I Year Club 2017—Braves (GCL) 2018—Orem	RN: Jur ROWS: Enriqu AVG .225 .291	ne 22, 7 Right e Soto G 47 44	2000 ii AB 173 172	R 24 31	ncia, H 39 50	VZ 2B 5 10	3B 0 0	HI	RESID ACQU COLLE SIGNE R RBI	ES: Or IIRED: EGE: — ED BY: SH 3 0	lando Signe Rolan SF F 3	do Pelando Pel	ntern etit (B BB I 27 24 32	rave BB 0	nal fre s) SO 26 24	HT ee a SB 7 9	CS 3 3	0 t, Dec GDP 3 4	WT.: 15, 2	. 160 .017 .332 .385	P 1 2 1 1
LIVAN SOTO AGE: 21 BOIO BATS: Left THE HIGH SCHOOL: — FULL NAME: Livan Year Club 2017—Braves (GCL) 2018—Orem Angels (AZL) 2020—LAA	RN: Jur ROWS: Enriqu AVG .225 .291 .220	ne 22, 7 Right e Soto G 47 44 64 7	AB 173 172 245 28	R 24 31 24 4	ncia, H 39 50 54 6	VZ 2B 5 10 5 2 DID NO	3B 0 0 0 0	HI (RESID ACQU COLLE SIGNE R RBI 0 14 0 11 1 20 0 1	ES: Or IRED: EGE: — ED BY: SH 3 0 2 0 or Lea	Rolan SF H 3 1 2 0 gue Se	do Periodo Per	ntern etit (B BB I 27 24 32	rave BB 0 0 0 0	nal fre s) <u>s0</u> 26 24 40 4	HT 200 and 300 and 3	CS 3 3 2 2	0 t, Dec GDP 3 4 7	WT.: . 15, 2 . 254 . 349 . 253 . 286	. 160 .017 .332 .385 .311 .241	P 1 2 1 1 1 1 1 1 1 1 1 1 1 1 1 1 1 1 1
LIVAN SOTO AGE: 21 BOI BATS: Left THF HIGH SCHOOL: — FULL NAME: Livan I Year Club 2017—Braves (GCL) 2018—Orem 2019—Burlington Angels (AZL) 2020—LAA 2021—Tri-City	RN: Jur ROWS: Enrique AVG .225 .291 .220 .214	ne 22, 2 Right e Soto G 47 44 64 7	AB 173 172 245 28 360	R 24 31 24 4	ncia, H 39 50 54 6	VZ 2B 5 10 5 2 DID NO	3B 0 0 0 0 0 0 0 7T PL	HI (((((((((((((((((((RESID ACQU COLLE SIGNE R RBI 0 14 0 11 1 20 0 1 1 20 0 1 1 7 86	ES: Or IIRED: EGE: — ED BY: SH 3 0 2 0 or Lea	Rolan SF F 3 1 2 0 gue Se 5	do PeliBP 2 3 3 1 3 0 cason 2 3	ntern etit (B BB I 27 24 32 1	rave BB 0 0 0 0	nal free s) SO 26 24 40 4	HT 200 a 200	CS 3 3 2 2	0 t, Dec GDP 3 4 7 1	WT.: 15, 2 2 SLG .254 .349 .253 .286 .358	. 160 2017 . 332 . 385 . 311 . 241	P 1 2 1 1 1 1 1 1 1 1 1 1 1 1 1 1 1 1 1
LIVAN SOTO AGE: 21 BOI BATS: Left THE HIGH SCHOOL: — FULL NAME: Livan I Year Club 2017—Braves (GCL) 2018—Orem 2019—Burlington Angels (AZL) 2020—LAA 2021—Tri-City Rocket City	RN: Jur ROWS: Enrique AVG .225 .291 .220 .214 .217	ne 22, 2 Right e Soto G 47 44 64 7	AB 173 172 245 28 360 40	R 24 31 24 4 49 3	H 39 50 54 6 <i>L</i> 78	VZ 2B 5 10 5 2 DID NO 14 1	3B 0 0 0 0 0 0 0 0 0 0 0 0 0 0 0 0 0 0 0	HI (((((AY —	RESID ACQU COLLE SIGNER RBI 11 20 11 1 20 1 1 1 7 No Min 7 36 0 4	ES: Or IRED: EGE: — ED BY: SH 3 0 2 0 or Lea	Rolando Signe Rolando SF H 3 1 2 0 gue Se 5	do Pelas i	ntern etit (B BB I 27 24 32 1 39 3	rave BB 0 0 0 0 0	nal free s) <u>SO</u> 26 24 40 4	HT 200 a a a a a a a a a a a a a a a a a a	CS 3 3 2 2 5 0	0 t, Dec GDP 3 4 7 1	WT.: 15, 2 2 SLG .254 .349 .253 .286 .358 .250	. 160 .017 .332 .385 .311 .241	P 1 2 1 1 1 1 1 1 1 1 1 1 1 1 1 1 1 1 1
LIVAN SOTO AGE: 21 BOI BATS: Left THI HIGH SCHOOL: — FULL NAME: Livan I Year Club 2017—Braves (GCL) 2018—Orem 2019—Burlington Angels (AZL) 2020—LAA 2021—Tri-City Rocket City	RN: Jur ROWS: Enrique AVG .225 .291 .220 .214	ne 22, 2 Right e Soto G 47 44 64 7	AB 173 172 245 28 360	R 24 31 24 4	ncia, H 39 50 54 6	VZ 2B 5 10 5 2 DID NO	3B 0 0 0 0 0 0 0 7T PL	HI (((((AY —	RESID ACQU COLLE SIGNE R RBI 0 14 0 11 1 20 0 1 1 20 0 1 1 7 86	ES: Or IIRED: EGE: — ED BY: SH 3 0 2 0 or Lea	Rolan SF F 3 1 2 0 gue Se 5	do PeliBP 2 3 3 2 1 3 0 cason 2 3	ntern etit (B BB I 27 24 32 1 39 3	rave BB 0 0 0 0 0	nal free s) SO 26 24 40 4	HT 200 a 200	CS 3 3 2 2	0 t, Dec GDP 3 4 7 1	WT.: 15, 2 2 SLG .254 .349 .253 .286 .358 .250	. 160 .017 .332 .385 .311 .241	P 11 20 11 11 11 11 11 11
LIVAN SOTO AGE: 21 BOID AGE: 21 BOID BATS: Left THE HIGH SCHOOL: — FULL NAME: Livan I Year Club 2017—Braves (GCL) 2018—Orem 2019—Burlington Angels (AZL) 2020—LAA 2021—Tri-City Rocket City MINOR TOTALS	RN: Jur ROWS: Enriqu AVG .225 .291 .220 .214 .217 .225 .232	ne 22, 7 Right e Soto G 47 44 64 7 91 12 265	AB 173 172 245 28 360 40	R 24 31 24 4 49 3	H 39 50 54 6 <i>L</i> 78	VZ 2B 5 10 5 2 DID NO 14 1	3B 0 0 0 0 0 0 0 0 0 0 0 0 0 0 0 0 0 0 0	HI ((((AY —	RESID ACQU COLLE SIGNER RBI 11 20 11 1 20 1 1 1 7 No Min 7 36 0 4	ES: Or IRED: EGE: — ED BY: SH 3 0 2 0 or Lea	Rolando Signe Rolando SF H 3 1 2 0 gue Se 5	do Pelas i	ntern etit (B BB I 27 24 32 1 39 3	rave BB 0 0 0 0 0	nal free s) <u>SO</u> 26 24 40 4	HT 200 a a a a a a a a a a a a a a a a a a	CS 3 3 2 2 5 0	0 t, Dec GDP 3 4 7 1	WT.: 15, 2 2 SLG .254 .349 .253 .286 .358 .250	. 160 .017 .332 .385 .311 .241	P 1 2 1 1 1 1 1 1 1 1 1 1 1 1 1 1 1 1 1
LIVAN SOTO AGE: 21 BOI BATS: Left THF HIGH SCHOOL: — FULL NAME: Livan I Year Club 2017—Braves (GCL) 2018—Orem 2019—Burlington Angels (AZL) 2020—LAA 2021—Tri-City	RN: Jur ROWS: Enrique AVG .225 .291 .220 .214 .217 .225 .232 EFAN	ne 22, 2 Right e Soto G 47 44 64 7 91 12 265	AB 173 172 245 28 360 40 1018	R 24 31 24 4 135	H 39 50 54 6 <i>L</i> 78 9 236	VZ 2B 5 10 5 2 DID NO 14 1	3B 0 0 0 0 0 0 0 0 0 0 0 0 0 0 0 0 0 0 0	HI ((((AY —	RESID ACQU COLLE SIGNER RBI 11 20 11 1 20 1 1 1 7 No Min 7 36 0 4	ES: Or IRED: EGE: — ED BY: SH 3 0 2 0 or Lea	Rolando Signe Rolando SF H 3 1 2 0 gue Se 5	do Pelas i	ntern etit (B BB I 27 24 32 1 39 3	rave BB 0 0 0 0 0	nal free s) <u>SO</u> 26 24 40 4	HT 200 a a a a a a a a a a a a a a a a a a	CS 3 3 2 2 5 0	0 t, Dec GDP 3 4 7 1	WT.: 15, 2 2 SLG .254 .349 .253 .286 .358 .250	. 160 .017 .332 .385 .311 .241	P 1 2 1 1 1 9 5
LIVAN SOTO AGE: 21 BOI BOI BATS: Left THE HIGH SCHOOL: — FULL NAME: Livan I Vear Club 2017—Braves (GCL) 2018—Orem 2019—Burlington Angels (AZL) 2020—LAA 2021—Tri-City Rocket City MINOR TOTALS MICHAEL ST For information, see	RN: Jur ROWS: Enrique AVG .225 .291 .220 .214 .217 .225 .232 EFAN 2022 A	ne 22, 2 Right e Soto G 47 44 64 7 91 12 265	AB 173 172 245 28 360 40 1018	R 24 31 24 4 135	H 39 50 54 6 <i>L</i> 78 9 236	VZ 2B 5 10 5 2 DID NO 14 1	3B 0 0 0 0 0 0 0 0 0 0 0 0 0 0 0 0 0 0 0	HI ((((AY —	RESID ACQU COLLE SIGNER RBI 11 20 11 1 20 1 1 1 7 No Min 7 36 0 4	ES: Or IRED: EGE: — ED BY: SH 3 0 2 0 or Lea	Rolando Signe Rolando SF H 3 1 2 0 gue Se 5	do Pelas i	ntern etit (B BB I 27 24 32 1 39 3	rave BB 0 0 0 0 0	nal free s) <u>SO</u> 26 24 40 4	HT 200 a a a a a a a a a a a a a a a a a a	CS 3 3 2 2 5 0	0 t, Dec GDP 3 4 7 1	WT.: 15, 2 2 SLG .254 .349 .253 .286 .358 .250	. 160 .017 . 332 . 385 . 311 . 241 . 296 . 296 . 33	P 1 2 1 1 9 5 INI
LIVAN SOTO AGE: 21 BOIO AGE: 21 BOIO BATS: Left THE HIGH SCHOOL: — FULL NAME: Livan Year Club 2017—Braves (GCL) 2018—Orem Angels (AZL) 2020—LAA 2021—Tri-City ROCKET City MINOR TOTALS MICHAEL ST For information, see	RN: Jun ROWS: Enriqu AVG .225 .291 .220 .214 .217 .225 .232 EFAN DA	e Soto G 47 44 64 7 91 12 265	AB 173 172 245 28 360 40 11018	R 24 31 24 4 135 Section	H 39 50 54 6 <i>L</i> 78 9 236	2B 5 10 5 2 2DID NC 14 1 37	3B 0 0 0 0 0 0 0 0 0 0 0 0 0 0 0 0 0 0 0	HI ((((AY —	RESID ACQU COLLE SIGNE R RBI 0 11 1 20 0 1 1 - No Min 7 36 0 4 B 86	ES: Or IIRED: EGE: — EGE : — BY: 3 0 2 0 or Lead 0 5	rlandd Signe - Rolan 3 1 2 0 0 0 0 1 1	do Per 2 2 3 2 0 0 0 0 0 0 0 0 0 0 0 0 0 0 0 0	ntern 27 24 32 1 39 3 26	rave BB 0 0 0 0 0	nal free s) <u>SO</u> 26 24 40 4	HT ee a SB 7 9 6 0 14 0 36	CS 3 3 2 2 5 0 15	0 t, Dec GDP 3 4 7 1 5 0 20	WT.: . 15, 2 SIG 254	. 160 .0017 .332 .385 .311 .241 .293 .296	P 1 2 1 1 1 9 5
LIVAN SOTO AGE: 21 BOI AGE: 21 BOI BOI HIGH SCHOOL: — FULL NAME: Livan I rear Club 2017—Braves (GCL) 2018—Orem 2019—Burlington Angels (AZL) 2020—LAA 2021—Tri-City Rocket City WINOR TOTALS MICHAEL ST For information, see JOHN SWAN AGE: 23 BOI	RN: Jur ROWS: Enriqu AVG .225 .291 .220 .214 .217 .225 .232 EFAN 2022 A	e Soto G 47 44 64 7 91 12 265	AB 173 172 245 28 360 40 11018	R 24 31 24 4 135 Section	H 39 50 54 6 <i>L</i> 78 9 236	2B 5 10 5 2 2DID NC 14 1 37	3B 0 0 0 0 0 0 0 0 0 0 0 0 0 0 0 0 0 0 0	HI ((((AY —	RESID ACQU COLLE SIGNE R RBI 1 1 20 0 1 1 1 1 1 20 0 1 1 1 1 1 20 0 1 1 1 1	ES: Or IRED: GE: — BD BY: SH 0 0 0 0 5	lando Signe Rolan 3 1 2 0 5 5 0 111	do Pe BP 2 3 3 2 1 3 0 0 2 3 1 1 9 1 1	ntern etit (B BB I 27 432 1 39 3 26	ation rave BB 0 0 0 0 0 0 0 0 0 0 0 0 0 0 0 0 0 0	nal from ss) SO 26 24 40 4 4 2004	HT ee a see	CS 3 3 2 2 5 0 15	0 t, Dec GDP 3 4 7 1 5 0 20	WT.: 15, 2 SIG .254 .349 .253 .286 .358 .250 .308	. 160 .0017 .332 .385 .311 .241 .293 .296	P 1 2 1 1 9 5 IN
LIVAN SOTO AGE: 21 BOI AGE: 21 BOI BATS: Left THE HIGH SCHOOL: — FULL NAME: Livan I rear Club 2017—Braves (GCL) 2018—Orem 2019—Burlington Angels (AZL) 2020—LAA 2021—Tri-City Rocket City MINOR TOTALS MICHAEL ST Tor information, see JOHN SWAN AGE: 23 BOI BATS & THROWS: F	RRN: Jur ROWS: Enriqu AVG .225 .291 .220 .214 .217 .225 .232 EFAN 2022 A DA	Right Page 22, 2 Right 47 44 46 64 7 91 12 265 IIC Ingels P	AB 173 172 245 28 360 40 11018	R 24 31 24 4 9 3 135 Section	H 39 50 54 6 <i>L</i> 78 9 236	2B 5 10 5 2 2DID NC 14 1 37	3B 0 0 0 0 0 0 0 0 0 0 0 0 0 0 0 0 0 0 0	HI ((((AY —	RESID ACQU COLLE SIGNER R RBI 0 14 1 20 0 1 1 7 36 0 4 8 86 RESID ACQU	ES: Or IRED: SH 3 0 2 0 0 5 ES: De Sin IRED:	Rolando Signe Rolan 3 1 2 0 5 0 11	do Pe BP 2 3 3 2 1 3 0 0 2 3 1 1 9 1 1	ntern etit (B BB I 27 432 1 39 3 26	ation rave BB 0 0 0 0 0 0 0 0 0 0 0 0 0 0 0 0 0 0	nal from ss) SO 26 24 40 4 4 2004	HT ee a see	CS 3 3 2 2 5 0 15	0 t, Dec GDP 3 4 7 1 5 0 20	WT.: 15, 2 SIG .254 .349 .253 .286 .358 .250 .308	. 160 .0017 .332 .385 .311 .241 .293 .296	P 1 2 1 1 9 5 IN
LIVAN SOTO AGE: 21 BOD AGE: 23 BOD BATS BOD AGE: 23 BOD BATS & THROWS: FHIGH SCHOOL: The	RN: Jur ROWS: Enriqu AVG .225 .291 .220 .214 .217 .225 .232 EFAN DA RN: Ma Right	91 12 265 IIIC Rosser R. 18, 1	AB 173 172 245 28 360 40 40 1018 1999 in velt HS	R 24 31 24 4 9 3 135 Section	H 39 50 54 6 <i>L</i> 78 9 236	2B 5 10 5 2 2DID NC 14 1 37	3B 0 0 0 0 0 0 0 0 0 0 0 0 0 0 0 0 0 0 0	HI ((((AY —	RESID ACQU COLLET 8 R81 1 120 1 120 1 120 1 120 1 120 1 140 1 120 1 140	ES: Or IIRED: GE: — GED BY: SH 3 0 2 0 0 or Lead 0 5 5	Rolando Signe Rolan 3 1 2 0 0 0 11	do Pee BBP 2 3 3 1 3 0 0 coson 2 3 1 9 1 1 innes, h rou	ntern etit (B BB 1 27 24 32 1 1 39 3 26	ation rave BB 0 0 0 0 0 0 0 201	nal from ss) SO 26 24 40 4 4 2004	HT ee a see	CS 3 3 2 2 5 0 15	0 t, Dec GDP 3 4 7 1 5 0 20	WT.: 15, 2 SIG .254 .349 .253 .286 .358 .250 .308	. 160 .0017 .332 .385 .311 .241 .293 .296	P 1 2 1 1 9 5 IN
LIVAN SOTO AGE: 21 BOI AGE: 21 BOI BATS: Left THE HIGH SCHOOL: — FULL NAME: Livan I fear Club 2017—Braves (GCL) 2018—Orem 2019—Burlington Angels (AZL) 2020—LAA 2021—Tri-City Rocket City MINOR TOTALS MICHAEL ST For information, see JOHN SWAN AGE: 23 BOI BATS & THROWS: Felligh SCHOOL: The FULL NAME: John T	RN: Jur ROWS: Enrique 225 2291 220 214 217 225 232 EFAN 2022 A DA RN: Ma Right codore	e Soto G 47 44 64 7 91 12 265 IIC Roosers S Swan	AB 173 172 245 28 360 40 1018 1999 in velt HS da	R 24 31 24 4 135 Section 1 Des	H 39 50 54 6 17 78 9 236	2B 5 100 5 2 2 2 2 2 2 2 2 2 2 2 2 2 2 2 2 2 2	3B 0 0 0 0 0 0 0 0 0 0 0 0 0 0 0 0 0 0 0	HI (((((((((((((((((((RESIDIO ACQUE COLLESIGNEE SIGNEE SIGN	ES: Or IRED: GE: — BY: SH 3 0 2 0 or Lead 0 5 EES: De BIRED: GEE: — CED BY:	Rolando Signe Rolan 3 1 2 0 0 5 5 0 11 1	do Pee BP 3 3 3 1 3 0 0 asson 2 3 1 9 1 1 1 1 1 1 1 1 1 1 1 1 1 1 1 1 1	ntern etit (B BB I 27 24 32 1 1 39 3 26	ation rave BB 0 0 0 0 0 0 0 0 0 0 0 0 0 0 0 0 0 0	nal fro s) SO 26 24 40 4 99 11 2004	HT t-Ye	CS 3 3 2 2 5 0 15	0 t, Dec GDP 3 4 7 1 5 0 20	WT.: 15, 2 SIG 254 .349 .253 .286 .358 .250 .308	. 160 2017 . 332 . 385 . 311 . 241 . 293 . 299 . 1185	P 1 2 1 1 9 5 IN
LIVAN SOTO AGE: 21 BOI AGE: 21 BOI BATS: Left THE HIGH SCHOOL: — FULL NAME: Livan I Gear Club 2017—Braves (GCL) 2018—Orem 2019—Burlington Angels (AZL) 2020—LAA 2021—Tri-City Rocket City MICHAEL ST For information, see JOHN SWAN AGE: 23 BOI BATS & THROWS: F HIGH SCHOOL: The FULL NAME: JOHn T Fear Club	RN: Jur ROWS: Enrique AVG .225 .229 .214 .217 .225 .232 EFAN 2022 A DA DA RN: Maikight Geodoree Thomas	91 12 265 IIC Roosers S Swan ERA	AB 173 172 245 28 360 40 11018 11999 iii	R 24 31 24 4 135 Section Des 5 (IA)	H 39 50 54 6 <i>l</i> 178 9 236	VZ 2B 5 100 5 2 2DID NCC 14 1 37	3B 0 0 0 0 0 0 0 0 0 7 7 7 8 8	HI (((((((((((((((((((RESID ACQU COLLET SIGNER R 881 1 1 20 11 20 7 36 0 4 8 86	ES: Or IIRED: GE: D BY: BY: O Or Lea O O SHIPED: ES: DE ES: DE GE: DE BY: H	rlandce Signe Rolan 3 1 2 0 0 gue Se 5 0 111	do Per BPP 2 3 3 3 1 3 3 0 0 2 3 3 1 1 3 9 1 1 1 1 1 1 1 1 1 1 1 1 1 1	ntern etit (B BB I 27 24 32 1 1 39 3 26	ation rave BB 0 0 0 0 0 0 0 0 0 0 0 0 0 0 0 0 0 0	nal from ss) SO 26 24 40 4 99 11 2004	HT t-Ye	CS 3 3 2 2 5 0 15 T.: 6-ar P	0 6DP 3 4 7 1 5 0 20 20	WT.: 15, 2 SIG .254 .253 .286 .358 .250 .358 .250 .308	. 160 2017 3 332 385 311 .241 .293 .299 .298 3 .311	P 1 2 1 1 9 5 IN
LIVAN SOTO AGE: 21 BOI BATS: Left THF HIGH SCHOOL: — FULL NAME: Livan I fear Club 2017—Braves (GCL) 2018—Orem 2019—Burlington Angels (AZL) 2020—LAA 2021—Tri-City Rocket City MINOR TOTALS MICHAEL ST For information, see JOHN SWAN AGE: 23 BOI BATS & THROWS: F HIGH SCHOOL: The FULL NAME: John fear Club 2017—Angels (AZL)	RN: Jur ROWS: Enriqu AVG .225 .291 .220 .214 .217 .225 .232 EFAN 2022 A DA DA RN: Ma Right codores W-L 1-2	91 12 265 IIIC ngels P 8 Sower 8 Sower 8 Sower 9 31 9 31 9 31 9 31 9 31 9 31 9 31 9 3	AB 173 172 245 28 360 40 11018 11999 ii	R 24 31 24 4 4 9 3 135 Section Des 6 (IA)	H 39 50 54 6 L 788 9 236 Moin.	VZ 2B 5 10 5 2 2DDID NG 14 1 37	3B 0 0 0 0 0 0 0 0 7 7 7 8 8 8	HI (((((((((((((((((((RESIDION ACQUE SIGNNE R RBI 1 20 0 14 1 20 7 36 0 4 8 86 RESID ACQUE COLLE SIGNNE IP 9.2	ES: Or BY: GE: OBY: SH 3 0 2 0 0 5 ES: Dec: OBY: GE: OBY: H 13	Rolandon Signe Rolandon SF F S S S S S S S S S S S S S S S S S	do Per BPP 2 1 3 2 1 3 1 3 1 3 1 3 1 3 1 3 1 3 1 3	ntern etit (B BB I 27 27 27 28 39 3 3 26	ation rave BB 0 0 0 0 0 0 0 0 0 0 0 0 0 0 0 0 0 0	nal from ss) so	HT ee a s s s s s s s s s s s s s s s s s	CS 3 3 2 2 5 0 15 T.: 6-ar P	0 tt, Dec GDP 3 4 7 1 5 0 20	WT.: 15, 2 SIGE .254 .349 .253 .286 .358 .250 .300 WT.:	. 160 2017 . 333 .385 .311 .241 .293 .296 .318 .1185	P 1 2 1 1 9 5 IN
LIVAN SOTO AGE: 21 BOB AGE: 23 BOB BOB BOB BOB BOB BOB BOB B	RN: Jur ROWS: Enrique AVG .225 .291 .220 .214 .217 .225 .232 EFAN RN: Ma Right eodore Thoma: W-L 1-2 0-4	Right e Soto G 47 44 64 7 91 12 265 IIC Roosers s Swana ERA 9.31 4.50	2000 ii AB 173 172 245 28 360 40 1018 llayers	R 24 31 24 4 4 9 3 135 Section Des 6 (IA) 6 6 1 10	H 39 50 54 6 L 78 9 236 Moin	VZ 2B 5 10 5 2 2DID NG 14 1 37	3B 0 0 0 0 0 0 0 0 0 0 0 0 0 0 0 0 0 0 0	HI (((((((((((((((((((RESID ACQUE SIGNER RESID ACQUE SID ACQUE SIGNER RESID ACQUE SI SID ACQUE SI SID ACQUE SI SID ACQUE SI SI SI SI SI SI SI SI SI S	ES: Or IRED: GE: — D BY: O DEY: H 13 O DES: DEB: — DEB: DEB: DEB: — DEB: DEB: DEB: — DEB: DEB: DEB: DEB: DEB: DEB: DEB: DEB:	Rolandon Signe - Rolandon - Rol	, FL d as i do Pe	ntern etit (B BB 1 27 24 32 1 39 3 26	201 201 1 201	nal from ss) so	HT ee a SB 7 9 6 0 14 0 36 HT t-Ye	CS 3 3 2 2 5 0 15 T.: 6-ar P	0 tt, Dec GDP 3 4 7 1 5 0 20 20 20	WT.: . 15, 2 SIG .254 .349 .253 .286 .358 .250 Draft WP .3 3 3	. 160 2017 . 332 . 385 . 311 . 241 . 296 . 332 . 296 . 311 . 296 . 311	P 1 2 1 1 1 1 1 1 1 1 1 1 1 1 1 1 1 1 1
LIVAN SOTO AGE: 21 BOI AGE: 21 BOI BIT STATE STATE AGE CLUB 2017—Braves (GCL) 2018—Orem 2019—Burlington Angels (AZL) 2020—LAA 2021—Tri-City Rocket City MICHAEL ST For information, see JOHN SWAN AGE: 23 BOI SATS & THROWS: F HIGH SCHOOL: The Fear Club 2018—Orem 2019—Burlington	RN: Jur ROWS: Enriqu AVG .225 .291 .220 .214 .217 .225 .232 EFAN 2022 A DA DA RN: Ma Right codores W-L 1-2	91 12 265 IIIC ngels P 8 Sower 8 Sower 8 Sower 9 31 9 31 9 31 9 31 9 31 9 31 9 31 9 3	AB 173 172 245 28 360 40 11018 11999 ii	R 24 31 24 4 4 9 3 135 Section Des 6 (IA)	H 39 50 54 6 6 1 236 mn.	VZ 2B 5 10 5 2 2DID NOC 14 1 37	3B 0 0 0 0 0 0 0 0 0 0 0 0 0 0 0 0 0 0 0	HI (((((((((((((((((((RESID NO MINION	ES: Or IRED: GE: - Or O O O O S S DE: - O O O O S S DE: - O O O O O S S DE: - O O O O O O O O O O O O O O O O O O	Roland Signe - Roland 1 2 0 9 gue Se 5 0 11 Joel N R 10 20 6	do Per BPP 2 2 3 3 1 3 3 3 3 3 3 3 3 3 3 3 3 3 3 3	ntern etit (B BB I 27 27 27 28 39 3 3 26	ation rave BB 0 0 0 0 0 0 0 0 0 0 0 0 0 0 0 0 0 0	nal from ss) so	HT ee a SB 7 9 6 0 14 0 36 HT t-Ye	CS 3 3 2 2 5 0 15 T.: 6-ar P	0 tt, Dec GDP 3 4 7 1 5 0 20	WT.: 15, 2 SIGE .254 .349 .253 .286 .358 .250 .300 WT.:	. 160 2017 . 333 .385 .311 .241 .293 .296 .318 .1185	P 1 2 1 1 9 5 IN
LIVAN SOTO AGE: 21 BOID AGE: 21 BOID AGE: 21 BOID HIGH SCHOOL: — FULL NAME: Livan I Gear Club 2017—Braves (GCL) 2018—Orem 2019—Burlington Angels (AZL) 2020—LAA 2021—Tri-City Rocket City MINOR TOTALS MICHAEL ST For information, see JOHN SWAN AGE: 23 BOID BATS & THROWS: F HIGH SCHOOL: The FULL NAME: John 2017—Angels (AZL) 2018—Orem 2019—Burlington 2020—	RN: Jur ROWS: Enrique AVG .225 .291 .214 .217 .225 .232 EFAN Z022 A DA RN: Ma Right sodore W-L 1-2 0-4	Right e Soto G 47 44 64 7 91 12 265 IIC Rooseers FRA 9.31 4.50 3.86	2000 iii AB 173 172 245 28 360 40 1018 1999 iii 1999 iii 104 4	R 24 31 24 4 4 9 3 135 Section Des 5 (IA) 65 1 10 4	H 39 50 54 6 <i>L</i> 788 9 236 n.	VZ 2B 5 10 5 2 10 NO 14 1 37 es, IA	3B 0 0 0 0 0 0 0 0 0 0 0 0 0 0 0 0 0 0 0	HI (((((((((((((((((((RESID 11.1 - NO Minn 11.2 - 1.	ES: Or IRED: GE: — ES: DE BY: — O O O S S MES: — ES: DE BY: — ES: DE B	Roland Signe -Roland 1 2 0 ggue Se 5 0 111	do Per 2 2 3 3 1 3 0 0 0 0 0 0 0 0 0 0 0 0 0 0 0 0	ntern etit (B BB I 27 24 32 1 39 3 26 IA nd of	ation rave BB 0 0 0 0 0 0 0 201 gels) HB 1 2 1	nal from s) so	HT 20 a a a a a a a a a a a a a a a a a a	CS 3 3 2 2 5 0 15 15 6-ar P	0 0 tt, Dec 6 3 4 7 1 5 0 20 20 6 6 26 8	WT.: 15, 2 SIG .254 .349 .253 .286 .358 .250 Draft WP 3 3 1	. 160 . 2017 . 333 . 388 . 311 . 241 . 293 . 299 . 1185	P 1 2 1 1 1 1 1 1 1 1 1 1 1 1 1 1 1 1 1
LIVAN SOTO AGE: 21 BOI AGE: 21 BOI BATS: Left THE HIGH SCHOOL: — FULL NAME: Livan I (ear Club 2017—Braves (GCL) 2018—Orem 2019—Burlington Angels (AZL) 2020—LAA 2021—Tri-City Rocket City MINOR TOTALS MICHAEL ST For information, see JOHN SWAN AGE: 23 BOI BATS & THROWS: F HIGH SCHOOL: The	RN: Jur ROWS: Enrique AVG .225 .291 .214 .217 .225 .232 EFAN Z022 A DA RN: Ma Right sodore W-L 1-2 0-4	Right e Soto G 47 44 64 7 91 12 265 IIC Roosers s Swana ERA 9.31 4.50	2000 ii AB 173 172 245 28 360 40 1018 llayers	R 24 31 24 4 4 9 3 135 Section Des 6 (IA) 6 6 1 10	H 39 50 54 6 6 1 236 mn.	VZ 2B 5 10 5 2 2DID NOC 14 1 37	3B 0 0 0 0 0 0 0 0 0 0 0 0 0 0 0 0 0 0 0	HI (((((((((((((((((((RESID NO MINION	ES: Or IRED: GE: - Or O O O O S S DE: - O O O O S S DE: - O O O O O S S DE: - O O O O O O O O O O O O O O O O O O	Roland Signe - Roland 1 2 0 9 gue Se 5 0 11 Joel N R 10 20 6	do Per BPP 2 2 3 3 1 3 3 3 3 3 3 3 3 3 3 3 3 3 3 3	ntern etit (B BB 1 27 24 32 1 39 3 26	201 201 1 201	nal from s) so so 226 224 440 4 111 2204 2204 233 333 333 333 333 333 333 333 333 33	HTT == e a s s s s s s s s s s s s s s s s s s	CS 3 3 2 2 5 0 15 T.: 6-ar P	0 tt, Dec GDP 3 4 7 1 5 0 20 20 20	WT.: . 15, 2 SIG .254 .349 .253 .286 .358 .250 Draft WP .3 3 3	. 160 2017 . 332 . 385 . 311 . 241 . 296 . 332 . 296 . 311 . 296 . 311	P 1 2 1 1 1 1 1 1 1 1 1 1 1 1 1 1 1 1 1





CHAD SYKES																		F	RHP
AGE: 26 BORN: Fe BATS & THROWS: Right	b. 11, 1	996 in	Durh	iam,	NC				DES: Ce JIRED:		,		2019	First-	HT.: ! Year P			: 180	
HIGH SCHOOL: Voyager A	Academy	(Dur	ham,	NC)				COLL	EGE: U	niver	sity o	f Nort	h Ca	rolina	at Gr	eensb	oro		
FULL NAME: Chad Mark	Sykes							SIGNI	ED BY:	Chris	McA	lpin (/	Ange	ls)					
Year Club W-L	ERA	G	GS	CG	GF			IP	Н	R			HB			so		BK	BAA
2019—Orem 1-0	7.45	7	0	0	2	0	1	9.2	9	10	8	1	0		0	15	4	0	.220
Burlington 1-1	1.35	11	0	0	4	0		20.0 Minor	11	3	3	0	2	8	0	23	1	0	.159
2020— 2021—Tri-City 2-3	5.24	35	0	0	או טוי 14	11 PL	Ar - NO 2	44.2	33	26 26	26	7	5	28	1	47	0	0	.204
MINOR TOTALS 4-4	4.48	53	0	0	20	0		74.1	53	39	37	8	7		_	85	5	0	.195
GABRIEL TAPIA																		F	RHP
AGE: 19 BORN: M	ay 20, 2	002 ir	Vale	ncia,	VZ			RESID	es: Va	lenci	a, VZ				HT.: (5-1	WT.	: 160	
BATS & THROWS: Right								ACQL	JIRED:	Signe	ed as	interr	atio	nal fre	e age	nt, De	c. 20, 2	2018	
HIGH SCHOOL: —									EGE: -	-					Ü				
FULL NAME: Alexander G	abriel T	apia P	imen	tel				SIGNI	ED BY:	Andr	es Ga	rcia (Ange	ls)					
Year Club W-L	ERA	G	GS	CG	GF			IP	Н	R		HR	НВ			so		BK	BAA
2019—Angels (DSL) 2-1	2.57	12	8	0	1	0		49.0	43	17	14	1	1	13	0	47	7	0	.234
2020—	42.20	-	2	0		<i>אך דכ</i> ח	LAY - N	o Mino		ie Sea 18	ison 16	0	4	. 9	0	_	_	0	421
2021—Angels (ACL) 0-1 MINOR TOTALS 2-2	43.20 5.16	7 19	10	0	2 3	0	1	3.1 52.1	8 51	35	30	1	5	_	0	5 52	5 12	0	.421
CRISTOFER TEJA	ΠΔ																	F	RHP
		01:-	C4-	Dan		DD		DECIE	.FC. C.	F	\:	D	n		UT.	- 1	VA/T		<u> </u>
AGE: 20 BORN: Ju	ne 1, 20	IOT IN	Santo	Dom	ııngo,	DK			ES : Sa			-		1 6	HT.: (: 175	
BATS & THROWS: Right									JIRED:	-	ea as	interr	ιαποι	nai tre	e age	nt, Jui	y 2, 20	19	
HIGH SCHOOL: — FULL NAME: Cristofer Tej	ada								EGE: – ED BY:		ماا دء	hroro	0.10	chu C	abror	1100	ole)		
Year Club W-L	ERA	G	GS	CG	GF	SHU	sv	IP	си вт. Н	Rusu R	ER	HR	HB			SO		ВК	BAA
2019—Angels (DSL) 0-2	6.19	6	3	0	0	0		16.0	17	13	11	3	-110		0	17	1	0	.254
2020—				ı	DID NO			o Mino											
2021—Angela (ACL) 0-0	9.00	3	0	0	1	0	0	3.0	3	3	3	1	0			6	0	0	.231
MINOR TOTALS 0-2	6.63	9	3	0	1	0	0	19.0	20	16	14	4	0	9	0	23	1	0	.250
BRYCE TEODOSI)																		0F
AGE: 22 BORN: Ju		.999 ir	Gree	envill	e, SC			RESID	PES: Sir	npso	nville	, SC			HT.: (5-3	WT.	: 220	
BATS: Right THROWS									JIRED:					d free	e agen	t, July	29, 20	21	
HIGH SCHOOL: Mauldin I	٠,,								EGE: C										
FULL NAME: Bryce Thom			_						ED BY:				_	•					
Year Club AVG 2021—Angels (ACL) .240	<u>G</u> 8	AB 25	R 5	<u>Н</u>	2B 0	3E			SH 0	SF 0	НВР 0	BB	1 BB 0	SO 8		S GD 0	P SLO 0 .56		
2021—Angels (ACL) .240 Inland Empire .279	o 17	68	9	19	8	(0	0	0	5	0	28			2 .44		
MINOR TOTALS .269	25	93	14	25	8	1			Ö	Ö	Ö	13	0	36			2 .47		
DU 1 ON TUONS																			
For information, see 2022		au come i	Contin																<u> </u>
	Hilgels Fi	ayers.	sectio	11.															
ERIC TORRES																			LHP
AGE: 22 BORN: Se	pt. 22, 1	1999 i	n Milv	wauk	ee, W	1		RESID	ES: M	ilwau	ıkee, \	NΙ			HT.: (5-0	WT.	: 195	
BATS & THROWS: Left								ACQL	JIRED:	14th	roun	d of 2	021	First-Y	ear Pl	ayer D	raft		
HIGH SCHOOL: Hamilton	HS (WI)							COLL	EGE: K	ansas	State	Univ	ersit	у					
FULL NAME: Eric Anthon	y Torres							SIGNI	ED BY:	Jayso	on Du	roche	r (An	gels)					
Year Club W-L	ERA	G	GS	CG		SHO	SV	IP	Н	R	ER	HR	НВ		IBB	SO	WP	BK	BAA
2021—Tri-City 0-1	5.40	8	0	0	0	0	0	8.1	7	5	5	1	2	4	0	13	0	0	.219
JULIO TORRES																			LHP
AGE: 18 BORN: M	ay 30, 2	003 ir	La Ve	ega, [OR			RESID	ES: La	Vega	a, DR				HT.: 6	5-0	WT.	: 165	
BATS & THROWS: Left								ACQL	JIRED:	Sign	ed as	interr	atio	nal fre	e age	nt, Jul	y 2, 20	19	
HIGH SCHOOL: —								COLL	EGE: –	-									
FULL NAME: Julio Torres								SIGNI	ED BY:	Joch	y Cabi	rera 8	. Ane	udi N	lercad	o (Ang	gels)		
Year Club W-L	ERA	G	GS	CG	GF			IP	Н	R	ER	HR	НВ	BB	IBB	so	WP	BK	BAA
2020—	0.47	12						lo Mino				_	_		_	40	-	_	270
2021—Angels (DSL) 0-3	9.17	12	4	0	3	0	0	17.2	17	21	18	2	6	22	0	18	5	0	.270



LUCAS TORRES BORN: July 18, 2003 in Aibonito, PR RESIDES: Cavev. PR HT.: 5-10 WT.: 165 BATS & THROWS: Right ACQUIRED: Signed as non-drafted free agent, July 18, 2021 HIGH SCHOOL: Toritos HS (PR) FULL NAME: Lucas Aod Torres SIGNED BY: Brandon McArthur (Angels) ΔR 2B 3B HR RBI SH SF HBP BB IBB SO SB CS GDP SLG OBP E Will make professional debut in 2022 **LUIS TORRES** 0F BORN: Jan. 12, 2004 in Santo Domingo, DR RESIDES: Santo Domingo, DR HT.: 6-3 WT.: 210 BATS & THROWS: Right ACQUIRED: Signed as international free agent, Feb. 7, 2022 HIGH SCHOOL: COLLEGE: -**FULL NAME:** Luis Torres SIGNED BY: Frank Tejeda (Angels) 2B 3B HR RBI SH SF HBP BB IBB SO Year Club AVG G ΑB R н SB CS GDP SLG OBP E Will make professional debut in 2022 WALBERT URENA RHPBORN: Jan. 25, 2004 in Mao, DR RESIDES: San Pedro de Macoris, DR HT.: 6-0 WT.: 170 BATS & THROWS: Right ACQUIRED: Signed as international free agent, Mar. 31, 2021 HIGH SCHOOL: -COLLEGE: -FULL NAME: Walbert Jhoel Urena SIGNED BY: Jochy Cabrera (Angels) ERA GS CG GF SHO SV ΙP Н R ER HR HB IBB BB SO WP BAA G Will make professional debut in 2022 EDINSON VALDESPINA RHP BORN: May 31, 2004 in San Cristobal, DR RESIDES: Santo Domingo, DR HT.: 6-6 WT.: 190 BATS & THROWS: Right ACQUIRED: Signed as international free agent, Feb. 26, 2021 HIGH SCHOOL: -COLLEGE: -SIGNED BY: Rusbell Cabrera (Angels) FULL NAME: Edinson Valdespina GS CG GF SHO SV SO WP BK W-L ERA G н R ER HR HB BB IBB 2021—Angels (DSL) 0-0 4.0 0 9.00 5 1 0 1 Λ 0 4 4 2 q Λ 5 4 1 CESAR VALDEZ RHP For information, see 2022 Angels Players Section. REGGIE VALDEZ RHP RESIDES: Columbia, MD **AGE: 19** BORN: Oct. 15, 2002 in Nigua, DR HT.: 6-2 WT.: 180 BATS & THROWS: Right ACQUIRED: Signed as international free agent, July 2, 2019 HIGH SCHOOL: -COLLEGE: -FULL NAME: Reggie Sanders Valdez Creque SIGNED BY: Frank Tejada (Angels) Year Club W-L ERA G GS CG GF SHO SV ΙP Н R ER HR HB BB IBB ВК BAA 2020-DID NOT PLAY - No Minor League Season 2021-INJURED - DID NOT PLAY CONNOR VAN SCOYOC RHP AGF: 22 BORN: Nov. 26, 1999 in Cedar Rapids, IA RESIDES: Council Bluffs, IA HT.: 6-5 BATS & THROWS: Right ACQUIRED: 11th round of 2018 First-Year Player Draft HIGH SCHOOL: Jefferson HS (IA) COLLEGE: -SIGNED BY: Drew Dominguez (Angels) FULL NAME: Connor John Van Scovoc **ERA** CG GF SHO R ER HR ΗВ IBB so WP BAA Year G Н 2018-DID NOT PLAY 2019-Angels (AZL) 5.13 12 1 n 0 40.1 35 29 23 n 50 n 230 2020-DID NOT PLAY - No Minor Leggue Season 2021-Angels (ACL) 0-1 4.50 5 4 O 0 0 0 18.0 16 10 1 10 0 21 4 0 .235 Inland Empire 0-2 7 99 7 n 0 n n 23.2 37 21 21 3 14 n 30 5 366 1 MINOR TOTALS 2-5 5.82 24 13 0 1 n 0 82.0 88 60 3 13 60 n 101 23 .274 MARCO VEGA RHPAGE: 17 BORN: Oct. 25, 2004 in Las Tablas, Panama RESIDES: Las Tablas, Panama HT.: 6-2 WT.: 165 BATS& THROWS: Right ACQUIRED: Signed as international free agent, Jan. 15, 2022 HIGH SCHOOL: -COLLEGE: -FULL NAME: Marco Antonio Vega SIGNED BY: Raul Gonzalez (Angels) ERA G GS CG GF SHO SV IΡ Н R ER HR HB BB IBB SO WP BK BAA Will make professional debut in 2022







																				RHF
	RN: Apr		997 in	Key \	Vest,	FL			RESID							HT.: (WT.:	200	
	ROWS:	•							ACQU								ayer D	raft		
HIGH SCHOOL: Nor				(Coc	onut	Creek	, FL)		COLLE							bles)				
FULL NAME: Grego									SIGNE											
Year Club	W-L	ERA	G	GS	CG	GF :		SV	IP	<u>H</u>	R	ER		_HB			so	WP	BK	BAA
2019—Orem	0-0 2-2	1.69 4.82	6 13	0	0	3 8	0	0	10.2 18.2	7 16	5 13	2 10		2		-	15 21	0	0	.17
Burlington 2020—	2-2	4.82	13	U					Minor				1	1	5	0	21	3	U	.23
2031—Tri-City	1-1	5.11	8	0	0	2 NO	0	0	12.1	10	9 3eus	υπ 7	3	1	6	. 0	18	1	0	.21
MINOR TOTALS	3-3	4.10	27	0	Ö	13	o	2	41.2	33	27	19	-	4			54	4	o	.21
				·	·		٠	-		-			•				٠.	•	٠	
AROL VERA																				INI
AGE: 19 BOI	RN: Sep	t. 12, 2	2002 ii	n Vale	encia,	VZ			RESID	ES: Va	lenci	a, VZ				HT.: (5-3	WT.:	170	
BATS: Switch THE	ROWS: F	Right							ACQU	IRED:	Signe	ed as	interr	atio	nal fre	ee age	nt, July	y 2, 20	19	
HIGH SCHOOL: —									COLLE	GE: -	-									
FULL NAME: Arol Jo	osue Ve	ra Pere	2Z						SIGNE	D BY:	Andr	es Ga	rcia 8	Joe	Chic	arelli (Angels	;)		
Year Club	AVG	G	AB	R	Н	2B	3B	HR	RBI		SF I		ВВ	IBB	so	SB C	S GD	P SLG	OE	BP
2020—									Minor							_	_			
2021—Angels (ACL)			145	24	46	16	3	0	17	0	2	5	12	0	39	2		3 .469		
Inland Empire		19	82	10	23	0	0	0	5	0	0	2	6	0	20			1 .280		
MINOR TOTALS	.304	57	227	34	69	16	3	0	22	0	2	7	18	0	59	11	4	4 .40	L .37	70 !
YEREMI VILL <i>i</i>	AHERI	MOS	A																	(
AGE: 19 BOI	RN: Oct	. 16, 20	002 in	Vale	ncia, ۱	/Z			RESID	ES: Be	llflov	er, C	Α			HT.: 5	5-9	WT.:	150	
BATS: Switch THE	ROWS: F	Right							ACQU	IRED:	Signe	d as	interr	atio	nal fre	ee age	nt, July	, 2, 20	19	
HIGH SCHOOL: —		0							COLLE		-						,	, , -		
FULL NAME: Yerem	ni Xavier	· Villah	ermo	a Pin	а				SIGNE			es Ga	rcia 8	loe	Chic	arelli (Angels	:)		
Year Club	AVG	G	AB	R	- н	2B	3B	HR	RBI				ВВ		so		S GD		OE	BP I
2020—					L				Minor											
2021—Angels (DSL)	.158	32	57	16	9	0	1	0	5	2	0	4	19	0	12	11	2	1 .19	3 .40	00
LUIS VILORIA	٨																			LHF
	•																			LITI
AGE: 18 BOI	RN: Sep	t. 24, 2	2003 ii	n Pue	rto C	abello	, VZ		RESID							HT.: !		WT.:		
BATS & THROWS: L	.eft								ACQU	IRED:	Signe	ed as	interr	natio	nal fre	ee age	nt, Jan	. 15, 2	021	
HIGH SCHOOL: —									COLLE	GE: -	-									
FULL NAME: Luis A	Ifredo V	/iloria							SIGNE	D BY:	Andr	es Ga	rcia, N	1arlo	n Urd	aneta	& Joel (Chicare	ıA) ill	ngels
Voon Club	W-L	ERA	G	GS	CG		SHO	SV	IP	Н	R	ER		НВ			SO	WP	BK	BA
Year Club	6-3	2.97	15	0	0	8	0	2	30.1	23	14	10	1	4	11	. 1	41	6	0	.20
2021—Angels (DSL)	ΙΔC	F																		INI
2021—Angels (DSL) PAXTON WAI			0 in I	ا ما±ن	Rock	ΛR			RESID	FS: Gr	oonh	rior	۸R			нт	5_11	WT.	215	INI
PAXTON WAI AGE: 23 BOI	RN: Jan.		99 in L	ittle f	Rock,	AR			RESID					Irofte	d fro	HT.: !		WT.:		INI
PAXTON WAI AGE: 23 BOI BATS & THROWS: F	RN: Jan. Right	. 6, 199		ittle F	Rock,	AR			ACQU	IRED:	Signe	d as	non-c			e agen		WT. :		INI
PAXTON WAI AGE: 23 BOI BATS & THROWS: F HIGH SCHOOL: Green	RN: Jan. Right enbrier	. 6, 199 · HS (AF	R)	ittle F	Rock,	AR			ACQU COLLE	IRED: GE: W	Signe /ichit	d as	non-c			e agen				INI
PAXTON WAI AGE: 23 BOI BATS & THROWS: F HIGH SCHOOL: Gre FULL NAME: Paxtor	RN: Jan. Right enbrier n Micha	. 6, 199 HS (Af	R) lace						ACQU COLLE SIGNE	IRED: GE: W D BY:	Signe /ichita —	ed as a Sta	non-d te Uni	versi	ty (KS	e agen	t, July	17, 20	21	
PAXTON WAI AGE: 23 BOI BATS & THROWS: F HIGH SCHOOL: Gre FULL NAME: Paxtol Year Club	RN: Jan. Right enbrier n Micha AVG	. 6, 199 HS (Alael Wal	R) lace AB	R	н	2B	3B	HR	ACQU COLLE SIGNE RBI	IRED: GE: W D BY: SH	Signe /ichita — SF I	ed as a Sta	non-c te Uni BB	versi IBB	ty (KS so	e agen	t, July	17, 20	21 i OE	3P
2021—Angels (DSL) PAXTON WAI AGE: 23 BOI BATS & THROWS: F HIGH SCHOOL: Gre FULL NAME: Paxtol Year Club	RN: Jan. Right enbrier n Micha AVG	. 6, 199 HS (Af	R) lace				3B	HR 4	ACQU COLLE SIGNE	IRED: GE: W D BY:	Signe /ichita —	ed as a Sta	non-d te Uni	versi	ty (KS	e agen	t, July	17, 20	21 i OE	3P
PAXTON WAI AGE: 23 BOI BATS & THROWS: F HIGH SCHOOL: Gre FULL NAME: Paxtor Year Club 2021—Inland Empire	RN: Jan. Right eenbrier n Micha AVG e .280	. 6, 199 HS (Alael Wal	R) lace AB	R	н	2B			ACQU COLLE SIGNE RBI	IRED: GE: W D BY: SH	Signe /ichita — SF I	ed as a Sta	non-c te Uni BB	versi IBB	ty (KS so	e agen	t, July	17, 20	21 i OE	BP 00
PAXTON WAI AGE: 23 BOI BATS & THROWS: F HIGH SCHOOL: Gre FULL NAME: Paxtor Year Club 2021—Inland Empire CHAD WALLA	RN: Jan. Right eenbrier n Micha AVG e .280	. 6, 199 HS (Alael Wal G 23	R) lace AB 75	R 9	<u>н</u> 21	2B			ACQU COLLE SIGNE RBI	IRED: GE: W D BY: SH	Signe /ichita — SF I	ed as a Sta	non-c te Uni BB	versi IBB	ty (KS so	e agen	t, July	17, 20	21 i OE	BP 00
PAXTON WAI AGE: 23 BOI BATS & THROWS: F HIGH SCHOOL: Gre FULL NAME: Paxtor Year Club 2021—Inland Empire CHAD WALL For information, see	RN: Jan. Right eenbrier n Micha AVG e .280 ACH 2022 Ar	. 6, 199 HS (Alael Wal G 23	R) lace AB 75	R 9	<u>н</u> 21	2B			ACQU COLLE SIGNE RBI	IRED: GE: W D BY: SH	Signe /ichita — SF I	ed as a Sta	non-c te Uni BB	versi IBB	ty (KS so	e agen	t, July	17, 20	21 i OE) .40	BP 00
PAXTON WAI AGE: 23 BOI BATS & THROWS: F HIGH SCHOOL: Gre FULL NAME: Paxtor Year Club 2021—Inland Empire CHAD WALL/ For information, see	RN: Jan. Right eenbrier n Micha AVG e .280 ACH 2022 Ar	. 6, 199 HS (Alael Wal G 23	R) lace AB 75	R 9 Sectio	H 21 n.	2B			ACQU COLLE SIGNE RBI 16	IRED: GE: W ED BY: SH 0	Signe /ichita — SF I	ed as a Star HBP 1	non-c te Uni BB 14	versi IBB	ty (KS so	e agen	t, July	17, 20 P SLG 1 .480	21 i OE) .40	BP 00
PAXTON WAI AGE: 23 BOI BATS & THROWS: F HIGH SCHOOL: Gre FULL NAME: Paxtor Year Club 2021—Inland Empire CHAD WALL For information, see JOEY WALSH AGE: 24 BOI	RN: Jan. Right eenbrier n Micha AVG e .280 ACH 2022 Ar	. 6, 199 HS (Alael Wal G 23	R) lace AB 75	R 9 Sectio	H 21 n.	2B			ACQU COLLE SIGNE RBI 16	IRED: GE: W D BY: SH 0	Signe /ichit: SF I 0	ed as a Star 1 1	non-cte Uni BB 14	versi IBB 0	so 17	SB (t, July 2S GD 1	17, 20 P SLG 1 .486	21 i OE i .40	BP 00
PAXTON WAI AGE: 23 BOI BATS & THROWS: F HIGH SCHOOL: Gre FULL NAME: Paxtor Year Club 2021—Inland Empire CHAD WALL For information, see JOEY WALSH AGE: 24 BOI BATS & THROWS: L	RN: Jan. Right eenbrier n Micha AVG e .280 ACH 2022 Ar RN: Oct	. 6, 199 HS (AF ael Wal G 23 Ingels Pl	R) lace AB 75 75 ayers 9	R 9 Sectio	H 21	2B			ACQU COLLE SIGNE RBI 16	IRED: GE: W D BY: SH O ES: Ply IRED:	Signe /ichit: SF_I 0	ed as a Star	non-ce te Uni BB 14	IBB 0	so 17	SB (t, July 2S GD 1	17, 20 P SLG 1 .480	21 i OE i .40	BP 00
PAXTON WAI AGE: 23 BOI BATS & THROWS: F HIGH SCHOOL: Gre FULL NAME: Paxtor Year Club 2021—Inland Empire CHAD WALL For information, see JOEY WALSH AGE: 24 BOI BATS & THROWS: L HIGH SCHOOL: Plyr	RN: Jan. Right eenbrier n Micha AVG e .280 ACH 2022 Ar RN: Oct Left mouth N	. 6, 199 HS (AF el Wal G 23 Ingels Pl	R) lace AB 75 75 ayers 9	R 9 Sectio	H 21	2B			ACQU COLLE SIGNE RBI 16	ES: Ply	Signe /ichit: — SF I 0 ymou Signe oston	HBP 1	BB 14 IA non-cege (N	IBB 0	so 17	SB (t, July 2S GD 1	17, 20 P SLG 1 .486	21 i OE i .40	BP 00
PAXTON WAI AGE: 23 BOI BATS & THROWS: F HIGH SCHOOL: Gre FULL NAME: Paxtor Year Club 2021—Inland Empire CHAD WALL/ For information, see JOEY WALSH AGE: 24 BOI BATS & THROWS: I HIGH SCHOOL: Plyr FULL NAME: Josepl	RN: Jan. Right eenbrier n Micha AVG e .280 ACH 2022 Ar RN: Oct Left mouth N h David	HS (AF el Wal G 23 ngels Pl 5, 199 North F Walsh	R) lace AB 75 ayers 9	R 9 Section Plymon	H 21 n.	2 B 1	1	4	ACQU COLLE SIGNE RBI 16	ES: Ply IRED:	Signe /ichit: — SF I 0 ymou Signe oston Drew	ed as a Star HBP 1	BB 14 14 non-cege (Naingue	IBB 0	so 17	SB (t, July S GD 1 5-1 t, July	17, 20 P SLG 1 .486 WT.: 15, 20	21 OB	BP 000
2021—Angels (DSL) PAXTON WAI AGE: 23 BOI BATS & THROWS: F HIGH SCHOOL: Gre FULL NAME: Paxtor Year Club 2021—Inland Empire CHAD WALL For information, see JOEY WALSH AGE: 24 BOI BATS & THROWS: L HIGH SCHOOL: Plyr FULL NAME: Josepl Year Club	RN: Jan. Right eenbrier n Micha AVG e .280 ACH 2022 Ar RN: Oct eft mouth N h David W-L	HS (AF el Wal G 23 ngels Pl	R) lace AB 75 75 ayers 9 97 in F	R 9 Section Plymona A) GS	H 21	2B 1	1 SHO	4 SV	RESID ACQU COLLE	ES: Ply IRED: GE: W O ES: Ply IRED: GE: Be D BY:	Signe //ichiti- SF_I yymou Signe ooston Drew R	HBP 1 th, Med as a Colling Donner	BB 14 IA non-cege (Noningue	IBB 0	so 17 ed free	SB (1) HT.: (e agen	t, July s GD 1 5-1 t, July	17, 20 P SLG 1 .486 WT.: 15, 20	21 OB	BP 000 ::
PAXTON WAI AGE: 23 BOI BATS & THROWS: F HIGH SCHOOL: Gre FULL NAME: Paxtor Year Club 2021—Inland Empire CHAD WALL For information, see JOEY WALSH AGE: 24 BOI BATS & THROWS: L HIGH SCHOOL: Plyr FULL NAME: Josepl Year Club 2021—Angels (ACL)	RN: Jan. Right Lenbrier In Micha AVG E .280 ACH 2022 Ar RN: Oct Left mouth N h David W-L 1-0	. 6, 199 HS (AF el Wal G 23 ngels Pl . 5, 199 North F Walsh ERA 3.38	R) lace AB 75 ayers 97 in F HS (Ma) G 7	R 9 Section Plymona A) GS 0	H 21 nn. CG 0	2B 1 1 MA GF 5 3	1 SHO 0	\$V 2	RESID ACQU COLLE SIGNE IP 16.0	ES: Ply IRED: GE: Be GE: Be GE: Be IRED: H 13	Signe oston Drew R 7	HBP 1 th, Ned as a Colling Donner of the Colling Donner of the Colling Donner of the Colling Of	BB 14 IA non-cc (Ningue Lingue Lingu	IBB 0 Irafte (AA) Ez (AI	so 17 17 BB	SB (1) HT.: (e agen	t, July S GD 1 5-1 t, July SO 13	P SLG 1 .480 WT.: 15, 20	21 OE	BAA21
PAXTON WAI AGE: 23 BOI BATS & THROWS: FHIGH SCHOOL: Gre FULL NAME: Paxtor Year Club 2021—Inland Empire CHAD WALL For information, see JOEY WALSH AGE: 24 BOI BATS & THROWS: L HIGH SCHOOL: Plyr FULL NAME: Joseph Year Club	RN: Jan. Right eenbrier n Micha AVG e .280 ACH 2022 Ar RN: Oct eft mouth N h David W-L	HS (AF el Wal G 23 ngels Pl	R) lace AB 75 75 ayers 9 97 in F	R 9 Section Plymona A) GS	H 21	2B 1	1 SHO	4 SV	RESID ACQU COLLE	ES: Ply IRED: GE: W O ES: Ply IRED: GE: Be D BY:	Signed Si	HBP 1 th, Med as a Colling Donner	non-ce Uni BB 14 IA non-cege (Noningue HR 0 1	IBB 0	so 17	HT.: (e agen	t, July s GD 1 5-1 t, July	17, 20 P SLG 1 .486 WT.: 15, 20	21 OB	BP (C



KEVIN W	ATSON																			(<u>DF</u>
AGE: 22	BORN: N	1ay 25,	1999 i	n Bea	verton	, OR			RESID	ES: B	eave	rton,	OR			HT	: 6-1	L	WT.: 1	190	
BATS: Left	THROWS	: Right							ACQU	IRED	: Sigi	ned as	min	or lea	gue f	ree a	gent	, June	27, 20	021	
HIGH SCHOOL	L: Beaverto	n HS (0	OR)						COLLE	GE: -	-										
FULL NAME: I	Kevin Wats	on							SIGNE	D BY	od:	nnie R	eyno	lds (D	iamo	ndba	cks)				
Year Club	AVG	G	AB	R	Н	2B	3B	HR	RBI	SH	SF	HBP	ВВ	IBB	SO	SB	CS	GDP	SLG	OBP	E
2017 — D-backs	(AZL) .174	. 9	23	0	4	1	0	0	0	0	0	0	2	0	7	2	0	1	.217	.240	2
2018 — D-backs	(AZL) .244	47	156	23	38	7	3	2	25	1	1	4	23	1	53	7	3	1	.365	.353	4
Hillsbor	o .200	3	5	1	1	0	1	0	0	0	0	0	1	0	4	1	0	0	.600	.333	1
2019 - Missou	la .217	60	217	26	47	4	7	10	31	0	0	7	15	0	82	2	2	2	.438	.289	4
2020—					D	ID NO	T PLA	Y - No	Minor	Leag	ue Se	eason									
2021—Angels	(ACL) .348	24	46	12	16	2	1	0	10	0	2	2	20	0	11	6	0	0	.435	.543	1
Inland E	Empire .292	6	24	4	7	1	2	1	4	0	0	0	5	0	9	1	0	0	.625	.414	0
Tri-City	.267	5	15	0	4	0	1	0	0	0	0	0	4	0	6	0	1	0	.400	.421	0

ZACK WEISS RHP

70

For information, see 2022 Angels Players Section.

.241 154 486

66 117 15 15 13

AARON WHITEFIELD

MINOR TOTALS

0F

4 .414 .350 12

1 172

AGE: 25 BORN: Sept. 2, 1996 in Brisbane, QLD, Australia RESIDES: Alexandra Hills, QLD, Australia HT.: 6-4 WT.: 210 BATS & THROWS: Right ACQUIRED: Signed as minor league free agent, Nov. 11, 2021 HIGH SCHOOL: -COLLEGE: -FULL NAME: Aaron James Whitefield SIGNED BY: Howard Norsetter (Twins) AVG 2B **3B** HR RBI SH SF HBP BB IBB SB CS GDP SLG OBP 0 0 .167 .250 .298 7 51 30 57 0 47 .370 191 2 17 1 4 19 1 31 4 .366 117 413 108 18 6 7 31 9 8 .414 66 11 57 1 118

Year Club 2015-Twins (GCL) 2016-Twins (GCL) 5 2017-Cedar Rapids .262 2018-Fort Myers .272 .272 65 213 33 45 7 0 10 17 0 56 20 .211 Twins (GCL) .250 5 16 Δ 0 2 0 4 0 0 .313 .400 2019-Fort Myers .220 81 268 27 59 17 0 22 1 3 3 20 0 89 25 8 3 .328 .279 Pensacola .137 31 102 9 14 8 0 37 5 0 .176 .174 2020-MINNESOTA .000 3 0 0 .000 .000 1 1 2021 - Wichita 257 111 397 62 102 12 58 1 7 3 42 1 112 36 12 .353 .327 MAJOR TOTALS 0 0 0 .000 1 0 0 0 0 0 .000 .000 MINOR TOTALS .242 468 1618 230 392 25 175 20 139 3 467 151 45 26 .342 .306

KEAN WONG INF

For information, see 2022 Angels Players Section.

HECTOR YAN LHP

AGE: 22 BORN: Apr. 26, 1999 in La Romana, DR WT.: 180 RESIDES: La Romana, DR HT.: 5-11 BATS & THROWS: Left ACQUIRED: Signed as international free agent, Aug. 20, 2015 HIGH SCHOOL: -COLLEGE: -SIGNED BY: Domingo Garcia & Alfredo Ulloa (Angels) FULL NAME: Hector Manuel Yan

I OLL IVAIVIL. HECEO	I IVIAIIU	Ci iaii							210141		DOILI	iigo c	aicia	CK AII	icuo	Olloa	(Alige	13)		
Year Club	W-L	ERA	G	GS	CG	GF	SHO	SV	IP	Н	R	ER	HR	НВ	BB	IBB	SO	WP	BK	BAA
2016—Angels (DSL)	2-0	0.89	7	7	0	0	0	0	30.1	23	5	3	0	3	15	0	33	4	0	.217
2017—Angels (AZL)	0-1	4.96	10	5	0	1	0	1	16.1	10	10	9	0	5	11	0	21	2	1	.179
2018-Orem	0-4	4.55	10	10	0	0	0	0	29.2	29	17	15	3	5	20	0	29	0	2	.274
2019 - Burlington	4-5	3.39	26	20	0	2	0	1	109	74	45	41	5	15	52	0	148	6	3	.190
2020-LAA				E	ID N	OT PL	AY —	Parti	cipated a	t Ange	ls Alte	rnate	Traini	ng Sit	e					
2021—Tri-City	3-7	5.25	20	16	1	0	0	0	82.1	69	57	48	15	12	58	0	94	8	1	.225
MINOR TOTALS	9-17	3.90	73	58	1	3	0	2	267.2	205	134	116	23	40	156	0	325	20	7	.213

ANGELS.COM





KENYON YOVAN

MINOR LEAGUE

INF

EDWIN YON 0F BORN: July 24, 1998 in La Romana, DR RESIDES: La Romana, DR HT.: 6-5

BATS & THROWS: Right

ACQUIRED: From Cincinnati in AAA Rule 5 Draft, Dec. 12, 2019 HIGH SCHOOL: -COLLEGE: -FULL NAME: Edwin Alexander Yon SIGNED BY: Richard Jiminez (Reds) Year Club AVG ΑB 2B 3B HR RBI SH SF HBP BB IBB SO SB CS GDP SLG OBP G н 2015-Reds (DSL) 104 34 17 1 1 .240 .300 0 2016-Rojos (DSL) .239 180 19 0 0 51 43 6 3 28 4 24 62 4 .322 .341 5 1 1 4 1 2017-Reds (AZL) 24 85 2 13 1 .165 6 14 0 0 2 8 0 44 0 0 .235 .240 0 2018-Reds (AZL) 227 25 88 12 20 n 9 n n n 11 Λ 36 2 n 341 .313 Greeneville .263 18 57 8 15 11 0 1 5 0 21 .544 .333 1 2019 - Billings 287 35 129 23 37 1 10 n n n 11 Λ 61 442 .343

2020-DID NOT PLAY - No Minor League Season 2021-Inland Empire .240 200 38 48 8 4 14 44 0 1 3 20 2 104 0 3 .530 .317 MINOR TOTALS .234 241 843 123 197 33 11 25 121 1 3 10 94 3 370 10 14 .388 .317 13

AGE: 24 HT.: 6-2 BORN: Dec. 28, 1997 in Beaverton, OR RESIDES: Beaverton, OR WT.: 220 BATS & THROWS: Right ACQUIRED: Signed as minor league free agent, July 13, 2021

HIGH SCHOOL: Westview HS (OR) COLLEGE: University of Oregon SIGNED BY: Scott Richardson (Angels) FULL NAME: Kenyon Jacob Yovan

Year Club AVG G 2B 3B HR RBI SH SF HBP BB IBB SO SB CS GDP SLG OBP 2021-Tri-City 231 33 117 17 27 0 13 4 11 0 58 1 .410 .318

V.J. LOVERO PHOTO



too soon on January 12, 2004 after a four-year battle with cancer. Despite his circumstances, he remained optimistic about life, and continued to focus on his photography, family and friends. For years, we were privileged to view the beauty of baseball through the eyes of his lens. His photographs captured the essence, emotion, artistry and even humor of our great game.

His career included covering the two Anaheim sports franchises in addition to serving Sports Illustrated as one of its premier photographers. After joining SI in 1985, his work graced the cover of the magazine an amazing 39 times. V.J. also covered numerous World Series, Stanley Cup Finals, Super Bowls, championship fights and Olympic Games.

V.J. left something behind for all who knew him. His life reminds us there are countless moments in our lives to be treasured. We are fortunate that many of his professional "moments" were preserved with a photograph.



2021 YEAR IN REVIEW



FRONT ROW (L-R): Ali Modami, Mike Ashman, Ryan Garko, Paul Sorrento, John Mallee, Brian Butterfield, Matt Wise, Joe Maddon, Mike Gallego, Jeremy Reed, Bruce Hines, José Molina, Dom Chiti, Jason Brown, Manny Del Campo, Tim Buss

SECOND ROW (L-R): Brett Crane, Ippei Mizuhara, Aaron Wiedeman, Ryan Dundee, Guy Gallagher, Voichi Terada, Rick Smith, Shane Demmitt, Juan Lagares, José Quijada, Junior Guerra, Jack Mayfield, David Fletcher, Mike Trout, Justin Upton, Jared Walsh, Phil Gosselin, Oliver Ortega, Jimmy Herget, José Suarez, Lee Fiocchi, Becci Twombley, Angel Miranda, Adam Auer, Geoff Hostetter, Will Lenzner, Brian Reinker, Adam Nevala, Tom Taylor

THIRD ROW (L-R): Packy Naughton, Dylan Bundy, Kurt Suzuki, Max Stassi, José Iglesias, Kean Wong, Kyle Tyler, Jo Adell, Brandon Marsh

TOP ROW (L-R): Dexter Fowler, Patrick Sandoval, Andrew Wantz, Steve Cishek, Jaime Barria, Shohei Ohtani, Jake Petricka, Alex Cobb, Raisel Iglesias, Elvis Peguero, Sam Selman Mike Mayers

ANGELS OVERALL The 2021 Angels completed their 61st MLB campaign (56th in Anaheim) with an 77-85 (.475) mark, in fourth place in the A.L. West (-18.0)...Finished under .500 for a sixth consecutive season...First time with six consecutive losing seasons since 1971-77...Club was 19-26-9 in 54 series...Halos were 40-42 at home and 37-43 on road...Angels were 29-47 vs. A.L. West, 21-12 vs. A.L. Central, 16-17 vs. A.L. East and 11-9 against N.L. West foes...Club went on a season-long six-game win streak June 7-13.

WELCOME BACK FANS After no fans were in attendance at any Major League ballparks during the 2020 regular season, the Angels welcomed fans back to Angel Stadium in 2021...The season began with limited capacity, before returning to full capacity on June 17...Ultimately, The Big A hosted a total of 1,515,689 fans across the Angels 82 regular season home games.

MVP Shohei Ohtani was named the 2021 American League Most Valuable Player...Marked Angels sixth MVP award in franchise history, following Don Baylor (1979), Vladimir Guerrero (2004) and Mike Trout (2014, 2016 & 2019)... He is the second Japanese-born player to receive MVP honors in the Major Leagues, joining Ichiro Suzuki (2001)... Additionally, he is just the third starting pitcher to win A.L. MVP in the last 50 years, following Roger Clemens (1986) and Justin Verlander (2011)...Angels are the first team to win four MVP awards in an eight-year span since San Francisco won five straight with Jeff Kent (2000) and Barry Bonds (2001-04) and the first A.L. team since the Texas Rangers with Juan González (1996, 1998), Iván Rodríguez (1999) and Alex Rodriguez (2003).

STREAKING David Fletcher compiled the second-longest hit streak in Angels history after hitting safely in 26 consecutive games from June 13 - July 17...During the streak he batted .454 (49/108) with 13 doubles, two HR and 21 RBI and raised his batting average from .255 to .318...His 26 game streak is a career best (previous was 16 games in 2020) and is the longest in the Majors since Wilson Ramos (NYM) had a 26 game streak in 2019...In Angels history, only Garret Anderson (28 game hit streak in 1998) has hit safely in more consecutive games.

<u>NEAR NO-NO</u> On July 24 at Minnesota, **Patrick Sandoval** came within two outs of tossing the 12th no-hitter (10th individual no-hitter) in Angels history...The bid was broken up on a double by **Brent Rooker** with one out in the bottom of the 9th inning...Sandoval finished the game allowing one run on one hit with one walk and a career-high 13 strikeouts...Marked the first time an Angels no-hit bid was broken up in the 9th inning since John Lackey (8.1 innings) on July 29, 2008 at Boston.

<u>EIGHT IS ENOUGH</u> The Angels went 67-0 when leading after eight innings (only other unbeaten team was Cubs: 57-0)...LAA single season best record when leading after eight frames is 86-0 by the 2007 team; only other Halos team to go unbeaten after eight with 60+ wins was the 2001 team (65-0).

1-RUN WINS Angels finished 25-14 (.641) in 1-run games; the .641 winning percentage led the American League and ranked second in the Majors (San Francisco - .646)... Angels best record in 1-run games came in 1985, when the team went 30-13 (.698) in 1-run contests.

2021 REVIEW



SHOHEI OHTANI'S HISTORICAL SEASON

- American League Most Valuable Player
- Named MLB Player of the Year by Sporting News, Baseball America and Baseball Diaest
- Received Commissioner's Historic Achievement Award
- Associated Press Male Athlete of the Year
- Ranked in Top 10 in the American League in triples (8; 1st), extra-base hits (80; 2nd), slugging (.592; 2nd), OPS (.965; 2nd), home runs (46; 3rd), walks (96; 3rd), total bases (318; T4th), stolen bases (26; 5th), OBP (.372; 5th) and runs scored (103; 8th)
- Led Major Leagues with an 9.0 bWAR this season (next highest A.L. total belonged to Marcus Semien - 7.1)
- Second player in American League history with 45+ HR and 25+ SB in a season, joining Jose Canseco (1998)
- Only player in MLB history with 45+ HR, 25+ SB and 5+ triples in a season
- Had the fastest home to first average sprint time in the Majors (4.09 seconds)
- Sixth player in A.L. history with 45+ HR and 8+ triples in a season, joining Hall of Famers Babe Ruth, Lou Gehrig, Joe DiMaggio, Jimmie Foxx and Jim Rice.
- Led MLB with 25 home runs with a 110+ MPH exit velocity
- Established single-season HR record for a Japaneseborn player (previously 31 by Hideki Matsui in 2004)
- Opponents hit .087 (11/127) against his splitter; lowest batting average for any pitch in the Majors (min. 110 PA)
- Allowed two-or-fewer runs in 17 of 23 starts...Took seven no-decisions in starts with 5+ IP and two-orfewer runs allowed
- Led American League with a .818 winning percentage, ranked third with a .207 opponent batting average, was fifth with 10.77 strikeouts per nine innings and ranked 10th with a 28.9% swing and miss rate (min. 125 IP)
- First pitcher to make multiple pitching starts in a season while leading Majors in home runs since Babe Ruth (1919)
- First player in MLB history to record 10+ HR as a hitter and 100+ strikeouts as a pitcher in the same season and first with 20+ stolen bases and 10+ pitching appearances in the same season
- First MLB player to ever be selected to the All-Star Game as both a pitcher and position player
- Started the All-Star Game as both the A.L. starting pitcher and starting DH and earned the win for the A.L. after working a perfect 1st inning
- Competed in the Home Run Derby and totaled 28 home runs, including six 500+ ft. HR (most in the Statcast era)
- American League Player of the Month in June & July
- Selected to TIME Magazine 100 Most Influential People in the World

ANGELS AT A GLANCE

Final record 77-85
Home record40-42
Road record37-43
Day games22-24
Night games 55-61
Number of Days
In First place9
In Second place10
In Third place17
In Fourth place135
In Fifth place15

WHEN ANGELS...

THEN ANGLES
Scored First53-24
Opponent Scored First 24-61
Scored 3 or Fewer Runs12-59
Scored 4 or More Runs65-26
Allowed 3 or Fewer Runs51-12
Allowed 4 or More Runs26-73
Lead after 6 innings60-11
Trail after 6 innings 10-68
Tied after 6 innings7-6
Lead after 7 innings 59-6
Trail after 7 innings7-69
Tied after 7 innings 9-8
Lead after 8 innings 67-0
Trail after 8 innings3-78
Tied after 8 innings 5-5
Extra innings3-5
Comeback wins/losses32-34
Win/lose in final at-bat16-13
Walk-off wins/losses3-1
Vs. LHSP30-25
Vs. RHSP 47-60
Out-hit opponent58-18
Fewer hits than opponent 13-61
Opponent has equal hits 6-6
Collect 10-or-more hits 41-14
Allow 10-or-more hits 13-39
Hit a home run63-51
Allow a home run 42-65
Commit an error 26-37
No errors51-48
MONTULY DECODING

MONTHLY RECORDS

April	12-12 (DNP in '20)
May	12-18 (DNP in '20)
June	15-11 (DNP in '20)
July	13-11 (2-6 in '20)
Aug	14-15 (10-18 in '20)
Sept./Oct	11-18 (14-9 in '20)

2021 SERIES RECORD





ERA BAA

WHIP

RR

SO

PITCHING COMPARISON

523

WITH A.L. RANKING 2020 2021 4.69 (12th) 5.09 (13th) .245 (9th) .251 (9th) 1.32 (9th) 1.38 (13th) ERA - SP 5.52 (14th) 4.78 (10th) ERA - RP 4.63 (10th) 4.59 (14th) 199 (8th) 592 (1st)

(T7th)

OFFENSIVE COMPARISON

WITH A.L. RANKING					
	2020		2021		
RUNS	294	(4th)	723	(8th)	
AVG	.248	(5th)	.245	(6th)	
HR	85	(5th)	190	(T11th)	
SLG	.430	(5th)	.407	(9th)	
OBP	.332	(2nd)	.310	(9th)	
XBH	190	(5th)	478	(8th)	
OPS	.762	(5th)	.717	(9th)	

TEAM BATTING Angels batted .245 (6th in A.L.) with 723 runs (8th). 1331 hits (7th), 190 home runs (T11th), 478 extra-base hits (8th), 691 RBI (7th) and 79 stolen bases (8th)...Ranked 9th in OBP (.310), slugging (.407) and OPS (.717)...Club's .253 home average was 6th in A.L. while .237 road clip ranked 12th...Halo batters struck out fifth-fewest in A.L. (690) and walked 21 times (14th)...Club batted .260 (322/1240) with RISP to rank 6th in A.L.

1453

(7th)

PITCHING RANKS Halos pitching staff ranked 12th in A.L. in ERA (4.69). 14th in shutouts (4), 7th in strikeouts (1453), 1st in walks surrendered (592), 10th in fewest hits allowed (1373), 5th in fewest home runs allowed (188), 7th in innings pitched (1421.2),3rd in relief innings (645.1), T8th in saves (39) and ninth in batting average against (.251).

TEAM FIELDING Angels fielded .985 as a team, which ranked 10th in the A.L....88 errors were 6th most in the A.L....LAA turned 131 double plays (eighth most in A.L.)...Catchers had 17.5% caught stealing pct. (18/103).

RELIEVER OF THE MONTH Raisel Iglesias was recognized as American League Reliever of the Month for July after going 3-1 with seven saves and a 1.93 ERA (14 IP - 3 ER) and 19 strikeouts...It marked his first time receiving the honors in his career.

HELLO, MY NAME IS... The Angels used a franchise record 64 different players in 2021 (previous record was 60 players used by the 2018 team)... Additionally, Angels used 40 different pitchers this year, which is also a club record (previous was 35 pitchers in 2018).

LET THE KIDS PLAY A total of 15 players made their Major League debuts with the Angels during the 2021 season, including top prospects Brandon Marsh and Reid Detmers.

RAISEL-MANIA Raisel Iglesias compiled 34 saves, which ranked second in the American League...His 103 strikeouts ranked third among all A.L. relievers and were fifth-most by a reliever in any season in Angels history...Ranked second in Majors with eight saves of 4+ outs in 2021.

2021 OFFENSIVE LEADERS

AVG	.277	Walsh
RUNS	103	Ohtani
HITS	164	Fletcher
XBH	80	Ohtani
HR	46	Ohtani
RBI	100	Ohtani
OBP	.372	Ohtani
SLG	.209	Ohtani
OPS	.965	Ohtani

2021 PITCHING LEADERS

WINS	9	Ohtani
GAMES	74	Cishek
ERA - SP	3.18	Ohtani
ERA - RP	2.57	Iglesias
BAA - SP	.207	Ohtani
BAA - RP	.207	Iglesias
INNINGS	130.1	Ohtani
STRIKEOUTS	145	Ohtani
WHIP	0.93	Iglesias
SAVES	34	Iglesias

TROUT ON THE IL On May 18, the Angels placed Mike Trout on the injured list with a right calf strain and he would remain on the IL for the remainder of the season...At the time of his IL placement, he led the Majors in OBP (.466) and OPS (1.090) and ranked fourth in the Majors (led A.L.) in slugging percentage (.624)...He reached base safely in 33 of his 36 games played and reached at least twice in 23 of 36 games.

THANK YOU ALBERT After joining the Angels on Dec. 10, 2011 as a free agent, Albert Pujols was designated for assignment on May 6...Some of his most historic moments came during his decade with the Halos...The future Hall of Famer connected for both his 500th and 600th career home runs donning an Angels uniform, becoming just the ninth member of the 600-home run Club...On May 4th, 2018, he reached the prestigious 3,000-hit plateau and joined Hank Aaron as the only players ever to amass 3,000 hits, 600 home runs and 600 doubles...In 1,181 career games with the Angels, Pujols tallied 1,180 hits, 214 doubles, 222 home runs and 783 RBI...He leaves the franchise tied for fourth in home runs, fifth in RBI, and ninth in hits.

2021 REVIEW



LETS PLAY TWO The Angels hosted a pair of doubleheaders in a season for the first time since hosting three doubleheaders in 1983 at Anaheim Stadium...The Angels and Twins played a twinbill on May 20 to make up postponements from April 17-18 (Twins contact tracing)...A Aug. 10 doubleheader vs. Toronto featured a makeup contest from an April 11 rainout in Dunedin (Blue Jays were the "home team" in Game 1)...Both doubleheaders consisted of a pair of seven-inning games...Although Angels served as the "road team" and batted first in Game 1 on Aug. 10 at The Big A. stats/records from that contest officially count towards "home" totals...According to the Official Baseball Rules, the "home" team is considered based on the venue in which the game is being played...As a result, Angels played 82 home games and 80 road games in 2021.

MOTOWN MAGIC On Aug. 19 in Detroit, the Angels matched a franchise record after overcoming an eight-run deficit to win...Halos trailed the Tigers 10-2 entering the 6th inning, before scoring 11 unanswered runs for a 13-10 victory...The eight-run comeback equaled the club record from Aug. 29, 1986, also vs. Detroit (trailed 11-3 in 7th inning and ultimately won 13-12 with eight runs in bottom of 9th inning).

LITTLE LEAGUE CLASSIC On Aug. 22, the Angels faced the Cleveland Indians in Williamsport, PA in the 2021 Little League Classic Game...The game took place at Historic Bowman Field with the crowd exclusively consisting of players and families from the 2021 Little League World Series...Earlier that day, the Angels visited the Little League World Series complex.

ALL-STARS Shohei Ohtani and Jared Walsh were each selected to their first All-Star teams...Ohtani became the first player in Major League history to be selected as an All-Star as both a pitcher and a position player and ultimately made the start for the American League on the mound and was the lead-off hitter in the A.L. lineup... Walsh made a bases loaded sliding catch in left field to end the 8th inning and preserve the lead for the American League; it marked his first time playing left field at the Major League level...Ohtani ultimately earned the winning decision in the A.L.'s 5-2 victory at Coors Field in Colorado.

NICK ADENHART AWARD The Nick Adenhart Award, annually voted on by Angels players, goes to the top pitching performer for the season...2021 recipient was Shohei Ohtani...In 13 pitching starts, he went 9-2 with a 3.18 ERA (130.1 IP - 46 ER) and 156 strikeouts in 23 starts, while holding opponents to a .207 average (98/473).

TEAM MVP For the first time in his career, Shohei Ohtani was selected by his teammates as the Angels Most Valuable Player...The Angels MVP is awarded by vote of the players to the Angel who most truly exemplifies the qualities of inspirational leadership, sportsmanship and professional ability...Ohtani's selection snapped Mike Trout's streak of nine consecutive seasons receiving team MVP honors...First pitcher to receive the award since Bartolo Colon in 2005.

ROBERTO CLEMENTE AWARD For the second consecutive season, Mike Trout was named the Angels nominee for the Roberto Clemente Award which is given to a player who exemplifies "the game of baseball, sportsmanship, community involvement, and the individual's contribution to his team."...Trout and his wife Jessica work with the American Foundation for Suicide Prevention as benefactors for the organization to raise awareness after losing Jessica's brother Aaron Cox three years ago...The couple also works with Tiny Turnip, an apparel company to lead an initiative called "Your Game Isn't Over Yet;." The design consists of a baseball and glove in the shape of the semicolon ";"as it is the symbol for suicide prevention...Trout has also participated in countless Make-A-Wish visits to Angel Stadium, making s a special effort to ensure each child has a unique and unforgettable experience...He has been a regular participant in the Angels Baseball Foundation's visits to children's hospitals and has recorded many video messages to encourage children around the country who are fighting their own battle with illnesses and setbacks.

DIAMOND ANNIVERSARY The Angels celebrated their 60th Anniversary Season throughout the 2021 campaign...The 60th Anniversary logo included a diamond jewel at the base, signifying the Diamond Anniversary...The number "60" in club numbering is featured prominently beneath a red halo...The ribbon below represents the club's expansion in 1961 through the 2021 season...The "A" logo and use of the color red emphasize the current brand imagery...The Diamond Anniversary was recognized on-field with a 60th Anniversary patch affixed to the left side of Angels hats, baseballs featuring the special logo, and commemorative base jewels.



ANGELS.COM

TEAM BATTING

Runs, Game, Angels 14 - Twice; 8/24 @ BAL & 9/25 vs. SEA Runs, Game, Opponents 16 - 4/24 @ HOU Runs, Inning, Angels 8 - 9/25 vs. SEA (3rd) Runs, Inning, Opponents 8 - Twice; 5/8 vs. LAD (4th) & 9/8 @ SD (2nd Hits, Game, Angels 19 - 8/24 @ BAL Hits, Game, Opponents 18 - 4/24 @ HOU	i)
Runs, Inning, Angels .8 - 9/25 vs. SEA (3rd) Runs, Inning, Opponents .8 - Twice; 5/8 vs. LAD (4th) & 9/8 @ SD (2nd Hits, Game, Angels .19 - 8/24 @ BAL	1)
Runs, Inning, Opponents 8 - Twice; 5/8 vs. LAD (4th) & 9/8 @ SD (2nd Hits, Game, Angels 19 - 8/24 @ BAL	d)
Hits, Game, Angels	1)
Hits Game Onnonents 18 - 1/21 @ HOLL	
Hits, Inning, Angels	
Hits, Inning, Opponents	
Extra-Base Hits, Game, Angels	
Extra-Base Hits, Game, Opponents	
Home Runs, Game, Angels5 - 6/8 vs. KC	
Home Runs, Game, Opponents	
Home Runs, Inning, Angels	
Home Runs, Inning, Opponents	
Singles, Game, Angels	
Singles, Game, Opponents	
Doubles, Game, Angels	
Doubles, Game, Opponents	
Triples, Game, Angels	
Triples, Game, Opponents	
Total Bases, Game, Angels	
Total Bases, Game, Opponents	
Left on Base, Angels	
Left on Base, Opponents	
Stolen Bases, Game, Angels	
Stolen Bases, Game, Opponents	
Stolen Bases, Inning, Angels	
Stolen Bases, Inning, Opponents	
Caught Stealing, Game, Angels	
Caught Stealing, Game, Opponents	
Sacrifice Hits, Game, Angels	
Sacrifice Hits, Game, Opponents	
Sacrifice Flies, Game, Angels	
Sacrifice Flies, Game, Opponents	
Pinch-Hits, Game, Angels	
Pinch-Hitters Used, Game, Angels	

TEAM FIFI DING

Double Plays, Game, Angels5	-	8/31 vs. NYY
Double Plays, Game, Opponents3	-	Seven times; last, 6/20 vs. DET
Errors, Game, Angels4	-	5/4 vs. TB
Errors, Inning, Angels	-	Eight times; last, 8/27 vs. SD (5th)
Errors, Game, Individual3	-	J. Iglesias, 4/10 @ TOR (Dunedin)

TEAM PITCHING

Strikeouts, Game, Angels	-	6/23 vs. SF
Strikeouts, Game, Opponents	-	9/1 vs. NYY
Base on Balls, Game, Angels	-	9/17 vs. OAK
Base on Balls, Game, Opponents9	-	8/17 @ DET
Hit Batters, Game, Angels	-	6/14 @ OAK
Fewest Hits Allowed, 9 innings, Angels2	-	7/24 @ MIN
Fewest Hits Allowed, 9 innings, Opponents	-	5/27 @ OAK
Fewest Hits Allowed, Extra Innings, Angels	-	Twice; last, 9/19 vs. OAK (10 inn.
Fewest Hits Allowed, Extra Innings, Opponents	-	9/19 vs. OAK (10 inn.)
Ditchers Used Game Angels 0	_	9/22 vs HOLL

2021 REVIEW



-	NIE	***	ы		т.	ΛПП	TVI.	٦
	MI	I BY A		ΙАΙ	ĸ		IN .	4

INDIVIDUAL	/AU II	iii u
At-Bats, Game	-	Eight times; last, J. Mayfield, 9/22 vs. HOU
Runs, Game 4	-	B. Marsh; 9/25 vs. SEA
Hits, Game4	-	Several; last, J. Walsh, 9/25 vs. SEA
Hits, Inning	-	P. Gosselin, 9/25 vs. SEA
Doubles, Game	-	D. Fletcher, 7/17 vs. SEA
Triples, Game	-	Twice; last, S. Ohtani, 9/25 vs. SEA
Home Runs, Game	-	Eight times; last, J. Adell, 9/5 vs. TEX
RBI, Game	-	Five times; last, B. Marsh, 8/25 @ BAL
Extra-Base Hits, Game	-	Twice; last, D. Fletcher, 7/17 vs. SEA
Total Bases, Game10	-	J. Walsh, 5/1 @ SEA
Base on Balls, Game	-	Three times; last, S. Ohtani, 9/24 vs. SEA
Strikeouts, Game4	-	Eight times; last, P. Gosselin, 9/1 vs. NYY
Stolen Bases, Game 2	-	J. Mayfield, 10/3 @ SEA
Caught Stealing, Game1	-	Several; last, S. Ohtani, 9/22 vs. HOU
Longest Hitting Streak	-	D. Fletcher, 6/13 - 7/17
Grand Slams	-	J. Upton, 4/16 vs. MIN; T. Ward, 6/17 vs. DET;
		J. Walsh,6/30 @ NYY; J. Adell, 8/17 @ DET;
		J. Mayfield, 8/30 vs. NYY
Walk-Off HR 1	-	J. Walsh, 4/4 vs. CWS
Pinch-Hit HR None	_	_

INDIVIDUAL PITCHING

Strikeouts, Game (Starter)	-	P. Sandoval, 7/24 @ MIN
Strikeouts, Game (Reliever) 6	-	J. Quintana, 7/29 vs. OAK
Base on Balls, Game 6	-	Three times; last, P. Sandoval, 7/30 vs. OAK
Base on Balls, Inning4	-	S. Ohtani, 6/30 @ NYY (1st)
Earned Runs Allowed, Game	-	Six times; last, S. Ohtani, 6/30 @ NYY
Earned Runs Allowed, Inning7	-	S. Ohtani, 6/30 @ NYY (1st)
Hits Allowed, Game	-	Twice; last, J. Barria, 9/20 vs. HOU
Hits Allowed, Inning 6	-	A. Cobb, 6/12 @ ARI (3rd)
Home Runs Allowed, Game	-	Five times; last, S. Ohtani, 8/25 @ BAL
Home Runs Allowed, Inning2	-	Several; last, P. Naughton, 9/21 vs. HOU (2nd)
Hit Batters, Game	-	Four times; last, P. Sandoval, 7/24 @ MIN
Fewest Hits Allowed, Complete Game 5	-	J. Suarez, 9/4 vs. TEX
Innings Pitched, Starter	-	J. Suarez, 9/4 vs. TEX
Innings Pitched, Reliever	-	J. Diaz, 9/25 vs. SEA
Fewest Innings Pitched, Starter	-	S. Ohtani, 6/30 @ NYY
Longest Winning Streak	-	S. Ohtani, 6/4 - 9/3
Longest Losing Streak6	-	D. Bundy, 4/13 - 5/31
Consecutive Scoreless Innings, Starter 13.0	-	A. Cobb, 5/20 - 6/5 & S. Ohtani, 4/26 - 5/11
Consecutive Scoreless Innings, Reliever	-	S. Cishek, 5/10 - 6/5

TEAM MISCELLANEOUS

Longest Winning Streak	-	6/7 - 6/13
Longest Home Winning Streak 6		6/7 - 6/19
Longest Road Winning Streak 4	-	Twice; last, 8/3 - 8/6
Longest Losing Streak6		9/17 - 9/22
Longest Home Losing Streak		9/5 - 9/22
Longest Road Losing Streak		Twice; last, 6/14 - 6/26
Most Games over .500		Twice; last, 4/12 (7-3)
Longest Game, Innings	-	6/23 vs. SF
Longest Game, Time, Nine Innings 4:03	-	5/8 vs. LAD
Longest Game, Time, Extra Innings 4:51	-	6/23 vs. SF
Shortest Game, Time 1:55	-	5/20 (Game 1) vs. MIN (7 innings)
Shortest Game, Time, Nine Innings 2:21	-	9/4 vs. TEX
Largest Margin, Victory	-	9/25 vs. SEA
Largest Margin, Loss	-	Twice; last, 4/24 @ HOU
Largest Crowd, Angel Stadium	-	7/16 vs. SEA
Smallest Crowd, Angel Stadium	-	8/10 (Game 1) vs. TOR
Largest Crowd, Road 50,822	-	8/6 @ LAD
Smallest Crowd, Road	-	4/10 @ TOR (Dunedin)
Largest Deficit Overcome To Win 8	-	8/19 @ DET (trailed 2-10 in 6th, won 13-10)
Most Players Used, Game	-	9/22 vs. HOU





RECORD BY STARTING POSITION

- C: Stassi (36-44); Suzuki (33-30); Butera (6-6); Bemboom (2-5) 1B: Walsh (60-59); Gosselin (10-11); Pujols (6-14); Thaiss (1-1)
- 2B: Fletcher (65-75); Rojas (4-6); Wong (3-2); Gosselin (2-2); Rengifo (3-0)
- 3B: Mayfield (25-33); Rendon (32-25); Gosselin (10-14); Rojas (5-6); Rengifo (3-6); Wong (2-1)
- SS: J. Iglesias (53-58); Rengifo (10-15); Fletcher (9-7); Mayfield (5-5)
- LF: Upton (46-40); Gosselin (19-17); Adell (7-10); Ward (0-8); Lagares (1-6); Jay (0-3); Wong (2-0), Schebler (1-1); Rojas (1-0)
- CF: Marsh (24-39); Lagares (31-20); Trout (17-19); Ward (4-5); Schebler (1-2)
- RF: Ward (25-17); Lagares (12-13); Rojas (5-15); Eaton (6-13); Adell (11-7); Walsh (5-12); Rengifo (3-6); Fowler (5-1); Schebler (2-1); Wong (3-0)
- DH: Ohtani (56-70); Gosselin (1-2); Pujols (2-0); Upton (0-1); Rendon (1-0)

RECORD BY STARTING BATTING ORDER

- Fletcher (44-43); Upton (16-9); Ohtani (9-14); Marsh (4-10); J. Iglesias (1-3); Ward (1-2); Rojas (1-1); 1st: Gosselin (1-1); Rengifo (0-2);
- 2nd· Ohtani (57-60); Fletcher (7-15); Gosselin (6-1); Walsh (4-1); Rengifo (1-2); Rendon (1-0); Trout (1-0); Marsh (0-1); Ward (0-1); J. Iglesias (0-1); Mayfield (0-1); Eaton (0-1); Wong (0-1)
- 3rd· Gosselin (17-20); Trout (16-19); Rendon (17-13); Walsh (10-14); Upton (7-6); Ohtani (2-4); Stassi (3-3); Ward (3-2); J. Iglesias (0-3); Mayfield (1-1); Adell (1-0)
- 4th· Walsh (29-37); Rendon (14-11); Gosselin (7-13); Upton (7-7); Stassi (4-7); J. Iglesias (5-2); Mayfield (3-2); Lagares (4-1); Suzuki (3-0); Adell (1-1); Pujols (0-2); Ward (0-1); Eaton (0-1)
- 5th: Walsh (17-15); J. Iglesias (13-12); Upton (9-10); Stassi (8-11); Gosselin (7-3); Adell (7-3); Mayfield (4-5); Marsh (2-4); Ward (1-5); Lagares (2-3); Suzuki (2-3); Pujols (1-4); Rengifo (1-3); Rendon (1-1); Rojas (1-1); Eaton (0-1); Fletcher (1-0); Thaiss (0-1)
- J. Iglesias (10-13); Rojas (8-12); Marsh (10-9); Ward (9-7); Upton (7-8); Suzuki (7-4); Stassi (4-7); 6th Adell (5-5); Walsh (5-4); Walsh (5-4); Pujols (4-3); Rengifo (2-2); Schebler (2-2); Gosselin (1-3); Mayfield (1-3); Lagares (1-2); Wong (1-1)
- 7th: J. Iglesias (20-18); Ward (11-10); Lagares (12-8); Marsh (5-14); Stassi (9-7); Suzuki (8-6); Rojas (1-7); Pujols (3-5); Adell (3-1); Eaton (1-3); Gosselin (0-2); Mayfield (1-1); Rengifo (1-1); Wong (2-0); Upton (0-1); Bemboom (0-1)
- 8th: Lagares (13-15); Suzuki (9-12); Rengifo (8-11); Stassi (4-7); Eaton (5-5); Mayfield (4-5); Rojas (4-4); J. Iglesias (3-5); Adell (1-5); Wong (5-0); Ward (4-1); Gosselin (3-2); Butera (2-3); Marsh (3-1); Schebler (2-2); Bemboom (1-2); Jay (0-2); Sandoval (2-0); Thaiss (1-0); Naughton (1-0); Heaney (1-0); Cobb (1-0): Detmers (0-1); Barria (0-1); Bundy (0-1)
- 9th: Fletcher (22-24); Mayfield (16-20); Lagares (12-10); Rengifo (6-6); Rengifo (4-5); Suzuki (4-3); Fowler (5-1); Stassi (4-2); Wong (2-1); Bemboom (1-2); J. Iglesias (1-1); Eaton (0-2); Rojas (0-2); Adell (0-2); Ward (0-1); Gosselin (0-1); Jay (0-1); Mayers (0-1)

2021 INHIDED LICT

	2021 II	AJUKEN FIQ I	
PLAYER	INJURY	DATES ON INJURED LIST	GAMES MISSED
Luke Bard	Right hip inflammation	March 29 - End of season	162
Franklin Barreto	Right elbow strain	March 31 - End of season	162
Félix Peña	Right hamstring strain	March 31 - May 6	29
Dexter Fowler	Left knee sprain	April 10 - End of Season	154
Anthony Rendon	Left groin strain	April 12 (retro to April 11) - April 26	11
	Left knee contusion	May 5 (retro to May 4) - May 14	9
	Left hamstring strain	July 6 (retro to July 5) - End of season	79
Max Stassi	Left thumb sprain	April 13 - April 28	12
	Concussion	May 6 (retro to May 5) - June 1	26
Juan Lagares	Left calf strain	April 13 - April 30	13
Tony Watson	Left calf strain	May 2 (retro to April 29) - May 9	9
Chris Rodriguez	Right shoulder inflammation	May 6 - June 3	26
Alex Cobb	Right middle finger blister	May 8 (retro to May 5) - May 20	14
	Right wrist inflammation	July 30 (retro to July 27) - Sept. 16	25
Junior Guerra	Right groin strain	May 11 - May 22	11
	Left hamstring strain	Sept. 17 - Oct. 3	15
Mike Trout	Right calf strain	May 18 - End of season	122
José Iglesias	Left hamstring strain	May 28 (retro to May 26) - June 5	9
José Quintana	Left shoulder inflammation	May 31 - June 21	19
Justin Upton	Right low back strain	June 25 (retro to June 23) - July 22	21
	Right lumbar strain	Sept. 5 - End of season	27
Jared Walsh	Right intercostal strain	July 28 (retro to July 27) - Aug. 11	15
Patrick Sandoval	Left lumbar spine stress reaction	Aug. 18 (retro to Aug. 15) - End of season	
Jose Marte	_	Aug. 22 - Sept. 17	21
Dylan Bundy	Right shoulder strain	Aug. 25 - End of season	35
Reid Detmers	_	Aug. 25 - Sept. 23	25
Austin Warren	- .	Aug. 25 - Sept. 20	22
Jo Adell	Left abdominal strain	Sept. 15 (retro to Sept. 12) - End of seaso	
Kyle Tyler	Right toe sprain	Sept. 24 (retro to Sept. 22) - End of seaso	
Jaime Barria	Right shoulder impingement	Sept. 26 - End of season	7
Taylor Ward	Right adductor strain	Oct. 3 - End of season	1

2021 REVIEW



2021 ANG	2021 ANGELS BATTING																	
PLAYER	AVG	G	AB	R	н	TB	2B	3B	HR	RBI	SH	SF	HP	BB	SO	SB	CS	OPS
Adell, J.	.246	35	130	17	32	53	5	2	4	26	1	0	1	8	32	2	1	.703
Bemboom, A		8	27	2	6	6	0	0	0	2	0	0	0	1	10	0	0	.472
Butera, D.	.094	12	32	1	3	. 4	1	0	0	5	3	1	0	0	16	0	0	.216
Eaton, A.	.200	25	65	5	13	18	2	0	1	2	0	1	1	2	16	1	0	.509
Fletcher, D.	.262	157	626	74	164	203	27	3	2	47	6	1	1	31	60	15	3	.622
Fowler, D.	.250	7	20	3	_5	5	0	0	0	.1	0	0	0	_1	_6	1	0	.536
Gosselin, P.	.261	104	345	40	90	125	14	0	7	47	0	1	3	24	81	4	2	.676
Iglesias, J.	.259	114	424	57	110	159	23	1	8	41	0	1	4	18	66	5	2	.670
Jay, J.	.357	5	14	2	5	5	0	0	0	1	0	0	0	0	2	0	0	.714
Lagares, J.	.236	112	309	39	73	115	20	2	6	38	4	1	1	12	76	1	2	.638
Marsh, B.	.254	70 75	236	27 28	60 52	84 96	12 14	3	2 10	19 36	1	1	2	20 16	91 58	6 5	1	.672
Mayfield, J.			232	103													0	.696
Ohtani, S.	.257 .198	155 24	537 86	103	138 17	318 32	26 0	8	46 5	100 12	0	2	4	96 3	189 13	26 1	10 0	.965 .622
Pujols, A. Rendon, A.	.240	58	217	24	52	83	13	0	5 6	34	0	2	1	29	41	0	0	.712
	.201	54	174	22	35	54	13	0	6	18	3	2	2	9	38	1	0	.556
Rengifo, L. Rojas, J.	.201	61	168	26	35	67	14	0	6	15	0	0	1	15	50	2	1	.676
Schebler, S.	.147	14	34	3	5	8	3	0	0	13	Ö	0	0	0	17	0	0	.382
Stassi. M.	.241	87	282	45	68	120	11	1	13	35	ő	1	8	28	101	0	0	.752
Suzuki, K.	.224	72	219	17	49	75	8	ō	6	16	2	3	11	12	44	0	Ô	.636
Thaiss, M.	.143	3	7	1	1	1	Ö	ő	ő	0	ō	Ő	0	1	1	ŏ	ő	.393
Trout, M.	.333	36	117	23	39	73	8	1	8	18	Ö	Ö	2	27	41	2	Ô	1.090
Upton, J.	.211	89	318	47	67	130	12	ō	17	41	ŏ	3	1	39	107	4	1	.705
Walsh, J.	.277	144	530	70	147	270	34	1	29	98	Õ	3	4	48	152	2	1	.850
Ward. T.	.250	65	208	33	52	91	15	ō	-8	33	2	1	6	20	55	1	ī	.769
Wong, K.	.167	32	60	3	10	14	2	1	Õ	6	4	ō	Õ	-2	17	ō	1	.427
PITCHERS*	.167	10	18	2	3	3	ō	ō	Ŏ	Õ	Ó	Õ	ō	2	12	Õ	ō	.417
TOTALS	.245	162	5437	723	1331	2212	265	23	190	691	30	25	59	464	1394	79	26	.717
OPP.	.251	162	5475	804	1373	2246	283	13	188	754	13	38	76	592	1453	85	18	.740
* - Pitche	rs total	s exclud	le PA by S	Shohei	Ohtani .	& Antho	пу Вет	boom	as pit	chers								

2021 ANGELS PITCHING

																					OPP
PITCHER	W	L	ERA	G	GS	CG	GF S	OH	SV	IP		R	ER	HR		BB	IBB		WP	BK	AVG
Barria, J.	2	4	4.61	13	11	0	0	0	0	56.2		29	29	8	2	19	0		0	0	.307
Bemboom, A.	0		18.00	_1	0	0	1	0	0	1.0		_2	_2	1	0	0	0		0	0	.429
Bundy, D.	2	9	6.06	23	19	0	1	0	0	90.2		64	61	20	6	34	0	84	1	0	.253
Canning, G.	5	4	5.60	14	13	0	0	0	0	62.2		41	39	14	1	28	0	62	3	0	.264
Cishek, S.	0	2	3.42	74	0	0	9	0	0	68.1	61	32	26	2	6	41	5	64	4	2	.238
Claudio, A.	1	2	5.51	41	0	0	11	0	1	32.2		22	20	6	0	15	1		1	0	.278
Cobb, A.	8	3	3.76	18	18	0	0	0	0	93.1		46	39	5	3	33	0	98	4	0	.240
Criswell, C.	0		20.25	1	1	0	0	0	0	1.1	_6	. 3	. 3	0	0	0	0		0	0	.600
Detmers, R.	1	3	7.40	5	5	0	0	0	0	20.2		17	17	5	2	11	1	19	1	0	.295
Diaz, J.	1	0	4.15	3	2	0	1	0	0	13.0		6	6	1	1	7	0	9	0	0	.220
Eaton, A.	0	0	0.00	.1	0	0	1	0	0	1.0		0	0	0	0	0	0	0	0	0	.400
Guerra, J.	5	2	6.06	41	1	0	14	0	0	65.1		45	44	6	3	46	1	61	9	2	.262
Heaney, A.	6	7	5.27	18	18	0	0	0	0	94.0		56	55	16	3	31	0	113	3	0	.252
Herget, J.	2	2	4.30	14	0	0	2	0	0	14.2		. 7	7	0	2	4	1	18	0	1	.283
Hoyt, J.	0	0	6.75	9	0	0	3	0	0	8.0		10	6	0	2	.7	0	11	0	0	.324
Iglesias, R.	7	5	2.57	65	0	0	59	0	34	70.0		25	20	11	1	12	0	103	2	1	.207
Junk, J.	0	1	3.86	4	4	0	0	0	0	16.1		11	7	5	0	2	0	10	0	0	.294
Marte, J.	ō	1	9.00	4	0	0	2	0	0	4.0		5	4	1	0	3	0	5	0	0	.267
Mayers, M.	5	5	3.84	72	2	0	9	0	2	75.0		32	32	11	3	26	0	90	0	0	.250
Naughton, P.	0	4	6.35	7	5	0	0	0	0	22.2		18	16	3	1	14	1	12	0	0	.290
Ohtani, S.	9	2	3.18 4.82	23 8	23	0	0	0	0	130.1 9.1	98 12	48 5	46 5	15 1	10 1	44 2	2	156 4	10	2 1	.207 .333
Ortega, O.	0		27.00	3	0	0	0	0	0	2.1		5 7	7	0	1	3	0	0	0	0	.538
Peguero, E.	0		37.80		0	0	0	0	0	1.2		7	7	0	0	4	0	2	1	0	.583
Peña, F. Petricka, J.	0		15.00	2 7	0	0	1	0	0	6.0		10	10	1	1	7	1	8	1	0	.261
Quijada, J.	0	2	4.56	26	0	0	2	0	0	25.2	20	14	13	2	1	15	1	38	1	1	.213
Quintana, J.	0	3	6.75	24	10	0	5	0	0	53.1	66	45	40	9	1	29	0	73	5	ō	.213
Ramirez, N.	ő	0	5.40	2	0	ő	1	ő	ő	3.1	5	2	2	1	ō	1	0	0	0	0	.357
Ramos, A.	ő	ő	0.00	4	ő	ő	3	ő	ő	4.2	0	ō	ō	ō	ő	2	ő	3	ŏ	ő	.000
Rodriguez, C.	2	1	3.64	15	2	0	1	Ô	Ô	29.2	28	14	12	ő	4	15	Ö	29	1	0	.243
Rowen, B.	ō	ō	5.56	8	ō	ő	5	ŏ	ŏ	11.1	12	8	7	3	2	2	ő	8	ō	ŏ	.273
Sandoval, P.	3	6	3.62	17	14	ŏ	2	ő	1	87.0		38	35	11	4	36	ő	94	3	õ	.215
Selman, S.	ő	1	6.35	18	0	Ö	7	ő	ō	17.0	16	13	12	1	4	8	1	11	ő	Õ	.258
Slegers, A.	2	2	6.97	29	ŏ	ŏ	5	ŏ	ŏ	31.0		24	24	6	i	15	ō	25	1	ŏ	.326
Strickland, H.	ō	ō	9.95	-9	Õ	ŏ	2	õ	Õ	6.1	11	-9	7	3	ō	4	ŏ	4	ō	ŏ	.379
Suarez, J.	8	8	3.75	23	14	1	2	ŏ	Õ	98.1	85	45	41	11	4	36	1	85	4	1	.230
Tyler, K.	ő	ő	2.92	5	0	ō	3	ŏ	ŏ	12.1	8	4	4	1	2	6	ō	6	ö	ō	.190
Wantz, A.	1	Õ	4.94	21	Õ	Õ	3	Õ	Õ	27.1	23	17	15	5	3	11	1	38	1	Õ	.219
Warren, A.	3	Õ	1.77	16	Õ	Õ	1	ō	1	20.1	16	5	4	ō	1	-5	0	20	ō	ō	.205
Watson, T.	3	3	4.64	36	Õ	Õ	4	Õ	ō	33.0	25	18	17	3	ō	14	1	25	ō	Õ	.207
TOTALS	77	85	4.69	162	162	1	161	4	39	1421.2	1373	804	741	188	76	592	18	1453	56	11	.251
OPP.	85	77	4.18	162	162	2	160	13	36	1426.0	1331	723	663	190	59	464	35	1394	63	5	.245

ANGELS.COM

		HOM			AW			TOTAL		
		W	L	PCT.	W	L	PCT.	W	L	PCT.
Sea		40	42	.488	37	77	.325	77	85	.475
	Games	9	12	.429	14	14	.500	22	25	.468
_	ht Games	31	30	.508	24	30	.444	55	60	.478
	LH Starters	17	10	.630	13	15	.464	30	25	.545
VS. I	RH Starters	23	32	.418	24	28	.462	47	60	.439
One	e-Run Games	14	7	.667	11	7	.611	25	14	.641
Two	-Run Games	5	6	.455	7	7	.500	12	13	.480
	a Innings	0	4	.000	3	1	.750	3	5	.375
Shu	touts	1	7	.125	3	6	.333	4	13	.235
In	Mar./Apr.	6	4	.600	6	8	.429	12	12	.500
	May	7	10	.412	5	8	.385	12	18	.400
	June	8	5	.615	7	6	.538	15	11	.577
	July	9	6	.600	4	5	.444	13	11	.542
	Aug.	6	6	.500	8	9	.471	14	15	.483
	Sept./Oct.	4	11	.267	7	7	.500	11	18	.379
Pre	All-Star Break	26	20	.565	19	24	.442	45	44	.506
	t All-Star Break	14	22	.389	18	19	.486	32	41	.438
Vs.	Houston	3	6	.333	3	7	.300	6	13	.316
	Oakland	2	8	.200	2	7	.222	4	15	.211
	Seattle	4	6	.400	4	5	.444	8	11	.421
	Texas	5	4	.556	6	4	.600	11	8	.579
A.L.	WEST	14	24	.368	15	23	.395	29	47	.382
Vs.	Chicago	3	1	.750	2	1	.667	5	2	.714
	Cleveland	1	2	.333	0	3	.000	1	5	.167
	Detroit	3	1	.750	3	0	1.000	6	1	.857
	Kansas City	3	0	1.000	1	2	.333	4	2	.667
	Minnesota	2	1	.667	3	1	.750	5	2	.714
A.L.	CENTRAL	12	5	.706	9	7	.563	21	12	.636
Vs.	Baltimore	3	0	1.000	1	2	.333	4	2	.667
	Boston	2	1	.667	1	2	.333	3	3	.500
	New York	2	1	.667	2	2	.500	4	3	.571
	Tampa Bay	0	4	.000	1	2	.333	1	6	.143
	Toronto	2	2	.500	2	1	.667	4	3	.571
A.L.	EAST	9	8	.530	7	9	.438	16	17	.485
Vs.	Arizona	0	0	.000	3	0	1.000	3	0	1.000
٧3.	Colorado	2	1	.667	0	0	.000	2	1	.667
	Los Angeles	2	1	.667	1	2	.333	3	3	.500
	San Diego	1	1	.500	1	1	.500	2	2	.500
	San Francisco	0	2	.000	1	1	.500	1	3	.250
NAT	TIONAL LEAGUE	5	5	.500	6	4	.600	11	9	.550

2021 REVIEW



														1. 111111
					20)21 FI	NAL							
WEST	W	L	PCT.	GB	CENTRAL	W	L	PCT.	GB	EAST	W	L	PCT.	GB
Houston	95	67	.586	_	Chicago	93	69	.574	_	Tampa Bay	100	62	.617	
Seattle	90	72	.556	5.0	Cleveland	80	82	.494	13.0	Boston	92	70	.568	8.0
Oakland	86	76	.531	9.0	Detroit	77	85	.475	16.0	New York	92	70	.568	8.0
ANGELS	77	85	.475	18.0	Kansas City	74	88	.457	19.0	Toronto	91	71	.562	9.0
Texas	60	102	.370	35.0	Minnesota	73	89	.451	20.0	Baltimore	52	110	.321	48.0
					ALL-S	STAR	RRF	٨K						
WEST	w	L	PCT.	GB	CENTRAL	W	L	PCT.	GB	EAST	w	L	PCT.	GB
Houston	55	36	.604		Chicago	54	35	.607		Boston	55	36	.604	
Oakland	52	40	.565	3.5	Cleveland	45	42	.517	8.0	Tampa Bay	53	37	.589	1.5
Seattle	48	43	.527	7.0	Detroit	40	51	.440	15.0	New York	46	43	.517	8.0
ANGELS	45	44	.506	9.0	Minnesota	39	50	.438	15.0	Toronto	45	42	.517	8.0
Texas	35	55	.389	19.5	Kansas City	36	53	.404	18.0	Baltimore	28	61	.315	26.0
					DOCT AL	топ	AD D	DEAK						
MEST		٠.	DOT		POST-AL					FACT			D.C.T.	60
WEST	W	L	.592	GB	CENTRAL	W 39	L	PCT.	GB	EAST	W	L	.653	GB
Seattle Houston	42 40	29 31	.563	2.0	Chicago Kansas City	38	34 35	.534 .521	1.0	Tampa Bay New York	47 46	25 27	.630	1.5
Oakland	34	36	.486	7.5	Detroit	37	34	.521	1.0	Toronto	46	29	.613	2.5
ANGELS	32	41	.438	11.0	Cleveland	35	40	.467	5.0	Boston	37	34	.521	9.5
Texas	25	47	.347	17.5	Minnesota	34	39	.466	5.0	Baltimore	24	49	.329	23.5
					ENI) OF <i>F</i>	APRII	_						
WEST	W	L	PCT.	GB	CENTRAL	W	L	PCT.	GB	EAST	W	L	PCT.	GB
Oakland	16	11	.593	. –	Kansas City	15	9	.625		Boston	17	10	.630	
Seattle	15	12	.556	1.0	Chicago	14	11	.560	1.5	Toronto	12	12	.500	3.5
Houston ANGELS	14 12	12 12	.538 . 500	1.5 2.5	Cleveland Minnesota	12 9	12 15	.500 .375	3.0 6.0	Tampa Bay Baltimore	13 12	14 14	.481 .462	4.0 4.5
Texas	11	16	.407	5.0	Detroit	8	19	.296	8.5	New York	12	14	.462	4.5
rexus			,	5.0	200.00			.230	0.5					5
					EN	D OF	MAY							
WEST	W	L	PCT.	GB	CENTRAL	W	L	PCT.	GB	EAST	W	L	PCT.	GB
Oakland	31	25	.554	_	Chicago	33	21	.611	_	Tampa Bay	35	20	.636	
Houston	29	24	.547	0.5	Cleveland	29	24	.547	3.5	Boston	32	21	.604	2.0
Seattle	28	27	.509	2.5	Kansas City	26	26	.500	6.0	New York	29	25	.537	5.5
ANGELS	24	30	.444	6.0	Minnesota	22	31	.415	10.5	Toronto	27 17	25	.519	6.5
Texas	22	33	.400	8.5	Detroit	22	32	.407	11.0	Baltimore	1/	37	.315	17.5
					EN	D OF	JUNE							
WEST	W	L	PCT.	GB	CENTRAL	W	L	PCT.	GB	EAST	w	L	PCT.	GB
Houston	48	33	.593		Chicago	47	32	.595		Boston	50	31	.617	
Oakland	48	34	.585	0.5	Cleveland	42	35	.545	4.0	Tampa Bay	47	34	.580	3.0
Seattle	42	39	.519	6.0	Detroit	36	45	.444	12.0	Toronto	41	37	.526	7.5
ANGELS	39	41	.488	8.5	Minnesota	33	45	.423	13.5	New York	41	39	.513	8.5
Texas	31	49	.388	16.5	Kansas City	33	46	.418	14.0	Baltimore	27	54	.333	23.0
					EN	D OF	JULY							
WEST	W	L	PCT.	GB	CENTRAL	W	L	PCT.	GB	EAST	W	L	PCT.	GB
Houston	64	41	.610	_	Chicago	61	44	.581	_	Tampa Bay	63	42	.600	
Oakland	59	47	.557	5.5	Cleveland	51	50	.505	8.0	Boston	63	43	.594	0.5
Seattle	56	49	.533	8.0	Detroit	50	57	.467	12.0	New York	55	48	.534	7.0
ANGELS	52 27	52	.500	11.5	Kansas City	45	58 61	.437	15.0	Toronto	53	48	.525	8.0
Texas	37	67	.356	26.5	Minnesota	44	61	.419	17.0	Baltimore	37	66	.359	25.0
					FND	OF A	ugus	T _						
WEST	W	L	PCT.	GB	CENTRAL	W	L	PCT.	GB	EAST	W	L	PCT.	GB
Houston	78	54	.591	_	Chicago	77	56	.569	_	Tampa Bay	84	48	.636	
Oakland	73	59	.553	5.0	Cleveland	65	54	.504	10.0	New York	76	56	.576	8.0
Seattle	71	62	.534	7.5	Detroit	62	71	.466	15.0	Boston	75	59	.560	10.0
ANGELS	66	67	.496	12.5	Kansas City	59	72	.450	17.0	Toronto	69	62	.527	14.5
Texas	47	85	.356	31.0	Minnesota	58	74	.439	18.5	Baltimore	41	90	.313	42.5

My husband was an AL umpire for 15 years. Since we married after he retired I am not eligible to receive his pension now that he has passed. After three heart attacks, I learned that I have atrial fibrillation and high blood pressure. Disability expired and I am on a three year waiting list for housing assistance. Without the help of B.A.T., I do not know what I would do or how I would live.

I am a widow to an umpire

I am a member of the Baseball Family

I am a B.A.T." grant recipient






The Baseball Assistance Team provides members of the Baseball Family with medical, financial and psychological assistance through charitable contributions from corporations, foundations and individuals. If you know of a member of the Baseball Family in need of assistance please contact B.A.T. at 866-605-4594. All grants are confidential.





Connect with us on Facebook and Twitter www.baseballassistanceteam.com





ANGELS RECORDS CLUB GENERAL

(Editor's Note: All Records Exclusive of Shortened 1972, 1981, 1994, 1995 & 2020 Seasons Unless Otherwise Noted)

SINGLE-SI	EASON GAMES W	/ON-LOST
Most Games Played		
Most Games Won		
Fewest Games Won		
Most Games Won, Home		2007 & 200
Fewest Games Won, Home		
Most Games Won, Road		
Fewest Games Won, Road		
Best Record, Home	54-27	2007 & 200
Best Record, Road	50-31	
Most Games Won, Before All-Star Break		
Most Games Over .500 at All-Star Break	20 (57-37)	
Highest Won-Lost Pct		
Lowest Won-Lost Pct		
Most Games Lost		
Most Games Lost. Home		
Fewest Games Lost, Home		
Most Games Lost, Road		
Most Shutouts Participated		
Most Shutouts Won		
Most Shutouts Won, Home		
Most Shutouts Won, Road		
Most Shutouts Worl, Road		
Most Shutouts Lost, Home		
Most Shutouts Lost, Road		
Fewest Times Shutout		
Fewest Times Shutout, Home		
Fewest Times Shutout, Road		
Most One-Run Games		
Most One-Run Games Won		
Most Games Won vs. One Club		
Most Games Won vs. One Club, Home		
Most Games Won vs. One Club, Road		
Most Games Lost vs. One Club		
Most Games Lost vs. One Club, Home		
Most Games Lost vs. One Club, Road		
Most Extra-Inning Games Won		
Best Extra-Inning Record		
Most Extra-Inning Games Lost		
Most 1-0 Games Won		
Most 1-0 Games Lost		
Most Games Won, Homestand		
Best Homestand Record	7-0	2004 (May 3-9
Most Games Lost, Homestand		
Worst Homestand Record (min. 7 games)		
Most Games Won, Road Trip		
Best Road Trip Record		
Most Games Lost, Road Trip		
Worst Road Trip Record		
Most Four-Game Sweeps		
Best Month		
		1980 (June
Norst Month		
	75	
Most Games Won vs. RHP		
Most Games Won vs. RHP		
Most Games Won vs. RHP Most Games Lost vs. RHP Most Games Won vs. LHP.		
Most Games Won vs. RHP Most Games Lost vs. RHP Most Games Won vs. LHP Most Games Lost vs. LHP	73 37 43	
Most Games Won vs. RHP Most Games Lost vs. RHP Most Games Won vs. LHP Most Games Lost vs. LHP Most Players Used		
Most Games Won vs. RHP Most Games Lost vs. RHP Most Games Won vs. LHP Most Games Lost vs. LHP Most Players Used Fewest Players Used		
Most Games Won vs. RHP Most Games Lost vs. RHP Most Games Won vs. LHP Most Games Lost vs. LHP Most Players Used Fewest Players Used Most Pitchers Used		
Most Games Won vs. RHP Most Games Lost vs. RHP Most Games Won vs. LHP Most Games Lost vs. LHP Most Players Used Fewest Players Used Fewest Pitchers Used Fewest Pitchers Used		
Most Games Won vs. RHP Most Games Lost vs. RHP Most Games Won vs. LHP Most Games Lost vs. LHP Most Flayers Used Fewest Players Used Most Pitchers Used	73	

ANGELS RECORDS SEASON



SINGLE-SEASON TEAM BATTING Most At-Bats. 5,686. 1996 Most Three-Base Hits 54. 1966 Most Home Runs, Home: Most Home Runs, Road. 106. 2000 Fewest Strikeouts. 682. 1978 Most Caught Stealing 108 1975 Most Left on Base 1.218. 1996





ANGELS RECORDS SEASON

CL	UB FIELDING
Highest Percentage	987
Lowest Percentage	969
	4.448
	4,264
	2.077
	1.418
	6,653
	5.771
	76
	203
	30
	41984 & 198
CLI	JB PITCHING
owert ERA	2.91
	5.30
	1.22. 2014 & 196
	72
	0
	1.482.2
ewest Innings Pitched	1,421.1
Most Hits	1,636
	1,234
	943
	551
	847
	469
	713
	443
	855
	764
	9.20
	86
	66
	12
Most Blown Saves	28
	28
ewest Shutouts	
Most Home Runs	267
	91
	10
	84
	98
	37
	19
ewest Starting Pitchers Used	6
	5
viost Pitchers, 10-or-more wins	6

MOST HOME RUNS IN A MONTH BY AN ANGELS PLAYER		MOST RBI IN A MONTH BY AN ANGELS PLAYER					
MONTH	PLAYER	HR	YEAR	MONTH	PLAYER	RBI	YEAR
March/April	Mike Trout	10	2018	March/April	Don Baylor	28	1979
May	Mo Vaughn	13	2000	May	Mo Vaughn	28	1999
June	Shohei Ohtani	13	2021	June	Vladimir Guerrero	30	2004
	Albert Pujols	13	2015	July	Jim Edmonds	34	1995
	Tim Salmon	13	1996		Don Baylor	34	1979
July	Mike Trout	13	2019	August	Kendrys Morales	33	2009
August	Bobby Bonds	12	1977	September	Garret Anderson	27	2000
September	Vladimir Guerrero	10	2004		Mo Vaughn	27	1999
September	Mo Vaughn	10	1999		Don Baylor	27	1978
Sept./Oct.	Vladimir Guerrero	11	2004		Bob Oliver	27	1973
Sept./Oct.					Frank Robinson	27	1973
	Mo Vaughn	11	1999	Sept./Oct.	Mo Vaughn	29	1999

ANGELS RECORDS SEASON



INDU/UNIAL DA	TTWO
INDIVIDUAL BA	ATTING
HIGHEST AVERAGE	
Right-Handed .337 Left-Handed .355	
Switch-Hitter	
Most Games	
	1971 & 1970 (Sandy Alomar)
	1966 (Jim Fregosi)
Most At-Bats	1964 (Bobby Knoop)
Most Runs	
MOST HITS	
Right-Handed	2004 (Vladimir Guerrero)
Left-Handed	
Switch Hitter	
MOST ONE-BASE HITS	
Right-Handed	1970 (Alex Johnson)
Left-Handed	
Switch Hitter	1971 (Sandy Alomar)
MOST TWO-BASE HITS	
Right-Handed	
Left-Handed	
Switch Hitter	
MOST THREE-BASE HITS	
Right-Handed 13 Left-Handed 13	
Switch Hitter	
MOST HOME RUNS	
Right-Handed	2000 (Troy Glaus)
Left-Handed	
Switch Hitter34	
Leadoff Position	
Leading Off Game .7 Road .24	
ROdU24	1963 & 1962 (Leon Wagner)
Month	
	2019 (July - Mike Trout)
	2015 (June - Albert Pujols)
	2000 (May - Mo Vaughn) 1996 (June - Tim Salmon)
Grand Slams	
	1979 & 1978 (Joe Rudi)
MOST HOME RUNS, HOME	
Angel Stadium	
Anaheim Stadium 23 Chavez Ravine 13	
Wrigley Field	
MOST EXTRA-BASE HITS	, ,
Most Extra-Base Hits	
MOST RBI	, ,,,,,,,,,,,,,,,,,,,,,,,,,,,,,,,,,,,,,
Right-Handed	1979 (Don Baylor)
Left-Handed	
Switch Hitter112	
Month	
Most Game-Winning RBI	1995 (July - Jim Edmonds)
_	1982 (DOII Bayloi)
MOST TOTAL BASES Right-Handed	2004 (14 17 1 0
Left-Handed	
Switch Hitter	
MISC.	
Highest Slugging Pct	
Highest On-Base Pct	
Highest Pinch-Hit Average (20+ AB)	
Most At-Bats Pinch-Hitter	
Most Hits, PH 16 Most Home Runs, PH 4	
Most PRI DI	





ANGELS.COM



ANGELS RECORDS SEASON

Most Firms On Base 30 2013 [Mike Trout Most Firms Created 14.2 2013 [Mike Trout 2014 [Mike Trout 2013 [Mike Trout 2014 [Mike Tr	INDIVIDUAL DA	TTING CONTINUED
Most Buss Created ### 142 ### 2013 (Mile Troub) Most Albats, DH.		
Highest Designated Hitter Average* 349 1979 (Don Baylor) Most Hist, DH 608 1982 (Don Baylor) Most Hist, DH 608 1982 (Don Baylor) Most Hist, DH 600 1982 (Don Baylor) Most Home Runs, DH 600 1982 (Don Baylor) Most Home Runs, DH 600 1982 (Don Baylor) Most Ship, DH 112 1993 (Child Davis) Most School Bales 122 1993 (David Carlor) Russ Hist Hist, Delonial Davis History		
Most ABAS, DH. 1608 1932 (On Baylor) Most Hills, DH. 160 1932 (On Baylor) Most Hills, DH. 160 1932 (On Baylor) Most More Runs, DH. 121 1931 (Chill David) Most SRI, DH. 112 1931 (Chill David) Most SRI, DH. 112 1931 (Chill David) Most Srikeouts 1895 2021 (Shohel Otharlar) Most Stolen Base Pct. 1923 (Al/26) 2021 (Shohel Otharlar) Highest Solen Base Pct. 1923 (Al/26) 2021 (Shohel Otharlar) Highest Solen Base Pct. 1923 (Al/26) 2021 (Shohel Otharlar) Highest Solen Base Pct. 1923 (Al/26) 2021 (Shift Microria) Most Cragit's Sealing 2021 (Shohel Otharlar) Most Intentional Base on Balls 2021 (Shohel Otharlar) Most Intentional Base on Balls 2021 (Shohel Otharlar) Most Intentional Base on Balls 2022 (Shohel Otharlar) Most Sacrifice Files 2021 (Shohel Otharlar) Most Sacrifice Files 2021 (Shohel Otharlar) Most Sacrifice Files 2021 (Shohel Otharlar) Most Itil Dy Pitch Most Grounded into Double Plays 22 (2014 (Albert Pujols) ** Based on 250 on-more At-Bats **** ***** **** **** **** **** **		
Most Hist, BH. Most Home Runs, DH. 43. 2021 (Shohe Daylor) Most RB, DH. 112. 1993 (Chill Davis) Most Strikeouts. 1898. 2022 (Shohe Davis) Most Strikeouts. 1898. 2022 (Shohe Davis) Most Strikeouts. 1979 (Shohe Bases. 70. 1975 (Mickey Rivers) Highest Stolen Base Pt. 29.2 (34/26). 2018 (Mike Strikeouts) Most Stalen Base Pt. 29.2 (34/26). 2018 (Mike Strikeouts) Most Stalen Base Pt. 29.2 (34/26). 2018 (Mike Strikeouts) Most Stalen Base Pt. 29.2 (34/26). 2018 (Mike Strikeouts) Most Stalen Base Pt. 2018 (Mike Strikeouts) Most Stalen Base Pt. 2019 (Industrial Strikeouts) Most Stalen Base Pt. 113. 2019 (Mickey Rivers) Most History Most History Most History Most History Most History 115. 277. 2002 (David Ectation) Most Starfice Files. 118. 21979 (David Ectation) Most Grounded Into Double Plays. 28. 2014 (Albert Pujols) ★ Based on 250-or-more At-Bats **** **** **** **** **** **** ** *** *** *** *** *** *** *** *** *** *** *** *** ** *** *** *** *** *** *** *** *** *** *** *** *** ** *** *** *** *** *** *** *** *** *** *** *** *** ** *** *** *** *** *** *** *** *** *** *** *** *** ** *** *** *** *** *** *** *** *** *** *** *** *** ** *** *** *** *** *** *** *** *** *** *** *** *** ** *** *** *** *** *** *** *** *** *** *** *** *** ** *** *** *** *** *** *** *** *** *** *** *** *** ** *** *** *** *** *** *** *** *** *** *** *** *** ** *** *** *** *** *** *** *** *** *** *** *** *** ** *** *** *** *** *** *** *** *** *** *** *** *** ** *** *** *** *** *** *** *** *** *** *** *** *** ** *** *** *** *** *** *** *** *** *** *** *** *** **	Most At-Bats, DH	608
Most Brikeouts 1889. 2021 [Shell Davis*] Most Strikeouts 1889. 2021 [Shell Davis*] Most Strikeouts 1899. 2024 [April Davis*] Most Strikeouts Most Gught Stealing 24. 1993 [Chald Curis & Luis Pelonia) Most Base on Balls 22. 2007 [Valatimic Guerrero) Most Base on Balls 22. 2007 [Valatimic Guerrero) Most Sarcrike Files 3. 2007 [Valatimic Guerrero) Most Sarcrike Files 3. 3. 3.1979 [Char Ford) Most Sarcrike Files 3. 3.1979 [Char Ford) Most Files Files 3. 3.1979 [Char Ford) Most Grounded Into Bouble Plays 2. 3.1974 [Char Ford) Most Grounded Into Bouble Plays 2. 3.1974 [Char Ford) Most Grounded Into Bouble Plays 2. 3.1974 [Char Ford) Most Grounded Into Bouble Plays 3. 3.1974 [Char Ford) Most Grams M	Most Hits, DH	160
Most Stolen Bases 70. 1915 (Mickey Rivers) 1915 (M		
Most Stoken Base 193		
Highest Stolen Base Prt. 9.3. (24/26). 2018 (Mile Trout) Most Caught Stelling 2.4. 1993 (Chad Curis & Lius Polonia) Most Base on Balls 2.2. 2018 (Mile Trout) Most Intentional Base on Balls 2.8. 2007 (Valadimic Guerrero) Most Sacrifice Hits. 2.6. 1982 (Tim Fold) Most Sacrifice Hits. 1.3. 1979 (Pan Ford) Most Hit Liu Pylich. 2.7. 2002 (David Eckstein) Most Grounded Into Double Plays 2.8. 2014 (Albert Pujols) ★ Based on 250-or-more At-Bats INDIVIDUAL PITCHING LOWEST ERA		
Most Base on Balls 122. 2018 (Mille Trout) Most Intentional Base on Balls 28. 2007 (Vladimir Guerrero) Most Sacrifice Files 13. 1979 (Dan Ford) Most File Typ Hill Sacrifice Files Most Grounded Into Double Plays. 28. 2014 (Albert Pujols) **Based on 250-or-more At-Bats **INDIVIDUAL PITCHING** **LOWEST ERA** **INDIVIDUAL PITCHING** **LOWEST GAMES WON** **Reliever (in relief outings only). 1.31. 1964 (Dean Chance) **Reliever (in relief outings only). 1.31. 1974 (Rolan Ripa) **LOWEST GAMES WON** **Reliever 1.2. 1974 (Nolan Ripa) **LOWEST GAMES WON** **Reliever 1.3. 1973 & 1972 (Nolan Ripa) **Reliever 1.3. 1973 & 1973 & 1974 (Nolan Ripa) **Reliever 1.2. 1966 (Jack Sanford) **MOST GAMES LOST** **MOST GAMES SANFORD** **MOST GAMES SANFORD**		
Most Base on Balls		
Most Sacrifice Hits. 13. 1979 (Dan Ford) Most Hit by Pitch. 27. 2002 (David Eckstein) Most Grounded Into Double Plays. 28. 2014 (Albert Pujols) ★ Based on 250-or-more At-Bats	Most Base on Balls	122
Most File by Pitch 27. 2002 (Qand Eckstein) Most Grounded Into Double Plays. ★ Based on 250-or-more At-Bats INDIVIDUAL PITCHING INDIVIDUAL PITCHING INDIVIDUAL PITCHING INDIVIDUAL PITCHING		
Most From del Into Dublie Plays . 28. 2014 (Albert Pujols) ★ Based on 250-on-more At-Bats NDIVIDUAL PITCHING		
Most Games Most Games Games Games Most Games Games Games Gam		
NDIVIDUAL PITCHING		
INDIVIDUAL PITCHING Starter (in starts only) 1.57	•	28
DOWEST ERA		
Starter (in starts only)	INDIVIDUA	AL PITCHING
Starter (in starts only)	LOWEST ERA	
MOST GAMES WON		1.57
RHP		
RHP	MOST GAMES WON	
LHP		22
Realever. 12. 1967 (Minnie Rojas) Reliever. 12. 1967 (Minnie Rojas) 1966 (Jack Sanford) MOST GAMES LOST RHP		
MOST GAMES LOST		
MOST GAMES LOST RHP		
## NoST GAMES LOST RHP	Reliever	
RHP 19. 19. 191 (Kirk McCaskill) LHP 19. 1974 (Frank Tanana) 1973 (Clyde Wright) 1973 (Clyde Wright) 1976 (George Brunet) Most Games 78 20.05 (Scot Shields) Most Games Apearances 78 20.05 (Scot Shields) Most Scomplete Games 26 1974 & 1973 (Nolan Ryan) Most Scorplete Games 26 1974 & 1973 (Nolan Ryan) Most Scorplete Sappearances 67 20.14 (Loe Smith) Most Saves, RHP 62 (MLB Record) 2008 (Francisco Rodriguez) Most Saves, LHP 48 2009 (Brian Fuentes) Most Saves, Month 12 2008 (July - Francisco Rodriguez) 2005 (Sept - Francisco Rodriguez) 2006 (Francisco Rodriguez) 2007 (Francisco Rodriguez) 2008 (Francisco Rodriguez) 2007 (Francisco Rodriguez) 2008 (Francisco Rodriguez) 2008 (Franci		1900 (Jack Santord)
LHP 1974 (Frank Tanana) 1973 (Clyde Wright) 1973 (Clyde Wright) 1975 (Nolan Stanted) 41 1974 (Nolan Stanted) 1974 (Nolan Stanted) 1974 (Nolan Stanted) 2008 (Francisco Rodriguez) 2005 (Aug Francisco Rodriguez) 2005 (Aug Francisco Rodriguez) 2006 (Aug Francisco Rodriguez) 1991 (Sept Bryan Harvey) 1991 (Sept		
1973 (Clyde Wright)		
Most Games 78 2.005 (scot Shields) Most Games Started 41 1.974 (Nolan Ryan) Most Complete Games 26 1.974 & 1.973 (Nolan Ryan) Most Sacoreless Appearances 67 2.014 (Joe Smith) Most Saves, RHP 62 (MLB Record) 2008 (Francisco Rodriguez) Most Saves, LHP. 48 2.009 (Brian Fuentes) Most Saves, Month 12 2.008 (July - Francisco Rodriguez) 2005 (Sept Francisco Rodriguez) 2005 (Sept Francisco Rodriguez) 191 (Sept Bryan Harvey) 1991 (Sept Bryan Harvey) Best Save Pct. (min. 30 SVO) 929 (39/42) 2001 (Troy Percival) Most Shutouts 11 1.964 (Dean Chance) Most Inlings 332.2 1.974 (Nolan Ryan) Most Hits 287 1.983 (Tommy John) Fewest Erned Runs ★ 15 1.964 (Dean Chance) Most Base on Balls 2	LHP	
Most Games 78 2.005 (Scot Shields) Most Games Started 41 1.974 (Nolan Ryan) Most Complete Games 26 1974 & 1973 (Nolan Ryan) Most Saves, RHP 62 (MLB Record) 2008 (Francisco Rodriguez) Most Saves, LHP 48 2009 (Brian Fuentes) Most Saves, Month 12 2008 (July - Francisco Rodriguez) 2005 (Sept Francisco Rodriguez) 2005 (Sept Francisco Rodriguez) Most Stave 1991 (Sept Bryan Harvey) Best Save Pct. (min. 30 SVO) 929 (39/42) 2001 (Troy Percival) Best Save Pct. (min. 30 SVO) 929 (39/42) 2001 (Fam. Francisco Rodriguez) Most Hinsta 1974 (Nolan Ryan) Most Hitsta </td <td></td> <td></td>		
Most Games Started 41 1974 (Nolan Ryan) Most Complete Games 26 1974 & 1973 (Nolan Ryan) Most Scoreless Appearances 67 2014 (Joe Smith) Most Saves, RHP 62 (MLB Record) 2008 (Francisco Rodriguez) Most Saves, LHP. 48 2009 (Brian Fuentes) Most Saves, Month 12 2006 (Aug. Francisco Rodriguez) 2006 (Aug. Francisco Rodriguez) 2005 (Sept Francisco Rodriguez) 2005 (Sept Francisco Rodriguez) 2005 (Sept Francisco Rodriguez) Best Save Pct. (min. 30 SVO) 929 (39/42) 2001 (Troy Percival) Most Shutouts 11 1964 (Dean Chance) Most Inings. 332.2 1974 (Nolan Ryan) Fewest Hits ★ 160 1971 (Rudy May) Most Runs 130 1988 (Mike Witt) Fewest Bruns ★ 56 1964 (Dean Chance) Most Earned Runs 118 1996 (Jim Abbott) Fewest Earned Runs ★ 51 1964 (Dean Chance) Most Strikeouts ★ 51 1964 (Dean Chance) Most Strikeouts ★ 51 1964 (Dean Chance)	Most Games	78
Most Scoreless Appearances 67. 2.014 (De Smith) Most Saves, RHP 62 (MLB Record). 2008 (Francisco Rodríguez) Most Saves, LHP. 48. 2.009 (Brian Fuentes) Most Saves, Month 12. 2008 (July - Francisco Rodríguez) 2005 (Sept Francisco Rodríguez) 2005 (Sept Francisco Rodríguez) 2005 (Sept Francisco Rodríguez) 2005 (Sept Francisco Rodríguez) 1991 (Sept Bryan Harvey) Best Save Pct. (min. 30 SVO). 929 (39/42). 1991 (Sept Bryan Harvey) Most Shutouts 11. 1964 (Dean Chance) Most Innings. 332.2. 1974 (Nolan Ryan) Most Ilits ★ 287. 1983 (Tommy John) Fewest Hits ★ 160. 1971 (Rudy May) Most Runs 130. 1988 (Mike Witt) Fewest Runs ★ 56. 1964 (Dean Chance) Most Earned Runs 118. 1996 (Jim Abbott) Fewest Base on Balls 204. 1977 (Nolan Ryan) Fewest Base on Balls ★ 28. 2005 (Paul Byrd) Most Strikeouts ★ 65. 1983 (Tommy John) Most Strikeouts ★ 65. 1983 (Tommy John) Most Games, 10-or-more Strikeouts 23. 1973 (Clyde Wright) <td>Most Games Started</td> <td>41</td>	Most Games Started	41
Most Saves, RHP .62 (MLB Record). .2008 (Francisco Rodriguez) Most Saves, LHP. 48. .2009 (Brain Fuentes) Most Saves, Month 12. .2008 (July - Francisco Rodriguez) 2005 (Aug Francisco Rodriguez) .2005 (Eapt Francisco Rodriguez) 2005 (Sept Bryan Harvey) .1991 (Sept Bryan Harvey) Best Save Pct. (min. 30 SVO). .929 (39/42). .2001 (Troy Percival) Most Shutouts .11. .1964 (Dean Chance) Most Inings. .332.2. .1974 (Nolan Ryan) Most Hits .287. .1983 (Tommy John) Fewest Hits★ .160. .1971 (Rudy May) Most Runs .130. .1988 (Mike Witt) Fewest Bruns★ .56. .1964 (Dean Chance) Most Earned Runs .118. .1996 (Jim Abbott) Fewest Base on Balls .204. .1977 (Nolan Ryan) Fewest Base on Balls .204. .1977 (Nolan Ryan) Fewest Strikeouts★ .51. .1964 (Dean Chance) Most Strikeouts★ .28. .2005 (Paul Byrd) Most Hit Batsmen .20 .1973 (Nolan Ry		
Most Saves, LHP. 48. 2009 (Brian Fuentes) Most Saves, Month 12. 2008 (July - Francisco Rodriguez) 2006 (Agu Francisco Rodriguez) 2005 (Sept Francisco Rodriguez) 1991 (Sept Bryan Harvey) 1991 (Sept Bryan Harvey) Most Shutouts 11. 1964 (Dean Chance) Most Innings. 332.2. 1974 (Nolan Ryan) Most Hits 287. 1983 (Tommy John) Fewest Hits★ 160. 1971 (Rudy May) Most Runs 130. 1988 (Mike Witt) Fewest Runs★ 56. 1964 (Dean Chance) Most Earned Runs 118. 1996 (Jim Abbott) Fewest Barred Runs * 51. 1964 (Dean Chance) Most Base on Balls 204. 1977 (Nolan Ryan) Fewest Base on Balls * 28. 2005 (Paul Byrd) Most Strikeouts * 28. 2005 (Paul Byrd) Most Strikeouts * 1973 (Nolan Ryan) Fewest Base on Balls * 28. 2005 (Paul Byrd) Most Games, 10-or-more Strikeouts 383 (MLB Record). 1973 (Nolan Ryan) Most Games, 10-or-mo		
Most Saves, Month 12 2008 (July - Francisco Rodriguez) 2006 (Aug Francisco Rodriguez) 2005 (Sept Francisco Rodriguez) 2005 (Sept Francisco Rodriguez) 2005 (Sept Francisco Rodriguez) 1991 (Sept Bryan Harvey) 1994 (Notal Ryan) 1995 (Him Abbott) 1994 (Mike Witt) 1994 (Mike Wit		
Best Save Pct. (min. 30 SVO). 929 (39/42). 1991 (Sept. Francisco Rodríguez) 1991 (Sept. Farnantsoc Rodríguez) 1991 (Sept. Farnantsoc Rodríguez) 1991 (Sept. Farnantsoc Rodríguez) 1991 (Sept. Bryan Harvey) 1991 (Sept. Bryan Harvey) 1991 (Sept. Bryan Harvey) 1992 (1994). 1993 (Tomp Percival) 1994 (Dean Chance) 1994 (Nolan Ryan) 1994 (Nolan Chance) 1995 (Nolan Ryan) 1995 (Nolan Ryan) 1996 (Nolan Ryan) 1996 (Nolan Ryan) 1996 (Nolan Ryan) 1996 (Nolan Ryan) 1997 (Nolan Ryan) 1996 (Nolan Ryan) 1997 (Nola		
Sept Francisco Rodriguez 1991 (Sept Francisco Rodriguez 1991 (Sept Bryan Harvey)	Wost Saves, World	
1991 (Sept Bryan Harvey) Best Save Pct. (min. 30 SVO). .929 (39/42). .2001 (Troy Percival) Most Shutouts .11 .1964 (Dean Chance) Most Innings. .332.2. .1974 (Nolan Ryan) Most Hits .287 .1983 (Tommy John) Fewest Hits★ .166. .1971 (Rudy May) Most Runs .130. .1988 (Mike Witt) Fewest Runs★ .55. .1964 (Dean Chance) Most Earned Runs .118. .1996 (Jim Abbott) Fewest Base on Balls .204. .1977 (Nolan Ryan) Fewest Base on Balls .204. .1977 (Nolan Ryan) Fewest Strikeouts .383 (MLB Record). .1973 (Nolan Ryan) Fewest Strikeouts ★ .65. .1983 (Tommy John) Most Games, 10-or-more Strikeouts .23. .1973 (Nolan Ryan) Most Games, 10-or-more Strikeouts .23. .1973 (Nolan Ryan) Most Home Runs .40. .2002 (Ramon Ortiz) Most Hit Batsmen .21. .1996 (Shawn Boskie) Most Wild Pitches (as Starter) .22. .2014 (Garrett Richards) Most Wild Pitches (as Reliever) .13. .2004 (Kevin Gregg) Most Hit Batsmen .2014 (Garrett Richards) .2014 (Kevin Gregg) Most Hit Batsmen .200		
Most Shutouts 11 1964 (Dean Chance) Most Innings. 332.2 1974 (Nolan Ryan) Most Hits 287 1983 (Tommy John) Fewest Hits★ 160 1971 (Rudy May) Most Runs 130 1988 (Mike Witt) Fewest Runs★ 55 1964 (Dean Chance) Most Earned Runs 118 1996 (Jim Abbott) Fewest Earned Runs ★ 51 1964 (Dean Chance) Most Base on Balls 204 1977 (Nolan Ryan) Fewest Base on Balls ★ 28 2005 (Paul Byrd) Most Strikeouts 383 (MLB Record) 1973 (Nolan Ryan) Fewest Strikeouts★ 65 1983 (Tommy John) Most Games, 10-or-more Strikeouts 23 1973 (Nolan Ryan) Most Home Runs 40 2002 (Ramon Ortiz) Most Hit Batsmen 21 1996 (Shawn Boskie) Most Hit Batsmen 21 1996 (Tom Murphy) Most Wild Pitches (as Starter) 22 2014 (Gerriet Richards) Most Hit Batsmen 21 1996 (Tom Murphy) Most Hit Batsmen		1991 (Sept Bryan Harvey)
Most Innings. 332.2. 1974 (Nolan Ryan) Most Hits 287. 1983 (Tommy John) Fewest Hits★ 160. 1971 (Rudy May) Most Runs 130. 1988 (Mike Witt) Fewest Runs★ 56. 1964 (Dean Chance) Most Earned Runs 118. 1996 (Jim Abbott) Fewest Earned Runs★ 51. 1964 (Dean Chance) Most Base on Balls★ 204. 1977 (Nolan Ryan) Fewest Base on Balls★ 28. 2005 (Paul Byrd) Most Strikeouts 383 (MLB Record). 1973 (Nolan Ryan) Fewest Strikeouts★ 65. 1983 (Tommy John) Most Games, 10-or-more Strikeouts 23. 1973 (Nolan Ryan) Most Home Runs 40. 2002 (Ramon Ortiz) Most Hit Batsmen 21. 1996 (Shawn Boskie) Most Wild Pitches (as Starter) 22. 2014 (Gerrett Richards) Most Wild Pitches (as Reliever) 13. 2004 (Kevin Gregg) Most Games Finished 6. 1964 (Dean Chance) Most Games Finished 69. 2008 (Francisco Rodriguez) <		
Most Hits 287. 1983 [Tommy John) Fewest Hits★ 160. 1971 (Rudy May) Most Runs 130. 1988 [Mike Witt) Fewest Runs★ 55. 1964 (Dean Chance) Most Earned Runs 118. 1996 (Jim Abbott) Fewest Earned Runs★ 51. 1964 (Dean Chance) Most Base on Balls 204. 1977 (Nolan Ryan) Fewest Base on Balls★ 28. 2005 (Paul Byrd) Most Strikeouts 383 (MLB Record). 1973 (Nolan Ryan) Fewest Strikeouts★ 65. 1983 [Tommy John) Most Games, 10-or-more Strikeouts 23. 1973 (Nolan Ryan) Most Home Runs 40. 2002 (Ramon Ortiz) Most Hit Batsmen 21. 1996 (Shawn Boskie) Most Wild Pitches (as Starter) 22. 2014 (Garrett Richards) Most Wild Pitches (as Reliever) 13. 2004 (Kevin Gregg) Most Games Finished 69. 2008 (Francisco Rodriguez) Highest Won-Lost Percentage (min. 15 decisions) 800 (20-5). 2012 (Jered Weaver) 800 (16-4) 2014 (Matt Shoemaker)		
Fewest Hits★ 160. 1971 (Rudry May) Most Runs 130. 1988 (Mike Witt) Fewest Runs★ 56. 1964 (Dean Chance) Most Earned Runs. 118. 1996 (Jim Abbott) Fewest Earned Runs.★ 51. 1964 (Dean Chance) Most Base on Balls 204. 1977 (Nolan Ryan) Fewest Base on Balls ★ 28. 2005 (Paul Byrd) Most Strikeouts 383 (MLB Record). 1973 (Nolan Ryan) Fewest Strikeouts ★ 65. 1983 (Tommy John) Most Games, 10-or-more Strikeouts 23. 1973 (Nolan Ryan) Most Home Runs. 40. 2002 (Ramon Ortiz) Most Hit Batsmen 21. 1996 (Shawn Boskie) Most Wild Pitches (as Starter) 22. 2014 (Garrett Richards) Most Wild Pitches (as Reliever) 13. 2004 (Kevin Gregg) Most 1-0 Victories 6. 1964 (Dean Chance) Most Games Finished 69. 2008 (Francisco Rodriguez) Highest Won-Lost Percentage (min. 15 decisions) 800 (20-5). 2012 (Jered Weaver) 800 (16-4) 2014 (Matt Sho		
Most Runs 130. 1988 (Mike Witt) Fewest Runs★ 56. 1964 (Dean Chance) Most Earned Runs 118. 1996 (Jim Abbott) Fewest Earned Runs★ 51. 1964 (Dean Chance) Most Base on Balls \$ 204. 1977 (Nolan Ryan) Fewest Base on Balls★ 28. 2005 (Paul Byrd) Most Strikeouts 383 (MLB Record). 1973 (Nolan Ryan) Fewest Strikeouts★ 65. 1983 (Tommy John) 1973 (Clyde Wright) Host Games, 10-or-more Strikeouts 23. 1973 (Clyde Wright) Most Games, 10-or-more Strikeouts 23. 1973 (Nolan Ryan) Most Home Runs 40. 2002 (Ramon Ortiz) 1996 (Shawn Boskie) 1996 (Tom Murphy) Most Wild Pitches (as Starter) 21. 1969 (Tom Murphy) Most Wild Pitches (as Reliever) 13. 2004 (Kevin Gregg) Most 1-0 Victories 6. 1964 (Dean Chance) Most Games Finished 69. 2008 (Francisco Rodriguez) 2012 (Jered Weaver) 1996 (Tom Murphy) 1996 (Tom Murphy		
Fewest Runs★ 56. 1964 (Dean Chance) Most Earned Runs 118. 1996 (lim Abbott) Fewest Earned Runs★ 51. 1964 (Dean Chance) Most Base on Balls 204. 1977 (Nolan Ryan) Fewest Base on Balls★ 28. 2005 (Paul Byrd) Most Strikeouts 383 (MLB Record). 1973 (Nolan Ryan) Fewest Strikeouts★ 65. 1983 (Tommy John) Most Games, 10-or-more Strikeouts 23. 1973 (Nolan Ryan) Most Home Runs 40. 2002 (Ramon Ortiz) Most Hit Batsmen 21. 1996 (Shawn Boskie) Most Wild Pitches (as Starter) 22. 2014 (Garrett Richards) Most Wild Pitches (as Reliever) 13. 2004 (Kevin Gregg) Most Games Finished 6. 1964 (Dean Chance) Most Games Finished 69. 2008 (Francisco Rodriguez) Highest Won-Lost Percentage (min. 15 decisions) 800 (20-5). 2012 (Jered Weaver) 800 (16-4) 2014 (Matt Shoemaker)		
Fewest Earned Runs★ 51 1964 (Dean Chance) Most Base on Balls 204 1977 (Nolan Ryan) Fewest Base on Balls★ 28 2005 (Paul Byrd) Most Strikeouts 383 (MLB Record) 1973 (Nolan Ryan) Fewest Strikeouts★ 65 1983 (Tommy John) Most Games, 10-or-more Strikeouts 23 1973 (Nolan Ryan) Most Home Runs 40 2002 (Ramon Ortiz) Most Hit Batsmen 21 1996 (Shawn Boskie) Most Wild Pitches (as Starter) 22 2014 (Garrett Richards) Most Wild Pitches (as Reliever) 13 2004 (Kevin Gregg) Most 1-0 Victories 6 1964 (Dean Chance) Most Games Finished 69 2008 (Francisco Rodriguez) Highest Won-Lost Percentage (min. 15 decisions) 800 (20-5) 2012 (Matt Shoemaker)		
Most Base on Balls 204 1977 (Nolan Ryan) Fewest Base on Balls★ 28 2005 (Paul Byrd) Most Strikeouts 383 (MLB Record) 1973 (Nolan Ryan) Fewest Strikeouts★ 65 1983 (Tommy John) Most Games, 10-or-more Strikeouts 23 1973 (Nolan Ryan) Most Home Runs 40 2002 (Ramon Ortiz) Most Hit Batsmen 21 1996 (Shawn Boskie) Most Wild Pitches (as Starter) 21 1969 (Tom Murphy) Most Wild Pitches (as Reliever) 13 2004 (Kevin Gregg) Most 1-0 Victories 6 1964 (Dean Chance) Most Games Finished 69 2008 (Francisco Rodriguez) Highest Won-Lost Percentage (min. 15 decisions) 800 (20-5) 2012 (Jered Weaver) .800 (16-4) 2014 (Matt Shoemaker)		
Fewest Base on Balls★ 28. .2005 (Paul Byrd) Most Strikeouts 383 (MLB Record). 1.973 (Nolan Ryan) Fewest Strikeouts★ 65. 1983 (Tommy John) Most Games, 10-or-more Strikeouts 23. 1.973 (Nolan Ryan) Most Home Runs 40. 2002 (Ramon Ortiz) Most Hit Batsmen 21. 1.996 (Shawn Boskie) Most Wild Pitches (as Starter) 22. 2014 (Garrett Richards) Most Wild Pitches (as Reliever) 13. 2.004 (Kevin Gregg) Most 1-0 Victories 6. 1.964 (Dean Chance) Most Games Finished 69. 2008 (Francisco Rodriguez) Highest Won-Lost Percentage (min. 15 decisions) .800 (20-5). 2012 (Jered Weaver) .800 (16-4) .2014 (Matt Shoemaker)		
Most Strikeouts 383 (MLB Record). 1973 (Nolan Ryan) Fewest Strikeouts★ 65. 1983 (Tommy John) 1973 (Clyde Wright) 1973 (Clyde Wright) Most Games, 10-or-more Strikeouts. 23. 1973 (Nolan Ryan) Most Home Runs. 40. 2002 (Ramon Ortiz) 1996 (Shawn Boskie) 1996 (Shawn Boskie) Most Hit Batsmen. 21. 1969 (Tom Murphy) Most Wild Pitches (as Starter) 22. 2014 (Garrett Richards) Most Hit Batsmen. 13. 20024 (Kevin Gregg) Most 1-0 Victories. 6. 1964 (Dean Chance) Most Games Finished 69. 2008 (Francisco Rodríguez) Highest Won-Lost Percentage (min. 15 decisions) 800 (20-5). 2012 (Jered Weaver) 800 (16-4) 2014 (Matt Shoemaker)		
Fewest Strikeouts★ 65 1983 (Tommy John) 1973 (Clyde Wright) 1973 (Clyde Wright) Most Games, 10-or-more Strikeouts 23 1973 (Nolan Ryan) Most Home Runs 40 2002 (Ramon Ortiz) Most Hit Batsmen 21 1996 (Shawn Boskie) Most Wild Pitches (as Starter) 22 2014 (Gerrett Richards) Most Wild Pitches (as Reliever) 13 2004 (Kevin Gregg) Most 1-0 Victories 6 1964 (Dean Chance) Most Games Finished 69 2008 (Francisco Rodriguez) Highest Won-Lost Percentage (min. 15 decisions) 800 (20-5) 2012 (Jered Weaver) 800 (16-4) 2014 (Matt Shoemaker)		
1973 Clyde Wright		
Most Games, 10-or-more Strikeouts 23 1973 (Nolan Ryan) Most Home Runs 40 2002 (Ramon Ortiz) 1996 (Shawn Boskie) 1996 (Shawn Boskie) Most Hit Batsmen 21 1969 (Tom Murphy) Most Wild Pitches (as Starter) 22 2014 (Garrett Richards) Most Wild Pitches (as Reliever) 13 2002 (Kevin Gregg) Most 1-0 Victories 6 1964 (Dean Chance) Most Games Finished 69 2008 (Francisco Rodríguez) Highest Won-Lost Percentage (min. 15 decisions) 800 (20-5) 2012 (Jered Weaver) 800 (16-4) 2014 (Matt Shoemaker)		1973 (Clyde Wright)
Most Home Runs 40. 2002 (Ramon Ortiz) Most Hit Batsmen 1996 (Shawn Boskie) Most Wild Pitches (as Starter) 21. 1969 (Tom Murphy) Most Wild Pitches (as Reliever) 13. 2004 (Kevin Gregg) Most 1-0 Victories 6. 1964 (Dean Chance) Most Games Finished 69. 2008 (Francisco Rodriguez) Highest Won-Lost Percentage (min. 15 decisions) 800 (20-5). 2012 (Jered Weaver) 800 (16-4) 2014 (Matt Shoemaker)	Most Games, 10-or-more Strikeouts	23 1973 (Nolan Ryan)
Most Hit Batsmen 21 1969 (Tom Murphy) Most Wild Pitches (as Starter) 22 2014 (Garrett Richards) Most Wild Pitches (as Reliever) 13 2004 (Kevin Gregg) Most 1-0 Victories 6 1964 (Dean Chance) Most Games Finished 69 2008 (Francisco Rodríguez) Highest Won-Lost Percentage (min. 15 decisions) 800 (20-5) 2012 (Jered Weaver) 800 (16-4) 2014 (Matt Shoemaker)	Most Home Runs	40
Most Wild Pitches (as Starter) 22 .2014 (Garrett Richards) Most Wild Pitches (as Reliever) 13 .2004 (Kevin Gregg) Most 1-0 Victories 6 .1964 (Dean Chance) Most Games Finished 69 .2008 (Francisco Rodriguez) Highest Won-Lost Percentage (min. 15 decisions) .800 (20-5) .2012 (Jered Weaver) .800 (16-4) .2014 (Matt Shoemaker)		1996 (Shawn Boskie)
Most Wild Pitches (as Reliever) 13 .2004 (Kevin Gregg) Most 1-0 Victories 6 .1964 (Dean Chance) Most Games Finished 69 .2008 (Francisco Rodriguez) Highest Won-Lost Percentage (min. 15 decisions) .800 (20-5) .2012 (Jered Weaver) .800 (16-4) .2014 (Matt Shoemaker)		
Most 1-0 Victories 6. .1964 (Dean Chance) Most Games Finished 69. .2008 (Francisco Rodriguez) Highest Won-Lost Percentage (min. 15 decisions) .800 (20-5). .2012 (Jered Weaver) .800 (16-4) .2014 (Matt Shoemaker)		
Most Games Finished 69 2008 (Francisco Rodriguez) Highest Won-Lost Percentage (min. 15 decisions) .800 (20-5) 2012 (Jered Weaver) .800 (16-4) .2014 (Matt Shoemaker)		
Highest Won-Lost Percentage (min. 15 decisions) .800 (20-5) 2012 (Jered Weaver) .800 (16-4) .2014 (Matt Shoemaker)		
	Highest Won-Lost Percentage (min. 15 decisions)	0 (20-5)
		0 (16-4)

★Based on 200-or-more innings pitched

ANGELS RECORDS GAME



		···
CLU	B GENER	AL
Players Used, Game	25.	
		1986 (Sept. 10 at CLE)
Longest Game Time, Home (9 innings)	4:21.	
Longest Game Time, Road (9 innings)	4:33.	
Shortest Game Time, Home (9 innings)	1:31.	1972 (May 6 vs. MIL)
Shortest Game Time, Road (9 innings)	1:38.	1963 (Sept. 25 at NYY)
Longest Game Time, Extra-Innings, Home	6:32.	
Longest Game Time, Extra-Innings, Road	6:32.	2013 (Apr. 29 at OAK; 19 inn.)
Longest Game, Innings, Home	20.	
Longest Game, Innings, Road	20.	1971 (July 9 at OAK)
Most Left On Base (9 innings)	17.	
		1982 (Sept. 18 at TOR)
Most Left On Base, Extra-Innings		
Most Double Plays Turned by Angels	6.	1998 (May 12 at CWS)
		1975 (Aug. 8 vs. NYY)
		1966 (May 1 at BOS)
		1963 (Aug. 23 at WAS)
Largest Winning Margin	. 22 (24-2).	1979 (Aug. 25 at TOR)
Largest Winning Margin, Home		
Largest Losing Margin	. 18 (21-3).	
Largest Deficit Overcome, Win	8.	
		1986 (Aug. 29 vs. DET; 13-12 win; Trailed 3-11 after 6 1/2 inn.)
Largest Deficit Overcome, Loss		
Most Runs, Both Clubs		
Most Errors, 9 innings		
Most Errors, Extra-Innings	6.	1963 (Apr. 16 at MIN - 13 inn.)

CLUB BATTING		
Most Runs	24 (24-2)	1979 (Aug. 25 at TOR)
Most Runs, Home		
Most Runs, Inning		1997 (May 12 vs. CWS - 7th inn.)
		1978 (Sept. 14 at TEX - 9th inn.)
Most Runs, Extra Inning (Single Inning)		
Most Hits		
		1979 (Aug. 25 at TOR)
Most Hits, Inning		1997 (May 12 vs. CWS - 7th inn.)
		1966 (Apr. 30 at BOS - 8th inn.)
Most Hits, First Inning		
Most Total Bases		
Most Total Bases, Inning		1966 (Apr. 30 at BOS - 8th inn.)
Most One-Base Hits		1967 (Aug. 23 at CLE)
Most Two-Base Hits		
Most Three-Base Hits	. 3 (16th time)	
Most Home Runs		
Most Home Runs, Inning	4	2000 (May 28 at KC - 5th inn.)
Most Home Runs, Both Clubs		
Most Walks, 9 Innings		2000 (Sept. 23 at TEX)
Most Walks, Extra-Innings		
Most Strikeouts, 9 Innings		
Most Strikeouts, Extra-Innings		
Most Stolen Bases	7	1981 (Aug. 25 vs. BOS)
Most Stolen Bases, Inning	4	(last time) 1997 (June 28 at SEA, 7th inn.)
Most Steals of Home		
Most Steals by Opponent	8	2016 (Aug. 12 at CLE)
Most Extra-Base Hits		1980 (June 20 at BOS)
		1979 (Aug. 25 at TOR)
Most Pinch-Hitters Used	7	1968 (Sept. 4 vs. CLE)



ANGELS RECORDS GAME

CLUB PITCHING		
Most Runs Allowed	21	
		2000 (Sept. 30 vs. SEA)
Most Runs Allowed, Home		
Most Runs Allowed, Road	21	
Most Runs Allowed, Inning	13	
		1990 (July 8 at MIL - 5th inn.)
Most Hits Allowed	26	
Most Hits Allowed, Inning		1990 (July 8 at MIL - 5th inn.)
Most Two-Base Hits Allowed		
		1980 (Aug. 28 at BAL)
Most Home Runs Allowed		
		1996 (June 27 vs. OAK)
Most Home Runs Allowed, Inning	4	2000 (May 26 at KC - 6th inn.)
		1995 (Sept. 5 at BAL - 2nd inn.)
		1963 (July 31 at CLE - 3rd inn.)
Most Base on Balls Allowed, 9 Innings		
Most Base on Balls Allowed, Extra-Innings		
		1992 (July 12 at DET, 10 inn.)
Most Strikeouts, 9 Innings	20	
Most Strikeouts, Extra-Innings	26	2004 (June 8 vs. MIL, 17 inn.)
Most Hit Batsmen	5	
		2001 (June 7 vs. OAK)
Most Wild Pitches	6	
		1991 (Apr. 13 at MIN)
Most Pitchers Used, 9 Innings		
Most Pitchers Used, Extra-Innings		

	1992 (July 12 at DET, 10 inn.)
Most Hit Batsmen	
	2001 (June 7 vs. OAK)
Most Wild Pitches	
	1991 (Apr. 13 at MIN)
Most Pitchers Used 9 Innings	
Wost Fitchers Osed, Extra-Infillings	
	INDIVIDUAL BATTING
Most At-Bats (9 inn.)	Jim Edmonds
WOSE AC DUCS (5 MILL)	Wally Joyner
	Don Baylor
	Albie Pearson
Most At-Bats (Extras)9	Albert Pujols
MOSt At Bats (Extras)	Brendan Harris, Howie Kendrick
	Don Baylor
Most Runs5	
Wost Kulis	Mark Trumbo
	Erick Aybar
	Tim Salmon. 1998 (Apr. 12 at CLE)
Most Hits	C.J. Cron
WOSE THES	Chone Figgins
	Garret Anderson
Most Hits, Inning	Several times; last - Phil Gosselin
Most Hits, Extra-Innings	Garret Anderson
Most Two-Base Hits	Several times; last - David Fletcher
Most Three-Base Hits	Several times; last - Shohei Ohtani
Most Home Runs, Game	Torii Hunter
Wost frome Runs, Game	Garret Anderson
	Troy Glaus
	Dave Winfield
	Wally Joyner
	Reggie Jackson
	Doug DeCinces
	1982 (Aug. 3 vs. MIN)
	Fred Patek
	Carney Lansford
	Lerov Stanton
	Lee Thomas
Most Extra-Base Hits	11 times; last - Mike Trout
Most Total Bases	Dave Winfield
Most RBI	Garret Anderson
Most Base on Balls, 9 Innings 4	Several times; last - Shohei Ohtani
Most Base on Balls, Extra Innings 5	Albie Pearson
	1961 (June 25 vs. BAL - 15 inn.)
Most Intentional Base on Balls3	7 times; last - Mike Trout
Most Strikeouts, 9 Innings 4	Several times, last - Phil Gosselin
Most Strikeouts, Extra-Innings 6	Bill Cowan
	Rick Reichardt
Most Grounded Into Double Plays3	4 times; last - Josh Hamilton
Most Stolen Bases	4 times; last - Cameron Maybin
Most Caught Stealing3	Luis Polonia
Players Hitting for Cycle	Shohei Ohtani
	Mike Trout
	Chone Figgins
	Jeff DaVanon
	Dave Winfield
	Dan Ford
	Jim Fregosi (Twice)

ANGELS RECORDS GAME



5-for-5 Game	. Mike Trout
	2018 (May 26 at NYY) Yunel Escobar
	2016 (July 26 at KC)
	Erick Aybar 2015 (July 3, 2015 at TEX) Mark Trumbo 2013 (Sept. 10 at TOR)
	Bobby Abreu 2011 (Apr. 3 at KC)
	Kendrys Morales
	Casey Kotchman 2008 (July 23 vs. CLE) Chone Figgins 2007 (June 18 vs. HOU - 6-for-6)
	David Eckstein
	Darin Erstad
	Tim Salmon 2002 (July 19 vs. SEA) Mo Vaughn 2000 (May 24 at MIN)
	Gary DiSarcina
	1998 (June 13 at TEX)
	Darin Erstad .1998 (June 9 at ARI) Rex Hudler .1996 (May 26 vs. BOS)
	Tony Phillips
	Chili Davis 1995 (May 10 vs. TEX) Chris Turner 1994 (July 5 at BOS)
	Chris Turner
	Tim Salmon. 1994 (May 13 at SEA) Dave Winfield 1991 (June 24 at KC)
	Dave Gallagher
	Bob Boone
	Juan Beniquez 1984 (May 29 vs. NYY) Rod Carew 1981 (Aug. 21 vs. CLE)
	Rick Burleson
	Dickie Thon. 1980 (May 28 vs. TEX) Brian Downing 1979 (Apr. 15 at OAK)
	Brian Downing 1979 (Apr. 15 at OAK) Mario Guerrero 1977 (June 14 at MIN)
	Richie Scheinblum
	Tom Satriano
	Lee Thomas
	INDIVIDUAL PITCHING
Perfect Game	.Mike Witt
No-Hitters, Angels (Incl. combined)	Taylor Cole, Félix Peña .2019 (July 12 vs. SEA) Jered Weaver .2012 (May 2 vs. MIN)
	Ervin Santana
	Jered Weaver, Jose Arredondo (unofficial)
	Mike Witt. 1984 (Sept. 30 at TEX. Perfect Game) Nolan Ryan 1975 (June 1 vs. BAL)
	Nolan Ryan
	1974 (Sept. 28 vs. MIN) 1973 (July 15 at DET)
	1973 (May 15 at KC)
	Clyde Wright 1970 (July 3 vs. OAK) Bo Belinsky 1962 (May 5 vs. BAL)
No-Hitters, Opponents (incl. combined)	.Eric Milton
	Kenny Rogers
	Joe Cowley. .1986 (Sept. 19 vs. CWS) Bert Blyleven. .1977 (Sept. 22 vs. CLE)
	Dennis Eckersley
	Vida Blue
	Paul Lindblad
	Rollie Fingers
One-Hitters, Angels (individual) 19	Earl Wilson
One-Hitters, Opponents (individual) 23	(last time - Andrew Heaney) 2018 (June 5 vs. KC) (last time - Mike Leake) 2019 (July 19 at SEA)
Most Earned Runs Allowed	Scott Kazmir
Wost files Allowed	John Lackey 2008 (July 10 at TEX - 5.2 IP) Paul Hartzell 1976 (Sept. 9 at KC - 8.2 IP)
Most Home Runs Allowed 5	Nick Tropeano
Most Base on Balls, 9 Innings 10	Willie Fraser 1988 (Aug. 16 at NYY) Andy Hassler 1974 (Sept. 4 at OAK)
	Nolan Ryan 1974 (Apr. 5 at CWS)
Most Base on Balls, Extra-Innings 11	
	Rudy May
Most Base on Balls, Inning (No IBB) 5 Most Strikeouts, 9 Innings	Nolan Ryan 1974 (Apr. 5 at CWS) Rudy May 1973 (Sept. 17 at OAK - 12.2 IP) (last time - Zack Greinke) 2012 (Aug. 8 at OAK) Nolan Ryan 1974 (Aug. 12 vs. BOS)
Most Base on Balls, Inning (No IBB) 5 Most Strikeouts, 9 Innings 19 Most Strikeouts, Extra-Innings	Nolan Ryan
Most Strikeouts, 9 Innings 19	Nolan Ryan
Most Strikeouts, 9 Innings 19	Nolan Ryan 1974 (Aug. 12 vs. BOS) Nolan Ryan 1997 (June 8 vs. ToR. 10 IP) 1974 (Aug. 20 vs. DET - 11 IP) 1974 (June 14 vs. BOS - 13 IP) Luke Bard 2019 (Apr. 22 vs. NYY)
Most Strikeouts, 9 Innings	Nolan Ryan
Most Strikeouts, 9 Innings	Nolan Ryan
Most Strikeouts, 9 Innings 19 Most Strikeouts, Extra-Innings 19 Most Strikeouts, Inning 4	Nolan Ryan
Most Strikeouts, 9 Innings	Nolan Ryan 1974 (Aug. 12 vs. BOS)
Most Strikeouts, 9 Innings 19 Most Strikeouts, Extra-Innings 19 Most Strikeouts, Inning 4	Nolan Ryan 1974 (Aug. 12 vs. BOS)
Most Strikeouts, 9 Innings 19 Most Strikeouts, Extra-Innings 19 Most Strikeouts, Inning 4 Most Hit Batsmen 4	Nolan Ryan 1974 (Aug. 12 vs. BOS)
Most Strikeouts, 9 Innings 19 Most Strikeouts, Extra-Innings 19 Most Strikeouts, Inning 4	Nolan Ryan 1974 (Aug. 12 vs. BOS)





ANGELS RECORDS CONSECUTIVE

CLUB GENERAL
Games Won 11 .1964 (June 16-26) Games Won, Home 12 .1967 (July 4-Aug. 4) Games Won, Road 11 .2018 (Mar. 30-Apr. 24) 1988 (July 6-Aug. 2) .1988 (July 6-Aug. 2)
Games Won Vs. One Club 14 vs. DET (May 8, 2002-Aug. 23, 2003) Games Won vs. One Club, Home 11 vs. DET (May 8, 2002-May 5, 2004) Games Won vs. One Club, Road 9 vs. KC Royals (Aug. 29, 2003-July 3, 2005)
Vs. KC A's (July 25, 1965-May 2, 1965
Hits, Game (No BB/SF/HBP)
2002 (Aug. 31 vs. BAL - 2nd inn.) 1998 (July 29 vs. NYY - 4th inn.) 1998 (Aug. 27 vs. NYY - 2nd inn.) 1979 (May 13 at NYY - 9th inn.) Consecutive Batters Reaching Base Safely, Game. 10. 1979 (July 4 vs. OAK - 8th inn.)
1978 (Sept. 14 at TEX - 9th inn.)
Games with a Home Run
Stolen Bases 14 1975 (Apr. 27-May 11)
CLUB PITCHING Complete Games 7 .1972 (Sept. 21-27) Shutouts 3 .1974 (Sept. 28-Oct. 1)
1965 (July 9-11) Shutout Innings Pitched 32.2. 1974 (Sept. 28-Oct. 2) Games With Save 6 2005 (Sept. 17-23)
1996 June 10-15 Innings, No Home Runs
Sames Played

ANGELS RECORDS CONSECUTIVE



	INDIVIDUAL PITCHING
Games Won14	Chuck Finley
Games Won, Season	Jarrod Washburn
Games Won, Start of Season9	Jered Weaver (12 starts)
Games Won, Reliever10	Darren Oliver
	Jack Sanford
Complete Games Won7	Nolan Ryan
Games Lost	Andy Hassler
Games Appeared7	Clyde Wright
Complete Games	Frank Tanana
Shutouts3	Nolan Ryan
	Rudy May
	Nolan Ryan
	Jim McGlothlin
	Dean ChanceJuly 11-19, 1964
Shutout Innings	Jim McGlothlin
Innings, No Home Runs	Greg Minton
Strikeouts8	Cam Bedrosian
	Nolan Ryan
	1972 (July 9 vs. Boston)
Strikeouts, Two Consecutive Games 32	Nolan Ryan
Strikeouts, Three Consecutive Games 47	Nolan Ryan
	& Aug. 20 vs. DET - 19)
Saves25	Francisco Rodriguez

ROOKIE SEASON

INDIVIDUAL BAT	TING (QUALIFIED FOR BATT)	ING TITLE)
Highest Average		
Highest On-Base Percentage	399	2012 (Mike Trout)
Highest Slugging Percentage	564	2012 (Mike Trout)
Highest OPS	963	2012 (Mike Trout)
Most Games	162	1964 (Bobby Knoop)
Most At-Bats		1987 (Devon White)
Most Runs	129	2012 (Mike Trout)
Most Hits	182	2012 (Mike Trout)
Most Multi-Hit Games	56	2012 (Mike Trout)
Most Extra-Base Hits	67	1993 (Tim Salmon)
Most Two-Base Hits		1993 (Tim Salmon)
Most Three-Base Hits		2000 (Adam Kennedy)
Most Home Runs		1993 (Tim Salmon)
Most Consecutive Games w/ One-or-More HR	4 (5 total)	1993 (Tim Salmon; Aug. 16-19)
Most Total Bases	315	2012 (Mike Trout)
Most Runs Batted In	100	1986 (Wally Joyner)
Most Game-Winning RBI		1986 (Wally Joyner)
Most Stolen Bases	49	2012 (Mike Trout)
Longest Hitting Streak	21	
Most Sacrifice Hits		2001 (David Eckstein)
Most Sacrifice Flies		1986 (Wally Joyner)
Most Hit by Pitch	21	
Most Base on Balls	82	1993 (Tim Salmon)
Most Strikeouts	139	2012 (Mike Trout)

LONGEST HITTING STREAKS IN ANGELS HISTORY

- 28 Garret Anderson (1998) 26 - David Fletcher (2021)
- 25 Rod Carew (1982)
- 23 Garret Anderson (2008) Jim Edmonds (1995)
- 22 Sandy Alomar (1970)
- 21 Darin Erstad (2005) Robb Quinlan (2004) Randy Velarde (1996) Bobby Grich (1981)
- 20 Kendrys Morales (2009) Vladimir Guerrero (2006) Tim Salmon (2003)
- Bobby Grich (1979) 19 - Rod Carew (1982)
- 18 Howie Kendrick (2011) Torii Hunter (2011)
 - David Eckstein (2004)
 - Chad Curtis (1993) Fred Lynn (1982)
 - Rod Carew (1980) Sandy Alomar (1971)
 - Buck Rodgers (1964)





ANGELS RECORDS ROOKIE SEASON

STARTERS	(BASED ON 200-OR-MORE INNINGS PIT	CHED)
Lowest ERA		
Most Games Won	16	
Best Winning Pct	800 (16-4)	
Consecutive Wins to Start Career		2006 (Jered Weaver)
Most Games Lost	19	1974 (Frank Tanana)
Fewest Games Lost	10	1987 (Willie Fraser)
		1962 (Dean Chance)
Most Games ★	39	
Most Starts		
Most Complete Games		
Most Innings Pitched		
Most Hits Allowed		
Fewest Hits Allowed	185	
Most Runs Allowed		
Fewest Runs Allowed		
Most Earned Runs		
Fewest Earned Runs		
Most Base on Balls		
Fewest Base on Balls		
Most Strikeouts	180	
		1961 (Ken McBride)
Most Shutouts		
Lowest Batting Average Against	233	
No-Hitter	Bo Belinsky	
+ Tanana's total includes four relief annearance	,	, , ,

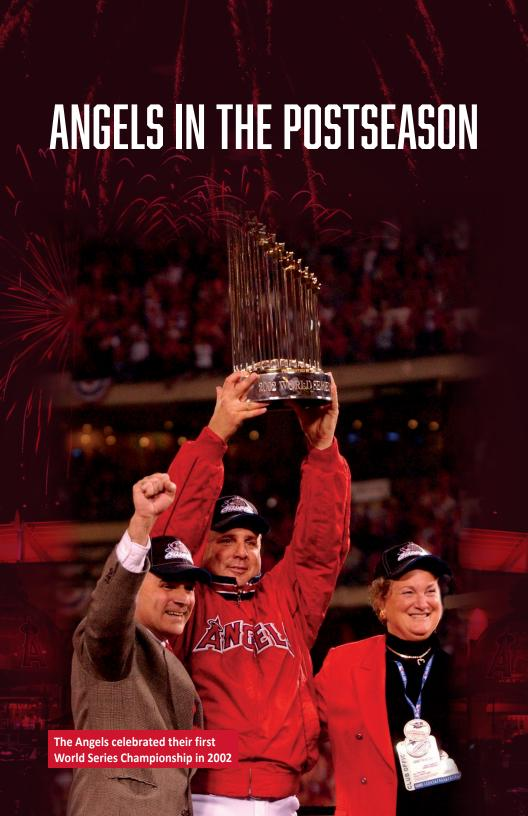
[★] Tanana's total includes four relief appearances.

ROOKIE SEASON

RELIEVERS	(BASED ON 40-OR-MORE GAMES)	
Lowest ERA		
Most Games Won		1979 (Mark Clear)
Most Games	75	
Most Saves	32	
Most Innings Pitched		1987 (DeWayne Buice)
Most Hits Allowed		1982 (Luis Sanchez)
Fewest Hits Allowed	32	2002 (Brendan Donnelly)
Most Runs Allowed	48	1979 (Mark Clear)
Fewest Runs Allowed		
		1969 (Ken Tatum)
Most Earned Runs		1979 (Mark Clear)
Fewest Earned Runs		2008 (Jose Arredondo)
Most Base on Balls	68	
Fewest Base on Balls		2016 (Deolis Guerra)
Most Strikeouts	109	1987 (DeWayne Buice)
Most Home Runs Allowed		2018 (Noé Ramirez)
Lowest Batting Average Against	147	1995 (Troy Percival)

BEST ANGELS CAREER EARNED RUN AVERAGES (MIN. 500 IP)

	NABAT	FD.A	CC.	ININI	FD
	NAME	ERA	GS	INN	ER
1.	Andy Messersmith	2.78	123	972.1	300
2.	Dean Chance	2.83	168	1236.2	389
3.	Troy Percival	2.99	0	586.2	195
4.	Nolan Ryan	3.07	288	2181.1	743
5.	Frank Tanana	3.08	218	1615.1	553
6.	George Brunet	3.13	157	1047.1	364
7.	Scot Shields	3.18	15	697.0	246
8.	Paul Hartzell	3.27	50	512.1	186
9.	Clyde Wright	3.28	189	1403.1	512
10.	Jim McGlothlin	3.37	110	692.1	259





1979 CALIFORNIA ANGELS

Following entry into the American League as an expansion club in 1961, the first postseason berth for the Angels franchise came in 1979. The Angels featured an offense that led the American League in runs scored with 866 and registered a .282 team average, both marks establishing club records.

The magical season, considered by Owner Gene Autry as one of his proudest memories, was led by the MVP season of Don Baylor who recorded a .296 average with 36 home runs, and a league-leading 162 games played, 120 runs scored and 139 RBI. His 28 RBI in April set a league record, while his 34 RBI in July established a club record. Baylor's accomplishments led to his selection as A.L. "Player of the Month" twice in '79.

Baylor, Dan Ford (101) and Bobby Grich (101) paced the club in RBI, while Baylor, Ford (100) and Carney Lansford (114) led the club in runs scored. The season would mark the first in an Angels' uniform for future Hall of Famer Rod Carew and the last for another headed to the Hall in Nolan Ryan.

The season featured countless memorable moments, both from an individual and team perspective. During an impressive three-game series prior to the All-Star break, the Angels swept the defending World Champion New York Yankees. Ryan would be denied his fifth no-hitter with the Angels in the ninth inning of a 6-1 win, July 13. Three home runs and a five-run eighth against Cleveland, Aug. 31 aided a 9-8 win that would put the club into first to stay. Frank Tanana was on the mound Sept. 25, collecting a 4-1 division-clinching victory against Kansas City, solidifying the Angels' first trip to the American League Championship Series.

Despite leading in each of the first three games of the ALCS against Baltimore, the Angels were defeated by the Orioles, three games to one. Their performance against a club that finished regular season play with a 102-57 record was more than most expected.

In Game One at Baltimore, pinch-hitter John Lowenstein's three-run homer in the bottom of the 10th was the decisive blow in a 6-3 Baltimore win. California battled back from a 9-1 deficit in Game Two, scoring six runs in the final three innings during a 9-8 loss in Memorial Stadium.

Larry Harlow's dramatic run-scoring double in the bottom of the ninth in Anaheim in Game Three accounted for the only California win as the Orioles, behind Scott McGregor's six-hitter, won Game Four, 8-0.



A slogan often seen and heard during the 1979 campaign.





1979 ALCS - BALTIMORE VS. CALIFORNIA

(BEST-OF-FIVE)

AME 1 - Wednesday	October 3 at Baltimore	(N)

CALIFORNIA 0 0 0 O 1 0 3 1 1 1 BALTIMORE 0 0 2 1 0 0 0 0 3 Ryan, Montague (8), and Downing; Palmer, Stanhouse (10) and Dempsey. WP—Stanhouse. LP—Montague. GWRBI—Lowenstein. HR—Ford, Lowenstein.

Time-3:10 Attendance-52,787

GAME 2 - Thursday, October 4 at Baltimore (D)

1 0 CALIFORNIA 0 n 0 1 1 3 2 8 10 1 4 0 0 0 0 0 9 BALTIMORE 4 1 х 11 1 Frost, Clear (2), Aase (8) and Downing; Flanagan, Stanhouse (8) and Dempsey. WP—Flanagan. LP—Frost. SV—Stanhouse. GWRBI—Kelly. HR—

Time-2:51 Attendance-52,108

GAME 3 - Friday, October 5 at California (N)

0 0 0 3 CALIFORNIA Ω Ω n n 1 1 Ω Ω n 2 D.Martinez, Stanhouse (9) and Skaggs; Tanana, Aase (6) and Downing. WP-Aase. LP-Stanhouse. GWRBI-Harlow. HR-Baylor. Time-2:59 Attendance-43.199

GAME 4 - Saturday, October 6 at California (D)

BALTIMORE 0 0 0 0 8 12 1 CALIFORNIA 0 0 0 0 0 0 0 0 0 0 McGregor and Dempsey; Knapp, LaRoche (3), Frost (4), Montague (7), Barlow (9) and Downing. WP-McGregor. LP-Knapp. GWRBI-Singleton. HR-Kelly.

Time-2:56 Attendance-43,199

ANGELS 1979 CHAMPIONSHIP SERIES STATISTICS

PLAYER-POSITION		G	AB	R	н	2B	3B	HR	RBI	AVG
Davis, ph		2	2	1	1	1	0	0	0	.500
Carew, 1b		4	17	4	7	3	0	0	1	.412
Ford, rf		4	17	2	5	1	0	2	4	.294
Lansford, 3b		4	17	2	5	0	0	0	3	.294
Miller, cf		4	16	2	4	0	0	0	0	.250
Downing, c		4	15	1	3	0	0	0	1	.200
Baylor, dh-lf		4	16	2	3	0	0	1	2	.188
Grich, 2b		4	13	0	2	1	0	0	2	.154
Harlow, If-ph		3	8	0	1	1	0	0	1	.125
Anderson, ss		4	11	0	1	0	0	0	0	.091
Thon, pr-ss		1	0	1	0	0	0	0	0	.000
Campaneris, ss		1	0	0	0	0	0	0	0	.000
Rettenmund, ph-dh		2	2	0	0	0	0	0	0	.000
Clark, If		1	3	0	0	0	0	0	0	.000
Totals		4	137	15	32	7	0	3	14	.234
PITCHER	G	IP	н	R	ER	ВВ	so	w	L	ERA
Barlow	1	1	0	0	0	0	0	0	0	0.00
Ryan	1	7	4	3	1	3	8	0	0	1.29
Aase	2	5	4	1	1	2	6	1	0	1.80
Tanana	1	5	6	2	2	2	3	0	0	3.60
Clear	1	5.2	4	3	3	2	3	0	0	4.76
LaRoche	1	1.1	2	1	1	1	1	0	0	6.75
Knapp	1	2.1	5	2	2	1	0	0	1	7.71
Montague	2	4	4	4	4	2	2	0	1	9.00
Frost	2	4.1	8	10	9	5	1	0	1	18.69
Totals	4	35.2	37	26	23	18	24	1	3	5.80

No shutouts or saves.





1982 CALIFORNIA ANGELS

Considered by many as the best team in club history, the 1982 Angels were a solid group of established veterans and stars. In fact, the club boasted four former American League Most Valuable Players in the lineup (Don Baylor, Rod Carew, Reggie Jackson and Fred Lynn).

The '82 version of the Angels featured a punishing offense that saw nine players register at least 100 hits. Victory was especially satisfying for manager Gene Mauch, who last tasted success with the Philadelphia Phillies in 1964. Despite winning 93 games, the race for postseason play with Kansas City came down to the second to final game of the season when the Angels defeated Texas at home, 6-4.

It was the 1982 Angels, led by Baylor, who asked to have uniform No. 26 retired in order to honor Owner Gene Autry as the 26th player on the club. The gesture came on the final day of the season.

Each of California's nine starting position players registered at least 138 games played while five of them played 150-or-more games (Brian Downing - 158, Baylor - 157, Doug DeCinces & Reggie Jackson - 153 and Tim Foli - 150).

Outfielder Reggie Jackson, who ended his five tumultuous years with the Yankees by signing a four-year contract with the Angels, tied for the American League lead in home runs and set an Angels' record with 39. His 101 RBI also led the club.

Mauch's Angels used power and also created the phrase "little ball" as his offense led the A.L. with 114 sacrifice bunts. While Foli (26) and Bob Boone (23) combined for 49 sacrifices, 13 other Angels totaled at least one sacrifice, including Carew and Juan Beniquez, each with 16.

Two crowds of over 64,000 per game watched the Angels jump out to a 2-0 series lead against the Milwaukee Brewers. Baylor's five RBI in Game One led to an 8-3 triumph as left-hander Tommy John tossed a complete-game seven-hitter.

The following night, right-hander Bruce Kison limited Milwaukee to five hits during a 4-2 win in a game played in two hours and six minutes. The Angels had a commanding 2-0 series lead heading to Milwaukee.

With the series seemingly under control, the LCS shifted to County Stadium where the Brewers won Game Three, 5-3, behind a solid outing from Don Sutton. A pair of three-run innings and three California errors resulted in a 9-5 setback in Game Four, setting the stage for a dramatic and decisive Game Five. Cecil Cooper's two-run single in the seventh off Luis Sanchez was the difference in a 4-3 Brewers' series clinching win.

Despite not moving on to the World Series, outfielder Fred Lynn was honored as the series Most Valuable Player with his .611 average (11/18).



L-R: Fred Lynn, Don Baylor, Reggie Jackson, Rod Carew





1982 ALCS RECAP

CALIFORNIA ANGELS VS. MILWAUKEE BREWERS

			UALII	UINIIA	AIIU	LLO V	J. WILL	TOIL	LL DIVL 11	LIVO				
GAME 1 - Tuesday, C	October	5 at Ca	alifornia (D)										
MILWAUKEE	0	2	1	0	0	0	0	0	0		_	3	7	2
CALIFORNIA	1	0	4	2	1	0	0	0	х		_	8	10	0
Caldwell, Slaton (4),	Ladd (7)	, Berna	ard (8) and	Simmons;	John a	and Boo	ne. WP-J	ohn. LP	-Caldwell.	GWRBI-Bay	lor. HR—Th	nomas, L	ynn.	
Time-2:31	Atte	ndanc	e-64,406											
GAME 2 - Wednesda	v. Octo	ber 6 a	t California	a (D)										
MILWAUKEE	0	0	0	` 0	2	0	0	0	0		_	2	5	0
CALIFORNIA	0	2	1	1	0	0	0	0	X		_	4	6	0
Vuckovich and Simm	ons; Kis	on and	Boone. W	P—Kison.	LP—Vı	uckovich	. GWRBI—	Foli. HI	R—Re. Jacks	on, Molitor.				
Time-2:06	Atte	ndanc	e-64,179											
GAME 3 - Friday, Oc	tober 8	at Milv	waukee (D)											
CALIFORNIA	0	0	0 ,	0	0	0	0	3	0		_	3	8	0
MILWAUKEE	0	0	0	3	0	0	2	0	х		_	5	6	0
Zahn, Witt (4), Hassl	er (7), a	nd Boo	ne; Sutton	, Ladd (8)	and Sir	nmons.	WP-Sutto	on. LP-	-Zahn. SV—	Ladd. GWRBI	-Cooper. I	HR-Mo	litor, Bo	one.
Time—2:41	Atte	endanc	e-51,003											
GAME 4 - Saturday,	October	9 at N	/lilwaukee	(D)										
CALIFORNIA	0	0	0	0	0	1	0	4	0		_	5	5	3
MILWAUKEE	0	3	0	3	0	1	0	2	х		_	9	9	2
John, Goltz (4), Sanc	hez (8),	and Bo	one; Haas,	Slaton (8)	and S	immons	. WP—Haa	s. LP—	John. SV —	Slaton. GWRB	I—Brouha	rd. HR—	Baylor,	
Brouhard.														
Time—3:10	Atte	endanc	e-51,003											
GAME 5 - Sunday, O	ctober 1	LO at N	lilwaukee ((D)										
CALIFORNIA	1	0	1	1	0	0	0	0	0		_	3	11	1
MILWAUKEE	1	0	0	1	0	0	2	0	х		_	4	6	4
Kison, Sanchez (6), H	lassler (7) and	Boone; Vuo	kovich, M	cClure	(7), Lad	d (9) and 9	Simmor	ns. WP—Mc	Clure. LP—Sa	nchez. SV-	-Ladd. G	-WRBI	-
Cooper. HR—Oglivie														
Time—3:01	Atte	ndanc	e-54 968											

ANGELS 1982 LEAGUE CHAMPIONSHIP SERIES

PLAYER-POSITION		G	AB	R	Н	2B	3B	HR	RBI	AVG
Ro. Jackson, ph		1	1	0	1	0	0	0	0	1.000
Lynn, cf		5	18	5	11	2	0	1	5	.611
DeCinces, 3b		5	19	5	6	2	0	0	0	.316
Baylor, dh		5	17	2	5	1	1	1	10	.294
Boone, c		5	16	3	4	0	0	1	4	.250
Grich, 2b		5	15	1	3	1	0	0	1	.200
Carew, 1b		5	17	2	3	1	0	0	0	.176
Downing, If		5	19	3	3	1	0	0	0	.158
Foli, ss		5	16	0	2	0	0	0	1	.125
Re. Jackson, rf		5	18	2	2	0	0	1	2	.111
Beniquez, If		2	0	0	0	0	0	0	0	.000
Clark, rf		2	0	0	0	0	0	0	0	.000
TOTALS		5	157	23	40	8	1	4	23	.255
PITCHER	G	IP	н	R	ER	ВВ	so	w	L	ERA
Hassler	2	2.2	0	0	0	0	2	0	0	0.00
Kison	2	14	8	4	3	3	12	1	0	1.93
John	2	12.1	11	9	7	6	6	1	1	5.11
Witt	1	3	2	2	2	2	3	0	0	6.00
Sanchez	2	2.2	4	2	2	1	1	0	1	6.75
Goltz	1	3.2	4	3	3	2	2	0	0	7.36
Zahn	1	3.2	4	3	3	1	2	0	1	7.36
TOTALS	-	42	22	22	20	15	20	1	2	4 20

No shutouts or saves.





1986 CALIFORNIA ANGELS

The 1986 campaign was an exciting season featuring some of the most memorable performances in Club history. A dramatic American League Championship Series also resulted in one of the most memorable postseasons in baseball history.

Bolstered by several veterans such as Bob Boone, Rick Burleson, Doug DeCinces, Brian Downing, Bobby Grich and Reggie Jackson, '86 saw the emergence of a young first baseman named Wally Joyner who captivated the baseball world with his solid first-half performance after replacing the legendary Rod Carew.

An eventual runner-up in Rookie of the Year voting behind Jose Canseco, Joyner recorded a .290 average with 22 home runs and 100 RBI. His clutch hitting and spectacular defense made him a favorite among Angels' fans immediately. Fans around the country eventually showed much of the same fondness.

After finishing in second place, one game back, in 1985, the Angels vowed in spring training to make up that one game in '86. Combined with a solid offense, California's starting rotation of Kirk McCaskill (17-10), Mike Witt (18-10), Don Sutton (15-11) and John Candelaria (10-2 in 16 starts) enabled the ballclub to finish with a 92-70 record.


Defense also contributed as the Angels sported two Gold Glove winners in Bob Boone and Gary Pettis, while Dick Schofield played an equally solid shortstop.

On April 26, a game between California and Minnesota was delayed for nine minutes in the Metrodome when strong winds tore a hole in the Metrodome roof, causing suspended lights and speakers to sag toward the field. When the game resumed in the top of the ninth, California struck for a trio of two-run homers and a 7-6 win. On May 14, Jackson homered off Boston's Roger Clemens to move past Mickey Mantle on the all-time list with 537. Wally Joyner broke up Walt Terrell's bid for a no-hitter with two outs in the ninth during a 3-0 loss. For the second time in his career, Jackson hit three home runs in a game, Sept. 18 vs. Kansas City. At the age of 40 years and four months, he joined Stan Musial and Babe Ruth as the only 40-plus players to accomplish the feat.

The excitement of the regular season spilled into the ALCS as the Angels jumped out to a 3-1 series lead over Boston. An incredible come-from-behind win in Game 4 by California after trailing 3-0 in the bottom of the ninth enabled the Angels to find themselves one game away from the World Series.

With the Angels leading 5-2 in the ninth inning of Game 5, the Red Sox staged one of the most improbable comebacks in postseason history, winning 7-6 in 11 innings. After Don Baylor's ninth-inning home run pulled Boston to 5-4, Dave Henderson slammed a two-run homer off reliever Donnie Moore for a 6-5 lead. The Angels were within one strike of victory.

Despite having the score tied in the bottom of the ninth, the Red Sox were able to squeeze out of a bases-loaded, one-out situation and send the game into extra-innings. The Angels were unable to regain their magic in Games 6 & 7 in Boston as the Red Sox advanced to the World Series where they would later experience some of the same heartbreak that befell the Angels.



1986 California Angels





1986 ALCS RECAP

CALIFORNIA ANGELS VS. BOSTON RED SOX

			UALII	OIVI	ות חו	TULLO VO		, , , , ,	KLD 30	^					
GAME 1 - Tuesday, Oc	tober	7 at Bo	ston (N)												
CALIFORNIA	0	4	1	0	0	0	0	3	0			_	8	11	0
BOSTON	0	0	0	0	0	1	0	0	0			_	1	5	1
Witt and Boone; Clem-				and C	Gedmar	n. WP—Witt.	LP-C	lemen	s. GWRBI—	Jones.					
Time—2:52	Atte	ndance	-32,993												
GAME 2 - Wednesday	Octob	er 8 at	Boston (D)												
CALIFORNIA	0	0	0	1	1	0	0	0	0			_	2	11	3
BOSTON	1	1	0	0	1	0	3	3	x			_	9	13	2
McCaskill, Lucas (8), Co	orbett ((8) and	Boone; Hurst	and Ge	edman.	WP-Hurst.	LP-N	1cCaski	II. GWRBI-	Dw. Eva	ns. HR-	-Joyner, Ri	ce.		
Time-2:47	Atte	ndance	-32,786												
GAME 3 - Friday, Octo	har 10	at Cali	ifornia (D)												
BOSTON	0	1	0	0	0	0	0	2	0			_	3	9	1
CALIFORNIA	0	0	0	0	0	1	3	1	X			_	5	8	0
Boyd, Sambito (7), Sch	iraldi (Gedman: Cand							-Bovo	I. SV—N	Aoore, GW			
HR—Schofield, Pettis.		-,			,	- (-,				,.					
Time-2:48	Atte	ndance	-64.206												
CANAL A Cotomboo O		44 -44													
GAME 4 - Saturday, O				_			0	2	0	0	0		2	_	
CALIFORNIA	0	0	0	0	0	1	0	2	0	0	0 1	_	3 4	6 11	1 2
Clemens, Schiraldi (9)												I D_Schir			
Grich, HR—DeCinces.	anu Ge	cuman,	Sutton, Lucas	(7), гі	illey (o	i, corbett (6)	, 60011	e anu i	Nation (11)	. vvr—	Joi bett.	Lr—Julila	iiui. G	WIND!	
Time—3:50	Δtte	ndance	-64.223												
			. , .												
GAME 5 - Sunday, Oct				_	_	_	_	_	_	_			_		_
BOSTON	0	2	0	0	0	0	0	0	4	0	1	_	7	12	0
CALIFORNIA	0	0	1	0	0	2	2	0	1	0	0		6	13	0
Hurst, Stanley (7), Sam										one an	a Narro	n (10). WP	—Crav	wtora.	LP—
Moore. S—Schiraldi. G Time—3:54			nderson. HK— 2—64.223	Geam	ian, Bay	lor, D. Hend	erson,	Boone	, Gricn.						
Time=5.54	Atte	ilualice	:04,223												
GAME 6 - Tuesday, Oc															
CALIFORNIA	2	0	0	0	0	0	1	1	0			_	4	11	1
BOSTON	2	0	5	0	1	0	2	0	X			_	10	16	1
McCaskill, Lucas (3), Co	orbett	(4), Fin	ley (7) , Boone	and N	Narron	(8); Boyd, Sta	anley (8) and	Gedman. V	/P—Bo	/d. LP—	McCaskill.	GWRE	3I—Bar	rett.
HR—Downing.															
Time—3:23	Atte	ndance	-32,998												
GAME 7 - Wednesday,	Octob	er 15 a	at Boston (D)												
CALIFORNIA	0	0	0	0	0	0	0	1	0			_	1	6	2
BOSTON	0	3	0	4	0	0	1	0	х			_	8	8	1
Candelaria, Sutton (4),	Moor	e (8) ar	nd Boone; Clen	nens, S	Schiralo	li (8) and Ge	dman.	WP-C	Clemens. LP	—Cand	elaria. G	GWRBI—Ge	edman	. HR—	Rice,
Dw. Evans.															

Attendance-33,001 ANGELS 1986 LEAGUE CHAMPIONSHIP SERIES

ANGELS 1986	LEAGUE	CHAMPI	NM2HIL 21	EKIES						
PLAYER-POSITIO	N	G	AB	R	н	2B	3B	HR	RBI	AVG
Boone, c		7	22	4	10	0	0	1	2	.455
Burleson, ph-dh-2	b	4	11	0	3	0	0	0	0	.273
DeCinces, 3b		7	32	2	9	3	0	1	3	.281
Downing, If		7	27	2	6	0	0	1	7	.222
Grich, 2b-1b		6	24	1	5	0	0	1	3	.208
Hendrick, rf-1b		3	12	0	1	0	0	0	0	.083
Howell, ph		2	1	0	0	0	0	0	0	.000
Re. Jackson, dh		6	26	2	5	2	0	0	2	.192
Jones, rf-pr		6	17	4	3	1	0	0	2	.176
Joyner, 1b		3	11	3	5	2	0	1	2	.455
Narron, c-ph		4	2	1	1	0	0	0	0	.500
Pettis, cf		7	26	4	9	1	0	1	4	.346
Schofield, ss		7	30	4	9	1	0	1	2	.300
White, rf-pr		4	2	2	1	0	0	0	0	.500
Wilfong, 2b-ph		4	13	1	4	1	0	0	2	.308
TOTALS		7	256	30	71	11	0	7	29	.277
PITCHER	G	IP	н	R	ER	ВВ	SO	w	L	ERA
Candelaria	2	10.2	11	8	1	6	7	1	1	0.84
Corbett	3	6.2	9	4	4	2	2	1	0	5.40
Finley	3	2	1	0	0	0	1	0	0	0.00
Lucas	4	2.1	3	3	3	1	2	0	0	11.57
McCaskill	2	9.1	16	13	8	5	7	0	2	7.71
Moore	3	5	8	4	4	2	0	0	1	7.20
Ruhle	1	.2	2	2	1	0	0	0	0	13.50
Sutton	2	9.2	6	2	2	1	4	0	0	1.86

Witt

Time-2:39



8 **31**

ANGELS.COM



0

17.2

13 **69**

2.55 **3.94**

2002 SEASON

The Angels finished the 2002 campaign with a 99-63 record, claiming the American League Wild Card, finishing four games behind Oakland in the Western Division. The Club's 99 wins established a franchise record (surpassed in 2008 with 100). On April 23, the Halos sat at 6-14 (worst start in club history after 20 games), 10.5 games behind Seattle. After that, the Angels were 44 games above .500 (93-49) over their final 142 games.

SEASON NOTES: Angels tallied 43 comeback wins, 12 when trailing after six innings...Club posted three win streaks of eight-or-more games for first time in Club history...Halos finished first in A.L. with a Club-record tying .282 batting average (also 1979)...Angels finished with a 3.69 ERA, ranking second in Junior Circuit (Oakland, 3.68) and first in saves with a Club-record 54...Troy Percival led the way with 40 saves...Relievers posted a 27-16 mark and 2.98 ERA, the best ERA in the A.L. and second in MLB (Atlanta)...Jarrod Washburn set a club record for road wins (13) and the longest single-season win streak (12, Apr. 19-July 21)...Garret Anderson finished with a .306 average (194/638), 93 runs scored, 56 doubles, three triples, 29 home runs, 123 RBI, 30 walks and six stolen bases in 158 games to be named as team MVP, finishing fourth in A.L. MVP voting.

POSTSEASON

ALDS: In their first postseason appearance in 16 years, the Angels defeated the New York Yankees in the Division Series (three games to one) to claim the first postseason series victory in club history. The Angels dropped Game 1 in New York before rolling off three consecutive wins to move to the Championship Series. The offense scored 31 runs in four games and hit .376 (56-for-149), a record for a team in any postseason series.

DID YOU KNOW? The Angels finished with an 8-1 record at home during postseason play in 2002.

SÉRIES NOTES: In Game 1, Troy Glaus became the first Angel to collect two home runs in a postseason game and seventh player in Major League history to accomplish the feat in his first career playoff game...Francisco Rodriguez became the second pitcher in MLB history to win two playoff games before the age of 21 (also Fernando Valenzuela in 1981)...Rodriguez also became the first pitcher in MLB history to win two postseason games without owning a regular season victory...In Game 4, the club set a Division Series single-inning record with eight runs on a Major League postseason record 10 hits (also set by Philadelphia A's in Game 4 of 1929 World Series) during the fifth frame.

ALCS: The Angels defeated the Minnesota Twins (four games to one) to claim their first ever pennant and earn a spot in the Fall Classic. The franchise, established in 1961, had been tied with the Senators/Rangers franchise for longest tenure by an expansion team without reaching the World Series. It marked the first time in the history of the best-of-seven format that a team won four straight games after losing the opener in a Championship Series.

SERIES NOTES: Francisco Rodriguez became the first pitcher in Major League history to win his first three games in postseason play...In Game 5, the Angels scored 10 runs on 10 hits in the 7th inning establishing or tying several postseason records during the frame, including postseason marks for runs in an inning, singles in an inning and plate appearances in an inning...Adam Kennedy was named Most Valuable Player of the ALCS, the second Angel to be named ALCS MVP (also Fred Lynn in 1982 ALCS, the only MVP in ALCS history from the losing team)...

Kennedy became the third player in history to hit three home runs in an LCS contest in Game 5, the sixth time in postseason history that a player homered three times in a contest...The Angels' bullpen combined to allow four runs in 14.1 innings in the series, fanning 18 batters...Halo pitchers did not allow a home run in the series.

WORLD SERIES: The All-California Series matched the Angels with the San Francisco Giants in the 99th edition of the Fall Classic. 42 years of waiting for a World Series crown came to a close for Angels fans in Game 7 when Darin Erstad caught Kenny Lofton's fly ball with two on and two out in the top of the ninth inning to preserve the Angels 4-1 series clinching victory in front of 44,598 raucous fans. Game 7 win was keyed by Garret Anderson's three-run double in the third inning. John Lackey received the win, becoming just the second rookie pitcher to win Game 7 of the World Series (also accomplished by Babe Adams with Pittsburgh in 1909).

SERIES NOTES: At 20 years, 286 days, Francisco Rodriguez became the youngest pitcher ever to win a World Series contest in Game 2...The win was his fifth of postseason, tying Randy Johnson (2001) for the most ever in a single postseason...In Game 6, Angels' 6-5 comeback win was biggest ever by a team facing Series elimination...It marked second time in 2002 postseason the Club overcame a five-run deficit to win (also trailed 6-1 in Game 3 of ALDS to NYY and won 9-6), the first team ever to rally from two five-run deficits in a single postseason...With his three-run homer in the seventh inning of Game 6, Scott Spiezio tied Cleveland's Sandy Alomar Jr. (1997) for most RBI (19) in a single postseason...Angels' manager Mike Scioscia became the 28th individual to play for and manage a World Series Championship team...Angels became the first team since 1912 Boston Red Sox to win World Series with no players with previous World Series experience...Halo third baseman Troy Glaus was named MVP of the Fall Classic after hitting .385 (10/26) with seven runs, three doubles, three home runs and eight RBI in seven games - sixth player to hit a pair of home runs in his first World Series game.



A jubilant Troy Percival and Bengie Molina commence celebration of the Angels' first world title.





2002 ALDS RECAP

ANAHEIM ANGELS VS. NEW YORK YANKEES OCT. 1-5, 2002



GI

GAME 1 - Tuesday, October 1 at Bronx (N)

ANAHEIM 0 0 **NEW YORK** 0

E: Posada, DP: Anaheim 4: New York 2, LOB: Anaheim 8: New York 0, HR: Jeter (off Washburn), Giambi (off Washburn), White (off Washburn) Glaus 2 (off Clemens, off Mendoza), Williams (off Donnelly). SB: Erstad, Eckstein; Soriano. S: Erstad. GIDP: Anderson, Fullmer; Williams, Soriano, Posada, Giambi.

WP - Karsay, LP - Weber, S - Rivera. T-3:27 A-56,710

GAME 2 - Wednesday, October 2 at Bronx (N)

ANAHEIM 2 0 0 17 1 0 0 0 12 1 E: Gil; Jeter. DP: New York 1. LOB: Anaheim 8; New York 11. HR: Salmon (off Pettitte), Spiezio (off Pettitte), Jeter (off Appier), Soriano (off

Rodriguez), Anderson (off Hernandez), Glaus (off Hernandez). SB: Figgins. SF: Kennedy. HB: by Appier (Mondesi), by Percival (Soriano). WP - Rodriguez, LP - Hernandez, S - Percival. T-4:11A-56,695

GAME 3 - Friday, October 4 at Anaheim (N)

NFW YORK 3 0 3 0 6 0 ANAHEIM 0 0 1 3 9 12 0

LOB: New York 6; Anaheim 8. HR: Kennedy (off Mussina), Salmon (off Karsay). SB: Kennedy. S: BMolina, Eckstein. SF: Posada, Ventura; Kennedy. HB: by Mussina (Glaus), by Weaver (Eckstein); by Ortiz (Mondesi). WP: Ortiz.

WP - Rodriguez, LP - Stanton, S - Percival. T-3:52 A-45,072

GAME 4 - Saturday, October 5 at Anaheim (D)

NEW YORK 0 0 5 12 2 ANAHEIM Λ 0 8 0 0 0 9 15

E: Soriano, Wells; Glaus. DP: New York 2; Anaheim 2. LOB: New York 11; Anaheim 6. HR: Wooten (off Wells), Posada (off Donnelly). S: BMolina. SF: Jeter. GIDP: Williams, Ventura; Erstad 2. HB: by Washburn (Giambi). WP: Rodriguez.

WP - Washburn, LP - Wells, T-3:37 A-45.067

ANGELS 2002 DIVISION SERIES

																			GI	
PLAYER	AVG	G	AB	R	н	TB	2B	3B	HR	RBI	SH	SF	HP	BB	IBB	SO	SB	CS	DP	E
Anderson, G	.389	4	18	5	7	12	2	0	1	4	0	0	0	1	0	3	0	0	1	0
Eckstein, D	.278	4	18	2	5	5	0	0	0	1	1	0	1	0	0	0	1	0	0	0
Erstad, D	.421	4	19	4	8	10	2	0	0	2	1	0	0	0	0	1	1	0	2	0
Figgins, C	.000	1	0	1	0	0	0	0	0	0	0	0	0	0	0	0	1	0	0	0
Fullmer, B	.286	3	7	1	2	3	1	0	0	0	0	0	0	1	1	1	0	0	1	0
Gil, B	.800	2	5	1	4	4	0	0	0	1	0	0	0	0	0	0	0	0	0	1
Glaus, T	.313	4	16	4	5	14	0	0	3	3	0	0	1	1	1	3	0	0	0	1
Kennedy, A	.500	4	8	4	4	8	1	0	1	3	0	2	0	1	0	2	1	0	0	0
Molina, B	.267	4	15	0	4	6	2	0	0	2	2	0	0	0	0	1	0	0	1	0
Molina, J	.000	0	0	0	0	0	0	0	0	0	0	0	0	0	0	0	0	0	0	0
Ochoa, A	.000	3	0	0	0	0	0	0	0	0	0	0	0	0	0	0	0	0	0	0
Palmeiro, O	.000	0	0	0	0	0	0	0	0	0	0	0	0	0	0	0	0	0	0	0
Salmon, T	.263	4	19	3	5	12	1	0	2	7	0	0	0	1	0	5	0	0	0	0
Spiezio, S	.400	4	15	2	6	10	1	0	1	6	0	0	0	2	0	1	0	0	0	0
Wooten, S	.667	3	9	4	6	9	0	0	1	2	0	0	0	0	0	1	0	0	0	0
TOTALS	.376	4	149	31	56	93	10	0	9	31	4	2	2	7	2	18	4	0	5	2

																					OPP
PITCHER	W	L	ERA	G	GS	CG	GF	SHO	SV	IP	Н	R	ER	HR	HB	BB	IBB	SO	WP	BK	AVG
Appier, K	0	0	5.40	1	1	0	0	0	0	5.0	5	3	3	1	1	3	0	3	0	0	.250
Donnelly, B	0	0	13.50	3	0	0	1	0	0	2.0	3	3	3	2	0	1	0	2	0	0	.333
Lackey, J	0	0	0.00	1	0	0	0	0	0	3.0	3	0	0	0	0	1	0	3	0	0	.250
Ortiz, R	0	0	20.25	1	1	0	0	0	0	2.2	3	6	6	0	1	4	0	1	1	0	.333
Percival, T	0	0	5.40	3	0	0	3	0	2	3.1	6	2	2	0	1	0	0	4	0	0	.375
Rodriguez, F	2	0	3.18	3	0	0	0	0	0	5.2	2	2	2	1	0	2	0	8	1	0	.105
Schoeneweis, S	0	0	27.00	3	0	0	0	0	0	0.1	2	1	1	0	0	0	0	0	0	0	.667
Shields, S	0	0		0	0	0	0	0	0	0.0	0	0	0	0	0	0	0	0	0	0	.000
Washburn, J	1	0	3.75	2	2	0	0	0	0	12.0	12	6	5	3	1	3	0	4	0	0	.286
Weber, B	0	1	18.00	2	0	0	0	0	0	1.0	2	2	2	0	0	2	0	0	0	0	.400
TOTALS	3	1	6.17	4	4	0	4	0	2	35.0	38	25	24	7	4	16	0	25	2	0	.281

ANGELS.COM







2002 ALCS RECAP

ANAHEIM ANGELS VS. MINNESOTA TWINS OCT. 8-13, 2002



MINNESOTA E: Guzman. DP: Minneso WP - Mays, LP - Appier, S	0 0 0 1 ota 1. LOB: A	1 0 Anaheim 4; Mi	0 0 nnesot	0 1 a 7. S:	0 0 Hunter. SF:	0 0 Pierzyn	0 0 ski. GII	0 X DP: Salmon. HB: by Donne	— — Ily (Guzman)	1 2 . WP:	4 5 Appier	0 1
GAME 2 - Wednesday, C ANAHEIM MINNESOTA	October 9 at 1 3 0 0 im 2. LOB: A	0 0 Anaheim 6; Mii	0	0 0 a 7. HF	2 3 R: Erstad (off	0 0 f Reed),	0 0 Fullme	0 0 er (off Reed). SB: Spiezio, I	— — Kennedy. GII	6 3 DP: Hu	10 11 inter,	0
T—3:13 GAME 3 - Friday, Octobe MINNESOTA ANAHEIM	A—55,990 er 11 at Ana 0 0 0 1 nnesota 7; A	aheim (N) 0 0	0 0 : Ander	0 0 rson (o	0 0 ff Milton), G	1 0 Glaus (o	0 1 ff Rom	0 X ero). SB: Mohr. S: Gil. WP:	— — Santana. W	1 2 P - Ro	6 7 driguez	0 2 2,
ANAHEIM	0 0 0 0 P: Minneso	0	0 0 nesota	0 0 4; Ana	0 0 aheim 5. SB:	0 2 Erstad	0 5 . CS: Pi	1 X erzynski. S: Kennedy. HB: ł	— — Dy Radke (BN	1 7 Molina	6 10 a). WP -	2 0
ANAHEIM DP: Minnesota 2; Anahe	1 1 0 0 im 2. LOB: I by Wells (Ed	0 1 Minnesota 3; A kstein). WP: R	omero;					0 X off Santana), Spiezio (off N P - Rodriguez, LP - Santana	∕lays).CS: An	5 13 derso	9 18 n. S:	0 0

PLAYER	AVG	G	AB	R	н	ТВ	26	3 B	HF	R RB	SH	S	F	HP	ВВ	IBB	so	SB	CS	GID	PΕ
Anderson, G	.250	5	20	3	5	9	- 1	1 0	1	3	0	()	0	1	0	0	0	1	0	0
Eckstein, D	.286	5	21	1	6	6		0 0	0	2	. 0	()	1	0	0	2	0	0	0	1
Erstad, D	.364	5	22	4	8	11	. (0 0	1	2	. 0	C)	0	0	0	3	1	0	0	0
Figgins, C	.000	3	1	2	1	1	. (0 0	0	C	0	()	0	0	0	0	0	0	0	0
Fullmer, B	.333	4	12	2	4	9	- 2	2 0	1	4	0	C)	0	0	0	2	0	0	1	0
Gil, B	.000	1	2	0	0	0		0 0	0	C	_	(0	0	0	1	0	0	0	1
Glaus, T	.316	5	19	4	6	11	. () 1	1	2	. 0	()	0	2	0	5	0	0	0	0
Kennedy, A	.357	4	14	5	5	14		0 0	3	5	_	(•	0	0	0	2	1	0	0	0
Molina, B	.214	5	14	0	3	5) 1	0	2	. 0	(1	1	0	2	0	0	0	0
Molina, J	.000	3	1	0	0	0	(0 0	0	C	0	C		0	0	0	0	0	0	0	0
Ochoa, A	.000	4	4	2	0	0	(0 0	0	C	-	()	0	0	0	3	0	0	0	0
Palmeiro, O	.000	2	2	0	0	0	-	-	0	C	-	C		0	0	0	1	0	0	0	0
Salmon, T	.214	5	14	0	3	3	-		0	C		C)	0	3	0	1	0	0	1	0
Spiezio, S	.353	5	17	5	6	11		2 0	1	5	-	C)	0	2	1	1	1	0	0	0
Wooten, S	.250	3	8	1	2	2			0	1	. 0	C		0	0	0	3	0	0	0	0
TOTALS	.287	5	171	29	49	82		5 2	8	26	2	C)	2	9	1	26	3	1	2	2
				_								_									OPP
PITCHER	W	L	ERA	G	GS	CG	GF	SHO	SV	IP	Н	R	ER	HR	НВ	BB	IBB	SO	WP	BK	AVG
Appier, K	0	1	3.48	2	2	0	0	0	0	10.1	10	4	4	0	0	4	0	3	2	0	.278
Donnelly, B	0	0	8.10	3	0	0	0	0	0	3.1	3	3	3	0	1	0	0	5	1	0	.231
Lackey, J	1	0	0.00	1	1	0	0	0	0	7.0	3	0	0	0	0	0	0	7	0	0	.130
Ortiz, R	1	0	5.06	1	1	0	0	0	0	5.1	10	3	3	0	0	1	0	3	0	0	.435
Percival, T	0	0	0.00	3	0	0	3	0	2	3.1	0	0	0	0	0	0	0	3	0	0	.000
Rodriguez, F	2	0	0.00	4	0	0	0	0	0	4.1	2	0	0	0	0	2	0	7	1	0	.143
Schoeneweis	,	0	0.00	1	0	0	0	0	0	0.2	0	0	0	0	0	0	0	0	0	0	.000
Shields, S	0	0		0	0	0	0	0	0	0.0	0	0	0	0	0	0	0	0	0	0	.000
Washburn, J	0	0	1.29	1	1	0	0	0	0	7.0	6	1	1	0	0	0	0	7	0	0	.207
Weber, B TOTALS	<u>0</u>	0 1	3.38 2.45	3 5	<u>0</u>	0 0	<u>2</u>	0 0	<u>0</u>	2.2 44.0	3 37	1 12	1 12	0 0	0 1	<u>7</u>	0	3 38	<u>0</u>	0	.300 .231





SAN FRANCISCO

SAN FRANCISCO

ANAHFIM

SH: Lofton.

ANAHEIM

ANAHEIM

ANAHEIM

SAN FRANCISCO

Kent. PB: BMolina.

SAN FRANCISCO

GAME 1 - Saturday, October 19 at Anaheim (N)

0 2 0

0 1 0

0 4 1

GAME 3 - Tuesday, October 22 at San Francisco (N)

0 0 4

1

WP - RaOrtiz, LP - Hernandez. T—3:37 A—42,707

GAME 4 - Wednesday, October 23 at San Francisco (N)

0

0 0 0

WP - Schmidt, LP - Washburn, S - Nen. T—3:44 A—44,603

GAME 2 - Sunday, October 20 at Anaheim (N)

2 0

0 0

1

WP - Worrell, LP - FrRodriguez, S - Nen. T-3:02 A-42,703

WP - FrRodriguez, LP - FeRodriguez, S - Percival. T-3:57 A-44,584

Salmon; Lofton. S: Hernandez. GIDP: Spiezio; Bell. HB: by Fultz (Kennedy).

2

2002 WORLD SERIES RECAP

SAN FRANCISCO GIANTS VS. ANAHEIM ANGELS OCT. 19-27, 2002

LOB: San Francisco 5; Anaheim 8. HR: Bonds (off Washburn), Sanders (off Washburn), Snow (off Washburn); Glaus 2 (off Schmidt). SB: Fullmer.

n

0

0

3

E: Lofton; Anderson. DP: San Francisco 1; Anaheim 1. LOB: San Francisco 4; Anaheim 5. HR: Kent (off Appier), Sanders (off Appier), Bell (off Appier), Salmon 2 (off Ortiz, FeRodriguez), Bonds (off Percival). SB: Sanders; Fullmer, Spiezio. SF: Spiezio. GIDP: BMolina. PB: Santiago.

E: Bell, Santiago. DP: Anaheim 1; San Francisco 1. LOB: Anaheim 15; San Francisco 7. HR: Aurilia (off RaOrtiz), Bonds (off RaOrtiz). SB: Erstad,

E: Salmon; Bell. DP: Anaheim 3; San Francisco 3. LOB: Anaheim 5; San Francisco 8. HR: Glaus (off Rueter). SB: Goodwin. CS: Bell. SF: Eckstein;

0 0 0

0 2

0 0 0

0 0 0

0 1 X

n

Χ

0 0 2

0 0 2

0 1 1

0

0 3 0



3 9 0

10 12 1

11 16 1

10

4 6 2

3 10

12 1

0

1

GAME 5 - Thursday, C	October	· 24 at	San Francis	co (N)										
	0	Ω	0	. 0	3	1	0	0	0				10	
ANAHEIM SAN FRANCISCO	3	3	0	0	0	2	4	4	X		_	16	16	
E: Erstad, Glaus. LOB:	-	-	-	-	-	_				la\ CD. Falsati	ain C. Cal			cr
Erstad, Glads. LOB. Erstad; Santiago, Sanc NP - Zerbe, LP - Wasł	ders. HB	3: by W	Veber (Bell).	WP: Sch		on weber,	on siller	usj, Au	irilia (Ori Silieli	15). 3B. ECKSU	eiii. 3. 3ci	illillut, .	oningo.	31
SAME 6 - Saturday, C	October	26 at	Anaheim (N	١)										
AN FRANCISCO	0	0	0	0	3	1	1		0		_	5	8	
NAHEIM	0	0	0	0	0	0	3	3	X		_	6	10	
: Bonds; BMolina. DI	P: San F	rancis	co 1; Anahe	im 1. LOE	3: San I	Francisco 6	; Anahei	m 6. H	R: Dunston (of	f Appier), Bo	nds (off F	rRodrig	guez),	
piezio (off FeRodrigu VP - Donnelly, LP - W						JMolina. G	IDP: Sant	tiago; /	Anderson. WP:	FrRodriguez				
AME 7 - Sunday, Oc	ctober 2	7 at A	naheim (N)											
AN FRANCISCO	0	1	0 ,	0	0	0	0	0	0		_	1	6	
NAHFIM	0	1	3	0	0	0	0	0	X		_	4	5	
VP - Lackey, LP - Heri	nandez,	, S - Pe	rcival. T—3:	:16 A—44	1,598									
VP - Lackey, LP - Heri	nandez,	, S - Pe	rcival. T—3:	:16 A—42	1,598			X					M	
/P - Lackey, LP - Heri	nandez,	S - Pe	rcival. T—3	:16 A—42	1,598			X		Le El				The second second
/P - Lackey, LP - Heri	nandez,	S - Pe	rcival. T—3	ROENIL	1,598									The second secon
/P - Lackey, LP - Heri	nandez,	S - Pe	rcival. T—3		1,598			XXX C						
/P - Lackey, LP - Heri	rnandez,	, S - Pe	rcival. T—3		1,598									
/P - Lackey, LP - Heri	rnandez,	S - Pe	rcival. T—3		1,598				cir					
/P - Lackey, LP - Heri	rnandez,	, S - Pe	rcival. T—3		1,598				eis					
VP - Lackey, LP - Heri	rnandez,	S - Pe	rcival. T—3		1,598				i i					
VP - Lackey, LP - Heri	rnandez,	, S - Pe	rcival. T—3		1,598				eir					
VP - Lackey, LP - Heri	rnandez,	, S - Pe	rcival. T—3		1,598				ui					
VP - Lackey, LP - Herr	rnandez,	, S - Pe	rcival. T—3		1,598				in the second se					
VP - Lackey, LP - Heri	rnandez,	, S - Pe	rcival. T—3		1,598				eis					

ANGELS 2002 WORLD SERIES

PLAYER	AVG	G	AB	R	н	TB	2B	3B	HR	RBI	SH	SF	HP	ВВ	IBB	SO	SB	CS	GIDE	E
Anderson, G	.281	7	32	3	9	10	1	0	0	6	0	0	0	0	0	3	0	0	1	1
Eckstein, D	.310	7	29	6	9	9	0	0	0	3	0	1	0	3	0	2	1	0	0	0
Erstad, D	.300	7	30	6	9	15	3	0	1	3	1	1	0	1	0	4	1	0	0	1
Figgins, C	.000	2	0	1	0	0	0	0	0	0	0	0	0	0	0	0	0	0	0	0
Fullmer, B	.267	5	15	3	4	4	0	0	0	1	0	0	0	2	0	2	2	0	1	0
Gil, B	.800	3	5	1	4	5	1	0	0	0	0	0	0	0	0	1	0	0	0	0
Glaus, T	.385	7	26	7	10	22	3	0	3	8	0	0	0	4	1	6	0	0	1	1
Kennedy, A	.280	7	25	1	7	9	2	0	0	2	0	0	1	0	0	7	0	0	0	0
Molina, B	.286	7	21	2	6	8	2	0	0	2	0	0	0	3	2	1	0	0	2	1
Molina, J	.000	3	0	0	0	0	0	0	0	0	1	0	0	0	0	0	0	0	0	0
Ochoa, A	.000	5	1	0	0	0	0	0	0	0	0	0	0	0	0	0	0	0	0	0
Palmeiro, O	.250	4	4	1	1	2	1	0	0	0	0	0	0	0	0	2	0	0	0	0
Salmon, T	.346	7	26	7	9	16	1	0	2	5	0	0	1	4	1	7	1	0	0	1
Spiezio, S	.261	7	23	3	6	12	1	1	1	8	0	1	0	6	1	1	1	0	1	0
Wooten, S	.500	3	2	0	1	1	0	0	0	0	0	0	0	0	0	0	0	0	0	0
Lackey, J	.500	3	2	0	1	1	0	0	0	0	0	0	0	0	0	0	0	0	0	0
Ortiz, R	.000	1	3	0	0	0	0	0	0	0	0	0	0	0	0	2	0	0	0	0
Washburn, J	.000	2	1	0	0	0	0	0	0	0	0	0	0	0	0	0	0	0	0	0
PITCHERS	.167	7	6	0	1	1	0	0	0	0	0	0	0	0	0	2	0	0	0	0
TOTALS	.310	7	245	41	76	114	15	1	7	38	2	3	2	23	5	38	6	0	6	5

																					OPP
PITCHER	W	L	ERA	G	GS	CG	GF	SHO	SV	IP	Н	R	ER	HR	HB	BB	IBB	SO	WP	BK	AVG
Appier, K	0	0	11.37	2	2	0	0	0	0	6.1	9	8	8	4	0	5	1	4	0	0	.333
Donnelly, B	1	0	0.00	5	0	0	0	0	0	7.2	1	0	0	0	0	4	0	6	0	0	.042
Lackey, J	1	0	4.38	3	2	0	0	0	0	12.1	15	6	6	0	0	5	4	7	0	0	.319
Ortiz, R	1	0	7.20	1	1	0	0	0	0	5	5	4	4	2	0	4	1	3	0	0	.263
Percival, T	0	0	3.00	3	0	0	3	0	3	3	2	1	1	1	0	1	0	3	0	0	.182
Rodriguez, F	1	1	2.08	4	0	0	1	0	0	8.2	6	3	2	1	0	1	0	13	1	0	.194
Schoeneweis, S	0	0	0.00	2	0	0	1	0	0	2	1	0	0	0	0	1	0	2	0	0	.167
Shields, S	0	0	5.40	1	0	0	1	0	0	1.2	5	5	1	2	0	0	0	1	0	0	.455
Washburn, J	0	2	9.31	2	2	0	0	0	0	9.2	12	10	10	3	0	7	2	6	0	0	.324
Weber, B	0	0	13.50	4	0	0	1	0	0	4.2	10	7	7	1	1	2	1	5	0	0	.455
TOTALS	4	3	5.75	7	7	0	7	0	3	61	66	44	39	14	1	30	9	50	1	0	.281







ANGELS 2002 CUMULATIVE POSTSEASON STATISTICS

																							PIN	ICH	HIT	
PLAYER	AVG	G	AB	R	Н	TB	2B	3B	HR	RBI	SH	SF	HP	BB I	BB	SO	SB	CS	GIDE	E	SLG	OBP	AB	Н	HR	RBI
Anderson, G	.300	16	70	11	21	31	4	0	2	13	0	0	0	2	0	6	0	1	2	1	.443	.319	0	0	0	0
Eckstein, D	.294	16	68	9	20	20	0	0	0	6	1	1	2	3	0	4	2	0	0	1	.294	.338	0	0	0	0
Erstad, D	.352	16	71	14	25	36	5	0	2	7	2	1	0	1	0	8	3	0	2	1	.507	.356	0	0	0	0
Figgins, C	1.000	6	1	4	1	1	0	0	0	0	0	0	0	0	0	0	1	0	0	0	1.000	1.000	0	0	0	0
Fullmer, B	.294	12	34	6	10	16	3	0	1	5	0	0	0	3	1	5	2	0	3	0	.471	.351	1	0	0	0
Gil, B	.667	6	12	2	8	9	1	0	0	1	1	0	0	0	0	2	0	0	0	2	.750	.667	2	2	0	0
Glaus, T	.344	16	61	15	21	47	3	1	7	13	0	0	1	7	2	14	0	0	1	2	.770	.420	0	0	0	0
Kennedy, A	.340	15	47	10	16	31	3	0	4	10	1	2	1	1	0	11	2	0	0	0	.660	.353	3	1	0	0
Molina, B	.260	16	50	2	13	19	4	1	0	6	2	0	1	4	2	4	0	0	3	1	.380	.327	0	0	0	0
Molina, J	.000	6	1	0	0	0	0	0	0	0	1	0	0	0	0	0	0	0	0	0	.000	.000	0	0	0	0
Ochoa, A	.000	12	5	2	0	0	0	0	0	0	0	0	0	0	0	3	0	0	0	0	.000	.000	1	0	0	0
Palmeiro, O	.167	6	6	1	1	2	1	0	0	0	0	0	0	0	0	3	0	0	0	0	.333	.167	5	1	0	0
Salmon, T	.288	16	59	10	17	31	2	0	4	12	0	0	1	8	1	13	1	0	1	1	.525	.382	0	0	0	0
Wooten, S	.474	9	19	5	9	12	0	0	1	3	0	0	0	0	0	4	0	0	0	0	.632	.474	4	0	0	0
Lackey, J	.500	5	2	0	1	1	0	0	0	0	0	0	0	0	0	0	0	0	0	0	.500	.500	0	0	0	0
Ortiz, R	.000	3	3	0	0	0	0	0	0	0	0	0	0	0	0	2	0	0	0	0	.000	.000	0	0	0	0
Washburn, J	.000	5	1	0	0	0	0	0	0	0	0	0	0	0	0	0	0	0	0	0	.000	.000	0	0	0	0
ANGELS	.320	16	565	101	181	289	30	3	24	95	8	5	6	39	8	82	13	1	13	9	.512	.367	16	4	0	0
OPPONENTS	.266	16	530	81	141	226	20	1	21	77	6	9	6	53	9	113	7	2	14	13	.426	.334	18	0	0	1
DH	.360	7	50	12	18	27	3	0	2	8	0	0	0	3	1	9	3	0	2	0	.540	.396	3	0	0	0

																					OPP
PITCHER	W	L	ERA	G	GS	CG	GF	SHO	SV	IP	Н	R	ER	HR	HB	BB	IBB	SO	WP	BK	AVG
Appier, K	0	1	6.23	5	5	0	0	0	0	21.2	24	15	15	5	1	12	1	10	2	0	.289
Donnelly, B	1	0	4.15	11	0	0	1	0	0	13	7	6	6	2	1	5	0	13	1	0	.152
Lackey, J	2	0	2.42	5	3	0	0	0	0	22.1	21	6	6	0	0	6	4	17	0	0	.256
Ortiz, R	2	0	9.00	3	3	0	0	0	0	13	18	13	13	2	1	9	1	7	1	0	.353
Percival, T	0	0	2.79	9	0	0	9	0	7	9.2	8	3	3	1	1	1	0	10	0	0	.216
Rodriguez, F	5	1	1.93	11	0	0	1	0	0	18.2	10	5	4	2	0	5	0	28	3	0	.156
Schoeneweis, S	0	0	3.00	6	0	0	1	0	0	3	3	1	1	0	0	1	0	2	0	0	.273
Shields, S	0	0	5.40	1	0	0	1	0	0	1.2	5	5	1	2	0	0	0	1	0	0	.455
Washburn, J	1	2	5.02	5	5	0	0	0	0	28.2	30	17	16	6	1	10	2	17	0	0	.278
Weber, B	0	1	10.80	9	0	0	3	0	0	8.1	15	10	10	1	1	4	1	8	0	0	.405
ANGELS	11	5	4.82	16	16	0	16	0	7	140	141	81	75	21	6	53	9	113	7	0	.266
OPPONENTS	5	11	6.35	16	16	0	16	0	4	136	181	101	96	24	6	39	8	82	4	0	.320





2004 SEASON

The Angels clinched the American League West title with a 5-4 victory, October 2 at Oakland, despite numerous injuries to key players throughout the season (14 players went on disabled list). The division crown marked the organization's first in 18 seasons (1986), the Club's fourth division crown (1979, 1982 & 1986) and fifth trip to postseason (2002 Wild Card entrant). The clincher came 22 years to the day that Angels won the West in 1982.

SEASON NOTES: The final season series against the A's marked first time since 1980 two teams entered such weekend tied for division title and playing each other to close regular season (Philadelphia at Montreal; 2-1 Phillies)...Angels finished with a home attendance Club record of 3,375,677, second highest mark in A.L. and third highest in MLB...Club finished in a virtual tie for first place in the American League in batting average (.2824) with Boston (.2819)...The mark tied Club-record (.282) also set in 2002 and 1979...Angels ranked first in A.L. for fewest strikeouts (942) for the third straight season (838 in 2003 & 805 in 2002)...Club led league with 143 stolen bases, marking the second time in Club history (220 in 1975)...Vladimir Guerrero set or tied Angels' season records in average by a right-handed hitter (.337), runs scored (124, led league), hits by right-hander (206) and total bases (366-tied Club record and led league)...He would become the second player in Club history bestowed with A.L. MVP honors (Baylor, 1979)...Halos finished with a 4.28 ERA, ranking fourth in A.L. (4.28 in 2003, 6th)...Bartolo Colon posted 18 wins, most by a first-year Angel since Bill Singer with 20 in 1973...The bullpen finished 25-16 with a 3.47 ERA (590.1 IP – 189 ER) with 50 saves (3rd in A.L.) in 67 chances (75%)...The bullpen ERA led Junior Circuit for the third straight season...Angels ranked first in A.L. in strikeous with a club-record 1,164, led by Kelvim Escobar (191)...Angels ranked tied for second in league with a .985 fielding percentage... Halos committed just 90 errors in 162 games...Darin Erstad earned Gold Glove honors at first base.

POSTSEASON

2004 DIVISION SERIES

After a postseason absence in 2003, the Angels returned to the playoffs in the 2004 Division Series to face the A.L. Wild Card entrant Boston Red Sox... In Game 1 at Angel Stadium, the Angels fell to Boston, 9-3, after a seven-run fourth inning put the Sox up 8-0...Five of the runs in the inning were unearned, after the Angels led the Major Leagues by allowing just 36 unearned runs during the season...Troy Glaus and Darin Erstad homered off Curt Schilling to account for two of the three Angel runs...In Game 2, the Angels took a 3-1 lead against Pedro Martinez, courtesy of a two-run Vladimir Guerrero single in the fifth, into the sixth inning before the Red Sox posted seven unanswered runs over the final four frames...The torrid Red Sox offense put Boston up 6-1 after six innings in Game 3 at Fenway Park...A dramatic grand slam from Guerrero in the seventh frame tied the game at 6-6 but a 10th inning, walk-off home run off the bat of David Ortiz sealed the Angels' fate as Boston was on their way to the ALCS and eventual World Series title...The game would mark the Angel farewells to Troy Percival, David Eckstein, Troy Glaus and Ramon Ortiz.

SERIES NOTES: 2004 was the Angels' second Division Series appearance (2002 vs. New York) and second postseason matchup against Boston (lost in '86 ALCS, 4-3)... Angels were swept for the first time in postseason play...Halos' DS roster featured 10 players making their postseason debuts: Alfredo Amezaga, Jeff DaVanon, Kelvim Escobar, Kevin Gregg, Vladimir Guerrero, Casey Kotchman, Dallas McPherson, Josh Paul, Curtis Pride and Adam Riggs.



Guerrero's grand slam in Game 3



2004 ALDS RECAP

BOSTON RED SOX VS. ANAHEIM ANGELS OCT. 5-8, 2004



GAME 1 - Tuesday, October 5 at Anaheim (D)

BOSTON 1 0 0 7 0 0 0 1 0 — 9 11 1 ANAHEIM 0 0 0 1 0 0 2 0 0 — 3 9 1

E: Figgins, Schilling. LOB: Boston 9; Anaheim 9. HR: Millar (off Washburn), Ramirez (off Shields), Glaus (off Schilling), Erstad (off Schilling) SB: Damon, Figgins. WP: Gregg,

WP- Schilling, LP - Washburn. T: 3:04 A: 44,608.

GAME 2 - Wednesday, October 6 at Anaheim (N)

0 0 BOSTON 0 1 0 12 ANAHEIM 0 1 0 0 2 0 0 0 0 3

DP: Boston 2; Anaheim 1. GDP: Nixon. LOB: Boston 10; Anaheim 5. HR: Varitek (off Colon). SB: Damon. CS: DaVanon. PO: Bellhorn. SF: Ramirez. HB: by Martinez (Erstad); by Rodriguez (Varitek).WP: Rodriguez 2, Donnelly.

WP - Martinez, LP - Rodriguez. T: 3:48. A: 45,118.

GAME 3 - Friday, October 8 at Boston (D)

ANAHEIM 0 0 0 1 0 0 5 0 0 0 — 6 8 2 BOSTON 0 0 2 3 1 0 0 0 0 2 — 8 12 0

E: Figgins, Eckstein. DP: Anaheim 1. GDP: Varitek. LOB: Anaheim 10; Boston 12. HR: Glaus (off Arroyo), Guerrero (off Timlin), Ortiz (off Washburn). SB: Kennedy. S: Damon. SF: Ramirez. SH: Amezaga. HB: by Arroyo (Figgins).

WP - Lowe, LP - Rodriguez. T: 4:11. A: 35,547.

ANGELS 2004 DIVISION SERIES

PLAYER	AVG	G	AB	R	Н	TB	2B	3B	HR	RBI	SH	SF	HP	BB	IBB	SO	SB	CS	GIDE	• E
Amezaga, A	.000	2	2	0	0	0	0	0	0	0	1	0	0	0	0	2	0	0	0	0
Anderson, G	.154	3	13	1	2	2	0	0	0	0	0	0	0	0	0	3	0	0	0	0
DaVanon, J	.200	3	10	1	2	2	0	0	0	0	0	0	0	2	0	1	0	1	0	0
Eckstein, D	.333	3	12	2	4	4	0	0	0	0	0	0	0	0	0	1	0	0	0	1
Erstad, D	.500	3	10	2	5	9	1	0	1	2	0	0	1	3	0	1	0	0	0	0
Figgins, C	.143	3	14	0	2	2	0	0	0	0	0	0	1	0	0	5	1	0	0	2
Glaus, T	.364	3	11	3	4	12	2	0	2	3	0	0	0	2	0	4	0	0	0	0
Guerrero, V	.167	3	12	1	2	5	0	0	1	6	0	0	0	2	1	4	0	0	0	0
Kotchman, C	.000	2	1	0	0	0	0	0	0	0	0	0	0	0	0	0	0	0	0	0
McPherson,	D.111	3	9	0	1	1	0	0	0	1	0	0	0	0	0	4	0	0	0	0
Molina, B	.167	3	6	0	1	1	0	0	0	0	0	0	0	0	0	2	0	0	0	0
Molina, J	.333	2	3	2	1	1	0	0	0	0	0	0	0	2	0	0	0	0	0	0
Pride, C	.000	2	2	0	0	0	0	0	0	0	0	0	0	0	0	1	0	0	0	0
Riggs, A	.000	2	1	0	0	0	0	0	0	0	0	0	0	0	0	0	0	0	0	0
TOTALS	.226	3	106	12	24	39	3	0	4	12	1	0	2	11	1	28	1	1	0	3

																					UPP
PITCHER	W	L	ERA	G	GS	CG	GF	SHO	SV	IP	Н	R	ER	HR	HB	BB	IBB	SO	WP	BK	AVG
Colon, B	0	0	4.50	1	1	0	0	0	0	6	7	3	3	1	0	3	0	3	0	0	.304
Donnelly, B	0	0	10.80	2	0	0	1	0	0	3.1	3	4	4	0	0	2	2	5	1	0	.231
Escobar, K	0	0	8.10	1	1	0	0	0	0	3.1	5	5	3	0	0	5	1	4	0	0	.333
Gregg, K	0	0	0.00	1	0	0	0	0	0	2	3	0	0	0	0	1	0	0	1	0	.333
Ortiz, R	0	0	4.50	1	0	0	1	0	0	2	2	1	1	0	0	1	1	0	0	0	.250
Rodriguez, F	0	2	3.86	1	0	0	0	0	0	4.2	4	2	2	0	1	3	1	5	2	0	.235
Shields, S	0	0	6.00	2	0	0	0	0	0	3	5	2	2	1	0	2	1	3	0	0	.357
Washburn, J	0	1	10.80	2	1	0	1	0	0	3.1	6	8	4	2	0	3	0	3	0	0	.353
TOTALS	0	3	5.86	3	3	0	3	0	0	27.2	35	25	18	4	1	20	6	23	4	0	.302

2005 SEASON

The Angels clinched second straight A.L. West title with a 4-3 victory Sept. 27 at Oakland, marking the Club's fifth Western Division crown and sixth overall trip to the postseason (2002 Wild Card entrant). The Halos finished with a 95-67 record, seven games ahead of Oakland in the West. The 95 wins marked the second most in Club history (99 in 2002) while the seven-game division lead was the biggest game differential during a division title.

SEASON NOTES: The Club was in first place 171 of 183 days of the season...Halos went 22-9 to finish regular season (14-2 over final 16 games)...44 of 95 wins were in comeback fashion, including 16 when trailing after six innings (most in MLB)...Halos led MLB batting .296 with RISP and .279 with RISP and two outs...The Club also led MLB with 161 stolen bases...Garret Anderson set or extended the Angels'



all-time records in hits (1,929), total bases (3,062), extra-base hits (565), doubles (403) and RBI (1,043)...Chone Figgins set the club record for base hits by a switch-hitter (186) and led MLB with 62 stolen bases...Despite missed time with a shoulder separation, Vlad Guerrero finished third in A.L. in average (.317), tied for 10th in home runs (32) and tied for ninth in RBI (108)...Figgins and Bartolo Colon shared team MVP honors...Angels finished with a 3.68 ERA, ranking third in A.L., and ranked first in strikeouts (1,126)...Francisco Rodriguez led the bullpen with 45 saves (T1st in A.L.), converting his last 18 opportunities...Scot Shields set a club record with 78 appearances...Seven Angel pitchers finished with a record above .500, led by Colon's 21-8 mark, the most wins in the A.L. and paving the way to his first Cy Young Award...Three Angels ranked in the top 10 in ERA in the A.L., including Jarrod Washburn (4th, 3.20), Lackey (6th, 3.44) and Colon (8th, 3.48)...Halos tied for first in league with Club-record-tying .986 fielding percentage...Orlando Cabrera tied the Club mark for fielding percentage by shortstop (.988, also David Eckstein in 2004), which also tied for MLB lead in 2005...Angels finished with a home attendance club record of 3,404,686, the second highest mark in the A.L. and third highest in MLB.

POSTSEASON

2005 DIVISION SERIES RECAP

The first round of the Division Series matched the Angels against the New York Yankees, a team they had defeated in the 2002 DS. The Halos' win on the last day of the regular season was crucial as it gave the Club home field advantage over New York for the series.

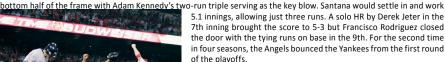
Game 1 matched Mike Mussina vs. Bartolo Colon at Angel Stadium. A first inning, bases-clearing double by Robinson Cano proved to be too much for the Angels to overcome as it lifted the Yankees to a 4-2 win and a 1-0 series lead. It marked the fifth consecutive postseason series the Angels dropped Game 1.

In Game 2, the Halos defeated the Yankees 5-3 rallying from 2-0 deficit. Bengie Molina's solo HR in the 8th inning marked his second postseason HR in as many games. His two-out RBI single in the sixth frame tied the score at 2-2 and Orlando Cabrera's two-run single in the eighth inning proved to be the game-winner.

As the series shifted to the Bronx for Game 3, a three-run home run by Garret Anderson off Randy Johnson in the first inning sparked the Halos' offense to 11 runs on 19 hits (19 hits established a franchise playoff best). Anderson finished with four hits and five RBI and Bengie Molina homered for the third straight game.

The Halos would have to wait out a day of rain before Game 4. John Lackey, pitching on three days rest for Jarrod Washburn (scratched due to throat infection), limited the Yankees to one run on two hits in 5.2 innings of work. New York rallied from a 2-0 deficit, scoring one run in the sixth inning and two runs in the seventh frame for a 4-3 win. Both clubs totaled just four hits in the game. The series was tied at 2-2 with Game 5 being played the next night, over 3,000 miles across country in Anaheim.

The deciding game of the series was a rematch of Game 1 starters in Mussina and Colon. Colon would leave after just 1+ IP due to a strained right shoulder. The season came down to 22 year-old Ervin Santana, who was summoned from the bullpen. After an early 2-0 lead taken by New York in the top of the second inning, the Halos put up three runs in the



Santana became the sixth rookie winning pitcher in a winnertake-all postseason game and third to do it in last 20 years, along with John Lackey (2002 World Series vs. Giants) and Jaret Wright (1997 ALDS vs. Yankees).





2005 ALDS RECAP





GAME 1 - Tuesday, Oct	ober 4	at An	aheim (N)											
NEW YORK	3	1	0	0	0	0	0	0	0		_	4	9	0
LOS ANGELES	0	0	0	0	0	0	1	0	1		_	2	7	0
LOB: NYY 5; LAA 5. DP:	LAA, 2	. GDP	: Matsui, A. Ro	drigue	z. HR: I	B. Molina (of	f Sturta	ze). SB:	: Jeter, Gu	errero. CS: Gue	errero. HB: A	A. Rodr	iguez	
(Colon). WP- Mussina, I	LP - Co	olon. T	2:59. A: 45,14	2.										
GAME 2 - Wednesday,	Octob	er 5 at	: Anaheim (N)											
NEW YORK	0	1	0	0	1	0	0	0	1		_	3	6	3
LOS ANGELES	0	0	0	0	1	1	2	1	x		_	5	7	0
E: Cano, Sheffield, Wan	g. LOB	: NYY	8; LAA 5. HR: F	Rivera (off Wa	ing), B. Molin	a (off	Leiter),	, Posada (off Rodriguez).	SB: A. Rodri	iguez. (CS: A.	
Rodriguez, Kennedy. SH	: Finle	y, Figg	ins. HB: Guerr	ero (W	ang). V	VP: Lackey.								
WP - Escobar, LP - Wan	g, S - F	Rodrig	uez. T: 3:05. A:	45,150).									
GAME 3 - Friday, Octob	er 7 a	t Bron	x (N)											
LOS ANGELES	3	0	2	0	0	2	2	2	0		_	11	19	1
NEW YORK	0	0	0	4	2	0	0	1	0		_	7	12	2
E: Sheffield, Cano, Cabr	era. D	P: NYY	2. GDP: Figgir	s. LOB	: NYY 1	10, LAA 8. HR	: Ande	rson (c	off Johnso	n), B. Molina (off Johnson)	, Mats	ui (off	
Byrd), Jeter (off Escoba	,			ıs. SH:	Finley.	HB: B. Molin	a (Gor	don). V	WP: Procto	or.				
WP - Shields, LP - Small	. T: 4:0	00. A: !	56,277.											
GAME 4 - Sunday, Octo	ber 9	at Bro	nx (N)											
LOS ANGELES	0	0	0	0	0	2	0	0	0		_	2	4	0
NEW YORK	0	0	0	0	0	1	2	0	Х		_	3	4	1
E: Matsui. DP: NYY 1, LA	4A 1. (GDP: N	1atsui, Erstad.	LOB: N	YY 9; L	AA 1. CS: Fig	gins. S	H: Cros	sby, Finley	. WP: Lackey, E	scobar 2.			
WP - Leiter, LP - Shields	, S - Ri	ivera.	T: 3:13. A: 56,2	26.										
GAME 5 - Monday, Oct	ober 1	LO at A	naheim (N)											
NEW YORK	0	2	0	0	0	0	1	0	0	0	_	3	11	0

NEW YORK	0	2	0	0	0	0	1	0	0	0	_	3	11	0
LOS ANGELES	0	3	2	0	0	0	0	0	0	х	_	5	9	0

DP: LAA 1. GDP: A. Rodriguez LOB: NYY 11; LAA 7. HR: Anderson (off Mussina), Jeter (off Santana) SB: Crosby. CS: Cano. S: Finely. SF: Anderson, Jeter. SH: Finley. HB: Rodriguez (Santana).

WP - Santana, LP - Mussina, S - Rodriguez. T: 3:29. A: 45,133.

ANGELS 2005 DIVISION SERIES STATISTICS

PLAYER	AVG	G	AB	R	н	TB	2B	3B	HR	RBI	SH	SF	HP	BB	IBB	SO	SB	CS	GIDP	E
Anderson, G	.263	5	19	2	5	13	0	1	2	7	0	1	0	0	0	0	0	0	0	0
Cabrera, O	.238	5	21	3	5	7	2	0	0	3	0	0	0	0	0	1	0	0	0	1
DaVanon, J	.000	1	0	1	0	0	0	0	0	0	0	0	0	0	0	0	0	0	0	0
Erstad, D	.300	5	20	1	6	8	2	0	0	3	0	0	0	0	0	6	0	0	1	0
Figgins, C	.143	5	21	2	3	6	1	1	0	2	0	0	0	1	0	8	0	1	1	0
Finley, S	.091	5	11	2	1	2	1	0	0	1	4	0	0	1	0	4	0	0	0	0
Guerrero, V	.333	5	18	5	6	6	0	0	0	0	0	0	1	2	1	2	1	1	0	0
Kennedy, A	.235	5	17	0	4	6	0	1	0	2	1	0	0	0	0	3	0	2	0	0
Kotchman, C	.000	2	2	0	0	0	0	0	0	0	0	0	0	0	0	0	0	0	0	0
Molina, B	.444	5	18	5	8	17	0	0	3	5	0	0	1	0	0	0	0	0	0	0
Molina, J	1.000	1	1	1	1	1	0	0	0	1	0	0	0	0	0	0	0	0	0	0
Paul, J	.000	1	0	0	0	0	0	0	0	0	0	0	0	0	0	0	0	0	0	0
Quinlan, R	.500	2	2	0	1	1	0	0	0	0	0	0	0	0	0	0	0	0	0	0
Rivera, J	.353	5	17	3	6	10	1	0	1	1	0	0	0	1	0	2	0	0	0	0
TOTALS	.275	5	167	25	46	77	7	3	6	25	5	1	2	5	1	26	1	4	2	1
																				ОРР

																					OPP
PITCHER	W	L	ERA	G	GS	CG	GF	SHO	SV	IP	Н	R	ER	HR	HB	BB	IBB	SO	WP	BK	AVG
Byrd, P	0	0	9.82	1	1	0	0	0	0	3.2	7	4	4	1	0	2	0	2	0	0	.389
Colon, B	0	1	4.50	2	2	0	0	0	0	8.0	10	4	4	0	1	2	0	7	0	0	.313
Donnelly, B	0	0	27.00	1	0	0	0	0	0	0.1	2	2	1	0	0	1	0	0	0	0	.667
Escobar, K	1	0	1.29	4	0	0	1	0	0	7.0	2	1	1	1	0	5	0	5	2	0	.091
Lackey, J	0	0	2.38	2	2	0	0	0	0	11.1	7	3	3	0	0	9	0	9	2	0	.179
Rodriguez, F	0	0	2.70	3	0	0	3	0	2	3.1	5	1	1	1	0	0	0	2	0	0	.357
Santana, E	1	0	5.06	1	0	0	0	0	0	5.1	5	3	3	1	1	2	0	2	0	0	.263
Shields, S	1	1	3.60	4	0	0	1	0	0	5.0	4	2	2	0	0	3	0	5	0	0	.211
TOTALS	3	2	3.89	5	5	0	5	0	2	44.0	42	20	19	4	2	24	0	32	4	0	.253





2005 LEAGUE CHAMPIONSHIP SERIES RECAP

The Angels matched up with the Chicago White Sox in the American League Championship Series with hopes of advancing to the World Series for the second time in four seasons. A well-rested Chicago team awaited the Angels, who were playing three games in three cities (New York, Anaheim & Chicago) in consecutive days – the first time it occurred in Major League postseason history. The Angels would also be without Bartolo Colon for the remainder of the postseason.

In Game 1, Paul Byrd gave the club 6+ innings, allowing just two earned runs in lifting the club to a 3-2 win. Garret Anderson opened the scoring with a solo home run in the second inning and the Angels received RBI from Vladimir Guerrero and Orlando Cabrera in the third frame. Neither team would score a run after the fourth inning as Scot Shields and Francisco Rodriguez combined on three scoreless frames to close out the victory.

Game 2 was shrouded with controversy as an apparent third strike call by umpire Doug Eddings to end the 9th inning resulted in A.J. Pierzynski reaching first base amidst mass confusion on the field. Pinch-runner Pablo Ozuna promptly stole second base and scored the game-winning run on Joe Crede's double. Mark Buehrle went the distance for Chicago to earn the win as the Halos were held to one run on five hits. The series was tied at 1-1 and shifting to Anaheim.

In Game 3, another strong pitching performance did in the Angels as Jon Garland tossed a complete game en route to a 5-2 White Sox win. Paul Konerko's three-run home run in the first inning was all the offense needed on this night as the Angels were limited to two runs (two-run HR by Cabrera) on four hits.

More of the same for the Halos in Game 4 as the offense posted just two runs on six hits off Freddy Garcia, the third straight White Sox starter to hurl a complete game. Konerko struck again in the first inning with another three-run shot off Ervin Santana as the Sox cruised to an 8-2 victory.

Game 5 saw the Angels take their first lead since Game 1, a 3-2 cushion entering the seventh inning. The White Sox seemed destined for the World Series as they scored four unanswered runs from the seventh frame on and Jose Contreras silenced the Angel bats, tossing the fourth straight complete game for Chicago. The Angels managed just 11 runs in the five-game series, the fewest by an ALCS team since Boston in 1990. For the second straight season, the Angels were eliminated from the playoffs by the eventual World Champion.

LEAGUE CHAMPIONSHIP

2005 ALCS RECAP

CHICAGO WHITE SOX VS. LOS ANGELES ANGELS OCT. 11-16, 2005



GAME 1 - Tuesday, Oc	tober	11 at (Chicago (N)											
LOS ANGELES	0	1	2	0	0	0	0	0	0		_	3	7	1
CHICAGO	0	0	1	1	0	0	0	0	0		_	2	7	0
E: Figgins. LOB: CWS 6	, LAA 4	I. HR: /	Anderson (off	Contre	as),	Crede (off I	Byrd). SB:	Figgins	, Erstad. CS: F	Podsednik, P	ierzynski. S	H: Figgi	ns.	
HB: Rowand (Byrd).														
WP - Byrd, LP - Contre	ras, S -	Rodri	guez. T: 2:47 A	: 40,65	9.									
GAME 2 - Wednesday	Octob	er 12	at Chicago (N))										
LOS ANGELES	0	0	0	0	1	0	0	0	0		_	1	5	3
CHICAGO	1	0	0	0	0	0	0	0	1		_	2	7	1
E: Washburn, Guerrero	, Paul	, Uribe	. DP: CWS 2; L	AA 1. 0	DP:	Kennedy, G	iuerrero. L	OB: CV	NS 4, LAA 7. I	HR: Quinlan	(off Buehrle). SB: C	Ozuna.	
SH: Iguchi, Kennedy. H	B: Igud	hi (Wa	shburn), B. M	olina (E	Bueh	rle).								
WP - Buerhle, LP - Esci	bar. T	: 2:34	A: 41,013.											
GAME 3 - Friday, Octo	her 14	at An	aheim (N)											
CHICAGO	3	0	1	0	1	0	0	0	0		_	5	11	0
LOS ANGELES	0	0	0	0	ō	2	0	0	0		_	2	4	0
DP: CWS 1, LAA 2. GDI	o Gue	-	-	CWS 6	IAA	_	erko (off I	ackev)	Cabrera (off	Garland) S	H· Iguchi	-	•	•
WP - Garland, LP - Lac				···· · · · · · · · · · · · · · · · · ·		. 2	co (o c	ucite ; ;	, cabicia (oi.	ouriuna). o				
·	•													
GAME 4 - Saturday, O	ctober 3	15 at	Ananeim (N)	1	1	0	0	2	0			8	8	1
LOS ANGELES	0	1	0	1	0	0	0	0	0		_	2	6	1
E: Garcia, Cabrera. DP:	-	_	-	-	_	-		-	-	(Cantana) C	D. Dodoodo	-	•	1
Crede. HB: Iguchi (San		. GDP.	Offibe. LOB. C	W 3 3, L	AA.	nk. Konerk	o (on Sam	ldiid), i	Pierzyński (on	Santana). S	b. Pouseun	IK 2, Dy	e. Cs.	
WP - Garcia, LP - Santa	,	2.16 1	. 11 057											
•														
GAME 5 - Sunday, Oct														
CHICAGO	0	1	0	0	1	0	1	1	2		_	6	8	1
LOS ANGELES	0	0	1	0	2	0	0	0	0		_	3	5	2
E: Kennedy, Contreras,					LAA -	4. HR: Cred	e (off Esco	bar). S	B: Podsednik	. CS: Iguchi !	SF: Crede, R	owand,	, Anders	ion.
SH: Figgins, Pierzynski.				zynski.										
WP - Contreras, LP - Es	cobar.	T: 3:1	1 A: 44,712.											



ANGELS 2005 LEAGUE CHAMPIONSHIP SERIES

PLAYER	AVG	G	AB	R	Н	TB	2B	3B	HR	RBI	SH	SF	HP	BB	IBB	SO	SB	CS	GIDE	' E
Anderson, G	.176	5	17	2	3	6	0	0	1	2	0	1	0	1	0	5	0	0	0	0
Cabrera, O	.200	5	20	1	4	8	1	0	1	3	0	0	0	0	0	2	0	0	0	1
DaVanon, J	.000	3	1	0	0	0	0	0	0	0	0	0	0	0	0	0	0	0	0	0
Erstad, D	.235	5	17	1	4	5	1	0	0	0	0	0	0	1	0	2	1	0	0	0
Figgins, C	.118	5	17	1	2	3	1	0	0	1	2	0	0	1	0	3	1	0	0	1
Finley, S	.222	3	9	1	2	2	0	0	0	0	0	0	0	0	0	2	0	0	1	0
Guerrero, V	.050	5	20	0	1	1	0	0	0	1	0	0	0	0	0	1	0	0	2	1
Izturis, M	.000	1	0	0	0	0	0	0	0	0	0	0	0	0	0	0	0	0	0	0
Kennedy, A	.286	5	14	3	4	4	0	0	0	1	1	0	0	0	0	1	0	0	1	1
Kotchman, C	.286	2	7	0	2	3	1	0	0	1	0	0	0	1	0	1	0	0	0	0
Molina, B	.118	5	17	0	2	2	0	0	0	1	0	0	1	0	0	2	0	0	0	0
Molina, J	.333	1	3	0	1	1	0	0	0	0	0	0	0	0	0	0	0	0	0	0
Paul, J	.000	1	0	0	0	0	0	0	0	0	0	0	0	0	0	0	0	0	0	1
Quinlan, R	.333	1	3	1	1	4	0	0	1	1	0	0	0	0	0	2	0	0	0	0
Rivera, J	.111	3	9	1	1	2	1	0	0	0	0	0	0	0	0	1	0	0	0	0
TOTALS	.175	5	154	11	27	41	5	0	3	11	3	1	1	4	0	22	2	0	4	7

																				OPP	
PITCHER	W	L	ERA	G	GS	CG	GF	SHO	SV	IP	Н	R	ER	HR	HB	BB	IBB	SO	WP	BK	AVG
Byrd, P	1	0	3.38	2	2	0	0	0	0	10.2	10	4	4	1	2	2	0	2	0	0	.256
Donnelly, B	0	0	0.00	3	0	0	1	0	0	3.1	2	0	0	0	0	1	0	5	0	0	.182
Escobar, K	0	2	2.08	2	0	0	1	0	0	4.1	4	3	1	1	0	2	0	10	0	0	.222
Gregg, K	0	0	0.00	1	0	0	0	0	0	2.0	1	0	0	0	0	1	0	3	0	0	.143
Lackey, J	0	1	9.00	1	1	0	0	0	0	5.0	8	5	5	1	0	1	0	3	0	0	.381
Rodriguez, F	0	0	0.00	2	0	0	2	0	1	2.1	2	2	0	0	0	3	0	3	0	0	.250
Santana, E	0	1	10.38	1	1	0	0	0	0	4.1	3	6	5	2	1	3	0	2	0	0	.188
Shields, S	0	0	0.00	4	0	0	0	0	0	6.0	4	0	0	0	0	1	1	5	0	0	.200
Washburn, J	0	0	0.00	1	1	0	0	0	0	4.2	4	1	0	0	1	1	0	1	0	0	.235
Yan, E	0	0	9.00	1	0	0	1	0	0	2.0	3	2	2	0	0	1	0	2	0	0	.375
TOTALS	1	4	3.43	5	5	0	5	0	1	44.2	41	23	17	5	4	16	1	36	0	0	.248

ANGELS 2005 CUMULATIVE POSTSEASON STATISTICS

PLAYER	AVG	G	AB	R	н	ТВ	2B	3B	HR	RBI	SH	SF	HP	ВВ	IBB	so	SB	CS	GIDP	E
Anderson, G	.222	10	36	4	8	19	0	1	3	9	0	2	0	1	0	5	0	0	0	0
Cabrera, O	.220	10	41	4	9	15	3	0	1	6	0	0	0	0	0	3	0	0	0	2
DaVanon, J	.000	4	1	1	0	0	0	0	0	0	0	0	0	0	0	0	0	0	0	0
Erstad, D	.270	10	37	2	10	13	3	0	0	3	0	0	0	1	0	8	1	0	1	0
Figgins, C	.132	10	38	3	5	9	2	1	0	3	2	0	0	2	0	11	1	1	1	1
Finley, S	.150	8	20	3	3	4	1	0	0	1	4	0	0	1	0	6	0	0	1	0
Guerrero, V	.184	10	38	5	7	7	0	0	0	1	0	0	1	2	1	3	1	1	2	1
Izturis, M	.000	1	0	0	0	0	0	0	0	0	0	0	0	0	0	0	0	0	0	0
Kennedy, A	.258	10	31	3	8	10	0	1	0	3	2	0	0	0	0	4	0	2	1	1
Kotchman, C	.222	4	9	0	2	3	1	0	0	1	0	0	0	1	0	1	0	0	0	0
Molina, B	.286	10	35	5	10	19	0	0	3	6	0	0	2	0	0	2	0	0	0	0
Molina, J	.500	2	4	1	2	2	0	0	0	1	0	0	0	0	0	0	0	0	0	0
Paul, J	.000	2	0	0	0	0	0	0	0	0	0	0	0	0	0	0	0	0	0	1
Quinlan, R	.400	3	5	1	2	5	0	0	1	1	0	0	0	0	0	2	0	0	0	0
Rivera, J	.269	8	26	4	7	12	2	0	1	1	0	0	0	1	0	3	0	0	0	0
TOTALS	.227	10	321	36	73	118	12	3	9	36	8	2	3	9	1	48	3	4	6	8

																					OPP
PITCHER	W	L	ERA	G	GS	CG	GF	SHO	SV	IP	Н	R	ER	HR	HB	BB	IBB	SO	WP	BK	AVG
Byrd, P	1	0	5.02	3	3	0	0	0	0	14.1	17	8	8	2	2	4	0	4	0	0	.298
Colon, B	0	1	4.50	2	2	0	0	0	0	8	10	4	4	0	1	2	0	7	0	0	.313
Donnelly, B	0	0	2.45	4	0	0	1	0	0	3.2	4	2	1	0	0	2	0	5	0	0	.286
Escobar, K	1	2	1.59	6	0	0	2	0	0	11.1	6	4	2	2	0	7	0	15	2	0	.150
Gregg, K	0	0	0.00	1	0	0	0	0	0	2	1	0	0	0	0	1	0	3	0	0	.143
Lackey, J	0	1	4.41	3	3	0	0	0	0	16.1	15	8	8	1	0	10	0	12	2	0	.250
Rodriguez, F	0	0	1.59	5	0	0	5	0	3	5.2	7	3	1	1	0	3	0	5	0	0	.318
Santana, E	1	1	7.45	2	1	0	0	0	0	9.2	8	9	8	3	2	5	0	4	0	0	.229
Shields, S	1	1	1.64	8	0	0	1	0	0	11	8	2	2	0	0	4	1	10	0	0	.205
Washburn, J	0	0	0.00	1	1	0	0	0	0	4.2	4	1	0	0	1	1	0	1	0	0	.235
Yan, E	0	0	9.00	1	0	0	1	0	0	2	3	2	2	0	0	1	0	2	0	0	.375
TOTALS	4	6	3.65	10	10	0	10	0	3	88.2	83	43	36	9	6	40	1	68	4	0	.251



2007 DIVISION SERIES RECAP

For the second time in four seasons, the Angels faced the Boston Red Sox in the Division Series. Unfortunately for the Halos, they suffered the same fate as the 2004 ALDS vs. Boston - swept in three games to the eventual World Series Champion. The Angels scored in just two of 27 innings in the series and were held to a .192 (19/99) batting average. The Red Sox outscored the Angels 19-4 in the series.

Game 1 at Fenway Park belonged to Josh Beckett as he handcuffed the Angels all night in a complete game, four-hit shutout. The Red Sox did all the scoring they would need in the first three innings with home runs from Kevin Youkilis (solo) and David Ortiz (2-run).

Game 2 at Fenway Park was a 4-hour, 5-minute affair that ended in dramatic fashion. The Angels offense gave the club its first runs of the series with a three-run second inning to go up 3-2. The scoring was highlighted by RBI doubles from Chone Figgins and Orlando Cabrera. After the Red Sox tied the game with a sacrifice fly in the fifth frame, the game remained tied until the bottom of the ninth. With one out and a runner on second base, Francisco Rodriguez was summoned from the bullpen to face the heart of the lineup. A strikeout of Youkilis and an intentional walk to Ortiz set the table for Manny Ramirez. Ramirez connected for a three-run "walk-off" home run to give the Red Sox a commanding 2-0 series lead heading to Anaheim. The walk-off home run was the second suffered by the Angels in a span of three playoff games at Fenway Park (also Game 3 of 2004 ALDS). The Halos recorded five stolen bases in the contest but stranded 11 baserunners.

Game 3 at Angel Stadium matched Curt Schilling with Jered Weaver. A scoreless affair until the top of the 4th when Ortiz and Ramirez connected for back-to-back home runs. It remained a 2-0 lead for Boston until the top of the seventh when the Red Sox exploded for seven runs to seal the Angels' fate. The defeat was the seventh straight postseason loss for the Club and the ninth consecutive playoff loss to the Red Sox.



2007 ALDS RECAP

LOS ANGELES ANGELS VS. BOSTON RED SOX OCT. 3-7, 2007



GAME 1 - Wedneso	day, Octo	ber 3,	2007 at E	oston (N)									
LOS ANGELES	0	0	0	0	0	0	0	0	0	_	0	4	0
GAME 1 - Wednesday, October 3, 2007 at Boston (N) LOS ANGELES 0 0 0 0 0 0 0 0 0 0 0 0 0 0 0 0 0 0 0													
LOB: LAA 3, BOS 4.	HR: Youl	cilis (of	f Lackey),	Ortiz (off La	ackey)	CS: Lugo.	GIDP: Crisp	o, Dre	w, Varitek.				
WP - Beckett (CG-S	HO), LP -	Lacke	/ T: 2:27.	A: 37,597.									
GAME 2 - Friday, O	ctober 5	, 2007	at Bostor	ı (N)									
LOS ANGELES	0	3	0	0	0	0	0	0	0	_	3	7	0
BOSTON	2	0	0	0	1	0	0	0	3	_	6	6	1
LOB: LAA 11, BOS 8	B. HR: Ra	mirez (walk-off o	ff F. Rodrigu	uez) E:	Lowell St	3: Izturis (2)	, Ken	drick (2), Willits,	Crisp. HBP: Guerrer	o. SF: Lo	well.	
WP - Papelbon, LP	- Speier	Г: 4:05	A: 37,70	5.									
GAME 3 - Sunday,	October	7, 200	7 at Anah	eim (D)									
BOSTON	0	0	0	2	0	0	0	7	0	_	9	10	0
LOS ANGELES 0 0 0 0 0 0 0 0 0 0 0 0 0 0 0 0 0 0 0													
LOB: BOS 4, LAA 8.	HR: Orti	z (off V	Veaver), R	amirez (off	Weave	er) SB: Lu	go. SF: Youl	cilis. G	IDP: Kendrick, Yo	ukilis, Ellsbury.			
WP - Schilling, LP -	Weaver	T: 3:29	A: 45,26	2.			=						



ANGELS 2007 DIVISION SERIES

PLAYER	AVG	G	AB	R	н	ТВ	2B	3B	HR	RBI	SH	SF	HP	ВВ	IBB	SO	SB	CS	GIDE	Е
Anderson, G	.222	3	9	0	2	3	1	0	0	0	0	0	0	1	0	2	0	0	0	0
Aybar, E	.000	1	1	0	0	0	0	0	0	0	0	0	0	0	0	0	0	0	0	0
Cabrera, O	.250	3	12	0	3	4	1	0	0	1	0	0	0	1	0	1	0	0	0	0
Figgins, C	.231	3	13	1	3	5	2	0	0	1	0	0	0	0	0	4	0	0	0	0
Guerrero, V	.200	3	10	0	2	2	0	0	0	0	0	0	1	1	0	0	0	0	0	0
Haynes, N	.000	1	1	0	0	0	0	0	0	0	0	0	0	0	0	1	0	0	0	0
Izturis, M	.333	3	12	1	4	6	2	0	0	0	0	0	0	0	0	2	2	0	0	0
Kendrick, H	.200	3	10	0	2	2	0	0	0	1	0	1	0	0	0	1	2	0	1	0
Kotchman, C	.000	2	5	1	0	0	0	0	0	0	0	0	0	2	0	1	0	0	0	0
Mathis, J	.000	2	3	0	0	0	0	0	0	1	0	0	0	0	0	0	0	0	0	0
Morales, K	.111	3	9	1	1	1	0	0	0	0	0	0	0	0	0	2	0	0	0	0
Napoli, M	.167	3	6	0	1	1	0	0	0	0	0	0	0	0	0	3	0	0	0	0
Quinlan, R	.000	1	0	0	0	0	0	0	0	0	0	0	0	0	0	0	0	0	0	0
Rivera, J	.333	2	3	0	1	1	0	0	0	0	0	0	0	1	0	1	0	0	0	0
Willits, R	.000	3	4	0	0	0	0	0	0	0	0	0	0	1	0	2	1	0	0	0
TOTALS	102	2	aa	4	10	25	6	Λ.	•	4	^	1	1	7	•	20		^	1	^

																					OPP
PITCHER	W	L	ERA	G	GS	CG	GF	SHO	SV	IP	Н	R	ER	HR	HB	BB	IBB	SO	WP	BK	AVG
Escobar, K	0	0	5.40	1	1	0	0	0	0	5	4	3	3	0	0	5	1	5	0	0	.222
Lackey, J	0	1	6.00	1	1	0	0	0	0	6	9	4	4	2	0	2	0	4	1	0	.391
Moseley, D	0	0	0.00	1	0	0	1	0	0	1	1	0	0	0	0	0	0	1	0	0	.333
Oliver, D	0	0	27.00	1	0	0	0	0	0	0.2	2	2	2	0	0	0	0	0	0	0	.400
Rodriguez, F	0	0	54.00	1	0	0	1	0	0	0.1	1	2	2	1	0	1	1	1	0	0	.500
Santana,E	0	0	0.00	1	0	0	1	0	0	2	0	0	0	0	0	0	0	2	0	0	.000
Shields, S	0	0	2.25	2	0	0	0	0	0	4	0	1	1	0	0	4	0	4	0	0	.000
Speier, J	0	1	27.00	2	0	0	0	0	0	1.2	4	5	5	0	0	1	0	0	0	0	.500
Weaver, J	0	1	3.60	1	1	0	0	0	0	5	4	2	2	2	0	3	0	5	0	0	.222
TOTALS	0	3	6.66	3	3	0	3	0	0	25.2	25	19	19	5	0	16	2	22	1	0	.269

ANGELS RETIRED	UNIFORM NUMBERS
----------------	-----------------

No.	Individual	Year	
26	Gene Autry	1982	
29	Rod Carew	1986	
30	Nolan Ryan	1992	
50	Jimmie Reese	1995	
11	Jim Fregosi	1998	

ANGELS A.L. WEST DIVISION CLINCHING DATES

Year	No.	Date	Details
1979	158	Sept. 25	Angels defeat Kansas City, 4-1, at Anaheim Stadium (Tanana over Chamberlain).
1982	161	Oct. 2	Angels defeat Texas, 6-4, at Anaheim Stadium (Goltz over Hough).
1986	153	Sept. 26	Angels defeat Texas, 8-3, at Anaheim Stadium (Candelaria over Mohorcic).
2004	161	Oct. 2	Angels defeat Oakland, 5-4 at Network Associates Coliseum (Donnelly over Rincon).
2005	157	Sept. 27	Angels defeat Oakland, 4-3 at McAfee Coliseum (Santana over Kennedy).
2007	156	Sept. 23	Angels defeat Seattle, 7-4 at Angel Stadium (Lackey over Jeff Weaver).
2008	145	Sept. 10	Angels defeat New York Yankees, 4-2 at Angel Stadium (Moseley over Pettitte).
2009	156	Sept. 28	Angels defeat Texas, 11-0 at Angel Stadium (Santana over Hunter).
2014	152	Sept. 17	Angels defeat Seattle, 5-0 at Angel Stadium (Wilson over Paxton).

ANGELS.COM







2008 DIVISION SERIES RECAP

For the third time in five seasons and fourth time in eight total playoff appearances (1986, 2004, 2007 & 2008), the Angels faced off against the Boston Red Sox (A.L. wild card entrant). The Halos entered the series with home-field advantage throughout the playoffs with the Majors' best record (100-62). The Angels also entered the 2008 postseason having dropped their last seven overall playoff games and last nine postseason affairs against Boston.

In Game 1 at Angel Stadium, the Angels offense sputtered at the hands of Red Sox starter Jon Lester (7 IP, 6 H, 1 R, 0 ER, 1 BB, 7 SO) in the 4-1 setback. John Lackey (6.2 IP, 4 H, 2 R, 2 ER, 1 HR, 3 BB, 5 SO) suffered the loss despite a solid outing. The Angels held a 1-0 lead through five innings, courtesy of a Torii Hunter RBI single, before Jason Bay put the Red Sox up for good with a two-run shot off Lackey in the top of the sixth. The Angels' 2 thru 5 hitters were 8-for-15 (.533) but the team went 1-for-7 with runners in scoring position, stranding nine baserunners.

In Game 2 at Angel Stadium, the Angels clawed back from an early four-run deficit to knot the game at 5-5 in the eighth inning. The momentum quickly evaporated as J.D. Drew's two-run home run off Francisco Rodriguez in the ninth proved to be the game-winner, giving the Red Sox a commanding 2-0 series lead. The loss was the ninth consecutive playoff setback for the Angels and 11th straight playoff loss to Boston. Chone Figgins' triple to lead off the eighth inning was the Angels' first extra-base hit of the series (first 19 hits were singles). The Angels were 3-for-14 with RISP while stranding 11 runners. Hunter logged RBI singles in the first and fifth innings and drove in three of the Angels' six runs over the first two games.

In Game 3 at Fenway Park, the Halos beat the Red Sox in the playoffs for the first time since Oct. 11, 1986 (Game 4 of ALCS), snapping an 11-game skid to Boston. The 5-4, 12-inning win (5 hr., 19 min.) marked the longest postseason game in club history. Erick Aybar's 12th-inning RBI single scoring Mike Napoli was the game-winner. Napoli connected for two home runs marking the fifth time an Angel logged a multi-HR playoff game. Napoli became just the sixth MLB catcher with a multi-HR game in the playoffs. Jered Weaver (2 IP, 1 H, 1 BB, 3 SO) earned the victory in the first relief appearance of his career.

Game 4 at Fenway Park would end in a fashion all too familiar to the Angels - a walk-off, series-clinching win for the Red Sox. A clutch two-out, two-run single by Hunter in the bottom of the eighth inning tied the game a 2-2. In the top of the ninth, the Halos looked poised to take the lead after a leadoff double from pinch-hitter Kendrys Morales. However, the scoring threat was foiled after a botched suicide squeeze ended the rally. In the ninth, Jed Lowrie's two-out RBI single plated Jason Bay from second base with the winning run. For the third time in five seasons, the Angels were eliminated from the first round of playoffs by the Red Sox.



GAME 1 - Wednesday, October 1, 2008 at Anaheim (N)

2008 ALDS RECAP

LOS ANGELES ANGELS VS. BOSTON RED SOX OCT. 1-6. 2008



BOSTON	0	0	0	0	0	2	0	0	2			_	4	8	1
LOS ANGELES	0	0	1	0	0	0	0	0	0			_	1	9	1
LOB: BOS 9, LAA 9. HR:	Bay (off Lac	key) E: Lowrie,	Matth	ews SI	B: Ellsbury (2)	HBP:	Lowrie	(by Lack	ey)					
WP - Lester, LP - Lackey	/ T: 3:1	4. A: 4	4,996.												
GAME 2 - Friday, Octo	ber 3,	2008 a	t Anaheim (N))											
BOSTON	4	0	0	1	0	0	0	0	2			_	7	14	0
LOS ANGELES	1	0	0	1	1	0	1	1	0			_	5	11	2
LOB: BOS 10, LAA 11. H	IR: Bay	(off S	antana), Drew	(Off F.	Rodrig	guez) E: Ayba	r, Hunt	er SB:	Ellsbury.	SF: Teixe	eira. GIDF	: Varitek.			
LOB: BOS 10, LAA 11. HR: Bay (off Santana), Drew (Off F. Rodriguez) E: Aybar, Hunter SB: Ellsbury. SF: Teixeira. GIDP: Varitek. WP - Papelbon, LP - F. Rodriguez T: 3:51. A: 45,354.															
WP - Papelbon, LP - F. Rodriguez T: 3:51. A: 45,354.															
GAME 3 - Sunday, Octo	ber 5	, 2008	at Boston (N)												
LOS ANGELES	1	0	2	0	1	0	0	0	0	0	0 1	_	5	16	0
BOSTON	0	3	0	0	1	0	0	0	0	0	0 0	_	4	7	0
LOB: LAA 16, BOS 8. HF	R: Nap	oli (2 c	ff Beckett) SB:	Figgin	s, Gue	rrero, Crisp. (CS: Ells	bury SI	H: Kendri	ck HBP:	Pedroia (by Saunder	s), Naj	poli (by	
Delcarmen) GIDP: Varit	ek. Ou	ıtfield	Assist: Bay.												
WP - Weaver, LP - Lope	z T: 5:	19. A:	39,067.												
GAME 4 - Monday, Oc	ober	6. 200	3 at Boston (N)											
LOS ANGELES	0	0	0	0	0	0	0	2	0			_	2	6	1
BOSTON	0	0	0	0	2	0	0	0	1			_	3	9	0
LOB: LAA 7, BOS 6. E: F	iggins	CS: W	illits. SH: Kend	rick. G	IDP: K	otsay, Ellsbur	y. PB: \	/aritek							
WP - Delcarmen, LP - S	-						•								



ANGELS 2008 DIVISION SERIES

PLAYER	AVG	G	AB	R	н	TB	2B	3B	HR	RBI	SH	SF	HP	BB	IBB	SO	SB	CS	GIDE	, E
Anderson, G	.158	4	19	1	3	3	0	0	0	0	0	0	0	1	0	4	0	0	0	0
Aybar, E	.111	4	18	0	2	2	0	0	0	1	0	0	0	0	0	2	0	0	0	1
Figgins, C	.333	4	21	2	7	10	1	1	0	1	0	0	0	0	0	6	1	0	0	1
Guerrero, V	.467	4	15	2	7	8	1	0	0	0	0	0	0	4	0	1	1	0	0	0
Hunter, T	.389	4	18	0	7	7	0	0	0	5	0	0	0	1	0	3	0	0	0	1
Kendrick, H	.118	4	17	0	2	2	0	0	0	0	2	0	0	0	0	7	0	0	0	0
Mathis, J	.500	1	2	0	1	0	0	0	0	0	0	0	0	0	0	1	0	0	0	0
Matthews, G	.000	3	5	0	0	0	0	0	0	0	0	0	0	0	0	2	0	0	0	1
Morales, K	.500	4	4	0	2	3	1	0	0	0	0	0	0	0	0	0	0	0	0	0
Napoli, M	.250	4	12	3	3	9	0	0	2	4	0	0	1	2	0	3	0	0	0	0
Rivera, J	.125	3	8	1	1	1	0	0	0	1	0	0	0	3	0	2	0	0	0	0
Teixeira, M	.467	4	15	4	7	7	0	0	0	1	0	1	0	4	0	3	0	0	0	0
Willits, R		3	0	0	0	0	0	0	0	0	0	0	0	0	0	0	0	1	0	0
TOTALS	.273	4	154	13	42	53	3	1	2	13	2	1	1	15	0	34	2	1	0	4

																					OPP
PITCHER	W	L	ERA	G	GS	CG	GF	SHO	SV	IP	Н	R	ER	HR	HB	BB	IBB	SO	WP	BK	AVG
Arredondo, J	0	0	0.00	3	0	0	1	0	0	3.2	2	0	0	0	0	0	0	4	0	0	.154
Lackey, J	0	1	2.63	2	2	0	0	0	0	13.2	11	4	4	1	1	4	0	6	0	0	.212
Oliver, D	0	0	0.00	2	0	0	0	0	0	1.1	0	0	0	0	0	1	0	1	0	0	.000
Rodriguez, F	0	1	7.71	2	0	0	1	0	0	2.1	5	2	2	1	0	2	0	2	0	0	.455
Santana, E	0	0	8.44	1	1	0	0	0	0	5.1	8	5	5	1	0	0	0	3	0	0	.308
Saunders, J	0	0	7.71	1	1	0	0	0	0	4.2	5	4	4	0	1	4	0	2	0	0	.278
Shields, S	0	1	4.76	4	0	0	1	0	0	5.2	6	3	3	0	0	1	0	7	0	0	.273
Weaver, J	11	0	0.00	1	0	0	1	0	0	2	1	0	0	0	0	1	0	3	0	0	.143
TOTALS	1	3	4.19	4	4	0	4	0	0	38.2	38	18	18	3	2	15	0	28	0	0	.250

ANGELS MEMORIAL UNIFORM MARKINGS

- 1965 Black armband on left sleeve honoring passing of teammate Dick Wantz.
- 1974 Black ribbon attached to left sleeve during Spring Training honoring passing of teammate Bruce Heinbechner.
- 1978 Black armband on left sleeve honoring passing of teammate Lyman Bostock.
- 1992 Initials "DJ" on left sleeve honoring passing of coach Deron Johnson.
- 1994-95 Black armband with "REESE 50" in white on right sleeve and circular black patch with "REESE 50" in white on left sleeve (worn during second half of 1994 and spring of 1995) in honor of the late coach Jimmie Reese.
- 1999 Caricature of Gene Autry with "26" in circular patch on right sleeve honoring the late owner.
- 2009 Black encircled patch with white #34 in honor of the late Nick Adenhart (above the heart).
- 2009 Diamond-shaped patch with "PRESTON" inscribed in honor of the late Preston Gomez (on right sleeve).
- 2013 Black encircled patch with red "LEW" inscribed in honor of the late Dr. Lewis Yocum (above the heart).
- 2013 White encircled patch outlined in red with "STAN MUSIAL" signature in middle with number "6" for passing of Cardinals' legend Stan Musial (above heart on BP tops; Angels played Cards that series).
- 2014 White encircled patch with red "FREGOSI 11" inscribed in honor the late player and manager Jim Fregosi (above the heart).
- 2016 Black encircled patch with white "DEAN CHANCE LA" inscribed in honoring passing of former player Dean Chance.
- 2017 White encircled patch with red "BAYLOR 25" in honor of the late Don Baylor (above the heart).
- 2019 White encircled patch with red "SKAGGS 45" in honor of the late Tyler Skaggs (above the heart).





2009 DIVISION SERIES RECAP

The Angels faced the Red Sox in the Division Series for the third consecutive season and fourth time in six years (fifth time overall). Angels vs. Red Sox Part V marked the first A.L. playoff matchup in history to be played five times (Red Sox won four previous playoff series).

PITCHING LEADS THE WAY IN GAMES 1 & 2: John Lackey and Jered Weaver earned wins in each of the first two games at Angel Stadium, becoming the first two Angels to pitch at least seven innings in consecutive playoff games since Jarrod Washburn and Lackey did so in Games 3 and 4 of the 2002 ALCS. Weaver's (7.1 IP, 2 H, 1 R, 7 K) start in Game 2 was the longest start in club postseason history while allowing 2 or fewer hits. Lackey's (7.1 IP, 0 ER) performance in Game 1 was the longest scoreless start by a pitcher in club postseason history. Angel pitchers held Boston to a .131 clip (8/61) over the first two games.

CLASSIC COMEBACK IN GAME 3: The Angels' ninth inning comeback in Boston (trailed by two runs with none on and two out) was accomplished with each of the three batters who scored reaching base with two strikes and two outs. It marked the 10th time in 2009 the Halos rallied from a deficit of at least four runs to win. All three runs surrendered by Jonothan Papelbon ended his 26-inning postseason scoreless streak. Bobby Abreu brought the game within a run with a two-out double off the Green Monster. After an intentional walk to Torii Hunter, Vladimir Guerrero followed with a two-run single that proved to be the game-winner.



2009 ALDS RECAP

BOSTON RED SOX VS. LOS ANGELES ANGELS OCT. 8-11, 2009



GAME 1 - Thursday, October 8, 2009 at Anaheim (N)

BOSTON	0	0	0	0	0	0	0	0	0	_	0	4	3
LOS ANGELES	0	0	0	0	3	0	2	0	х	_	5	7	1
LOD, DOCE LAA G LID.	Hunto	- laff I	actor) F. Cons	alas Li	المبيية	Day Mathic	CIII. Fig.	aine I	Mathia	LIDD, Humbor /hu Domiron) CIDD		шог	

LOB: BOS 5, LAA 8. HR: Hunter (off Lester) E: Gonzalez, Lowell, Bay, Mathis. SH: Figgins, Mathis. HBP: Hunter (by Ramirez) GIDP: Lowell OF Assist: Bay

WP - Lackey, LP - Lester T: 3:09. A: 45,070.

GAME 2 -	Friday	October 9	2009 at	Anaheim	(N

BOSTON	0	0	0	1	0	0	0	0	0	_	1	4	0
LOS ANGELES	0	0	0	1	0	0	3	0	х	_	4	6	0

LOB: BOS 6, LAA 3. SB: Kendrick, Izturis. CS: Abreu SF: Morales HBP: Napoli (by Beckett)

WP - Weaver, LP - Beckett, S - Fuentes. T: 3:11. A: 45,223.

GAME 3 - Sunday, C	October 1	1, 200	9 at Bost	on (D)									
LOS ANGELES	0	0	0	1	0	1	0	2	3	_	7	11	
	_	_	_	_	_	_	_		_		_	_	

LOB: LAA 7, BOS 5. HR: Drew (off Kazmir), Morales (off Buchholz). E: Youkilis SB: Rivera, Gathright. HBP: Napoli (by Buchholz) GIDP: Rivera WP - Oliver, LP - Papelbon, S - Fuentes. T: 3:49. A: 38,704.





ODD

ANGELS 2009 DIVISION SERIES

PLAYER	AVG	G	AB	R	Н	TB	2B	3B	HR	RBI	SH	SF	HP	BB	IBB	SO	SB	CS	GIDP	E
Abreu, B	.556	3	9	4	5	7	2	0	0	1	0	0	0	4	0	0	0	1	0	0
Aybar, E	.364	3	11	2	4	7	1	1	0	2	0	0	0	0	0	1	0	0	0	0
Figgins, C	.000	3	12	1	0	0	0	0	0	0	1	0	0	1	0	6	0	0	0	0
Guerrero, V	.400	3	10	2	4	4	0	0	0	2	0	0	0	2	0	1	0	0	0	0
Hunter, T	.200	3	10	2	2	6	1	0	1	3	0	0	1	2	1	1	0	0	0	0
Izturis, M	.143	2	7	1	1	1	0	0	0	1	0	0	0	0	0	2	1	0	0	0
Kendrick, H	.200	2	5	1	1	1	0	0	0	0	0	0	0	0	0	2	1	0	0	0
Mathis, J	.333	2	3	0	1	1	0	0	0	0	1	0	0	0	0	2	0	0	0	1
Matthews, G	.000	1	1	0	0	0	0	0	0	0	0	0	0	0	0	0	0	0	0	0
Morales, K	.200	3	10	1	2	5	0	0	1	3	0	1	0	1	0	0	0	0	0	0
Napoli, M	.250	2	4	1	1	2	1	0	0	0	0	0	2	0	0	1	0	0	0	0
Rivera, J	.273	3	11	1	3	4	1	0	0	2	0	0	0	0	0	2	1	0	2	0
Willits, R	.000	1	0	0	0	0	0	0	0	0	0	0	0	0	0	0	0	0	0	0
Wood, B	.000	0	0	0	0	0	0	0	0	0	0	0	0	0	0	0	0	0	0	0
Totals	.258	3	93	16	24	38	6	1	2	14	2	1	3	10	1	18	3	1	2	1

PITCHER	R/L	w	L	ERA	G	GS	CG	GF	SHO	sv	ΙP	н	R	ER	HR	НВ	вв	IBB	so	WP	BK	AVG
Bulger, J	R	0	0	0.00	1	0	0	0	0	0	1	0	0	0	0	0	1	0	1	0	0	.000
Fuentes, B	Ĺ	0	0	0.00	2	0	0	2	0	2	1.2	0	0	0	0	0	1	0	0	0	0	.000
Jepsen, K	R	0	0	6.75	2	0	0	0	0	0	1.1	3	1	1	0	0	0	0	1	0	0	.429
Kazmir, S	L	0	0	7.50	1	1	0	0	0	0	6	5	5	5	1	0	3	0	1	0	0	.217
Lackey, J	R	1	0	0.00	1	1	0	0	0	0	7.1	4	0	0	0	0	1	0	4	1	0	.160
Oliver, D	L	1	0	0.00	3	0	0	1	0	0	2.1	1	0	0	0	0	0	0	2	0	0	.125
Weaver, J	R	1	0	1.23	1	1	0	0	0	0	7.1	2	1	1	0	0	2	0	7	0	0	.083
Totals		3	0	2.33	3	3	0	3	1	2	27	15	7	7	1	0	8	0	16	1	0	.158

2009 LEAGUE CHAMPIONSHIP SERIES RECAP

Following a three-game sweep of Boston in the Division Series, the Halos were headed to the ALCS for the sixth time in club history. It marked the third playoff matchup with the New York Yankees, the Angels winning both previous DS in 2002 & 2005. The Angels and Yankees were the two statistical leaders in several offensive categories during the 2009

MISCUES LEAD TO 0-2: After setting a club record for fewest errors (85) committed during 2009 season, the Angels committed five errors leading to three unearned runs through the first two games in New York. While leading the Majors batting .297 with RISP during the regular season, the Halos hit .222 (4/18), stranding 21 runners after two games. The 2009 ALCS marked the fifth time Angels fell behind 0-2 in a playoff series.

ANOTHER GAME 3 COMEBACK: After spotting the Yankees a 3-0 lead through four innings, a solo HR by Howie Kendrick in the fifth inning put the Angels on the board. Vladimir Guerrero followed the next inning with a game-tying, two-run home run. The game would go to the bottom of the 11th inning where another "nobody on with two outs" rally took place. Kendrick lined a single up the middle and Jeff Mathis followed with a game-winning RBI double to get the Angels back in the series. The comeback win snapped the Halos' six-game LCS losing streak and marked the third walk-off hit in Club playoff history (also Game 3 of '79 ALCS & Game 4 of '86 LCS).

CLASSIC GAME 5: Following a shutdown performance by CC Sabathia in a 10-1 Game 4 loss (8 IP, 1 ER), the Angels were facing elimination down 3-1 in the series. The Angels put up a four-run first inning in Game 5. Starter John Lackey was lifted after 6.2 IP and that's when the trouble started - a six-run Yankee 7th inning put them up 6-4 after 6 1/2 frames. However, the Halos immediately responded in the bottom half of the seventh with a leadoff hit by Jeff Mathis (his 6th consecutive hit, an Angels' playoff club record) and key RBI singles by Vladimir Guerrero and Kendry Morales. Brian Fuentes worked through a dicey 9th inning (1 IP, 2 BB, 1 HB) to preserve the one-run save and send the series back to the Bronx. The win was the Halos' eighth all-time in the postseason vs. New York - all of which have been of the comeback variety.

YANKEES TAKE THE PENNANT: In Game 6 at New York, a strong pitching performance by Andy Pettitte (6.1 IP, 1 ER, 6 SO), timely hitting by the Yankees and another game of Angels miscues sent New York to the World Series for the 40th time. The Halos scratched across the game's first run with an RBI single from Bobby Abreu with two outs in the third. Starter Joe Saunders got out of jams in the first and second innings before the Yankees tagged him for three runs in the fourth, sparked by Johnny Damon's two-run single. No scoring took place during innings 5-7 before the Halos pulled within 3-2 on Guerrero's two-out RBI single in the eighth, his last at-bat of the postseason (his RBI off Mariano Rivera was the first postseason earned run off the Yankees' closer since Game 2 of the 2000 World Series). A comeback was not meant to be as New York capitalized on two crucial Angel errors in the bottom of the eighth (Kendrick fielding, Kazmir throwing) to push the lead to 5-2, it took only three outs for Rivera to get in the ninth to close out the series. The Angels fell to 1-5 in six League Championship Series.

ANGELS.COM











0 2

7 3

5 3

0 0

.279

.261

.385

.317

.208

.250

GAME 1 - Frida	ıy, Octor	ei T	, 2003	at ive	w tor	K (IV)															
LOS ANGELES		0	0	0		1			0			0	0				_		1	4	3
NEW YORK		2	0	. 0		0			1			0	X				_		4	10	0
LOB: LAA 5, NY									P: Car	io (by B	ulger)	OF As	ssist: J.	Rivera	1						
WP - Sabathia,	LP - LdCi	key, s	- IVI. KI	vera.	1: 5:10	6. A. 4:	,000														
GAME 2 - Satu	rdav. Oc	tober	17. 20	09 at	New '	York (N	1)														
LOS ANGELES	0			0			2	0	(0 0	C)	0	1	0	0	_		3	8	2
NEW YORK	0		1	1	()	0	0	(0	C)	0	1	0	1	_		4	13	3
LOB: LAA 16, N	YY 12. H	R: Jet	er (off	Sauno	ders),	Rodrig	uez (c	off Fue	ntes).	E: Cano	(2), F	iggins	, Jeter,	Izturi	s. SH:	Ayba	r, Figgi	ins, Ga	rdner.	SB: A	ybar
HBP: Morales (by Burne	ett), F	iggins (by Bu	ırnett)	GIDP:	Jeter,	, Mats	ui, Cai	no, Hun	ter.										
WP - Robertson	ո, LP - Sa	intana	a, T: 5:1	0. A:	49,92	2.															
GAME 3 - Mon	day, Oct				Anahe				_				_		_	_				_	_
NEW YORK		1	0	0		1			0			1	0		0	0	_		4	8	0
LOS ANGELES		0	0	. 0	١. ٥	. 0			2			0 (0		0	. 1	. –	, ,	5	13	0
LOB: NYY 10, L									r), Da	mon (o	rr wea	iver),	Kenario	к (оп	Pettit	te), c	uerre	ro (off	Pettitt	te) SB	
Aybar CS: Gard WP - Santana,						iunter,	IVIOra	iles													
vvr - Santana,	LF - ACE	/es i.	4.21. A	. 44,3	711.																
GAME 4 - Tues	dav. Oct	ober	20. 200	9 at /	Anahe	im (N)															
NEW YORK		0	0	0		` 3		2	0	()	2	3				_		10	13	0
LOS ANGELES		0	0	0		0		1	0	()	0	0				_		1	5	1
LOB: NYY 9, LA	A 5. HR:	Rodri	guez (c	ff Bul	lger), I	Damon	(off I	Palmei) E: A	breu. Si	3: Rod	riguez	, Posac	la. CS:	Jeter	, Gard	dner H	BP: Sv	visher	(by	
Santana) GIDP:	J. Rivera	3										_									
WP - Sabathia,	LP - Kaz	mir T:	3:38. A	۱: 45,	160.																
GAME 5 - Thur	sday, Oc				Anah																
NEW YORK		0	0	0		0			0			0	0				_		6	9	0
LOS ANGELES		4	0	0		0			0			0	X				_		7	12	0
LOB: NYY 10, L								no (by	Fuent	es) GID	P: J. R	ivera,	Aybar								
WP - Jepsen, LI	- Hugh	es, S	Fuente	es. T:	3:34.	A: 45,1	13.														
GAME 6 - Sund	lav Octo	her 2	5 200	at N	low Vo	ork (N)															
GAME 6 - Sund	lay, Octo				lew Yo		(n	n	(1	1	0				_		2	9	2
LOS ANGELES	lay, Octo	0	0	1	lew Yo	0			0			1	0 x				_		2	9	2
LOS ANGELES NEW YORK		0	0	1 0		0	(0	0	()	2	х	ixeira			_		2 5	9	2
LOS ANGELES	Y 11. E:	0 0 Kendı	0 0 rick, Ka	1 0 zmir. S	SH: Ca	0 3 brera ((2), Sv	0 wisher	0	()	2	х	ixeira			_				
LOS ANGELES NEW YORK LOB: LAA 6, NY WP - Pettitte, L	Y 11. E: P - Saun	0 0 Kendr ders,	0 0 rick, Kaa S - M. I	1 0 zmir. S Rivera	SH: Ca a. T: 3:	0 3 brera (40. A:	(2), Sv 50,17	0 wisher '3.	D SF: Te	()	2	х	ixeira			=				
LOS ANGELES NEW YORK LOB: LAA 6, NY	Y 11. E: P - Saun	0 0 Kendr ders,	0 0 rick, Kaa S - M. I	1 0 zmir. S Rivera	SH: Ca a. T: 3:	0 3 brera (40. A:	(2), Sv 50,17	0 wisher '3.	D SF: Te	()	2	х	ixeira			_				
LOS ANGELES NEW YORK LOB: LAA 6, NY WP - Pettitte, L	Y 11. E: P - Saun	0 0 Kendr ders,	O O ick, Kar S - M. I	1 0 zmir. S Rivera	SH: Ca a. T: 3: MPI	0 3 brera (40. A:	(2), Sv 50,17 HIP	o wisher 3.	SF: Te	ixeira G) iIDP: P	2 'osada	x 1 (2), Te				_		5	9	0
LOS ANGELES NEW YORK LOB: LAA 6, NY WP - Pettitte, L ANGELS 2 PLAYER	Y 11. E: P - Saun 009 L AVG	0 0 Kendr ders, .EA(O O O S - M. I GUE (1 0 zmir. ! Rivera CHA R	SH: Ca a. T: 3: MPI H	0 3 brera (40. A: ONS TB	(2), Sv 50,17 HIP	o wisher 3. SER 3B	SF: Te	ixeira G	O SIDP: P	2 osada	x a (2), Te	ВІ	в п	BB 3	_ _ _ SO	SB	5 CS	9 GID	0 P E
LOS ANGELES NEW YORK LOB: LAA 6, NY WP - Pettitte, L ANGELS 2 PLAYER Abreu, B	Y 11. E: P - Saun 009 L AVG .160	0 0 Kendr ders, .EA(0 0 rick, Kai S - M. I GUE (AB 25	1 0 zmir. S Rivera CHA R	SH: Ca a. T: 3: MPI H 4	0 3 brera (40. A: ONS TB 6	(2), Sv 50,17 HIP 2B 2	visher 3. SER 3B 0	O SF: Te IES HR O	ixeira G	SH 0	2 osada SF 0	x (2), Te	BI		3	8	0	5 CS 0	9 GID 0	0 P E 1
LOS ANGELES NEW YORK LOB: LAA 6, NY WP - Pettitte, L ANGELS 2 PLAYER Abreu, B Aybar, E	Y 11. E: P - Saun OO9 L AVG .160 .250	0 0 Kendr ders, .EA(G 6 6	0 0 0 sick, Kaz S - M. I GUE (AB 25 20	1 0 zmir. S Rivera CHA R 2 2	SH: Ca a. T: 3: MPI H 4 5	0 3 bbrera (40. A: 0NS TB 6 6	(2), Sv 50,17 HIP 2B 2	0 wisher 3. SER 3B 0 0	SF: Te	RBI 2 1	SH 0 2	2 Posada SF 0 0	x (2), Te	BI 4 1		3 0	8 1	0 3	5 CS 0 0	9 GID 0 2	0 P E 1 0
LOS ANGELES NEW YORK LOB: LAA 6, NY WP - Pettitte, L ANGELS 2 PLAYER Abreu, B Aybar, E Figgins, C	Y 11. E: P - Saun OO9 L AVG .160 .250 .130	0 0 Kendri ders, .EAU	0 0 ick, Kaz S - M. I GUE (AB 25 20 23	1 0 mir. S Rivera CHA R 2 2 2	SH: Ca a. T: 3: MPI H 4 5 3	0 3 abrera (40. A: ONS TB 6 6 6 3	(2), Sv 50,17 HIP 2B 2 1	0 wisher /3. SER 3B 0 0	SF: Te	RBI 2 1 1	SH 0 2	2 rosada SF 0 0	x a (2), Te	BE 4 1 3		3 0 0	8 1 3	0 3 0	5 CS 0 0 0	9 GID 0 2 0	0 P E 1 0
LOS ANGELES NEW YORK LOB: LAA 6, NY WP - Pettitte, L ANGELS 2 PLAYER Abreu, B Aybar, E Figgins, C Guerrero, V	Y 11. E: P - Saun 009 L AVG .160 .250 .130 .370	O O Kendi ders, .EAU G 6 6 6 6	0 0 0 ick, Kaz S - M. I GUE (AB 25 20 23 27	1 0 2mir. S Rivera CHA R 2 2 2 2 3	SH: Ca a. T: 3: MPI H 4 5 3 10	0 3 abrera (40. A: ONS TB 6 6 6 3 16	(2), Sv 50,17 HIP 2B 2 1 0 3	0 wisher 3. SER 3B 0 0 0	SF: Te	RBI 2 1 1 5	SH 0 2 2 0	2 rosada SF 0 0 0	x (2), Te	BI 4 1 3 1		3 0 0 0	8 1	0 3 0 0	5 CS 0 0 0	9 GID 0 2 0 0	0 P E 1 0 1 0
LOS ANGELES NEW YORK LOB: LAA 6, NY WP - Pettitte, L ANGELS 2 PLAYER Abreu, B Aybar, E Figgins, C Guerrero, V Hunter, T	Y 11. E: P - Saun 009 L AVG .160 .250 .130 .370 .304	O O Kendri ders, .EAC G 6 6 6 6 6	0 0 0 ick, Kaz S - M. I GUE (AB 25 20 23 27 23	2 Rivera CHA R 2 2 2 2 3 2	SH: Ca a. T: 3: MPI H 4 5 3 10 7	0 3 sbrera (40. A: ONS TB 6 6 6 3 16 8	(2), Sv 50,17 HIP 2B 2 1 0 3	0 wisher 3. SER 0 0 0 0	SF: Te	RBI 2 1 1 5 2	SH 0 2 2 0	2 osada SF 0 0 0 0	x a (2), Te HP 0 0 1 0 0	88 4 1 3 1 5		3 0 0 0 0	8 1 3 5 4	0 3 0 0 1	5 0 0 0 0 1	9 GID 0 2 0 0 2	0 P E 1 0 1
LOS ANGELES NEW YORK LOB: LAA 6, NY WP - Pettitte, L ANGELS 2 PLAYER Abreu, B Aybar, E Figgins, C Guerrero, V Hunter, T Izturis, M	Y 11. E: P - Saun OO9 L AVG .160 .250 .130 .370 .304 .100	0 0 Kendri ders, .EA(6 6 6 6 6 6	0 0 0 ick, Kaz S - M. I GUE (AB 25 20 23 27 23 10	1 0 mir. S Rivera CHA R 2 2 2 2 3 2 1	SH: Ca a. T: 3: MPI H 4 5 3 10 7	0 3 abrera (40. A: ONS TB 6 6 3 16 8 2	(2), Sv 50,17 HIP 2B 2 1 0 3 1	0 wisher '3. SER 3B 0 0 0 0	D SF: Te SEES HR 0 0 0 1 0 0	RBI 2 1 5 2 1	SH 0 2 2 0 0	SF 0 0 0 0 0 1	X a (2), Te HP 0 0 1 0 0	BE 4 1 3 1 5 1 5 1		3 0 0 0 0 1	8 1 3 5 4 1	0 3 0 0 1	5 CS 0 0 0 1 0	9 GID 0 2 0 0 2	0 P E 1 0 1 0 1
LOS ANGELES NEW YORK LOB: LAA 6, NY WP - Pettitle, L ANGELS 2 PLAYER Abreu, B Aybar, E Figgins, C Guerrero, V Hunter, T L'Ituris, M Kendrick, H	Y 11. E: P - Saun 009 L AVG .160 .250 .130 .370 .304 .100 .286	0 0 Kendriders, .EA(6 6 6 6 6 6 4 4	0 0 0 ick, Kaz S - M. I GUE (AB 25 20 23 27 23	1 0 mir. S Rivera CHA R 2 2 2 2 3 2 1 3	SH: Ca a. T: 3: MPI 4 5 3 10 7 1 4	0 3 abrera (40. A: ONS TB 6 6 3 16 8 2 9	(2), Sv 50,17 HIP 2B 2 1 0 3 1 1	0 wisher 73. SER 3B 0 0 0 0 0 0 0 0 1	D SF: Te SF: Te SIES HR 0 0 0 1 0 0	RBI 2 1 5 2 1 1 1	SH 0 2 2 0 0 0	2 osada SF 0 0 0 0	X a (2), Te D O O 0 0 0 0	BE 4 1 3 1 5 1 1 1		3 0 0 0 0 1	8 1 3 5 4 1	0 3 0 0 1 0	5 0 0 0 0 1	9 GID 0 2 0 0 2	0 P E 1 0 1 0 1 1
LOS ANGELES NEW YORK LOB: LAA 6, NY WP - Pettitle, L ANGELS 2 PLAYER Abreu, B Aybar, E Figgins, C Guerro, V Hunter, T Izturis, M Kendrick, H Mathis, J	Y 11. E: P - Saun OO9 L AVG .160 .250 .130 .370 .304 .100	0 0 Kendri ders, .EA(6 6 6 6 6 6	0 0 0 sick, Kaz S - M. I GUE (AB 25 20 23 27 23 10 14	1 0 mir. S Rivera CHA R 2 2 2 2 3 2 1	SH: Ca a. T: 3: MPI H 4 5 3 10 7	0 3 abrera (40. A: ONS TB 6 6 3 16 8 2	(2), Sv 50,17 HIP 2B 2 1 0 3 1	0 wisher '3. SER 3B 0 0 0 0	D SF: Te SEES HR 0 0 0 1 0 0	RBI 2 1 5 2 1	SH 0 2 2 0 0	SF 0 0 0 0 0 1 0	X a (2), Te HP 0 0 1 0 0	BE 4 1 3 1 5 1 5 1		3 0 0 0 0 1	8 1 3 5 4 1	0 3 0 0 1	5 0 0 0 0 1 0 0	9 GID 0 2 0 0 2	0 P E 1 0 1 0 1
LOS ANGELES NEW YORK LOB: LAA 6, NY WP - Pettitte, L ANGELS 2 PLAYER Abreu, B Aybar, E Figgins, C Guerrero, V Hunter, T Lituris, M Kendrick, H Mathis, J Matthews, G	Y 11. E: P - Saun 009 L AVG .160 .250 .130 .370 .304 .100 .286 .583 .000	0 0 Kendi ders, EA (G 6 6 6 6 6 6 6 6 4 4 5 3	0 0 0 0 ick, Kaz S - M. I CUE (AB 25 20 23 27 23 10 14 12 4	1 0 0 CHA R 2 2 2 2 3 2 1 3 2	SH: Ca a. T: 3: MPI 4 5 3 10 7 1 4 7	0 3 bbrera (40. A: ONS TB 6 6 6 3 16 8 2 9 12	(2), Sv 50,17 HIP 2B 2 1 0 3 1 1 0 5	0 wisher 3. SER 3B 0 0 0 0 0 0 0 0 0 1 0 0 0 0 0 0 0 0 0	D SF: Te	RBI 2 1 1 5 2 1 1 1 1 1	SH 0 2 2 0 0 0 0 0 0 0	SF 0 0 0 0 1 0 0 0	X a (2), Te HP 0 0 0 1 0 0 0 0	BE 4 1 3 1 5 1 1 0		3 0 0 0 0 1 0 0	8 1 3 5 4 1 1	0 3 0 0 1 0 0	5 0 0 0 0 1 0 0 0	9 0 0 2 0 0 0 0	P E 1 0 1 0 1 1 1 1 0 0
LOS ANGELES NEW YORK LOB: LAA 6, NY WP - Pettitle, L ANGELS 2 PLAYER Abreu, B Aybar, E Figgins, C Guerrero, V Hunter, T Izturis, M Kendrick, H Mathis, J Matthews, G	Y 11. E: P - Saun 009 L AVG .160 .250 .130 .370 .304 .100 .286 .583	0 0 Kendi ders, .EA(6 6 6 6 6 4 4 5	0 0 0 0 S - M. I CUE (AB 25 20 23 27 23 10 14 12	1 0 2mir. S Rivera CHA R 2 2 2 2 3 2 1 3 2	SH: Ca a. T: 3: MPI 4 5 3 10 7 1 4 7 0	0 3 brera (40. A: ONS TB 6 6 3 16 8 2 9 12 0	(2), Sv 50,17 HIP 2B 2 1 0 3 1 1 0 5	0 wisher 3. SER 3B 0 0 0 0 0 0 0 0 0 0 0 0 0 0 0 0 0 0	D SF: Te	RBI 2 1 1 5 2 1 1 1 0	SH 0 2 2 0 0 0 0	SF 0 0 0 0 1 0 0 0 0 0 0 0 0 0 0 0 0 0 0	X a (2), Te HP 0 0 1 0 0 0 0 0	BB 4 1 3 1 5 1 1 0 0 1 1		3 0 0 0 0 1 0 0	8 1 3 5 4 1 1 2	0 3 0 0 1 0 0 0	5 0 0 0 0 1 0 0 0	9 GID 0 2 0 0 2 0 0 0	P E 1 0 1 1 1 1 0 0 0
LOS ANGELES NEW YORK LOB: LAA 6, NY WP - Pettitte, L ANGELS 2 PLAYER Abreu, B Aybar, E Figgins, C Guerrero, V Hunter, T Lituris, M Kendrick, H Mathis, J Matthews, G	AVG .160 .250 .130 .370 .304 .100 .286 .583 .000 .167	0 0 Kendriders, EAU 6 6 6 6 6 6 4 4 5 3 6	0 0 0 sick, Kaz S - M. I GUE (AB 25 20 23 27 23 10 14 12 4 24	1 0 0 RRivera 2 2 2 2 3 2 1 3 2 1	SH: Ca a. T: 3: MPI 4 5 3 10 7 1 4 7 0 4	0 3 sbrera (40. A: ONS TB 6 6 3 16 8 2 9 12 0 7	((2), Sv 550,17 HIP 2B 2 1 0 3 1 1 0 5 0	SER 0 0 0 0 0 0 0 0 0 0 0 0 0 0 0 0 0 0 0	O SF: Te	RBI 2 1 1 5 2 1 1 1 0 4	SH 0 2 2 0 0 0 0 0 0 0 0 0 0	SF 0 0 0 0 0 0 0 0 0 0 0 0 0 0 0 0 0 0 0	HP 0 0 0 0 0 0 0 0	BB 4 1 3 1 5 1 1 0 1		3 0 0 0 0 1 0 0 0	8 1 3 5 4 1 1 2 3 6	0 3 0 0 1 0 0 0 0	5 0 0 0 0 1 0 0 0 0	9 0 2 0 0 2 0 0 0 1	P E 1 0 0 1 1 1 1 1 0 0 0 0 0 0 0 0
LOS ANGELES NEW YORK LOB: LAA 6, NY WP - Pettitle, L ANGELS 2 PLAYER Abreu, B Aybar, E Figgins, C Guerrero, V Hunter, T Izturis, M Kendrick, H Mathis, J Matthews, G Morales, K Napoli, M	Y 11. E: P - Saun OO9 L AVG .160 .250 .370 .304 .100 .286 .583 .000 .167 .111	0 0 Kendriders, EAU G 6 6 6 6 6 6 4 4 5 3 6 5	0 0 0 0 S - M. I QUE (AB 25 20 23 27 23 10 14 12 4 24 9	1 0 0 RRivera 2 2 2 3 2 1 3 2 1 0	SH: Ca a. T: 3: MPI 4 5 3 10 7 1 4 7 0 4 1	0 3 abrera (40. A: ONS TB 6 6 3 16 8 2 9 12 0 7 1	2), Sv 550,17 HIP 2B 2 1 0 3 1 1 0 5 0 0	SER 3B 0 0 0 0 0 0 0 0 0 0 0 0 0 0 0 0 0 0	D SF: Tell S	RBI 2 1 1 5 2 1 1 1 0 4 0 0	SH 0 2 2 0 0 0 0 0	2 osada SF 0 0 0 0 0 0 0 0 0 0 0	HP 0 0 1 0 0 0 0 0 0	BE 4 1 3 1 5 1 1 0 0 1 1 1 0 0		3 0 0 0 0 1 0 0 0 0	8 1 3 5 4 1 1 2 3 6 3	0 3 0 0 1 0 0 0 0	5 0 0 0 0 1 0 0 0 0 0 0	9 GIDD 0 2 0 0 0 0 0 0 0 0 1 0 0 0 0 0 0 0 0 0 0 0 0 0	P E 1 0 0 1 1 1 1 1 0 0 0 0 0 0 0 0 0
LOS ANGELES NEW YORK LOB: LAA 6, NY WP - Pettitte, L ANGELS 2 PLAYER Abreu, B Aybar, E Figgins, C Guerrero, V Hunter, T L'turis, M Kendrick, H Mathis, J Matthews, G Morales, K Napoli, M Rivera, J	Y 11. E: P - Saun 009 L AVG .160 .250 .130 .370 .304 .100 .286 .583 .000 .167 .111	0 0 Kendriders, EAU 6 6 6 6 6 6 6 4 4 5 3 6 5 6	0 0 0 0 S - M. I QUE (AB 25 20 23 27 23 10 14 12 4 24 9 25	1 0 0 RRivera CHA R 2 2 2 2 3 2 1 3 2 1 0 0	MPI H 4 5 3 10 7 1 4 7 0 4 1 5	0 3 3 bbrera (40. A: ONS TB 6 6 3 16 8 2 9 12 0 7 1 6	2), Sv 550,17 HIP 2B 2 1 0 3 1 1 0 5 0 0 0	SER 0 0 0 0 0 0 0 0 0 0 0 0 0 0 0 0 0 0 0	D SF: TellES HR 0 0 0 1 0 0 1 0 0 0 1 0 0 0 0 0 0 0 0	RBI 2 1 1 5 2 1 1 1 0 4 0 0 0	SH 0 2 2 0 0 0 0 0 0 0 0 0 0 0 0 0 0 0 0	SF 0 0 0 0 0 0 0 0 0 0 0 0 0 0 0 0 0 0 0	HP 0 0 0 0 0 0 0 0 0	BE 4 1 3 1 5 1 1 0 0 1 1 0 0 0		3 0 0 0 0 1 0 0 0 0 0 0	8 1 3 5 4 1 1 2 3 6 3 1	0 3 0 0 1 0 0 0 0 0	5 0 0 0 0 1 0 0 0 0 0 0 0 0	9 GID 0 2 0 0 0 0 0 0 0 1 0 0 2	P E 1 0 0 1 1 1 1 1 0 0 0 0 0 0 1 1
LOS ANGELES NEW YORK LOB: LAA 6, NY WP - Pettitle, L ANGELS 2 PLAYER Abreu, B Aybar, E Figgins, C Guerrero, V Hunter, T Izturis, M Kendrick, H Mathis, J Matthews, G Morales, K Napoli, M Rivera, J	Y 11. E: P - Saun OO9 L AVG .160 .250 .130 .370 .304 .100 .286 .583 .000 .167 .111 .200 .000	0 0 Kendriders, EAU 6 6 6 6 6 6 6 4 4 5 3 6 5 6 6 5	0 0 0 0 ick, Kai S - M. I GUE (AB 25 20 23 27 23 10 14 12 4 24 9 25 0	1 0 0 RRivera CHA R 2 2 2 2 3 2 1 3 2 1 1 0 0	MPI H 4 5 3 10 7 1 4 7 0 4 1 5 0	0 3 bbrera (40. A: 0NS TB 6 6 3 16 8 2 9 12 0 7 1 6 0	(2), Sv 50,17 HIP 2B 2 1 0 3 1 1 0 5 0 0 0 1	0 wisher (3. SER 0 0 0 0 0 0 0 0 0 0 0 0 0 0 0 0 0 0 0	D SF: Tell S	RBI 2 1 1 5 2 1 1 1 0 4 0 0 0 0 0	SH 0 2 2 0 0 0 0 0 0 0 0	SF 0 0 0 0 0 0 0 0 0 0 0 0 0 0 0 0 0 0 0	HP 0 0 0 0 0 0 0 0 0 0	BE 4 1 3 1 5 1 1 0 0 1 1 0 0 0		3 0 0 0 0 1 0 0 0 0 0 0	8 1 3 5 4 1 1 2 3 6 3 1	0 3 0 0 1 0 0 0 0 0	5 0 0 0 0 1 0 0 0 0 0 0 0	9 GID 0 2 0 0 0 0 0 1 0 2 0 0 0 0 0 0 0 0 0 0 0 0 0	P E 1 1 0 0 1 1 1 1 1 0 0 0 0 0 1 1 0 0 8 8
LOS ANGELES NEW YORK LOB: LAA 6, NY WP - Pettitle, L ANGELS 2 PLAYER Abreu, B Aybar, E Figgins, C Guerrero, V Hunter, T Izturis, M Kendrick, H Mathis, J Matthews, G Morales, K Napoli, M Rivera, J Willits, R Totals	AVG .160 .250 .130 .304 .100 .286 .583 .000 .167 .111 .200 .000	0 0 Kendiders, EAU 6 6 6 6 6 6 6 6 6 6 7 8 8 8 8 8 9 8 9 8 9 8 9 8 9 8 9 8 9 8	0 0 0 ick, Kai: S - M. I 25 20 23 27 23 10 14 12 4 24 9 25 0 216	1 0 0 0 CHA R 2 2 2 2 3 2 1 1 3 2 1 1 0 0 0	SH: Ca a. T: 3: MPI 4 5 3 10 7 1 4 7 0 4 1 5 0 51	0 3 3 40. A: 0 0 NS TB 6 6 3 16 8 2 9 12 0 7 1 6 0 0 7 6	(2), Sv 550,177 HIP 2B 2 1 0 3 1 1 0 0 0 0 0 1 1	3. SER 0 0 0 0 0 0 0 0 0 0 0 0 0 0 0 0 0 0 0	0 SF: Te UES 0 0 0 0 1 0 0 0 1 0 0 0 1 0 0 0 3	RBI 2 1 1 5 2 1 1 1 0 0 4 0 0 0 0 18	SH 0 2 2 0 0 0 0 0 0 0 0 0 0 0 0 0 0 0 0	SF 0 0 0 0 0 0 0 0 0 0 0 0 0 0 0 0 0 0 0	HP 0 0 1 0 0 0 0 0 0 0 0 2	BBB 44 11 33 11 15 5 11 11 10 00 00 00 00 18	3	3 0 0 0 0 0 1 0 0 0 0 0 0 0 0 0 4	8 1 3 5 4 1 1 2 3 6 3 1 0	0 3 0 0 1 0 0 0 0 0 0 0 0 0 0 0 0 0 0 0	CSS	9 0 0 0 0 0 0 0 0 0 0 0 0 0 7	P E 1 0 0 1 1 1 1 1 1 0 0 0 0 0 1 1 1 0 0 0 0 8 8
LOS ANGELES NEW YORK LOB: LAA 6, NY WP - Pettitte, L ANGELS 2 PLAYER Abreu, B Aybar, E Figgins, C Guerrero, V Hunter, T Izturis, M Kendrick, H Mathis, J Matthews, G Morales, K Napoli, M Rivera, J Willits, R Totals	Y 11. E: P - Saun OO9 L AVG .160 .250 .130 .370 .304 .100 .286 .583 .000 .167 .111 .200 .000 .236	0 0 Kendiders, EAU 6 6 6 6 6 6 6 6 6 7 8 8 8 8 8 8 8 8 8 8	0 0 0 ick, Kai: S - M. I 25 20 23 27 23 10 14 12 4 24 29 25 0	1 0 0 CHA R 2 2 2 3 2 1 1 0 0 0 19 G	SH: Ca 3. T: 3: MPI H 4 5 3 10 7 1 4 7 0 4 1 5 0 51	0 3 3 40 40. A: 0NS TB 6 6 8 2 9 12 0 7 1 6 0 7 1 6 0 CG	(2), Sv 550,17 HIP 2B 2 1 0 3 3 1 1 0 5 0 0 0 1 1 0 1 1	0 0 0 0 0 0 0 0 0 0 0 0 0 0 0 0 0 0 0	DO SF: Te	RBI 2 1 1 5 2 1 1 1 0 0 4 0 0 0 0 18	SH 0 2 2 0 0 0 0 0 0 0 0 0 0 0 0 0 0 0 0	2	HP 0 0 0 1 0 0 0 0 0 0 0 0 0 0 0 0 0 0 0	BB 4 4 1 1 3 3 1 1 1 1 1 1 1 1 1 1 1 1 1 1	нв	3 0 0 0 0 0 1 0 0 0 0 0 0 0 0 0 0 0 0 0	8 1 3 5 4 1 1 2 3 6 3 1 0 38	0 3 0 0 1 0 0 0 0 0 0 0 0 4	CS 0 0 0 0 0 0 0 0 0 0 0 0 0 0 0 0 0 0 0	9 0 2 0 0 0 0 0 1 0 2 0 7	P E 1 0 0 1 1 1 1 1 1 0 0 0 0 0 8 8 OPP AVG
LOS ANGELES NEW YORK LOB: LAA 6, NY WP - Pettitle, L ANGELS 2 PLAYER Abreu, B Aybar, E Figgins, C Guerrero, V Hunter, T Izturis, M Kendrick, H Mathis, J Matthews, G Morales, K Napoli, M Rivera, J Willits, R Totals PITCHER Bulger, J	Y 11. E: P - Saunu AVG .160 .250 .370 .304 .100 .286 .583 .000 .000 .000 .236 .871 .872 .873 .873 .873 .874 .874 .875	0 0 Kendriders, EAU 6 6 6 6 6 4 4 5 3 6 5 6 3 6	0 0 0 ick, Kai: S - M. I 25 20 23 27 23 10 14 12 4 24 9 25 0 216	1 0 0 CHA R 2 2 2 3 2 1 3 2 2 1 1 0 0 0 0 19	SH: Ca 3. T: 3: MPI 4 5 3 10 7 7 1 4 7 7 0 4 1 1 5 0 51 GS 0	0 3 3 3 3 3 3 5 5 5 5 5 5 5 5 5 5 5 5 5	(2), Sv 50,17 HIP 2B 2 1 0 3 1 1 0 5 0 0 0 1 1 4	0 0 0 0 0 0 0 0 0 0 0 0 0 0 0 0 0 0 0	DO SF: Te	RBI 2 1 1 5 5 2 1 1 1 0 0 0 0 0 18 IP 2.1	SH 0 2 2 0 0 0 0 0 0 0 0 0 4 H 1 1	2 Posada	HP 0 0 0 1 0 0 0 0 2 ER 1	BB 4 4 1 1 3 3 1 1 1 1 1 1 1 1 1 1 1 1 1 1	HB 1	3 0 0 0 0 0 0 0 0 0 0 0 0 0 0 0 0 0 0 0	8 1 3 5 4 1 1 2 3 6 3 1 0 38	0 3 0 0 1 0 0 0 0 0 0 0 0 4	5 0 0 0 0 0 0 0 0 0 0 0 0 0 0 0 0 0 0 0	9 0 0 0 0 0 0 0 0 0 0 0 7 BK	P E 11 00 11 11 11 00 00 00 11 00 88 OPP AVG
LOS ANGELES NEW YORK LOB: LAA 6, NY WP - Pettitle, L ANGELS 2 PLAYER Abreu, B Aybar, E Figgins, C Guerrero, V Hunter, T Izturis, M Kendrick, H Mathis, J Matthews, G Morales, K Napoli, M Rivera, J Willits, R Totals PITCHER Bulger, J Fuentes, B	Y 11. E: P - Saun O09 L AVG .160 .250 .130 .370 .000 .167 .111 .200 .000 .236	0 0 Kendriders, .EAL 6 6 6 6 6 6 4 4 5 3 6 6 6 6 5 6 6 6 7 8 9 9 9 9 9 9 9 9 9 9 9 9 9 9 9 9 9 9	0 0 0 iick, Kai: S - M. I 25 20 23 27 23 10 14 12 4 24 9 25 0 23 10 14 12 4 24 9 25 0 0	1 0 0 CHA R 2 2 2 3 2 1 1 0 0 0 0 19 G 3 3 3	SH: Ca a. T: 3: MPI H 4 5 3 10 7 1 4 4 7 0 4 1 1 5 5 0 5 1	0 3 3 3 3 3 3 3 4 4 4 0 . A: TB 6 6 6 3 3 16 8 2 9 12 0 7 1 1 6 0 7 6 0 0 0 0	2), Sv 50,17 HIP 2B 2 1 0 0 3 1 1 1 0 0 0 1 14	3B	DO SF: Te	RBI 2 1 1 5 5 2 1 1 1 0 0 0 0 18 IP 2.1 1 3	SH 0 2 2 0 0 0 0 0 0 0 0 4 H 1 1 1	2	HP 0 0 0 1 0 0 0 0 0 0 0 2 ER 1 1	BB 4 1 1 3 3 1 1 5 5 1 1 1 1 0 0 0 0 0 0 1 8 HR 1 1 1 1	HB 1 1	3 0 0 0 0 0 0 0 0 0 0 0 0 0 0 0 4	8 1 3 5 4 1 1 2 3 6 3 1 0 38	0 3 0 0 1 0 0 0 0 0 0 0 4	CS 0 0 0 0 0 0 0 0 0 0 0 0 0 0 0 0 0 0 0	9 0 0 2 0 0 0 0 0 0 0 2 0 0 7 7	P E 11 00 11 11 11 00 00 00 00 11 00 88 OPP AVG AVG .125 .100
LOS ANGELES NEW YORK LOB: LAA 6, NY WP - Pettitle, L ANGELS 2 PLAYER Abreu, B Aybar, E Figgins, C Guerrero, V Hunter, T Izturis, M Kendrick, H Mathis, J Matthews, G Morales, K Napoli, M Rivera, J Willits, R Totals PITCHER Bulger, J	Y 11. E: P - Saun OO9 L AVG .160 .250 .130 .370 .286 .583 .000 .167 .111 .200 .000 .236 R/L V R L L R	0 0 Kendriders, .EAL 6 6 6 6 6 6 4 4 5 3 6 6 6 6 5 6 6 6 7 8 9 9 9 9 9 9 9 9 9 9 9 9 9 9 9 9 9 9	0 0 0 0 0 0 0 0 0 0 25 20 23 27 23 10 14 12 4 24 9 25 0 216 ERA 3.86 3.86 3.86 2.45	1 0 0 CHA R 2 2 2 3 2 1 3 2 2 1 1 0 0 0 0 19	SH: Ca 3. T: 3: MPI 4 5 3 10 7 7 1 4 7 7 0 4 1 1 5 0 51 GS 0	0 3 3 3 3 3 3 5 5 5 5 5 5 5 5 5 5 5 5 5	(2), Sv 50,17 HIP 2B 2 1 0 3 1 1 0 5 0 0 0 1 1 4	0 0 0 0 0 0 0 0 0 0 0 0 0 0 0 0 0 0 0	DO SF: Te	RBI 2 1 1 5 5 2 1 1 1 0 0 0 0 0 18 IP 2.1	SH 0 2 2 0 0 0 0 0 0 0 0 0 4 H 1 1	2 Posada	HP 0 0 0 1 0 0 0 0 2 ER 1	BB 4 4 1 1 3 3 1 1 1 1 1 1 1 1 1 1 1 1 1 1	HB 1	3 0 0 0 0 0 0 0 0 0 0 0 0 0 0 0 0 0 0 0	8 1 3 5 4 1 1 2 3 6 3 1 0 38	0 3 0 0 1 0 0 0 0 0 0 0 0 4	5 0 0 0 0 0 0 0 0 0 0 0 0 0	9 0 0 0 0 0 0 0 0 0 0 0 7 BK	P E 11 00 11 11 11 00 00 00 11 00 88 OPP AVG

6.1

2.2 5

6.1

4.2

0 0

5.2

Oliver, D

Palmer, J

Santana, E

Saunders, J

Weaver, J

Totals

R

4.26

1.59

4.35

4.26

4 4.40

0 13.50

0 0

10.1



ANGELS 2009 CUMULATIVE STATISTICS

																			GI				P	INC	н нг	٢
PLAYER	AVG	G	AB	R	Н	TB	2B	3B	HR	RBI	SH	SF	HP	BB	IBB	SO	SB	CS	DP	Е	SLG	OBP	AB	Н	HR I	RBI
Abreu, B	.265	9	34	6	9	13	4	0	0	3	0	0	0	8	3	8	0	1	0	1	.382	.405	0	0	0	0
Aybar, E	.290	9	31	4	9	13	2	1	0	3	2	0	0	1	0	2	3	0	2	0	.419	.313	0	0	0	0
Figgins, C	.086	9	35	3	3	3	0	0	0	1	3	0	1	4	0	9	0	0	0	1	.086	.200	0	0	0	0
Guerrero, V	.378	9	37	5	14	20	3	0	1	7	0	0	0	3	0	6	0	0	0	0	.541	.425	0	0	0	0
Hunter, T	.273	9	33	4	9	14	2	0	1	5	0	0	1	7	1	5	1	1	2	1	.424	.415	0	0	0	0
Izturis, M	.118	6	17	2	2	3	1	0	0	2	0	1	0	1	1	3	1	0	0	1	.176	.158	1	0	0	1
Kendrick, H	.263	6	19	4	5	10	0	1	1	1	0	0	0	1	0	3	1	0	0	1	.526	.300	0	0	0	0
Mathis, J	.533	7	15	2	8	13	5	0	0	1	1	0	0	0	0	4	0	0	0	1	.867	.533	0	0	0	0
Matthews, 0	.000	4	5	1	0	0	0	0	0	0	0	0	0	1	0	3	0	0	0	0	.000	.167	4	0	0	0
Morales, K	.176	9	34	2	6	12	0	0	2	7	0	1	1	2	0	6	0	0	1	0	.353	.237	0	0	0	0
Napoli, M	.154	7	13	1	2	3	1	0	0	0	0	0	2	0	0	4	0	0	0	0	.231	.267	1	0	0	0
Quinlan, R	.000	0	0	0	0	0	0	0	0	0	0	0	0	0	0	0	0	0	0	0	.000	.000	0	0	0	0
Rivera, J	.222	9	36	1	8	10	2	0	0	2	0	0	0	0	0	3	1	0	4	1	.278	.222	0	0	0	0
Willits, R	.000	4	0	0	0	0	0	0	0	0	0	0	0	0	0	0	0	0	0	0	.000	.000	0	0	0	0
Wilson, R	.000	0	0	0	0	0	0	0	0	0	0	0	0	0	0	0	0	0	0	0	.000	.000	0	0	0	0
LAA	.243	9	309	35	75	114	20	2	5	32	6	2	5	28	5	56	7	2	9	9	.369	.314	6	0	0	1
OPPONENTS	.243	9	317	40	77	121	11	3	9	37	4	2	3	46	5	63	3	3	7	7	.382	.342	8	1	0	0
DH	.378	6	37	6	14	20	3	0	1	7	0	0	0	3	0	6	1	0	0	0	.541	.425	0	0	0	0

PITCHER	R/L	w	L	ERA	G	GS	CG	GF	SHO	sv	IP	н	R	ER	HR	нв	ВВ	IBB	so	WP	вк	OPP AVG
Bulger, J	R	0	0	2.70	4	0	0	0	0	0	3.1	1	1	1	1	1	4	0	5	1	0	.091
Fuentes, B	L	0	0	1.93	5	0	0	3	0	3	4.2	1	1	1	1	1	4	2	3	0	0	.067
Jepsen, K	R	1	0	3.60	5	0	0	0	0	0	5.0	8	2	2	1	0	2	0	3	0	0	.364
Kazmir, S	L	0	1	7.59	3	2	0	0	0	0	10.2	11	10	9	1	0	8	0	4	1	0	.268
Lackey, J	R	1	1	2.29	3	3	0	0	0	0	19.2	19	7	5	0	0	7	0	14	1	0	.253
Oliver, D	L	1	0	3.12	8	0	0	1	0	0	8.2	7	3	3	0	0	4	2	8	0	0	.226
Palmer, J	R	0	0	13.50	2	0	0	2	0	0	2.2	5	4	4	1	0	1	0	2	0	0	.385
Santana, E	R	1	1	1.59	4	0	0	2	0	0	5.2	5	3	1	0	1	4	1	5	0	0	.250
Saunders, J	L	0	1	4.35	2	2	0	0	0	0	10.1	13	5	5	1	0	6	0	5	0	0	.317
Weaver, J	R	1	0	2.63	4	2	0	1	0	0	13.2	7	4	4	3	0	6	0	14	0	0	.146
LAA		5	4	3.74	9	9	0	9	1	3	84.1	77	40	35	9	3	46	5	63	3	0	.243
OPPONENTS	5	4	5	3.76	9	9	0	9	0	2	83.2	75	35	35	5	5	28	5	56	2	0	.243



This red seat in Section 135 was dedicated in 2012 during the Angels' 10-year World Series Anniversary. It represents the location where Scott Spiezio's 3-run HR landed in Game 6 of the 2002 Fall Classic. The HR sparked the Angels in overcoming a 5-run deficit en route to the crucial comeback win.



2014 DIVISION SERIES RECAP

The Angels would be paired up with one of baseball's hottest teams down the stretch, the Kansas City Royals, in the 2014 Division Series. The Halos clinched home field advantage throughout the playoffs by way of posting the best record in baseball at 98-64 (and of course an A.L. victory in the All-Star Game).

Game 1 at Angel Stadium called for a pitching matchup of Angels' Jered Weaver and former teammate Jason Vargas. Both hurlers posted quality starts but neither would fare in a decision as the game would go 11 frames. With the score tied at 2-2 in the 11th, Mike Moustakas' solo home run off Fernando Salas sealed the 3-2 win for Kansas City. Both teams collected just four hits in the game; two of the Angels' hits were solo shots from David Freese and Chris lannetta.

Game 2 at Angel Stadium had a similar feel to the first contest as it went 11 innings as well. Matt Shoemaker, out since Sept. 15 with an oblique strain, took the ball for his first career postseason start (ND, 6 IP, 5 H, 1 R, 0 ER, 6 SO). With the Royals leading 1-0 in the 6th, Albert Pujols knotted the score with an RBI single, his 16th career game-tying or go-ahead hit in the playoffs. The score remained the same until a two-run home run off the bat of Eric Hosmer in the 11th (off Kevin Jepsen) put the Royals up 3-1. They would tack on another run in the 11th frame for the final score of 4-1. The Angels trailed 0-2 with the best of five series shifting to Kansas City.

Game 3 at Kauffman Stadium pitted C.J. Wilson vs. James Shields. The Halos struck first with a solo home run off the bat of Mike Trout in the first inning. The lead was short-lived as the Royals responded with three runs in the bottom half of the inning to chase Wilson from the game after recording just two outs. KC plated two more runs in the third inning to go up 5-1 before an Albert Pujols solo shot brought the score to 5-2 in the fourth. Yet again, the Royals answered in the bottom of the frame with two more runs and there was no looking back for Kansas City. The Angels were defeated 8-3 and swept out of the playoffs. It marked the third time the Halos were swept in a playoff series. The Club was limited to just six runs on 18 hits in the three games of the series after leading the Majors in runs (773) during the regular season. Halo pitchers limited the Royals to a .198 clip (21/106) in the three games.

2014 ALDS RECAP

KANSAS CITY ROYALS VS. LOS ANGELES ANGELS OCT. 2-5, 2014

GAME 1 - Thursday, O	ctober	r 2, 20 :	14 at Ana	heim (N)											
KANSAS CITY	0	0	1	0	1	0	0	0	0	0	1	_	3	4	0
LOS ANGELES	0	0	1	0	1	0	0	0	0	0	0	_	2	4	0
LOB: KC 3, LAA 8. HR: I	Moust	akas (c	ff Salas),	Iannetta (of	f Varg	as), Free	se (off Varga	s). SA	C: Aybar (2	2). SF: Inf	ante. S	B: Gore	. HBP: Bec	kham	(by
Collins). GIDP: Butler. \	NP: Da	avis.													

WP - Duffy, LP - Salas, S - Holland. T: 4:05. A: 45,321.

GAME 2 - Friday, Octob	oer 3, 2	2014 a	at Anahei	m (N)											
KANSAS CITY	0	1	0	0	0	0	0	0	0	0	3	_	4	8	1
LOS ANGELES	0	0	0	0	0	1	0	0	0	0	0	_	1	6	2
LOB: KC 7, LAA 4. HR: H	losmer	(off)	epsen). S	AC: Escobar.	SB:	Gordon (2)	. CS: Trout	.GIDP:	Freese	, Hamilton.	E: Infar	nte, Calho	oun, lanne	etta.	
WP - Finnegan, LP - Jep	sen. S	- Holl	and. T: 3:	48. A: 45.36	1.										

GAME 3 - Sunday, Oct	tober 5	, 2014	l at Kansa	s City (N)									
LOS ANGELES	1	0	0	1	0	0	0	1	0	_	3	8	0
KANSAS CITY	3	0	2	2	0	1	0	0	х	_	8	9	0
LOB: KC 6, LAA 8. HR:	Trout (off Shi	elds), Puj	ols (off Shiel	ds), H	osmer (c	off Santiago), Mou	ıstakas (c	off Morin).	SF: Cair	n. SB: Ay	bar, Butler. HBP:
Freese (by Shields). W	P: Mor	rin, Shi	ields.										
WP - Shields, LP - Wils	on. T:	3:38. A	A: 40,657.										





ANGELS 2014 DIVISION SERIES

																							P	INC	H HI	٢
PLAYER	AVG	G	AB	R	Н	TB	2B	3B	HR	RBI	SH	SF	HP	BB	IBB	SO	SB	CS	GID	PE	SLG	OBP	AB	Н	HR I	RBI
Aybar, E	.455	3	11	0	5	6	1	0	0	0	2	0	0	0	0	1	1	0	0	0	.545	.455	0	0	0	0
Beckham, G	.000	2	1	0	0	0	0	0	0	0	0	0	1	0	0	1	0	0	0	0	.000	.500	0	0	0	0
Calhoun, K	.333	3	15	1	5	5	0	0	0	0	0	0	0	0	0	1	0	0	0	0	.667	.333	0	0	0	0
Conger, H	.000	1	1	0	0	0	0	0	0	0	0	0	0	0	0	1	0	0	0	0	.000	.000	1	0	0	0
Cowgill, C		1	0	0	0	0	0	0	0	0	0	0	0	0	0	0	0	0	0	0			0	0	0	0
Cron, C.J.	.111	3	9	0	1	2	1	0	0	0	0	0	0	2	0	4	0	0	0	0	.222	.273	0	0	0	0
Freese, D	.125	3	8	1	1	4	0	0	1	1	0	0	1	2	0	4	0	0	1	0	.500	.364	0	0	0	0
Hamilton, J	.000	3	13	0	0	0	0	0	0	1	0	0	0	0	0	2	0	0	1	0	.000	.000	0	0	0	0
Iannetta, C	.100	3	10	1	1	4	0	0	1	1	0	0	0	1	0	2	0	0	0	1	.400	.182	0	0	0	0
Kendrick, H	.154	3	13	1	2	3	1	0	0	0	0	0	0	0	0	5	0	0	0	0	.231	.185	0	0	0	0
Navarro, E	.000	1	1	0	0	0	0	0	0	0	0	0	0	0	0	1	0	0	0	0	.000	.000	1	0	0	0
Pujols, A	.167	3	12	1	2	5	0	0	1	2	0	0	0	1	0	1	0	0	0	0	.417	.231	0	0	0	0
Trout, M	.083	3	12	1	1	4	0	0	1	1	0	0	0	3	0	2	0	1	0	0	.333	.267	0	0	0	0
LAA	.170	3	106	6	18	33	3	0	4	6	2	0	2	9	0	25	1	1	2	1	.311	.248	2	0	0	0
OPPONENTS	.198	3	106	15	21	35	4	0	4	15	1	2	0	12	2	26	5	0	1	1	.349	.275	1	0	0	0
DH	.100	3	10	1	1	2	1	0	0	0	0	0	0	2	0	5	0	0	0	0	.200	.250	0	0	0	0

																						OPP
PITCHER	R/L	W	L	ERA	G	GS	CG	GF	SHO	SV	IP	Н	R	ER	HR	HB	BB	IBB	SO	WP	BK	AVG
Grilli, J	R	0	0	0.00	2	0	0	0	0	0	2	0	0	0	0	0	0	0	2	0	0	.000
Jepsen, K	R	0	1	13.50	3	0	0	0	0	0	2	4	4	3	1	0	4	1	2	0	0	.400
Morin, M	R	0	0	18.00	1	0	0	0	0	0	1	3	2	2	1	0	0	0	1	1	0	.600
Pestano, V	R	0	0	0.00	2	0	0	1	0	0	1	1	0	0	0	0	0	0	1	0	0	.250
Rasmus, C	R	0	0	0.00	1	0	0	1	0	0	2.2	0	0	0	0	0	1	0	2	0	0	.000
Salas, F	R	0	1	6.75	2	0	0	1	0	0	1.1	1	1	1	1	0	0	0	1	0	0	.200
Shoemaker, N	1 R	0	0	1.50	1	1	0	0	0	0	6	5	1	1	0	0	0	0	6	0	0	.227
Smith, J	R	0	0	0.00	2	0	0	0	0	0	2	0	0	0	0	0	0	0	2	0	0	.000
Street, H	R	0	0	0.00	2	0	0	0	0	0	3	0	0	0	0	0	2	1	3	0	0	.000
Weaver, J	R	0	0	2.57	1	1	0	0	0	0	7	3	2	2	0	0	2	0	6	0	0	.143
Wilson, C.J.	L	0	1	40.50	1	1	0	0	0	0	0.2	3	3	3	0	0	1	0	1	0	0	.600
LAA		0	3	4.20	3	3	0	0	0	0	30	21	15	14	4	0	12	2	26	1	0	.198
OPPONENTS		3	0	1.74	3	3	0	0	0	2	31	18	6	6	4	2	9	0	25	2	0	.170



ANGELS.COM





CLUB POSTSEASON ANGELS ALL-TIME GAME-BY-GAME

				Pito	hers in CAPS represent co	mplete game	eriverii comu	Bol	d = home game
GM	DATE	OPP	W-L	SCORE	WINNER	LOSER	RECORD	ATTN	CUMULATIVE
					(1979 ALCS vs. BA				
1	10/3/79	BAL	L	3-6 (10)	Stanhouse	Montague	0-1 0-2	52,787	52,787
2 3	10/4/79 10/5/79	BAL BAL	L W	8-9 4-3	Flannigan Aase	Frost Stanhouse	0-2 1-2	52,108 43,199	104,895 148,094
4	10/6/79	BAL	ï	0-8	McGREGOR	Knapp	1-3	43,199	191,293
					(1982 ALCS vs. N	IILWAUKEE)			·
5	10/5/82	MIL	w	8-3	JOHN	Caldwell	1-0	64,406	255,699
6 7	10/6/82	MIL MIL	W L	4-2 3-5	KISON	VUCKOVICH Zahn	2-0 2-1	64,179	319,878
8	10/8/82 10/9/82	MIL	Ĺ	5-9	Sutton Haas	John	2-1	50,134 51,003	370,012 421,015
9	10/10/82	MIL	Ĺ	3-4	McClure (1986 ALCS vs. B	Sanchez	2-3	54,968	475,983
10	10/7/86	BOS	W	8-1	WITT	Clemens	1-0	32,993	508,976
11	10/8/86	BOS	L	2-9	HURST	McCaskill	1-1	32,786	541,762
12	10/10/86	BOS	w	5-3	Candelaria	Boyd	2-1	64,206	605,968
13 14	10/11/86 10/12/86	BOS BOS	W	4-3 (11) 6-7 (11)	Corbett Crawford	Schiraldi Moore	3-1 3-2	64,223 64,223	670,191 734.414
15	10/12/86	BOS	i	4-10	Boyd	McCaskill	3-3	32,998	767,412
16	10/15/86	BOS	Ĺ	1-8	Clemens	Candelaria	3-4	33,001	800,413
					(2002 ALDS vs. N	IEW YORK)			
17	10/1/02	NYY	L	5-8	Karsay	Weber	0-1	56,710	857,123
18	10/2/02	NYY	W	8-6	Rodriguez	Hernandez	1-1	56,695	913,818
19 20	10/4/02 10/5/02	NYY NYY	w	9-6 9-5	Rodriguez Washburn	Stanton Wells	2-1 3-1	45,072 45,067	958,890 1,003,957
20	10/3/02	INTT	vv	3-3	(2002 ALCS vs. N		3-1	43,007	1,003,937
21	10/8/02	MIN	L	1-2	Mays	Appier	0-1	55,562	1,059,519
22	10/9/02	MIN	W	6-3	Ortiz	Reed	1-1	55,990	1,115,509
23 24	10/11/02 10/12/02	MIN	W	2-1 7-1	Rodriguez Lackey	Romero Radke	2-1 3-1	44,234 44,830	1,159,743 1,204,573
25	10/12/02	MIN	W	7-1 13-5	Rodriguez	Santana	3-1 4-1	44,835	1,249,408
	10, 13, 02		••	13 3		RIES VS. SAN FRAN		44,033	1,245,400
26	10/19/02	SF	L	3-4	Schmidt	Washburn	0-1	44,603	1,294,011
27	10/20/02	SF	W	11-10	Rodriguez	Rodriguez	1-1	44,584	1,338,595
28	10/22/02	SF	W	10-4	Ortiz	Hernandez	2-1	42,707	1,381,302
29	10/23/02	SF SF	L	3-4	Worrell	Rodriguez	2-2	42,703	1,424,005
30 31	10/24/02 10/26/02	SF SF	L W	4-16 6-5	Zerbe Donnelly	Washburn Worrell	2-3 3-3	42,713 44,506	1,466,718 1,511,224
32	10/27/02	SF	w	4-1	Lackey	Hernandez	4-3	44,598	1,555,822
					(2004 ALDS vs. B	OSTON)			
33	10/5/04	BOS	L	3-9	Schilling	Washburn	0-1	44,608	1,600,430
34 35	10/6/04 10/8/04	BOS BOS	L L	3-8 6-8 (10)	Martinez Lowe	Rodriguez Rodriguez	0-2 0-3	45,118 35,547	1,645,548 1,681,095
33	10/6/04	ВО3	L	0-8 (10)	(2005 ALDS vs. N		0-3	33,347	1,061,093
36	10/4/05	NYY	L	2-4	Mussina	Colon	0-1	45,142	1,726,237
37	10/5/05	NYY	w	5-3	Escobar	Wang	1-1	45,150	1,771,387
38	10/7/05	NYY	W	11-7	Shields	Small	2-1	56,277	1,827,664
39	10/9/05	NYY	L	2-3	Leiter	Shields	2-2	56,226	1,883,890
40	10/10/05	NYY	W	5-3	Santana (2005 ALCS vs. C	Mussina HICAGO)	3-2	45,133	1,929,023
41	10/11/05	CWS	W	3-2	Byrd	Contreras	1-0	40,659	1,969,682
42	10/12/05	CWS	L	2-1	BUEHRLE	Escobar	1-1	41,013	2,010,695
43 44	10/14/05	cws	L.	2-5 2-8	GARLAND	Lackey	1-2	44,725	2,055,420
44 45	10/15/05 10/16/05	CWS CWS	Ĺ	2-8 3-6	GARCIA CONTRERAS	Santana Escobar	1-3 1-4	44,857 44,712	2,100,277 2,144,989
3	10, 10, 03		-	3 0	(2007 ALDS vs. B			44,712	2,144,303
46	10/3/07	BOS	L	0-4	BECKETT	Lackey	0-1	37,597	2,182,586
47	10/5/07	BOS	L	3-6	Papelbon	Speier	0-2	37,706	2,220,292
48	10/7/07	BOS	L	1-9	Schilling (2008 ALDS vs. B	Weaver (OSTON)	0-3	45,262	2,265,554
49	10/1/08	BOS	L	1-4	Lester	Lackey	0-1	44,996	2,310,550
50	10/3/08	BOS	L	5-7	Papelbon	Rodriguez	0-2	45,354	2,355,904
51	10/5/08	BOS	W	5-4 (12)	Weaver	Lopez	1-2	39,067	2,394,971
52	10/6/08	BOS	L	2-3	Delcarmen (2009 ALDS vs. B	Shields OSTON)	1-3	38,785	2,433,756
53	10/8/09	BOS	w	5-0	Lackey	Lester	1-0	45,070	2,478,826
54	10/9/09	BOS	w	4-1	Weaver	Beckett	2-0	45,223	2,524,049
55	10/11/09	BOS	W	7-6	Oliver	Papelbon	3-0	38,704	2,562,753
56	10/16/09	NYY	L	1-4	(2009 ALCS vs. N Sabathia	Lackev	0-1	49,588	2,612,341
57	10/17/09	NYY	Ĺ	3-4 (13)	Robertson	Santana	0-1	49,922	2,662,263
58	10/19/09	NYY	w	5-4 (11)	Santana	Aceves	1-2	44,911	2,568,960
59	10/20/09	NYY	L	1-10	Sabathia	Kazmir	1-3	45,160	2,614,120
60	10/22/09	NYY	w	7-6	Jepsen	Hughes	2-3	45,114	2,659,234
61	10/25/09	NYY	L	2-5	Pettitte (2014 ALDS vs. K	Saunders ANSAS CITY)	2-4	50,173	2,712,436
62	10/2/14	KC	L	2-3 (11)	Duffy	Salas	0-1	45,321	2,704,555
63	10/3/14	KC	L	1-4 (11)	Finnegan	Jepsen	0-2	45,361	2,749,916
64	10/5/14	KC	L	3-8	Shields	Wilson	0-3	40,657	2,753,093
(27-37	7 in 64 all-time	postseaso	on games)						

CLUB POSTSEASON ANGELS ALL-TIME HIGHS & LOWS

TEAM BATTING		
Runs, Game, Angels	-	Gm. 5, 2002 LCS (MIN)
Runs, Game, Opponents16	-	Gm. 5, 2002 WS (SF)
Runs, Inning, Angels10	-	Gm. 5, 2002 LCS (MIN)
Runs, Inning, Opponents7	-	Twice; last, Gm. 3, 2007 DS (BOS)
Hits, Game, Angels	-	Gm. 3, 2005 DS (NYY)
Hits, Game, Opponents	-	Gm. 5, 2002 WS (SF)
Extra-Base Hits, Game, Angels	-	Gm. 3, 2005 DS (NYY)
Extra-Base Hits, Game, Opponents	-	Gm. 5, 2002 WS (SF)
Home Runs, Game, Opponents	-	Twice; last, Gm. 3, 2002 WS (SF) 3 times; last, Gm. 3, 2009 LCS (NYY)
Singles, Game, Angels	-	Gm. 5, 2002 LCS (MIN)
Singles, Game, Opponents	-	Gm. 6, 1986 LCS (BOS)
Doubles, Game, Angels5	_	Gm. 3, 2002 DS (NYY)
Doubles, Game, Opponents	_	5 times; last, Gm. 4, 2009 LCS (NYY)
Triples, Game, Angels	-	Gm. 3, 2005 DS (NYY)
Triples, Game, Opponents	-	Several times
Left on Base, Angels	-	Gm. 2, 2009 LCS (NYY)& Gm. 3, 2008 DS (BOS)
Left on Base, Opponents	-	Gm. 2, 2009 LCS (NYY)
Stolen Bases, Game, Angels	-	Gm. 2, 2007 DS (BOS)
Stolen Bases, Game, Opponents	-	Gm. 2, 2014 DS (KC) & Gm. 4, 2005 LCS (CWS)
TEAM FIELDING		
		C 1 2002 DS (NIVV)
Double Plays, Game, Angels	-	Gm. 1, 2002 DS (NYY)
Double Plays, Game, Opponents	-	Twice; last, Gm. 4, 2002 WS (SF)
Errors, Game, Angels	-	4 times; last, Gm. 1, 2009 LCS (BOS)
Errors, Game, Opponents4	-	Gm. 5, 1982 LCS (MIL)
TEAM PITCHING		
Strikeouts, Game, Angels	-	Twice; last, Gm. 3, 2009 LCS (NYY)
Strikeouts, Game, Opponents	_	Gm. 3, 2008 DS (BOS)
Base on Balls, Game, Angels9	-	3 times; last, Gm. 6, 2009 LCS (NYY)
Base on Balls, Game, Opponents8	-	Gm. 3, 2002 WS (SF)
INDIVIDUAL HITTING		
At-Bats, Game7	_	Guerrero, Gm. 2, 2009 LCS (NYY) &
ne buts, dunc		Guerrero, Giii. 2, 2005 205 (NTT) G
		Figgins Gm 3 2008 DS (BOS)
Runs Game 3	_	Figgins, Gm. 3, 2008 DS (BOS) Several players
Runs, Game	-	Several players
Hits, Game4	-	Several players 3 times; last, Anderson, Gm. 3, 2005 DS (NYY)
Hits, Game 4 Doubles, Game 2		Several players 3 times; last, Anderson, Gm. 3, 2005 DS (NYY) Several players
Hits, Game4		Several players 3 times; last, Anderson, Gm. 3, 2005 DS (NYY) Several players Several players
Hits, Game .4 Doubles, Game .2 Triples, Game .1		Several players 3 times; last, Anderson, Gm. 3, 2005 DS (NYY) Several players Several players Kennedy, Gm. 5, 2002 LCS (CWS)
Hits, Game .4 Doubles, Game .2 Triples, Game .1 Home Runs, Game .3		Several players 3 times; last, Anderson, Gm. 3, 2005 DS (NYY) Several players Several players
Hits, Game .4 Doubles, Game .2 Triples, Game .1 Home Runs, Game .3		Several players 3 times; last, Anderson, Gm. 3, 2005 DS (NYY) Several players Several players Kennedy, Gm. 5, 2002 LCS (CWS) Guerrero, Gm. 3, 2004 DS (BOS) &
Hits, Game 4 Doubles, Game 2 Triples, Game 1 Home Runs, Game 3 Grand Slams 1		Several players 3 times; last, Anderson, Gm. 3, 2005 DS (NYY) Several players Several players Kennedy, Gm. 5, 2002 LCS (CWS) Guerrero, Gm. 3, 2004 DS (BOS) & Baylor, Gm, 4, 1982 LCS (MIL) 3 times; last, Anderson, Gm. 3, 2005 DS (NYY) Abreu, Gm. 1, 2009 DS (BOS)
Hits, Game 4 Doubles, Game 2 Triples, Game 1 Home Runs, Game 3 Grand Slams 1 RBI, Game 5 Base on Balls, Game 4	-	Several players 3 times; last, Anderson, Gm. 3, 2005 DS (NYY) Several players Several players Kennedy, Gm. 5, 2002 LCS (CWS) Guerrero, Gm. 3, 2004 DS (BOS) & Baylor, Gm, 4, 1982 LCS (MIL) 3 times; last, Anderson, Gm. 3, 2005 DS (NYY) Abreu, Gm. 1, 2009 DS (BOS) R. Jones, Gm. 4, 1986 LCS (BOS)
Hits, Game 4 Doubles, Game 2 Triples, Game 1 Home Runs, Game 3 Grand Slams 1 RBI, Game 5 Base on Balls, Game 4 Sac Bunts, Game 2	-	Several players 3 times; last, Anderson, Gm. 3, 2005 DS (NYY) Several players Several players Kennedy, Gm. 5, 2002 LCS (CWS) Guerrero, Gm. 3, 2004 DS (BOS) & Baylor, Gm, 4, 1982 LCS (MIL) 3 times; last, Anderson, Gm. 3, 2005 DS (NYY) Abreu, Gm. 1, 2009 DS (BOS) R. Jones, Gm. 4, 1986 LCS (BOS) Aybar, Gm. 1, 2014 DS (KC)
Hits, Game 4 Doubles, Game 2 Triples, Game 1 Home Runs, Game 3 Grand Slams 1 RBI, Game 5 Base on Balls, Game 4	-	Several players 3 times; last, Anderson, Gm. 3, 2005 DS (NYY) Several players Several players Kennedy, Gm. 5, 2002 LCS (CWS) Guerrero, Gm. 3, 2004 DS (BOS) & Baylor, Gm, 4, 1982 LCS (MIL) 3 times; last, Anderson, Gm. 3, 2005 DS (NYY) Abreu, Gm. 1, 2009 DS (BOS) R. Jones, Gm. 4, 1986 LCS (BOS)
Hits, Game 4 Doubles, Game 2 Triples, Game 1 Home Runs, Game 3 Grand Slams 1 RBI, Game 5 Base on Balls, Game 4 Sac Bunts, Game 2 Strikeouts, Game 4	-	Several players 3 times; last, Anderson, Gm. 3, 2005 DS (NYY) Several players Several players Kennedy, Gm. 5, 2002 LCS (CWS) Guerrero, Gm. 3, 2004 DS (BOS) & Baylor, Gm, 4, 1982 LCS (MIL) 3 times; last, Anderson, Gm. 3, 2005 DS (NYY) Abreu, Gm. 1, 2009 DS (BOS) R. Jones, Gm. 4, 1986 LCS (BOS) Aybar, Gm. 1, 2014 DS (KC)
Hits, Game		Several players 3 times; last, Anderson, Gm. 3, 2005 DS (NYY) Several players Several players Kennedy, Gm. 5, 2002 LCS (CWS) Guerrero, Gm. 3, 2004 DS (BOS) & Baylor, Gm, 4, 1982 LCS (MIL) 3 times; last, Anderson, Gm. 3, 2005 DS (NYY) Abreu, Gm. 1, 2009 DS (BOS) R. Jones, Gm. 4, 1986 LCS (BOS) Aybar, Gm. 1, 2014 DS (KC) Kendrick, Gm. 2, 2008 DS (BOS)
Hits, Game	-	Several players 3 times; last, Anderson, Gm. 3, 2005 DS (NYY) Several players Several players Kennedy, Gm. 5, 2002 LCS (CWS) Guerrero, Gm. 3, 2004 DS (BOS) & Baylor, Gm., 4, 1982 LCS (MIL) 3 times; last, Anderson, Gm. 3, 2005 DS (NYY) Abreu, Gm. 1, 2009 DS (BOS) R. Jones, Gm. 4, 1986 LCS (BOS) Aybar, Gm. 1, 2014 DS (KC) Kendrick, Gm. 2, 2008 DS (BOS) 3 times (3 CG); last, Gm. 1, 1986 LCS (BOS)
Hits, Game		Several players 3 times; last, Anderson, Gm. 3, 2005 DS (NYY) Several players Several players Kennedy, Gm. 5, 2002 LCS (CWS) Guerrero, Gm. 3, 2004 DS (BOS) & Baylor, Gm, 4, 1982 LCS (MIL) 3 times; last, Anderson, Gm. 3, 2005 DS (NYY) Abreu, Gm. 1, 2009 DS (BOS) R. Jones, Gm. 4, 1986 LCS (BOS) Aybar, Gm. 1, 2014 DS (KC) Kendrick, Gm. 2, 2008 DS (BOS) 3 times (3 CG); last, Gm. 1, 1986 LCS (BOS) Ryan, Gm. 1, 1979 LCS (BAL) &
Hits, Game		Several players 3 times; last, Anderson, Gm. 3, 2005 DS (NYY) Several players Several players Kennedy, Gm. 5, 2002 LCS (CWS) Guerrero, Gm. 3, 2004 DS (BOS) & Baylor, Gm, 4, 1982 LCS (MIL) 3 times; last, Anderson, Gm. 3, 2005 DS (NYY) Abreu, Gm. 1, 2009 DS (BOS) R. Jones, Gm. 4, 1986 LCS (BOS) Aybar, Gm. 1, 2014 DS (KC) Kendrick, Gm. 2, 2008 DS (BOS) 3 times (3 CG); last, Gm. 1, 1986 LCS (BOS) Ryan, Gm. 1, 1979 LCS (BAL) & Kison, Gm. 2, 1982 LCS (MIL)
Hits, Game 4 Doubles, Game 2 Triples, Game 1 Home Runs, Game 3 Grand Slams 1 RBI, Game 5 Base on Balls, Game 4 Sac Bunts, Game 2 Strikeouts, Game 4 INDIVIDUAL PITCHING Innings Pitched 9 Strikeouts, Game 8 Base on Balls, Game 5		Several players 3 times; last, Anderson, Gm. 3, 2005 DS (NYY) Several players Several players Kennedy, Gm. 5, 2002 LCS (CWS) Guerrero, Gm. 3, 2004 DS (BOS) & Baylor, Gm, 4, 1982 LCS (MIL) 3 times; last, Anderson, Gm. 3, 2005 DS (NYY) Abreu, Gm. 1, 2009 DS (BOS) R. Jones, Gm. 4, 1986 LCS (BOS) Aybar, Gm. 1, 2014 DS (KC) Kendrick, Gm. 2, 2008 DS (BOS) 3 times (3 CG); last, Gm. 1, 1986 LCS (BOS) Ryan, Gm. 1, 1979 LCS (BAL) & Kison, Gm. 2, 1982 LCS (MIL) 6 times; last, Saunders, Gm. 6, 2009 LCS (NYY)
Hits, Game .4 Doubles, Game .2 Triples, Game .1 Home Runs, Game .3 Grand Slams .1 RBI, Game .5 Base on Balls, Game .4 Sac Bunts, Game .2 Strikeouts, Game .4 INDIVIDUAL PITCHING Innings Pitched .9 Strikeouts, Game .8 Base on Balls, Game .5 Earned Runs Allowed, Game .6		Several players 3 times; last, Anderson, Gm. 3, 2005 DS (NYY) Several players Several players Several players Kennedy, Gm. 5, 2002 LCS (CWS) Guerrero, Gm. 3, 2004 DS (BOS) & Baylor, Gm, 4, 1982 LCS (MIL) 3 times; last, Anderson, Gm. 3, 2005 DS (NYY) Abreu, Gm. 1, 2009 DS (BOS) R. Jones, Gm. 4, 1986 LCS (BOS) Aybar, Gm. 1, 2014 DS (KC) Kendrick, Gm. 2, 2008 DS (BOS) 3 times (3 CG); last, Gm. 1, 1986 LCS (BOS) Ryan, Gm. 1, 1979 LCS (BAL) & Kison, Gm. 2, 1982 LCS (MIL) 6 times; last, Saunders, Gm. 6, 2009 LCS (NYY) Twice; last, Washburn, Gm. 5, 2002 WS (SF)
Hits, Game 4 Doubles, Game 2 Triples, Game 1 Home Runs, Game 3 Grand Slams 1 RBI, Game 5 Base on Balls, Game 4 Sac Bunts, Game 2 Strikeouts, Game 4 INDIVIDUAL PITCHING Innings Pitched 9 Strikeouts, Game 8 Base on Balls, Game 5		Several players 3 times; last, Anderson, Gm. 3, 2005 DS (NYY) Several players Several players Kennedy, Gm. 5, 2002 LCS (CWS) Guerrero, Gm. 3, 2004 DS (BOS) & Baylor, Gm, 4, 1982 LCS (MIL) 3 times; last, Anderson, Gm. 3, 2005 DS (NYY) Abreu, Gm. 1, 2009 DS (BOS) R. Jones, Gm. 4, 1986 LCS (BOS) Aybar, Gm. 1, 2014 DS (KC) Kendrick, Gm. 2, 2008 DS (BOS) 3 times (3 CG); last, Gm. 1, 1986 LCS (BOS) Ryan, Gm. 1, 1979 LCS (BAL) & Kison, Gm. 2, 1982 LCS (MIL) 6 times; last, Saunders, Gm. 6, 2009 LCS (NYY)
Hits, Game .4 Doubles, Game .2 Triples, Game .1 Home Runs, Game .3 Grand Slams .1 RBI, Game .5 Base on Balls, Game .4 Sac Bunts, Game .4 Strikeouts, Game .4 INDIVIDUAL PITCHING Innings Pitched .9 Strikeouts, Game .8 Base on Balls, Game .5 Earned Runs Allowed, Game .6 Hits Allowed, Game .6 Home Runs Allowed, Game .3		Several players 3 times; last, Anderson, Gm. 3, 2005 DS (NYY) Several players Several players Kennedy, Gm. 5, 2002 LCS (CWS) Guerrero, Gm. 3, 2004 DS (BOS) & Baylor, Gm, 4, 1982 LCS (MIL) 3 times; last, Anderson, Gm. 3, 2005 DS (NYY) Abreu, Gm. 1, 2009 DS (BOS) R. Jones, Gm. 4, 1986 LCS (BOS) Aybar, Gm. 1, 2014 DS (KC) Kendrick, Gm. 2, 2008 DS (BOS) 3 times (3 CG); last, Gm. 1, 1986 LCS (BOS) Ryan, Gm. 1, 1979 LCS (BAL) & Kison, Gm. 2, 1982 LCS (MIL) 6 times; last, Saunders, Gm. 6, 2009 LCS (NYY) Twice; last, Washburn, Gm. 5, 2002 WS (SF) Twice; last, Ortiz, Gm. 2, 2002 LCS (MIN)
Hits, Game		Several players 3 times; last, Anderson, Gm. 3, 2005 DS (NYY) Several players Several players Kennedy, Gm. 5, 2002 LCS (CWS) Guerrero, Gm. 3, 2004 DS (BOS) & Baylor, Gm, 4, 1982 LCS (MIL) 3 times; last, Anderson, Gm. 3, 2005 DS (NYY) Abreu, Gm. 1, 2009 DS (BOS) R. Jones, Gm. 4, 1986 LCS (BOS) Aybar, Gm. 1, 2014 DS (KC) Kendrick, Gm. 2, 2008 DS (BOS) 3 times (3 CG); last, Gm. 1, 1986 LCS (BOS) Ryan, Gm. 1, 1979 LCS (BAL) & Kison, Gm. 2, 1982 LCS (MIL) 6 times; last, Saunders, Gm. 6, 2009 LCS (NYY) Twice; last, Washburn, Gm. 5, 2002 WS (SF) Twice; last, Ortiz, Gm. 2, 2002 LCS (MIN) 4 times; last, Weaver, Gm. 3, 2009 LCS (NYY)
Hits, Game		Several players 3 times; last, Anderson, Gm. 3, 2005 DS (NYY) Several players Several players Kennedy, Gm. 5, 2002 LCS (CWS) Guerrero, Gm. 3, 2004 DS (BOS) & Baylor, Gm, 4, 1982 LCS (MIL) 3 times; last, Anderson, Gm. 3, 2005 DS (NYY) Abreu, Gm. 1, 2009 DS (BOS) R. Jones, Gm. 4, 1986 LCS (BOS) Aybar, Gm. 1, 2014 DS (KC) Kendrick, Gm. 2, 2008 DS (BOS) 3 times (3 CG); last, Gm. 1, 1986 LCS (BOS) Ryan, Gm. 1, 1979 LCS (BAL) & Kison, Gm. 2, 1982 LCS (MIL) 6 times; last, Saunders, Gm. 6, 2009 LCS (NYY) Twice; last, Ortiz, Gm. 2, 2002 LCS (MIN) 4 times; last, Weaver, Gm. 3, 2009 LCS (NYY)
Hits, Game		Several players 3 times; last, Anderson, Gm. 3, 2005 DS (NYY) Several players Several players Kennedy, Gm. 5, 2002 LCS (CWS) Guerrero, Gm. 3, 2004 DS (BOS) & Baylor, Gm, 4, 1982 LCS (MIL) 3 times; last, Anderson, Gm. 3, 2005 DS (NYY) Abreu, Gm. 1, 2009 DS (BOS) R. Jones, Gm. 4, 1986 LCS (BOS) Aybar, Gm. 1, 2014 DS (KC) Kendrick, Gm. 2, 2008 DS (BOS) 3 times (3 CG); last, Gm. 1, 1986 LCS (BOS) Ryan, Gm. 1, 1979 LCS (BAL) & Kison, Gm. 2, 1982 LCS (MIL) 6 times; last, Saunders, Gm. 6, 2009 LCS (NYY) Twice; last, Washburn, Gm. 5, 2002 WS (SF) Twice; last, Ortiz, Gm. 2, 2002 LCS (MIN) 4 times; last, Weaver, Gm. 3, 2009 LCS (NYY) Gm. 2, 2009 LCS (NYY) Gm. 2, 2009 LCS (NYY) Gm. 5, 2002 LCS (MIN)
Hits, Game		Several players 3 times; last, Anderson, Gm. 3, 2005 DS (NYY) Several players Several players Several players Kennedy, Gm. 5, 2002 LCS (CWS) Guerrero, Gm. 3, 2004 DS (BOS) & Baylor, Gm. 4, 1982 LCS (MIL) 3 times; last, Anderson, Gm. 3, 2005 DS (NYY) Abreu, Gm. 1, 2009 DS (BOS) R. Jones, Gm. 4, 1986 LCS (BOS) Aybar, Gm. 1, 2014 DS (KC) Kendrick, Gm. 2, 2008 DS (BOS) 3 times (3 CG); last, Gm. 1, 1986 LCS (BOS) Ryan, Gm. 1, 1979 LCS (BAL) & Kison, Gm. 2, 1982 LCS (MIL) 6 times; last, Saunders, Gm. 6, 2009 LCS (NYY) Twice; last, Washburn, Gm. 5, 2002 WS (SF) Twice; last, Ortiz, Gm. 2, 2002 LCS (MIN) 4 times; last, Weaver, Gm. 3, 2009 LCS (NYY) Gm. 2, 2009 LCS (NYY) Gm. 5, 2002 LCS (MIN) Gm. 5, 2002 UCS (MIN) Gm. 5, 2002 UCS (MIN)
Hits, Game		Several players 3 times; last, Anderson, Gm. 3, 2005 DS (NYY) Several players Several players Kennedy, Gm. 5, 2002 LCS (CWS) Guerrero, Gm. 3, 2004 DS (BOS) & Baylor, Gm, 4, 1982 LCS (MIL) 3 times; last, Anderson, Gm. 3, 2005 DS (NYY) Abreu, Gm. 1, 2009 DS (BOS) R. Jones, Gm. 4, 1986 LCS (BOS) Aybar, Gm. 1, 2014 DS (KC) Kendrick, Gm. 2, 2008 DS (BOS) 3 times (3 CG); last, Gm. 1, 1986 LCS (BOS) Ryan, Gm. 1, 1979 LCS (BAL) & Kison, Gm. 2, 1982 LCS (MIL) 6 times; last, Saunders, Gm. 6, 2009 LCS (NYY) Twice; last, Washburn, Gm. 5, 2002 WS (SF) Twice; last, Weaver, Gm. 3, 2009 LCS (NYY) Gm. 2, 2009 LCS (NYY) Gm. 5, 2002 LCS (MIN) Gm. 5, 2002 LCS (MIN) Gm. 5, 2002 US (SF) Gm. 1, 1982 LCS (MIL)
Hits, Game		Several players 3 times; last, Anderson, Gm. 3, 2005 DS (NYY) Several players Several players Several players Kennedy, Gm. 5, 2002 LCS (CWS) Guerrero, Gm. 3, 2004 DS (BOS) & Baylor, Gm, 4, 1982 LCS (MIL) 3 times; last, Anderson, Gm. 3, 2005 DS (NYY) Abreu, Gm. 1, 2009 DS (BOS) R. Jones, Gm. 4, 1986 LCS (BOS) Aybar, Gm. 1, 2014 DS (KC) Kendrick, Gm. 2, 2008 DS (BOS) 3 times (3 CG); last, Gm. 1, 1986 LCS (BOS) Ryan, Gm. 1, 1979 LCS (BAL) & Kison, Gm. 2, 1982 LCS (MIL) 6 times; last, Saunders, Gm. 6, 2009 LCS (NYY) Twice; last, Washburn, Gm. 5, 2002 WS (SF) Twice; last, Ortiz, Gm. 2, 2002 LCS (MIN) 4 times; last, Weaver, Gm. 3, 2009 LCS (NYY) Gm. 2, 2009 LCS (NYY) Gm. 5, 2002 LCS (MIN) Gm. 5, 2002 USS (F) Gm. 1, 1982 LCS (MIL) Gm. 1, 2014 DS (KC)
Hits, Game		Several players 3 times; last, Anderson, Gm. 3, 2005 DS (NYY) Several players Several players Kennedy, Gm. 5, 2002 LCS (CWS) Guerrero, Gm. 3, 2004 DS (BOS) & Baylor, Gm, 4, 1982 LCS (MIL) 3 times; last, Anderson, Gm. 3, 2005 DS (NYY) Abreu, Gm. 1, 2009 DS (BOS) R. Jones, Gm. 4, 1986 LCS (BOS) Aybar, Gm. 1, 2014 DS (KC) Kendrick, Gm. 2, 2008 DS (BOS) 3 times (3 CG); last, Gm. 1, 1986 LCS (BOS) Ryan, Gm. 1, 1979 LCS (BAL) & Kison, Gm. 2, 1982 LCS (MIL) 6 times; last, Saunders, Gm. 6, 2009 LCS (NYY) Twice; last, Washburn, Gm. 5, 2002 WS (SF) Twice; last, Ortiz, Gm. 2, 2002 LCS (MIN) 4 times; last, Weaver, Gm. 3, 2009 LCS (NYY) Gm. 2, 2009 LCS (NYY) Gm. 5, 2002 UCS (MIN) Gm. 5, 2002 WS (SF) Gm. 1, 1982 LCS (MIL) Gm. 2, 2014 DS (KC) Gm. 3 & 4, 1979 LCS
Hits, Game		Several players 3 times; last, Anderson, Gm. 3, 2005 DS (NYY) Several players Several players Several players Kennedy, Gm. 5, 2002 LCS (CWS) Guerrero, Gm. 3, 2004 DS (BOS) & Baylor, Gm. 4, 1982 LCS (MIL) 3 times; last, Anderson, Gm. 3, 2005 DS (NYY) Abreu, Gm. 1, 2009 DS (BOS) R. Jones, Gm. 4, 1986 LCS (BOS) Aybar, Gm. 1, 2014 DS (KC) Kendrick, Gm. 2, 2008 DS (BOS) 3 times (3 CG); last, Gm. 1, 1986 LCS (BOS) Ryan, Gm. 1, 1979 LCS (BAL) & Kison, Gm. 2, 1982 LCS (MIL) 6 times; last, Saunders, Gm. 6, 2009 LCS (NYY) Twice; last, Washburn, Gm. 5, 2002 WS (SF) Twice; last, Ortiz, Gm. 2, 2002 LCS (MIN) 4 times; last, Weaver, Gm. 3, 2009 LCS (NYY) Gm. 2, 2009 LCS (MIN) Gm. 5, 2002 LCS (MIN) Gm. 5, 2002 LCS (MIN) Gm. 1, 1982 LCS (MIL)





CLUB POSTSEASON ANGELS CAREER LEADERS

BATTING (MINIMUM OF 25 AT-BATS)

BATTING AVERAGE
.368 (14/38) Bob Boone
.347 (25/72) Troy Glaus 2002, 2004
.346 (9/26) Gary Pettis
.339 (40/118)Darin Erstad 2002, 2004, 2005
.327 (18/55) Scott Spiezio
.314 (16/51) Torii Hunter
.308 (24/78) Adam Kennedy 2002, 2005
.300 (24/80) David Eckstein 2002, 2004

AT-BATS

147	Garret Anderson 2002, 2004-05, 2007-08
122	Chone Figgins 2002, 2004-05, 2007-09
118	Darin Erstad 2002, 2004, 2005
112	Vladimir Guerrero2004-05, 2007-09
91	Bengie Molina2002, 2004, 2005
80	David Eckstein
72	Troy Glaus 2002, 2004

HITS

40	Darin Erstad 2002, 2004, 2005
36	Garret Anderson 2002, 2004-05, 2007-08
32	Vladimir Guerrero 2004-05, 2007-09
25	Troy Glaus 2002, 2004
24	Bengie Molina 2002, 2004, 2005
24	Adam Kennedy 2002, 2005
24	David Eckstein
21	Chone Figgins 2002, 2004-05, 2007-09
18	Scott Spiezio

PITCHING (MINIMUM OF 10 IP)

WINS

5	Francisco Rodriguez2002, 2004-05, 2007-08
3	John Lackey
2	Jered Weaver2007-09, 2014
2	Ervin Santana
2	Ramon Ortiz 2002, 2004
1	13 players tied

LOSSES

4	Francisco Rodriguez2002, 2004-05, 2007-08
4	John Lackey
3	Jarrod Washburn 2002, 2004
2	Ervin Santana2005, 2007-09
2	Scot Shields2002, 2004-05, 2007-08
2	Kelvim Escobar 2004, 2005, 2007
2	Kirk McCaskill

INNINGS PITCHED

78.0	John Lackey)9
36.2	Jarrod Washburn 2002, 2004, 200)5
31.2	Francisco Rodriguez2002, 2004-05, 2007-0)8
27.2	Jered Weaver2007-09, 201	14
25.1	Scot Shields)8
23.0	Ervin Santana)9
21.2	Kevin Appier)2
20.2	Jered Weaver)9
20.2	Mika Witt 1982 198	26

HOME RUNS

9	Troy Glaus	. 2002, 2004
5	Garret Anderson 2002, 2004	-05, 2007-08
4	Adam Kennedy	. 2002, 2005
4	Tim Salmon	2002
3	Bengie Molina2002	2, 2004, 2005
3	Darin Erstad2002	2, 2004, 2005
3	Scott Spiezio	2002
RUNS		

KUNS	
18	Darin Erstad 2002, 2004, 2005
18	Troy Glaus 2002, 2004
17	Garret Anderson 2002, 2004-05, 2007-08
13	Adam Kennedy 2002, 2005
13	Vladimir Guerrero2004-05, 2007-09
13	Chone Figgins 2002, 2004-05, 2007-09

DOUBLES

Darin Erstad	2002, 2004, 2005
Garret Anderson 2002,	2004-05, 2007-08
Jeff Mathis	2007-09
Chone Figgins 2002,	2004-05, 2007-09
Troy Glaus	2002, 2004
Doug DeCinces	1982, 1986

RUNS BATTED IN

22	Garret Anderson 2002, 2004-05, 200	7-08
19	Scott Spiezio	2002
16	Troy Glaus	2004
14	Vladimir Guerrero 2004-05, 200	7-09
13	Adam Kennedy 2002. :	2005

GAMES

21	Francisco Rodriguez2002, 2004-05, 2007-0
17	Scot Shields
17	Brendan Donnelly 2002, 2004, 200
14	John Lackey
9	Troy Percival 2002, 200-
9	Ben Weber200

ERA

0.84 (10.2 IP/1 ER)	John Candelaria19	86
1.93 (14 IP/3 ER)	Bruce Kison	82
2.60 (27.2 IP/8 ER)	Jered Weaver2007-09, 20)14
3.05 (20.2 IP/7 ER)	Mike Witt 1982, 19	86
3.12 (78 IP/27 ER)	John Lackey 2002, 2004-05, 2007-	-09
3.13 (31.2 IP/11 ER)	F. Rodriguez 2002, 2004-05, 2007-	-08
3 20 (25 1 IP/9 FR)	Scot Shields 2002. 2004-05. 2007-	-08


STRIKEOUTS

53	John Lackey
41	Francisco Rodriguez2002, 2004-05, 2007-08
28	Jered Weaver
25	Scot Shields
24	Kelvim Escobar 2004, 2005, 2007
23	Brendan Donnelly 2002, 2004, 2005

SAVES

7	Troy Percival 2002, 2004
3	Brian Fuentes
3	Francisco Rodriguez2002, 2004-05, 2007-08
1	Donnie Moore

CLUB HISTORY





CLUB HISTORY START OF A FRANCHISE

In the winter of 1960, Gene Autry attended the American League expansion meeting in St. Louis seeking radio rights for his Golden West Broadcasting firm. On Dec. 6, 1960 he returned as Owner and Chairman of the Board of the expansion Los Angeles Angels.

Following is a chronological look at the beginning of the Los Angeles Angels:

1960

Dec. 6 At St. Louis, MO, the expansion Los Angeles Angels is awarded to Gene Autry, Robert O. Reynolds, Paul A. O'Bryan and associates.

Fred Hanev is named General Manager. Dec. 8

Dec. 12 Bill Rigney is named Field Manager.

Dec. 14 Haney and Rigney selected 28 players from the American League player pool at a meeting in Boston... Total cost: \$2,150,000 including two minor league draft picks...First player drafted is pitcher Eli Grba.

Dec. 16 Palm Springs, CA announced as Spring Training site.

1961

Jan. 14 Leonard K. Firestone becomes part owner and Vice President of the Angels.

Jan. 24 Angels announce signing of first two players - outfielders Bob Cerv and Albie Pearson.

Feb. 6 Angels hold first public tryout camp at Sawtelle Hospital...Over 300 prospects attend tryout...Six players

Feb. 24 Angels open spring training camp in Palm Springs.

Mar. 11 Angels defeat Chicago Cubs in first exhibition game, 8-3, before an overflow crowd at the Polo Grounds

in Palm Springs...Club also wins second game on Mar. 12, 12-5.

Apr. 11 Behind the strong pitching of Eli Grba and power of Ted Kluszewski, the Angels rolled to a 7-2 victory in their first American League regular season game. Grba went the distance, allowing one earned run on six hits. Kluszewski hit a pair of home runs and collected five RBI. The Angels scored all seven runs in the first two frames, three in the first inning on back-to-back home runs by Kluszewski and Bob Cerv.

The Angels finished the 1961 season with a 70-91 record. The club's .435 winning percentage established and still stands as the best of any expansion team in Major League history.

The Angels played at Wrigley Field in Los Angeles in 1961, then moved to Chavez Ravine (now Dodger Stadium) in 1962 and remained there through the 1965 season. In 1966, the franchise moved south to Anaheim and played 32 seasons at Anaheim Stadium. The club opened the 1997 season as the Anaheim Angels and began play at Edison Field in 1998. Prior to the 2004 season the stadium name was changed to Angel Stadium of Anaheim. On Jan. 3, 2005 the official name of the franchise was changed to the Los Angeles Angels of Anaheim.

ANGELS ORIGINAL PLAYER DRAFT

The Angels drafted a total of 28 players from the existing American League clubs on Dec. 14, 1960. Owners of the new Los Angeles and Washington clubs as well as their recently appointed front offices and field bosses — General Manager Fred Haney and Manager Bill Rigney of the Angels and General Manager Ed Doherty and Manager Mickey Vernon of the Senators — attended the session held in the league offices.

A price of \$75,000 was set on the players to be picked and both of the new clubs were required to select 28. The players were picked by categories, starting with pitchers, then catchers, infielders and outfielders. A toss of the coin determined which club had first choice in each group, and then they alternated. Haney won the toss for three positions — all but for outfielders. Besides the 28 regular selections by both clubs, Los Angeles bought two players from the special minor league pool at \$25,000 apiece and Washington grabbed three. Thus, the Angels paid \$2,150,000 for their 30 players and the Senators shelled out \$2,175,000 for their 31 players in the unprecedented distribution. Following is the order in which the Angels players were selected:

NOTE: Following the selections, Wilson notified the Angels and Cleveland that he intended to retire from the game. As a result, his selection was canceled several weeks later and the Indians sent pitcher Ted Bowsfield to the Angels as a replacement.

- 1 Eli Grba, p, NY
- Jerry Casale, p, BOS
- 3 Duke Maas, p, NY
- 4 Tex Clevenger, p, MIN
- 5. Bob Sprout, p, DET
- 6. Audrey Gatewood, p, DET
- Ken McBride, p, CHI 7.
- 8. Ned Garver, p, KC
- 9. Ron Moeller, p, BAL
- 10. Bob Davis, p, KC
- 11 Ed Sadowski, c, BOS
- 12 Bob Rodgers, c, DET
- 13. Ed Yost, inf, DET
- 14 Ken Aspromonte, inf, CLE 15 Ken Hamlin, inf, KC
- 16. Gene Leek, inf. CLE

- 17. Jim Fregosi, inf. BOS
- 18. Bob Cerv. of, NY
- 19. Ken Hunt, of, NY
- 20. Jim McAnany, of, CHI
- 21. Earl Averill, c, CHI
- 22. Faye Throneberry, of, MIN
- 23. Ted Kluszewski, inf. CHI
- 24. Don Ross, inf, BAL
- 25. Julio Becquer, inf, MIN
- 26. Dean Chance, p, BAL
- 27. Fred Newman, p, BOS
- 28. Bob Wilson, c, CLE
- 29. Steve Bilko, 1b, DET from Denver
- Albie Pearson, of, BAL from Rochester



CLUB HISTORY

LA ANGELS INAUGURAL GAME



APR. 11, 1961

	1	2	3	4	5	6	7	8	9	R	н	E	LOB
LOS ANGELES	3	4	0	0	0	0	0	0	0	7	6	3	3
BALTIMORE	0	1	1	0	0	0	0	0	0	2	6	0	8

E: Los Angeles - Brickell 2, Aspromonte DP: Los Angeles - 1 Baltimore - 1

2B: B. Robinson HR: Kluszewski 2. Cerv

S: Rice, Grba GDP: B. Robinson, Brickell

LOS ANGELES Grba	WLS W	IP 9		H 6	R 2	ER 1	HR 0	BB 4	SO 5	HB 0	WP 1	BK 0
BALTIMORE	WLS	IP		Н	R	ER	HR	ВВ	so	НВ	WP	ВК
Pappas	L	1.2		3	6	6	2	4	1	0	0	0
Papa	_	.1		1	1	1	1	0	1	0	0	0
Stock	_	2		1	0	0	0	0	1	1	0	0
Hoeft	_	3		1	0	0	0	0	3	0	0	0
Wilhelm	_	2		0	0	0	0	0	0	0	0	0
HB: Hunt (by Stock) TIME: 2:33		PB: Tria	andos DANCE: 3	37,352			ι	JMPIRES:	Stevens, I	Rice, Napp	, Schwartz	<u>.</u>
LOS ANGELES	AB	R	Н	BI		BAL	TIMORE		AB	R	н	BI
Yost 3h	4	0	0	0		Bra	ndt. cf		5	1	2	0

LOS ANGELES	AB	R	н	ВІ
Yost, 3b	4	0	0	0
Aspromonte, 2b	4	1	1	0
Pearson, rf	3	2	1	1
Kluszewski, 1b	4	2	2	5
Becquer, 1b	0	0	0	0
Cerv, If	4	1	1	1
Johnson, If	0	0	0	0
Hunt, cf	2	0	0	0
Brickell, ss	4	0	1	0
Rice, c	2	0	0	0
Grba, p	3	1	0	0
TOTALS	30	7	6	7

	UMPIRES:	Stevens, R	ice, Napp	, Schwartz	
BALTIMORE		AB	R	Н	ВІ
Brandt, cf		5	1	2	0
Snyder, rf		3	0	1	0
B. Robinson,	3b	4	0	1	0
Gentile, 1b		4	1	1	0
Triandos, c		4	0	0	0
Hansen, ss		4	0	0	0
Stephens, If		2	0	1	0
Breeding, 2b		4	0	0	0
Pappas, p		0	0	0	0
Papa, p		0	0	0	0
Philley, ph		1	0	0	0
Stock, p		0	0	0	0
E. Robinson,	ph	1	0	0	0
Hoeft, p		0	0	0	0
Essegian, ph		1	0	0	0
Wilhelm, p		0	0	0	0
Zupo, ph		0	0	0	0
TOTALS		33	2	6	0

1961 LOS ANGELES ANGELS' FIRSTS

TEAM

GAME - Apr. 11 at Baltimore (7-2 win) PLATE UMPIRE - Johnny Stevens, Apr. 11 at Baltimore

GAME TIME - 2:33. Apr. 11 at Baltimore WIN - Apr. 11 at Baltimore (7-2)

HOME GAME - Apr. 27 vs. Minnesota (4-2 loss) HOME WIN - Apr. 28 vs. Minnesota (6-5: 12 inn.)

LOSS - Apr. 15 at Boston (3-0)

SERIES WIN - Apr. 27-29 vs. Minnesota (2-1) ROAD SERIES WIN - June 5-7 at Baltimore (3-1) SERIES SWEEP - July 3-4 vs. Kansas City (3-0) ROAD SERIES SWEEP - July 5-6 at Minnesota

(2-0)HOMESTAND WIN - Apr. 27 - May 10 (8-6) EXTRA INNING GAME - Apr. 23 at Detroit

(3-2 loss; 11 inn.) EXTRA INNING WIN - Apr. 28 vs. Minnesota

(6-5; 12 inn.) COMPLETE GAME - Eli Grba, Apr. 11 at

Baltimore (7-2 win) COMPLETE GAME (against) - Ike Delock, Apr. 15 at Boston (3-0 win)

SHUTOUT - May 23 vs. Cleveland (9-0; Ken McBride, 3-hitter)

SHUTOUT (against) - Apr. 15 at Boston (3-0; Ike Delock, 4-hitter)

LAST AT-BAT WIN - Apr. 28 vs. Minnesota (6-5; 2-runs in 12th)

DOUBLEHEADER - Apr. 20 at New York (lost 7-5 & 4-2) HOME DOUBLEHEADER - Apr. 30 vs. Kansas

City (split: 6-4 & 2-3) DOUBLEHEADER SWEEP - May 19 vs. Chicago (won 4-3 & 5-3)

EJECTION - Ed Yost, Apr. 15 at Boston (8th inn. by plate umpire Jim Honochick)

BATTER - Ed Yost, Apr. 11 at Baltimore (pop-

out to shortstop) FIRST PITCH - Strike by Milt Pappas to Ed

Yost, Apr. 11 at Baltimore BASERUNNER - Albie Pearson, Apr. 11 at

Baltimore (1st inn: walk) HIT - Ted Kluszewski, Apr. 11 at Baltimore

(1st inn., 2-run HR) RUN - Albie Pearson, Apr. 11 at Baltimore (1st inn., scored on 2-run HR)

RRI - Ted Kluszewski Anr 11 at Raltimore

(1st inn., 2-run HR) EXTRA BASE HIT - Ted Kluszewski, Apr. 11 at

Baltimore (1st inn., 2-run HR) SINGLE - Albie Pearson, Apr. 11 at Baltimore

(2nd inn. to center) BUNT SINGLE - Albie Pearson, Apr. 15 at

Boston (6th inn.) DOUBLE - Ken Hunt, Apr. 17 at Boston (3rd inn.)

TRIPLE - Ken Hunt, Apr. 20 at New York (8th inn., 2nd game)

HOME RUN - Ted Kluszewski, Apr. 11 at Baltimore (1st inn., 2-run, Milt Pappas) SOLO HOME RUN - Bob Cerv. Apr. 11 at Baltimore (1st inn., Milt Pannas)

TWO-RUN HOME RUN - Ted Kluszewski, Apr. 11 at Baltimore (1st inn., Milt Pappas) THREE-RUN HOME RUN - Ted Kluszewski Apr. 11 at Baltimore (2nd inn., John Papa) GRAND SLAM HOME RUN - Lee Thomas,

June 6 at Baltimore (2nd inn., Milt Pappas) GRAND SLAM HOME RUN AT HOME -George Thomas, Sept. 9 vs. Chicago (5th

inn... Frank Baumann)

PINCH-HIT HOME RUN - Albie Pearson, Apr. 17 at Boston (9th inn., Mike Fornieles)

HOME RUN BY A PITCHER - Jerry Casale May 9 vs. Boston (2nd inn., Ike Delock) TWO-HOME RUN GAME - Ted Kluszewski, Apr. 11 at Baltimore (Milt Pappas), John Papa THREE-HOME RUN GAME - Lee Thomas

Sept. 5 at Kansas City (Lew Krausse, Ed Rakow, Bill Fischer) BACK-TO-BACK HOME RUNS - Ted Kluszewski & Bob Cerv, Apr. 11 at Baltimore (1st inn., Milt Pappas)

PINCH-HITTER - Faye Throneberry, Apr. 15 at Boston (7th inn., groundout to 2B) PINCH-HIT - Steve Bilko, Apr. 17 at Boston

(7th inn., double) STOLEN BASE - Ken Hunt, Apr. 20 at New

York (2nd game) WALK - Albie Pearson, Apr. 11 at Baltimore (1st inn.)

STRIKEOUT - Ken Aspromonte, Apr. 11 at Baltimore (1st inn.) SACRIFICE - Del Rice, Apr. 11 at Baltimore

(6th inn., 1-3) SACRIFICE FLY - Earl Averill, Apr. 30 vs.

Kansas City (2nd game) HIT BY PITCH - Ken Hunt, Apr. 11 at Baltimore (3rd inn., Wes Stock)

GROUNDED INTO DOUBLE PLAY - Fritz Brickell, Apr. 11 at Baltimore (3rd inn., 5-4-3)

PUTOUT - Fritz Brickell, Apr. 11 at Baltimore (force out - Aspromonte to Brickell; batter Russ Snyder; runner - Jackie Brandt)

ASSIST - Ken Aspromonte, Apr. 11 at Baltimore (force out - Aspromonte to Brickell: batter - Russ Snyder: runner Jackie Brandt)

ERROR - Fritz Brickell, Apr. 11 at Baltimore (2nd inn. ground ball hit by Marv Breeding)

f /angels

PITCHERS

PITCHER - Eli Grba, Apr. 11 at Baltimore

FIRST PITCH - Strike by Eli Grba to Jackie Brandt, Apr. 11 at Baltimore WINNING PITCHER - Eli Grba, Apr. 11 at Baltimore (7-2 score)

LOSING PITCHER - Jerry Casale, Apr. 15 at Boston (3-0 score)

SAVE - Tom Morgan, Apr. 30 vs. Kansas City, 1st game (.1 IP) HIT - Jackie Brandt, Apr. 11 at Baltimore (1st

inn., single to left; Eli Grba) DOUBLE - Brooks Robinson, Apr. 11 at Baltimore (5th inn, to center; Eli Grba)

TRIPLE - Carl Yastrzemski, Apr. 15 at Boston (3rd inn.; Jerry Casale) HOME RUN - Gary Geiger, Apr. 17 at Boston (7th inn., Tom Morgan)

RUN - Jim Gentile, Apr. 11 at Baltimore (2nd inn., scored on error) WALK - Gene Stephens, Apr. 11 at Baltimore

(2nd inn. Fli Grha) STRIKEOUT - Jackie Brandt, Apr. 11 at

Baltimore (5th inn.: Eli Grba) HIT BATTER - Jerry Adair, May 2 vs. Baltimore

(5th inn., Ted Bowsfield) WILD PITCH - Eli Grba, Apr. 11 at Baltimore (6th inn.)





CLUB HISTORY YEAR BY YEAR RECORD/STANDINGS

Year	Pos.	W	L	Pct.	GA/GB	Manager	Home	Away
1961	8	70	91	.435	-38 1/2	Bill Rigney	46-36	24-55-1
1962	3	86	76	.531	-10	Bill Rigney	40-41	46-35
1963	9	70	91	.435	-34	Bill Rigney	39-42	31-49
1964	5	82	80	.506	-17	Bill Rigney	45-36	37-44
1965	7	75	87	.463	-27	Bill Rigney	46-34	29-53
		80	82	.494				
1966	6				-18	Bill Rigney	42-39	38-43
1967	5	84	77	.522	-7 1/2	Bill Rigney	53-30	31-47
1968	8	67	95	.414	-36	Bill Rigney	32-49	35-46
1969	3	71	91	.438	-26	Bill Rigney (11-28)	43-38	28-53-1
						Lefty Phillips (60-63)		
1970	3	86	76	.531	-12	Lefty Phillips	43-38	43-38
1971	4	76	86	.469	-25 1/2	Lefty Phillips	35-46	41-40
1972★	5	75	80	.484	-18	Del Rice	44-46	31-44
1973	4	79	83	.488	-15	Bob Winkles	43-38	36-45
1974	6	68	94	.420	-22	Bob Winkles (30-44)	36-45	32-49-1
						+Dick Williams (36-48)		
1975	6	72	89	.447	-25 1/2	Dick Williams	35-46	37-43
1976	T4	76	86	.469	-14	Dick Williams (39-57)	38-43	38-43
						Norm Sherry (37-29)		
1977	5	74	88	.457	-28	Norm Sherry (39-42)	39-42	35-46
1311	5	74	00	.437	-20		33-44	33-40
					_	Dave Garcia (35-46)	=0.04	
1978	T2	87	75	.537	-5	Dave Garcia (25-20)	50-31	37-44
						Jim Fregosi (62-55)		
1979	1	88	74	.543	+3	Jim Fregosi	49-32	39-42
1980	6	65	95	.406	-32	Jim Fregosi	30-51	35-44
1981★	5	51	59	.464	-13 1/2	Jim Fregosi (22-25)	26-28	25-31
1301 A	,	31	55	.404	13 1/2	Gene Mauch (29-34)	20 20	25 51
4002							F2 20	44.40
1982	1	93	69	.574	+3	Gene Mauch	52-29	41-40
1983	T5	70	92	.432	-29	John McNamara	35-46	35-46
1984	T2	81	81	.500	-3	John McNamara	37-44	44-37
1985	2	90	72	.549	-1	Gene Mauch	49-30	41-42
1986	1	92	70	.568	+5	Gene Mauch	50-32	42-38
1987	T6	75	87	.463	-10	Gene Mauch	38-43	37-44
1988	4	75	87	.463	-29	++Cookie Rojas (75-79)	35-46	40-41
1989	3	91	71	.562	-8		52-29	39-42
						Doug Rader		
1990	4	80	82	.494	-23	Doug Rader	42-39	38-43
1991	7	81	81	.500	-14	Doug Rader (61-63)	40-41	41-40
						Buck Rodgers (20-18)		
1992	T5	72	90	.444	-24	+++Buck Rodgers (33-40)	41-40	31-50
1993	T5	71	91	.438	-23	Buck Rodgers	44-37	27-54
1994★	4	47	68	.409	-5 1/2	Buck Rodgers (16-23)	23-40	24-28
13317	•	.,	00	05	5 1/2	++++Marcel Lachemann (30-44)	25 10	2.20
1005-	2	78	C7	F20	4		20.22	39-34
1995★			67	.538	-1	Marcel Lachemann	39-33	
1996	4	70	91	.435	-19 1/2	+++++Marcel Lachemann (52-59)	43-38	27-53
1997	2	84	78	.519	-6	Terry Collins	46-36	38-42
1998	2	85	77	.525	-3	+++++Terry Collins (79-75)	42-39	43-38
1999	4	70	92	.432	-25	++++++Terry Collins (51-82)	37-44	33-48
2000	3	82	80	.506	-9 1/2	Mike Scioscia	46-35	36-45
2001	3	75	87	.463	-41	Mike Scioscia	39-42	36-45
2002 v\$	2	99	63	.611	-4	Mike Scioscia	54-27	45-36
2002 y 3 2003	3	77	85	.475	-4 -19	Mike Scioscia	45-37	32-48
2004	1	92	70	.569	+1	Mike Scioscia	45-36	47-34
2005	1	95	67	.586	+7	Mike Scioscia	49-32	46-35
2006	2	89	73	.549	-4	Mike Scioscia	45-36	44-37
2007	1	94	68	.580	+6	Mike Scioscia	54-27	40-41
2008	1	100	62	.617	+21	Mike Scioscia	50-31	50-31
2009	1	97	65	.599	+10	Mike Scioscia	49-32	48-33
2010	3	80	82	.494	-10	Mike Scioscia	43-38	37-44
	2							
2011		86	76	.531	-10	Mike Scioscia	45-36	41-40
2012	3	89	73	.549	-5	Mike Scioscia	46-35	43-38
2013	3	78	84	.481	-18	Mike Scioscia	39-42	39-42
2014	1	98	64	.605	+10	Mike Scioscia	52-29	46-35
2015	3	85	77	.525	-3	Mike Scioscia	49-32	36-45
2016	4	74	88	.457	-21	Mike Scioscia	40-41	34-47
2017	2	80	82	.494	-21	Mike Scioscia	43-38	37-44
2018	4	80	82	.494	-23	Mike Scioscia	42-39	38-43
2019	4	72	90	.444	-35	Brad Ausmus	38-43	34-47
2020★	4	26	34	.433	-10	Joe Maddon	16-15	10-19
	4	77	85	.475	-18	Joe Maddon	40-42	37-43
2021	4							

*Tied three times in club history (6/8/61 @ Boston in 11 inn.; 9/12/69 @ Seattle in 10 inn.; 4/7/74 @ Chicago White Sox in 10 inn.)

\$ BOLD **World Series Champions**

A.L. West Division Champions

Wild Card Entrant

- Totals do not include 2-2 under interim manager Whitey Herzog.
- Totals do not include 0-8 under interim manager Moose Stubing.
- Totals do not include 36-49 under interim manager John Wathan or 3-1 under interim manager Marcel Lachemann. +++
- Totals do not include 1-1 under interim manager Bobby Knoop.
- Totals do not include 10-18 under interim manager John McNamara or 8-14 under interim manager Joe Maddon. +++++
- +++++ Totals do not include 6-2 under interim manager Joe Maddon. Totals do not include 19-10 under interim manager Joe Maddon. ++++++
- Shortened seasons; due to work stoppages: Apr. 1-13, 1972, June 12-July 30, 1981, Aug. 12, 1994-remainder of season,
- Apr. 2-24, 1995...2020 season (60 games) began July 24, 2020 following suspension of operations due to COVID-19 pandemic.

CLUB HISTORY ALL-TIME ROSTER



Includes every player who has been in at least one Major League game with the Angels since 1961

BLUE: Indicates current players in organization RED: Indicates Angels Hall of Famer BATTING KEY: #-Right, *-Left, +-Switch

MANAGERS (21)

AUSMUS, Brad ('19) COLLINS, Terry ('97-99) FREGOSI, Jim ('78-81) GARCIA, Dave ('77-78) HERZOG, Whitey ('74)' KNOOP, Bobby ('94)^ LACHEMANN, Marcel ('92^, '94-96) MADDON, Joe ('96^,'98^,'99^, '20-) MAUCH, Gene ('81-82, '85-87) McNAMARA, John ('83-84, '96^) PHILLIPS, Lefty ('69-71) RADER, Doug ('89-91) RICE. Del ('72) RIGNEY, Bill ('61-69) RODGERS, Buck ('91-94) ROIAS, Cookie ('88) SCIOSCIA, Mike ('00-18) SHERRY, Norm ('76-77) STUBING, Moose ('88)^ WATHAN, John ('92-93)^ WILLIAMS, Dick ('74-76) WINKLES, Bob ('73-74)

COACHES (89) ADAIR, Jerry ('75)

BAILEY, Andrew ('19) BAYLOR, Don ('14-15) BLACK, Bud ('00-06) BOWA, Larry ('97-99) BRIDGES, Rocky ('62-63,'68-71) BURLESON, Rick ('95-96) BUTCHER, Mike ('06-15) BUTTERFIELD, Brian ('20-21) CALLAWAY, Mickey ('20) CAREW. Rod ('92-99) CHITI, Dom ('21-) CLEAR, Bob ('76-87) COLEMAN, Joe ('87-90, '96-99) COUCHEE, Mike ('96) CRANDALL, Del ('77) DiSARCINA, Gary ('14-16) DOWN, Rick ('87-88) FBFL. Dino ('06-18) ELLIOTT, Bob ('61) EPPARD, Jim ('12-13) ETCHEBARREN, Andy ('77) FELICIANO, Jesús ('19-20) GALLEGO, Mike ('19-) GARCIA, Dave ('77) GARKO, Ryan ('20-21) GOMEZ, Preston ('81-84) GRIFFIN, Alfredo ('00-18) GRISSOM, Marv ('61-66,'69, '77-78) HANSEN, Dave ('14-17) HATCHER, Mickey ('00-12) HEFFNER, Don ('67-68) HENDRICK, George ('98-99) HERMAN, Billy ('67) HERNANDEZ, Chuck ('92-96) HERZOG, Whitey ('74-75) HINES, Bruce ('91, '21) HINSKE, Eric ('18) HOSCHEIT, Vern ('76) JOHNSON, Deron ('79-80, '89-92) KNOOP, Bobby ('79-96) KOENIG, Fred ('70-71) KRESS, Red ('61) LACHEMANN, Bill ('95-96) LACHEMANN, Marcel ('84-92, '97-98) LEMON, Bob ('67-68) LOWREY, Peanuts ('72) MACHA, Ken ('92-94) MADDON, Joe ('94-05) MALLEE, John ('20-) MARTIN, Matt ('19) McDERMOTT, Mickey ('68) McNAMARA, John ('78) MERCADO, Orlando ('03-10)

MOLINA, José ('19-21)

MUFFETT, Billy ('74-77)

NAGY, Charles ('16-18)

MORGAN, Tom ('72-74, '81-83)

OLIVERAS, Max ('94) PAEPKE, Jack ('61-66) PARKER, Dave ('97) PARKER, Salty ('64-66, '73-74) PAUL. Josh ('18-19) PICCIOLO, Rob ('11-13) POLE, Dick ('99) RADINSKY, Scott ('16-18) RAMOS, Bobby ('00-02) REBERGER, Frank ('91) REED, Jeremy ('19-) REESE, Jimmie ('72-94) REISER, Pete ('70-71) RESINGER, Grover ('75-76) RICE, Del ('62-66) ROARKE, Mike ('67-69) ROBINSON, Frank ('77) RODRIGUEZ, Eddie ('96) ROENICKE, Ron ('00-10, '16-17) ROSEBORO, John ('72-74) SHERRY, Larry ('79-80) SHERRY, Norm ('70-71, '76) SKINNER, Bob ('78) SOLIZ, Steve ('11-18) SORRENTO, Paul ('15-) STUBING, Moose ('85-90) WATHAN, John ('92-93) WHITE, Doug ('19) WISE, Matt ('20-) WOOTEN, Shawn ('19) WINKLES, Bob ('72)

PLAYERS (1139)

-A-

AASE, Don, rhp ('78-82, '84) ABBOTT, Jim, Ihp ('89-92, '95-96) ABBOTT, Kyle, lhp ('91, '96) ABNER, Shawn, of ('91)# ABREU, Bobby, of ('09-12)* ACHTER, A.J., rhp ('16) ADAMS, Ricky, inf ('82-83)# ADCOCK, Joe, inf ('64-66)# ADENHART, Nick, rhp ('08-09) ADELL, Jo, of ('20-)# AIKENS, Willie, inf/dh ('77, '79)* ALBURQUERQUE, Al, rhp ('16) ALDRETE, Mike, of ('95-96)* ALDRIDGE, Cory, of ('10)# ALFONZO, Edgardo, inf ('06)# ALICEA, Luis, inf ('97)+ ALLANSON, Andy, c ('95)# ALLEN, Cody, rhp ('19) ALLEN, Lloyd, rhp ('69-73) ALLIETTA, Bob, c ('75)# ALMONTE, Miguel, rhp ('18) ALOMAR, Sandy, inf ('69-74)+ ALVAREZ, Jose, lhp ('14-19) ALVAREZ, Juan, Ihp ('99) ALVAREZ, Orlando, of/dh ('76)# AMARISTA, Alexi, inf ('11-12)* AMARO, Ruben, inf ('69)# AMARO, Ruben Jr., of ('91)+ AMEZAGA, Alfredo, inf ('02-04)+ ANDERSON, Brian, lhp ('93-95) ANDERSON, Garret, of ('94-08)* ANDERSON, Jim, inf ('78-79)# ANDERSON, Justin, rhp ('18-20) ANDERSON, Kent, inf ('89-90)# ANDRIESE, Matt, rhp ('20) APPIER, Kevin, rhp ('02-03) ARCIA, Francisco, C ('18)*
ARDELL, Dan, inf ('61)* ARIAS, George, inf ('96-97)# ARMAS, Tony, of ('87-89)# ARREDONDO, Jose, rhp ('08-09) ASPROMONTE, Ken, 2b ('61)# AVERILL, Earl, of/c ('61-62)# AYBAR, Erick, inf ('06-15)+ AZCUE, Joe, c ('69-70, '72)#

BAHNSEN, Stan, rhp ('82)

BAILES, Scott, lhp ('90-92) BAILEY, Andew, rhp ('16-17) BAILEY, Ed, c/inf ('66)* BALAZ, John, of/dh ('74-75)# BANDY, Jett, c ('15-16)# BANNISTER, Floyd, Ihp ('91)* BARBER, Steve, Ihp ('72-73) BARD. Luke, rhp ('18-21) BARLOW, Mike, inf ('77-79)# BARNES, Jacob, rhp ('20) BARNES, Larry, inf ('01)* BARR, Jim, rhp ('79-80) BARRETO, Franklin, inf ('20-21)# BARRIA, Jaime, rhp ('18-) BAUGHMAN, Justin, inf ('98,'00)# BAYLOR, Don, of/dh ('77-82)# BEASLEY, Chris, rhp ('91) BECKHAM, Gordon, inf ('14)# BECQUER, Julio, inf ('61)* BEDROSIAN, Cam, rhp ('14-20) BELCHER, Tim, rhp ('99-00) BELINSKY, Bo, Ihp ('62-64) BELL, Trevor, rhp ('09-12) BELLINGER, Clay, inf/of ('02)# BFMBOOM, Anthony, c ('19-21) BENIQUEZ, Juan, of/dh ('81-85)# BENNETT, Dennis, Ihp ('68) BENNETT, Erik, rhp ('95) BERGMAN, Dusty, Ihp ('04) BERRY, Ken, of ('71-73)# BICHETTE, Dante, of ('88-90)# BIELECKI, Mike, rhp ('95) BILKO, Steve, inf ('61-62)# BLANTON, Joe, rhp ('13) BLASH, Jabari, of ('18)# BLATERIC, Steve, rhp ('75) BLYLEVEN, Bert, rhp ('89-92) BOCHTE, Bruce, c ('74-77)' BOESCH, Brennan, of ('14)* BOLICK, Frank, inf ('98)+ BONDS, Bobby, of/dh ('76-77)# BOONE, Bob. c ('82-88)# BOOTCHECK, Chris, rhp ('03,'05-08) BORBON, Pedro, rhp ('69) BORDERS, Pat, c ('96)# BORLAND, Toby, rhp ('01) BOSHERS, Buddy, Ihp ('13) BOSKIE, Shawn, rhp ('95-96) BOSLEY, Thad, of ('77, '88)* BOSTOCK, Lyman, of ('78)* BOTTENFIELD, Kent, rhp ('00) BOTTING, Ralph, Ihp ('79-80) BOTZ, Bob, rhp ('62) BOUR, Justin, inf ('19) BOURJOS, Peter, of ('10-13, '19)# BOVEE, Mike, rhp ('97) BOWSFIELD, Ted, Ihp ('61-62) BRADLEY, Tom, rhp ('69-70) BRADY, Brian, of ('89)* BRANYAN, Russell, inf/dh ('11)* BRASIER, Ryan, rhp ('13) BRETT, Ken, Ihp ('77-78) BREWER, Jim, Ihp ('75-76) BRICEÑO, José, C ('18, '20)# BRICKELL, Fritz, inf ('61)# BRIDGES, Rocky, inf ('61)# BRIDWELL, Parker, rhp ('17-18) BRIGGS, Dan, inf/of ('75-77)* BROOKS, Bobby, of ('73)# BROOKS, Hubie, of/dh ('92)# BROWN, Curt, rhp ('83) BROWN, Matt, inf ('07-08)# BROWN, Mike, of ('83-85, '88)# BROWN, Randy, c ('69-70)* BROWN, Steve, rhp ('83-84) BRUNANSKY, Tom, of ('81)# BRUNET, George, Ihp ('64-69) BRYDEN, T.R., rhp ('86) BUCHTER, Ryan, Ihp ('20) BUCK, John, c ('14)# BUCKNER, Bill, inf/dh ('87-88)* BUCKNER, Billy, rhp ('13) BUDDE, Ryan, C ('07-10)#

BULGER, Jason, rhp ('06-11) BUNDY, Dylan, rhp ('20-21) BURDETTE, Lew, rhp ('66-67) BURGESS, Tom, inf/of ('62)* BURGMFIFR, Tom. Ihp ('68) BURKE, Jamie, inf/c ('01)# BURKE, Leo, of ('61-62)# BURLESON, Rick, inf ('81-86)# BURNETT, Sean, Ihp ('13-14) BUSS, Nick, of ('16)* BUTCHER, Mike, rhp ('92-95) BUTERA, Drew, C ('15, '21)# BUTTREY, Ty, rhp ('18-20) BYRD, Paul, rhp ('05)

CABRERA, Orlando, inf ('05-07) CADARET, Greg, Ihp ('97-98) CAHILL, Trevor, rhp ('19) CALHOUN, Kole, of ('12-19)* CALLASPO, Alberto, inf ('10-13)+ CALLAWAY, Mickey, rhp ('02-03) CAMPANA, Tony, of ('14)* CAMPANERIS, Bert, inf ('79-81)# CANDELARIA, John, Ihp ('85-87) CANERIA, John, rhp ('77-78) CANNING, Griffin, rhp ('19-) CARDENAL, Jose, of ('65-67)# CARDENAS, Leo, inf ('72)# CAREW. Rod. inf ('79-85)* CARPENTER David rhn ('12 '14) CARRASCO, Hector, rhp ('06-07) CASALE, Jerry, rhp ('61) CASSEVAH, Bobby, rhp ('10-12) CASTRO, Jason, c ('20)* CAUSEY, Wayne, inf ('68)* CERV, Bob, of ('61)# CHACIN, Jhoulys, rhp ('16) CHADWICK, Ray, rhp ('86) CHALK, Dave, inf ('73-78)# CHANCE, Bob, inf ('69)* CHANCE, Dean, rhp ('61-66) CHATWOOD, Tyler, rhp ('11) CHAVEZ, Anthony, rhp ('97) CHAVEZ, Jesse, rhp ('17) CHOL Ji-Man, inf ('16)' CHRISTENSEN, Bruce, inf ('71)* CHRISTENSEN, Jason, lhp ('05) CIMINO, Pete, rhp ('67-68) CIMOLI, Gino, of ('65)# CISHEK, Steve, rhp ('21) CLARK, Bob, of ('79-83)# CLARK, Rick, rhp ('67-69, '71-72) CLARK, Terry, rhp ('88-89) CLAUDIO, Alex, lhp ('21) CLEAR, Mark, rhp ('79-80, '90) CLEMENTE, Edgard, of ('00)# CLEMENTS, Pat, Ihp ('85) CLEVENGER, Tex, rhp ('61) CLIBURN, Stan, c ('80)# CLIBURN, Stewart, rhp ('84-85.'88) CLINTON, Lou. of ('64-65)# COACHMAN, Pete, inf ('90)# COATES, Jim, rhp ('65-67) COBB. Alex. rhp ('21) COELLO, Robert, rhp ('13) COLANGELO, Mike, of ('99)# COLETTA, Chris, of ('72)* COLE, Taylor, rhp ('18-19) COLLINS, Dave, of/dh ('75-76)+ COLON, Bartolo, rhp ('04-07) CONGER, Hank, C ('10-14)+ CONIGLIARO, Tony, of ('71)# CONSOLO, Billy, inf ('62)# COOK, Dennis, Ihp ('02) COOK, Mike, rhp ('86-88) COOPER, Brian, rhp ('99-01) CORBETT, Doug, rhp ('82-86) CORBETT, Sherman, Ihp ('88-90) CORREIA, Rod, inf ('93-95)# COTTIER, Chuck, inf ('68-69)# COLIGHTRY Marlan inf ('62) COUSINS, Scott, of ('13)*

^-Interim manager COWART, Kaleb, inf/rhp ('15-'19)+ COWENS, AI, of ('80)# COWGILL, Collin, of ('13-15)# COX, Terry, rhp ('70) COZART, Zack, inf ('18-19)# CRIM, Chuck, rhp ('92-93) CRISWELL, Cooper, rhp ('21-) CRON, Chris, inf/dh ('91)# CRON, C.J., inf/dh ('14-17)# CRUZ, Todd, rhp ('80) CUELLAR, Mike, Ihp ('77) CUMBERLAND, John, Ihp ('74) CUNNINGHAM, Todd, OF ('16)+ CURTIS, Chad, of ('92-94)# CURTIS, John, lhp ('82-84) CURTISS, John, rhp ('19)

D'ACQUISTO, John, rhp ('81) DADE, Paul, of/dh ('75-76)# DALESANDRO, Mark, c ('94-95)# DARWIN, Bob, rhp ('62) DAVALILLO, Vic, of ('68-69)* DaVANON, Jeff, of ('99, '01-05)+ DaVANON, Jerry, inf ('73)# DAVIDSON, Daniel, lhp ('09) DAVIS, Alvin, inf/dh ('92)* DAVIS, Bob, c ('81)# DAVIS, Chili, of/dh ('88-90,'93-96)+ DAVIS, Doug, inf/c ('88)# DAVIS Mark of ('91)# DAVIS, Tommy, inf/dh ('76)# DAVIS, Willie, of/dh ('79)* DeCINCES, Doug, inf ('82-87)# DECKER, Steve, c ('99)# DEES, Charlie, inf ('63-65)* DeJESUS, David, of ('15)+ DE LA ROSA, Dane, rhp ('13-14) DELGADO, Wilson, inf ('03)+ DEL POZO, Miguel, Ihp ('19) DeLUCIA, Rich, rhp ('97-98) DESPAIGNE, Odrisamer, rhp ('18) DETMERS, Reid, Ihp ('21-) DIAZ, Jhonathan, lhp ('21-) DIAZ. Jairo, rhp ('14) DICKSON, Jason, rhp ('96-00) DiMICHELE, Frank, lhp ('88) DiSARCINA, Gary, inf ('89-01)# DOBSON, Chuck, rhp ('74-75) DOHERTY, John, rhp ('74-75) DONNELLY, Brendan, rhp ('02-06) DONOHUE, Jim, rhp ('61-62) DONOHUE, Tom, c ('79-80)# DOPSON, John, rhp ('94) DORSETT, Brian, c ('88)# DORSEY, Jim, rhp ('80) DOWNING, Brian, c/of ('78-90)# DOWNS, Scott, lhp ('11-13) DOYLE, Denny, inf ('74-75)* DOYLE, Paul, lhp ('70, '72) DRAGO, Dick, rhp ('76-77) DRAKE, Oliver, rhp ('18) DUCEY, Rob, of/dh ('92)* DUKES, Tom, rhp ('72) DULIBA, Bob, rhp ('63-64) DUNN, Scott, rhp ('04) DUNNING, Steve, rhp ('76) DUREN, Ryne, rhp ('61-62) DURRINGTON, Trent, inf ('99-00, '03)#

EASLER, Mike, of ('76)* EASLEY, Damion, inf ('92-96)# EATON, Adam, of ('21)* ECKSTEIN, David, inf ('01-04)# EDDY, Steve, rhp ('79) EDENFIELD, Ken, rhp ('95-96) EDMONDS, Jim, of ('93-99) EENHOORN, Robert, inf ('96-97)# EGAN, Dick, rhp ('66)* EGAN, Tom, c ('65-70,'74-75)# EGE, Cody, Ihp ('16) EICHHORN, Mark, rhp ('90-92,'96)#

ELLIS, Robert, rhp ('96)#

BUICE, DeWayne, rhp ('87-88)

COWAN, Billy, inf/of ('69-72)#

CLUB HISTORY ALL-TIME ROSTER

ELLIS, Sammy, rhp ('68)# ENCARNACION, Angelo c ('97)# ENRIGHT, Barry, rhp ('12-13) EPPARD, Jim, inf/of ('87-89)* EPSTEIN, Mike, inf ('73-74)* ERSTAD, Darin, inf/of ('96-06)* ESCOBAR, Kelvim, rhp ('04-09) ESCOBAR, Yunel, inf ('16-17)# ESPINOSA, Danny, inf ('17)+ ETCHEBARREN, Andy, c ('75-77)# ETHERTON, Seth, rhp ('00)# EVANS, Terry, OF ('07-10)#

FABREGAS, Jorge, c ('94-97, '01-02)* FAIRLY, Ron, inf/dh ('78)* FARRELL, John, rhp ('93-94)# FASANO, Sal, c ('02)# FEATHERSTON, Taylor ('15)# FELIX, Junior, of ('91-92)+ FERGUSON, Joe, c ('81-83)# FERNANDEZ, Jose, inf ('01)# FERNANDEZ, Jose, inf ('18)* FERRIS, Bob, rhp ('78-80) FETTERS, Mike, rhp ('89-91,'98) FIELD, Tommy, inf ('13)# FIELDER, Cecil, inf/dh ('98)# FIGGINS, Chone, inf/of ('02-09)+ FIGUEROA, Ed, rhp ('74-75) FIMPLE, Jack, c ('87)# FINLEY, Chuck, Ihp ('86-99) FINLEY, Steve, of ('05)* FISCHER, Todd, rhp ('86) FISHER, Eddie, rhp ('69-72) FITZGERALD, Mike, of/c ('92)# FITZMORRIS, Al, rhp ('78) FLETCHER, David, inf ('18-)# FLORA. Kevin. inf ('91,'95)# FLORES, Gil, of ('77)# FLORES, Ramon, of ('17)* FOILES, Hank, c ('63-64)# FOLI, Tim, inf ('82-83)# FONTANA, Nolan, inf ('17-18)* FORD, Dan, of/dh ('79-81)# FORSCH, Ken, rhp ('81-86) FORSTER, Terry, Ihp ('86) FORTUGNO, Tim, Ihp ('92-93) FOSTER, Alan, rhp ('72) FOWLER, Art, rhp ('61-64) FOWLER, Dexter, of ('21)+ FOWLKES, Alan, rhp ('85) FOYTACK, Paul, rhp ('63-64) FRANDSEN, Kevin, inf ('10)# FRANKLIN, Nick, inf ('17)+ FRASER, Willie, rhp ('86-90) FREEMAN, Sam, Ihp ('19) FREESE, David, INF ('14-15)# FREGOSI, Jim. inf ('61-71)# FREY, Steve, Ihp ('92-93) FRIERI, Ernesto, rhp ('12-14) FROHWIRTH, Todd, rhp ('96) FROST, Dave, rhp ('78-81) FUENTES, Brian, Ihp ('09-10) FULLMER, Brad, dh/inf ('02-03)* FYHRIE, Mike, rhp ('99)

GABRIELSON, Len, of ('67)* GAETTI, Gary, inf/dh ('91-93)# GALARRAGA, Andres, inf/dh ('04)# GALLAGHER, AI, inf ('73)# GALLAGHER, Dave, of ('91,'95)# GANT, Ron, of/dh ('00)# GARCIA, Carlos, inf ('98)# GARCIA, Luis, rhp ('19) GARCIA, Miguel, Ihp ('87) GARLAND, Jon, rhp ('08) GARNEAU, Dustin, c ('19)# GARR, Ralph, of/dh ('79-80)* GARRETT, Adrian, c/dh ('75-76)* GARRETT, Greg, Ihp ('70) GARVER, Ned, rhp ('61) GATEWOOD, Aubrey, rhp ('63-65) GEISHERT, Vern, rhp ('69) GELTZ, Steven, rhp ('12) GENTRY, Craig, of ('16)# GERBER, Craig, inf ('85)*

GIL, Benji, inf ('00-03)# GILBRETH, Bill, lhp ('74) GILLASPIE, Conor, inf ('15)* GLAUS, Troy, inf ('98-04)# GLOVER, Gary, rhp ('03) GOHR, Greg, rhp ('96) GOLTZ, Dave, rhp ('82-83) GONZALES, Larry, c ('93)# GONZALES, Rene, inf ('92-93,'95)# GONZALEZ, Jose, of ('92)# GONZALEZ, Tony, of ('70-71)* GOODWIN, Brian, of ('19-20)' GOODWIN, Dan, inf/dh ('75, '77-78)* GORNEAULT, Nick, of ('07)# GOSSELIN, Phil, inf ('21)# GOTAY, Julio, inf ('65)# GOTT, Trevor, rhp ('15) GRABARKEWITZ, Bill, inf ('73)# GRAHE, Joe, rhp ('90-94) GRATEROL, Juan ('16-18)# GRBA, Eli, rhp ('61-63) GREBECK, Craig, inf ('97)# GREEN, Grant, inf ('13-15)# GREEN, Lenny, of ('64)* GREEN, Steve, rhp ('01) GREENE, Todd, c/dh ('96-99)# GREGG, Kevin, rhp ('03-06) GREGORIO, Tom, C ('03)# GREINKE, Zack, rhp ('12) GRICH, Bobby, inf ('77-86)# GRIFFIN, Doug, inf ('70)# GRIFFIN, Tom, rhp ('78) GRILLI, Jason, rhp ('14) GRIMSLEY, Jason, rhp ('96) GROSS, Kevin, rhp ('97) GRUBE, Jarrett, rhp ('14) GRUBER, Kelly, inf ('93)# GUBICZA, Mark, rhp ('97) GUERRA, Deolis, rhp ('16-17) GUERRA, Javy, rhp ('16) GUERRA, Junior, rhp ('21) GUERRERO, Mario, inf/dh ('76-77)# GUERRERO, Vladimir, of ('04-09)# GUILLEN, Jose, of ('04)# GURKA, Jason, Ihp ('17) GUTIERREZ, Juan, rhp ('13) GWYN, Marc, rhp ('07)

HABYAN, John, rhp ('95) HALICKI, Ed, rhp ('80) HALL, Jimmie, of ('67-68) HALTER, Shane, inf ('04)# HAMILTON, Jack, rhp ('67-68) HAMILTON, Josh, of ('13-15)* HAMLIN, Ken, inf ('61)# HAMPTON, Ike, c ('75-79)+ HANCOCK, Ryan, rhp ('96) HAND, Rich, rhp ('73) HANSON, Tommy, rhp ('13) HAREN, Dan, rhp ('10-12) HARKEY, Mike, rhp ('95) HARLOW, Larry, of ('79-81)* HARPER, Brian, of ('79, '81)# HARPER, Tommy, inf/dh ('75)# HARRELSON, Bill, rhp ('68) HARRIS, Brendan, inf ('13)# HARRIS, John, inf ('79-81)* HARRIS, Pep, rhp ('96-99) HARTZELL, Paul, rhp ('76-78)# HARVEY, Bryan, rhp ('87-92) HARVEY, Matt, rhp ('19) HASEGAWA, Shigetoshi, rhp ('97-01) HASSLER, Andy, lhp ('71,'73-76,'80-83) HATHAWAY, Hilly, lhp ('92-93) HAWKINS, LaTroy, rhp ('12) HAWPE, Brad, of ('13)* HAYNES, Nathan, of ('07)* HAYES, Von, of/dh ('92)* HEANEY, Andrew, Ihp ('15-21) HEFFNER, Bob, rhp ('68) HEISE, Bob, inf ('74)# HELD, Woodie, inf/of ('67-68)# HEMAN, Russell, rhp ('61)# HEMPHILL, Bret, c ('99)+ HENDERSON, Rickey, of ('97)#

HENDRICK, George, of/dh ('85-88)#

GIAVOTELLA, Johnny, inf ('15-16)# HENSLEY, Matt, rhp ('04) HERGET, Jimmy, rhp ('21-) HERMOSILLO, Michael, of ('18-20)# HERNANDEZ, David, rhp ('17) HERNANDEZ, Jackie, inf ('65-66)# HERRERA, Yoslan, rhp ('14) HERRMANN, Ed, c ('76)* HESTER, John, c ('12-13)# HIATT, Jack, c/inf ('64, '72)# HIBBS, Jim, dh ('67)# HICKS, Jim, of ('69-70)# HILL, Donnie, inf ('90-91)-HILL, Glenallen, of/dh ('01)# HILL, Ken, rhp ('97-00) HILL, Rich, Ihp (114) HILLENBRAND, Shea, inf ('07)# HINCHLIFFE, Brett, rhp ('00)# HINTON, Chuck, inf/of ('68)# HOBSON, Butch, inf ('81)# HOCKENBERRY, Chuck, rhp ('75) HOFFMAN, Glenn, inf ('89)# HOLLAND, Al, lhp ('85)* HOLLINS, Dave, inf ('97-98)+ HOLTZ, Mike, Ihp ('96-01) HOLZEMER, Mark, lhp ('93, '95-96) HOWARD, Doug, inf/of ('72-74)# HOWELL, Jack, inf/dh ('85-91, '96-97)* HOYT, James, rhp ('21) HUDLER, Rex, inf/of ('94-96)# HUDSON, Charlie, Ihp ('75) HUDSON, Joe, c ('18) HUFF, David, lhp ('16) HUMPHREY, Terry, c ('76-79)# HUNT, Ken. of ('61-63)# HUNTER, Torii, of ('08-12)# HUSON, Jeff, inf ('99)'

IANNETTA, Chris, c ('12-15)# IBANEZ, Raul, of/dh, ('14)* IBARRA, Edgar, Ihp ('15) IGLESIAS, José, inf ('21)# IGLESIAS, Raisel, rhp ('21-) ISRINGHAUSEN, Jason, rhp ('12) IZTURIS, Maicer, inf ('05-12)+

JACKSON, Bo, of/dh ('94)# JACKSON, Reggie, of/dh ('82-86)* JACKSON, Ron, of ('75-78,'82-84)# JACKSON, Ryan, inf ('15)# JAMES, Johnny, rhp ('61) JAMES, Mike, rhp ('95-99) JAVIER, Stan, of ('93)+ JAY, Jon, of ('21)* JEFFERIES, Gregg, inf/of ('98)+ JEFFERSON, Jesse, rhp ('81) JEPSEN, Kevin, rhp ('08-14) JEREZ, Williams, Ihp ('18) JEWELL, Jake, rhp ('18-19) JIMENEZ, Luis, inf ('13-14)# JOHN, Tommy, Ihp ('82-85) JOHNSON, Alex, of ('70-71)# JOHNSON, Gary, of ('03) JOHNSON, Jim, rhp ('18) JOHNSON, Keith, inf ('00)# JOHNSON, Lou, of ('61,'69)# JOHNSON, Mark, inf ('98)* JOHNSON, Sherman, inf ('18)* JOHNSTONE, Jay, of ('66-70)* JONES, Bob, of ('76-77)* JONES, Greg, rhp ('03, '05-07) JONES, Jahmai, inf ('20)# JONES, Ruppert, of ('85-87)* JOYCE, Matt, of ('15)* JOYNER, Wally, inf ('86-91, '01)* JUDEN, Jeff, rhp ('98) JUNK, Janson, rhp ('21-)

KARL, Scott, Ihp ('00) KAUFMAN, Curt, rhp ('84) KAZMIR, Scott, lhp ('09-11) KEALEY, Steve, rhp ('68-70) KEEDY, Pat, inf/of ('85)# KELLEHER, Mick, inf ('82)# KELSO, Bill, rhp ('64-67) KELLER, Kyle, rhp ('20) KENDRICK, Howie, inf ('06-14)#

KENNEDY, Adam, inf ('00-06)* KINGMAN, Dave, of/dh ('77)# KINSLER, Ian, inf ('18)# KIPPER, Bob, lhp ('85) KIRKPATRICK, Ed, c/of ('62-68)* KIRKWOOD, Don, rhp ('74-77) KISON, Bruce, rhp ('80-84) KLINE, Ron, rhp ('61) KLUSZEWSKI, Ted, inf ('61) KNAPP, Chris, rhp ('78-80) KNOOP, Bobby, inf ('64-69) KOHN, Michael, rhp ('10-14)# KOPPE, Joe, inf ('61-65)# KOSCO, Andy, of ('72)# KOSTRO, Frank, of ('63)# KOTCHMAN, Casev, inf ('04-08)* KRAUSS, Marc, inf ('15)* KRAWCZYK, Ray, rhp ('88) KREUTER, Chad, c ('97-98)+ KROL, Ian, Ihp ('18) KRUGER, Jack, c ('21)# KUBITZA, Kyle, inf ('15)* KUBSKI, Gil, of ('80)* KUHAULUA, Fred, lhp ('77) KUSNYER, Art, c ('71-73)#

LACEY, Bob, lhp ('83) LACKEY, John, rhp ('02-09) LaCORTE, Frank, rhp ('84) LAGARES, Juan, of ('21)# LAHOUD, Joe, of/dh ('74-76)* LAMB, John, lhp ('18) LANDREAUX, Ken, of ('77-78)* LANGE, Dick, rhp ('72-75) LANGERHANS, Ryan, of ('12)* LANGSTON, Mark, lhp ('90-97) LANSFORD, Carney, inf ('78-80)# LaROCHE, Dave, Ihp ('70-71,'77-80) LASHER, Fred, rhp ('71) LA STELLA, Tommy, inf ('19-20)* LATMAN, Barry, rhp ('64-65) LATOS, Mat, rhp ('15) LAZORKO, Jack, rhp ('87-88) LeBLANC, Wade, Ihp ('14) LEE, Bob, rhp ('64-66) LEE, Don, rhp ('62-65) LEE, Mike, lhp ('63) LEEK, Gene, inf ('61-62)# LEFFERTS, Craig, Ihp ('94) LEFTWICH, Phil, rhp ('93-94, '96) LEITER, Mark, rhp ('94) LEJA, Frank , inf ('62)* LEMANCZYK, Dave, rhp ('80) LEVINE, Al, rhp ('99-02) LEWIS, Scott, rhp ('90-94) LEYRITZ, Jim, c/dh ('97)# LINARES, Rufino, dh ('85)# LINCECUM, Tim, rhp ('16) LIND, Jose, inf ('95)# LINTON, Doug, rhp ('93)# LLENAS, Winston, inf/of ('68-69, '72-75)# LOCKE, Bobby, rhp ('67-68) LOCKWOOD, Skip, rhp ('74) LOPEZ, Carlos, of/dh ('76)# LOPEZ, Marcelino, lhp ('65-67) LOPEZ, Ramon, rhp ('66) LORRAINE, Andrew, lhp ('94-95) LOUX, Shane, rhp ('08-09) LOVELACE, Vance, lhp ('88-89) LOVULLO, Torey, inf ('93)+ LOWE, Mark, rhp ('13) LUBRATICH, Steve, inf ('81, '83)# LUCAS, Gary, lhp ('86-87) LUCROY, Jonathan, c ('19)# LUGO, Urbano, rhp ('85-88) LUKASIEWICZ, Mark, lhp ('01-02) LUKE, Matt, inf ('99)* LUULOA, Keith, inf ('00)# LYNN, Fred, of ('81-84) LYONS, Barry, inf ('91)#

MACHEMER, Dave, inf ('78)# MACK, Tony, rhp ('85) MAGNANTE, Mike, lhp ('99) MAGNIFICO, Damien, rhp ('17) MAGRANE, Joe, Ihp ('93-94)

MAHLE, Greg, lhp ('16) MAHLER, Mickey, lhp ('81-82) MALDONADO, Martin, c ('17-18)# MALONEY, Jim, rhp ('71) MALZONE, Frank, inf ('66)# MARSH, Brandon, of ('21-)* MARSHALL, Mike, rhp ('91) MARTE, Alfredo, of ('15)# MARTE, Jefry, inf ('16-18)# MARTE, Jose, rhp ('21-) MARTIN, Paco, inf ('98) MARTINEZ, Carlos, inf/dh ('95)# MARTINEZ, Fred, rhp ('80-81) MARONDE, Nick, Ihp ('12-14) MASHORE, Damon, of ('98)# MATTHEUS, Ryan, rhp ('15) MATHIS, Jeff, c ('05-11)# MATRANGA, David, inf ('05)# MATSUI, Hideki, of ('10)* MATTHEWS JR., Gary, of ('07-09)+ MAYBIN, Cameron, of ('17)# MAY, Carlos, of/dh ('77)* MAY, Darrell, Ihp ('96-97) MAY, Rudy, lhp ('65, '69-74) MAYERS, Mike, rhp ('20-) MAYFIELD, Jack, inf ('21-)# McAnulty, Paul, inf ('10)* McBRIDE, Ken, rhp ('61-65) McCASKILL, Kirk, rhp ('85-91) McCLURE, Bob, Ihp ('89-91) McCRAW, Tom, inf/of ('73-74) McDONALD, John, inf ('14)# McDOWELL, Jack, rhp ('98-99) McELROY, Chuck, Ihp ('96-97) McFARLANE, Orlando, c ('67-68)# McGLOTHLIN, Jim, rhp ('65-69) McGUIRE, Deck, rhp ('18) McLAUGHLIN, Byron, rhp ('83)# McLEMORE, Mark, inf ('86-90)+ McMULLEN, Ken, inf ('70-72)# McPHERSON, Dallas, inf ('04-07)* MEJIA, Adalberto, Ihp, ('19) MELTON, Bill, inf/dh ('76)# MEOLI, Rudy, inf ('71, '73-75)* MERCKER, Kent, lhp ('00) MERLONI, Lou, inf ('05)# MESSERSMITH, Andy, rhp ('68-72) MEYER, Alex, rhp ('16-18) MEYER, Robert, Ihp ('64) MIADICH, Bart, rhp ('01, '03) MIDDLETON, Keynan, rhp ('17-20) MILEY, Mike, inf ('75-76)+ MILLER, Darrell, c ('84-88)# MILLER, Dyar, rhp ('77-79) MILLER, Rick, of ('78-80)' MILLS, Brad, lhp ('12) MILNER, Hoby, Ihp ('20) MINCHER, Don, inf ('67-68)* MINTON, Greg, rhp ('87-'90) MINTZ, Steve, rhp ('99) MOELLER, Ron, lhp ('61-63) MOLINA, Bengie, c ('98-05)# MOLINA, Jose, c ('01-07)# MONDESI, Raul, of ('04)# MONGE, Sid, Ihp ('75-77) MONTAGUE, John, rhp ('79-80) MONTANEZ, Guillermo, inf ('66)* MONTEAGUDO, Aurelio, rhp ('73) MONTELEONE, Rich, rhp ('88-89, '95-96) MOORE, Balor, Ihp ('77) MOORE, Donnie, rhp ('85-88) MOORE, Jeremy, of ('11)* MORALES, Kendrys, inf ('06-12)+ MORALES, Osmer, rhp ('18) MORAN, Billy, inf ('61-64)# MORENO, Angel, lhp ('81-82)* MORENO, Jose, inf/dh ('82)+ MORGAN, Tom, rhp ('61-63) MORIN, Mike, rhp ('14-17) MORRIS, Akeel, rhp ('18) MORRIS, John, of ('92)* MORTON, Bubba, of ('66-69)# MOSEBACH, Bobby, rhp ('09) MOSELEY, Dustin, rhp ('06-09) MOSES, Jerry, c ('71)# MOTTON, Curt, of ('72)# MULLINIKS, Rance, inf ('77-79)*

CLUB HISTORY ALL-TIME ROSTER

MURPHY, David, of ('15)3 MURPHY, Tom, rhp ('68-72)# MURPHY, Tommy, of ('06-07)+ MURRAY, Eddie, inf/dh ('97)+ MYERS, Greg, c ('92-95)

NAPOLI, Mike, c ('06-10)# NARRON, Jerry, c ('83-86)* NAUGHTON, Packy, lhp ('21-) NAVA, Daniel, of ('16)+ NAVARRO, Efren, inf/of ('11-15)* NAVARRO, Julio, rhp ('62-64) NELSON, Chris, inf ('13)# NELSON, Gene, rhp ('93) NELSON, Mel. lhp ('63) NETTLES, Morris, of ('74-75)* NEVIN, Phil, inf/c ('98)# NEWMAN, Fred, rhp ('62-67) NIELSEN, Jerry, Ihp ('93) NIEUWENHUIS, Kirk, of ('15)' NIEVES, Jose, inf ('01-02)# NOROA Junior inf ('88)# NOLAN, Gary, rhp ('77)# NOLASCO, Ricky, rhp ('16-17) NORDBROOK, Tim, inf ('76)# NORRIS, Bud, rhp ('17) NUXHALL, Joe, Ihp ('62)*

OBERHOLTZER, Brett, lhp ('16) OBERKFELL, Ken, inf/of ('92)* O'BERRY, Mike, c ('83)# O'BRIEN, Charlie, c ('98-99)# O'BRIEN, Syd, inf ('71-72)# OCHOA, Alex, of ('02)# O'DAY, Darren, rhp ('08) OHTANI, Shohei, dh/rhp ('18-)* OLIVARES, Omar, rhp ('98-99)# OLIVER, Bob, inf/of ('72-74)# OLIVER, Darren, Ihp ('07-09) O'MALLEY, Shawn, inf ('14)+ ORTEGA, Anthony, rhp ('09) ORTEGA, Oliver, rhp ('21-) ORTEGA, Phil, rhp ('69) ORTEGA, Rafael, of, ('16)* ORTIZ, Ramon, rhp ('99-04) ORTON, John, c ('89-93)# OSINSKI, Dan, rhp ('62-64) O'SULLIVAN, Sean, rhp ('09-10) OTT, Ed, c ('81)* OVERY, Mike, rhp ('76) OWEN, Spike, inf ('94-95)+ OWENS, Eric, of ('03)# OYLER, Ray, inf ('70)#

PACTWA, Joe, Ihp ('75) PALMEIRO, Orlando, of ('95-02)* PALMER, Matt, rhp ('09-11) PAREDES, Eduardo, rhp ('17-18) PARKER, Blake, rhp ('17-18) PARKER, Billy, inf ('71-73)# PARKER, Dave, dh ('91)* PARKER, Jarrett, of ('19)* PARRISH, Lance, c ('89-92)# PATEK, Fred, inf ('80-81)# PATTERSON, Bob, rhp ('94-95) PATTERSON, Ken, Ihp ('93-94) PATTIN, Marty, rhp ('68) PAUL, Josh, c ('04-05)# PAULEY, David, rhp ('12) PEARSON, Albie, of ('61-66) PEGUERO, Elvis, rhp ('21-) PEÑA, Felix, rhp ('18-21) PENA, Orlando, rhp ('74-75) PENNINGTON, Brad, lhp ('96) PENNINGTON, Cliff, inf ('16-17)+ PERALTA, Joel, rhp ('05) PERCIVAL, Troy, rhp ('95-04) PEREZ, Carlos, c ('15-17)# PEREZ, Eduardo, inf ('93-95)# PEREZ, Marty, inf ('69-70)# PERISHO, Matt, lhp ('97) PERRANOSKI Ron Ihn ('73) PERRY, Bob, of ('63-64)# PESTANO, Vinnie, rhp ('14-15) PETERS, Dillon, Ihp ('19-20) PETKOVSEK, Mark, rhp ('99-00) PETRICKA Jake rhn ('21)

PETRY, Dan, rhp ('88-89) PETIT, Gregorio, inf ('16)# PETIT, Yusmeiro, rhp ('17) PETTIT, Chris, of ('09-11)# PETTIS, Gary, of ('82-87)+ PHILLIPS, Brandon, inf ('17)# PHILLIPS, Tony, of/dh ('95,'97)+ PICCIOLO, Rob, inf ('84)# PICHE, Ron, rhp ('65) PIERSALL, Jimmy, of ('63-67)# PINA, Horacio, rhp ('74) PINEIRO, Joel, rhp ('10-11) PINSON, Vada, of ('72-73) POLIDOR, Gustavo, inf ('85-88)# POLONIA, Luis, of ('90-93)* POTE, Lou, rhp ('99-02) POUNDERS, Brooks, rhp ('17) POWER, Vic, inf ('64-65)# PRIDDY, Bob, rhp ('69) PRIDE, Curtis, of ('04-06)* PRIETO, Chris, of, ('05)* PRINZ, Bret, rhp, ('05) PRITCHETT, Chris, inf ('96, '98-99)* PUELLO, Cesar, of ('17, '19)# PUJOLS, Albert, inf ('12-21)#

QUEEN, Mel, rhp ('70-72) QUIJADA, José, lhp ('20-) QUINLAN, Robb, inf/of ('03-10)# QUINTANA, José, Ihp ('21) QUINTANA, Luis, lhp ('74-75)

RAMIREZ, Horacio, Ihp ('11) RAMIREZ, JC, rhp ('16-19) RAMIREZ, Julio, of ('02) RAMIREZ, Noé, rhp ('17-20) RAMIREZ, Orlando, inf ('74-77,'79)# RAMOS, AJ, rhp ('21) RAMOS, Cesar, Ihp ('15) RAMOS, Domingo, inf/of ('88)# RAMSEY, Matt, rhp ('19) RANEW, Merritt, c ('65) RAPP, Pat, rhp ('01) RASMUS, Cory, rhp ('13-16) RAU, Doug, Ihp ('81) RAY, Johnny, inf ('87-90)+ RAZIANO, Barry, rhp ('74) REDFIELD, Joe, inf ('88)# REED, Howie, rhp ('66) REICHARDT, Rick, of ('64-70)# REMY, Jerry, inf ('75-77)* RENDON, Anthony, inf ('20-)# RENGIFO, Luis, inf ('19-)+ RENKO, Steve, rhp ('81-82) REPOZ, Roger, inf/of ('67-72)* RESOP, Chris, rhp ('07) RETTENMUND, Merv, of/dh ('78-80)# REUSS, Jerry, Ihp ('87) REVERE, Ben, of ('17)+ REYES, Jo Jo, lhp ('15) REYNOLDS, Archie, rhp ('71) REYNOLDS, Harold, inf ('94)+ REYNOLDS, Tommie, of ('70-71)# RICE, Del, c ('61)# RICHARDS, Garrett, rhp ('11-18) RICHARDSON, Jeff, rhp ('90) RIGGS, Adam, inf ('03-04)# RIVERA, Juan, of ('05-10)# RIVERA, Rene, c ('18) RIVERS, Mickey, of ('70-75)* ROBERTSON, Daniel, of ('15)# ROBERTSON, Rich, Ihp ('98) ROBINSON, Don, rhp ('92) ROBINSON, Frank, of/dh ('73-74)# ROBINSON, Jeff, rhp ('91) ROBINSON, Shane, OF ('16-17)# ROBLES, Hansel, rhp ('18-20) RODGERS, Buck, c ('61-69)+ RODNEY, Fernando, rhp ('10-11) RODRIGUEZ, Aurelio, inf ('67-70)# RODRIGUEZ, Chris, rhp ('21-) RODRIGUEZ, Ellie, c ('74-75)# RODRIGUEZ, Fernando, rhp ('09) RODRIGUEZ, Francisco J., rhp ('02-08) RODRIGUEZ, Francisco, rhp ('10-11) RODRIGUEZ, José, rhp ('19-20) RODRIGUEZ, Rafael, rhp ('09-10)

RODRIGUEZ, Rich, Ihp ('03) RODRIGUEZ, Sean, inf ('08-09)# ROJAS, Jose, inf ('21-)* ROJAS, Minnie, rhp ('66-68) ROMANICK, Ron, rhp ('84-86) ROMINE, Andrew, inf ('10-13)+ ROMERO, J.C., Ihp ('06) ROOF, Phil, c ('65)# ROSE, Bobby, inf ('89-92)# ROSE, Don, rhp ('72) ROSS, Gary, rhp ('75-77) ROTH, Michael, lhp ('13-14) ROWEN, Ben, rhp ('21) RUBIO, Jorge, rhp ('66-67) RUDI, Joe, of ('77-80)# RUCINSKI, Drew, rhp ('14-15) RUHLE, Vern, rhp ('86) RUIZ, Chico, inf ('70-71)+ RYAL, Mark, of ('86-87)' RYAN, Brendan, inf ('16)# RYAN, Michael, of ('10)* RYAN, Nolan, rhp ('72-79)

SADOWSKI, Bob, lhp ('63) SADOWSKI, Ed, c ('61-63)# SALAS, Fernando, rhp ('14-16) SALMON, Tim, of ('92-06)# SAMPEN, Bill, rhp('94) SANCHEZ, Luis, rhp ('81-85) SANDERS, Ken, rhp ('74) SANDERSON, Scott, rhp ('93, '95-96) SANDOVAL, Freddy, inf ('08-09)+ SANDOVAL, Patrick, Ihp ('19-) SANDS, Charlie, c/dh ('73-74)* SANFORD, Jack, rhp ('65-67) SANTANA, Ervin, rhp ('05-12) SANTIAGO, Hector, lhp ('14-16) SATRIANO, Tom, inf ('61-69)* SAUNDERS, Joe, Ihp ('05-10) SCHAAL, Paul, inf ('64-68, '74)# SCHEBLER, Scott, of ('21) SCHEINBLUM, Richie, of/dh ('73-74)+ SCHIMPF. Rvan. inf ('18)# SCHMIDT, Jeff, rhp ('96) SCHOENEWEIS, Scott, Ihp ('99-03) SCHOFIELD, Dick, inf('83-92,'96)# SCHROEDER, Bill, c/inf ('89-90)# SCHU, Rick, inf ('90)# SCHULER, Dave, Ihp ('79-80) SCHWARZ, Jeff, rhp ('94) SCONIERS, Daryl, inf/dh ('81-85)* SCOTT, Darryl, rhp ('93) SCOTT, Mickey, Ihp ('75-77) SCRIBNER, Troy, rhp ('17) SEGURA, Jean, inf ('12)# SELF. Aaron, rhp ('02-04) SELLS, Dave, rhp ('72-75) SELMA, Dick, rhp ('74) SELMAN, Sam, Ihp ('21) SEMPROCH, Roman, rhp ('61) SERRANO, Alex, rhp ('08) SHANK, Harvey, rhp ('70) SHEETS, Andy, inf ('99)# SHERRY, Larry, rhp ('68) SHIELDS, Scot, rhp ('01-10) SHIPLEY, Craig, inf ('98)# SHOCKLEY, Costen, inf ('65) SHOEMAKER, Matt, rhp ('13-18) SHUCK, J.B., of ('13-14) SIEBERN, Norm, inf ('66)* SILVEREO, Tomas, of ('70-72) SILVESTRI, Dave, inf ('99)# SIMMONS, Andrelton, ss ('16-20)# SIMMONS, Curt, lhp ('67) SIMPSON, Dick, of ('62, '64-65)# SIMPSON, Wayne, rhp ('77) SINGER, Bill, rhp ('73-75) SKAGGS, Dave, c ('80)# SKAGGS, Tyler, Ihp ('14-19) SKOWRON, Bill, inf ('67)# SLATON, Jim. rhp ('84-86) SLAUGHT, Don, c ('96)# SLEGERS, Aaron, rhp ('21) SMITH, B.G., of ('65)# SMITH, Billy, inf ('75-76)+ SMITH, D.W., rhp ('84-85)

SMITH, Dwight, of ('94)*

SMITH, Joe, rhp ('14-16)

ANGELS.COM

SMITH, Lee, rhp ('95-96) SMITH, Willie, lhp ('64-66) SNOW, J.T., inf ('93-96)+ SOTO Elliot inf ('20)# SOJO, Luis, inf ('91-92)# SOTO, Geovany, c ('16)# SOLAITA, Tony, inf/dh ('76-78)* SORENSEN, Zach, of ('05)+ SPANGLER, Al, of ('65-66)* SPARKS, Steve, rhp ('98-99) SPEIER, Justin, rhp ('07-09) SPENCER, Jim, inf ('68-73) SPIEZIO, Scott, inf/dh ('00-03)+ SPRING, Jack, lhp ('61-64) SPRINGER, Dennis, rhp ('96-97) SPRINGER, Russ, rhp ('93-'95) SPROUT, Bob. Ihp ('61) STANGE, Daniel, rhp ('13) STANTON, Leroy, of ('72-76)# STASSI, Max, c ('19-)# STEIRER, Ricky, rhp ('82-84) STELMASZEK, Rick, c ('73)* STEPHENSON, John, c ('71-73)* STEVENS, Lee, inf ('90-92)' STEWART, Ian, inf ('14)* STILLWELL, Kurt, inf ('93)+ STOCKER, Kevin, inf ('00)+ STOKES, Brian, rhp ('10) STONEMAN, Bill, rhp ('74) STRATTON, Chris, rhp ('19) STREET, Huston, rhp ('14-17) Strickland, Hunter, rhp ('21) STUART, Dick, inf ('69)# STUBING, Moose, inf ('67)* SUDAKIS, Bill, dh ('75)+ SUKLA, Ed, rhp ('64-65) SUAREZ, José, lhp ('19-) SUTTON, Don, rhp ('85-87)# SUZUKI, Kurt, c ('21)# SWAN, Craig, rhp ('84) SWINGLE, Paul, rhp ('93)

SMITH, Kevan, c ('19)#

TAKAHASHI, Hisanori, Ihp ('11-12) TANANA, Frank, Ihp ('73-80) TANNER, Chuck, of ('61-62)* TATUM, Jarvis, of ('68-70)# TATUM, Ken, rhp ('69-70) TAYLOR, Andrew, lhp ('12) TAYLOR, Bob, c ('67)# TAZAWA, Junichi, rhp ('18) TEHERAN, Julio, rhp ('20) TEIXFIRA, Mark, inf ('08)+ THAISS, Matt. inf ('19-)# THATCHER, Joe, Ihp ('14) THOMAS, Derrel, inf/of ('84)+ THOMAS, George, of ('61-63)# THOMAS, Lee, inf/of, ('61-64)* THOMPSON, Jason, inf/dh ('80)* THOMPSON, Rich, rhp ('07-12) THON, Dickie, inf ('79-80)# THRONEBERRY, Faye, of ('61)* TIANT, Luis, rhp ('82) TINGLEY, Ron, c ('89-93)# TORBORG, Jeff, c ('71-73)# TORRES, Felix, inf ('62-64)# TORRES, Rusty, of ('76-77)+ TOVAR, Wilfredo, inf ('19)# TRAVERS, Bill, Ihp ('81-83) TREVINO, Bobby, of ('68)# TROPEANO, Nick, rhp ('15-19) TROUT, Mike, of ('11-)# TRUMBO, Mark, inf ('10-13)# TURLEY, Bob, rhp ('63) TURNBOW, Derrick, rhp ('00, '03) TURNER, Chris, c ('93-97)# TURNER, Ken, lhp ('67) TYLER, Kyle, rhp ('21-)

UNROE, Tim, inf/of ('99)# UPTON, Justin, of ('17-)#

VALBUENA, Luis, inf ('17-18)+ VALDES, Ismael, rhp ('01) VALDEZ, Jose, rhp ('16-17) VALENTINE, Bobby, of ('73-75)# VALENTINE, Ellis, of ('83)+

VALENZUELA, Fernando, lhp ('91) VALERA, Julio, rhp ('92-95) VAN BURKLEO, Tv. inf ('93)* VAN RYN, Ben, Ihp ('96) VARGAS, Jason, Ihp ('13) VAUGHN, Mo, inf/dh ('99-01)* VELARDE, Randy, inf ('96-99)# VELAZQUEZ, Gil, inf ('11)# VENABLE, Max, of ('89-91)* VERHOEVEN, John, rhp ('76-77) VICTORINO, Shane, of ('15)# VINSON, Charlie, inf ('66)* VOSS, Bill, of ('69-70)

-1//-

WAGNER, Leon, of ('61-63)* WALBECK, Matt, c ('98-00)+ WALDEN, Jordan, rhp ('10-12) WALEWANDER, Jim, inf ('93)+ WALKER, Chico, of ('88)+ WALKER, Tom, rhp ('77) WALL, Donne, rhp ('02) WALL. Josh, rhp ('14) WALLACE, Don, inf ('67)* WALLACH, Tim, inf ('96)# WALSH, Jared, inf ('19-)* WALTON, Jerome, of ('93)# WANTZ, Andrew, rhp ('21-) WANTZ, Dick, rhp ('65) WARD, Bryan, lhp ('00) WARD, Taylor, inf ('18-)# WARNER, Jack, of ('66)# WARREN, Austin, rhp ('21-) WASHBURN, Greg, rhp ('69) WASHBURN, Jarrod, Ihp ('98-05) WASHINGTON, Claudell, of ('89-90)* WATSON, Allen, lhp ('97-98) WATSON, Tony, lhp ('21) WEAVER, Eric, rhp ('00) WEAVER, Jeff, rhp ('06) WEAVER, Jered, rhp ('06-16) WFAVER. Jim, lhp ('67-68) WEBER, Ben, rhp ('00-04) WELLS, Vernon, of ('11-12)# WERHAS, John, inf ('67)# WESSON, Barry, of ('03)# WHEELOCK, Gary, rhp ('76) WHITE, Devon, of ('85-90)+ WHITMER, Dan, c ('80)# WILFONG, Rob, inf ('82-86)* WILHELM, Hoyt, rhp ('69) WILK, Adam, lhp ('15) WILLHITE, Nick, Ihp ('67) WILLIAMS, Jerome, rhp ('11-13) WILLIAMS, Mitch, Ihp ('95) WILLIAMS, Reggie, of ('92, '98-99)# WILLIAMS, Shad, rhp ('96-97) WILLITS, Reggie, of ('06-11)* WILSHUSEN, Terry, rhp ('73) WILSON, Bobby, c ('08-12)# WILSON, C.J., lhp ('12-15) WILSON, Tack, of ('87)# WILSON, Trevor, Ihp ('98) WINDHORN, Gordon, of ('62)# WINFIELD, Dave, of/dh ('90-91)# WISE, Matt, rhp ('00-03) WITT, George, rhp ('62) WITT, Mike, rhp ('81-90) WOLF, Wally, rhp ('69-70) WONG, Kean, inf ('19, '21)* WOOD, Blake, rhp ('17-18) WOOD, Brandon, inf ('07-11)# WOODS, Jake, Ihp ('05) WOOTEN, Shawn, c/inf ('00-03)# WRIGHT, Clyde, lhp ('66-73) WRIGHT, Daniel, rhp ('16-17) WRIGHT, Wesley, Ihp ('15) WYNEGAR, Butch, c ('87-88)+ WYNNE, Billy, rhp ('71)

YAN, Esteban, rhp ('05-06) YATES, Kirby, rhp ('17) YOST, Eddie, inf ('61-62) YOUNG, Chris, of ('18) YOUNG, Cliff, lhp ('90-91) YOUNG, JR. Eric, inf/of ('17-18)+

ZAHN, Geoff, Ihp ('81-85)





CLUB HISTORY ANGELS OPENING DAY LINEUPS

1961	1962	1963	1964	1965	1966	1967	1968
Yost, 3b	Pearson, rf	Pearson, cf Moran, 2b L. Thomas, 1b	Pearson, If Moran, 3b	Cardenal, cf	Cardenal, cf	Schaal, 3b	Schaal, 3b
Aspromonte, 2b	Koppe, ss L. Thomas, cf	Moran, 2b	Moran, 3b	Fregosi, ss Smith, If	Knoop, 2b Fregosi, ss	Fregosi, ss	Fregosi, ss Mincher, 1b
Pearson, rf Kluszewski, 1b	Wagner, If	Wagner, If	Fregosi, ss Adcock, 1b	Shockley, 1b	Adcock, 1b	Hall, rf Reichardt, lf	Hinton, rf
Cerv, If	Torres, 3b	Rodgers, c	L. Thomas, rf	Clinton, rf	Reichardt, If	Mincher, 1b	Reichardt, If
Hunt of	Yost, 1b	G. Thomas, rf	Rodgers c	Rodgers c	Warner rf	Cardenal, cf	Repoz, cf
Hunt, cf Brickell, ss	Rodgers, c	Torres, 3b	Rodgers, c Simpson, cf	Rodgers, c Schaal, 3b	Warner, rf Schaal, 3b	Rodgers, c	Rodgers, c
Rice. c	Rodgers, c Moran, 2b	Fregosi, ss	Knoon 2h	Knoop, 2b	Rodgers, c	Rodgers, c Knoop, 2b	Rodgers, c Knoop, 2b
Grba, p	Grba. p	McBride, p	McBride, p W, 4-0 @ Was.	Newman, p	Chance, p	Brunet, p	Brunet, p
W, 7-2 @ Bal.	L, 2-1 @ CWS	W, 4-1 vs. Bos.	W, 4-0 @ Was.	L, 7-1 vs. Cle.	L, 3-2 (14 inn.) @ CWS	W, 4-2 vs. Det.	L, 1-0 @ NYY
		@ L.A.		@ L.A.		@ Anaheim	
1969	1970	1971	1972	1973	1974	1975	1976
Voss, rf	Alomar, 2b	Alomar, 2b	Alomar, 2b	Grabarkewitz, 3b	Rivers, cf	Nettles, cf	Collins, If
Fregosi, ss	Fregosi, ss	Fregosi, ss	Rivers, cf	Valentine, ss	Doyle, 2b	Rivers, If	Remy, 2b
Johnstone, cf	Voss, rf	A. Johnson, If	Cardenas, ss	Pinson, rf Robinson, If	Valentine, If	Harper, dh	Bochte, 1b
Reichardt, If	A. Johnson, If	Conigliaro, rf	Spencer, 1b McMullen, 3b	Robinson, If	Robinson, dh Epstein, 1b	Bochte, 1b	Melton, dh
Stuart, 1b	Spencer, 1b Repoz, cf	Spencer, Ib	McMullen, 3b	McCraw, dh	Epstein, 1b	Lahoud, rf	Herrmann, c
Rodriguez, 3b	Kepoz, cr	McMullen, 3b	Pinson, If Stanton, rf	Spencer, 1b	Oliver, 3b Stanton, rf	Chalk, 3b	Stanton, rf Chalk, 3b
Satriano, c	Azcue, c Rodriguez, 3b	Moses, c	Torborg, c	Berry, cf Stephenson, c	Rodriguez, c	Rodriguez, c	Torres, cf
Knoop, 2b McGlothlin, p	Messersmith. p	Berry, cf Wright, p	Messersmith, p	Alomar, 2b	Chalk, ss	Remy, 2b Ramirez, ss	Ramirez, ss
L, 4-3 vs. Sea. Pilots	W, 12-0 @ Mil.	L, 4-1 vs. K.C.	W. 1-0 vs. Tex.		Rvan n		
@ Anaheim	vv, 12-0 @ Iviii.	@ Anaheim	@ Anaheim	Ryan, p W, 3-2 vs. K.C.	Ryan, p W, 8-2 @ CWS	Ryan, p W, 3-2 vs. K.C.	Tanana, p L, 5-2 vs. Oak.
@ raidiiciiii		e raidifeiii	e raidireini	@ Anaheim	11,026 0113	@ Anaheim	@ Anaheim
1977	1978	1979	1980	1981	1982	1983	1984
Remy, 2b Grich, ss	Miller, rf	Miller, cf	Collins, cf	Carew. 1h	Burleson, ss	Downing, If	Downing, dh
Grich, ss	Grich, 2b	Ford, rf	Lansford, 3b	Burleson, ss	lynn, cf	Clark, rf	Carew, 1b
Bonds, rf	Bostock, cf	Carew, 1b	Ford, rf	Lynn, cf	Lynn, cf Carew, 1b	Sconiers, 1b	Beniquez, If
Baylor, dh	Rudi. If	Baylor, dh	Baylor, dh	Baylor, dh	Jackson, rf	Jackson, dh	DeCinces, 3b
Rudi, If	Baylor, dh	Rudi. If	Carew. 1b	Ford, rf	Baylor, dh	Lynn, cf	Ivnn. rf
Solaita, 1b	Fairly, 1b Chalk, 3b	Lansford, 3b	Downing, c Rudi, If	Downing, c	DeCinces, 3b	DeCinces 3h	Grich, 2b Schofield, ss
Bochte, cf	Chalk, 3b	Downing, c	Rudi, If	Brunansky, If	Downing, If	Grich, 2b	Schofield, ss
Chalk, 3b	Mulliniks, ss	Grich, 2h	Grich, 2b	Grich, 2b	Foli, 2b	Foli, ss	Boone, c
Humphrey, c	Humphrey, c	Mulliniks, ss	Patek, ss	Hobson, 3b	Boone, c	Boone, c	Pettis, cf
Tanana, p W, 7-0 @ Sea.	Tanana, p	Tanana, p L, 5-4 @ Sea.	Frost, p W, 10-2 vs. Cle.	Zahn, p W, 6-2 @ Sea.	Forsch, p L, 3-2 (11 inn.) @ Oak.	Kison, p W 3-2 vs Mil	Forsch, p W. 2-1 vs. Bos
vv, 1-0 @ 3€d.	W, 1-0 vs. Oak. @ Anaheim	L, J~4 @ J€d.	W, 10-2 VS. CIE. @ Anaheim	**, ∪-∠ @ JEd.	L, 3-∠ (11 IIII.) @ Uak.	W, 3-2 vs. Mil. @ Anaheim	W, 2-1 vs. Bos. @ Anaheim
1985	1986	1987	1988	1989	1990	1991	1992
Carew, 1b	Grich, 2b	Downing, dh	McLemore, 2b		White, cf	Polonia, If	Polonia, If
Carew, 10 Poniquez If	longs of	Journar 1h	Pay If	Downing, an	Pay 2h	Sojo, 2b	Polonia, II
Beniquez, If Grich, 2b	Jones, rf	Joyner, 1b DeCinces, 3b	Ray, If Davis, rf	Ray, 2b White, cf	Ray, 2b	Joyner 1h	Felix, cf
DeCinces, 3b	Joyner, 1b Jackson, dh	Hendrick, rf	Joyner, 1b	Joyner, 1b	Joyner, 1b Davis, dh	Joyner, 1b Winfield, rf	Hayes, rf Brooks, dh
Downing, dh	DeCinces, 3b	White, If	Downing, dh	Armas, rf	Bichette, If	Parker, dh	Stevens, 1b
Jackson, rf	Downing, If	Wynegar, c	White, cf	Bichette, If	Washington, rf	Parrish, c	Gaetti, 3b
Schofield, ss	Burleson, ss	Schofield, ss	Howell, 3b	Parrish, c Howell, 3b	Parrish, c	Gaetti, 3b	Parrish, c
Boone, c Pettis, cf	Boone, c	Pettis, cf	Boone, c Schofield, ss	Howell, 3b	Schu. 3b	Felix. cf	Rose, 2b
Pettis, cf	Pettis, cf	McLemore, 2b	Schofield, ss	Schofield, ss	McLemore, ss	Schofield, ss	DiSarcina, ss
Witt, p	Witt, p	Witt, p	Witt, p	Witt, p	Blyleven, p	Finley, p W, 3-2 @ Sea.	Langston, p L, 10-4 vs. CWS
L, 6-2 vs. Min.	L, 8-4 (10 inn.) @ Sea.	W, 7-1 vs. Sea.	L, 8-5 @ CWS	L, 9-2 vs. CWS	L, 7-4 vs. Sea.	W, 3-2 @ Sea.	L, 10-4 vs. CWS
@ Anaheim		@ Anaheim		@ Anaheim	@ Anaheim		@ Anaheim
1993	1994	1995	1996	1997	1998	1999	2000
Polonia, If	Curtis, cf	Phillips, If	Velarde, 2b	Erstad, 1b	Erstad, 1b	Erstad, If	Erstad, If
Curtis, cf	Easley, 3b	Easley, 2b	Edmonds, cf	Alicea, 2b	Edmonds, cf	Velarde, 2b	Kennedy, 2b
Snow, 1b	Salmon, rf	Edmonds, cf	Salmon, rf	Edmonds, cf	Hollins, 3b	Vaughn ,1b	Vaughn, 1b
Davis, dh	Davis, dh	Davis, dh	Davis, dh	Salmon, rf	Salmon, rf	Salmon, rf	Salmon, rf Anderson, cf
Salmon, rf Gonzales, 3b	Jackson, If Perez, 1b	Salmon, rf Perez, 3b	Snow, 1b Anderson, If	Hollins, 3b Anderson, If	Fielder, dh Anderson, lf	Anderson, cf Greene, dh	Glaus, 3b
Easley, 2b	Myers, c	Snow, 1b	Arias, 3b	Murray, dh	Martin, 2b	Glaus, 3b	Spiezio, dh
DiSarcina, ss	Reynolds, 2b	Allanson, c	Fabregas, c	Leyritz, c	Walbeck, c	Walbeck, c	B. Molina, c
Orton, c	DiSarcina, ss	DiSarcina, ss	DiSarcina, ss	DiSarcina, ss	DiSarcina. ss	Sheets, ss	DiSarcina, ss
Langston, p	Langston, p	Finley, p L, 5-4 vs. Det.	Finley, p L, 15-9 vs. Mil.	Langston, p	Finley, p W, 4-1 vs. NYY	Belcher, p W, 6-5 vs. Cle.	Hill, p L, 3-2 vs. NYY
W, 3-1 vs. Mil.	Langston, p W, 8-2 @ Min.	L, 5-4 vs. Det.	L, 15-9 vs. Mil.	L, 6-5 vs. Bos.	W, 4-1 vs. NYY	W, 6-5 vs. Cle.	L, 3-2 vs. NYY
@ Anaheim		@ Anaheim	@Anaheim	@ Anaheim	@ Anaheim	@ Anaheim	@ Anaheim
2001	2002	2003	2004	2005	2006	2007	2008
Erstad, cf	Eckstein, ss	Eckstein, ss	Eckstein, ss	Erstad, 1b	Figgins, 3b	Matthews Jr., cf	Figgins, 3b
Gil, ss Salmon, rf	Erstad. cf	Eckstein, ss Erstad, cf Salmon, rf	Erstad, 1b	DaVanon, dh	Cabrera, ss Anderson, dh	Cabrera, ss Guerrero, rf	Figgins, 3b Matthews Jr., dh
Salmon, rf	Salmon, rf	Salmon, rf	Guerrero, rf	Guerrero, rf	Anderson, dh	Guerrero, rf	Guerrero, rf
Glaus, 3b	Anderson, If	Anderson, If	Anderson, cf	Anderson, If	Guerrero, rf	Anderson, If	Anderson, If
Anderson, If	Glaus, 3b	Fullmer, dh	Glaus, 3b	Finley, cf	Rivera, If	Hillenbrand, dh	Hunter, cf
Hill, dh B. Molina, c	Fullmer, dh B. Molina, c	Glaus, 3b	Guillen, If Salmon, dh	Quinlan, 3b Cabrera, ss	Erstad, cf Kotchman. 1b	Kotchman, 1b Kendrick, 2b	Kotchman, 1b Kendrick, 2b
Spiezio. 1b	Gil, 1b	Spiezio, 1b B. Molina, c	J. Molina, c	B. Molina, c	J. Molina, c	Napoli, c	Napoli, c
Eckstein, 2b	Kennedy, 2b	Kennedy, 2b	Kennedy, 2h	Figgins, 2b	Kennedy 2h	Izturis, 3b	Izturis, ss
Schoeneweis, p	Washburn, p	Lackey n	Colon, p	Colon, p	Colon, p	Lackey, p	Weaver, p
L, 3-2 @ Tex.	L, 6-0 vs.Cle.	L, 6-3 vs. Tex. @ Anaheim	Colon, p W, 10-5 @ Sea.	W, 2-1 vs. Tex.	Colon, p W, 5-4 @ Sea.	W, 4-1 vs. Tex.	L, 2-3 @ Min.
	@ Anaheim	@ Anaheim		@ Anaheim		@ Anaheim	
2009	2010	2011	2012	2013	2014	2015	2016
Figgins, 3b	Aybar, ss	Izturis, 3b	Aybar, ss	Trout, cf	Calhoun, rf	Calhoun, rf	Escobar, 3b
Kendrick, 2b	Abreu, rf	Kendrick, 2b	Kendrick, 2b	Avbar, ss	Trout, cf	Trout, cf	Nava, If
Abreu, rf	Hunter, cf	Abreu. dh	Puiols, 1b	Pujols, 1b Hamilton, rf	Pujols, 1b Hamilton, If	Puiols, 1b	Trout, cf
Guerrero, dh	Matsui, dh	Hunter, rf Wells, If	Hunter, rf Wells, lf	Hamilton, rf	Hamilton, If	Joyce, If Freese, 3b	Puiols, dh
Hunter, cf	Morales, 1b	Wells, It	Wells, It	Trumbo, If	Freese, 3b	Freese, 3b	Calhoun, rf
Morales, 1b	Rivera, If	Aybar, ss	Morales, dh	Kendrick, 2b	Ibanez, dh	Aybar, ss	Cron, 1b
Rivera, If	Kendrick, 2b	Trumbo, 1b	Trumbo, 3b	Callaspo, 3b	Kendrick, 2b	Cron, dh	Simmons, ss
Mathis, c	Wood, 3b Mathis, c	Mathis, c Bourjos, cf	lannetta, c Bourjos, cf	lannetta, c	lannetta, c	lannetta, c Giavotella, 2b	Giavotella 2h
Saunders n	Weaver n	Weaver n	Weaver n	Weaver, p W, 3-1 (13 inn.) @ Cin.	Weaver n	Weaver n	Richards n
Aybar, ss Saunders, p W, 3-0 vs. Oak.	Weaver, p W, 6-3 vs. Min.	Weaver, p W, 4-2 @ K.C.	Weaver, p W, 5-0 vs. K.C.	, J-1 (13 IIII.) @ CIII.	L, 3-10 vs. Sea.	Weaver, p L, 1-4 @ Sea.	Perez, c Giavotella, 2b Richards, p L, 0-9 vs. CHC
@Anaheim	@Anaheim	,	@Anaheim		@Anaheim	-, @ 500.	@Anaheim
2017	2018	2019	2020	2021			C
Escobar, 3b	Cozart, 2b	Calhoun, rf	Fletcher, 3b	Fletcher 2h			
Lacoual, au	Trout, cf	Trout, cf	Trout, cf	Fletcher, 2b Ohtani, dh			
Calhoun, rf	Upton, If	Bour, 1b	Ohtani, dh	Trout, cf			
Calhoun, rf Trout, cf		Simmons, ss	Unton If	Rendon, 3b			
Trout, cf Puiols, dh	Pujols, 1b	31111110115, 55		· · · · ir			
Trout, cf Puiols, dh	Pujols, 1b Calhoun, rf	Pujols, dh	La Stella, 2b	Upton, If			
Trout, cf Pujols, dh Cron, 1b Maybin, lf	Calhoun, rf	Pujols, dh Cozart, 3b	La Stella, 2b Puiols. 1b	Upton, If Pujols, 1b			
Trout, cf Pujols, dh Cron, 1b Maybin, lf Simmons, ss	Calhoun, rf Simmons, ss Valbuena. 3b	Pujols, dh Cozart, 3b La Stella, 2b	La Stella, 2b Pujols, 1b Castro, c	J. Iglesias, ss			
Trout, cf Pujols, dh Cron, 1b Maybin, lf Simmons, ss Espinosa, 2b	Calhoun, rf Simmons, ss Valbuena, 3b Ohtani, dh	Pujols, dh Cozart, 3b La Stella, 2b Lucroy, c	La Stella, 2b Pujols, 1b Castro, c Simmons, ss	J. Iglesias, ss Stassi, c			
Trout, cf Pujols, dh Cron, 1b Maybin, lf Simmons, ss Espinosa, 2b Maldonado. c	Calhoun, rf Simmons, ss Valbuena, 3b Ohtani, dh Maldonado, c	Pujols, dh Cozart, 3b La Stella, 2b Lucroy, c Bourios. If	La Stella, 2b Pujols, 1b Castro, c Simmons, ss Goodwin, rf	J. Iglesias, ss Stassi, c Fowler, rf			
Trout, cf Pujols, dh Cron, 1b Maybin, lf Simmons, ss Espinosa, 2b	Calhoun, rf Simmons, ss Valbuena, 3b Ohtani, dh	Pujols, dh Cozart, 3b La Stella, 2b Lucroy, c Bourjos, lf Cahill. p	La Stella, 2b Pujols, 1b Castro, c Simmons, ss	J. Iglesias, ss Stassi, c Fowler, rf			



1961 ANGELS RATTING

1961 ANG	FL2 R	ALLIN	li															
PLAYER	AVG	G	AB	R	Н	TB	2B	3B	HR	RBI	SH	SF	HP	BB	IBB	SO	SB	CS
Ardell	.250	7	4	1	1	1	0	0	0	0	1	0	0	1	0	2	0	0
Aspromonte	.223	66	238	29	53	69	10	0	2	14	3	0	2	33	1	21	0	0
Averill	.266	115	323	56	86	158	9	0	21	59	1	4	2	62	1	70	1	0
Becquer	.000	11	8	0	0	0	0	0	0	0	0	0	0	1	0	5	0	0
Bilko	.279	114	294	49	82	160	16	1	20	59	0	2	0	58	2	81	1	1
Bowsfield	.137	46	51	5	7	10	1	1	0	2	2	0	0	2	0	19	0	0
Brickell	.122	21	49	3	6	6	0	0	0	3	0	0	0	6	0	9	0	0
Bridges	.240	84	229	20	55	68	5	1	2	15	4	0	1	26	0	37	1	0
Burke	.000	6	5	0	0	0	0	0	0	0	0	0	0	0	0	1	0	0
Casale	.462	13	13	2	6	11	2	0	1	2	0	0	0	1	0	4	0	0
Cerv	.158	18	57	3	9	18	3	0	2	6	1	1	0	1	0	8	0	0
Chance	.000	5	5	0	0	0	0	0	0	0	0	0	0	0	0	2	0	0
Clevenger	.000	12	3	0	0	0	0	0	0	0	0	0	0	0	0	1	0	0
Donohue	.148	38	27	0	4	5	1	0	0	1	0	0	0	0	0	. 7	0	0
Duren	.040	40	25	2	1	1	0	0	0	3	1	0	0	3	0	15	0	0
Fowler	.077	53	13	1	1	1	0	0	0	0	3	0	0	0	0	3	0	0
Fregosi	.222	11	27	7	6	6	0	0	0	3	1	0	0	1	0	4	0	0
Garver	.000	12	6	0	0	0	0	0	0	0	1	0	0	0	0	3	0	0
Grba	.234	42	64	8	15	24	3	0	2	11	8	1	1	6	0	17	0	0
Hamlin	.209	42	91	4	19	25 0	3	0	1 0	5 0	1	1	1	11	2	9	0	1
Heman	.000	6	1 479	0	0 122	232	0 29	0	25	84	0		0 4	0 49	0 1	1		0
Hunt	.255	149 43	13	70 3	0	232	0	0	25 0	84 0	0	6 0	1	49	0	120 5	8	2
James Johnson	.000	45	0	0	0	0	0	0	0	0	0	0	0	0	0	0	0	0
Kline	.000	26	31	0	3	3	0	0	0	0	3	0	0	1	0	17	0	0
Kluszewski	.243	107	263	32	64	121	12	0	15	39	0	3	0	24	5	23	0	0
Koppe	.251	91	338	46	85	116	12	2	5	40	6	2	1	45	0	77	3	3
Leek	.226	57	199	16	45	71	9	1	5	20	3	0	2	7	0	54	0	1
McBride	.084	45	83	5	7	10	3	0	0	2	6	0	0	3	0	35	0	0
Moeller	.207	35	29	2	6	7	1	0	0	2	1	0	0	8	0	14	0	0
Moran	.260	54	173	17	45	60	7	1	2	22	6	1	1	17	1	16	0	0
Morgan	.083	59	12	1	1	1	Ó	0	0	0	0	0	0	1	0	4	0	0
Pearson	.288	144	427	92	123	171	21	3	7	41	7	2	3	96	1	40	11	3
Rice	.241	44	83	11	20	36	4	0	4	11	3	1	0	20	5	19	0	1
Rodgers	.321	16	56	8	18	26	2	0	2	13	0	0	0	1	0	6	0	0
Sadowski	.232	69	164	16	38	63	13	0	4	12	2	1	0	11	1	33	2	3
Satriano	.198	35	96	15	19	29	5	1	1	8	1	0	1	12	0	16	2	0
Semproch	.000	2	0	0	0	0	0	0	0	0	0	0	0	0	0	0	0	0
Spring	.000	18	8	0	0	0	0	0	0	0	3	0	0	1	0	5	0	0
Sprout	.000	1	0	0	0	0	0	0	0	0	1	0	0	0	0	0	0	0
Tanner	.125	7	8	0	1	1	0	0	0	0	0	0	0	2	0	2	0	0
Thomas, G.	.280	79	282	39	79	132	12	1	13	59	3	2	3	21	1	66	3	6
Thomas, L.	.284	130	450	77	128	221	11	5	24	70	2	3	2	47	2	74	0	5
Throneberry	.194	24	31	1	6	7	1	0	0	0	1	0	0	5	0	10	0	0
Wagner	.280	133	453	74	127	234	19	2	28	79	0	7	3	48	2	65	5	1
Yost	.202	76	213	29	43	56	4	0	3	15	2	0	2	50	0	48	0	1
TOTALS	.245	161	5424	744	1331	2160	218	22	189	700	80	37	30	681	25	1068	37	28

1961 ANGELS PITCHING

PITCHER	W-L	ERA	G	GS	CG	SHO	SV	IP	Н	R	ER	HR	HB	BB	IB	SO	WP	BK
Bowsfield	11-8	3.73	41	21	4	1	0	157	154	75	65	18	1	63	3	88	3	0
Casale	1-5	6.54	13	7	0	0	0	42.2	52	34	31	9	1	25	0	35	6	0
Chance	0-2	7.00	5	4	0	0	0	18	33	15	14	0	1	5	1	11	1	0
Clevenger	2-1	1.69	12	0	0	0	1	16	13	5	3	1	0	13	1	11	1	0
Donohue	4-6	4.31	38	7	0	0	1	100.1	93	48	48	16	0	50	5	79	2	0
Duren	6-12	5.18	40	14	1	1	2	99	87	70	57	13	3	75	1	108	7	0
Fowler	5-8	3.64	53	3	0	0	11	89	68	42	36	12	0	29	3	78	1	0
Garver	0-3	5.59	12	2	0	0	0	29	40	18	18	2	0	16	0	9	1	0
Grba	11-13	4.25	40	30	8	0	2	212	197	119	100	26	7	114	10★	105	6	1
Heman	0-0	1.80	6	0	0	0	0	10	4	3	2	1	1	2	0	2	0	0
James	0-2	5.30	36	3	0	0	0	71.1	66	44	42	12	2	54	1	41	5	0
Kline	3-6	4.90	26	12	0	0	0	104.2	119	62	57	16	1	44	5	70	2	1
McBride	12-15	3.64	38	36	11	1	1	242	229	114	98	28	7	102	4	180	8	0
Moeller	4-8	5.81	33	18	1	1	0	113	122	80	73	15	2	83	0	87	8	0
Morgan	8-2	2.35	59	0	0	0	10	92	74	31	24	7	5	17	3	39	0	0
Semproch	0-0	9.00	2	0	0	0	0	1	1	2	1	0	0	3	0	1	1	0
Spring	3-0	4.26	18	4	0	0	0	38	35	19	18	4	3	15	2	27	1	0
Sprout	0-0	4.50	1	1	0	0	0	4	4	3	2	0	0	3	0	2	0	0
TOTALS	70-91	4.31	161	161	25	5	28	1439	1391	784	689	180	34	713	39	973	53	2

WIN STREAK: 7, July 2-7 ★ Led or tied league

LOSING STREAK: 9, June 11-16





4	000	AAI	OFI	0.0	ATTI	NIO
ı	1962	ΔN	ISE I	\ K	Δ I II	NI-

PLAYER	AVG	G	AB	R	Н	ТВ	2B	3B	HR	RBI	SH	SF	HP	BB	IBB	SO	SB	CS
Averill	.219	92	187	21	41	62	9	0	4	22	0	1	1	43	3	47	0	0
Belinsky	.167	34	60	1	10	10	0	0	0	2	2	0	0	7	0	24	0	0
Bilko	.287	64	164	26	47	82	9	1	8	38	0	7	2	25	0	35	1	1
Botz	.000	35	9	1	0	0	0	0	0	0	1	0	0	0	0	3	0	0
Bowsfield	.162	44	37	7	6	7	1	0	0	1	4	0	0	6	0	15	0	0
Burgess	.196	87	143	17	28	43	7	1	2	13	2	2	0	36	8	20	2	0
Burke	.266	19	64	8	17	30	1	0	4	14	0	0	1	5	1	11	0	0
Chance	.062	50	65	1	4	4	0	0	0	1	7	0	0	3	0	29	0	0
Consolo	.100	28	20	4	2	2	0	0	0	0	0	0	0	3	0	11	2	0
Coughtry	.182	11	22	0	4	4	0	0	0	2	0	0	0	0	0	6	0	0
Darwin	.000	1	1	0	0	0	0	0	0	0	0	0	0	0	0	1	0	0
Donohue	.250	12	4	1	1	1	0	0	0	1	1	0	0	1	0	2	0	0
Duren	.067	42	15	1	1	2	1	0	0	0	1	0	0	0	0	9	0	0
Fowler	.273	48	11	1	3	3	0	0	0	4	0	0	0	1	0	2	0	0
Fregosi	.291	58	175	15	51	71	3	4	3	23	2	1	0	18	1	27	2	1
Grba	.207	42	58	5	12	16	1	0	1	7	3	0	0	4	0	14	0	0
Hunt	.182	13	11	4	2	5	0	0	1	1	0	0	0	1	0	5	1	0
Kirkpatrick	.000	3	6	0	0	0	0	0	0	0	0	0	0	0	0	2	0	0
Koppe	.227	128	375	47	85	113	16	0	4	40	9	5	2	73	3	84	2	1
Lee	.184	27	49	0	9	10	1	0	0	1	2	0	0	0	0	18	0	0
Leek	.143	7	14	0	2	2	0	0	0	0	0	0	0	0	0	6	0	0
Leja	.000	7	16	0	0	0	0	0	0	0	1	0	0	1	0	6	0	0
McBride	.164	24	55	6	9	14	2	0	1	2	0	0	0	0	0	23	0	0
Moran	.282	160	659	90	186	268	25	3	17	74	14	5	4	39	2	80	5	1
Morgan	.000	48	6	0	0	0	0	0	0	0	2	0	0	0	0	3	0	0
Navarro	.500	9	2	0	1	1	0	0	0	0	0	0	0	0	0	0	0	0
Newman	.000	4	1	0	0	0	0	0	0	0	0	0	0	0	0	0	0	0
Nuxhall	.000	5	0	0	0	0	0	0	0	0	0	0	0	0	0	0	0	0
Osinski	.000	33	11	1	0	0	0	0	0	0	1	0	1	1	0	3	0	0
Pearson	.261	160	614	115★	160	216	29	6	5	42	7	1	1	95	3	36	15	6
Rodgers	.258	155	565	65	146	210	34	6	6	61	6	8	0	45	6	68	1	8
Sadowski	.200	27	55	4	11	18	4	0	1	3	0	0	0	2	0	14	1	0
Satriano	.421	10	19	4	8	16	2	0	2	6	0	0	0	0	0	1	0	0
Simpson	.250	6	8	1	2	3	1	0	0	1	0	0	0	2	0	3	0	0
Spring	.091	57	11	0	1	1	0	0	0	0	1	0	0	0	0	7	0	0
Tanner	.125	7	8	0	1	1	0	0	0	0	0	0	0	0	0	0	0	0
Thomas, G.	.238	56	181	13	43	69	10	2	4	12	0	0	1	21	0	37	0	0
Thomas, L.	.290	160	583	88	169	272	21	2	26	104	4	4	6	55	3	74	6	1
Torres	.259	127	451	44	117	177	19	4	11	74	4	4	4	28	5	73	0	0
Wagner	.268	160	612	96	164	306	21	5	37	107	7	4	5	50	4	87	7	5
Windhorn	.178	40	45	9	8	14	6	0	0	1	1	0	0	7	1	10	1	1
Witt	.333	5	3	0	1	1	0	0	0	0	0	0	0	0	0	0	0	0
Yost	.240	52	104	22	25	36	9	1	0	10	0	1	1	30	0	21	0	2
TOTALS	.250	162	5499	718	1377	2090	232	35	137	667	82	43	29	602	40	917	46	27

1962 ANGELS PITCHING

PITCHER	W-L	ERA	G	GS	CG	SHO	SV	IP	Н	R	ER	HR	НВ	BB	IB	SO	WP	BK
Belinsky	10-11	3.56	33	31	5	3	1	187.1	149	86	74	12	13	122★	3	145	9	0
Botz	2-1	3.43	35	0	0	0	2	63	71	30	24	7	2	11	0	24	0	1
Bowsfield	9-8	4.40	34	25	1	0	1	139	154	82	68	12	2	40	0	52	3	0
Chance	14-10	2.96	50	24	6	2	8	207	195	83	68	14	5	66	5	127	2	0
Darwin	0-1	12.00	1	1	0	0	0	3.1	8	6	4	0	0	4	0	6	0	0
Donohue	1-0	3.70	12	1	0	0	0	24.1	24	14	10	4	2	11	0	14	1	0
Duren	2-9	4.44	42	3	0	0	8	71	53	38	35	1	6	57	2	74	4	1
Fowler	4-3	2.81	48	0	0	0	5	77	67	25	24	6	1	25	3	38	1	0
Grba	8-9	4.55	40	29	1	0	1	176	185	101	89	19	2	75	5	90	4	1
Lee	8-8	3.11	27	22	4	2	1	153.1	153	64	53	12	3	39	1	74	2	0
McBride	11-5	3.50	24	23	6	4	0	149.1	136	66	58	9	9	70	3	83	5	0
Morgan	5-2	2.90	48	0	0	0	9	59.1	53	23	19	6	1	19	6	29	2	0
Navarro	1-1	4.80	9	0	0	0	0	15	20	9	8	2	0	4	2	11	3	0
Newman	0-1	10.50	4	1	0	0	0	6.1	11	7	7	0	0	3	1	4	0	0
Nuxhall	0-0	10.80	5	0	0	0	0	5.1	7	6	6	0	1	5	0	2	0	0
Osinski	6-4	2.82	33	0	0	0	4	54.1	45	22	17	3	0	30	3	44	1	0
Spring	4-2	4.02	57	0	0	0	6	65	66	32	29	7	2	30	10	31	2	0
Witt	1-1	8.10	5	2	0	0	0	10	15	12	9	4	0	5	0	10	0	0
TOTALS	86-76	3.70	162	162	23	15	46	1466	1412	706	602	118	49	616	44	858	39	3

WIN STREAK: 5, June 8-12 & July 17-21

LOSING STREAK: 6, Sept. 12-18



1963 ANGELS BATTING

100071110			_															
PLAYER	AVG	G	AB	R	Н	TB	2B	3B	HR	RBI	SH	SF	HP	BB	IBB	so	SB	CS
Belinsky	.074	13	27	0	2	2	0	0	0	1	0	0	0	1	0	11	0	0
Chance	.150	45	80	5	12	13	1	0	0	3	7	0	0	2	0	38	0	0
Dees	.307	60	202	23	62	84	11	1	3	27	3	3	8	11	1	31	3	3
Duliba	.000	6	1	0	0	0	0	0	0	0	0	0	0	0	0	0	0	0
Foiles	.214	41	84	8	18	33	1	1	4	10	1	0	1	8	1	13	0	0
Fowler	.222	57	9	3	2	2	0	0	0	0	2	0	0	1	0	5	0	0
Foytack	.267	26	15	0	4	4	0	0	0	0	2	0	0	1	0	4	0	0
Fregosi	.287	154	592	83	170	250	29	12	9	50	9	5	0	36	3	104	2	2
Gatewood	.000	4	8	0	0	0	0	0	0	0	0	0	0	0	0	5	0	0
Grba	.000	13	3	0	0	0	0	0	0	0	0	0	0	1	0	1	0	0
Hunt	.183	59	142	17	26	49	6	1	5	16	2	0	0	15	2	49	0	1
Kirkpatrick	.195	34	77	4	15	26	5	0	2	7	0	1	1	6	0	19	1	0
Koppe	.210	76	143	11	30	39	4	1	1	12	1	2	1	9	1	30	0	0
Kostro	.222	43	99	6	22	32	2	1	2	10	0	1	0	6	0	17	0	0
Lee, D.	.156	40	45	2	7	8	1	0	0	1	7	0	0	0	0	17	0	0
Lee, M.	.000	6	7	0	0	0	0	0	0	0	0	0	0	0	0	2	0	0
McBride	.172	38	87	9	15	23	6	1	0	6	5	3	0	1	0	32	0	0
Moeller	.000	3	0	0	0	0	0	0	0	0	0	0	0	0	0	0	0	0
Moran	.275	153	597	67	164	224	29	5	7	65	10	7	3	31	2	57	1	1
Morgan	.000	13	1	0	0	0	0	0	0	0	0	0	0	0	0	1	0	0
Navarro	.200	57	15	1	3	3	0	0	0	0	1	0	0	2	0	5	0	0
Nelson	.091	39	11	0	1	1	0	0	0	0	0	0	0	0	0	3	0	0
Newman	.250	12	16	1	4	4	0	0	0	0	0	0	0	0	0	7	0	0
Osinski	.111	47	45	3	5	5	0	0	0	2	2	1	1	0	0	11	0	0
Pearson	.304	154	578	92	176	230	26	5	6	47	10	1	3	92	5	37	17	10
Perry	.253	61	166	16	42	60	9	0	3	14	1	2	3	9	2	31	1	1
Piersall	.308	20	52	4	16	17	1	0	0	4	3	0	0	5	0	5	0	1
Rodgers	.233	100	300	24	70	88	6	0	4	23	7	2	2	29	2	35	2	2
Sadowski, E.	.172	80	174	24	30	45	1	1	4	15	2	1	0	17	5	33	2	1
Sadowski, R.	.250	88	144	12	36	45	6	0	1	22	1	2	0	15	2	34	2	1
Satriano	.180	23	50	1	9	10	1	0	0	2	0	0	0	9	2	10	0	0
Spring	.333	45	3	0	1	1	0	0	0	0	0	0	0	0	0	2	0	0
Thomas, G.	.210	53	167	14	35	56	7	1	4	15	1	0	1	9	1	32	0	0
Thomas, L.	.220	149	528	52	116	167	12	6	9	55	2	2	9	53	6	82	6	0
Torres	.261	138	463	40	121	167	32	1	4	51	5	6	3	30	0	73	1	0
Turley	.160	19	25	2	4	8	1	0	1	3	0	0	0	0	0	7	0	0
Wagner	.291	149	550	73	160	251	11	1	26	90	0	7	7	49	8	73	5	7
TOTALS	.250	161	5506	597	1378	1947	208	38	95	551	84	46	431	448	43	916	43	30

1963 ANGELS PITCHING

PITCHER	W-L	ERA	G	GS	CG	SHO	SV	IP	н	R	ER	HR	НВ	BB	IB	so	WP	BK
Belinsky	2-9	5.73	13	13	2	0	0	77	78	54	49	12	4	35	2	60	2	0
Chance	13-18	3.19	45	35	6	2	3	248	229	109	88	10	10	90	7	168	7	1
Duliba	1-1	1.13	6	0	0	0	1	7.2	3	1	1	0	0	6	0	4	0	0
Fowler	5-3	2.43	57	0	0	0	7	89	70	26	24	5	0	19	8	53	1	0
Foytack	5-5	3.71	25	8	0	0	1	70.1	68	35	29	9	0	29	6	37	1	1
Gatewood	1-1	1.50	4	3	1	0	0	24	12	5	4	0	0	16	0	13	2	0
Grba	1-2	4.76	12	1	0	0	0	17.1	14	9	9	2	1	10	1	5	1	0
Lee, D.	8-11	3.68	40	22	3	2	1	154	148	74	63	12	9	51	4	89	5	0
Lee, M.	1-1	3.81	6	4	0	0	0	26	30	11	11	3	1	14	0	11	3	0
McBride	13-12	3.26	36	36	11	2	0	251	198	101	91	22	14	82	1	147	6	0
Moeller	0-0	6.75	3	0	0	0	0	2.2	5	2	2	1	0	1	0	2	1	1
Morgan	0-0	5.63	13	0	0	0	1	16.1	20	11	10	1	3	6	1	7	1	0
Navarro	4-5	2.90	57	0	0	0	5	90.1	75	36	29	7	2	32	6	53	4	0
Nelson	2-3	5.26	36	3	0	0	1	52.2	55	34	31	7	2	32	5	41	4	0
Newman	1-5	5.32	12	8	0	0	0	44	56	27	26	6	2	15	2	16	2	1
Osinski	8-8	3.28	47	16	4	1	0	159.1	145	66	58	15	2	80	6	100	6	0
Spring	3-0	3.08	45	0	0	0	1	38	40	18	13	3	0	9	0	13	0	1
Turley	2-7	3.30	19	12	3	2	0	87.1	71	41	32	5	2	51	6	70	2	0
TOTALS	70-91	3.52	161	161	30	13	21	1455	1317	660	570	120	52	578	55	889	48	5

WIN STREAK: 5, June 15-19 & July 27-30

LOSING STREAK: 10, June 30-July 12





1	ın	C A	ΛВ	ICE	ıcb	ATT	INIC
1	м	n4	Αľ	4176	I S B	AII	11412

PLAYER	AVG	G	AB	R	Н	TB	2B	3B	HR	RBI	SH	SF	HP	BB	IBB	SO	SB	CS
Adcock	.268	118	366	39	98	174	13	0	21	64	0	1	0	48	4	61	0	2
Belinsky	.095	23	42	2	4	5	1	0	0	1	5	0	0	2	0	11	0	0
Brunet	.182	10	11	0	2	2	0	0	0	1	1	0	1	0	0	5	0	0
Chance	.079	46	89	3	7	7	0	0	0	0	8	0	0	3	0	53	0	0
Clinton	.248	91	306	30	76	121	18	0	9	38	3	3	1	31	0	40	3	0
Dees	.077	26	26	3	2	3	1	0	0	1	0	0	1	1	0	4	1	2
Duliba	.000	58	5	1	0	0	0	0	0	0	1	0	0	0	0	2	0	0
Foiles	.250	4	4	0	1	1	0	0	0	0	0	0	0	0	0	2	0	0
Fowler	.000	4	1	0	0	0	0	0	0	0	0	0	0	0	0	1	0	0
Foytack	.000	2	0	0	0	0	0	0	0	0	0	0	0	0	0	0	0	0
Fregosi	.277	147	505	86	140	234	22	9	18	72	6	4	4	72	2	87	8	3
Gatewood	.100	23	20	3	2	2	0	0	0	1	0	0	0	0	0	13	0	0
Green	.250	39	92	13	23	31	2	0	2	4	0	1	1	10	0	8	2	0
Hiatt	.375	9	16	2	6	6	0	0	0	2	0	0	0	2	0	3	0	0
Kelso	.000	10	6	1	0	0	0	0	0	0	0	0	0	1	0	5	0	0
Kirkpatrick	.242	75	219	20	53	78	13	3	2	22	0	4	2	23	6	30	2	2
Knoop	.216	162	486	42	105	136	8	1	7	38	7	3	5	46	6	109	3	2
Koppe	.257	54	113	10	29	35	4	1	0	6	2	0	0	14	1	16	0	0
Latman	.125	40	40	2	5	7	2	0	0	4	2	0	0	0	0	9	0	0
Lee, D.	.261	33	23	2	6	8	2	0	0	2	0	0	0	1	0	5	0	0
Lee, R.	.000	64	22	0	0	0	0	0	0	0	0	0	0	1	0	19	0	0
McBride	.214	29	28	0	6	6	0	0	0	2	2	0	1	6	0	7	0	0
Meyer	.000	6	5	0	0	0	0	0	0	0	2	0	0	0	0	3	0	0
Moran	.268	50	198	26	53	65	10	1	0	11	6	1	1	13	1	20	1	3
Navarro	.000	5	2	0	0	0	0	0	0	0	0	0	0	0	0	2	0	0
Newman	.180	39	61	5	11	14	0	0	1	3	5	0	0	4	0	23	0	0
Osinski	.056	47	18	1	1	1	0	0	0	0	2	0	0	1	0	5	0	0
Pearson	.223	107	265	34	59	72	5	1	2	16	4	0	1	35	2	22	6	4
Perry	.276	70	221	19	61	80	8	1	3	16	1	1	0	14	0	52	1	1
Piersall	.314	87	255	28	80	97	11	0	2	13	4	1	0	16	1	32	5	3
Power	.249	68	221	17	55	70	6	0	3	13	4	3	1	8	0	14	1	1
Reichardt	.162	11	37	0	6	6	0	0	0	0	0	0	0	1	1	12	1	0
Rodgers	.243	148	514	38	125	161	18	3	4	54	7	7	4	40	11	71	4	3
Satriano	.200	108	225	18	51	63	9	0	1	17	2	2	0	30	3	37	0	2
Schaal	.125	17	32	3	4	4	0	0	0	0	0	0	0	2	0	5	0	1
Simpson	.140	21	50	11	7	14	1	0	2	4	0	0	0	8	0	15	2	2
Smith	.301	118	359	46	108	167	14	6	11	51	1	3	2	8	1	39	7	5
Spring	.000	6	0	0	0	0	0	0	0	0	0	0	0	0	0	0	0	0
Sukla	.000	2	0	0	0	0	0	0	0	0	0	0	0	0	0	0	0	0
Thomas	.273	47	172	14	47	63	8	1	2	24	3	1	0	18	1	22	1	0
Torres	.231	100	277	25	64	110	10	0	12	28	0	2	1	13	0	56	1	3
TOTALS	.242	162	5362	544	1297	1843	186	27	102	508	78	37	26	472	40	920	49	39

196					

PITCHER	W-L	ERA	G	GS	CG	SHO	SV	IP	Н	R	ER	HR	НВ	ВВ	IB	SO	WP	BK
Belinsky	9-8	2.86	23	22	4	1	0	135.1	120	45	43	8	6	49	5	91	10	1
Brunet	2-2	3.61	10	7	0	0	0	42.1	38	17	17	2	0	25	1	36	1	0
Chance	20-9	1.65	46	35	15	11	4	278.1	194	56	51	7	2	86	9	207	9	0
Duliba	6-4	3.61	58	0	0	0	9	72.1	80	35	29	5	1	22	3	33	3	0
Fowler	0-2	10.29	4	0	0	0	1	7	8	8	8	2	1	5	2	5	0	0
Foytack	0-1	15.43	2	0	0	0	0	2.1	4	4	4	2	0	2	1	1	0	0
Gatewood	3-3	2.24	15	7	0	0	0	60.1	59	18	15	4	1	12	1	25	2	0
Kelso	2-0	2.28	10	1	1	1	0	23.2	19	6	6	3	1	9	0	21	1	0
Latman	6-10	3.85	40	18	2	1	2	138	128	72	59	15	7	52	6	81	1	0
Lee, D.	5-4	2.71	33	8	0	0	2	89.2	99	39	27	6	1	25	1	73	1	0
Lee, R.	6-5	1.51	64	5	0	0	19	137	87	31	23	6	1	58	8	111	3	0
McBride	4-13	5.26	29	21	0	0	1	116.1	104	77	68	14	16	75	0	66	3	0
Meyer	1-1	5.00	6	5	0	0	0	18	25	10	10	2	1	13	0	13	0	0
Navarro	0-0	1.93	5	0	0	0	1	9.1	5	2	2	0	2	5	0	8	0	0
Newman	13-10	2.75	32	28	7	2	0	190	177	68	58	9	7	39	8	83	2	0
Osinski	3-3	3.48	47	4	1	1	2	93	87	47	36	8	2	39	7	88	4	0
Smith	1-4	2.84	15	1	0	0	0	31.2	34	13	10	5	1	10	1	20	2	0
Spring	1-0	2.70	6	0	0	0	0	3.1	3	1	1	1	0	3	1	0	0	0
Sukla	0-1	6.75	2	0	0	0	0	2.2	2	2	2	1	0	1	0	3	0	0
TOTALS	82-80	2 91	162	162	30	28	41	1450.2	1273	551	469	100	50	530	54	965	42	

WIN STREAK: 11, June 16-26

LOSING STREAK: 5, May 27-June 1 & June 27-July 1



				ΔΤΤΙ	

PLAYER	AVG	G	AB	D	ш	ТВ	2B	3B	HR	RBI	SH	SF	НР	ВВ	IBB	so	SB	CS
Adcock	.241	122	349	30	84	140	14	0	14	47	0	0	1	37	3	74	2	2
		41		30			2		0					4	0	34	0	
Brunet	.054		56		120	5		0		1	6	0	0					1
Cardenal	.250	134	512	58	128	188	23	2	11	57	3	6	2	27	1	72	37	17
Chance	.093	36	75	3	7	8	1	0	0	5	5	0	0	5	0	56	0	0
Cimoli	.000	4	5	1	0	0	0	0	0	1	0	1	0	0	0	2	0	0
Clinton	.243	89	222	29	54	75	12	3	1	8	2	1	1	23	1	37	2	3
Coates	.000	17	1	0	0	0	0	0	0	0	0	0	0	0	0	0	0	0
Dees	.156	12	32	1	5	5	0	0	0	1	0	0	0	1	1	8	1	2
Egan	.263	18	38	3	10	12	0	1	0	1	0	0	0	3	0	12	0	0
Fregosi	.277	161	602	66	167	245	19	7	15	64	15	8	4	54	4	107	13	5
Gatewood	.214	46	14	1	3	4	1	0	0	0	0	0	0	2	0	5	0	1
Gotay	.247	40	77	6	19	26	4	0	1	3	1	0	0	4	2	9	0	0
Hernandez	.333	6	6	2	2	3	1	0	0	1	0	0	0	0	0	1	1	0
Kirkpatrick	.260	19	73	8	19	33	5	0	3	8	2	0	0	3	0	9	1	2
Knoop	.269	142	465	47	125	178	24	4	7	43	6	2	0	31	5	101	3	2
Koppe	.212	23	33	3	7	11	1	0	1	2	0	0	0	3	1	10	1	0
Latman	.000	18	2	0	0	0	0	0	0	0	0	0	0	0	0	1	0	0
Lee, D.	.333	10	3	0	1	2	1	0	0	0	0	0	0	0	0	1	0	0
Lee, R.	.143	69	21	1	3	6	0	0	1	3	4	0	1	0	0	7	0	0
Lopez	.203	52	69	10	14	19	2	0	1	2	7	1	0	2	0	23	1	0
McBride	.000	8	5	0	0	0	0	0	0	0	0	0	0	1	0	3	0	0
McGlothlin	.000	3	6	0	0	0	0	0	0	0	0	0	0	0	0	3	0	0
May	.200	30	30	2	6	9	3	0	0	1	2	0	1	4	0	15	0	0
Newman	.095	36	74	4	7	11	1	0	1	5	7	2	0	7	0	34	0	0
Pearson	.278	122	360	41	100	133	17	2	4	21	8	0	2	51	0	17	12	1
Piche	.000	14	1	0	0	0	0	0	0	0	0	0	0	0	0	0	0	0
Piersall	.268	53	112	10	30	45	5	2	2	12	3	0	1	5	1	15	2	2
Power	.259	124	197	11	51	63	7	1	1	20	6	0	1	5	1	13	2	2
Ranew	.209	41	91	12	19	26	4	0	1	10	2	2	0	7	0	22	0	0
Reichardt	.267	20	75	8	20	27	4	0	1	6	0	0	1	5	0	12	4	1
Rodgers	.209	132	411	33	86	109	14	3	1	32	4	8	3	35	9	61	4	5
Roof	.136	9	22	1	3	3	0	0	0	0	0	0	0	0	0	6	0	0
Sanford	.143	9	7	0	1	1	0	0	0	0	1	0	0	0	0	2	0	0
Satriano	.165	47	79	8	13	18	2	0	1	4	0	0	0	10	1	10	1	1
Schaal	.224	155	483	48	108	151	12	2	9	45	7	4	1	61	8	88	6	3
Shockley	.187	40	107	5	20	28	2	0	2	17	Ó	2	1	9	0	16	0	0
Simpson	.222	8	27	2	6	7	1	0	0	3	0	1	0	2	0	8	1	0
Smith, B.G.	.222	23	57	1	13	16	3	0	0	5	1	1	1	2	0	10	0	1
Smith, W.	.261	136	459	52	120	194	14	9	14	57	1	5	1	32	10	60	9	8
	.260	51	96	17	25	26	14	0	0	1	0	0	0	8	0	9	4	0
Spangler Sukla	.000	25	96	17	0	26 0	0	0	0	0	0	0	0	0	0	0	0	0
	.000	25 1	0	0	0	0	0	0	0	0	0	0	0	0	0	0	0	0
Wantz														-				_
TOTALS	.239	162	5354	527	1279	1827	200	36	92	486	93	44	22	443	48	973	107	59

1965 ANGELS PITCHING

PITCHER	W-L	ERA	G	GS	CG	SHO	SV	IP	н	R	ER	HR	НВ	ВВ	IB	so	WP	ВК
Brunet	9-11	2.56	41	26	8	3	2	197	149	64	56	9	3	69	8	141	3	3
Chance	15-10	3.15	36	33	10	4	0	225.2	197	86	79	12	9	101	10	164	6	3
Coates	2-0	3.54	17	0	0	0	3	28	23	13	11	1	0	16	2	15	1	0
Gatewood	4-5	3.42	46	3	0	0	0	92	91	41	35	5	1	37	3	37	9	0
Latman	1-1	2.84	18	0	0	0	0	31.2	30	12	10	3	0	16	3	18	2	0
Lee, D.	0-1	6.28	10	0	0	0	0	14.1	21	11	10	4	1	5	2	12	1	0
Lee, R.	9-7	1.92	69	0	0	0	23	131	95	35	28	11	1	42	8	89	1	1
Lopez	14-13	2.93	35	32	8	1	1	215.1	185	79	70	12	4	82	6	122	10	0
May	4-9	3.92	30	19	2	1	0	124	111	59	54	7	4	78	1	76	9	0
McBride	0-3	6.14	8	4	0	0	0	22	24	17	15	1	2	14	0	11	1	0
McGlothlin	0-3	3.50	3	3	1	0	0	18	18	9	7	1	0	7	1	9	0	0
Newman	14-16	2.93	36	36	10	2	0	260.2	225	94	85	15	1	64	10	109	6	1
Piche	0-3	6.86	14	1	0	0	0	19.2	20	15	15	5	0	12	2	14	1	0
Sanford	1-2	4.60	9	5	0	0	1	29.1	35	16	15	2	0	10	1	13	2	1
Sukla	2-3	4.50	25	0	0	0	3	32	32	16	16	3	1	10	2	15	0	0
Wantz	0-0	18.00	1	0	0	0	0	1	3	2	2	0	0	0	0	2	0	0
TOTALS	75-87	3.17	162	162	39	14	33	1441.2	1259	569	508	91	27	563	59	847	52	9

WIN STREAK: 5, May 3-7

LOSING STREAK: 5, June 23-27







1966 ANGELS BATTING

PLAYER	AVG	G	AB	R	н	ТВ	2B	3B	HR	RBI	SH	SF	HP	ВВ	IBB	so	SB	CS
Adcock	.273	83	231	33	63	133	10	3	18	48	0	3	0	31	6	48	2	2
Bailey	.000	5	3	0	0	0	0	0	0	0	0	0	0	1	0	1	0	0
Brunet	.103	41	68	5	7	11	1	0	1	3	1	0	0	2	0	34	0	0
Burdette	.125	54	8	0	1	1	0	0	0	1	0	0	0	0	0	3	0	0
Cardenal	.276	154	561	67	155	224	15	3	16	48	3	4	4	34	5	69	24	11
Chance	.026	41	76	1	2	2	0	0	0	0	8	0	1	3	0	54	0	0
Coates	.091	9	11	1	1	1	0	0	0	0	0	0	0	0	0	9	0	0
Egan, D.	.000	11	1	0	0	0	0	0	0	0	0	0	0	0	0	0	0	0
Egan, T.	.000	7	11	0	0	0	0	0	0	0	0	0	0	1	0	5	0	0
Fregosi	.252	162	611	78	154	239	32	7	13	67	10	6	2	67	1	89	17	8
Hernandez	.043	58	23	19	1	1	0	0	0	2	1	1	0	1	0	4	1	1
Johnstone	.264	61	254	35	67	96	12	4	3	17	2	0	1	11	1	36	3	3
Kelso	.000	5	1	0	0	0	0	0	0	0	0	0	0	0	0	0	0	0
Kirkpatrick	.192	117	312	31	60	102	7	4	9	44	6	3	5	51	8	67	7	4
Knoop	.232	161	590	54	137	228	18	11	17	72	9	7	1	43	8	144	1	5
Lee	.000	61	11	1	0	0	0	0	0	0	3	0	0	3	0	8	0	0
Lopez, M.	.190	55	58	10	11	13	2	0	0	2	3	0	0	3	0	27	0	1
Lopez, R.	.000	5	0	0	0	0	0	0	0	0	0	0	0	0	0	0	0	0
Malzone	.206	82	155	6	32	43	5	0	2	12	0	1	0	10	1	11	0	0
McGlothlin	.059	19	17	0	1	3	0	1	0	0	1	0	0	2	0	10	0	0
Montanez	.000	8	2	2	0	0	0	0	0	0	0	0	0	0	0	2	1	0
Morton	.220	15	50	4	11	12	1	0	0	4	2	0	0	2	0	6	1	1
Newman	.200	21	30	0	6	6	0	0	0	3	3	0	0	2	0	8	1	0
Pearson	.000	2	3	0	0	0	0	0	0	0	0	0	0	0	0	1	0	0
Piersall	.211	75	123	14	26	31	5	0	0	14	6	2	0	13	0	19	1	2
Reed	.000	19	6	0	0	0	0	0	0	0	0	0	0	0	0	4	0	0
Reichardt	.288	89	319	48	92	153	5	4	16	44	1	1	13	27	3	61	8	4
Rodgers	.236	133	454	45	107	154	20	3	7	48	0	6	2	29	8	57	3	4
Rojas	.071	47	14	0	1	2	1	0	0	0	1	0	0	1	0	5	0	0
Rubio	.000	7	8	0	0	0	0	0	0	0	1	0	0	0	0	5	0	0
Sanford	.136	50	22	1	3	5	2	0	0	1	1	1	0	2	0	12	0	0
Satriano	.239	103	226	16	54	65	5	3	0	24	2	0	0	27	2	32	3	3
Schaal	.244	138	386	59	94	141	15	7	6	24	0	2	5	68	0	56	6	4
Siebern	.247	125	336	29	83	114	14	1	5	41	0	5	0	63	7	61	0	1
Smith	.185	90	195	18	36	46	3	2	1	20	2	3	3	12	2	37	1	0
Spangler	.667	6	9	2	6	6	0	0	0	0	0	0	0	2	0	2	0	0
Sukla	.000	12	1	0	0	0	0	0	0	0	0	0	0	0	0	1	0	0
Vinson	.182	13	22	3	4	9	2	0	1	6	0	0	1	5	0	9	0	0
Warner	.211	45	123	22	26	53	4	1	7	16	0	1	0	9	0	55	0	0
Wright	.103	24	29	0	3	3	0	0	0	1	3	0	0	0	0	0	0	0
TOTALS	.232	162	5360	604	1244	1897	179	54	122	562	69	46	38	525	52	1062	80	54

1966 ANGELS PITCHING

1300 AN	ILLO I I	I CITIII	ıu															
PITCHER	W-L	ERA	G	GS	CG	SHO	SV	IP	Н	R	ER	HR	НВ	BB	IB	SO	WP	BK
Brunet	13-13	3.31	41	32	8	2	0	212	183	88	78	21	5	106	8	148	4	4
Burdette	7-2	3.39	54	0	0	0	5	79.2	80	32	30	4	1	12	2	27	2	2
Chance	12-17	3.08	41	37	11	2	1	259.2	206	113	89	18	7	114	9	180	8	0
Coates	1-1	3.98	9	4	1	1	0	31.2	32	16	14	3	0	10	0	16	1	0
Egan, D.	0-0	4.40	11	0	0	0	0	14.1	17	7	7	2	0	6	2	11	0	1
Kelso	1-1	2.38	5	0	0	0	0	11.1	11	3	3	1	1	6	1	11	0	0
Lee	5-4	2.74	61	0	0	0	12	101.2	90	39	31	8	1	31	2	46	2	1
Lopez, M.	7-14	3.93	37	32	6	2	1	199	188	95	87	20	9	68	2	132	12	0
Lopez, R.	0-1	5.14	4	1	0	0	0	7	4	5	4	1	0	4	0	2	1	1
McGlothlin	3-1	4.52	19	11	0	0	0	67.2	79	37	34	9	1	19	0	41	6	1
Newman	4-7	4.73	21	19	1	0	0	102.2	112	54	54	7	6	31	2	42	5	0
Reed	0-1	2.93	19	1	0	0	1	43	39	14	14	5	0	15	2	17	1	0
Rojas	7-4	2.88	47	2	0	0	10	84.1	83	28	27	9	1	15	2	37	1	0
Rubio	2-1	2.96	7	4	1	1	0	27.1	22	10	9	2	1	16	1	27	2	0
Sanford	13-7	3.83	50	6	0	0	5	108	108	51	46	11	4	27	6	54	3	1
Sukla	1-1	6.48	12	0	0	0	1	16.2	18	12	12	4	0	6	0	8	0	0
Wright	4-7	3.74	20	13	3	1	0	91.1	92	39	38	11	1	25	4	37	1	0
TOTALS	90.92	2 56	162	162	21	12	26	1/157 1	1264	6/12	E77	126	20	E11	//2	926	//0	11

WIN STREAK: 7, June 13-18

LOSING STREAK: 6, May 15-22



1007	A AL	CEL	CD	ATTIA	10
1967	AN	UEL	9 DI	A I I II	٧u

1967 ANG		AT HN	j															
PLAYER	AVG	G	AB	R	Н	ТВ	2B	3B	HR	RBI	SH	SF	HP	BB	IBB	SO	SB	CS
Brunet	.077	40	78	2	6	6	0	0	0	0	4	0	0	1	0	40	0	0
Burdette	.000	19	0	0	0	0	0	0	0	0	0	0	0	0	0	0	0	0
Cardenal	.236	108	381	40	90	131	13	5	6	27	6	1	2	15	0	63	10	5
Cimino	.417	46	12	1	5	5	0	0	0	0	0	0	0	0	0	4	0	0
Clark	.040	32	50	0	2	2	0	0	0	0	9	0	0	1	0	23	0	0
Coates	.333	25	3	0	1	2	1	0	0	0	0	0	0	0	0	1	0	0
Egan	.000	1	1	0	0	0	0	0	0	0	0	0	0	0	0	0	0	0
Fregosi	.290	151	590	75	171	233	23	6	9	56	7	0	5	49	2	77	9	6
Gabrielson	.083	11	12	2	1	1	0	0	0	2	0	0	0	2	0	4	0	0
Hall	.249	129	401	54	100	162	8	3	16	55	1	3	0	42	7	65	4	1
Hamilton	.158	26	38	1	6	6	0	0	0	1	2	0	0	0	0	16	0	0
Held	.220	58	141	15	31	46	3	0	4	17	5	0	2	18	0	41	0	2
Hibbs	.000	3	3	0	0	0	0	0	0	0	0	0	0	0	0	2	0	0
Johnstone	.209	79	230	18	48	63	7	1	2	10	2	0	0	5	0	37	3	2
Kelso	.105	69	19	0	2	2	0	0	0	0	2	0	0	0	0	13	0	0
Kirkpatrick	.000	3	8	0	0	0	0	0	0	0	0	0	0	0	0	2	0	0
Knoop	.245	159	511	51	125	180	18	5	9	38	6	2	1	44	13	136	2	2
Locke	.667	9	3	0	2	2	0	0	0	0	0	0	0	0	0	0	0	0
Lopez	.500	7	2	2	1	1	0	0	0	0	0	0	0	0	0	0	0	0
McFarlane	.227	12	22	0	5	5	0	0	0	3	0	1	0	1	0	7	0	0
McGlothlin	.140	32	57	5	8	9	1	0	0	4	7	0	0	3	0	26	0	0
Mincher	.273	147	487	81	133	237	23	3	25	76	2	1	4	69	9	69	0	3
Morton	.313	80	201	23	63	78	9	3	0	32	4	0	2	22	1	29	0	3
Newman	.000	3	1	0	0	0	0	0	0	0	0	0	0	0	0	0	0	0
Piersall	.000	5	3	0	0	0	0	0	0	0	1	0	0	0	0	2	0	0
Reichardt	.265	146	498	56	132	201	14	2	17	69	2	3	7	35	4	90	5	3
Repoz	.250	74	176	25	44	70	9	1	5	20	0	3	0	19	1	37	2	2
Rodgers	.219	139	429	29	94	131	13	3	6	41	6	4	2	34	5	55	1	4
Rodriguez	.238	29	130	14	31	39	3	1	1	8	1	0	0	2	0	21	1	0
Rojas	.059	72	17	0	1	1	0	0	0	1	3	0	0	1	0	10	0	0
Rubio	.333	3	3	1	1	1	0	0	0	0	0	0	0	1	0	0	0	0
Sanford	.200	12	15	0	3	5	0	1	0	1	2	0	0	1	0	9	0	0
Satriano	.224	90	201	13	45	64	7	0	4	21	1	0	0	28	3	25	1	0
Schaal	.188	99	272	31	51	80	9	1	6	20	7	4	1	38	3	39	2	2
Simmons	.222	14	9	1	2	3	1	0	0	1	1	0	0	0	0	3	0	0
Skowron	.220	62	123	8	27	34	2	1	1	10	0	0	4	4	1	18	0	0
Stubing	.000	5	5	0	0	0	0	0	0	0	0	0	0	0	0	4	0	0
Taylor	.308	23	52	5	16	22	3	0	1	3	0	0	0	4	0	8	0	0
Turner	.000	13	4	0	0	0	0	0	0	0	0	0	0	1	0	4	0	0
Wallace	.000	23	6	2	0	0	0	0	0	0	1	0	0	3	0	2	0	1
Weaver	.000	13	6	0	0	0	0	0	0	0	1	0	0	0	0	4	0	0
Werhas	.160	49	75	8	12	21	1	1	2	6	2	1	1	10	0	22	0	0
Willhite	.000	10	10	0	0	0	0	0	0	1	0	0	0	0	0	4	0	0
Wright	.273	23	22	4	6	8	2	0	0	1	3	0	0	0	0	9	0	0
TOTALS	.238	161	5307	567	1265	1851	170	37	114	524	88	23	31	453	49	1021	40	36

1967 ANGELS PITCHING

PITCHER	W-L	ERA	G	GS	CG	SHO	SV	IP	н	R	ER	HR	НВ	ВВ	IB	so	WP	ВК
Brunet	11-19	3.31	40	37	7	2	1	250	203	99	92	19	4	90	9	165	5	0
Burdette	1-0	4.91	19	0	0	0	1	18.1	16	10	10	4	1	0	0	8	0	0
Cimino	3-3	3.26	46	1	0	0	1	88.1	73	38	32	12	2	31	4	80	2	0
Clark	12-11	2.59	32	30	1	1	0	174	144	69	50	15	6	69	0	81	12	1
Coates	1-2	4.30	25	1	0	0	0	52.1	47	26	25	5	4	23	5	39	2	0
Hamilton	9-6	3.24	26	20	0	0	0	119.1	104	47	43	6	1	63	3	74	11	0
Kelso	5-3	2.97	69	1	0	0	11	112	85	41	37	6	4	63	10	91	5	2
Locke	3-0	2.33	9	1	0	0	2	19.1	14	6	5	1	1	3	0	7	0	0
Lopez	0-2	9.00	4	3	0	0	0	9	11	10	9	1	0	9	0	6	2	1
McGlothlin	12-8	2.96	32	29	9	6	0	197.1	163	74	65	13	4	56	2	137	13	0
Newman	1-0	1.42	3	1	0	0	0	6.1	8	5	1	1	1	2	0	0	0	0
Rojas	12-9	2.52	72	0	0	0	27	121.2	106	45	34	7	3	38	17	83	5	1
Rubio	0-2	3.60	3	3	0	0	0	15	18	7	6	2	4	9	0	4	0	0
Sanford	3-2	4.47	12	9	0	0	0	48.1	53	26	24	6	0	7	1	21	0	1
Simmons	2-1	2.60	14	4	1	1	0	34.2	44	11	10	1	2	9	3	13	0	0
Turner	1-2	4.15	13	1	0	0	0	17.1	16	9	8	4	1	4	0	6	0	0
Weaver	3-0	2.67	13	2	0	0	1	30.1	26	11	9	2	1	9	2	20	1	0
Willhite	0-2	4.35	10	7	0	0	0	39.1	39	20	19	8	0	16	0	22	1	1
Wright	5-5	3.26	20	11	1	0	0	77.1	76	33	28	5	1	24	2	35	2	0
TOTALS	84-77	3.19	161	161	19	14	39	1430.1	1246	587	507	118	40	525	58	892	61	7

WIN STREAK: 7, July 17-25

LOSING STREAK: 7, Aug. 14-20







			ATTΙ	

PLAYER	AVG	G	AB	R	Н	TB	2B	3B	HR	RBI	SH	SF	HP	BB	IBB	SO	SB	CS
Bennett	.077	16	13	0	1	1	0	0	0	0	2	0	0	0	0	9	0	0
Brunet	.081	39	74	3	6	6	0	0	0	2	4	0	1	2	0	38	0	1
Burgmeier	.000	71	2	7	0	0	0	0	0	0	0	0	0	1	0	0	1	0
Causey	.000	4	11	0	0	0	0	0	0	0	0	0	0	0	0	1	0	0
Cimino	.000	4	0	0	0	0	0	0	0	0	0	0	0	0	0	0	0	0
Clark	.107	21	28	2	3	3	0	0	0	0	3	0	0	0	0	14	0	0
Cottier	.194	33	67	2	13	19	4	1	0	1	0	0	0	2	0	15	0	0
Davalillo	.298	93	339	34	101	127	15	4	1	18	3	2	0	15	1	34	17	10
Egan	.116	16	43	2	5	9	1	0	1	4	0	0	0	2	0	15	0	0
Ellis	.045	42	44	3	2	2	0	0	0	0	7	0	2	0	0	21	0	0
Fregosi	.244	159	614	77	150	224	21	13	9	49	10	4	5	60	4	101	9	4
Hall	.214	46	126	15	27	33	3	0	1	8	0	0	0	16	3	19	1	0
Hamilton	.143	21	7	0	1	1	0	0	0	1	0	0	0	0	0	5	0	0
Harrelson	.100	10	10	0	1	1	0	0	0	0	0	0	0	0	0	8	0	0
Heffner	.000	7	0	0	0	0	0	0	0	0	0	0	0	1	0	0	0	0
Held	.111	33	45	4	5	6	1	0	0	0	1	0	2	5	0	15	0	0
Hinton	.195	116	267	28	52	89	10	3	7	23	2	3	0	24	3	61	3	1
Johnstone	.261	41	115	11	30	36	4	1	0	3	2	0	0	7	0	15	2	1
Kealey	.000	6	0	0	0	0	0	0	0	0	0	0	0	0	0	0	0	0
Kirkpatrick	.230	89	161	23	37	44	4	0	1	15	3	3	1	25	2	32	1	3
Knoop	.249	152	494	48	123	160	20	4	3	39	2	2	3	35	6	128	3	2
Llenas	.128	16	39	5	5	6	1	0	0	1	0	0	1	2	0	5	0	0
Locke	.000	29	3	0	0	0	0	0	0	0	0	0	0	0	0	0	0	0
McFarlane	.290	18	31	1	9	9	0	0	0	2	0	0	0	5	1	9	0	0
McGlothlin	.111	40	63	4	7	9	2	0	0	2	6	0	0	1	0	30	0	0
Messersmith	.100	29	20	1	2	3	1	0	0	1	4	0	0	0	0	10	0	0
Mincher	.236	120	399	35	94	147	12	1	13	48	6	6	4	43	6	65	0	2
Morton	.270	81	163	13	44	53	6	0	1	18	2	1	4	14	0	18	2	1
Murphy	.000	15	28	2	0	0	0	0	0	0	5	0	0	1	0	10	0	0
Pattin	.083	52	12	0	1	1	0	0	0	0	1	0	0	0	0	2	0	0
Reichardt	.255	151	534	62	136	225	20	3	21	73	3	4	18	42	2	118	8	7
Repoz	.240	133	375	30	90	139	8	1	13	54	2	8	3	38	3	83	8	7
Rodgers	.190	91	258	13	49	58	6	0	1	14	2	2	3	16	3	48	2	1
Rodriguez	.242	76	223	14	54	69	10	1	1	16	1	0	1	17	2	36	0	2
Rojas	.100	38	10	0	1	1	0	0	0	0	0	0	0	0	0	7	0	0
Satriano	.253	111	297	20	75	108	9	0	8	35	0	0	1	37	5	44	0	0
Schaal	.210	60	219	22	46	61	7	1	2	16	2	1	2	29	0	25	5	7
Sherry	.000	3	0	0	0	0	0	0	0	0	0	0	0	0	0	0	0	0
Spencer	.191	19	68	2	13	14	1	0	0	5	0	1	1	3	0	10	0	0
Tatum	.176	17	51	7	9	10	1	0	0	2	0	0	0	0	0	9	0	0
Trevino	.225	17	40	1	9	10	1	0	0	1	0	0	0	2	0	9	0	1
Weaver	.000	14	1	0	0	0	0	0	0	0	0	0	0	0	0	0	0	0
Wright	.216	51	37	7	8	10	2	0	0	2	2	0	0	2	0	11	0	0
TOTALS	.227	162	5331	498	1209	1694	170	33	83	453	75	37	52	447	41	1080	62	50

1968 ANGELS PITCHING

1300 ANU	ELSFI	LOUIN	ıu															
PITCHER	W-L	ERA	G	GS	CG	SHO	SV	IP	Н	R	ER	HR	НВ	BB	IB	SO	WP	BK
Bennett	0-5	3.54	16	7	1	0	1	48.1	46	22	19	6	4	17	0	36	0	0
Brunet	13-17	2.86	39	36	8	5	0	245.1	191	83	78	23	2	68	3	132	10	0
Burgmeier	1-4	4.33	56	2	0	0	6	72.2	65	41	35	5	0	24	3	33	1	0
Cimino	0-0	2.57	4	0	0	0	0	7	7	5	2	0	0	4	0	2	2	0
Clark	1-11	3.53	21	17	0	0	0	94.1	74	51	37	4	1	54	1	60	13	0
Ellis	9-10	3.95	42	24	3	0	2	164	150	80	72	22	6	56	4	93	1	0
Hamilton	3-1	3.32	21	2	1	0	2	38	34	15	14	0	0	15	1	18	5	0
Harrelson	1-6	5.08	10	5	1	0	0	33.2	28	23	19	4	1	26	0	22	4	0
Heffner	0-0	2.25	7	0	0	0	0	8	6	2	2	0	0	6	1	3	1	0
Kealey	0-1	2.70	6	0	0	0	0	10	10	3	3	0	0	5	2	4	0	0
Locke	2-3	6.44	29	0	0	0	2	36.1	51	29	26	3	1	13	3	21	2	1
McGlothlin	10-15	3.54	40	32	8	0	3	208.1	187	87	82	19	8	60	5	135	7	0
Messersmith	4-2	2.21	28	5	2	1	4	81.1	44	21	20	3	1	35	4	74	3	1
Murphy	5-6	2.17	15	15	3	0	0	99.1	67	30	24	5	5	28	0	56	2	0
Pattin	4-4	2.79	52	4	0	0	3	84	67	27	26	7	2	37	4	66	5	0
Rojas	4-3	4.25	38	0	0	0	6	55	55	29	26	11	0	15	4	33	5	0
Sherry	0-0	6.00	3	0	0	0	0	3	7	2	2	2	0	2	0	2	0	0
Weaver	0-1	2.38	14	0	0	0	0	22.2	22	7	6	4	0	10	2	8	0	0
Wright	10-6	3.94	41	13	2	1	3	125.2	123	58	55	13	2	44	6	71	7	0
TOTALS	67-95	3.43	162	162	29	11	32	1437	1234	615	548	131	33	519	43	869	68	2

WIN STREAK: 4, Apr. 28-May 1

LOSING STREAK: 6, Sept. 21-27

CLUB HISTORY

CLUB HISTORY YEAR BY YEAR STATISTICAL REVIEW



				ΔTT	

1303 AITU		ALLIN	u															
PLAYER	AVG	G	AB	R	Н	TB	2B	3B	HR	RBI	SH	SF	HP	BB	IBB	SO	SB	CS
Allen	.500	4	2	0	1	2	1	0	0	0	0	0	0	0	0	0	0	0
Alomar	.250	134	559	60	140	157	10	2	1	30	3	0	0	36	2	48	18	3
Amaro	.222	41	27	4	6	6	0	0	0	1	5	0	0	4	0	6	0	0
Azcue	.218	80	248	15	54	63	6	0	1	19	1	4	2	27	11	28	0	1
Borbon	.000	22	3	0	0	0	0	0	0	0	0	0	0	0	0	1	0	0
Bradley	.000	3	0	0	0	0	0	0	0	0	0	0	0	0	0	0	0	0
Brown	.160	13	25	3	4	5	1	0	0	0	0	0	0	6	0	1	0	0
Brunet	.037	23	27	1	1	2	1	0	0	0	2	0	0	3	0	13	0	0
Chance	.143	5	7	0	1	1	0	0	0	1	0	0	0	0	0	4	0	0
Clark	.500	6	2	0	1	1	0	0	0	0	0	0	0	0	0	0	0	0
Cottier	.000	2	2	0	0	0	0	0	0	0	0	0	0	0	0	0	0	0
Cowan	.304	28	56	10	17	30	1	0	4	10	0	0	1	3	1	9	0	0
Davalillo	.155	33	71	10	11	14	1	1	0	1	0	0	1	6	1	5	3	0
Egan	.142	46	120	7	17	33	1	0	5	16	0	3	1	17	2	41	0	1
Fisher	.000	52	13	0	0	0	0	0	0	0	2	0	0	0	0	8	0	0
Fregosi	.260	161	580	78	151	221	22	6	12	47	7	4	1	93	7	86	9	2
Geishert	.000	11	9	1	0	0	0	0	0	0	0	0	0	1	0	3	0	0
Hicks	.083	37	48	6	4	13	0	0	3	8	0	1	0	13	1	18	0	1
Johnson	.203	67	133	10	27	35	8	0	0	9	1	1	3	10	1	19	5	1
Johnstone	.270	148	540	64	146	206	20	5	10	59	8	6	5	38	5	75	3	9
Kealey	.000	15	9	0	0	0	0	0	0	0	0	0	0	0	0	6	0	0
Knoop	.197	27	71	5	14	18	1	0	1	6	0	1	0	13	1	16	1	3
Llenas	.170	34	47	4	8	10	2	0	0	0	0	0	0	2	0	10	0	0
May	.082	44	49	1	4	4	0	0	0	0	1	0	0	4	0	22	0	0
McGlothlin	.121	37	58	0	7	9	2	0	0	1	5	0	0	3	0	21	0	0
Messersmith	.156	42	77	5	12	14	2	0	0	5	6	0	0	8	0	28	0	0
Morton	.244	87	172	18	42	75	10	1	7	32	1	2	3	28	1	29	0	0
Murphy	.141	36	171	2	10	12	2	0	0	4	5	1	0	3	0	26	0	0
Ortega	.000	5	0	0	0	0	0	0	0	0	0	0	0	0	0	0	0	0
Perez	.231	13	13	3	3	3	0	0	0	0	0	0	0	2	0	1	0	0
Priddy	.000	15	2	0	0	0	0	0	0	0	1	0	0	1	0	2	0	0
Reichardt	.254	137	493	60	125	183	11	4	13	68	6	7	8	43	5	100	3	6
Repoz	.164	103	219	25	36	63	1	1	8	19	3	1	0	32	2	52	1	3
Rodgers	.196	18	46	4	9	10	1	0	0	2	0	0	1	5	1	8	0	0
Rodriguez	.232	159	561	47	130	172	17	2	7	49	4	7	2	32	11	88	5	3
Satriano	.259	41	108	5	28	33	2	0	1	16	2	2	1	18	1	15	0	2
Spencer	.254	113	386	39	98	148	14	3	10	31	8	0	2	26	6	53	1	0
Stuart	.157	22	51	3	8	13	2	0	1	4	0	0	0	3	0	21	0	0
Tatum, J.	.318	10	22	2	7	7	0	0	0	0	0	0	0	0	0	6	0	1
Tatum, K.	.286	45	21	3	6	13	1	0	2	2	2	0	1	0	0	8	0	0
Voss	.261	133	349	33	91	116	11	4	2	40	2	1	0	35	6	40	5	3
Washburn	.000	8	0	0	0	0	0	0	0	0	0	0	0	0	0	0	0	0
Wilhelm	.000	44	8	0	0	0	0	0	0	0	0	0	0	0	0	6	0	0
Wolf	.000	2	0	0	0	0	0	0	0	0	0	0	0	0	0	0	0	0
Wright	.182	40	11	0	2	2	0	0	0	0	0	0	0	1	0	6	0	0
TOTALS	.230	163	5416	528	1221	1694	151	29	88	480	75	41	32	516	65	929	54	39

1969 ANGELS PITCHING

PITCHER	W-L	ERA	G	GS	CG	SHO	SV	IP	н	R	ER	HR	НВ	ВВ	IB	so	WP	ВК
Allen	0-1	5.40	4	1	0	0	0	10	5	7	6	1	0	10	0	5	0	0
Borbon	2-3	6.15	22	0	0	0	0	41	55	31	28	5	4	11	2	20	2	0
Bradley	0-1	27.00	3	0	0	0	0	2	9	9	6	1	0	0	0	2	0	0
Brunet	6-7	3.84	23	19	2	2	0	100.2	98	51	43	15	1	39	4	56	4	1
Clark	0-0	5.59	6	1	0	0	0	9.2	12	6	6	2	0	7	1	6	0	0
Fisher	3-2	3.63	52	1	0	0	2	96.2	100	46	39	9	1	28	3	47	0	0
Geishert	1-1	4.65	11	3	0	0	1	31	32	18	16	4	1	7	3	18	0	0
Kealey	2-0	3.93	15	3	1	1	0	36.2	48	18	16	4	1	13	1	17	2	0
May	10-13	3.44	43	25	4	0	2	180.1	142	81	69	20	3	66	5	133	3	4
McGlothlin	8-16	3.18	37	35	4	1	0	201	188	86	71	19	5	58	1	96	5	1
Messersmith	16-11	2.52	40	33	10	2	2	250	169	81	70	17	5	100	7	211	16	1
Murphy	10-16	4.21	36	35	4	0	0	215.2	213	110	101	12	21	69	3	100	16	0
Ortega	0-0	10.13	5	0	0	0	0	8	13	13	9	3	0	7	1	4	0	0
Priddy	0-1	4.78	15	0	0	0	0	26.1	24	14	14	4	0	7	1	15	2	0
Tatum, K.	7-2	1.36	45	0	0	0	22	86.1	51	13	13	1	4	39	5	65	5	0
Washburn	0-2	7.94	8	2	0	0	0	11.1	21	11	10	0	1	5	0	4	1	0
Wilhelm	5-7	2.47	44	0	0	0	10	65.2	45	21	18	4	3	18	4	53	5	0
Wolf	0-0	11.57	2	0	0	0	0	2.1	3	3	3	1	0	3	0	2	0	0
Wright	1-8	4.10	37	5	0	0	0	63.2	66	33	29	4	1	30	5	31	3	0
TOTALS	71-91	3.54	163	163	25	9	39	1438.1	1294	652	566	126	51	517	46	885	64	7

WIN STREAK: 6, Aug. 23-29

LOSING STREAK: 10, May 16-25







1070	ANIOE	CD	TTIL	10
197U	ANGE	Γ9 R <i>t</i>	AI IIN	lla .

PLAYER	AVG	G	AB	R	Н	TB	2B	3B	HR	RBI	SH	SF	HP	BB	IBB	SO	SB	CS
Allen	.000	8	4	0	0	0	0	0	0	0	0	0	0	0	0	1	0	0
Alomar	.251	162	672	82	169	197	18	2	2	36	11	2	1	49	2	65	35	12
Azcue	.242	114	351	19	85	106	13	1	2	25	1	3	2	24	4	40	0	0
Bradley	.167	17	18	0	3	4	1	0	0	1	3	0	0	1	0	9	0	0
Brown	.000	5	4	0	0	0	0	0	0	0	0	0	0	0	0	0	0	0
Cowan	.276	68	134	20	37	63	9	1	5	25	0	0	1	11	2	29	0	1
Cox	.000	3	0	0	0	0	0	0	0	0	0	0	0	0	0	0	0	0
Doyle	.000	40	3	0	0	0	0	0	0	0	0	0	0	0	0	3	0	0
Egan	.238	79	210	14	50	68	6	0	4	20	1	2	1	14	1	67	0	0
Fisher	.091	67	11	1	1	1	0	0	0	0	3	0	0	0	0	3	0	0
Fregosi	.278	158	601	95	167	276	33	5	22	82	2	4	3	69	3	92	0	2
Garrett	.067	32	15	0	1	1	0	0	0	0	1	0	0	1	0	9	0	0
Gonzalez	.304	26	92	9	28	33	2	0	1	12	2	0	1	2	0	11	3	2
Griffin	.127	18	55	2	7	8	1	0	0	4	1	0	0	6	1	5	0	0
Hicks	.250	4	4	0	1	1	0	0	0	0	0	0	0	0	0	2	0	0
Johnson	.3289	156	614	85	202	282	26	6	14	86	0	3	7	35	9	68	17	2
Johnstone	.238	119	320	34	76	129	10	5	11	39	3	3	1	24	6	53	1	0
Kealey	.250	17	4	0	1	1	0	0	0	0	0	0	0	0	0	3	0	0
LaRoche	.250	38	8	0	2	3	1	0	0	0	0	0	0	1	0	0	0	0
May	.087	38	69	0	6	8	2	0	0	2	2	1	0	4	0	31	0	0
McMullen	.232	124	422	50	98	155	9	3	14	61	1	3	3	59	10	81	1	0
Messersmith	.157	38	70	4	11	17	3	0	1	2	5	0	0	0	0	28	0	0
Murphy	.184	39	76	7	14	18	1	0	1	7	8	1	0	5	0	32	0	0
Oyler	.083	24	24	2	2	2	0	0	0	1	2	0	0	3	0	6	0	0
Perez	.000	3	3	0	0	0	0	0	0	0	0	0	0	0	0	0	0	0
Queen	.250	37	16	1	4	4	0	0	0	1	0	0	0	0	0	2	0	0
Reichardt	.167	9	6	1	1	1	0	0	0	1	0	1	0	3	1	0	0	0
Repoz	.238	137	407	50	97	180	17	6	18	47	6	2	3	45	6	90	4	2
Reynolds	.250	59	120	11	30	38	3	1	1	6	0	0	1	6	0	10	1	1
Rivers	.320	17	25	6	8	10	2	0	0	3	1	0	1	3	0	5	1	0
Rodriguez	.270	17	63	6	17	23	2	2	0	7	0	0	1	3	0	6	0	1
Ruiz	.243	68	107	10	26	31	3	1	0	12	4	1	1	7	1	16	3	0
Shank	.000	1	0	0	0	0	0	0	0	0	0	0	0	0	0	0	0	0
Silverio	.000	15	15	1	0	0	0	0	0	0	0	0	0	2	1	4	0	1
Spencer	.274	146	511	61	140	204	20	4	12	68	6	5	0	28	6	61	0	2
Tatum, J.	.238	75	181	28	43	50	7	0	0	6	1	1	0	17	1	35	1	0
Tatum, K.	.182	62	11	2	2	5	0	0	1	3	0	0	0	0	0	5	0	0
Voss	.243	80	181	21	44	63	4	3	3	30	1	5	2	23	2	18	2	1
Wolf	.000	4	0	0	0	0	0	0	0	0	0	0	0	0	0	0	0	0
Wright	.171	47	105	9	18	28	4	0	2	10	4	0	0	2	0	32	0	0
TOTALS	.251	162	5532	631	1391	2010	197	40	114	597	69	37	29	447	56	922	69	27

1970 ANGELS PITCHING

PITCHER	W-L	ERA	G	GS	CG	SHO	SV	IP	н	R	ER	HR	НВ	ВВ	IB	SO	WP	ВК
Allen	1-1	2.63	8	2	0	0	0	24	23	7	7	0	1	11	2	13	2	0
Bradley	2-5	4.13	17	11	1	1	0	69.2	71	38	32	3	1	33	6	53	5	0
Cox	0-0	3.86	3	0	0	0	0	2.1	4	1	1	0	0	0	0	3	0	0
Doyle	3-1	5.14	40	0	0	0	5	42	43	25	24	7	1	21	3	34	2	2
Fisher	4-4	3.04	67	2	0	0	8	130.1	117	51	44	15	2	35	1	74	6	1
Garrett	5-6	2.65	32	7	0	0	0	74.2	48	23	22	6	1	44	9	53	2	3
Kealey	1-0	4.15	17	0	0	0	1	21.2	19	11	10	2	0	6	2	14	0	0
LaRoche	4-1	3.44	38	0	0	0	4	49.2	41	20	19	6	4	21	6	44	1	1
May	7-13	4.01	38	34	2	2	0	208.2	190	102	93	20	3	81	7	164	8	2
Messersmith	11-10	3.01	37	26	6	1	5	194.2	144	75	65	21	6	78	6	162	2	0
Murphy	16-13	4.24	39	38	5	2	0	227	223	114	107	32	7	81	10	99	8	1
Queen	3-6	4.20	34	3	0	0	9	60	58	28	28	5	5	28	6	44	0	0
Shank	0-0	0.00	1	0	0	0	0	3	2	0	0	0	0	2	0	1	0	0
Tatum, K.	7-4	2.94	62	0	0	0	17	88.2	68	35	29	12	5	26	5	50	6	0
Wolf	0-0	5.06	4	0	0	0	0	5.1	3	3	3	1	0	4	0	5	2	0
Wright	22-12	2.83	39	39	7	2	0	260.2	226	97	82	24	7	88	4	110	8	0
TOTALS	86-76	3.48	162	162	21	10	49	1462.1	1280	630	566	154	43	559	67	923	52	10

WIN STREAK: 5, Apr. 7-12 & Sept. 27-Oct. 1

LOSING STREAK: 9, Sept. 4-12



1971 ANGELS BATTING

PLAYER	AVG	G	AB	R	н	ТВ	2B	3B	HR	RBI	SH	SF	HP	ВВ	IBB	so	SB	CS
Allen	.294	54	17	2	5	8	0	0	1	1	0	0	0	0	0	5	0	0
Alomar	.260	162	689	77	179	221	24	3	4	42	7	2	0	41	4	60	39	10
Berry	.221	111	298	29	66	92	17	0	3	22	3	4	3	18	0	33	3	2
Christensen	.270	29	63	4	17	18	1	0	0	3	2	0	0	6	1	5	0	1
Clark	.267	11	15	1	4	4	0	0	0	0	1	0	0	0	0	4	0	0
Conigliaro	.222	74	266	23	59	89	18	0	4	15	1	1	1	23	1	52	3	3
Cowan	.276	74	174	12	48	68	8	0	4	20	1	0	0	7	1	41	1	1
Fisher	.063	57	16	0	1	1	0	0	0	0	1	0	0	2	0	7	0	0
Fregosi	.233	107	347	31	81	113	15	1	5	33	5	3	5	39	6	61	2	1
Gonzalez	.245	111	314	32	77	99	9	2	3	38	2	3	3	28	5	28	0	1
Hassler	.000	6	5	0	0	0	0	0	0	0	1	0	0	0	0	1	0	0
Johnson	.260	65	242	19	63	77	8	0	2	21	1	1	2	15	3	34	5	2
Kusnyer	.154	6	13	0	2	2	0	0	0	0	0	0	0	0	0	3	0	0
LaRoche	.091	56	11	0	1	1	0	0	0	0	1	0	0	1	0	3	0	0
Lasher	.000	2	0	0	0	0	0	0	0	0	0	0	0	0	0	0	0	0
Maloney	.200	13	5	0	1	1	0	0	0	0	0	0	0	0	0	1	0	0
May	.147	32	68	2	10	11	1	0	0	4	2	0	0	4	0	40	0	0
McMullen	.250	160	593	63	148	234	19	2	21	68	4	4	3	53	10	74	1	1
Meoli	.000	7	3	0	0	0	0	0	0	0	0	0	0	0	0	1	0	0
Messersmith	.172	39	93	8	16	24	2	0	2	5	6	0	0	5	0	30	0	0
Moses	.227	69	181	12	41	65	8	2	4	15	1	1	0	10	4	34	0	0
Murphy	.173	37	75	5	13	16	3	0	0	6	6	0	0	2	0	19	0	0
O'Brien	.199	90	251	25	50	75	8	1	5	21	4	0	1	15	4	33	0	2
Parker	.229	20	70	4	16	21	0	1	1	6	0	0	0	2	0	20	1	1
Queen	.000	45	8	0	0	0	0	0	0	1	1	1	0	1	0	0	0	0
Repoz	.199	113	297	39	59	111	11	1	13	42	0	2	1	60	6	69	3	5
Reynolds, A.	.000	15	2	0	0	0	0	0	0	0	0	0	0	0	0	1	0	0
Reynolds, T.	.186	45	86	4	16	25	3	0	2	8	2	0	3	9	1	6	0	1
Rivers	.265	78	268	31	71	90	12	2	1	12	8	0	1	19	1	38	13	1
Ruiz	.263	31	19	4	5	5	0	0	0	0	3	0	0	2	0	7	1	0
Silverio	.333	3	3	0	1	1	0	0	0	0	0	0	0	0	0	0	0	0
Spencer	.237	148	510	50	121	200	21	2	18	59	6	5	3	48	7	63	0	1
Stephenson	.219	98	279	24	61	87	17	0	3	25	2	2	3	22	6	21	0	0
Torborg	.203	55	123	6	25	30	5	0	0	5	3	1	0	3	1	6	0	0
Wright	.154	40	91	4	14	19	3	1	0	5	9	1	0	6	0	27	0	1
Wynne	.000	3	0	0	0	0	0	0	0	0	0	0	0	0	0	0	0	0
TOTALS	.231	162	5495	511	1271	1808	213	18	96	477	83	31	29	441	61	827	72	34

1971 ANGELS PITCHING

PITCHER	W-L	ERA	G	GS	CG	SHO	SV	IP	Н	R	ER	HR	НВ	ВВ	IB	SO	WP	BK
Allen	4-6	2.49	54	1	0	0	15	94	75	29	26	4	0	40	8	72	5	2
Clark	2-1	2.86	11	7	1	1	1	44	36	15	14	6	2	28	2	28	4	0
Fisher	10-8	2.72	57	3	0	0	3	119	92	46	36	11	2	50	5	82	4	0
Hassler	0-3	3.86	6	4	0	0	0	18.2	25	10	8	0	1	15	2	13	2	0
LaRoche	5-1	2.50	56	0	0	0	9	72	55	21	20	3	1	27	10	63	2	0
Lasher	0-0	27.00	2	0	0	0	0	1.1	4	4	4	0	0	2	0	0	0	0
Maloney	0-3	5.04	13	4	0	0	0	30.1	35	18	17	3	1	24	2	13	3	0
May	11-12	3.02	32	31	7	2	0	208.1	160	74	70	12	2	87	6	156	0	0
Messersmith	20-13	2.99	38	38	14	4	0	276.2	224	112	92	16	7	121	6	179	9	0
Murphy	6-17	3.77	37	36	7	0	0	243.1	228	108	102	24	9	82	9	89	17	1
Queen	2-2	1.78	44	0	0	0	4	65.2	49	17	13	3	8	29	6	53	6	1
Reynolds, A.	0-3	4.61	15	1	0	0	0	27.1	32	15	14	2	0	18	5	15	1	0
Wright	16-17	2.99	37	37	10	2	0	276.2	225	105	92	17	3	82	10	135	7	0
Wynne	0-0	4.91	3	0	0	0	0	3.2	6	2	2	0	0	2	0	6	0	0
TOTALS	76-86	3.10	162	162	39	11	32	1481	1246	576	510	101	36	607	71	904	60	4

WIN STREAK: 7, Apr. 12-18

LOSING STREAK: 4, three times





4	^-			10		ь.			_
1	u	"	Λŀ	MT.	: 1	ĸı	۱TT	INI	12

PLAYER	AVG	G	AB	R	Н	TB	2B	3B	HR	RBI	SH	SF	HP	BB	IBB	SO	SB	CS
Allen	.118	42	17	0	2	2	0	0	0	0	3	0	0	0	0	8	0	0
Alomar	.239	155	610	65	146	175	20	3	1	25	6	3	0	47	5	55	20	12
Azcue	.000	3	2	0	0	0	0	0	0	0	0	0	0	0	0	1	0	0
Barber	.143	34	7	0	1	1	0	0	0	0	2	0	0	3	0	4	0	0
Berry	.289	119	409	41	118	154	15	3	5	39	12	1	2	35	2	47	5	3
Cardenas	.223	150	551	25	123	156	11	2	6	42	13	1	2	35	4	73	1	2
Clark	.097	27	31	0	3	3	0	0	0	0	1	0	0	1	0	14	0	0
Coletta	.300	14	30	5	9	13	1	0	1	7	0	0	0	1	0	4	0	0
Cowan	.000	3	3	0	0	0	0	0	0	0	0	0	0	0	0	2	0	0
Doyle	.000	2	0	0	0	0	0	0	0	0	0	0	0	0	0	0	0	0
Dukes	.000	7	0	0	0	0	0	0	0	0	0	0	0	0	0	0	0	0
Fisher	.118	43	17	1	2	2	0	0	0	1	0	0	0	0	0	8	0	0
Foster	.000	8	0	0	0	0	0	0	0	0	0	0	0	0	0	0	0	0
Hiatt	.289	22	45	4	13	18	0	1	1	5	0	0	0	5	0	11	0	0
Howard	.263	11	38	4	10	11	1	0	0	2	0	0	1	1	0	3	0	0
Kosco	.213	49	142	15	34	60	4	2	6	13	1	2	1	5	1	23	1	0
Kusnyer	.207	64	179	13	37	47	2	1	2	13	1	0	1	16	3	33	0	0
Lange	.000	2	3	0	0	0	0	0	0	0	0	0	0	0	0	0	0	0
Llenas	.266	44	64	3	17	20	3	0	0	7	0	2	0	3	0	8	0	0
May	.113	35	62	3	7	8	1	0	0	1	2	0	0	3	0	29	0	0
McMullen	.269	137	472	36	127	174	18	1	9	34	1	2	0	48	2	59	1	2
Messersmith	.189	26	53	2	10	13	3	0	0	0	2	0	0	3	0	13	1	0
Motton	.154	42	39	6	6	7	1	0	0	1	0	0	0	5	0	12	0	0
Murphy	.000	6	1	0	0	0	0	0	0	0	0	0	0	0	0	1	0	0
O'Brien	.179	36	39	10	7	12	2	0	1	1	0	0	0	6	0	10	0	0
Oliver	.269	134	509	47	137	222	20	4	19	70	0	5	3	27	8	97	4	3
Parker	.213	36	80	11	17	25	2	0	2	8	0	2	0	9	0	17	0	2
Pinson	.275	136	484	56	133	182	24	2	7	49	4	4	5	30	12	54	17	6
Queen	.000	17	2	0	0	0	0	0	0	0	0	0	0	1	0	1	0	0
Repoz	.333	3	3	0	1	1	0	0	0	0	0	0	0	0	0	2	0	0
Rivers	.214	58	159	18	34	44	6	2	0	7	8	0	1	8	1	26	4	3
Rose	.200	16	10	1	2	5	0	0	1	1	1	0	0	1	0	3	0	0
Ryan	.135	39	96	4	13	20	5	1	0	3	1	0	0	2	0	48	1	0
Sells	.000	10	0	0	0	0	0	0	0	0	0	0	0	0	0	0	0	0
Silverio	.167	13	12	1	2	2	0	0	0	0	0	0	0	0	0	5	0	0
Spencer	.222	82	212	13	47	55	5	0	1	14	0	1	0	12	1	25	0	1
Stanton	.251	127	402	44	101	158	15	3	12	39	2	2	4	22	4	100	2	3
Stephenson	.274	66	146	14	40	51	3	1	2	17	0	0	4	11	5	8	0	0
Torborg	.209	59	153	5	32	35	3	0	0	8	0	0	1	14	4	21	0	0
Wright	.217	35	83	7	18	30	6	0	2	13	6	0	0	4	0	25	0	0
TOTALS	.242	155	5165	454	1249	1706	171	26	78	420	66	25	25	358	52	850	57	37

1972 ANGELS PITCHING

PITCHER	W-L	ERA	G	GS	CG	SHO	SV	IP	н	R	ER	HR	НВ	ВВ	IB	so	WP	ВК
Allen	3-7	3.48	42	6	0	0	5	85.1	76	38	33	7	3	55	5	53	8	0
Barber	4-4	2.02	34	3	0	0	2	58	37	16	13	4	1	30	11	34	1	0
Clark	4-9	4.50	26	15	2	0	1	109.2	105	59	55	10	2	55	2	61	7	0
Doyle	0-0	0.00	2	0	0	0	0	2.1	2	0	0	0	0	3	0	4	0	1
Dukes	0-1	1.64	7	0	0	0	1	11	11	3	2	1	1	0	0	8	1	0
Fisher	4-5	3.76	43	1	0	0	4	81.1	73	35	34	6	0	31	3	32	0	0
Foster	0-1	4.97	8	0	0	0	0	12.2	12	8	7	3	2	6	0	11	1	0
Lange	0-0	3.65	2	1	0	0	0	7.2	7	4	4	0	0	2	0	8	1	0
May	12-11	2.94	35	30	10	3	1	205.1	162	79	67	15	0	82	6	169	3	0
Messersmith	8-11	2.81	25	21	10	3	2	169.2	125	56	53	5	2	68	8	142	2	1
Murphy	0-0	5.40	6	0	0	1	0	10	13	6	6	0	0	8	1	2	1	0
Queen	0-0	4.35	17	0	0	0	0	31	31	17	15	2	3	19	1	19	1	0
Rose	1-4	4.22	16	4	0	0	0	42.2	49	25	20	9	0	19	5	39	0	1
Ryan	19-16	2.28	39	39	20	9★	0	284	166	80	72	14	10	157★	4	329★	18★	0
Sells	2-0	2.81	10	0	0	0	0	16	11	6	5	0	0	5	1	2	1	0
Wright	18-11	2.98	35	35	15	2	0	251	229	101	83	14	4	80	6	87	4	0
TOTALS	75-80	3.06	155	155	57	18	16	1377.2	1109	533	469	90	28	620	53	1000	49	3

WIN STREAK: 6, Sept. 24-30

LOSING STREAK: 6, July 16-21



1973 ANGELS BATTING

PLAYER	AVG	G	AB	R	н	TB	2B	3B	HR	RBI	SH	SF	HP	BB	IBB	SO	SB	CS
Alomar	.238	136	470	45	112	121	7	1	0	28	12	3	0	34	1	44	25	10
Berry	.284	136	415	48	118	142	11	2	3	36	8	2	1	26	0	50	1	6
Brooks	.143	4	7	0	1	1	0	0	0	0	0	0	0	0	0	3	0	0
Chalk	.232	24	69	14	16	18	2	0	0	6	0	0	1	9	0	13	0	0
DaVanon	.245	41	49	6	12	15	3	0	0	2	0	0	0	3	0	9	1	2
Epstein	.215	91	312	30	67	103	8	2	8	32	0	2	5	34	2	54	0	0
Gallagher	.273	110	311	16	85	93	6	1	0	26	1	4	1	35	3	31	1	3
Grabarkewitz	.163	61	129	27	21	38	6	1	3	9	1	0	1	28	0	27	2	2
Howard	.095	8	21	2	2	2	0	0	0	1	0	1	0	1	0	6	0	0
Kusnyer	.125	41	64	5	8	10	2	0	0	3	0	1	0	2	0	12	0	1
Llenas	.269	78	130	16	35	39	1	0	1	25	2	4	1	10	0	16	0	0
McCraw	.265	99	264	25	70	86	7	0	3	24	0	1	2	30	1	42	3	2
Meoli	.223	120	305	36	68	88	12	1	2	23	3	5	0	31	1	38	2	4
Oliver	.265	151	544	51	144	224	24	1	18	89	0	4	5	33	7	100	1	1
Parker	.225	38	102	14	23	27	2	1	0	7	3	1	1	8	1	23	0	1
Pinson	.260	124	466	56	121	171	14	6	8	57	8	7	0	20	3	55	5	5
Rivers	.349	30	129	26	45	59	6	4	0	16	3	0	1	8	0	11	8	3
Robinson	.266	147	534	85	142	261	29	0	30	97	1	3	10	82	12	93	1	1
Sands	.273	17	33	5	9	16	2	1	1	5	0	0	0	5	1	10	0	0
Scheinblum	.328	77	229	28	75	98	10	2	3	21	2	1	1	35	6	27	0	0
Spencer	.241	29	87	10	21	35	4	2	2	11	1	1	1	9	1	9	0	0
Stanton	.235	119	306	41	72	109	9	2	8	34	2	2	2	27	2	88	3	3
Stelmaszek	.154	22	26	2	4	5	1	0	0	3	1	0	0	6	0	7	0	0
Stephenson	.246	60	122	9	30	38	5	0	1	9	2	0	1	7	1	7	0	0
Torborg	.220	102	255	20	56	66	7	0	1	18	7	1	0	21	0	32	0	2
Valentine	.302	32	126	12	38	50	5	2	1	13	3	2	0	5	0	9	6	1
TOTALS	252	162	EENE	620	120E	1015	102	20	02	EOE	60	45	2/	ENO	12	916	E0	47

1973 ANGELS DESIGNATED HITTERS

PLAYER	AVG	G	AB	R	н	TB	2B	3B	HR	RBI	SH	SF	HP	BB	IBB	so	SB	CS
Grabarkewitz	.091	5	22	2	2	5	0	0	1	1	1	0	0	2	0	5	0	1
Llenas	.125	3	8	2	1	1	0	0	0	0	0	0	0	2	0	2	0	0
McCraw	.297	9	37	2	11	17	0	0	2	4	0	0	0	2	0	4	0	0
Oliver	.200	11	40	3	8	13	0	1	1	8	0	0	2	2	1	5	0	0
Parker	.000	2	2	0	0	0	0	0	0	0	0	0	0	0	0	2	0	0
Robinson	.260	127	466	75	121	224	25	0	26	84	1	3	9	76	10	82	1	1
Scheinblum	.417	7	24	4	10	14	1	0	1	2	0	0	0	5	1	3	0	0
Spencer	.000	1	3	0	0	0	0	0	0	0	0	0	0	1	0	1	0	0
TOTALS	254	162	602	00	152	27/	26	- 1	21	00	2	2	11	۵n	12	104	- 1	- 2

1973 ANGELS PITCHING

PITCHER	W-L	ERA	G	GS	CG	SHO	SV	IP	н	R	ER	HR	НВ	ВВ	IB	so	WP	BK
Allen	0-0	10.38	5	0	0	0	1	8.2	15	10	10	0	0	5	0	4	2	0
Barber	3-2	3.53	50	1	0	0	4	89.1	90	40	35	5	3	32	3	58	4	0
Hand	4-3	3.62	16	6	0	0	0	54.2	58	29	22	5	1	21	0	19	2	0
Hassler	0-4	3.69	7	4	1	0	0	31.2	33	23	13	0	3	19	0	19	2	1
Lange	2-1	4.44	17	4	1	0	0	52.2	61	30	26	9	1	21	2	27	1	0
May	7-17	4.38	34	28	10	4	0	185	177	101	90	20	3	80	9	134	6	3
Monteagudo	2-1	4.20	15	0	0	0	3	30	23	18	14	2	4	16	3	8	2	0
Perranoski	0-2	4.09	8	0	0	0	0	11	11	5	5	0	1	7	0	5	1	0
Ryan	21-16	2.87	41	39	26	4	1	326	238	113	104	18	7	162★	2	383★	15	0
Sells	7-2	3.71	51	0	0	0	10	68	72	30	28	2	5	35	6	25	8	1
Singer	20-14	3.22	40	40	19	2	0	315.2	280	124	113	15	9	130	5	241	7	1
Tanana	2-2	3.08	4	4	2	1	0	26.1	20	11	9	2	0	8	0	22	2	0
Wilshusen	0-0	81.00	1	0	0	0	0	.1	0	3	3	0	1	2	0	0	0	0
Wright	11-19	3.68	37	36	13	1	0	257	273	120	105	26	3	76	0	65	4	0
TOTALS	79-83	3.57	162	162	72	13	19	1456.1	1351	657	577	104	41	614	30	1010	56	6

WIN STREAK: 5, May 12-16

LOSING STREAK: 5, May 6-11 & June 21-27



		ATTI	

PLAYER	AVG	G	AB	R	Н	TB	2B	3B	HR	RBI	SH	SF	HP	BB	IBB	SO	SB	CS
Alomar	.222	46	54	12	12	14	0	1	0	1	1	0	0	2	0	8	2	0
Balaz	.238	14	42	4	10	13	0	0	1	5	1	0	1	2	0	10	0	0
Bochte	.270	57	196	24	53	74	4	1	5	26	4	2	1	18	0	23	6	3
Chalk	.252	133	465	44	117	147	9	3	5	31	9	4	7	30	1	57	10	10
Doherty	.256	74	223	20	57	82	14	1	3	15	4	1	0	8	1	13	2	1
Doyle	.260	147	511	47	133	159	19	2	1	34	9	2	1	25	2	49	6	7
Egan	.117	43	94	4	11	11	0	0	0	4	6	0	1	8	0	40	1	0
Epstein	.161	18	62	10	10	24	2	0	4	6	0	0	1	10	0	13	0	0
Heise	.267	29	75	7	20	27	7	0	0	6	3	0	0	5	0	10	0	1
Howard	.231	22	39	5	9	11	0	1	0	5	1	0	0	2	0	1	1	0
Lahoud	.271	127	325	46	88	149	16	3	13	44	1	1	3	47	3	57	4	5
Llenas	.261	72	138	16	36	48	6	0	2	17	1	7	0	11	1	19	0	0
McCraw	.286	56	119	21	34	51	8	0	3	17	0	1	0	12	2	13	2	1
Meoli	.244	36	90	9	22	24	2	0	0	3	2	0	0	8	0	10	2	4
Nettles	.274	56	175	27	48	52	4	0	0	8	2	0	0	16	0	38	20	11
Oliver	.248	110	359	22	89	124	9	1	8	55	0	6	1	16	2	51	2	1
Ramirez	.163	31	86	4	14	14	0	0	0	7	4	1	0	6	0	23	2	1
Rivers	.285	118	466	69	133	183	19	11	3	31	11	1	1	39	0	47	30	13
Robinson	.251	129	427	75	107	197	26	2	20	63	1	5	10	75	14	85	5	1
Rodriguez	.253	140	395	48	100	141	20	0	7	36	8	4	9	69	6	56	4	5
Sands	.193	43	83	6	16	30	2	0	4	13	0	1	1	23	2	17	0	0
Schaal	.248	53	165	10	41	52	5	0	2	20	0	0	0	18	1	27	2	2
Scheinblum	.154	10	26	1	4	4	0	0	0	2	0	0	0	1	0	2	0	0
Stanton	.267	118	415	48	111	169	21	2	11	62	6	5	5	33	3	107	10	8
Valentine	.261	117	371	39	97	122	10	3	3	39	8	7	3	25	0	25	8	5
TOTALS	.254	163	5401	618	1372	1922	203	31	95	550	82	48	45	509	38	801	119	79

1974 ANGELS DESIGNATED HITTERS

PLAYER	AVG	G	AB	R	Н	TB	2B	3B	HR	RBI	SH	SF	HP	BB	IBB	SO	SB	CS
Alomar	.000	1	1	0	0	0	0	0	0	0	0	0	0	0	0	1	0	0
Doherty	.000	2	3	0	0	0	0	0	0	0	0	0	0	0	0	1	0	0
Howard	.000	3	3	1	0	0	0	0	0	0	0	0	0	0	0	0	0	0
Lahoud	.214	10	28	1	6	8	2	0	0	0	0	0	0	6	0	7	2	1
Llenas	.160	10	25	2	4	5	1	0	0	2	0	2	0	4	0	3	0	0
McCraw	.200	2	5	1	1	1	0	0	0	0	0	0	0	0	0	0	0	0
Oliver	.667	1	3	0	2	2	0	0	0	2	0	0	1	0	0	0	0	0
Robinson	.252	119	424	75	107	197	26	2	20	63	1	5	10	73	10	84	5	1
Rodriguez	1.000	1	1	0	1	2	1	0	0	1	0	0	0	0	0	0	0	0
Sands	.185	21	65	4	12	22	1	0	3	9	0	1	0	15	1	14	0	0
Scheinblum	.000	1	1	0	0	0	0	0	0	0	0	0	0	0	0	0	0	0
Valentine	.308	4	13	1	4	5	1	0	0	1	0	0	0	3	0	0	1	0
TOTALS	240	162	E72	95	127	2/12	22	2	22	70	1		11	101	11	110	•	

1974 ANGELS PITCHING

PITCHER	W-L	ERA	G	GS	CG	SHO	SV	IP	Н	R	ER	HR	НВ	BB	IB	SO	WP	BK
Cumberland	0-1	3.74	17	0	0	0	0	21.2	24	9	9	2	0	10	2	12	0	0
Dobson	2-3	5.70	5	5	2	0	0	30	39	19	19	3	0	13	1	16	3	0
Figueroa	2-8	3.67	25	12	5	1	0	105.1	119	46	43	3	4	36	2	49	0	1
Gilbreth	0-0	13.50	3	0	0	0	0	1.1	2	2	2	0	0	1	0	0	0	0
Hassler	7-11	2.61	23	22	10	2	1	162	132	64	47	10	9	79	2	76	7	1
Kirkwood	0-0	8.59	3	0	0	0	0	7.1	12	8	7	0	0	6	0	4	1	0
Lange	3-8	3.80	21	18	1	0	0	113.2	111	63	48	10	4	47	0	57	3	1
Lockwood	2-5	4.32	37	2	0	0	1	81.1	81	42	39	8	5	32	4	39	3	1
May	0-1	7.00	18	3	0	0	2	27	29	24	21	2	1	10	0	12	4	0
Pena	0-0	0.00	4	0	0	0	3	8	6	0	0	0	0	1	0	5	0	0
Pina	1-2	2.31	11	0	0	0	0	11.2	9	3	3	1	0	3	2	6	2	0
Quintana	2-1	4.26	18	0	0	0	0	12.2	17	6	6	0	0	14	1	11	0	0
Raziano	1-2	6.48	13	0	0	0	1	16.2	15	14	12	1	0	8	1	9	0	0
Ryan	22-16	2.89	42	41	26	3	0	332.2★	221	127	107	18	9	202★	3	367★	9	0
Sanders	0-0	2.79	9	0	0	0	1	9.2	10	5	3	0	0	3	0	4	1	0
Sells	2-3	3.69	20	0	0	0	2	39	48	19	16	3	3	16	0	14	3	0
Selma	2-2	5.09	18	0	0	0	1	23	22	13	13	2	1	17	2	15	4	0
Singer	7-4	2.98	14	14	8	0	0	108.2	102	48	36	3	1	43	0	77	4	1
Stoneman	1-8	6.14	13	11	0	0	0	58.2	78	41	40	8	2	31	0	33	2	0
Tanana	14-19	3.12	39	35	12	4	0	268.2	262	104	93	27	8	77	4	180	4	2
TOTALS	68-94	3.52	163	163	64	13	12	1439	1339	657	564	101	47	649	24	986	50	7

WIN STREAK: 6, Apr. 29-May 5

LOSING STREAK: 11, June 30-July 10

YEAR BY YEAR STATISTICAL REVIEW



1975 ANGELS BATTING

PLAYER	AVG	G	AB	R	Н	TB	2B	3B	HR	RBI	SH	SF	HP	BB	IBB	SO	SB	CS
Allietta	.178	21	45	4	8	12	1	0	1	2	1	0	0	1	1	6	0	0
Balaz	.242	45	120	10	29	42	8	1	1	10	1	1	0	5	0	25	0	0
Bochte	.285	107	375	41	107	141	19	3	3	48	3	3	2	45	5	43	3	4
Briggs	.226	13	31	3	7	11	1	0	1	3	1	0	0	2	0	6	0	2
Chalk	.273	149	513	59	140	177	24	2	3	56	11	9	2	66	4	49	6	9
Collins	.266	93	319	41	85	115	13	4	3	29	3	3	1	36	1	55	24	10
Dade	.200	11	30	5	6	10	4	0	0	1	0	0	0	6	0	7	0	0
Doherty	.202	30	94	7	19	25	3	0	1	12	2	1	0	8	1	12	1	1
Doyle	.067	8	15	0	1	1	0	0	0	0	0	0	0	1	0	1	0	0
Egan	.229	28	70	7	16	21	3	1	0	3	4	0	0	5	0	14	0	0
Etchebarren	.280	31	100	10	28	39	0	1	3	17	1	1	0	14	0	19	1	0
Garrett	.262	37	107	17	28	51	5	0	6	18	1	1	0	14	0	28	3	0
Goodwin	.100	4	10	0	1	1	0	0	0	0	0	0	0	0	0	5	0	0
Hampton	.152	31	66	8	10	13	3	0	0	4	3	0	1	7	0	19	0	0
Harper	.239	89	285	40	68	89	10	1	3	31	4	3	2	38	5	51	19	8
Jackson	.231	13	39	2	9	11	2	0	0	2	2	0	0	2	0	10	1	1
Lahoud	.214	76	192	21	41	69	6	2	6	33	2	1	1	48	2	33	2	1
Llenas	.186	56	113	6	21	25	4	0	0	11	4	1	0	10	0	11	0	1
Meoli	.214	70	126	12	27	31	2	1	0	6	2	0	0	15	0	20	3	0
Miley	.174	70	224	17	39	58	3	2	4	26	7	2	1	16	1	54	0	1
Nettles	.231	112	294	50	68	79	11	0	0	23	3	1	1	26	2	57	22	15
Ramirez	.240	44	100	10	24	30	4	1	0	4	2	0	0	11	0	22	9	6
Remy	.258	147	569	82	147	177	17	5	1	46	12	3	0	45	1	55	34	21
Rivers	.284	155	616	70	175	221	17	13	1	53	7	4	2	43	5	42	70	14
Rodriguez	.235	90	226	20	53	68	6	0	3	27	9	3	6	49	0	37	2	2
Smith	.203	59	143	10	29	36	5	1	0	14	3	1	0	12	0	27	1	3
Stanton	.261	137	440	67	115	183	20	3	14	82	8	4	6	52	4	85	18	6
Sudakis	.121	30	58	4	7	12	2	0	1	6	0	2	1	12	3	15	1	1
Valentine	.281	26	57	5	16	18	2	0	0	5	1	3	1	4	0	3	0	2
TOTALC	246	464		620	4004	4766	405							E03	25	044	220	400

1975 ANGELS DESIGNATED HITTERS

PLAYER	AVG	G	AB	R	Н	TB	2B	3B	HR	RBI	SH	SF	HP	BB	IBB	SO	SB	CS
Balaz	.188	11	32	2	6	8	2	0	0	3	0	1	0	0	0	2	0	0
Bochte	.200	1	5	0	1	1	0	0	0	2	0	0	0	0	0	2	0	0
Briggs	.000	2	2	0	0	0	0	0	0	0	0	0	0	0	0	1	0	0
Collins	.222	12	36	4	8	14	0	0	2	9	0	1	0	6	1	5	1	0
Dade	.100	7	20	2	2	3	1	0	0	0	0	0	0	4	0	6	0	0
Doherty	.000	1	3	0	0	0	0	0	0	0	0	0	0	0	0	2	0	0
Garrett	.265	23	68	10	18	33	3	0	4	10	1	1	0	9	0	14	3	0
Goodwin	.111	3	9	0	1	1	0	0	0	0	0	0	0	0	0	4	0	0
Harper	.248	57	206	26	51	69	7	1	3	25	2	3	11	23	3	38	16	6
Lahoud	.223	35	103	16	23	39	5	1	3	19	1	1	0	30	2	15	1	0
Llenas	.176	6	17	0	3	4	1	0	0	1	0	0	0	2	0	1	0	0
Jackson	.000	1	1	0	0	0	0	0	0	0	0	0	0	0	0	1	0	0
Meoli	.000	3	0	1	0	0	0	0	0	0	0	0	0	0	0	0	1	0
Nettles	.375	9	8	5	3	4	1	0	0	3	1	1	0	2	0	1	1	0
Ramirez	.000	1	0	0	0	0	0	0	0	0	0	0	0	0	0	0	0	0
Rivers	.000	1	1	1	0	0	0	0	0	0	0	0	0	0	0	0	0	0
Smith	.000	4	0	2	0	0	0	0	0	0	0	0	0	0	0	0	0	0
Stanton	.000	1	0	0	0	0	0	0	0	0	0	0	0	0	0	0	0	0
Sudakis	.118	13	34	3	4	8	1	0	1	4	0	2	1	11	3	8	1	1
Valentine	.294	13	34	3	10	11	1	0	0	4	1	3	1	3	0	2	0	2
TOTALS	.261	161	498	74	130	196	22	2	13	80	6	13	3	90	9	102	24	9

1975 ANGELS PITCHING

PITCHER	W-L	ERA	G	GS	CG	SHO	SV	IP	н	R	ER	HR	нв	BB	IB	50	WP	BK
Blateric	0-0	6.23	2	0	0	0	0	4.1	9	5	3	0	0	1	0	5	1	0
Brewer	1-0	1.82	21	0	0	0	5	34.2	38	9	7	2	0	11	1	22	2	0
Dobson	0-2	6.75	9	2	0	0	0	28	30	26	21	5	2	13	1	14	4	0
Figueroa	16-13	2.91	33	32	16	2	0	244.2	213	96	79	14	5	84	6	139	5	2
Hassler	3-12	5.94	30	18	6	1	0	133.1	158	94	88	12	6	53	0	82	10	0
Hockenberry	0-5	5.27	16	4	0	0	1	41	48	27	24	3	3	19	2	15	3	0
Hudson	0-1	9.53	3	1	0	0	0	5.2	7	6	6	0	0	4	0	0	0	0
Kirkwood	6-5	3.11	44	2	0	0	7	84	85	38	29	6	0	28	2	49	1	0
Lange	4-6	5.21	30	8	1	0	1	102	119	70	59	12	1	53	3	45	3	1
Monge	0-2	4.18	4	2	2	0	0	23.2	22	12	11	3	1	10	0	17	2	0
Pactwa	1-0	3.86	4	3	0	0	0	16.1	23	7	7	0	0	10	0	3	1	0
Pena	0-2	2.13	7	0	0	0	0	12.2	13	3	3	0	0	8	1	4	1	0
Quintana	0-2	6.43	4	0	0	0	0	7	13	6	5	2	0	6	1	5	0	0
Ross	0-1	5.40	1	1	0	0	0	5	6	3	3	1	0	1	1	4	0	0
Ryan	14-12	3.45	28	28	10	5	0	198	152	90	76	13	7	132	0	186	12	0
Scott	4-2	3.29	50	0	0	0	1	68.1	59	34	25	8	1	18	5	31	2	0
Sells	0-0	8.64	4	0	0	0	0	8.1	9	10	8	3	0	8	1	7	1	0
Singer	7-15	4.98	29	27	8	0	1	179	171	107	99	18	6	81	5	78	6	1
Tanana	16-9	2.62	34	33	16	5	0	257.1	211	80	75	21	7	73	6	269	8	1
TOTALS	72-89	3.89	161	161	59	19	16	1453.1	1386	723	628	123	39	613	35	975	62	5







PLAYER	AVG	G	AB	R	Н	ТВ	2B	3B	HR	RBI	SH	SF	HP	ВВ		ВВ	SO	SB	C
Alvarez	.167	14	42	4	7	14	1	0	2	8	0	0	0	0		0	3	0	(
Bochte	.258	146	466	53	120	145	17	1	2	49	6	5	2	64		11	53	4	
Bonds	.265	99	378	48	100	146	10	3	10	54	0	5	3	41		6	90	30	15
Briggs	.214	77 142	248 438	19 39	53	73 111	13 14	2	1	14 33	2	2	1	13 49		3	47	0	3
Chalk Collins	.217	99	438 365	45	95 96	122	12	1	4	28	12 7	3 1	10 0	49		3	62 55	32	19
Dade	.111	13	9	2	1	122	0	0	0	1	0	0	0	3		0	3	0	1:
		72	219	16	58	72	5	0	3		0	2		15		3	18	0	
Davis Easler	.265 .241	21	219 54	16	13	16	1	1	0	26 4	1	2	1	2		1	18	1	:
Etchebarren	.227	103	247	15	56	67	9	1	0	21	6	0	4	24		0	37	0	2
Garrett	.125	29	48	4	6	9	3	0	0	3	0	1	0	5		0	16	0	
Guerrero	.284	83	268	24	76	91	12	0	1	18	5	5	3	7		2	12	0	·
Hampton	.000	3	200	0	0	0	0	0	0	10	0	0	0	ó		0	0	0	·
Herrmann	.174	29	46	5	8	17	3	0	2	8	2	1	0	7		2	8	0	
Humphrey	.245	71	196	17	48	61	10	0	1	19	4	2	5	13		0	30	0	
Jackson	.227	127	410	44	93	141	18	3	8	40	4	3	7	30		1	58	5	
Jones	.211	78	166	22	35	59	6	0	6	17	4	2	1	14		3	30	3	
Lahoud	.177	42	96	8	17	21	4	0	0	4	0	0	2	18		1	16	0	
Lopez	.000	9	10	1	0	0	0	0	0	0	0	0	0	2		0	3	2	
Melton	.208	118	341	31	71	112	17	3	6	42	2	3	2	44		2	53	2	
Miley	.184	14	38	4	7	9	2	0	0	42	1	1	0	44		1	33 8	1	
Nordbrook	.000	14 5	38 8	1	0	0	0	0	0	0	1	0	0	1		0	3	1	
Nordbrook Ramirez	.200	30	70	3	14	15	1	0	0	5	7	0	0	6		0	11	3	
Remv	.263	143	502	64	132	152	14	3	0	28	13	4	0	38		1	43	35	1
- /	.000	35	0	1	132	152	0	0	0	28 0	0	0	0	38 0		0	43	0	1
Scott Smith	.000	35 13	8	0	3	3	0	0	0	0	1	0	0	0		0	2	0	
Smith Solaita	.375	13 63	8 215	25	58	94	9	0	9	33	1	2	0	34		3	44	1	
Solaita Stanton	.190	63 93	231	12	58 44	94 65	13	1	2	33 25	5	3	1	34 24		1	44 57	2	
Torres	.205	120	264	37	54	94	16	3	6	27	8	1	0	36		3	39	4	
TOTALS	.235	162	5385	550	1265	1710	210	23	63	511	92	48	42	534		49	812	126	8
	.255	102	3303	330	1200	2,20			00		32	-10		55.			012	120	Ĭ
1976 ANG		ESIGN	ATED H	HTTE	RS														
PLAYER	AVG	G	AB	R	Н	TB	2B	3B	HR	RBI	SH	SF	HP	BB	- 11	ВВ	SO	SB	C
Alvarez	.200	2	5	2	1	4	0	0	1	3	0	0	0	0	1	0	0	0	(
Bochte	.000	1	1	0	0	0	0	0	0	0	0	0	0	0	1	0	1	0	
Bonds	.000	1	3	0	0	0	0	0	0	0	0	0	0	1		0	1	0	
Briggs	.000	1	0	0	0	0	0	0	0	0	0	0	0	0	1	0	0	0	
Collins	.290	22	93	11	27	36	6	0	1	5	1	0	0	3		0	20	8	
Dade	.000	1	0	0	0	0	0	0	0	0	0	0	0	0		0	0	0	
Davis	.250	54	200	16	50	64	5	0	3	19	0	1	0	15		3	17	1	
Easler	.224	16	49	5	11	12	1	0	0	4	1	2	0	2		1	9	1	
Garrett	.083	4	12	1	1	2	1	0	0	1	0	0	0	2		0	6	0	
Guerrero	.182	7	22	0	4	5	1	0	0	2	0	1	1	1		0	1	0	
Jackson	.391	6	23	3	9	12	3	0	0	3	1	0	0	0	1	0	2	0	
Jones	.000	2	1	0	0	0	0	0	0	0	1	0	0	0		0	0	0	
Lahoud	.444	3	9	1	4	6	2	0	0	2	0	0	0	3		0	1	0	
Lopez	.000	1	0	0	0	0	0	0	0	0	0	0	0	1		0	0	0	
Melton	.207	51	169	17	35	60	9	2	4	26	1	2	2	25		2	27	1	
Nordbrook	.000	1	0	0	0	0	0	0	0	0	0	0	0	0		0	0	0	
Remy	.000	5	0	0	0	0	0	0	0	0	0	0	0	0		0	0	0	
Smith	.000	1	0	0	0	0	0	0	0	0	0	0	0	0		0	0	0	
Solaita	.375	7	24	5	9	16	1	0	2	6	0	0	0	5		0	6	0	
Stanton	.571	4	7	2	4	9	0	1	1	6	1	0	0	0		0	2	0	
Tanana	.000	1	0	0	0	0	0	0	0	0	0	0	0	0	1	0	0	0	
Torres	.000	6	0	3	0	0	0	0	0	0	0	0	0	0	1	0	0	0	
TOTALS	.251	162	618	66	155	226	29	3	12	77	6	6	3	58		6	93	12	
		ITOLIIK																	
1076 ANO	EI C D	III.MIN			co s	но :	sv	IP	н	R	ER	HR	нв	ВВ		IB	so	WP	В
			G	GS		0	2	20	20	7	6	0	0	6		0	16	0	
PITCHER	W-L	ERA	13	GS	n			79.1	80	42		7						U	
PITCHER Brewer	W-L 3-1	ERA 2.70	13	0	0		6							21			// 2	2	
PITCHER Brewer Drago	W-L 3-1 7-8	2.70 4.42	13 43	0	0	0	6				39		5	31		8	43	3	
PITCHER Brewer Drago Dunning	W-L 3-1 7-8 0-0	2.70 4.42 7.50	13 43 4	0 0 0	0	0	0	6	9	9	5	2	0	6		1	4	0	
PITCHER Brewer Drago Dunning Hartzell	W-L 3-1 7-8 0-0 7-4	2.70 4.42 7.50 2.77	13 43 4 37	0 0 0 15	0 0 7	0 0 2	0 2	6	9 166	9 64	5 51	2 6	0 10	6 43		1 5	4 51	0	
PITCHER Brewer Drago Dunning Hartzell Hassler	W-L 3-1 7-8 0-0 7-4 0-6	2.70 4.42 7.50 2.77 5.13	13 43 4 37 14	0 0 0 15 4	0 0 7 0	0 0 2 0	0 2 0	6 166 47.1	9 166 50	9 64 31	5 51 27	2 6 3	0 10 0	6 43 17		1 5 2	4 51 16	0 3 1	
PITCHER Brewer Drago Dunning Hartzell Hassler Kirkwood	W-L 3-1 7-8 0-0 7-4 0-6 6-12	2.70 4.42 7.50 2.77 5.13 4.62	13 43 4 37 14 28	0 0 0 15 4 26	0 0 7 0 4	0 0 2 0	0 2 0 0	6 166 47.1 157.2	9 166 50 167	9 64 31 91	5 51 27 81	2 6 3 12	0 10 0 1	6 43 17 57		1 5 2 9	4 51 16 78	0 3 1 4	
PITCHER Brewer Drago Dunning Hartzell Hassler Kirkwood Monge	W-L 3-1 7-8 0-0 7-4 0-6 6-12 6-7	2.70 4.42 7.50 2.77 5.13 4.62 3.37	13 43 4 37 14 28 32	0 0 0 15 4 26 13	0 0 7 0 4 2	0 0 2 0 0	0 2 0 0 0	6 166 47.1 157.2	9 166 50 167 108	9 64 31 91 50	5 51 27 81 44	2 6 3 12 10	0 10 0 1 1	6 43 17 57 49		1 5 2 9	4 51 16 78 53	0 3 1 4 4	
PITCHER Brewer Drago Dunning Hartzell Hassler Kirkwood Monge Overy	W-L 3-1 7-8 0-0 7-4 0-6 6-12 6-7 0-2	2.70 4.42 7.50 2.77 5.13 4.62 3.37 6.14	13 43 4 37 14 28 32 5	0 0 0 15 4 26 13	0 0 7 0 4 2	0 0 2 0 0 0	0 2 0 0 0 0	6 166 47.1 157.2 117.2 7.1	9 166 50 167 108 6	9 64 31 91 50 5	5 51 27 81 44 5	2 6 3 12 10 1	0 10 0 1 1	6 43 17 57 49 3		1 5 2 9 0 1	4 51 16 78 53 8	0 3 1 4 4 0	
PITCHER Brewer Drago Dunning Hartzell Hassler Kirkwood Monge Overy Ross	W-L 3-1 7-8 0-0 7-4 0-6 6-12 6-7 0-2 8-16	2.70 4.42 7.50 2.77 5.13 4.62 3.37 6.14 3.00	13 43 4 37 14 28 32 5	0 0 0 15 4 26 13 0 31	0 0 7 0 4 2 0 7	0 0 2 0 0 0 0	0 2 0 0 0 0 0	6 166 47.1 157.2 117.2 7.1	9 166 50 167 108 6 224	9 64 31 91 50 5	5 51 27 81 44 5 75	2 6 3 12 10 1	0 10 0 1 1 1 5	6 43 17 57 49 3 58		1 5 2 9 0 1 5	4 51 16 78 53 8 100	0 3 1 4 4 0	
Brewer Drago Dunning Hartzell Hassler Kirkwood Monge Overy Ross Ryan	W-L 3-1 7-8 0-0 7-4 0-6 6-12 6-7 0-2 8-16 17-18	2.70 4.42 7.50 2.77 5.13 4.62 3.37 6.14 3.00 3.36	13 43 4 37 14 28 32 5 34 39	0 0 0 15 4 26 13 0 31	0 0 7 0 4 2 0 7	0 0 2 0 0 0 0 0 2 7*	0 2 0 0 0 0 0 0 0	6 166 47.1 157.2 117.2 7.1 225	9 166 50 167 108 6 224 193	9 64 31 91 50 5 89	5 51 27 81 44 5 75 106	2 6 3 12 10 1 12 13	0 10 0 1 1 1 5	6 43 17 57 49 3 58 183	*	1 5 2 9 0 1 5	4 51 16 78 53 8 100 327★	0 3 1 4 4 0 0 5	
Brewer Drago Dunning Hartzell Hassler Kirkwood Monge Overy Ross Ryan Scott	W-L 3-1 7-8 0-0 7-4 0-6 6-12 6-7 0-2 8-16 17-18 3-0	2.70 4.42 7.50 2.77 5.13 4.62 3.37 6.14 3.00 3.36 3.23	13 43 4 37 14 28 32 5 34 39 33	0 0 0 15 4 26 13 0 31 39	0 0 7 0 4 2 0 7 21	0 0 2 0 0 0 0 0 2 7*	0 2 0 0 0 0 0 0 0 0 0 3	6 47.1 157.2 117.2 7.1 225 284.1	9 166 50 167 108 6 224 193 47	9 64 31 91 50 5 89 117	5 51 27 81 44 5 75 106 14	2 6 3 12 10 1 12 13 3	0 10 0 1 1 1 5 5	6 43 17 57 49 3 58 183*	*	1 5 2 9 0 1 5 2	4 51 16 78 53 8 100 327* 10	0 3 1 4 4 0 0 5	
PITCHER Brewer Drago Dunning Hartzell Hassler Kirkwood Monge Overy Ross Ryan Scott Tanana	W-L 3-1 7-8 0-0 7-4 0-6 6-12 6-7 0-2 8-16 17-18 3-0 19-10	2.70 4.42 7.50 2.77 5.13 4.62 3.37 6.14 3.00 3.36 3.23 2.43	13 43 4 37 14 28 32 5 34 39 33 34	0 0 0 15 4 26 13 0 31 39 0 34	0 0 7 0 4 2 0 7 21 0 23	0 0 2 0 0 0 0 0 2 7*	0 2 0 0 0 0 0 0 0 0 3 0 0	6 166 47.1 157.2 117.2 7.1 225 284.1 39	9 166 50 167 108 6 224 193 47 212	9 64 31 91 50 5 89 117 17	5 51 27 81 44 5 75 106 14 78	2 6 3 12 10 1 12 13 3 24	0 10 0 1 1 1 5 5 0	6 43 17 57 49 3 58 183* 12 73	*	1 5 2 9 0 1 5 2 4 5	4 51 16 78 53 8 100 327★ 10 261	0 3 1 4 4 0 0 5 1	
1976 ANG PITCHER Brewer Drago Dunning Hartzell Hassler Kirkwood Monge Overy Ross Ryan Scott Tanana	W-L 3-1 7-8 0-0 7-4 0-6 6-12 6-7 0-2 8-16 17-18 3-0 19-10 0-2	2.70 4.42 7.50 2.77 5.13 4.62 3.37 6.14 3.00 3.36 3.23 2.43 3.38	13 43 4 37 14 28 32 5 34 39 33 34 21	0 0 0 15 4 26 13 0 31 39 0 34	0 0 7 0 4 2 0 7 21 0 23	0 0 2 0 0 0 0 0 2 7★ 0 2	0 2 0 0 0 0 0 0 0 0 3 0 0 3 0 4	6 166 47.1 157.2 117.2 7.1 225 284.1 39 288.1 37.1	9 166 50 167 108 6 224 193 47 212 35	9 64 31 91 50 5 89 117 17 88 15	5 51 27 81 44 5 75 106 14 78	2 6 3 12 10 1 12 13 3 24 2	0 10 0 1 1 1 5 5 0 9	6 43 17 57 49 3 58 183* 12 73	*	1 5 2 9 0 1 5 2 4 5 8	4 51 16 78 53 8 100 327* 10 261 23	0 3 1 4 4 0 0 5 1 5	
rewer rago unning artzell asssler rkwood longe very soss van cott inana	W-L 3-1 7-8 0-0 7-4 0-6 6-12 6-7 0-2 8-16 17-18 3-0 19-10	2.70 4.42 7.50 2.77 5.13 4.62 3.37 6.14 3.00 3.36 3.23 2.43	13 43 4 37 14 28 32 5 34 39 33 34	0 0 0 15 4 26 13 0 31 39 0 34	0 0 7 0 4 2 0 7 21 0 23	0 0 2 0 0 0 0 0 2 7*	0 2 0 0 0 0 0 0 0 0 3 0 0	6 166 47.1 157.2 117.2 7.1 225 284.1 39	9 166 50 167 108 6 224 193 47 212	9 64 31 91 50 5 89 117 17	5 51 27 81 44 5 75 106 14 78	2 6 3 12 10 1 12 13 3 24	0 10 0 1 1 1 5 5 0	6 43 17 57 49 3 58 183* 12 73	*	1 5 2 9 0 1 5 2 4 5	4 51 16 78 53 8 100 327★ 10 261	0 3 1 4 4 0 0 5 1	

WIN STREAK: 4, four times

Wheelock TOTALS

LOSING STREAK: 6, Apr. 21-30

YEAR BY YEAR STATISTICAL REVIEW



1977	ANGEL	SRA	TTING
1011	AITUL	.ט טת	111110

PLAYER	AVG	G	AB	R	н	ТВ	2B	3B	HR	RBI	SH	SF	HP	ВВ	IBB	SO	SB	CS
Aikens	.198	42	91	5	18	22	4	0	0	6	0	0	0	10	2	23	1	2
Baylor	.251	154	561	87	141	243	27	0	25	75	2	8	12	62	7	76	26	12
Bochte	.290	25	100	12	29	39	4	0	2	8	1	0	0	7	0	4	3	2
Bonds	.264	158	592	103	156	308	23	9	37	115	1	10	2	74	5	141	41	18
Bosley	.297	58	212	19	63	77	10	2	0	19	4	2	1	16	0	32	5	4
Briggs	.162	59	74	6	12	17	2	0	1	4	0	1	0	8	1	14	0	0
Chalk	.277	149	519	58	144	184	27	2	3	45	9	6	5	52	2	69	12	8
Etchebarren	.254	80	114	11	29	35	2	2	0	14	3	2	0	12	0	19	3	1
Flores	.278	104	342	41	95	125	19	4	1	26	6	0	1	23	2	39	12	10
Goodwin	.209	35	91	5	19	30	6	1	1	8	0	0	0	5	1	19	0	0
Grich	.243	52	181	24	44	71	6	0	7	23	3	3	1	37	4	40	6	6
Guerrero	.283	86	244	17	69	84	8	2	1	28	2	2	0	4	1	16	0	0
Hampton	.295	52	44	5	13	23	1	0	3	9	0	0	1	2	0	10	0	0
Humphrey	.227	123	304	17	69	86	11	0	2	34	7	3	4	21	0	58	1	1
Jackson	.243	106	292	38	71	114	15	2	8	28	3	2	1	24	2	42	3	2
Jones	.176	14	17	3	3	6	0	0	1	3	0	1	0	4	0	5	0	0
Kingman	.194	10	36	4	7	15	2	0	2	4	1	0	1	1	0	16	0	0
Landreaux	.250	23	76	6	19	26	5	1	0	5	0	0	0	5	1	15	1	1
May	.333	11	18	0	6	6	0	0	0	1	0	0	0	5	0	1	0	0
Mulliniks	.269	78	271	36	73	99	13	2	3	21	8	0	1	23	2	36	1	1
Nolan	.000	6	0	1	0	0	0	0	0	0	0	0	0	0	0	0	0	0
Ramirez	.077	25	13	6	1	1	0	0	0	0	0	0	0	0	0	3	1	0
Remy	.252	154	575	74	145	196	19	10	4	44	19	4	2	59	2	59	41	17
Rudi	.264	64	242	48	64	120	13	2	13	53	2	2	4	22	4	48	1	0
Solaita	.241	116	324	40	78	135	15	0	14	53	2	4	0	56	6	77	1	3
Torres	.156	58	77	9	12	24	1	1	3	10	1	1	0	10	0	18	0	1
TOTALS	.255	162	5410	675	1380	2086	233	40	131	636	74	51	36	542	42	880	159	89

1977 ANGELS DESIGNATED HITTERS

PLAYER	AVG	G	AB	R	Н	TB	2B	3B	HR	RBI	SH	SF	HP	BB	IBB	SO	SB	CS
Aikens	.222	13	36	5	8	9	1	0	0	1	0	0	0	5	1	11	1	0
Baylor	.259	61	220	42	57	108	15	0	12	34	1	3	3	36	3	31	12	7
Bochte	.800	1	5	0	4	5	1	0	0	0	0	0	0	0	0	0	0	1
Bonds	.217	18	69	10	15	31	2	1	4	11	0	0	0	8	0	19	5	2
Flores	.313	8	16	4	5	6	1	0	0	1	0	0	0	3	1	3	1	2
Goodwin	.228	23	79	5	18	29	6	1	1	8	0	0	0	5	1	14	0	0
Guerrero	.227	19	66	5	15	21	1	1	1	8	0	1	0	3	1	5	0	0
Hampton	.000	2	4	0	0	0	0	0	0	0	0	0	0	0	0	1	0	0
Jackson	.208	20	53	6	11	16	2	0	1	3	1	0	0	9	2	7	1	0
Jones	.167	6	12	3	2	5	0	0	1	2	0	0	0	3	0	3	0	0
May	.000	1	3	0	0	0	0	0	0	0	0	0	0	1	0	0	0	0
Ramirez	.000	1	0	0	0	0	0	0	0	0	0	0	0	0	0	0	0	0
Rudi	.222	3	9	1	2	6	1	0	1	1	0	0	0	0	0	5	0	0
Solaita	.300	6	20	2	6	9	0	0	1	4	1	0	0	0	0	5	0	0
TOTALS	.242	162	592	83	143	245	30	3	22	73	3	4	3	73	9	104	20	12

1977 ANGELS PITCHING

PITCHER	W-L	ERA	G	GS	CG	SHO	SV	IP	н	R	ER	HR	НВ	BB	IB	SO	WP	BK
Barlow	4-2	4.58	20	1	0	0	1	59	53	33	30	3	4	27	6	25	1	1
Brett	7-10	4.25	21	21	5	0	0	142	157	73	67	15	3	38	0	41	4	1
Caneira	2-2	4.08	6	4	0	0	0	28.2	27	15	13	5	0	16	2	17	1	1
Cuellar	0-1	18.90	2	1	0	0	0	3.1	9	7	7	2	0	3	1	3	0	0
Drago	0-1	3.00	13	0	0	0	2	21	22	8	7	3	0	3	2	15	1	0
Hartzell	8-12	3.57	41	23	6	0	4	189.1	200	92	75	14	4	38	6	79	5	1
Kirkwood	1-0	5.09	13	0	0	0	1	17.2	20	12	10	3	0	9	3	10	1	0
Kuhaulua	0-0	15.63	3	1	0	0	0	6.1	15	11	11	1	0	7	0	3	2	0
LaRoche	6-5	3.10	46	0	0	0	13	81.1	64	31	28	8	2	37	8	61	0	0
Miller	4-4	3.02	41	0	0	0	4	92.1	81	35	31	10	0	30	7	49	2	0
Monge	0-1	2.92	4	0	0	0	1	12.1	14	6	4	2	0	6	0	4	0	0
Moore	0-2	3.97	7	3	0	0	0	22.2	28	19	10	7	3	10	1	14	0	0
Nolan	0-3	8.84	5	5	0	0	0	18.1	31	19	18	5	0	2	0	4	0	0
Ross	2-4	5.55	14	12	0	0	0	58.1	83	41	36	10	2	11	1	30	2	0
Ryan	19-16	2.77	37	37	22★	4	0	299	198	110	92	12	9	204★	7	341★	21★	3
Scott	0-2	5.63	12	0	0	0	0	16	19	16	10	1	0	4	2	5	0	0
Simpson	6-12	5.83	27	23	0	0	0	122	154	90	79	14	7	62	3	55	8	0
Tanana	15-9	2.54	31	31	20	7	0	241.1	201	72	68	19	12	61	2	205	8	1
Verhoeven	0-2	3.86	3	0	0	0	0	4.2	4	3	2	0	1	4	1	3	0	0
Walker	0-0	9.00	1	0	0	0	0	2	3	2	2	2	0	0	0	1	0	0
TOTALS	74-88	3.76	162	162	53	13	26	1437.2	1383	695	600	136	47	572	52	965	56	8







	ΑI					

PLAYER	AVG	G	AB	R	н	TB	2B	3B	HR	RBI	SH	SF	HP	BB	IBB	SO	SB	CS
Anderson	.194	48	108	6	21	28	7	0	0	7	7	1	0	11	1	16	0	0
Baylor	.255	158	591	103	151	279	26	0	34	99	0	12	18	56	9	71	22	9
Bostock	.296	147	568	74	168	215	24	4	5	71	4	4	2	59	8	36	15	12
Chalk	.253	135	470	42	119	134	12	0	1	34	11	1	7	38	0	34	5	8
Downing	.255	133	412	42	105	141	15	0	7	46	4	2	6	52	2	47	3	2
Fairly	.217	91	235	23	51	86	5	0	10	40	2	5	1	25	2	31	0	1
Goodwin	.276	24	58	9	16	27	5	0	2	10	0	1	0	10	0	13	0	0
Grich	.251	144	487	68	122	160	16	2	6	42	19	3	7	75	1	83	4	3
Hampton	.214	19	14	2	3	8	0	1	1	4	0	0	0	2	0	7	1	0
Humphrey	.219	53	114	11	25	34	4	1	1	9	2	3	2	6	0	12	0	1
Jackson	.297	105	387	49	115	163	18	6	6	57	2	4	9	16	1	31	2	3
Landreaux	.223	93	260	37	58	90	7	5	5	23	1	0	2	20	4	20	7	3
Lansford	.294	121	453	63	133	184	23	2	8	52	5	7	4	31	2	67	20	9
Machemer	.273	10	22	6	6	10	1	0	1	2	1	0	0	2	0	1	0	1
Miller	.263	132	475	66	125	161	25	4	1	37	10	4	4	54	1	70	3	13
Mulliniks	.185	50	119	6	22	30	3	1	1	6	0	2	1	8	0	23	2	0
Rettenmund	.269	50	108	16	29	39	5	1	1	14	1	1	2	30	0	13	0	3
Rudi	.256	133	497	58	127	207	27	1	17	79	3	6	2	28	4	82	2	1
Solaita	.223	60	94	10	21	27	3	0	1	14	0	0	0	16	3	25	0	0
TOTALS	.259	162	5472	691	1417	2023	226	28	108	646	72	56	67	539	38	682	86	69

1978 ANGELS DESIGNATED HITTERS

PLAYER	AVG	G	AB	R	Н	TB	2B	3B	HR	RBI	SH	SF	HP	BB	IBB	so	SB	CS
Baylor	.249	102	386	65	96	174	18	0	20	64	0	8	9	35	6	52	12	5
Bostock	.250	1	4	0	1	1	0	0	0	0	0	0	0	0	0	0	0	0
Chalk	.000	1	0	0	0	0	0	0	0	0	1	0	0	0	0	0	0	0
Downing	.167	2	6	1	1	4	0	0	1	1	0	0	0	2	0	2	0	0
Fairly	.231	5	13	2	3	9	0	0	2	5	0	0	0	1	0	2	0	0
Goodwin	.275	15	51	8	14	24	4	0	2	9	0	1	0	9	0	11	0	0
Hampton	.250	4	8	1	2	5	0	0	1	2	0	0	0	2	0	5	1	0
Jackson	.000	1	0	0	0	0	0	0	0	0	0	0	1	0	0	0	0	0
Landreaux	.000	1	0	0	0	0	0	0	0	0	0	0	0	0	0	0	0	0
Lansford	.400	1	5	1	2	5	0	0	1	1	0	0	0	0	0	0	0	0
Mulliniks	.000	2	0	2	0	0	0	0	0	0	0	0	0	0	0	0	0	0
Rettenmund	.255	18	47	8	12	15	1	1	0	4	1	0	1	12	0	5	0	1
Rudi	.095	11	42	0	4	4	0	0	0	0	0	0	0	3	0	14	0	0
Solaita	.238	18	42	8	10	15	2	0	1	6	0	0	0	7	2	12	0	0
TOTALS	240	162	604	96	1/15	256	25	1	20	02	2	0	11	71		102	12	

1978 ANGELS PITCHING

PITCHER	W-L	ERA	G	GS	CG	SHO	SV	IP	Н	R	ER	HR	HB	BB	IB	SO	WP	BK
Aase	11-8	4.03	29	29	6	1	0	178.2	185	88	80	14	2	80	4	93	3	0
Barlow	0-0	4.50	1	0	0	0	0	2	3	1	1	0	0	0	0	1	0	0
Brett	3-5	4.95	31	10	1	1	1	100	100	60	55	12	1	42	5	43	1	2
Caneira	0-0	7.04	2	2	0	0	0	7.2	8	6	6	2	0	3	0	0	0	0
Fitzmorris	1-0	1.71	9	2	0	0	0	31.2	26	9	6	2	0	14	3	8	0	0
Frost	5-4	2.58	11	10	2	1	0	80.1	71	24	23	6	2	24	3	30	3	0
Griffin	3-4	4.02	24	4	0	0	0	56	63	39	25	8	1	31	2	35	2	0
Hartzell	6-10	3.44	54	12	5	0	6	157	168	67	60	8	5	41	9	55	5	1
Knapp	14-8	4.21	30	29	6	0	0	188.1	178	94	88	25	2	67	6	126	3	0
LaRoche	10-9	2.82	59	0	0	0	25	95.2	73	35	30	7	2	48	11	70	0	0
Miller	6-2	2.66	41	0	0	0	1	84.2	85	29	25	3	5	41	3	34	1	1
Ryan	10-13	3.72	31	31	14	3	0	234.2	183	106	97	12	3	148★	7	260★	13	2
Tanana	18-12	3.65	33	33	10	4	0	239	239	108	97	26	9	60	7	137	5	8
TOTALC	97 7E	2 65	162	162	44	12	22	14EE 3	1202	ccc	EOO	125	22	FOO	60	902	26	1.4

WIN STREAK: 4, seven times

LOSING STREAK: 7, May 27-June 3



1979 ANGELS BATTING

PLAYER	AVG	G	AB	R	н	TB	2B	3B	HR	RBI	SH	SF	HP	BB	IBB	SO	SB	CS
Aikens	.280	116	379	59	106	187	18	0	21	81	0	6	1	61	8	79	1	3
Anderson	.248	96	234	33	58	82	13	1	3	23	9	3	1	17	0	31	3	2
Baylor	.296	162	628	120	186	333	33	3	36	139	0	12	11	71	6	51	22	12
Campaneris	.234	85	239	27	56	68	4	4	0	15	11	2	2	19	0	32	12	4
Carew	.318	110	409	78	130	160	15	3	3	44	8	3	0	73	7	46	18	8
Clark	.296	19	54	8	16	25	2	2	1	5	1	0	0	5	0	11	1	1
Davis	.250	43	56	9	14	18	2	1	0	2	1	0	0	4	0	7	1	0
Donohue	.224	38	107	13	24	38	3	1	3	14	1	0	2	3	0	29	2	0
Downing	.326	148	509	87	166	235	27	3	12	75	3	2	5	77	4	57	3	3
Ford	.290	142	569	100	165	264	26	5	21	101	3	13	3	40	0	86	8	5
Garr	.125	6	24	0	3	3	0	0	0	0	0	0	0	0	0	3	0	0
Grich	.294	153	534	78	157	287	30	5	30	101	12	2	2	59	10	84	1	0
Hampton	.400	4	5	0	2	2	0	0	0	0	0	0	0	0	0	1	0	0
Harlow	.233	62	159	22	37	49	8	2	0	14	1	0	2	25	0	34	1	3
Harper	.000	1	2	0	0	0	0	0	0	0	0	0	0	0	0	1	0	0
Harris	.000	1	2	0	0	0	0	0	0	0	0	0	0	0	0	0	0	0
Humphrey	.059	9	17	2	1	1	0	0	0	0	1	0	0	1	0	2	0	0
Lansford	.287	157	654	114	188	285	30	5	19	79	12	4	3	39	2	115	20	8
Miller, R.	.293	120	427	60	125	156	15	5	2	28	9	1	1	50	1	69	5	4
Mulliniks	.147	22	68	7	10	13	0	0	1	8	0	5	1	4	0	14	0	0
Ramirez	.000	13	12	1	0	0	0	0	0	0	1	0	1	1	0	6	1	0
Rettenmund	.263	35	76	7	20	25	2	0	1	10	1	1	1	11	1	14	1	0
Rudi	.242	90	300	35	80	130	11	3	11	61	4	2	1	24	3	61	0	0
Thon	.339	35	56	6	19	22	3	0	0	8	1	0	0	5	0	10	0	0
TOTALS	202	162	EEEO	966	1562	2202	2/12	//2	16/	909	70	56	27	E90	42	9/12	100	E2

1979 ANGELS DESIGNATED HITTERS

107071110		-0.0																
PLAYER	AVG	G	AB	R	Н	TB	2B	3B	HR	RBI	SH	SF	HP	BB	IBB	SO	SB	CS
Aikens	.295	51	173	26	51	90	9	0	10	36	0	2	0	28	6	33	0	1
Baylor	.349	65	252	57	88	167	11	1	22	73	0	4	2	35	1	17	9	5
Campaneris	.000	1	0	0	0	0	0	0	0	0	0	0	0	0	0	0	1	0
Carew	.273	6	22	5	6	11	2	0	1	2	0	0	0	4	1	3	3	0
Davis	.400	6	20	6	8	10	2	0	0	1	1	0	0	0	0	4	0	0
Downing	.415	18	65	11	27	41	5	0	3	18	1	0	0	6	1	7	0	0
Garr	.125	6	24	0	3	3	0	0	0	0	0	0	0	0	0	3	0	0
Harper	.000	1	2	0	0	0	0	0	0	0	0	0	0	0	0	1	0	0
Miller, R.	.000	2	1	0	0	0	0	0	0	0	0	0	0	0	0	1	0	0
Rettenmund	.283	17	46	5	13	18	2	0	1	4	0	1	1	7	0	10	1	0
Rudi	.000	3	11	0	0	0	0	0	0	0	0	0	0	0	0	3	0	0
TOTALS	318	162	616	110	196	340	21	1	37	134	2	7	3	80	9	82	14	6

1979 ANGELS PITCHING

PITCHER	W-L	ERA	G	GS	CG	SHO	SV	IP	Н	R	ER	HR	HB	BB	IB	SO	WP	BK
Aase	9-10	4.81	37	28	7	1	2	185.1	200	104	99	19	1	77	7	96	5	0
Barlow	1-1	5.13	35	0	0	0	0	86	106	54	49	8	4	30	2	33	6	0
Barr	10-12	4.20	36	25	5	0	0	197	217	100	92	22	3	55	5	69	2	1
Botting	2-0	8.80	12	1	0	0	0	29.2	46	30	29	6	1	15	1	22	4	1
Clear	11-5	3.63	52	0	0	0	14	109	87	48	44	6	3	68	5	98	9	1
Eddy	1-1	4.73	7	4	0	0	0	32.1	36	19	17	1	2	20	0	7	0	0
Ferris	0-0	1.50	2	0	0	0	0	6	5	2	1	1	0	3	1	2	1	0
Frost	16-10	3.57	36	33	12	2	1	239.1	226	108	95	17	5	77	4	107	5	0
Knapp	5-5	5.51	20	18	3	0	0	98	109	73	60	8	2	35	1	36	2	0
LaRoche	7-11	5.57	53	1	0	0	10	85.2	107	54	53	13	2	32	4	59	0	1
Miller, D.	1-0	3.31	14	1	0	0	0	35.1	44	14	13	2	2	13	0	16	1	0
Montague	2-0	5.09	14	0	0	0	6	17.2	16	12	10	3	0	9	0	6	2	0
Ryan	16-14	3.60	34	34	17	5★	0	222.2	169	104	89	15	6	114	3	223★	9	0
Schuler	0-0	10.80	1	0	0	0	0	1.2	2	2	2	1	0	0	0	0	1	0
Tanana	7-5	3.89	18	17	2	1	0	90.1	93	44	39	9	2	25	0	46	6	1
TOTALS	88-74	4.34	162	162	46	9	33	1436	1463	768	692	131	33	573	33	820	53	5

WIN STREAK: 10, Apr. 11-21

LOSING STREAK: 7, June 21-28





1	19R	lΔN	GFL	SR	ATT	NG
-1	900	יוח י	ull	.u .	A I I I	II U

PLAYER	AVG	G	AB	R	Н	TB	2B	3B	HR	RBI	SH	SF	HP	BB	IBB	SO	SB	CS
Baylor	.250	90	340	39	85	116	12	2	5	51	4	0	11	24	4	4	6	6
Campaneris	.252	77	210	32	53	69	8	1	2	18	7	2	1	14	0	33	10	5
Carew	.331	144	540	74	179	236	34	7	3	59	9	3	1	59	7	38	23	15
Clark	.230	78	261	26	60	87	10	1	5	23	1	0	2	11	0	42	0	1
Cliburn	.179	54	56	7	10	18	2	0	2	6	0	1	0	3	0	9	0	0
Cowens	.227	34	119	11	27	35	5	0	1	17	0	0	1	12	1	21	1	2
Cruz	.275	18	40	5	11	17	3	0	1	5	0	0	0	5	1	8	0	0
Donohue	.188	84	218	18	41	53	4	1	2	14	3	1	1	7	0	63	5	1
Downing	.290	30	93	5	27	39	6	0	2	25	1	2	0	12	1	12	0	2
Ford	.279	65	226	22	63	95	11	0	7	26	1	1	2	19	1	45	0	1
Garr	.190	21	42	5	8	9	1	0	0	3	0	0	0	4	2	6	0	0
Grich	.271	150	498	60	135	203	22	2	14	62	5	5	4	84	2	108	3	7
Harlow	.276	109	301	47	83	116	13	4	4	27	4	1	1	48	1	61	3	2
Harris	.293	19	41	8	12	23	5	0	2	7	0	1	0	7	0	4	0	1
Kubski	.254	22	63	11	16	19	3	0	0	6	0	0	0	6	0	10	1	1
Lansford	.261	151	602	87	157	235	27	3	15	80	7	11★	0	50	2	93	14	5
Miller	.274	129	412	52	113	139	14	3	2	38	6	3	1	48	4	71	7	3
Patek	.264	86	273	41	72	107	10	5	5	34	8	2	1	15	1	26	7	6
Rettenmund	.250	2	4	0	1	1	0	0	0	0	0	0	0	1	0	1	0	0
Rudi	.237	104	372	42	88	155	17	1	16	53	2	3	5	17	2	84	1	0
Skaggs	.197	24	66	7	13	16	0	0	1	9	1	1	0	9	0	13	0	0
Thompson	.317	102	312	59	99	164	14	0	17	70	2	3	0	70	9	60	2	0
Thon	.255	80	267	32	68	84	12	2	0	15	5	2	1	10	0	28	7	5
Whitmer	.241	48	87	8	21	24	3	0	0	7	9	2	0	4	0	21	1	0
TOTALS	265	160	5443	698	1442	2060	236	32	106	655	75	44	32	539	38	229	91	63

1980 ANGELS DESIGNATED HITTERS

PLAYER	AVG	G	AB	R	Н	TB	2B	3B	HR	RBI	SH	SF	HP	BB	IBB	SO	SB	CS
Baylor	.223	36	130	14	29	37	5	0	1	18	0	3	4	13	3	14	1	4
Campaneris	1.000	1	1	1	1	1	0	0	0	0	0	0	0	0	0	0	0	1
Carew	.362	32	127	20	46	59	8	1	1	16	1	2	1	13	0	5	4	2
Cowens	1.000	1	1	1	1	4	0	0	1	3	0	0	0	0	0	0	0	0
Downing	.357	13	42	2	15	21	3	0	1	14	0	2	0	5	0	3	0	1
Ford	.276	15	58	5	16	19	3	0	0	5	0	1	1	7	0	11	0	1
Garr	.241	8	29	4	7	8	1	0	0	2	0	0	0	2	2	4	0	0
Harlow	1.000	1	1	1	1	2	1	0	0	1	0	0	0	0	0	0	0	0
Rettenmund	.333	1	3	0	1	1	0	0	0	0	0	0	0	1	0	1	0	0
Rudi	.182	3	11	0	2	3	1	0	0	1	0	0	1	1	0	3	0	0
Thompson	.351	45	148	34	52	89	4	0	11	36	0	2	0	31	4	28	2	0
Thon	.310	15	58	6	18	23	3	1	0	5	0	1	0	1	0	5	1	2
TOTALC	210	160	600	00	100	267	20	2	15	101	- 1	11	7	74	0	74	0	11

1980 ANGELS PITCHING

PITCHER	W-L	ERA	G	GS	CG	SHO	SV	IP	Н	R	ER	HR	НВ	BB	IB	SO	WP	BK
Aase	8-13	4.06	40	21	5	1	2	175	193	83	79	13	1	66	3	74	2	1
Barr	1-4	5.56	24	7	0	0	1	68	90	43	42	12	3	23	2	22	2	0
Botting	0-3	5.81	6	6	0	0	0	26.1	40	20	17	1	0	13	0	12	2	0
Clear	11-11	3.30	58	0	0	0	9	106.1	82	51	39	2	5	65	9	105	4	0
Dorsey	1-2	9.19	4	4	0	0	0	15.2	25	16	16	2	1	8	0	8	0	0
Ferris	0-2	5.87	5	3	0	0	0	15.1	23	13	10	2	0	9	0	4	1	0
Frost	4-8	5.29	15	15	2	0	0	78.1	97	53	46	8	2	21	1	28	3	0
Halicki	3-1	4.84	10	6	0	0	0	35.1	39	22	19	5	0	11	0	16	1	0
Hassler	5-1	2.49	41	0	0	0	10	83	67	25	23	8	1	37	8	75	1	0
Kison	3-6	4.91	13	13	2	1	0	73.1	73	46	40	5	3	32	2	28	0	2
Knapp	2-11	6.14	32	20	1	0	1	117.1	133	83	80	18	8	51	1	46	4	1
LaRoche	3-5	4.08	52	9	1	0	4	128	122	62	58	14	3	39	3	89	0	1
Lemanczyk	2-4	4.32	21	2	0	0	0	66.2	81	40	32	8	2	27	2	19	2	2
Martinez	7-9	4.52	30	23	4	1	0	149.1	150	81	75	14	1	59	2	57	5	0
Montague	4-2	5.13	37	0	0	0	3	73.2	97	47	42	8	1	21	1	22	2	0
Schuler	0-1	3.55	8	0	0	0	0	12.2	13	5	5	3	0	2	1	7	0	0
Tanana	11-12	4.15	32	31	7	0	0	204	223	107	94	18	8	45	0	113	3	1
TOTALS	65-95	4.52	160	160	22	6	30	1428.1	1548	797	717	141	39	529	35	725	32	8

WIN STREAK: 6, Aug. 4-9

LOSING STREAK: 9, June 11-19



1981 ANGELS BATTING

PLAYER	AVG	G	AB	R	Н	ТВ	2B	3B	HR	RBI	SH	SF	HP	ВВ	IBB	SO	SB	CS
Baylor	.239	103	377	52	90	161	18	1	17	66	0	6	7	42	1	51	3	3
Beniquez	.181	58	166	18	30	44	5	0	3	13	4	1	1	15	0	16	2	1
Brunansky	.152	11	33	7	5	14	0	0	3	6	0	0	0	8	0	10	1	0
Burleson	.293	109★	430	53	126	160	17	1	5	33	11	4	3	42	2	38	4	6
Campaneris	.256	55	82	11	21	28	2	1	1	10	3	1	0	5	0	10	5	2
Carew	.305	93	364	57	111	136	17	1	2	21	10	2	0	45	7	45	16	9
Clark	.250	34	88	12	22	38	2	1	4	19	0	0	0	7	0	18	0	0
Davis	.000	1	2	0	0	0	0	0	0	0	0	0	0	0	0	0	0	0
Downing	.249	93	317	47	79	120	14	0	9	41	3	0	4	46	1	35	1	1
Ferguson	.233	12	30	5	7	11	1	0	1	5	1	1	0	9	0	8	0	0
Ford	.277	97	375	53	104	165	14	1	15	48	5	1	5	23	3	71	2	2
Grich	.304	100	352	56	107	191	14	2	22★	61	5	3	4	40	4	71	2	4
Harlow	.207	43	82	13	17	18	1	0	0	4	2	0	0	16	0	25	1	1
Harper	.273	4	11	1	3	3	0	0	0	1	0	1	0	0	0	0	1	0
Harris	.247	36	77	5	19	31	3	0	3	9	0	0	0	3	0	11	0	0
Hobson	.235	85	268	27	63	90	7	4	4	36	2	4	1	35	0	60	1	1
Lubratich	.143	7	21	2	3	4	1	0	0	1	0	0	0	0	0	2	1	0
Lynn	.219	76	256	28	56	81	8	1	5	31	1	4	3	38	4	42	1	2
Ott	.217	75	258	20	56	72	8	1	2	22	4	2	1	17	1	42	2	1
Patek	.234	27	47	3	11	14	1	1	0	5	0	0	0	1	0	6	1	0
Sconiers	.269	15	52	6	14	20	1	1	1	7	0	0	0	1	0	10	0	0
TOTALS	.256	110	3688	476	944	1401	134	16	97	439	51	30	29	393	23	571	44	33
OPP.	.261	110	3675	453	958	1394	157	18	81	426	36	34	21	323	_	_	73	_

1981 ANGELS DESIGNATED HITTERS

PLAYER	AVG	G	AB	R	н	TB	2B	3B	HR	RBI	SH	SF	HP	BB	IBB	SO	SB	CS
Baylor	.233	97	356	51	83	153	17	1	17	64	0	6	7	41	1	48	3	3
Beniquez	.000	1	3	0	0	0	0	0	0	0	0	0	0	0	0	0	0	0
Carew	.250	2	4	1	1	1	0	0	0	0	0	0	0	1	0	0	1	0
Downing	.222	5	18	1	4	4	0	0	0	2	0	0	0	3	0	0	0	0
Harper	.000	1	3	0	0	0	0	0	0	0	0	0	0	0	0	0	0	0
Harris	.000	1	3	0	0	0	0	0	0	0	0	0	0	0	0	0	0	0
Hobson	.143	2	7	0	1	1	0	0	0	1	0	0	0	2	0	1	0	0
Sconiers	.462	3	13	2	6	11	0	1	1	5	0	0	0	0	0	3	0	0
TOTALS	222	110	407	55	OE.	170	17	2	10	72	0	6	7	47	1	E2	- 1	2

1981 ANGELS PITCHING

PITCHER	W-L	ERA	G	GS	CG	SHO	SV	IP	H	R	ER	HR	HB	BB	IB	SO	WP	BK
Aase	4-4	2.34	39	0	0	0	11	65.1	56	17	17	4	0	24	2	38	2	0
D'Acquisto	0-0	10.71	6	0	0	0	0	19.1	26	24	23	2	1	12	0	8	1	0
Forsch	11-7	2.88	20	20	10	4★	0	153	143	54	49	7	4	27	2	55	0	0
Frost	1-8	5.51	12	9	0	0	0	47.1	44	30	29	3	1	19	0	16	1	0
Hassler	4-3	3.21	42	0	0	0	5	75.2	72	29	27	8	0	33	8	44	3	0
Jefferson	2-4	3.62	26	5	0	0	0	77	80	39	31	4	2	24	4	27	4	3
Kison	1-1	3.48	11	4	0	0	0	44	40	18	17	8	0	14	1	19	1	0
Mahler	0-0	0.00	6	0	0	0	0	6.1	1	0	0	0	0	2	0	5	0	0
Martinez	0-0	3.00	2	0	0	2	0	6	5	2	2	1	0	3	0	4	0	0
Moreno	1-3	2.87	8	4	1	0	0	31.1	27	10	10	2	0	14	0	12	1	0
Rau	1-2	8.71	3	3	0	0	0	10.1	14	10	10	2	0	4	0	3	0	0
Renko	8-4	3.44	22	15	0	0	1	102	93	40	39	7	1	42	1	50	0	0
Sanchez	0-2	2.94	17	0	0	0	2	33.2	39	16	11	4	1	11	0	13	1	0
Travers	0-1	8.38	4	4	0	0	0	9.2	14	11	9	2	0	4	0	5	0	0
Witt	8-9	3.21	22	21	7	1	0	129	123	60	47	9	11★	47	4	75	2	0
Zahn	10-11	4.41	25	25	9	0	0	161.1	181	93★	79★	18★	0	43	2	52	2	2
TOTALS	51-59	3.71	110	110	27	8	19	971.1	958	453	400	81	21	323	24	426	18	5
OPP.	59-51	3.83	110	110	33	4	22	976.2	944	476	416	97	29	393	_	571	31	6

WIN STREAK: 5, May 9-14

LOSING STREAK: 8, Sept. 5-12



4 /	١.		A 1	M.	\sim				A T.	71		\sim
- 11	4X		ΔΙ	v	14	ы		ĸ	AT'		N	14
- 10	JU	_	nı	ч	u	-	Lu	\mathbf{v}	пι.		11	u

PLAYER	AVG	G	AB	R	н	TB	28	3B	HR	RBI	SH	SF	HP	BB	IBB	50	SB	CS
Adams	.143	8	14	1	2	2	0	0	0	0	1	0	1	0	0	2	1	0
Baylor	.263	157	608	80	160	258	24	1	24	93	0	8	7	57	7	69	10	4
Beniquez	.265	112	196	25	52	76	11	2	3	24	16	0	1	15	1	21	3	0
Boone	.256	143	472	42	121	159	17	0	7	58	23	5	0	39	2	34	0	2
Burleson	.156	11	45	4	7	8	1	0	0	2	2	0	0	6	2	3	0	0
Carew	.319	138	523	88	167	211	25	5	3	44	16	4	2	67	5	49	10	17
Clark	.211	102	90	11	19	26	1	0	2	8	2	1	0	0	0	29	1	0
DeCinces	.301	153	575	94	173	315	42	5	30	97	4	9	1	66	7	80	7	5
Downing	.281	158	623	109	175	300	37	2	28	84	3	8	5	86	1	58	2	1
Ferguson	.226	36	84	10	19	30	2	0	3	8	1	0	0	12	0	19	0	0
Foli	.252	150	480	46	121	148	14	2	3	56	26★	6	2	14	1	22	2	4
Grich	.261	145	506	74	132	227	28	5	19	65	6	3	8	82	3	109	3	3
Jackson, Re.	.275	153	530	92	146	282	17	1	39★	101	0	4	2	85	12	156★	4	5
Jackson, Ro.	.331	53	142	15	47	59	6	0	2	19	4	1	2	10	0	12	0	1
Kelleher	.163	34	49	9	8	9	1	0	0	1	3	0	1	5	0	5	1	1
Lynn	.299	138	472	89	141	244	38	1	21	86	5	7	3	58	4	72	7	8
Moreno	.000	11	3	3	0	0	0	0	0	0	0	0	0	2	0	0	0	2
Pettis	.200	10	5	5	1	4	0	0	1	1	0	0	0	0	0	2	0	0
Sconiers	.154	12	13	0	2	2	0	0	0	2	0	0	0	2	0	1	0	0
Wilfong	.245	55	102	17	25	36	4	2	1	11	2	0	0	7	1	17	4	0
TOTALS	.274	162	5532	814	1518	2396	268	26	186	760	114	56	35	613	46	760	55	53
OPP.	.259	162	5555	670	1436	2148	250	45	124	640	47	32	42	482	_	_	66	_

1982 ANGELS DESIGNATED HITTERS

PLAYER	AVG	G	AB	R	H	TB	2B	3B	HR	RBI	SH	SF	HP	BB	IBB	SO	SB	CS
Baylor	.263	155	608	79	160	258	24	1	24	93	0	8	7	55	7	69	10	4
Grich	.000	1	4	0	0	0	0	0	0	0	0	0	0	0	0	1	0	0
Jackson, Re.	.238	5	21	5	5	15	1	0	3	10	0	0	0	3	0	5	0	0
Moreno	.000	1	0	0	0	0	0	0	0	0	0	0	0	1	0	0	0	0
Sconiers	.000	1	1	0	0	0	0	0	0	0	0	0	0	0	0	0	0	0
Wilfong	.333	1	3	1	1	1	0	0	0	0	0	0	0	2	0	0	0	0
TOTALC	261	163	627	OF.	166	274	25	- 1	27	102	_		7	61	7	75	10	

1982 ANGELS PITCHING

PITCHER	W-L	ERA	G	GS	CG	SHO	SV	IP	н	R	ER	HR	НВ	BB	IB	SO	WP	BK
Aase	3-3	3.46	24	0	0	0	4	52	45	20	20	5	0	23	2	40	2	0
Bahnsen	0-1	4.66	7	0	0	0	0	9.2	13	6	5	0	0	8	1	5	0	0
Corbett	1-7	5.05	33	0	0	0	8	57	46	32	32	8	0	25	5	37	2	1
Curtis	0-1	6.00	8	0	0	0	1	12	16	8	8	0	0	3	2	10	2	0
Forsch	13-11	3.87	37	35	12	4	0	228	225	108	98	25	11	57	2	73	1	0
Goltz	8-5	4.08	28	7	1	0	3	86	82	43	39	4	1	32	1	49	2	0
Hassler	2-1	2.78	54	0	0	0	4	71.1	58	24	22	5	4	40	5	38	4	1
John	4-2	3.86	7	7	1	0	0	35	49	18	15	4	0	5	0	14	2	0
Kison	10-5	3.17	33	16	3	1	1	142	120	54	50	15	5	44	3	86	5	0
Mahler	2-0	1.13	6	0	0	0	0	8	9	1	1	0	0	6	1	5	0	0
Moreno	3-7	4.74	13	8	2	0	1	49.1	55	31	26	7	1	23	0	22	2	0
Renko	11-6	4.44	31	23	4	0	0	156	163	78	77	17	1	51	0	81	3	0
Sanchez	7-4	3.21	46	0	0	0	5	92.2	89	36	33	3	7	34	4	58	1	1
Steirer	1-0	3.76	10	1	0	0	0	26.1	25	14	11	2	1	11	0	14	0	0
Tiant	2-2	5.76	6	5	0	0	0	29.2	39	20	19	3	0	8	0	30	0	0
Witt	8-6	3.51	33	26	5	1	0	179.2	177	77	70	8	7	47	2	85	8	1
Zahn	18-8	3.73	34	34	12	4	0	229.1	225	100	95	18	4	65	5	81	2	0
TOTALS	93-69	3.82	162	162	40	10	27	1464	1436	670	621	124	42	482	33	728	36	4
OPP	69-93	4 58	162	162	24	2	34	1452	1518	814	739	186	25	613	_	760	42	9

WIN STREAK: 7, Apr. 13-19

LOSING STREAK: 8, June 30-July 7



1983 ANGELS BATTING

PLAYER	AVG	G	AB	R	н	ТВ	2B	3B	HR	RBI	SH	SF	HP	ВВ	IBB	so	SB	CS
Adams	.250	58	112	22	28	36	2	0	2	6	3	0	3	5	0	12	1	1
Beniquez	.305	92	315	44	96	120	15	0	3	34	6	1	4	15	0	29	4	2
Boone	.256	142	468	46	120	165	18	0	9	52	10	7	0	24	1	42	4	3
Brown, M.	.231	31	104	12	24	40	5	1	3	9	0	0	0	7	0	20	1	0
Burleson	.286	33	119	22	34	41	7	0	0	11	2	1	0	12	0	12	0	2
Carew	.339	129	472	66	160	194	24	2	2	44	3	3	1	57	9	48	6	7
Clark	.231	76	212	17	49	75	9	1	5	21	3	1	0	9	0	45	0	0
DeCinces	.281	95	370	49	104	183	19	3	18	65	1	8	0	32	2	56	2	0
Downing	.246	113	403	68	99	173	15	1	19	53	1	2	5	62	4	59	1	2
Ferguson	.074	12	27	3	2	2	0	0	0	2	1	0	0	5	0	8	0	0
Foli	.252	88	330	29	83	99	10	0	2	29	11	2	1	5	1	18	2	3
Grich	.292	120	387	65	113	178	17	0	16	62	4	3	7	76	2	62	2	4
Jackson, Re.	.194	116	397	43	77	135	14	1	14	49	0	5	4	52	5	140	0	2
Jackson, Ro.	.230	102	348	41	80	122	16	1	8	39	1	0	3	27	2	33	2	2
Lubratich	.218	57	156	12	34	43	9	0	0	7	13	1	0	4	0	17	0	1
Lynn	.272	117	437	56	119	211	20	3	22	74	0	6	2	55	10	83	2	2
Narron	.136	10	22	1	3	6	0	0	1	4	0	0	0	1	0	3	0	0
O'Berry	.167	26	60	7	10	14	1	0	1	5	2	0	0	3	0	11	0	0
Pettis	.294	22	85	19	25	42	2	3	3	6	1	0	0	7	0	15	8	3
Schofield	.204	21	54	4	11	22	2	0	3	4	1	0	1	6	0	8	0	0
Sconiers	.274	106	314	49	86	135	19	3	8	46	2	1	0	17	2	41	4	2
Valentine	.240	86	271	30	65	118	10	2	13	43	1	4	0	18	0	48	2	1
Wilfong	.254	65	177	17	45	60	7	1	2	17	2	1	0	10	1	25	0	2
TOTALS	.260	162	5640	722	1467	2214	241	22	154	682	68	46	31	509	39	835	41	39
OPP	284	162	5760	779	1636	2393	297	35	130	725	57	50	30	496	71	668	83	61

1983 ANGELS DESIGNATED HITTERS

PLAYER	AVG	G	AB	R	Н	TB	2B	3B	HR	RBI	SH	SF	HP	BB	IBB	so	SB	CS
Beniquez	.300	6	20	6	6	6	0	0	0	2	2	0	0	0	0	3	0	0
Carew	.370	24	100	10	37	42	2	0	1	12	0	1	0	14	3	11	1	3
Clark	.333	2	6	1	2	5	0	0	1	2	0	0	0	1	0	1	0	0
DeCinces	.225	10	40	1	9	9	0	0	0	1	0	0	0	2	0	4	0	0
Downing	.255	26	98	18	25	42	2	0	5	10	0	1	1	14	2	11	0	1
Jackson, Re.	.176	62	227	23	40	64	9	0	5	23	0	3	2	34	3	85	0	1
Jackson, Ro.	.289	16	38	6	11	21	1	0	3	11	0	0	0	5	0	8	0	0
Lynn	.375	2	8	2	3	9	0	0	2	2	0	0	0	1	0	2	0	0
Narron	.250	1	4	0	1	1	0	0	0	2	0	0	0	0	0	0	0	0
Sconiers	.309	27	94	17	29	48	7	0	4	17	0	0	0	5	1	13	1	1
TOTALS	.257	162	635	84	163	247	21	0	21	82	2	5	3	76	9	138	2	6

1983 ANGELS PITCHING

PITCHER	W-L	ERA	G	GS	CG	SHO	SV	IP	н	R	ER	HR	НВ	BB	IB	SO	WP	BK
Brown, C.	1-1	7.31	10	0	0	0	0	16	25	13	13	1	0	4	1	7	1	0
Brown, S.	2-3	3.52	12	4	2	1	0	46	45	19	18	4	0	16	1	23	0	0
Corbett	1-1	3.63	11	0	0	0	0	17.1	26	10	7	1	1	4	2	18	0	0
Curtis	1-2	3.80	37	3	0	0	5	90	89	44	38	5	2	40	11	36	8	0
Forsch	11-12	4.06	31	31	11	1	0	219.1	226	107	99	21	4	61	6	81	6	0
Goltz	0-6	6.22	15	6	0	0	0	63.2	81	48	44	10	1	37	2	27	1	1
Hassler	0-5	5.45	42	0	0	0	4	36.1	42	22	22	2	0	17	8	20	5	0
John	11-13	4.33	34	34	9	0	0	234.2	287	126	113	20	2	49	5	65	11	0
Kison	11-5	4.05	26	17	4	1	2	126.2	128	59	57	13	4	43	4	83	0	0
Lacey	1-2	5.19	8	0	0	0	0	8.2	12	5	5	1	0	0	0	7	0	0
McLaughlin	2-4	5.17	16	7	0	0	0	55.2	63	32	32	3	2	22	3	45	0	0
Sanchez	10-8	3.66	56	1	0	0	7	98.1	92	42	40	6	3	40	14	49	2	0
Steirer	3-2	4.82	19	5	0	0	0	61.2	77	40	33	3	3	18	4	25	1	0
Travers	0-3	5.91	10	7	0	0	0	42.2	58	32	28	4	2	19	1	24	4	0
Witt	7-14	4.91	43	19	2	0	5	154	173	90	84	14	6	75	7	77	8	0
Zahn	9-11	3.33	29	28	11	3	0	203	212	90	75	22	0	51	2	81	4	0
TOTALS	70-92	4.32	162	162	39	7	23	1474	1636	779	708	130	30	496	72	668	51	1
OPP.	92-70	3.93	162	162	35	11	37	1483.1	1467	722	648	154	31	509	_	835	35	5







		LS B	

PLAYER	AVG	G	AB	R	Н	TB	2B	3B	HR	RBI	SH	SF	HP	BB	IBB	SO	SB	CS
Beniquez	.336	110	354	60	119	160	17	0	8	39	4	3	3	18	0	43	0	3
Boone	.202	139	450	33	91	118	16	1	3	32	6	5	0	25	1	45	3	3
Brown, M.	.284	62	148	19	42	77	8	3	7	22	2	0	0	13	1	23	0	2
Burleson	.000	7	4	2	0	0	0	0	0	0	1	0	0	0	0	2	0	0
Carew	.295	93	329	42	97	116	8	1	3	31	5	4	0	40	1	39	4	3
DeCinces	.269	146	547	77	147	236	23	3	20	82	0	12	0	53	4	79	4	1
Downing	.275	156	539	65	148	249	28	2	23	91	3	9	7	70	3	66	0	4
Grich	.256	116	363	60	93	164	15	1	18	58	6	4	2	57	3	70	2	5
Jackson, Re.	.223	143	525	67	117	213	17	2	25	81	1	0	3	55	7	141	8	4
Jackson, Ro.	.165	33	91	5	15	19	2	1	0	5	1	1	0	7	0	13	0	0
Lynn	.271	142	517	84	140	245	28	4	23	79	2	2	2	77	8	97	2	2
Miller	.171	17	41	5	7	7	0	0	0	1	0	0	0	4	0	9	0	0
Narron	.247	69	150	9	37	51	5	0	3	17	1	2	1	8	1	12	0	0
Pettis	.227	140	397	63	90	119	11	6	2	29	5	1	3	60	1	115	48	17
Picciolo	.202	87	119	18	24	33	6	0	1	9	8	1	0	0	0	21	0	1
Schofield	.193	140	400	39	77	105	10	3	4	21	13	0	6	33	0	79	5	2
Sconiers	.244	57	160	14	39	55	4	0	4	17	0	0	0	13	2	17	1	2
Thomas	.138	14	29	3	4	6	0	1	0	2	1	0	0	3	0	4	0	0
Wilfong	.248	108	307	31	76	111	13	2	6	33	6	2	2	20	0	53	3	2
TOTALS	.249	162	5470	696	1363	2084	211	30	150	649	65	46	29	556	32	928	80	51
OPP	271	162	5631	697	1526	2273	256	21	143	655	48	54	27	474	59	754	71	50

1984 ANGELS DESIGNATED HITTERS

PLAYER	AVG	G	AB	R	Н	TB	2B	3B	HR	RBI	SH	SF	HP	BB	IBB	so	SB	CS
Brown, M.	.222	3	9	1	2	3	1	0	0	0	0	0	0	1	0	2	0	0
Carew	.500	1	4	0	2	2	0	0	0	0	0	0	0	1	0	0	0	0
DeCinces	.353	5	17	1	6	7	1	0	0	1	0	0	0	5	0	5	0	0
Downing	.222	21	72	8	16	32	4	0	4	15	1	1	0	7	0	9	0	0
Jackson, Re.	.225	134	507	66	114	208	15	2	25	80	1	0	3	55	6	136	8	4
Sconiers	.250	1	4	0	1	1	0	0	0	0	0	0	0	0	0	0	0	0
Wilfong	.000	1	0	0	0	0	0	0	0	0	0	0	0	0	0	0	0	0
TOTALS	230	162	613	76	141	253	21	2	29	96	2	1	3	69	6	152	9	4

1984 ANGELS PITCHING

PITCHER	W-L	ERA	G	GS	CG	SHO	SV	IP	Н	R	ER	HR	HB	BB	IB	SO	WP	BK
Aase	4-1	1.62	23	0	0	0	8	39	30	7	7	1	0	19	5	28	0	0
Brown, S.	0-1	9.00	3	3	0	0	0	11	16	13	11	0	0	9	1	5	1	0
Cliburn	0-0	13.50	1	0	0	0	0	2	3	3	3	0	0	1	1	1	0	0
Corbett	5-1	2.12	45	1	0	0	4	85	76	22	20	2	2	30	12	48	2	0
Curtis	1-2	4.40	17	0	0	0	0	28	30	16	14	4	0	11	1	18	3	0
Forsch	1-1	2.20	2	2	1	0	0	16	14	4	4	2	0	3	0	10	0	0
John	7-13	4.52	32	29	4	1	0	181.1	223	97	91	15	4	56	3	47	11	0
Kaufman	2-3	4.57	29	1	0	0	1	69	68	37	35	13	0	20	4	41	1	1
Kison	4-5	5.37	20	7	0	0	2	65.1	72	42	39	10	6	28	3	66	4	0
LaCorte	1-2	7.06	13	1	0	0	0	29.1	33	26	23	9	0	13	4	13	2	0
Romanick	12-12	3.76	33	33	8	2	0	229.2	240	107	96	23	4	61	3	87	3	0
Sanchez	9-7	3.33	49	0	0	0	11	83.2	84	34	31	10	3	33	9	62	1	1
Slaton	7-10	4.97	32	22	5	1	0	163.2	192	95	90	22	2	56	5	67	6	0
Smith	0-0	18.00	1	0	0	0	0	1	4	2	2	1	0	0	0	0	0	0
Steirer	0-1	16.88	1	1	0	0	0	2.2	6	5	5	0	0	2	1	2	0	0
Swan	0-1	10.80	2	1	0	0	0	5	8	6	6	3	0	0	0	2	0	0
Witt	15-11	3.47	34	34	9	2	0	246.2	227	103	95	17	5	84	3	196	7	1
Zahn	13-10	3.12	28	28	9	5	0	199.1	200	78	69	11	1	48	4	61	3	0
TOTALS	81-81	3.96	162	162	36	12	26	1458	1526	697	641	143	27	474	59	754	44	3
OPP.	81-81	3.78	162	162	31	12	27	1457.1	1363	696	612	150	29	556	_	928	48	12

WIN STREAK: 5, Apr. 17-22

LOSING STREAK: 7, Aug. 15-21



1985 ANGELS BATTING

PLAYER	AVG	G	AB	R	н	ТВ	2B	3B	HR	RBI	SH	SF	HP	ВВ	IBB	SO	SB	CS
Beniquez	.304	132	411	54	125	172	13	5	8	42	9	1	5	34	3	48	4	3
Boone	.248	150	460	37	114	146	17	0	5	55	16	4	3	37	2	35	1	2
Brown	.268	60	153	23	41	64	9	1	4	20	3	0	1	7	0	21	0	1
Carew	.280	127	443	69	124	153	17	3	2	39	9	1	1	64	9	47	5	5
DeCinces	.244	120	427	50	104	188	22	1	20	78	5	7	2	47	11	71	1	4
Downing	.263	150	520	80	137	222	23	1	20	85	5	4	13	78	3	61	5	3
Gerber	.264	65	91	8	24	29	1	2	0	6	3	1	0	2	0	3	0	3
Grich	.242	144	479	74	116	178	17	3	13	53	8	0	3	81	3	77	3	5
Hendrick	.122	16	41	5	5	12	1	0	2	6	0	1	0	4	1	8	0	0
Howell	.197	43	137	19	27	46	4	0	5	18	4	1	0	16	2	33	1	1
Jackson	.252	143	460	64	116	224	27	0	27	85	0	2	1	78	12	138	1	2
Jones	.231	125	389	66	90	174	17	2	21	67	8	2	0	57	2	82	7	4
Keedy	.500	3	4	1	2	6	1	0	1	1	0	0	0	0	0	0	0	1
Linares	.258	18	43	7	11	22	2	0	3	11	0	1	0	2	0	5	2	0
Miller	.375	51	48	8	18	28	2	1	2	7	0	0	1	1	0	10	0	1
Narron	.220	67	132	12	29	48	4	0	5	14	0	0	0	11	2	17	0	0
Pettis	.257	125	443	67	114	143	10	8	1	32	9	2	0	62	0	125	56	9
Polidor	1.000	2	1	1	1	1	0	0	0	0	0	0	0	0	0	0	0	0
Schofield	.219	147	438	50	96	145	19	3	8	41	12	3	8	35	0	70	11	4
Sconiers	.286	44	98	14	28	42	6	1	2	12	0	3	0	15	0	18	2	1
White	.143	21	7	7	1	1	0	0	0	0	0	0	1	1	0	3	3	1
Wilfong	.189	83	217	16	41	56	3	0	4	13	8	2	0	16	1	32	4	1
TOTALS	.251	162	5442	732	1364	2100	215	31	153	685	99	35	39	648	51	902	106	51
ODD	202	102	FF24	703	1453	2200	252	20	474	C74	40		27	F44	20	767	70	FC

1985 ANGELS DESIGNATED HITTERS

PLAYER	AVG	G	AB	R	н	ТВ	2B	3B	HR	RBI	SH	SF	HP	ВВ	IBB	SO	SB	CS
Beniquez	.281	14	32	4	9	16	1	0	2	6	0	0	1	2	0	7	0	0
Brown	.100	7	10	1	1	1	0	0	0	0	0	0	1	1	0	3	0	0
DeCinces	.071	3	14	1	1	1	0	0	0	0	0	0	0	0	0	2	0	0
Downing	.217	25	83	12	18	30	3	0	3	15	0	1	2	13	0	9	1	0
Gerber	.000	1	0	1	0	0	0	0	0	0	0	0	0	0	0	0	0	0
Grich	.238	6	21	0	5	7	2	0	0	1	1	0	0	1	0	3	1	0
Hendrick	.000	1	3	0	0	0	0	0	0	0	0	0	0	0	0	1	0	0
Jackson	.196	52	168	25	33	65	8	0	8	26	0	2	1	35	9	65	0	2
Jones	.262	43	130	27	34	64	8	2	6	30	1	1	0	19	0	30	1	1
Linares	.250	14	40	6	10	21	2	0	3	10	0	1	0	1	0	4	1	0
Miller	.400	4	10	0	4	4	0	0	0	0	0	0	0	0	0	2	0	1
Narron	.182	7	22	1	4	8	1	0	1	1	0	0	0	1	1	2	0	0
Sconiers	.250	20	68	10	17	27	2	1	2	8	0	2	0	11	0	15	2	1
Wilfong	.000	2	4	0	0	0	0	0	0	0	0	0	0	0	0	0	0	0
TOTALS	225	162	605	88	136	244	27	3	25	97	2	7	- 5	9.4	10	1/13	6	- 5

1985 ANGELS PITCHING

PITCHER	W-L	ERA	G	GS	CG	SHO	SV	IP	Н	R	ER	HR	HB	BB	IB	SO	WP	BK
Candelaria	7-3	3.80	13	13	1	1	0	71	70	33	30	7	3	24	1	53	2	0
Clements	5-0	3.34	41	0	0	0	1	62	47	23	23	4	2	25	2	19	1	0
Cliburn	9-3	2.09	44	0	0	0	6	99	87	25	23	5	1	26	6	48	2	0
Corbett	3-3	4.89	30	0	0	0	0	46	49	33	25	7	1	20	3	24	0	0
Fowlkes	0-0	9.00	2	0	0	0	0	7	8	7	7	4	0	4	0	5	1	0
Holland	0-1	1.48	15	0	0	0	0	24.1	17	4	4	4	0	10	1	14	1	0
John	2-4	4.70	12	6	0	0	0	38.1	51	22	20	3	1	15	1	17	5	0
Kipper	0-1	21.60	2	1	0	0	0	3.1	7	8	8	1	0	3	0	0	0	0
Lugo	3-4	3.69	20	10	1	0	0	83	86	36	34	10	4	29	1	42	2	0
Mack	0-1	15.43	1	1	0	0	0	2.1	8	4	4	0	0	0	0	0	0	0
McCaskill	12-12	4.70	30	29	6	1	0	189.2	189	105	99	23	4	64	1	102	5	0
Moore	8-8	1.92	65	0	0	0	31	103	91	28	22	9	0	21	3	72	2	0
Romanick	14-9	4.11	31	31	6	1	0	195	210	101	89	29	4	62	1	64	2	3
Sanchez	2-0	5.72	26	0	0	0	2	61.1	67	41	39	9	1	27	3	34	2	0
Slaton	6-10	4.37	29	24	1	0	1	148.1	162	82	72	22	2	63	1	60	8	0
Smith	0-0	7.20	4	0	0	0	0	5	5	4	4	1	0	1	0	3	0	0
Sutton	2-2	3.69	5	5	0	0	0	31.2	27	13	13	6	0	8	0	16	0	0
Witt	15-9	3.56	35	35	6	1	0	250	228	115	99	22	4	98	6	180	11	1
Zahn	2-2	4.38	7	7	1	1	0	37	44	19	18	5	0	14	0	14	1	0
TOTALS	90-72	3.91	162	162	22	8	41	1457.1	1453	703	633	171	27	514	30	767	45	4
OPP.	72-90	4.04	162	162	25	10	34	1455.1	1364	732	653	153	39	648	_	902	28	13

WIN STREAK: 6, Apr. 25-30

LOSING STREAK: 5, July 25-30







1986 AI	NGELS B <i>e</i>	ATTING
DI AVED	A1/C	_

PLAYER	AVG	G	AB	R	Н	TB	2B	3B	HR	RBI	SH	SF	HP	BB	IBB	SO	SB	CS
Boone	.222	144	442	48	98	135	12	2	7	49	12	6	0	43	1	30	1	0
Burleson	.284	93	271	35	77	106	14	0	5	29	6	1	1	33	1	32	1	3
DeCinces	.256	140	512	69	131	235	20	3	26	96	2	4	2	52	4	74	2	2
Downing	.267	152	513	90	137	232	27	4	20	95	3	8	17	90	2	84	4	4
Grich	.268	98	313	42	84	129	18	0	9	30	10	1	3	39	1	54	1	3
Hendrick	.272	102	283	45	77	134	13	1	14	47	4	3	1	26	5	41	1	1
Howell	.272	63	151	26	41	71	14	2	4	21	3	2	0	19	0	28	2	0
Jackson	.241	132	419	65	101	171	12	2	18	58	0	3	3	92	11	115	1	1
Jones	.229	126	393	73	90	168	21	3	17	49	7	3	3	64	5	87	10	3
Joyner	.290	154	593	82	172	271	27	3	22	100	10	12	2	57	8	58	5	2
McLemore	.000	5	4	0	0	0	0	0	0	0	1	0	0	1	0	2	0	1
Miller	.228	33	57	6	13	17	2	1	0	4	0	1	0	4	0	8	0	0
Narron	.221	57	95	5	21	29	3	1	1	8	1	1	1	9	0	14	0	0
Pettis	.258	154	539	93	139	185	23	4	5	58	15	5	0	69	2	132	50	13
Polidor	.263	6	19	1	5	6	1	0	0	1	0	0	0	1	0	0	0	0
Ryal	.375	13	32	6	12	18	0	0	2	5	0	0	0	2	1	4	1	0
Schofield	.249	139	458	67	114	182	17	6	13	57	9	9	5	48	2	55	23	5
White	.235	29	51	8	12	18	1	1	1	3	0	0	0	6	0	8	6	0
Wilfong	.219	92	288	25	63	89	11	3	3	33	8	2	2	16	2	34	1	4
TOTALS	.255	162	5433	786	1387	2196	236	36	167	743	91	61	40	671	45	860	109	42
OPP.	.248	162	5476	684	1356	2107	228	32	153	652	41	44	27	478	19	955	61	55

1986 ANGELS DESIGNATED HITTERS

PLAYER	AVG	G	AB	R	н	TB	2B	3B	HR	RBI	SH	SF	HP	BB	IBB	so	SB	CS
Burleson	.275	38	131	18	36	49	4	0	3	12	1	0	0	10	0	18	0	2
DeCinces	.250	3	12	2	3	5	2	0	0	0	0	0	0	0	0	2	0	0
Downing	.243	10	37	6	9	20	3	1	2	5	0	1	1	6	0	8	0	0
Hendrick	.250	4	8	1	2	2	0	0	0	1	0	0	0	1	0	1	0	0
Howell	.000	2	3	1	0	0	0	0	0	0	0	0	0	1	0	0	0	0
Jackson	.236	121	403	63	95	164	11	2	18	54	0	3	3	89	11	113	1	1
Miller	.667	2	3	1	2	3	1	0	0	0	0	0	0	1	0	0	0	0
Narron	.667	2	3	0	2	2	0	0	0	2	0	1	0	1	0	0	0	0
Pettis	.000	1	0	1	0	0	0	0	0	0	0	0	0	0	0	0	0	0
Ryal	.500	2	2	1	1	4	0	0	1	2	0	0	0	0	0	0	0	0
TOTALS	.249	162	602	94	150	249	21	3	24	76	1	5	4	109	11	142	1	3

1986 ANGELS PITCHING

PITCHER	W-L	ERA	G	GS	CG	SHO	SV	IP	н	R	ER	HR	НВ	BB	IB	so	WP	BK
Bryden	2-1	6.55	16	0	0	0	0	34.1	38	25	25	4	2	21	0	25	2	0
Candelaria	10-2	2.55	16	16	1	1	0	91.2	68	30	26	4	3	26	2	81	2	1
Chadwick	0-5	7.24	7	7	0	0	0	27.1	39	26	22	5	1	15	0	9	1	0
Cook	0-2	9.00	5	1	0	0	0	9	13	12	9	3	0	7	1	6	0	0
Corbett	4-2	3.66	46	0	0	0	10	78.2	66	36	32	11	1	22	2	36	2	0
Finley	3-1	3.30	25	0	0	0	0	46.1	40	17	17	2	1	23	1	37	2	0
Fischer	0-0	4.24	9	0	0	0	0	17	18	8	8	4	0	8	2	7	0	1
Forsch	0-1	9.53	10	0	0	0	1	17	24	21	18	4	2	10	0	13	0	0
Forster	4-1	3.51	41	0	0	0	5	41	47	18	16	2	3	17	1	28	0	0
Fraser	0-0	8.31	1	1	0	0	0	4	6	4	4	0	0	1	0	2	0	0
Lucas	4-1	3.15	27	0	0	0	2	45.2	45	19	16	1	0	6	0	31	5	0
Lugo	1-1	3.80	6	3	0	0	0	21.1	21	9	9	4	0	6	0	9	0	0
McCaskill	17-10	3.36	34	33	10	2	0	246.1	207	98	92	19	5	92	1	202	10	2
Moore	4-5	2.97	49	0	0	0	21	72.2	60	28	24	10	0	22	4	53	4	1
Romanick	5-8	5.50	18	18	1	1	0	106.1	124	68	65	13	0	44	0	38	4	0
Ruhle	1-3	4.15	16	3	0	0	1	47.2	46	25	22	5	1	7	0	23	1	0
Slaton	4-6	5.65	14	12	0	0	0	73.1	84	52	46	9	2	29	4	31	1	0
Sutton	15-11	3.74	34	34	3	1	0	207	192	93	86	31	3	49	2	116	4	1
Witt	18-10	2.84	34	34	14	3	0	269	218	95	85	22	3	73	2	208	6	0
TOTALS	92-70	3.84	408	162	29	12	40	1456	1356	684	621	153	27	478	19	955	44	6
OPP.	70-92	4.38	162	162	27	10	30	1443	1387	786	702	167	40	671	_	860	48	11

WIN STREAK: 7, Aug. 24-31

LOSING STREAK: 5, May 21-25

YEAR BY YEAR STATISTICAL REVIEW



1987 ANGELS BATTING

PLAYER	AVG	G	AB	R	Н	TB	2B	3B	HR	RBI	SH	SF	HP	BB	IBB	SO	SB	CS
Armas	.198	28	81	8	16	30	3	1	3	9	1	1	0	1	0	11	1	0
Boone	.242	128	389	42	94	121	18	0	3	33	14	3	1	35	0	36	0	2
Buckner	.306	57	183	16	56	79	12	1	3	32	1	1	0	9	1	7	1	0
DeCinces	.234	133	453	65	106	177	23	0	16	63	2	3	2	70	6	87	3	4
Downing	.272	155	567	110	154	276	29	3	29	77	2	3	17	106	6	85	5	5
Eppard	.333	8	9	2	3	3	0	0	0	0	0	0	0	2	0	0	0	0
Fimple	.200	13	10	1	2	2	0	0	0	1	0	0	0	1	0	2	0	0
Hendrick	.241	65	162	14	39	64	10	0	5	25	0	0	0	14	1	18	0	0
Howell	.245	138	449	64	110	207	18	5	23	64	1	2	2	57	4	118	4	3
Jones	.245	85	192	25	47	83	8	2	8	28	1	0	0	20	2	38	2	1
Joyner	.285	149	564	100	161	298	33	1	34	117	2	10	5	72	12	64	8	2
McLemore	.236	138	433	61	102	130	13	3	3	41	15	3	0	48	0	72	25	8
Miller	.241	53	108	14	26	43	5	0	4	16	2	3	2	9	0	13	1	0
Pettis	.208	133	394	49	82	102	13	2	1	17	1	0	1	52	0	124	24	5
Polidor	.263	63	137	12	36	45	3	0	2	15	0	1	1	2	0	15	0	0
Ray	.346	30	127	16	44	55	11	0	0	15	1	1	0	3	0	10	0	0
Ryal	.200	58	100	7	20	41	6	0	5	18	1	0	0	3	1	15	0	0
Schofield	.251	134	479	52	120	170	17	3	9	46	10	3	2	37	0	63	19	3
White	.263	159	639	103	168	283	33	5	24	87	14	2	2	39	2	135	32	11
Wilson	.500	7	2	5	1	1	0	0	0	0	1	0	0	1	0	0	0	0
Wynegar	.207	31	92	4	19	21	2	0	0	5	1	0	0	9	0	13	0	0
TOTALS	.252	162	5570	770	1406	2231	257	26	172	709	70	36	35	590	35	926	125	44
ODD	204	103	FCOO	003	1 401	2400	242	24	212	755		24	22	F04	20	044	72	

1987 ANGELS DESIGNATED HITTERS

PLAYER	AVG	G	AB	R	н	TB	2B	3B	HR	RBI	SH	SF	HP	BB	IBB	SO	SB	CS
Boone	1.000	1	1	0	1	1	0	0	0	0	0	0	0	0	0	0	0	0
Buckner	.275	39	149	14	41	60	10	0	3	23	1	1	0	9	1	5	1	0
DeCinces	.000	1	1	0	0	0	0	0	0	0	0	0	0	0	0	1	0	0
Downing	.273	118	444	85	121	221	22	3	24	63	2	2	12	84	4	63	2	4
Hendrick	.000	5	4	0	0	0	0	0	0	0	0	0	0	0	0	0	0	0
Jones	.667	3	3	0	2	2	0	0	0	0	0	0	0	2	0	0	0	0
McLemore	.000	3	1	1	0	0	0	0	0	0	0	0	0	0	0	1	0	1
Miller	_	1	_	1	0	0	0	0	0	0	0	0	0	0	0	0	0	0
Ray	.500	1	4	1	2	2	0	0	0	0	0	0	0	0	0	0	0	0
Ryal	.235	5	17	2	4	8	1	0	1	2	0	0	0	0	0	3	0	0
Schofield	.750	1	4	0	3	5	2	0	0	1	0	0	0	0	0	1	0	0
Wilson	1.000	2	1	2	1	1	0	0	0	0	0	0	0	0	0	0	0	0
Wynegar	.000	1	1	0	0	0	0	0	0	0	0	0	0	0	0	0	0	0
TOTALS	279	162	620	106	175	200	25	2	20	90	2	2	12	OE.		7/	2	

1987 ANGELS PITCHING

PITCHER	W-L	ERA	G	GS	CG	SHO	SV	IP	н	R	ER	HR	НВ	ВВ	IB	SO	WP	ВК
Buice	6-7	3.39	57	0	0	0	17	114	87	45	43	12	2	40	3	109	3	0
Candelaria	8-6	4.71	20	20	0	0	0	116.2	127	70	61	17	1	20	0	74	0	0
Cook	1-2	5.50	16	1	0	0	0	34.1	34	21	21	7	0	18	0	27	3	1
Finley	2-7	4.67	35	3	0	0	0	90.2	102	54	47	7	3	43	3	63	4	3
Fraser	10-10	3.92	36	23	5	1	1	176.2	160	85	77	26	6	63	3	106	12	1
Garcia	0-0	16.20	1	0	0	0	0	1.2	3	4	3	0	0	3	0	0	1	0
Harvey	0-0	0.00	3	0	0	0	0	5	6	0	0	0	0	2	0	3	3	0
Lazorko	5-6	4.59	26	11	2	0	0	117.2	108	68	60	20	2	44	5	55	3	1
Lucas	1-5	3.63	48	0	0	0	3	74.1	66	41	30	7	2	35	5	44	3	1
Lugo	0-2	9.32	7	5	0	0	0	28	42	34	29	8	0	18	0	24	3	0
McCaskill	4-6	5.67	14	13	1	1	0	74.2	84	52	47	14	2	34	0	56	1	0
Minton	5-4	3.08	41	0	0	0	10	76	71	28	26	4	1	29	4	35	2	0
Moore	2-2	2.70	14	0	0	0	5	26.2	28	12	8	2	0	13	2	17	0	0
Reuss	4-5	5.25	17	16	1	1	0	82.1	112	60	48	16	2	17	1	37	3	0
Sutton	11-11	4.70	35	34	1	0	0	191.2	199	101	100	38	7	41	0	99	7	0
Witt	16-14	4.01	36	36	10	0	0	247	252	128	110	34	4	84	4	192	6	0
TOTALS	75-87	4.38	162	162	20	7	36	1457.1	1481	803	709	212	32	504	30	941	54	7
OPP.	87-75	4.19	162	162	25	11	36	1462	1406	770	681	172	35	590	35	926	58	15

WIN STREAK: 8, June 21-29

LOSING STREAK: 9, May 22-31







1	O	0	o	٨	M	r	С	IS	D	V.	TI	ш	M	r	
1	ı	a	ñ	А	N	u	п		١n	А	ш	ш	N	h	

FLATER	AVG	u	AD	IN.	- "	10	20	30	ш	NDI	311	31	HF	טט	IDD	30	30	C
Armas	.272	120	368	42	100	163	20	2	13	49	1	2	0	22	0	87	1	3
Bichette	.261	21	46	1	12	14	2	0	0	8	0	4	0	0	0	7	0	0
Boone	.295	122	352	38	104	136	17	0	5	39	9	0	2	29	2	26	2	2
Bosley	.280	35	75	9	21	26	5	0	0	7	1	3	0	6	0	12	1	1
Brown	.220	18	50	4	11	13	2	0	0	3	1	0	0	1	0	12	0	0
Buckner	.209	19	43	1	9	9	0	0	0	9	0	1	0	4	0	0	2	0
Davis, C.	.268	158	600	81	161	259	29	3	21	93	1	10	0	56	14	118	9	10
Davis, D.	.000	6	12	1	0	0	0	0	0	0	0	0	1	0	0	3	0	0
Dorsett	.091	7	11	0	1	1	0	0	0	2	0	0	0	1	0	5	0	0
Downing	.242	135	484	80	117	214	18	2	25	64	5	6	14	81	5	63	3	4
Eppard	.283	56	113	7	32	37	3	1	0	14	2	0	0	11	0	15	0	0
Hendrick	.244	69	127	12	31	41	1	0	3	19	1	3	1	7	1	20	0	1
Howell	.254	154	500	59	127	211	32	2	16	63	4	2	6	46	8	130	2	6
Joyner	.295	158	597	81	176	250	31	2	13	85	0	6	5	55	14	51	8	2
McLemore	.240	77	233	38	56	77	11	2	2	16	5	2	0	25	0	28	13	7
Miller	.221	70	140	21	31	43	4	1	2	7	3	0	5	9	0	29	2	1
Noboa	.063	21	16	4	1	1	0	0	0	0	0	0	0	0	0	1	0	0
Polidor	.148	54	81	4	12	15	3	0	0	4	3	0	0	3	0	11	0	0
Ramos	.133	10	15	3	2	2	0	0	0	0	0	0	0	0	0	0	0	0
Ray	.306	153	602	75	184	258	42	7	6	83	9	8	4	36	2	38	4	1
Redfield	.000	1	2	0	0	0	0	0	0	0	0	0	0	0	0	0	0	0
Schofield	.239	155	527	61	126	167	11	6	6	34	11	2	9	40	0	57	20	5
Walker	.154	33	78	8	12	13	1	0	0	2	2	0	0	6	0	15	2	1
White	.259	122	455	76	118	177	22	2	11	51	5	1	2	23	1	84	17	8
Wynegar	.255	27	55	8	14	23	4	1	1	8	0	2	0	8	1	7	0	0
TOTALS	.261	162	5582	714	1458	2150	258	31	124	660	63	52	49	469	48	819	86	52
ODD	270	163	FFCO	771	1502	2225	353	27	125	711	E2	67	42	ECO	67	017	00	C A

1988 ANGELS DESIGNATED HITTERS

PLAYER	AVG	G	AB	R	Н	ТВ	2B	3B	HR	RBI	SH	SF	HP	BB	IBB	SO	SB	CS
Armas	.091	5	11	1	1	4	0	0	1	1	0	0	0	2	0	2	0	0
Bosley	.250	2	4	1	1	1	0	0	0	0	0	0	0	1	0	1	0	0
Buckner	.184	11	38	1	7	7	0	0	0	3	0	0	0	2	0	0	2	0
Davis, C.	.154	3	13	2	2	5	0	0	1	2	0	0	0	0	0	4	0	0
Downing	.241	132	481	80	116	213	18	2	25	64	5	6	14	81	5	63	3	4
Eppard	.310	10	29	3	9	9	0	0	0	4	1	0	0	2	0	4	0	0
Hendrick	.143	3	7	1	1	1	0	0	0	1	0	0	0	1	1	2	0	0
McLemore	.000	1	1	1	0	0	0	0	0	0	0	0	0	0	0	0	0	0
Miller	.000	1	1	0	0	0	0	0	0	0	0	0	0	0	0	0	0	0
Polidor	.000	1	0	0	0	0	0	0	0	0	0	0	0	0	0	0	0	0
Ray	.304	6	23	1	7	9	2	0	0	5	0	0	0	2	0	2	0	0
TOTALS	227	162	600	01	144	240	20	2	27	90	-		14	01		70		

1988 ANGELS PITCHING

PITCHER	W-L	ERA	G	GS	CG	SHO	SV	IP	Н	R	ER	HR	HB	BB	IB	SO	WP	BK
Buice	2-4	5.88	32	0	0	0	3	41.1	45	29	27	5	0	19	3	38	3	2
Clark	6-6	5.07	15	15	2	1	0	94	120	54	53	8	0	31	6	39	5	2
Cliburn	4-2	4.07	40	1	0	0	0	84	83	45	38	11	6	32	6	42	1	4
Cook	0-1	4.91	3	0	0	0	0	3.2	4	2	2	0	1	1	0	2	1	0
Corbett	2-1	4.14	34	0	0	0	1	45.2	47	23	21	2	0	23	3	28	2	0
DiMichele	0-0	9.64	4	0	0	0	0	4.2	5	5	5	2	0	2	0	1	0	1
Finley	9-15	4.17	31	31	2	0	0	194.1	191	95	90	15	6	82	7	111	5	8
Fraser	12-13	5.41	34	32	2	0	0	194.2	203	129	117	33	9	80	7	86	12	6
Harvey	7-5	2.13	50	0	0	0	17	76	59	22	18	4	1	20	6	67	4	1
Krawczyk	0-1	4.81	14	1	0	0	1	24.1	29	13	13	2	2	8	1	17	2	0
Lazorko	0-1	3.35	10	3	0	0	0	37.2	37	15	14	5	1	16	0	19	0	1
Lovelace	0-0	13.50	3	0	0	0	0	1.1	2	2	2	1	0	3	0	0	0	0
Lugo	0-0	9.00	1	0	0	0	0	2	2	2	2	1	0	1	0	1	0	0
McCaskill	8-6	4.31	23	23	4	2	0	146.1	155	78	70	9	1	61	3	98	13	2
Minton	4-5	2.85	44	0	0	0	7	79	67	37	25	1	3	34	10	46	4	1
Monteleone	0-0	0.00	3	0	0	0	0	4.1	4	0	0	0	1	1	1	3	0	1
Moore	5-2	4.91	27	0	0	0	4	33	48	20	18	4	0	8	2	22	2	4
Petry	3-9	4.38	22	22	4	1	0	139.2	139	70	68	18	6	59	5	64	5	2
Witt	13-16	4.15	34	34	12	2	0	249.2	263	130	115	14	5	87	7	133	9	2
TOTALS	75-87	4.32	162	162	26	9	33	1455.2	1503	771	698	135	42	568	67	817	68	37
OPP.	87-75	3.89	162	162	26	7	48	1460.2	1458	714	632	124	49	469	48	819	35	43

WIN STREAK: 7, July 6-15 & July 27-Aug. 2

LOSING STREAK: 12, Sept. 19-Oct. 2



				ΔTT	

PLAYER	AVG	G	AB	R	Н	TB	2B	3B	HR	RBI	SH	SF	HP	BB	IBB	SO	SB	CS
Anderson	.229	86	223	27	51	59	6	1	0	17	6	1	1	17	0	42	1	2
Armas	.257	60	202	22	52	94	7	1	11	30	0	2	0	7	2	48	0	0
Bichette	.210	48	138	13	29	45	7	0	3	15	0	2	0	6	0	24	3	0
Brady	.500	2	2	0	1	2	1	0	0	1	0	0	0	0	0	1	0	0
Davis	.271	154	560	81	152	244	24	1	22	90	3	6	0	61	12	109	3	0
DiSarcina	.000	2	0	0	0	0	0	0	0	0	0	0	0	0	0	0	0	0
Downing	.283	142	544	59	154	225	25	2	14	59	0	4	6	56	3	87	0	2
Eppard	.250	12	12	0	3	3	0	0	0	2	0	0	0	1	0	4	0	0
Hoffman	.212	48	104	9	22	28	3	0	1	3	4	0	1	3	0	13	0	2
Howell	.228	144	474	56	108	195	19	4	20	52	3	1	3	52	9	125	0	3
Joyner	.282	159	593	78	167	249	30	2	16	79	1	8	6	46	7	58	3	2
McLemore	.243	32	103	12	25	30	3	1	0	14	3	1	1	7	0	19	6	1
Orton	.179	16	39	4	7	8	1	0	0	4	1	0	0	2	0	17	0	0
Parrish	.238	124	433	48	103	168	12	1	17	50	1	4	2	42	6	104	1	1
Ray	.289	134	530	52	153	190	16	3	5	62	4	12	0	36	3	30	6	3
Rose	.211	14	38	4	8	16	1	2	1	3	1	0	1	2	0	10	0	0
Schofield	.228	91	302	42	69	96	11	2	4	26	11	2	3	28	0	47	9	3
Schroeder	.203	41	138	16	28	48	2	0	6	15	3	0	0	3	0	44	0	0
Tingley	.333	4	3	0	1	1	0	0	0	0	0	0	0	1	0	0	0	0
Venable	.358	20	53	7	19	23	4	0	0	4	3	0	0	1	0	16	0	0
Washington	.273	110	418	53	114	179	18	4	13	42	3	1	2	27	3	84	13	5
White	.245	156	636	86	156	236	18	13	12	56	7	2	2	31	3	129	44	16
TOTALS	.256	162	5545	669	1422	2139	208	37	145	624	54	46	28	429	48	1011	89	40
OPP.	.253	162	5470	578	1384	1968	201	22	113	551	54	50	29	465	19	897	111	42

1989 ANGELS DESIGNATED HITTERS

PLAYER	AVG	G	AB	R	н	TB	2B	3B	HR	RBI	SH	SF	HP	ВВ	IBB	so	SB	CS
Anderson	.333	1	3	0	1	1	0	0	0	1	1	0	0	0	0	0	0	0
Armas	.278	6	18	4	5	13	2	0	2	4	0	1	0	1	1	4	0	0
Davis	.227	6	22	1	5	8	3	0	0	2	0	0	0	2	0	7	0	0
Downing	.284	141	543	59	154	225	25	2	14	59	0	4	6	56	3	87	0	2
Hoffman	.000	1	4	0	0	0	0	0	0	0	0	0	0	0	0	0	0	0
Parrish	.250	2	8	0	2	4	2	0	0	2	0	0	0	0	0	1	0	0
Washington	.214	7	28	2	6	8	0	1	0	3	0	0	0	2	0	5	0	0
White	.000	1	0	1	0	0	0	0	0	0	0	0	0	0	0	0	0	0
TOTALS	277	162	629	67	174	260	32	3	16	72	1	- 5	6	61	4	105	n	

1989 ANGELS PITCHING

PITCHER	W-L	ERA	G	GS	CG	SHO	SV	IP	Н	R	ER	HR	HB	BB	IB	SO	WP	BK
Abbott	12-12	3.92	29	29	4	2	0	181.1	190	95	79	13	4	74	3	115	8	2
Blyleven	17-5	2.73	33	33	8	5	0	241	225	76	73	14	8	44	2	131	2	0
Clark	0-2	4.91	4	2	0	0	0	11	13	8	6	0	0	3	0	7	2	1
Corbett	0-0	3.38	4	0	0	0	0	5.1	3	2	2	1	0	1	0	3	0	0
Fetters	0-0	8.10	1	0	0	0	0	3.1	5	4	3	1	0	1	0	4	2	0
Finley	16-9	2.57	29	29	9	1	0	199.2	171	64	57	13	2	82	0	156	4	2
Fraser	4-7	3.24	44	0	0	0	2	91.2	80	33	33	6	5	23	4	46	5	0
Harvey	3-3	3.44	51	0	0	0	25	55	36	21	21	6	0	41	1	78	5	0
McCaskill	15-10	2.93	32	32	6	4	0	212	202	73	69	16	3	59	1	107	7	2
McClure	6-1	1.55	48	0	0	0	3	52.1	39	14	9	2	1	15	1	36	2	2
Minton	4-3	2.20	62	0	0	0	8	90	76	22	22	4	2	37	4	42	3	0
Monteleone	2-2	3.18	24	0	0	0	0	39.2	39	15	14	3	1	13	1	27	2	0
Petry	3-2	5.47	19	4	0	0	0	51	53	32	31	8	1	23	0	21	2	0
Witt	9-15	4.54	33	33	5	0	0	220	252	119	111	26	2	48	1	123	7	0
TOTALS	91-71	3.28	162	162	32	20	38	1454.1	1384	578	530	113	29	465	19	897	51	9
OPP.	71-91	3.67	162	162	32	9	35	1447.2	1422	669	591	145	28	429	48	1011	47	11

WIN STREAK: 7, July 18-25

LOSING STREAK: 7, June 7-14







		LS B	

PLAYER	AVG	G	AB	R	Н	TB	2B	3B	HR	RBI	SH	SF	HP	BB	IBB	SO	SB	CS
Anderson	.229	86	223	27	51	59	6	1	0	17	6	1	1	17	0	42	1	2
Bichette	.255	109	349	40	89	151	15	1	15	53	1	2	3	16	1	79	5	2
Coachman	.311	16	45	3	14	17	3	0	0	5	1	0	2	1	0	7	0	1
Davis	.265	113	412	58	109	164	17	1	12	58	0	3	0	61	4	89	1	2
DiSarcina	.140	18	57	8	8	11	1	1	0	0	1	0	0	3	0	10	1	0
Downing	.273	96	330	47	90	154	18	2	14	51	0	4	6	50	2	45	0	0
Hill	.264	103	352	36	93	124	18	2	3	32	6	4	1	29	1	27	1	2
Howell	.228	105	316	35	72	117	19	1	8	33	1	2	1	46	5	61	3	0
Joyner	.268	83	310	35	83	122	15	0	8	41	1	5	1	41	4	34	2	1
McLemore	.146	20	48	4	7	9	2	0	0	2	1	0	0	4	0	9	1	0
Orton	.190	31	84	8	16	24	5	0	1	6	2	0	1	5	0	31	0	1
Parrish	.268	133	470	54	126	212	14	0	24	70	0	2	5	46	4	107	2	2
Polonia	.336	109	381	50	128	159	7	9	2	32	3	3	1	25	1	42	20	14
Ray	.277	105	404	47	112	150	23	0	5	43	3	3	0	19	2	44	2	3
Rose	.385	7	13	5	5	8	0	0	1	2	1	0	0	2	0	1	0	0
Schofield	.255	99	310	41	79	92	8	1	1	18	13	2	2	52	3	61	3	4
Schroeder	.224	18	58	7	13	28	3	0	4	9	0	0	0	1	0	10	0	0
Schu	.268	61	157	19	42	68	8	0	6	14	0	1	0	11	0	25	0	0
Stevens	.214	67	248	28	53	84	10	0	7	32	2	3	0	22	3	75	1	1
Tingley	.000	5	3	0	0	0	0	0	0	0	0	0	0	1	0	0	0	0
Venable	.259	93	189	26	49	76	9	3	4	21	7	2	0	24	2	31	5	1
Washington	.176	12	34	3	6	10	1	0	1	3	0	0	0	2	0	8	1	0
White	.217	125	443	57	96	152	17	3	11	44	10	3	3	44	5	116	21	6
Winfield	.275	112	414	63	114	193	18	2	19	72	1	6	1	48	3	68	0	15
TOTALS	.260	162	5570	690	1448	2180	237	27	147	646	58	45	28	566	41	1000	69	43
ODD	267	163	EE40	706	1/02	2102	225	24	106	cco	47	AC	20	EAA	25	044	01	60

1990 ANGELS DESIGNATED HITTERS

PLAYER	AVG	G	AB	R	H	TB	2B	3B	HR	RBI	SH	SF	HP	BB	IBB	SO	SB	CS
Coachman	.000	2	5	0	0	0	0	0	0	0	0	0	0	0	0	1	0	0
Davis	.284	60	225	35	64	97	13	1	6	30	0	2	0	34	3	43	0	2
Downing	.280	87	322	47	90	154	18	2	14	51	0	4	6	49	2	44	0	0
Hill	.000	1	1	0	0	0	0	0	0	0	0	0	0	0	0	0	0	0
Parrish	.500	1	4	1	2	4	1	0	0	1	0	0	0	0	0	0	0	0
Polonia	.333	11	45	3	15	16	1	0	0	3	0	0	0	1	0	5	2	3
Ray	.250	1	4	0	1	1	0	0	0	0	0	0	0	0	0	0	0	0
Winfield	.364	3	11	3	4	8	1	0	1	2	0	0	0	4	0	3	0	0
TOTALS	.285	162	617	89	176	280	35	3	21	87	0	7	6	88	5	96	2	5

1990 ANGELS PITCHING

PITCHER	W-L	ERA	G	GS	CG	SHO	SV	IP	н	R	ER	HR	HB	BB	IB	so	WP	BK
Abbott	10-14	4.51	33	33	4	1	0	211.2	246	116	106	16	5	72	6	105	4	3
Bailes	2-0	6.37	27	0	0	0	0	35.1	46	30	25	8	1	20	0	16	0	0
Blyleven	8-7	5.24	23	23	2	0	0	134	163	85	78	15	7	25	0	69	6	0
Clear	0-0	5.87	4	0	0	0	0	7.2	5	7	5	0	2	9	0	6	1	0
Corbett	0-0	9.00	4	0	0	0	0	5	8	5	5	0	0	3	0	2	0	0
Eichhorn	2-5	3.08	60	0	0	0	13	84.2	98	36	29	2	6	23	0	69	2	0
Fetters	1-1	4.12	26	2	0	0	1	67.2	77	33	31	9	2	20	0	35	3	0
Finley	18-9	2.40	32	32	7	2	0	236	210	77	63	17	2	81	3	177	9	0
Fraser	5-4	3.08	45	0	0	0	2	76	69	29	26	4	0	24	3	32	1	0
Grahe	3-4	4.98	8	8	0	0	0	43.1	51	30	24	3	3	23	1	25	1	0
Harvey	4-4	3.22	54	0	0	0	25	64.1	45	24	23	4	0	35	6	82	7	1
Hill	0-0	0.00	1	0	0	0	0	1	0	0	0	0	0	1	0	1	0	0
Langston	10-17	4.40	33	33	5	1	0	223	215	120	109	13	5	104	1	195	8	0
Lewis	1-1	2.20	2	2	1	0	0	16.1	10	4	4	2	0	2	0	9	0	0
McCaskill	12-11	3.25	29	29	2	1	0	174.1	161	77	63	9	2	72	1	78	6	1
McClure	2-0	6.43	11	0	0	0	0	7	7	6	5	0	0	3	0	6	0	1
Minton	1-1	2.35	11	0	0	0	0	15.1	11	4	4	1	1	7	1	4	0	0
Richardson	0-0	0.00	1	0	0	0	0	.1	1	0	0	0	0	0	0	0	0	0
Witt	0-3	1.77	10	0	0	0	1	20.1	19	9	4	1	1	13	2	14	1	0
Young	1-1	3.52	17	0	0	0	0	30.2	40	14	12	2	1	7	1	19	1	0
TOTALS	80-82	3.79	162	162	21	13	42	1454	1482	706	613	106	8	544	25	944	50	6
OPP.	82-80	3.72	162	162	12	6	55	1458.1	1448	690	602	147	28	566	41	1000	41	5

WIN STREAK: 7, May 21-27

LOSING STREAK: 5, May 3-7



		ΔΤΤΙ	

4 3 2 0 3 11	3 2 0	1 0 0	3 5	1 0 0	2 0 0
2 0 3	2	0	5	0	•
0	0	0		-	0
3	·		0	_	
-	3			U	0
11		0	4	0	0
	11	0	55	7	5
1	1	0	5	1	0
33	33	3	104	5	5
24	24	0	43	2	4
30	30	1	21	1	0
11	11	0	11	1	1
52	52	4	66	2	0
0	0	0	0	0	0
0	0	0	1	0	0
10	10	0	17	0	1
29	29	3	91	3	2
35	35	2	117	0	1
52	52	4	74	48	23
3	3	0	13	0	0
50	50	2	69	8	4
14	14	0	26	5	2
6	6	2	12	1	2
8	8	0	34	1	1
11	11	2	30	2	1
56	56	4	109	7	2
448				94	56
	_	111 133 244 300 111 522 0 0 100 299 355 522 3 500 144 6 8 8 111 56	11 0 1 1 0 33 3 24 0 30 1 11 0 52 4 0 0 0 0 29 3 35 2 50 2 14 0 6 2 8 0 11 2 8 0 11 2 8 4 448 28	3 0 4 11 0 55 1 0 5 33 3 104 24 0 43 30 1 21 11 0 11 52 4 66 0 0 0 0 1 10 0 17 29 3 91 35 2 117 52 4 7 3 0 13 50 2 69 14 0 26 6 2 12 8 0 34 11 2 30 448 28 928	3 0 4 0 11 0 55 7 1 0 5 5 7 1 0 5 5 7 1 0 7 5 7 1 0 7 5 7 1 0 8 7 24 0 43 2 30 1 21 1 11 0 11 1 52 4 66 2 0 0 0 0 0 0 0 1 0 17 0 10 0 17 0 29 3 91 3 35 2 117 0 52 4 74 48 3 0 13 0 50 2 69 8 14 0 26 5 6 2 12 1 8 0 34 1 11 2 30 2 56 4 109 7 448 28 928 94

1991 ANGELS DESIGNATED HITTERS

PLAYER	AVG	G	AB	R	Н	TB	2B	3B	HR	RBI	SH	SF	HP	BB	IBB	SO	SB	CS
Abner	.000	3	0	1	0	0	0	0	0	0	0	0	0	0	0	0	0	0
Amaro	.000	1	0	0	0	0	0	0	0	0	0	0	0	0	0	0	0	0
Cron	.000	1	1	0	0	0	0	0	0	0	0	0	0	0	0	0	0	0
Gallagher	1.000	2	2	0	2	3	1	0	0	0	0	0	0	0	0	0	0	0
Howell	.000	1	1	0	0	0	0	0	0	0	0	0	0	0	0	0	0	0
Marshall	.000	1	3	0	0	0	0	0	0	0	0	0	0	0	0	0	0	0
Orton	.000	1	0	0	0	0	0	0	0	0	0	0	0	0	0	0	0	0
Parker	.232	119	466	45	108	167	22	2	11	56	0	3	3	29	3	91	3	2
Parrish	.143	5	2	2	3	6	0	0	1	1	0	0	0	3	0	5	0	0
Polonia	.313	4	16	3	5	5	0	0	0	0	0	0	0	0	0	3	2	1
Sojo	.000	1	0	1	0	0	0	0	0	0	0	0	0	0	0	0	0	0
Venable	.000	3	1	1	0	0	0	0	0	0	0	0	0	0	0	0	0	1
Winfield	.256	34	125	14	32	52	5	0	5	16	1	1	0	16	2	31	3	1
TOTALS	.236	162	636	67	150	223	28	2	17	73	1	4	3	48	5	130	8	5

1991 ANGELS PITCHING

PITCHER	W-L	ERA	G	GS	CG	SHO	SV	IP	Н	R	ER	HR	HB	BB	IB	SO	WP	BK
Abbott, J.	18-11	2.89	34	34	5	1	0	243	222	85	78	14	5	73	6	158	1	4
Abbott, K.	1-2	4.58	5	3	0	0	0	19.2	22	11	10	2	1	13	0	12	1	1
Bailes	1-2	4.18	42	0	0	0	0	51.2	41	26	24	5	4	22	5	41	2	0
Bannister	0-0	3.96	16	0	0	0	0	25	25	12	11	5	0	10	1	16	1	0
Beasley	0-1	3.38	22	0	0	0	0	26.2	26	14	10	2	1	10	1	14	2	0
Eichhorn	3-3	1.98	70	0	0	0	1	81.2	63	21	18	2	2	13	1	49	0	0
Fetters	2-5	4.84	19	4	0	0	0	44.2	53	29	24	4	3	28	2	24	4	0
Finley	18-9	3.80	34	34	4	2	0	227.1	205	102	96	23	8	101	1	171	6	3
Grahe	3-7	4.81	18	10	1	0	0	73	84	43	39	2	3	33	0	40	2	0
Harvey	2-4	1.60	67	0	0	0	46★	78.2	51	20	14	6	1	17	3	101	2	2
Langston	19-8	3.00	34	34	7	0	0	246.1	190	89	82	30	2	96	3	183	6	0
Lewis	3-5	6.27	16	11	0	0	0	60.1	81	43	42	9	2	21	0	37	3	0
McCaskill	10-19★	4.26	30	30	1	0	0	177.2	193	93	84	19	3	66	1	71	6	0
McClure	0-0	9.31	13	0	0	0	0	9.2	13	111	10	3	1	5	0	5	2	1
Robinson	0-3	5.37	39	0	0	0	3	57	56	34	34	9	2	29	4	57	10	0
Valenzuela	0-2	12.15	2	2	0	0	0	6.2	14	10	9	3	0	3	0	5	1	0
Young	1-0	4.26	11	0	0	0	0	12.2	12	6	6	3	0	3	1	6	0	0
TOTALS	81-81	3.69	162	162	18	10	50	1441.2	1351	649	591	141	38	543	29	990	49	11
OPP.	81-81	3.58	162	162	20	15	42	1441.1	1396	653	573	115	38	448	28	928	61	6

WIN STREAK: 5, June 1-6

LOSING STREAK: 7, July 4-13 & July 31-Aug. 6





1992 AN	GELS B	ATTIN	G															
PLAYER	AVG	G	AB	R	н	ТВ	2B	3B	HR	RBI	SH	SF	HP	BB	IBB	SO	SB	CS
Brooks	.216	82	306	28	66	103	13	0	8	36	0	1	1	12	3	46	3	3
Curtis	.259	139	441	59	114	164	16	2	10	46	5	4	6	51	2	71	43	18
Davis	.250	40	104	5	26	34	8	0	0	16	0	1	0	13	2	9	0	0
DiSarcina	.247	157	518	48	128	156	19	0	3	42	5	3	7	20	0	50	9	7
Ducey	.237	31	59	4	14	17	3	0	0	2	0	1	0	5	0	12	2	3
Easley	.258	47	151	14	39	47	5	0	1	12	2	1	3	8	0	26	9	5
Felix	.246	139	509	63	125	184	22	5	9	72	5	9	2	33	5	128	8	8
Fitzgerald	.212	95	189	19	40	60	2	0	6	17	3	0	0	22	0	34	2	2
Gaetti	.226	130	456	41	103	156	13	2	12	48	0	3	6	21	4	79	3	1
Gonzales	.277	104	329	47	91	131	17	1	7	38	5	1	4	41	1	46	7	4
Gonzalez	.182	33	55	4	10	12	2	0	0	2	1	1	0	7	1	20	0	1
Hayes	.225	94	307	35	69	100	17	1	4	29	3	3	0	37	4	54	11	6
Langston	.000	33	2	1	0	0	0	0	0	0	0	0	0	0	0	2	0	0
Morris	.193	43	57	4	11	15	1	0	1	3	1	0	1	4	1	11	1	0
Myers	.235	8	17	0	4	5	1	0	0	0	1	0	0	0	0	6	0	0
Oberkfell	.264	41	91	6	24	25	1	0	0	10	0	2	0	8	2	5	0	1
Orton	.219	43	114	11	25	34	3	0	2	12	2	0	2	7	0	32	1	1
Parrish	.229	24	83	7	19	33	2	0	4	11	1	1	0	5	1	22	0	0
Polonia	.286	149	577	83	165	190	17	4	0	35	8	4	1	45	6	64	51	21★
Rose	.214	30	84	10	18	29	5	0	2	10	1	1	2	8	1	9	1	1
Salmon	.177	23	79	8	14	21	1	0	2	6	0	1	1	11	1	23	1	1
Schofield	.333	1	3	0	1	1	0	0	0	0	0	0	0	1	0	0	0	0
Sojo	.272	106	368	37	100	139	12	3	7	43	7	1	1	14	0	24	7	11
Stevens	.221	106	312	25	69	109	19	0	7	37	1	2	1	29	6	64	1	4
Tingley	.197	71	127	15	25	38	2	1	3	8	5	0	2	13	0	35	0	1
Williams	.231	14	26	5	6	9	1	1	0	2	0	0	0	1	0	10	0	2
TOTALS	.243	162	5364	579	1306	1812	202	20	88	537	56	40	40	416	40	882	160	101
OPP.	.264	162	5484	671	1449	2094	221	17	130	626	47	50	39	532	40	888	120	70

1992 ANO	יבו כ חבכ	ICNATED	LITTEDC
IMM/AINI	1LI 9 IIL9	IIINAIFI	HILLERY.

PLAYER	AVG	G	AB	R	Н	TB	2B	3B	HR	RBI	SH	SF	HP	BB	IBB	SO	SB	CS
Brooks	.218	70	275	28	60	97	13	0	8	34	0	1	1	10	2	43	3	3
Curtis	.000	1	0	1	0	0	0	0	0	0	0	0	0	0	0	0	0	0
Davis	.208	9	24	0	5	6	1	0	0	1	0	0	0	5	0	2	0	0
Ducey	.000	1	3	0	0	0	0	0	0	0	0	0	0	0	0	1	0	1
Felix	.267	8	30	4	8	11	1	1	0	6	0	1	0	2	1	8	0	0
Fitzgerald	.500	1	2	0	1	1	0	0	0	0	0	0	0	0	0	0	0	0
Gaetti	.230	17	61	6	14	24	1	0	3	4	0	0	1	3	0	15	0	1
Gonzalez	.000	1	0	0	0	0	0	0	0	0	0	0	0	0	0	0	0	0
Hayes	.412	5	17	5	7	10	3	0	0	1	0	0	0	0	0	3	0	0
Langston	.000	1	2	1	0	0	0	0	0	0	0	0	0	0	0	2	0	0
Morris	.000	6	11	0	0	0	0	0	0	0	1	0	1	1	1	2	0	0
Oberkfell	.200	5	20	1	4	4	0	0	0	2	0	0	0	0	0	2	0	0
Parrish	.125	2	8	0	1	1	0	0	0	1	0	0	0	0	0	3	0	0
Polonia	.314	47	188	30	59	71	8	2	0	12	3	1	1	12	2	20	15	9
Stevens	.167	2	6	1	1	1	0	0	0	1	0	0	0	1	0	1	0	0
Williams	.000	2	0	0	0	0	0	0	0	0	0	0	0	0	0	0	0	1
TOTALS	247	162	647	77	160	226	27	2	11	62	- 1	2	- 1	2/	6	102	10	15

1992 ANGELS PITCHING

PITCHER	W-L	ERA	G	GS	CG	SHO	SV	IP	Н	R	ER	HR	НВ	ВВ	IB	SO	WP	BK
Abbott	7-15	2.77	29	29	7	0	0	211	208	73	65	12	4	68	3	130	2	0
Bailes	3-1	7.45	32	0	0	0	0	38.2	59	34	32	7	1	28	4	25	2	1
Blyleven	8-12	4.74	25	24	1	0	0	133	150	76	70	17	5	29	2	70	3	1
Butcher	2-2	3.25	19	0	0	0	0	27.2	29	11	10	3	2	13	1	24	0	0
Crim	7-6	5.17	57	0	0	0	1	87	100	56	50	11	6	29	6	30	4	0
Eichhorn	2-4	2.38	42	0	0	0	2	56.2	51	19	15	2	0	18	8	42	3	1
Finley	7-12	3.96	31	31	4	1	0	204.1	212	99	90	24	3	98	2	124	6	0
Fortugno	1-1	5.18	14	5	1	1	1	41.2	37	24	24	5	0	19	0	31	2	1
Frey	4-2	3.57	51	0	0	0	4	45.1	39	18	18	6	2	22	3	24	1	0
Grahe	5-6	3.52	46	7	0	0	21	94.2	85	37	37	5	6	39	2	39	3	0
Harvey	0-4	2.83	25	0	0	0	13	28.2	22	12	9	4	0	11	1	34	4	0
Hathaway	0-0	7.94	2	1	0	0	0	5.2	8	5	5	1	0	3	0	1	0	0
Langston	13-14	3.66	32	32	9	2	0	229	206	103	93	14	6	74	2	174	5	0
Lewis	4-0	3.99	21	2	0	0	0	38.1	36	18	17	3	2	14	1	18	1	1
Robinson	1-0	2.20	3	3	0	0	0	16.1	19	4	4	1	0	3	0	9	1	0
Valera	8-11	3.73	30	28	4	2	0	188	188	82	78	15	2	64	5	113	5	0
TOTALS	72-90	3.84	162	162	26	13	42	1446	1449	671	617	130	39	532	40	888	42	5
OPP.	90-72	3.14	162	162	27	15	45	1454	1306	579	507	88	40	416	40	882	33	12
WIN STREAK	: 6, July 10	-18		LOSING	STRE	AK : 11, J	une 28	-July 9										

CLUB HISTORY YEAR BY YEAR STATISTICAL REVIEW



ANGEL	

1000 A110	LLOD	~ 1 1 1111	u															
PLAYER	AVG	G	AB	R	Н	TB	2B	3B	HR	RBI	SH	SF	HP	BB	IBB	SO	SB	CS
Correia	.266	64	128	12	34	39	5	0	0	9	5	0	4	6	0	20	2	4
Curtis	.285	152	583	94	166	215	25	3	6	59	7	7	4	70	2	89	48	24
Davis	.243	153	573	74	139	252	32	0	27	112	0	0	1	71	12	135	4	1
DiSarcina	.238	126	416	44	99	130	20	1	3	45	5	3	6	15	0	38	5	7
Easley	.313	73	230	33	72	95	13	2	2	22	1	2	3	28	2	35	6	6
Edmonds	.246	18	61	5	15	21	4	1	0	4	0	0	0	2	1	16	0	2
Gaetti	.180	20	50	3	9	11	2	0	0	4	0	1	0	5	0	12	1	0
Gonzales, L.	.500	2	2	0	1	1	0	0	0	1	0	0	0	1	0	0	0	0
Gonzales, R.	.251	118	335	34	84	107	17	0	2	31	2	2	1	49	2	45	5	5
Gruber	.277	18	65	10	18	30	3	0	3	9	2	0	1	2	0	11	0	0
Javier	.291	92	237	33	69	96	10	4	3	28	1	3	1	27	1	33	12	2
Lovullo	.251	116	367	42	92	130	20	0	6	30	3	2	1	36	1	49	7	6
Myers	.255	108	290	27	74	105	10	0	7	40	3	3	2	17	2	47	3	3
Orton	.189	37	95	5	18	26	5	0	1	4	2	0	1	7	0	24	1	2
Perez	.250	52	180	16	45	67	6	2	4	30	0	1	2	9	0	39	5	4
Polonia	.271	152	576	75	156	188	17	6	1	32	8	3	2	48	7	53	55	24★
Salmon	.283	142	515	93	146	276	35	1	31	95	0	8	5	82	5	135	5	6
Snow	.241	129	419	60	101	171	18	2	16	57	7	6	2	55	4	88	3	0
Stillwell	.262	22	61	2	16	22	2	2	0	3	1	2	0	4	0	11	2	0
Tingley	.200	58	90	7	18	25	7	0	0	12	3	1	1	9	0	22	1	2
Turner	.280	25	75	9	21	29	5	0	1	13	0	1	1	9	0	16	1	1
Van Burkleo	.152	12	33	2	5	11	3	0	1	1	0	0	0	6	0	9	1	0
Walewander	.125	12	8	2	1	1	0	0	0	3	0	1	0	5	0	1	1	1
TOTALS	.260	162	5391	684	1399	2048	259	24	114	644	50	46	38	564	39	930	169	100

1993 ANGELS DESIGNATED HITTERS

PLAYER	AVG	G	AB	R	Н	TB	2B	3B	HR	RBI	SH	SF	HP	BB	IBB	so	SB	CS
Correia	.000	6	0	1	0	0	0	0	0	0	0	0	0	0	0	0	0	0
Davis	.243	150	572	74	139	252	32	0	27	112	0	0	1	70	12	135	4	1
Easley	1.000	1	1	0	1	2	1	0	0	0	0	0	0	0	0	0	0	0
Gaetti	.176	5	17	2	3	3	0	0	0	3	0	1	0	2	0	4	0	0
Gruber	.000	1	4	0	0	0	0	0	0	1	0	0	0	0	0	2	0	0
Javier	.500	1	2	0	1	1	0	0	0	0	0	0	0	0	0	1	0	0
Myers	.429	2	7	0	3	3	0	0	0	2	0	0	0	0	0	0	0	0
Perez	.000	3	1	1	0	0	0	0	0	0	0	0	0	0	0	0	0	0
Polonia	.188	4	16	2	3	3	0	0	0	0	0	0	0	1	0	3	1	3
Salmon	.750	1	4	2	3	5	2	0	0	1	0	0	0	1	0	1	0	0
Walewander	.000	3	0	0	0	0	0	0	0	0	0	0	0	0	0	0	0	1
Walton	.000	4	0	1	0	0	0	0	0	0	0	0	0	0	0	0	0	0
TOTALS	245		624	83	153	269	35	0	27	119	n	1	1	74	12	146	- 5	- 5

1993 ANGELS PITCHING

PITCHER	W-L	ERA	G	GS	CG	SHO	SV	IP	н	R	ER	HR	НВ	BB	IB	SO	WP	BK
Anderson	0-0	3.97	4	1	0	0	0	11.1	11	5	5	1	0	2	0	4	0	0
Butcher	1-0	2.86	23	0	0	0	8	28.1	21	12	9	2	2	15	1	24	0	0
Crim	2-2	5.87	11	0	0	0	0	15.1	17	11	10	2	2	5	1	10	0	0
Davis	0-0	0.00	1	0	0	0	0	2	0	0	0	0	1	0	0	0	0	0
Farrell	3-12	7.35	21	17	0	0	0	90.2	110	74	74	22	7	44	3	45	3	0
Finley	16-14	3.15	35	35	13★	2	0	251.1	243	108	88	22	6	82	1	187	8	1
Frey	2-3	2.98	55	0	0	0	13	48.1	41	20	16	1	3	26	1	22	3	0
Gonzales	0-0	0.00	1	0	0	0	0	1	0	0	0	0	0	0	0	0	0	0
Grahe	4-1	2.86	45	0	0	0	11	56.2	54	22	18	5	2	25	4	31	3	0
Hathaway	4-3	5.02	11	11	0	0	0	57.1	71	35	32	6	5	26	1	11	5	1
Holzemer	0-3	8.87	5	4	0	0	0	23.1	34	24	23	2	3	13	0	10	1	0
Langston	16-11	3.20	35	35	7	0	0	256.1	220	100	91	22	1	85	2	196	10	2
Leftwich	4-6	3.79	12	12	1	0	0	80.2	81	35	34	5	3	27	1	31	1	0
Lewis	1-2	4.22	15	4	0	0	0	32	37	16	15	3	2	12	1	10	1	0
Linton	2-0	7.71	19	0	0	0	0	25.2	35	22	22	8	0	14	1	19	2	0
Magrane	3-2	3.94	8	8	0	0	0	48	48	27	21	4	0	21	0	24	4	0
Nelson	0-5	3.08	46	0	0	0	4	52.2	50	25	18	3	2	23	4	31	1	0
Nielsen	0-0	8.03	10	0	0	0	0	12.1	18	13	11	1	1	4	0	8	0	1
Patterson	1-1	4.58	46	0	0	0	1	59	54	30	30	7	0	35	5	36	2	0
Sanderson	7-1	4.46	21	21	4	1	0	135.1	153	77	67	15	5	27	5	66	1	2
Scott	1-2	5.85	16	0	0	0	0	20	19	13	13	1	1	11	1	13	2	0
Springer	1-6	7.20	14	9	1	0	0	60	73	48	48	11	3	32	1	31	6	0
Swingle	0-1	8.38	9	0	0	0	0	9.2	15	9	9	2	0	6	0	6	0	0
Valera	3-6	6.62	19	5	0	0	4	53	77	44	39	8	2	15	2	28	2	0
TOTALS	71-91	4.34	162	162	26	6	41	1430.1	1482	770	690	153	51	550	35	843	55	7
OPP.	91-71	3.92	162	162	17	8	47	1438.2	1399	684	627	114	38	564	39	930	47	6

WIN STREAK: 6, Apr. 20-25

LOSING STREAK: 10, July 17-26







				AΤΤ	

PLAYER	AVG	G	AB	R	Н	TB	2B	3B	HR	RBI	SH	SF	HP	BB	IBB	SO	SB	CS
Anderson, G.	.385	5	13	0	5	5	0	0	0	1	0	0	0	0	0	2	0	0
Correia	.235	6	17	4	4	5	1	0	0	0	0	0	2	0	0	0	0	0
Curtis	.256	114	453	67	116	180	23	4	11	50	7	4	5	37	0	69	25	11
Dalesandro	.200	19	25	5	5	9	1	0	1	2	0	0	0	2	0	4	0	0
Davis	.311	108	392	72	122	220	18	1	26	84	0	6	1	69	11	84	3	2
DiSarcina	.260	112	389	53	101	128	14	2	3	33	10	2	2	18	0	28	3	7
Easley	.215	88	316	41	68	104	16	1	6	30	4	2	4	29	0	48	4	5
Edmonds	.273	94	289	35	79	109	13	1	5	37	1	1	1	30	3	72	4	2
Fabregas	.283	43	127	12	36	39	3	0	0	16	1	0	0	7	1	18	2	1
Hudler	.298	56	124	17	37	69	8	0	8	20	4	2	0	6	0	28	2	2
Jackson	.279	75	201	23	56	102	7	0	13	43	0	2	1	20	2	72	1	0
Myers	.246	45	126	10	31	43	6	0	2	8	5	1	0	10	3	27	0	2
Owen	.310	82	268	30	83	113	17	2	3	37	3	0	1	49	0	17	2	8
Perez	.209	38	129	10	27	49	7	0	5	16	1	1	0	12	1	29	3	0
Reynolds	.232	74	207	33	48	60	10	1	0	11	3	1	1	23	0	18	10	7
Salmon	.287	100	373	67	107	198	18	2	23	70	0	3	5	54	2	102	1	3
Smith	.262	45	122	19	32	54	5	1	5	18	0	1	0	7	0	20	2	3
Snow	.220	61	223	22	49	77	4	0	8	30	2	1	3	19	1	48	0	1
Turner	.242	58	149	23	36	48	7	1	1	12	1	2	1	10	0	29	3	0
TOTALS	.264	115	3943	543	1042	1612	178	16	120	518	42	29	27	402	24	715	65	54
OPP.	.287	115	4009	660	1149	1873	236	19	150	624	35	41	45	436	28	682	83	38

1994 ANGELS DESIGNATED HITTERS

PLAYER	AVG	G	AB	R	н	TB	2B	3B	HR	RBI	SH	SF	HP	BB	IBB	SO	SB	CS
Davis	.314	106	385	71	121	219	18	1	26	84	0	6	1	69	11	81	3	2
Hudler	.000	4	3	0	0	0	0	0	0	0	1	0	0	0	0	1	0	0
Jackson	.333	9	30	2	10	10	0	0	0	0	0	0	0	2	0	11	0	0
Myers	.000	1	1	0	0	0	0	0	0	0	0	0	0	0	0	1	0	0
Owen	.000	2	1	0	0	0	0	0	0	0	0	0	0	0	0	0	0	0
Reynolds	.000	3	0	1	0	0	0	0	0	0	0	0	0	0	0	0	0	0
Smith	.000	2	4	0	0	0	0	0	0	0	0	0	0	1	0	2	0	0
TOTALS	.309	115	424	74	131	229	18	1	26	84	1	6	0	72	0	96	3	2

1994 ANGELS PITCHING

PITCHER	W-L	ERA	G	GS	CG	SHO	SV	IP	н	R	ER	HR	НВ	BB	IB	SO	WP	BK
Anderson, B.	7-5	5.22	18	18	0	0	0	101.2	120	63	59	13	5	27	0	47	5	5
Butcher	2-1	6.67	33	0	0	0	0	29.2	31	24	22	2	2	23	5	19	2	0
Dopson	1-4	6.14	21	5	0	0	0	58.2	67	41	40	6	3	26	3	33	4	1
Farrell	1-2	9.00	3	3	0	0	0	13	16	14	13	2	1	8	0	10	0	0
Finley	10-10	4.32	25	25	7	2	0	183.1★	178	95	88	21	3	71	0	148	10	0
Grahe	2-5	6.65	40	0	0	0	13	43.1	68	33	32	5	6	18	4	26	4	1
Langston	7-8	4.68	18	18	2	1	0	119.1	121	67	62	19	0	54	1	109	6	0
Lefferts	1-1	4.67	30	0	0	0	1	34.2	50	20	18	7	0	12	3	27	1	0
Leftwich	5-10	5.68	20	20	1	0	0	114	127	75	72	16	3	42	2	67	3	1
Leiter	4-7	4.72	40	7	0	0	2	95.1	99	56	50	13	9	35	6	71	2	0
Lewis	0-1	6.10	20	0	0	0	0	31	46	23	21	5	2	10	2	10	0	0
Lorraine	0-2	10.61	4	3	0	0	0	18.2	30	23	22	7	0	11	0	10	0	0
Magrane	2-6	7.30	20	11	1	0	0	74	89	63	60	18	6	51	0	33	7	0
Patterson, B.	2-3	4.07	47	0	0	0	1	42	35	21	19	6	2	15	2	30	1	0
Patterson, K.	0-0	0.00	1	0	0	0	0	.2	0	0	0	0	0	0	0	1	0	0
Sampen	1-1	6.46	10	0	0	0	0	15.1	14	11	11	1	3	13	0	9	0	0
Schwarz	0-0	4.05	4	0	0	0	0	6.2	5	3	3	0	0	6	0	4	1	0
Springer	2-2	5.52	18	5	0	0	2	45.2	53	28	28	9	0	14	0	28	2	0
TOTALS	47-68	5.42	115	115	11	4	21	1027	1149	660	618	150	45	436	28	682	48	8
OPP.	68-47	4.38	115	115	11	7	26	1032.2	1042	543	503	120	27	402	24	715	33	4

WIN STREAK: 4, May 18-21

LOSING STREAK: 8, July 21-29



1995 ANGELS BATTING

PLAYER	AVG	G	AB	R	н	ТВ	2B	3B	HR	RBI	SH	SF	HP	BB	IBB	SO	SB	CS
Aldrete	.250	18	24	1	6	6	0	0	0	3	0	1	0	0	0	8	0	0
Allanson	.171	35	82	5	14	26	3	0	3	10	1	0	1	7	0	12	0	1
Anderson, G.	.321	106	374	50	120	189	19	1	16	69	2	4	1	19	4	65	6	2
Correia	.238	14	21	3	5	8	1	1	0	3	1	0	0	0	0	5	0	0
Dalesandro	.100	11	10	1	1	2	1	0	0	0	0	0	0	0	0	2	0	0
Davis	.318	119	424	81	135	218	23	0	20	86	0	9	0	89	12	79	3	3
DiSarcina	.307	99	362	61	111	166	28	6	5	41	7	3	2	20	0	25	7	4
Easley	.216	114	357	35	77	107	14	2	4	35	6	4	6	32	1	47	5	2
Edmonds	.290	141	558	120	162	299	30	4	33	107	1	5	5	51	4	130	1	4
Fabregas	.247	73	227	24	56	69	10	0	1	22	3	1	0	17	0	28	0	2
Flora	.000	2	1	1	0	0	0	0	0	0	0	0	0	0	0	1	0	0
Gallagher	.188	11	16	1	3	4	1	0	0	0	0	0	0	2	0	1	0	0
Gonzales	.333	30	18	1	6	10	1	0	1	3	0	0	0	0	0	4	0	0
Hudler	.265	84	223	30	59	93	16	0	6	27	2	1	5	10	1	48	13	0
Lind	.163	15	43	5	7	9	2	0	0	1	0	0	0	3	0	4	0	0
Martinez	.180	26	61	7	11	15	1	0	1	9	0	0	1	6	2	7	0	0
Myers	.260	85	273	35	71	114	12	2	9	38	1	2	1	17	3	49	0	1
Owen	.229	82	218	17	50	68	9	3	1	28	1	0	0	18	1	22	3	2
Palmeiro	.350	15	20	3	7	7	0	0	0	1	0	0	0	1	0	1	0	0
Perez	.169	29	71	9	12	21	4	1	1	7	0	1	2	12	0	9	0	2
Phillips	.261	139	525	119	137	241	21	1	27	61	1	1	3	113	6	135	13	10
Salmon	.330	143	537	111	177	319	34	3	34	105	0	4	6	91	2	111	5	5
Schofield	.250	12	20	1	5	5	0	0	0	2	2	0	0	4	0	2	0	0
Snow	.289	143	544	80	157	253	22	1	24	102	5	2	3	52	4	91	2	1
Turner	.100	5	10	0	1	1	0	0	0	1	0	0	0	0	0	3	0	0
TOTALS	.277	145	5019	801	1390	2250	252	25	186	761	33	38	36	564	40	889	57	39

1995 ANGELS DESIGNATED HITTERS

PLAYER	AVG	G	AB	R	н	TB	2B	3B	HR	RBI	SH	SF	HP	BB	IBB	SO	SB	CS
Aldrete	.143	2	7	0	1	1	0	0	0	0	0	0	0	0	0	2	0	0
Anderson, G.	.000	1	4	0	0	0	0	0	0	0	0	0	0	0	0	1	0	0
Correia	.000	1	0	1	0	0	0	0	0	0	0	0	0	0	0	0	0	0
Dalesandro	.000	1	1	0	0	0	0	0	0	0	0	0	0	0	0	0	0	0
Davis	.318	119	424	81	135	218	23	0	20	86	0	9	0	89	12	79	3	3
Flora	.000	1	1	0	0	0	0	0	0	0	0	0	0	0	0	1	0	0
Gallagher	.000	1	0	0	0	0	0	0	0	0	0	0	0	1	0	0	0	0
Hudler	.250	3	12	3	3	6	0	0	1	1	0	0	1	2	0	1	2	0
Martinez	.167	2	6	0	1	1	0	0	0	0	0	0	0	0	0	2	0	0
Myers	.266	16	64	13	17	22	2	0	1	10	0	1	1	8	1	9	0	1
Perez	.000	1	1	0	0	0	0	0	0	0	0	0	0	0	0	0	0	0
Phillips	.429	2	7	2	3	4	1	0	0	2	0	0	0	2	0	2	0	0
Salmon	.000	1	3	1	0	0	0	0	0	0	0	0	0	1	0	0	0	0
TOTALS	202	145	E20	101	160	252	26	_	22	00	_	10	2	102	12	07	-	

1995 ANGELS PITCHING

PITCHER	W-L	ERA	G	GS	CG	SHO	SV	IP	н	R	ER	HR	НВ	BB	IB	so	WP	BK
Abbott	5-4	4.15	13	13	1	1	0	84.2	93	43	39	4	1	29	0	41	1	0
Anderson, B.	6-8	5.87	18	17	1	0	0	99.2	110	66	65	24	3	30	2	45	1	3★
Bennett	0-0	0.00	1	0	0	0	0	0.1	0	0	0	0	0	0	0	0	0	0
Bielecki	4-6	5.97	22	11	0	0	0	75.1	80	56	50	15	3	31	1	45	3	0
Boskie	7-7	5.64	20	20	1	0	0	111.2	127	73	70	16	7	25	0	51	4	0
Butcher	6-1	4.73	40	0	0	0	0	51.1	49	28	27	7	1	31	2	29	3	0
Edenfield	0-0	4.26	7	0	0	0	0	12.2	15	7	6	1	0	5	0	6	3	0
Finley	15-12	4.21	32	32	2	1	0	203	192	106	95	20	7	93	1	195	13	1
Habyan	1-2	4.13	28	0	0	0	0	32.2	36	16	15	2	1	12	0	25	2	0
Harkey	4-3	4.55	12	8	1	0	0	61.1	80	32	31	12	1	16	2	28	0	0
Holzemer	0-1	5.40	12	0	0	0	0	8.1	11	6	5	1	1	7	1	5	0	0
James	3-0	3.88	46	0	0	0	1	55.2	49	27	24	6	3	26	2	36	1	0
Langston	15-7	4.63	31	31	2	1	0	200.1	212	109	103	21	3	64	1	142	5	1
Monteleone	1-0	2.00	9	0	0	0	0	9	8	2	2	1	0	3	0	5	0	0
Patterson	5-2	3.04	62	0	0	0	0	53.1	48	18	18	6	1	13	3	41	0	1
Percival	3-2	1.95	62	0	0	0	3	74	37	19	16	6	1	26	2	94	2	2
Sanderson	1-3	4.12	7	7	0	0	0	39.1	48	23	18	6	2	4	1	23	0	1
Smith	0-5	3.47	52	0	0	0	37	49.1	42	19	19	3	1	25	4	43	1	0
Springer	1-2	6.10	19	6	0	0	1	51.2	60	37	35	11	5	25	1	38	1	0
Williams	1-2	6.75	20	0	0	0	0	10.2	13	10	8	1	2	21	0	9	2	1
TOTALS	78-67	4.52	145	145	8	9	42	1284.1	1310	697	645	163	43	486	23	901	42	10
OPP.	67-78	5.18	145	145	15	7	33	1277.2	1390	801	736	186	36	564	40	889	47	7

WIN STREAK: 8, July 25-Aug. 2

LOSING STREAK: 9, Aug. 25-Sept. 3, Sept. 13-23







			LS B	

PLAYER	AVG	G	AB	R	н	тв	28	3B	HR	RBI	SH	SF	HP	BB	IBB	50	SB	CS
Aldrete	.213	63	108	16	23	47	6	0	6	20	0	1	0	14	0	19	0	1
Anderson	.285	150	607	79	173	246	33	2	12	72	5	3	0	27	5	84	7	9
Arias	.238	84	252	19	60	88	8	1	6	28	6	0	0	16	2	50	2	0
Borders	.228	19	57	6	13	22	3	0	2	8	1	0	0	3	0	11	0	1
Davis	.292	145	530	73	155	263	24	0	28	95	1	6	0	86	11	99	5	2
DiSarcina	.256	150	536	62	137	186	26	4	5	48	16	1	2	21	0	36	2	1
Easley	.156	28	45	4	7	14	1	0	2	7	3	0	0	6	0	12	0	0
Edmonds	.304	114	431	73	131	246	28	3	27	66	0	2	4	46	2	101	4	0
Eenhoorn	.267	6	15	1	4	4	0	0	0	0	0	0	0	0	0	2	0	0
Erstad	.284	57	208	34	59	78	5	1	4	20	1	3	0	17	1	29	3	3
Fabregas	.287	90	254	18	73	85	6	0	2	26	3	5	0	17	3	27	0	1
Greene	.190	29	79	9	15	22	1	0	2	9	0	0	1	4	0	11	2	0
Hancock	1.000	11	1	1	1	1	0	0	0	0	0	0	0	0	0	0	0	0
Howell	.270	66	126	20	34	64	4	1	8	21	0	0	0	10	0	30	0	1
Hudler	.311	92	302	60	94	168	20	3	16	40	2	1	3	9	0	54	14	5
Palmeiro	.287	50	87	6	25	33	6	1	0	6	1	0	2	8	1	13	0	1
Percival	.000	62	1	0	0	0	0	0	0	0	0	0	0	0	0	1	0	0
Pritchett	.154	5	13	1	2	2	0	0	0	1	0	0	0	0	0	3	0	0
Salmon	.286	156	581	90	166	291	27	4	30	98	0	3	4	93	7	125	4	2
Schofield	.250	13	16	3	4	4	0	0	0	0	0	0	0	1	0	1	1	0
Slaught	.324	62	207	23	67	94	9	0	6	32	0	2	2	13	0	20	0	0
Snow	.257	155	575	69	148	221	20	1	17	67	2	3	5	56	6	96	1	6
Turner	.333	4	3	1	1	1	0	0	0	1	0	1	0	1	0	0	0	0
Velarde	.285	136	530	82	151	226	27	3	14	54	4	2	5	70	0	118	7	7
Wallach	.237	57	190	23	45	76	7	0	8	20	0	0	1	18	2	47	1	0
TOTALS	.276	161	5686	762	1571	2451	256	24	192	727	45	33	29	527	40	974	53	39
OPP.	.275	161	5617	943	1546	2521	282	18	219	886	41	56	84	662	47	1052	146	54

1996 ANGELS DESIGNATED HITTERS

PLAYER	AVG	G	AB	R	н	TB	2B	3B	HR	RBI	SH	SF	HP	BB	IBB	SO	SB	CS
Aldrete	.167	6	12	3	2	6	1	0	1	5	0	1	0	2	0	1	0	0
Anderson	.000	1	2	0	0	0	0	0	0	0	0	0	0	1	0	0	0	0
Arias	1.000	1	1	0	1	1	0	0	0	0	0	0	0	0	0	0	0	0
Boskie	.000	1	0	0	0	0	0	0	0	0	0	0	0	0	0	0	0	0
Davis	.294	143	528	73	155	263	24	0	28	95	1	6	0	86	11	98	5	2
Easley	.000	2	0	0	0	0	0	0	0	0	1	0	0	0	0	0	0	0
Edmonds	.000	1	4	0	0	0	0	0	0	0	0	0	0	1	0	1	0	0
Fabregas	.000	1	1	0	0	0	0	0	0	0	0	0	0	0	0	0	0	0
Greene	.000	1	4	0	0	0	0	0	0	0	0	0	0	0	0	1	0	0
Howell	.375	4	8	0	3	3	0	0	0	2	0	0	0	0	0	2	0	0
Hudler	.095	8	21	2	2	3	1	0	0	0	0	0	0	1	0	5	0	0
Palmeiro	.000	4	4	0	0	0	0	0	0	0	0	0	0	1	1	0	0	0
Salmon	.500	3	8	0	4	6	0	1	0	2	0	0	0	1	0	1	0	0
Schofield	.000	1	0	1	0	0	0	0	0	0	0	0	0	0	0	0	0	0
Slaught	.000	1	1	0	0	0	0	0	0	0	0	0	0	0	0	0	0	0
Wallach	.167	8	18	1	3	6	0	0	1	2	0	0	0	1	0	5	0	0
TOTALS	.278	161	612	80	170	288	26	1	30	106	2	7	0	94	12	115	5	2

1996 ANGELS PITCHING

PITCHER	W-L	ERA	G	GS	CG	SHO	SV	IP	н	R	ER	HR	НВ	ВВ	IB	SO	WP	ВК
Abbott, J.	2-18	7.48	27	23	1	0	0	142	171	128	118	23	4	78	3	58	13	1
Abbott, K.	0-1	20.25	3	0	0	0	0	4	10	9	9	1	0	5	0	3	1	0
Boskie	12-11	5.32	37	28	1	0	0	189.1	226	126	112	40★	13★	67	7	133	10	0
Dickson	1-4	4.57	7	7	0	0	0	43.1	52	22	22	6	1	18	1	20	1	1
Edenfield	0-0	10.38	2	0	0	0	0	4.1	10	5	5	2	1	2	0	4	0	0
Eichhorn	1-2	5.04	24	0	0	0	0	30.1	36	17	17	3	2	11	3	24	0	1
Ellis	0-0	0.00	3	0	0	0	0	5	0	0	0	0	0	4	0	5	1	0
Finley	15-16	4.16	35	35	4	1	0	238	241	124	110	27	11	94	5	215	17★	2
Frohwirth	0-0	11.12	4	0	0	0	0	5.2	10	11	7	1	1	4	0	1	1	0
Gohr	1-1	7.50	15	0	0	0	1	24	34	20	20	7	0	10	0	15	0	0
Grimsley	5-7	6.84	35	20	2	1	0	130.1	150	110	99	14	13★	74	5	82	11	0
Hancock	4-1	7.48	11	4	0	0	0	27.2	34	23	23	2	2	17	1	19	2	0
Harris	2-0	3.90	11	3	0	0	0	32.1	31	16	14	4	3	17	2	20	4	0
Holtz	3-3	2.45	30	0	0	0	0	29.1	21	11	8	1	3	19	2	31	1	0
Holzemer	1-0	8.76	25	0	0	0	0	24.2	35	28	24	7	3	8	1	20	0	0
James	5-5	2.67	69	0	0	0	1	81	62	27	24	7	10	42	7	65	5	0
Langston	6-5	4.82	18	18	2	0	0	123.1	116	68	66	18	2	45	0	83	4	0
Leftwich	0-1	7.36	2	2	0	0	0	7.1	12	9	6	1	0	3	0	4	0	0
May	0-0	10.13	5	0	0	0	0	2.2	3	3	3	1	0	2	0	1	0	0
McElroy	5-1	2.95	40	0	0	0	0	36.2	32	12	12	2	2	13	2	32	1	0
Monteleone	0-3	5.87	12	0	0	0	0	15.1	23	11	10	5	1	2	0	5	0	1
Pennington	0-0	12.27	8	0	0	0	0	7.1	5	10	10	1	0	16	2	7	1	0
Percival	0-2	2.31	62	0	0	0	36	74	38	20	19	8	2	31	4	100	2	0
Sanderson	0-2	7.50	5	4	0	0	0	18	39	21	15	5	2	4	0	7	0	2
Schmidt	2-0	7.88	9	0	0	0	0	8	13	9	7	2	0	8	0	2	1	0
Smith	0-0	2.45	11	0	0	0	0	11	8	4	3	0	0	3	0	6	1	0
Springer	5-6	5.51	20	15	2	1	0	94.2	91	65	58	24	6	43	0	64	1	0
Van Ryn	0-0	0.00	1	0	0	0	0	1	1	0	0	0	0	1	0	0	0	0
Williams	0-2	8.89	13	2	0	0	0	28.1	42	34	28	7	2	21	4	26	2	0
TOTALS OPP.	70-91 91-70	5.30 4.37	161 161	161 161	12 17	8 6	38 31	1439 1449.2	1546 1571	943 762	847 704	219 192	84 29	662 527	47 40	1052 974	80 40	8 7

WIN STREAK: 7, Apr. 17-24; June 9-15

LOSING STREAK: 7, Sept. 9-17

YEAR BY YEAR STATISTICAL REVIEW



1997 ANGELS BATTING

PLAYER	AVG	G	AB	R	н	тв	2B	3B	HR	RBI	SH	SF	НР	BB	IBB	so	SB	CS
Alicea	.253	128	388	59	98	143	16	7	5	37	4	2		69	3	65	22	8
Anderson	.303	154	624	76	189	255	36	3	8	92	1	5	2	30	6	70	10	4
Arias	.333	3	6	1	2	233	0	0	0	1	0	0	0	0	0	0	0	0
Dickson	.000	33	2	0	0	0	0	0	0	0	0	0	0	0	0	0	0	0
DiSarcina	.246	154	549	52	135	179	28	2	4	47	8	5	4	17	0	29	7	8
Edmonds	.291	133	502	82	146	251	27	0	26	80	0	5	4	60	5	80	5	7
Eenhoorn	.350	11	20	2	7	11	1	0	1	6	0	1	0	00	0	2	0	ó
Encarnacion	.412	11	17	2	7	11	1	0	1	4	n	Ô	0	0	0	1	2	0
Erstad	.299	139	539	99	161	251	34	4	16	77	5	6	4	51	4	86	23	8
Fabregas	.079	21	38	2	3	4	1	0	0	3	2	0	0	3	0	3	0	0
Finley	.000	25	6	1	0	0	0	0	0	0	0	0	0	0	0	2	0	0
Grebeck	.270	63	126	12	34	46	9	0	1	6	5	1	0	18	1	11	0	1
Greene	.290	34	124	24	36	69	6	0	9	24	0	Ô	0	7	1	25	2	Ô
Gross	.000	12	1	0	0	0	0	0	0	0	0	0	0	ó	0	1	0	0
Henderson	.183	32	115	21	21	30	3	0	2	7	1	0	2	26	0	23	16	4
Hill	.500	31	2	0	1	2	1	0	0	2	1	0	0	0	0	1	0	0
Hollins	.288	149	572	101	165	246	29	2	16	85	1	5	8	62	2	124	16	6
Holtz	.000	66	1	0	0	0	-0	0	0	0	0	0	0	0	0	1	0	0
Howell	.259	77	174	25	45	94	7	0	14	34	1	3	0	13	2	36	1	0
Kreuter	.234	70	218	19	51	72	7	1	4	18	1	Ô	0	21	0	57	Ô	2
Leyritz	.276	84	294	47	81	121	7	Ô	11	50	3	5	3	37	2	56	1	1
May	.000	29	2	0	0	0	'n	0	0	0	ñ	Ô	ñ	0	0	2	Ô	ō
McElroy	.000	62	0	1	0	0	n	0	0	0	n	Ô	0	0	0	0	0	0
Murray	.219	46	160	13	35	51	7	Ô	3	15	ő	3	ő	13	0	24	1	Ô
Palmeiro	.216	74	134	19	29	35	2	2	ō	8	3	1	1	17	1	11	2	2
Perisho	.000	11	1	0	-0	0	0	ō	Õ	0	ő	ō	ō	0	ō	1	ō	0
Phillips	.264	105	405	73	107	157	28	2	6	48	3	4	2	73	5	89	9	9
Salmon	.296	157	582	95	172	301	28	1	33	129	0	11	7	95	5	142	9	12
Springer	.000	32	3	0	0	0	-0	ō	0	0	ő	0	ó	0	0	3	ő	0
Turner	.261	13	23	4	6	12	1	1	1	2	1	ō	ō	5	0	8	0	0
Velarde	.000	1	-0	Ö	0	0	ō	ō	ō	0	Ô	ő	ő	0	0	0	0	Ô
PITCHERS	.056	8	18	1	1	2	1	0	0	2	1	ō	ō	0	ō	11	0	ō
TOTALS	.272	162	5628	829	1531	2343	279	25	161	775	40	57	45	617	37	953	126	72

1997 ANGELS DESIGNATED HITTERS

PLAYER	AVG	G	AB	R	Н	ТВ	2B	3B	HR	RBI	SH	SF	HP	BB	IBB	SO	SB	CS
Alicea	.000	6	8	0	0	0	0	0	0	1	0	1	0	0	0	1	0	0
Anderson	.385	4	13	3	5	8	3	0	0	1	0	0	0	2	0	3	0	0
Arias	.000	1	1	0	0	0	0	0	0	0	0	0	0	0	0	0	0	0
Edmonds	.250	8	28	1	7	8	1	0	0	2	0	0	1	7	0	7	0	0
Erstad	.323	9	31	2	10	10	0	0	0	0	0	0	0	2	0	5	0	0
Grebeck	.000	2	0	0	0	0	0	0	0	0	0	0	0	0	0	0	0	0
Greene	.308	8	26	5	8	10	2	0	0	4	0	0	0	3	1	5	1	0
Henderson	.181	19	72	14	13	18	2	0	1	5	1	0	2	15	0	18	10	3
Howell	.264	22	72	12	19	45	2	0	8	15	1	1	0	6	1	11	0	0
Kreuter	1.000	2	1	1	1	2	1	0	0	0	0	0	0	1	0	0	0	0
Leyritz	.186	13	43	3	8	11	0	0	1	3	0	1	0	5	0	11	0	0
Murray	.220	45	159	13	35	51	7	0	3	15	0	3	0	13	0	24	1	0
Palmeiro	.313	11	16	4	5	7	0	1	0	1	0	1	0	1	1	1	0	0
Phillips	.245	26	110	17	27	36	6	0	1	14	1	2	0	13	1	19	1	3
Salmon	.214	4	14	3	3	7	1	0	1	1	0	0	0	4	0	2	0	0
Turner	.000	1	1	0	0	0	0	0	0	0	0	0	0	0	0	0	0	0
TOTALS	.237	154	595	78	141	213	25	1	15	62	3	9	3	72	4	107	13	6

1997 ANGELS PITCHING

PITCHER	W-L	ERA	G	GS	CG	SHO	SV	IP	Н	R	ER	HR	НВ	BB	IB	SO	WP	BK
Bovee	0-0	5.40	3	0	0	0	0	3.1	3	2	2	1	0	1	0	5	0	0
Cadaret	0-0	3.29	15	0	0	0	0	13.2	11	5	5	1	2	8	2	11	3	0
Chavez	0-0	0.93	7	0	0	0	0	9.2	7	1	1	1	0	5	1	10	0	0
DeLucia	6-4	3.61	33	0	0	0	3	42.1	29	18	17	5	1	27	2	42	1	0
Dickson	13-9	4.29	33	32	2	1	0	203.2	236	111	97	32	7	56	3	115	4	1
Finley	13-6	4.23	25	25	3	1	0	164	152	79	77	20	5	65	0	155	10	2
Gross	2-1	6.75	12	3	0	0	0	25.1	30	20	19	4	1	20	1	20	2	1
Gubicza	0-1	25.07	2	2	0	0	0	4.2	13	13	13	2	0	3	0	5	0	0
Harris	5-4	3.62	61	0	0	0	0	79.2	82	33	32	7	2	38	6	56	3	0
Hasegawa	3-7	3.93	50	7	0	0	0	116.2	118	60	51	14	3	46	6	83	2	1
Hill	4-4	3.65	12	12	1	0	0	79	65	34	32	8	1	39	3	38	2	0
Holtz	3-4	3.32	66	0	0	0	2	43.1	38	21	16	7	2	15	4	40	1	0
James	5-5	4.31	58	0	0	0	7	62.2	69	32	30	3	5	28	4	57	1	0
Langston	2-4	5.85	9	9	0	0	0	47.2	61	34	31	8	0	29	1	30	1	0
May	2-1	5.23	29	2	0	0	0	51.2	56	31	30	6	0	25	2	42	2	0
McElroy	0-0	3.45	13	0	0	0	0	15.2	17	7	6	2	0	3	1	18	0	0
Percival	5-5	3.46	55	0	0	0	27	52	40	20	20	6	4	22	2	72	5	0
Perisho	0-2	6.00	11	8	0	0	0	45	59	34	30	6	3	28	0	35	5	2
Springer	9-9	5.18	32	28	3	1	0	194.2	199	118	112	32	10	73	0	75	7	0
Watson	12-12	4.93	35	34	0	0	0	199	220	121	109	37	8	73	0	141	8	2
Williams	0-0	0.00	1	0	0	0	0	1	1	0	0	0	0	1	0	0	0	0
TOTALS	84-78	4.52	162	162	9	5	39	1454.2	1506	794	730	202	54	605	34	1050	57	9
OPP.	78-84	4.62	162	162	10	5	42	1451.2	1531	829	745	161	45	617	37	953	70	11

WIN STREAK: 10, July 5-17

LOSING STREAK: 5, May 6-11; June 13-18; Sept. 1-6





PLAYER Anderson	.294	G 156	AB 622	R 62	183	TB 283	2B 41	3B 7	HR 15	RBI 79	SH	SF	HP 1	BB 29	IBB 8	SO 80	SB 8	CS
anderson Baughman	.255	63	196	24	50	283 64	9	1	15	20	3 5	3	1	6	0	36	10	3 4
Bolick	.156	21	45	3	7	12	2	0	1	2	0	0	0	11	0	8	0	0
Dickson	.000	27	4	1	0	0	0	0	0	0	0	0	0	1	0	3	0	0
DiSarcina	.287	157	551	73	158	212	39	3	3	56	12	3	8	21	0	51	11	7
dmonds	.307	154	599	115	184	303	42	1	25	91	1	1	1	57	7	114	7	5
rstad ielder	.296	133 103	537 381	84 48	159 92	261 161	39 16	3 1	19 17	82 68	1 0	3	6	43 52	7 1	77 98	20 0	6 1
inlev	.000	34	301	0	0	101	0	0	0	0	0	0	0	0	0	3	0	0
arcia	.143	19	35	4	5	6	1	0	0	0	1	0	1	3	0	11	2	0
ilaus	.218	48	165	19	36	48	9	ō	1	23	0	2	ō	15	ō	51	1	ō
Greene	.254	29	71	3	18	25	4	0	1	7	0	0	0	2	0	20	0	0
Hill	.000	19	1	0	0	0	0	0	0	0	0	0	0	0	0	0	0	0
Hollins	.242	101	363	60	88	141	16	2	11	39	2	2	7	44	2	69	11	3
efferies ohnson	.347 .071	19 10	72 14	7 1	25 1	34 1	6 0	0	1 0	10 0	0	0	0	0	0	5 6	1 0	0
onnson (reuter	.071	3	7	1	1	2	1	0	0	0	0	0	0	1	0	4	0	0
/artin	.215	79	195	20	42	47	2	ő	1	13	3	2	Ö	6	Ô	29	3	1
/lashore	.235	43	98	13	23	35	6	ō	2	11	1	0	3	9	0	22	1	0
Molina	.000	2	1	0	0	0	0	0	0	0	0	0	0	0	0	0	0	0
Nevin	.228	75	237	27	54	88	8	1	8	27	0	2	5	17	0	67	0	0
O'Brien	.182	5	11	1	2	2	0	0	0	0	0	0	0	1	0	2	0	0
Olivares	.000	40	2 165	1	0	0	0 7	0	0	0	0 7	0	0	1	0	1	0	0
Palmeiro Pritchett	.321 .288	75 31	165 80	28 12	53 23	64 33	2	1	0	21 8	0	0	0	20 4	1 0	11 16	5 2	4 0
almon	.288	136	463	84	139	247	28	1	26	88 88	0	10	3	90	5	100	0	1
Shipley	.259	77	147	18	38	53	7	1	20	17	4	1	5	5	0	22	0	4
parks	.000	22	1	1	0	0	ó	ō	ō	0	1	ō	Õ	1	Ö	0	Ö	o
/elarde	.261	51	188	29	49	76	13	1	4	26	0	1	1	34	0	42	7	2
Walbeck	.257	108	338	41	87	124	15	2	6	46	5	5	2	30	0	68	1	1
Washburn	.000	15	1	0	0	0	0	0	0	0	2	0	0	0	0	1	0	0
Williams	.361	29	36	7	13	17	1	0	1	5 0	1	0	1	7	0	11 7	3	3
PITCHERS	.000	8	12	2	0	0	0	0	0	_	3		<u>0</u> 48	3	0		_	0
TOTALS OPP.	.272 .267	162 162	5630 5548	787 783	1530 1481	2339 2346	314 327	27 23	147 164	739 734	49 44	41 57	48 47	510 630	31 23	1028 1091	93 156	45 65
PLAYER Baughman	.000	G	AB 0	R 0	H	TB	2B	3B	HR 0	RBI 0	SH 1	SF 0	HP	BB	IBB 0	SO	SB	CS 1
PLAYER Baughman Bolick	.000 .167	G 1 9	0 18	0 2	0 3	0 5	0 2	0	0	0	1 0	0	0	0 5	0	0	0	1 0
PLAYER Baughman Bolick Erstad	.000	G	AB 0	R 0	0 3 5	0	0	0	0	0	1	0	0	0	0	0	0	1 0 0
PLAYER Baughman Bolick Frstad Fielder	.000 .167 .556	1 9 2	0 18 9	0 2 2	0 3	0 5 11	0 2 0	0 0 0	0 0 2	0 1 2	1 0 0	0 0	0 0 0	0 5 0	0 0 0	0 3 1	0 0 0	1 0
PLAYER Baughman Bolick Erstad Fielder Barcia Greene	.000 .167 .556 .248 .000	1 9 2 31 3 4	0 18 9 109 0 9	0 2 2 15 1 0	0 3 5 27 0 0	0 5 11 47 0 0	0 2 0 6 0	0 0 0 1 0	0 0 2 4 0	0 1 2 20 0	1 0 0 0 0	0 0 0 0 0	0 0 0 1 0	0 5 0 20 0 2	0 0 0 0 0	0 3 1 35 0 4	0 0 0 0 0	1 0 0 0 0
PLAYER Baughman Bolick Erstad Fielder Barcia Breene Hollins	.000 .167 .556 .248 .000 .000	1 9 2 31 3 4 2	0 18 9 109 0 9	0 2 2 15 1 0	0 3 5 27 0 0	0 5 11 47 0 0 2	0 2 0 6 0 0	0 0 0 1 0 0	0 0 2 4 0 0	0 1 2 20 0 0	1 0 0 0 0 0	0 0 0 0 0	0 0 0 1 0 0	0 5 0 20 0 2	0 0 0 0 0	0 3 1 35 0 4	0 0 0 0 0 0	1 0 0 0 0 0
PLAYER Baughman Bolick Erstad Fielder Barcia Breene Hollins ohnson	.000 .167 .556 .248 .000 .000	1 9 2 31 3 4 2 2	0 18 9 109 0 9 6 4	0 2 2 15 1 0 1	0 3 5 27 0 0 2	0 5 11 47 0 0 2	0 2 0 6 0 0 0	0 0 0 1 0 0 0	0 0 2 4 0 0 0	0 1 2 20 0 0 0	1 0 0 0 0 0 0	0 0 0 0 0 0	0 0 0 1 0 0 0	0 5 0 20 0 2 0 2	0 0 0 0 0 0	0 3 1 35 0 4 0	0 0 0 0 0 0 0	1 0 0 0 0 0 0
Baughman Bolick Erstad Fielder Garcia Greene Hollins ohnson Martin	.000 .167 .556 .248 .000 .000 .333 .000	1 9 2 31 3 4 2 2	0 18 9 109 0 9 6 4 3	R 0 2 2 15 1 0 1 0 2	H 0 3 5 27 0 0 2 0	0 5 11 47 0 0 2 0	0 2 0 6 0 0 0	0 0 0 1 0 0 0	0 0 2 4 0 0 0	0 1 2 20 0 0 0 0	1 0 0 0 0 0 0 0	0 0 0 0 0 0	0 0 0 1 0 0 0	0 5 0 20 0 2 0 0	0 0 0 0 0 0	0 3 1 35 0 4 0 1	0 0 0 0 0 0 0 1	1 0 0 0 0 0 0 0
Baughman Bolick Erstad Fielder Garcia Greene Hollins ohnson Wartin Washore	.000 .167 .556 .248 .000 .000 .333 .000 .333	1 9 2 31 3 4 2 2 10 7	0 18 9 109 0 9 6 4 3	R 0 2 2 15 1 0 1 0 2 2	H 0 3 5 27 0 0 2 0 1	0 5 11 47 0 0 2 0	0 2 0 6 0 0 0 0	0 0 0 1 0 0 0 0	0 0 2 4 0 0 0 0	0 1 2 20 0 0 0 0 0	1 0 0 0 0 0 0 0	0 0 0 0 0 0 0	0 0 0 1 0 0 0 0	0 5 0 20 0 2 0 0 0 0	0 0 0 0 0 0 0	0 3 1 35 0 4 0 1	0 0 0 0 0 0 0 1 0 0	1 0 0 0 0 0 0 0 0
PLAYER Baughman Bolick Erstad Fielder Garcia Greene Hollins Johnson Martin Mashore Nevin	.000 .167 .556 .248 .000 .000 .333 .000	1 9 2 31 3 4 2 2	0 18 9 109 0 9 6 4 3	R 0 2 2 15 1 0 1 0 2	H 0 3 5 27 0 0 2 0	0 5 11 47 0 0 2 0	0 2 0 6 0 0 0	0 0 0 1 0 0 0	0 0 2 4 0 0 0	0 1 2 20 0 0 0 0	1 0 0 0 0 0 0 0	0 0 0 0 0 0	0 0 0 1 0 0 0	0 5 0 20 0 2 0 0	0 0 0 0 0 0 0 0	0 3 1 35 0 4 0 1	0 0 0 0 0 0 0 1	1 0 0 0 0 0 0 0 0
PLAYER Baughman Bolick Erstad Fielder Garcia Greene Hollins Ohnson Martin Mashore Nevin Palmeiro Balmon	.000 .167 .556 .248 .000 .333 .000 .333 .000 .333	1 9 2 31 3 4 2 2 10 7 3	0 18 9 109 0 9 6 4 3 0 3 2 398	R 0 2 2 15 1 0 1 0 2 2 2 0 1 5	0 3 5 27 0 0 2 0 1 1 0 1 1	0 5 11 47 0 0 2 0 1 0 1 2 2207	0 2 0 6 0 0 0 0 0 0 0	0 0 0 1 0 0 0 0 0 0	0 0 2 4 0 0 0 0 0 0 0	0 1 2 20 0 0 0 0 1 0 0 0	1 0 0 0 0 0 0 0 0 0 0	0 0 0 0 0 0 0 0 0 0	0 0 0 1 0 0 0 0 0 0 0 2	0 5 0 20 0 2 0 0 0 0 0	0 0 0 0 0 0 0 0 0	0 3 1 35 0 4 0 1 0 0 1 0 0 82	0 0 0 0 0 0 0 1 0 0 0	1 0 0 0 0 0 0 0 0 0 0 0
Baughman Bolick Firstad Fielder Barcia Greene Hollins ohnson Wartin Washore Nevin Palmeiro Balmon Shipley	.000 .167 .556 .248 .000 .333 .000 .333 .000 .333 .500 .304	1 9 2 31 3 4 2 2 110 7 3 3 1111 1	0 18 9 109 0 9 6 4 3 0 3 2 398	R 0 2 2 15 1 0 1 0 2 2 0 1 69	0 3 5 27 0 0 2 0 1 0 1 1 1 121	0 5 11 47 0 0 2 0 1 1 2 207	0 2 0 6 0 0 0 0 0 0 0 0 1 27	0 0 0 1 0 0 0 0 0 0 0	0 0 2 4 0 0 0 0 0 0 0 0 0	0 1 2 20 0 0 0 0 1 0 0 1 75	1 0 0 0 0 0 0 0 0 0 0	0 0 0 0 0 0 0 0 0 0	0 0 0 1 0 0 0 0 0 0 0 2 0	0 5 0 20 0 2 0 0 0 0 0 0 73	0 0 0 0 0 0 0 0 0 0	0 3 1 35 0 4 0 1 0 0 1 0 0 82	0 0 0 0 0 0 0 1 0 0 0 0	1 0 0 0 0 0 0 0 0 0 0
1998 ANC PLAYER Baughman Bolick Erstad Fielder Garcia Greene Hollins Iohnson Martin Mashore Nevin Palmeiro Salmon Shipley Walbeck	.000 .167 .556 .248 .000 .000 .333 .000 .333 .500 .300 .500	1 9 2 31 3 4 2 2 10 7 3 3 111 1 2	0 18 9 109 0 9 6 4 3 0 3 2 398 0 2	R 0 2 2 15 1 0 1 0 2 2 0 1 69 0	0 3 5 27 0 0 2 0 1 0 1 1 121 0 1	0 5 11 47 0 0 2 0 1 1 2 207 0 1	0 2 0 6 0 0 0 0 0 0 0 0 1 27 0	0 0 0 1 0 0 0 0 0 0 0 0 0	0 0 2 4 0 0 0 0 0 0 0 0 0 0	0 1 2 20 0 0 0 0 1 0 0 1 75 0	1 0 0 0 0 0 0 0 0 0 0 0	0 0 0 0 0 0 0 0 0 0 0 0	0 0 0 1 0 0 0 0 0 0 0 2 0 2	0 5 0 20 0 2 0 0 0 0 0 0 0 73	0 0 0 0 0 0 0 0 0 0 0	0 3 1 35 0 4 0 1 0 0 1 0 0 82	0 0 0 0 0 0 0 1 0 0 0 0 0	1 0 0 0 0 0 0 0 0 0 0 0 0 0
PLAYER Baughman Bolick Bristad Fielder Garcia Greene Hollins Ohnson Wartin Mashore Nevin Palmeiro Balmon Shipley Walbeck Williams	.000 .167 .556 .248 .000 .333 .000 .333 .000 .333 .500 .304	1 9 2 31 3 4 2 2 110 7 3 3 1111 1	0 18 9 109 0 9 6 4 3 0 3 2 398	R 0 2 2 15 1 0 1 0 2 2 0 1 69	0 3 5 27 0 0 2 0 1 0 1 1 1 121	0 5 11 47 0 0 2 0 1 1 2 207	0 2 0 6 0 0 0 0 0 0 0 0 1 27	0 0 0 1 0 0 0 0 0 0 0	0 0 2 4 0 0 0 0 0 0 0 0 0	0 1 2 20 0 0 0 0 1 0 0 1 75	1 0 0 0 0 0 0 0 0 0 0	0 0 0 0 0 0 0 0 0 0	0 0 0 1 0 0 0 0 0 0 0 2 0	0 5 0 20 0 2 0 0 0 0 0 0 73	0 0 0 0 0 0 0 0 0 0	0 3 1 35 0 4 0 1 0 0 1 0 0 82	0 0 0 0 0 0 0 1 0 0 0 0	1 0 0 0 0 0 0 0 0 0 0
PLAYER Baughman Bolick Cristad Cristad Cristad Greene Hollins Martin Mashore Vevin Palmeiro Balmon Shipley Walbeck Williams TOTALS	AVG .000 .167 .556 .248 .000 .000 .333 .000 .333 .000 .333 .500 .304 .000 .500	G 1 9 2 31 3 4 2 2 10 7 3 3 111 1 2 2	0 18 9 109 0 9 6 4 3 0 0 3 2 398 0 2 2 5565	R 0 2 2 15 1 0 1 0 2 2 2 0 1 69 0 0	0 3 5 27 0 0 2 0 1 0 1 1 121 0 1	0 5 11 47 0 0 2 0 1 0 1 2 2 0 1 2 2 0 1 1	0 2 0 6 0 0 0 0 0 0 0 1 27 0 0	0 0 0 1 0 0 0 0 0 0 0 0 0	0 0 2 4 0 0 0 0 0 0 0 0 0 0 0 0 0 0 0 0	0 1 2 20 0 0 0 0 1 0 0 1 75 0 0	1 0 0 0 0 0 0 0 0 0 0 0 0	0 0 0 0 0 0 0 0 0 0 0 0	0 0 0 1 0 0 0 0 0 0 0 2 0 2	0 5 0 20 0 2 0 0 0 0 0 0 0 73 0	0 0 0 0 0 0 0 0 0 0 0 0	0 3 1 35 0 4 0 1 0 0 1 0 0 1 0 0 1	0 0 0 0 0 0 0 1 0 0 0 0 0 0	1 0 0 0 0 0 0 0 0 0 0 0 0
PLAYER Baughman Solick Erstad Fielder Sarcia Greene Hollins Johnson Martin Mashore Vevin Palmeiro Salmon Shipley Walbeck Williams TOTALS	AVG .000 .167 .556 .248 .000 .000 .333 .000 .333 .000 .333 .500 .304 .000 .500	G 1 9 2 31 3 4 2 2 10 7 3 3 111 1 2 2	0 18 9 109 0 9 6 4 3 0 0 3 2 398 0 2 2 5565	R 0 2 2 15 1 0 1 0 2 2 2 0 1 69 0 0	H 0 3 5 27 0 0 2 0 1 1 121 0 1 1 121 163	0 5 11 47 0 0 0 1 0 1 2 2 207 0 1 1 2 2 2278	0 2 0 6 0 0 0 0 0 0 0 1 27 0 0	0 0 0 1 0 0 0 0 0 0 0 0 0	0 0 2 4 0 0 0 0 0 0 0 0 0 0 0 0 0 0 0 0	0 1 2 20 0 0 0 0 1 0 0 1 75 0 0	1 0 0 0 0 0 0 0 0 0 0 0 0	0 0 0 0 0 0 0 0 0 0 0 0	0 0 0 1 0 0 0 0 0 0 0 2 0 2	0 5 0 20 0 2 0 0 0 0 0 0 0 73 0	0 0 0 0 0 0 0 0 0 0 0 0	0 3 1 35 0 4 0 1 0 0 1 0 0 1 0 0 1	0 0 0 0 0 0 0 1 0 0 0 0 0 0	1 0 0 0 0 0 0 0 0 0 0 0 0 0 0 0 0 0 0 0
PLAYER Jaughman Jaughman	AVG .000 .167 .556 .248 .000 .333 .000 .333 .000 .333 .500 .500	G 1 9 2 31 3 4 2 2 2 10 7 7 3 3 3 111 1 2 2 154	AB 0 18 9 109 0 9 6 4 3 0 3 2 398 0 2 2 565	8 0 2 15 1 0 0 1 0 2 2 0 0 1 6 9 0 0 0 0 0 0 0 0 0 0 0 0 0 0 0 0 0 0	H 0 3 5 27 0 0 2 0 1 1 1 1 1 1 1 1 1 1 1 1 1	0 5 11 47 0 0 0 2 0 1 1 0 1 2 2 207 0 1 1 2 2 207 0 1 1 2 2 2 7 8 8 8 8 8 8 9 9 1 1 2 1 2 2 8 8 8 8 8 8 8 8 8 8 8 8 8 8	0 2 0 6 0 0 0 0 0 0 0 0 0 0 0 0 0 0 0 0	0 0 0 1 1 0 0 0 0 0 0 0 0 0 0 0 0 0 0 0	0 0 2 4 0 0 0 0 0 0 0 0 0 0 0 0 0 0 0 0	0 1 2 2 0 0 0 0 0 1 0 0 0 1 75 0 0 0	1 0 0 0 0 0 0 0 0 0 0 0 0 0 0 0 0 0 0 0	0 0 0 0 0 0 0 0 0 0 0 0 0 0 0 0 0 0 0	0 0 0 1 0 0 0 0 0 0 0 0 0 2 2 0 0 0 5 5 5 5 5 8 8 8 8 8 8 8 8 8 8 8 8	0 5 0 20 0 0 0 0 0 0 0 0 0 0 1 1 101	0 0 0 0 0 0 0 0 0 0 0 0 0 5 5	0 3 1 35 0 4 0 0 1 0 0 82 0 1 1 0 1 2 5 1 1 1 1 1 1 1 1 1 1 1 1 1 1 1 1 1	0 0 0 0 0 0 0 0 0 0 0 0 0 0 0 0 1 0	1 0 0 0 0 0 0 0 0 0 0 0 0 0 0 0 0 0 0 0
PLAYER Jaughman Jolick Fistad Fielder Jarcia Jar	AVG .000 .167 .556 .248 .000 .333 .000 .333 .000 .333 .500 .500	1 9 2 311 3 4 4 2 2 2 10 17 3 3 1111 1 2 2 154 ITCHIN ERA 4.14 4.27	0 188 9 109 0 9 6 4 4 3 2 398 0 2 2 565 VG G G 39 61	R 0 2 15 1 0 1 0 2 2 0 1 1 69 0 0 95	H 0 3 5 27 0 0 2 0 1 1 1 1 1 1 1 1 1 1 1 1 1	0 5 11 47 0 0 0 2 0 1 2 207 0 1 1 2 2278	0 2 0 6 0 0 0 0 0 0 0 0 0 0 0 0 0 0 0 0	0 0 0 0 1 1 0 0 0 0 0 0 0 0 0 0 0 0 0 0	0 0 2 4 0 0 0 0 0 0 0 0 0 0 0 0 0 0 0 0	0 1 2 2 0 0 0 0 0 1 0 0 0 1 75 0 0 0 0 1 1 75 0 0 0 0 0 0 0 0 0 0 0 0 0 0 0 0 0 0	1 0 0 0 0 0 0 0 0 0 0 0 0 0 0 0 0 0 0 0	0 0 0 0 0 0 0 0 0 0 0 0 0 0 0 0 0 0 0	0 0 0 1 0 0 0 0 0 0 0 0 2 0 0 0 0 5 5 6 9 9 9 9 9 9 9 9 9 9 9 9 9 9 9 9 9	0 5 0 20 0 0 0 0 0 0 0 0 0 0 1 1 101	0 0 0 0 0 0 0 0 0 0 0 0 0 0 0 0 0 0 0	0 3 1 35 0 4 0 0 1 0 0 82 0 1 0 1 0 1 2 0 1 2 0 1 3 5	0 0 0 0 0 0 0 0 0 0 0 0 0 0 0 0 2 0	1 0 0 0 0 0 0 0 0 0 0 0 0 0 0 0 0 0 0 0
PLAYER Jaughman Jaughman	AVG .000 .167 .556 .248 .000 .000 .333 .000 .333 .000 .333 .500 .304 .000 .500 .500 .288 GELS P W-L 1-2 2-6 10-10	1 9 9 2 31 3 4 4 2 2 100 7 7 3 3 1111 1 2 2 154 ITCHIN ERA 4.14 4.27 6.05	AB 0 188 9 109 0 9 6 4 3 0 3 2 398 0 2 2 565	8 0 2 15 1 0 0 1 0 2 2 2 0 0 0 0 9 5 69 0 0 0 0 0 0 0 0 0 0 0 0 0 0 0 0 0 0	H 0 3 5 27 0 0 2 0 1 1 121 163 CG 5	0 5 11 47 00 00 00 11 00 11 12 278 SHO 5 0 0 0 0 0	0 2 0 6 0 0 0 0 0 0 0 0 0 0 0 0 0 0 0 0	0 0 0 0 0 0 0 0 0 0 0 0 0 0 0 0 0 0 0	0 0 0 2 4 0 0 0 0 0 0 0 0 0 0 0 0 0 0 0	0 1 2 20 0 0 0 0 1 0 0 1 75 0 0 0 0 1 1 75 0 0	1 0 0 0 0 0 0 0 0 0 0 0 0 0 0 0 0 0 0 0	0 0 0 0 0 0 0 0 0 0 0 0 0 0 0 0 0 0 0	0 0 0 1 0 0 0 0 0 0 0 2 0 0 0 0 5 5 5 5 5 5 8 7 8 7 8 7 8 7 8 7 8 7 8 7	0 5 0 20 0 0 0 0 0 0 0 0 0 1 1 101	0 0 0 0 0 0 0 0 0 0 0 0 0 0 0 0 0 0 0	0 3 1 35 0 4 4 0 0 1 0 82 0 0 1 0 1 0 1 0 1 0 1 0 1 0 1 0 1 0 1	0 0 0 0 0 0 0 0 0 0 0 0 0 0 0 0 0 0 0	1 0 0 0 0 0 0 0 0 0 0 0 0 0 0 0 0 0 0 0
PLAYER Saughman Solick Instal Solick Instal Solick Instal Solick Instal Solick Instal Inst	AVG .000 .167 .556 .248 .000 .000 .333 .000 .333 .500 .304 .000 .500 .288 GELS P W-L 1-2 2-6 10-10	G 1 9 2 31 3 4 2 2 10 7 7 3 3 111 1 2 2 154 ITCHIN ERA 4.14 4.27 6.05 5.56	AB 0 188 9 109 0 0 9 6 4 3 3 2 398 0 2 2 565	8 0 2 2 15 1 0 1 0 2 2 2 0 0 0 0 0 9 0 0 0 0 0 1 8 8 9 9 9 9 9 9 9 9 9 9 9 9 9 9 9 9 9	H 0 3 5 27 0 0 2 1 1 1 1 1 163 CG 9	0 51 11 47 0 0 0 2 0 1 1 0 2 2 207 0 1 1 27 278	0 2 0 0 6 0 0 0 0 0 0 0 0 0 0 0 0 0 0 0	0 0 0 0 0 0 0 0 0 0 0 0 0 0 0 0 0 0 0	0 0 0 2 4 0 0 0 0 0 0 0 0 0 0 0 0 0 0 0	0 1 2 20 0 0 0 0 1 0 0 1 75 0 0 0 0 0 0 1 75 0 0 0 0 0 0 0 0 0 0 0 0 0 0 0 0 0 0	1 0 0 0 0 0 0 0 0 0 0 0 0 0 0 0 0 0 0 0	0 0 0 0 0 0 0 0 0 0 0 0 0 0 0 0 0 0 0	0 0 0 1 0 0 0 0 0 0 0 2 0 0 0 0 5 5 5 8 8 8 8 8 8 8 8 8 8 8 8 8	0 5 0 20 0 0 0 0 0 0 0 0 0 0 1 1 101	0 0 0 0 0 0 0 0 0 0 0 0 0 0 0 0 0 0 0	0 3 1 35 0 4 4 0 1 1 0 0 1 1 0 0 1 1 0 1 2 0 1 1 0 1 1 0 1 1 1 1	0 0 0 0 0 0 0 0 0 0 0 0 0 0 0 0 0 0 0	1 0 0 0 0 0 0 0 0 0 0 0 0 0 0 0 0 0 0 0
PLAYER Jaughman Jaughman	AVG .000 .167 .556 .248 .000 .000 .333 .000 .333 .000 .333 .500 .500	G 1 9 9 2 31 3 4 2 2 10 7 7 3 3 111 1 2 2 154 ERA 4.14 4.27 6.05 5.56 6.05	AB 0 188 9 109 0 0 9 6 4 3 0 3 2 398 0 2 2 565	R 0 0 2 2 2 155 1 1 0 0 0 2 2 2 0 0 1 1 699 0 0 0 0 1 18 0 0 0 18 0 0 34	H 0 3 3 5 5 27 0 0 0 2 2 0 0 1 1 1 1 1 1 1 1 63 CG 5 0 0 0 0 1 1 1 1 1 1 1 1 1 1 1 1 1 1 1	0 5 11 47 0 0 0 0 1 1 1 1 1 1 1 1 1 1 1 1 1 1 1	0 2 2 0 0 6 6 0 0 0 0 0 0 0 0 0 0 0 0 0	0 0 0 0 1 1 0 0 0 0 0 0 0 0 0 0 0 0 2 2 2 1 1 1 1	0 0 0 2 4 0 0 0 0 0 0 0 0 0 0 0 0 0 0 0	0 1 2 20 0 0 0 0 1 1 7 5 0 0 0 0 0 1 1 7 5 0 0 0 0 0 0 0 0 0 0 0 0 0 0 0 0 0 0	1 0 0 0 0 0 0 0 0 0 0 0 0 0 0 0 0 0 0 0	0 0 0 0 0 0 0 0 0 0 0 0 0 0 0 0 0 0 0	0 0 0 0 0 0 0 0 0 0 0 0 0 0 0 0 0 0 0	0 5 0 20 0 0 0 0 0 0 0 0 0 1 1 101 15 46 41 4 4 109	0 0 0 0 0 0 0 0 0 0 0 0 0 0 0 0 0 0 0	0 3 1 35 0 4 0 0 1 1 0 0 82 0 1 0 1 2 8 2 0 1 3 5 6 7 7 7 7 8 7 8 8 9 9 1 9 1 9 1 9 1 9 1 8 1 9 1 9 1 9	0 0 0 0 0 0 0 0 0 0 0 0 0 0 0 0 0 0 0	1 0 0 0 0 0 0 0 0 0 0 0 0 0 0 0 0 0 0 0
PLAYER Jaughman Jolick Jaughman Jolick Jarcia Jarci	AVG .000 .167 .556 .248 .000 .000 .333 .000 .333 .500 .500 .500	G 1 9 2 31 4 2 2 10 7 3 3 3 111 1 2 2 154 ITCHIN ERA 4.14 4.27 5.5.66 3.39 4.35	AB 0 18 9 109 0 9 6 4 3 0 3 2 398 0 2 2 565	R 0 2 2 2 15 1 0 0 1 1 0 0 0 0 0 0 0 0 0 0 0 0 0	H 0 0 3 3 5 27 0 0 0 1 1 121 1 163 CG	0 5 11 47 0 0 0 1 1 2 207 0 1 1 1 278 5HO	0 2 2 0 6 0 0 0 0 0 0 0 0 0 0 0 0 0 0 0	0 0 0 0 1 1 0 0 0 0 0 0 0 0 0 0 0 0 2 1 1 1 0 0 0 0	0 0 0 2 4 4 0 0 0 0 0 0 0 0 0 0 0 0 0 0	0 1 2 20 0 0 0 0 0 1 1 75 0 0 0 0 1 100 100 100 100 100 100 100	1 0 0 0 0 0 0 0 0 0 0 0 0 0 0 0 0 0 0 0	0 0 0 0 0 0 0 0 0 0 0 0 0 0 0 0 0 0 0	0 0 0 0 1 0 0 0 0 0 0 0 2 0 0 0 5 5 5 8 8 8 8 8 8 8 8 8 8 8 8 8 8	0 5 5 0 0 20 0 0 0 0 0 0 0 0 1 101 101 BBB 15 46 41 4 109 23	0 0 0 0 0 0 0 0 0 0 0 0 0 0 0 0 0 0 0	0 3 1 35 0 4 0 0 1 1 0 0 1 0 1 0 1 0 1 0 1 0 1 0	0 0 0 0 0 0 0 0 0 0 0 0 0 0 0 0 0 0 0	1 0 0 0 0 0 0 0 0 0 0 0 0 0 0 0 0 0 0 0
PLAYER Jaughman Jolick Jaughman Jolick Jarcia Jamon Jalmeiro Jarcia	AVG .000 .167 .556 .248 .000 .000 .333 .000 .333 .000 .333 .500 .500	G 1 9 9 2 31 3 4 2 2 10 7 7 3 3 111 1 2 2 154 ERA 4.14 4.27 6.05 5.56 6.05	AB 0 188 9 109 0 0 9 6 4 3 0 3 2 398 0 2 2 565	R 0 0 2 2 2 15 5 1 0 0 0 1 1 6 9 6 5 0 0 0 34 4 0 0 0	H 0 0 3 3 5 5 27 7 0 0 0 0 1 1 121 1 1 163 CG	0 5 5 11 47 0 0 0 2 2 0 1 1 278 SHO 0 0 0 0 1 0 0 0 0 0 0 0 0 0 0 0 0 0 0	0 2 2 0 0 6 0 0 0 0 0 0 0 0 0 0 0 0 0 0	0 0 0 0 1 0 0 0 0 0 0 0 0 0 0 0 0 2 2 11.1 1.2 1.2 1.2 1.2 1.2 1.2 1.2 1.	0 0 0 0 2 4 4 0 0 0 0 0 0 0 0 0 0 0 0 0	0 1 2 20 0 0 0 0 0 1 1 75 0 0 0 0 0 0 0 0 0 0 0 0 0 0 0 0 0 0	1 0 0 0 0 0 0 0 0 0 0 0 0 0 0 0 0 0 0 0	0 0 0 0 0 0 0 0 0 0 0 0 0 0 0 0 0 0 0	0 0 0 0 0 0 0 0 0 0 0 0 0 0 0 0 0 0 0	0 5 0 20 0 0 0 0 0 0 0 0 0 1 1 101 15 46 41 4 4 109	0 0 0 0 0 0 0 0 0 0 0 0 0 0 0 0 0 0 0	0 3 1 35 0 4 0 0 1 1 0 0 82 0 1 0 1 2 8 2 0 1 3 5 6 7 7 7 7 8 7 8 8 9 9 1 9 1 9 1 9 1 9 1 8 1 9 1 9 1 9	0 0 0 0 0 0 0 0 0 0 0 0 0 0 0 0 0 0 0	1 0 0 0 0 0 0 0 0 0 0 0 0 0 0 0 0 0 0 0
PLAYER Jaughman Jolick Jaughman Jolick Jarcia Jarci	AVG .000 .167 .556 .248 .000 .000 .333 .000 .333 .500 .500 .500	1 9 9 2 3 3 1 4 4 2 2 2 100 7 7 7 3 3 3 1111 1 1 2 2 154 4 4.27 6.05 5.56 3.39 4.35 3.14	0 188 9 1099 6 4 3 3 0 3 2 2 398 0 2 2 2 565 VG G G 39 61 27 12 34 49 61	R 0 2 2 2 15 1 0 0 1 1 0 0 0 0 0 0 0 0 0 0 0 0 0	H 0 0 3 3 5 27 0 0 0 1 1 121 1 163 CG	0 5 11 47 0 0 0 1 1 2 207 0 1 1 1 278 5HO	0 2 2 0 0 6 0 0 0 0 0 0 0 0 0 0 0 0 0 0	0 0 0 0 1 1 0 0 0 0 0 0 0 0 0 0 0 0 2 1 1 1 0 0 0 0	0 0 0 2 4 4 0 0 0 0 0 0 0 0 0 0 0 0 0 0	0 1 2 20 0 0 0 0 0 1 1 75 0 0 0 0 1 100 100 100 100 100 100 100	1 0 0 0 0 0 0 0 0 0 0 0 0 0 0 0 1 1 ERR 17 34 4 82 29 34	0 0 0 0 0 0 0 0 0 0 0 0 0 0 0 0 0 0 0	0 0 0 0 1 0 0 0 0 0 0 0 2 0 0 0 5 5 5 8 8 8 8 8 8 8 8 8 8 8 8 8 8	0 55 0 20 20 0 0 0 0 0 0 0 0 0 1 1 101 1 46 4 1 1 1 1 1 1 1 1 1 1 1 1 1 1 1 1	0 0 0 0 0 0 0 0 0 0 0 0 0 0 0 0 0 0 0	0 3 1 1 35 0 4 4 0 0 0 1 1 0 0 0 1 1 0 0 1 1 0 0 1 1 0 0 1 1 1 0 1 1 0 1 1 0 1 1 0 1 1 0 1 1 0 1 1 1 1 1 0 1 1 0 1 0 1 0 1 0 1 0 1 0 1 0 1 0 1 1 0 1 0 1 1 0 1 0 1 1 0 1 1 0 1 0 1 1 0 1 0 1 1 0 1 1 0 1	0 0 0 0 0 0 0 0 0 0 0 0 0 0 0 0 0 0 0	1 0 0 0 0 0 0 0 0 0 0 0 0 0 0 0 0 0 0 0
PLAYER Jaughman Jolick Jaughman Jolick Jarcia Jarcia Jarcia Jarcia Jarcia Jarcia Jarcia Jarcia Jarcia Jalman Jalmeiro Jarcia J	AVG	1 9 2 2 31 3 4 4 2 2 2 100 7 7 3 3 3 1111 1 2 2 154 ERA 4.14 4.27 6.05 5.56 6.05 3.39 4.35 5.56 4.27 6.05 1.39 4.35 1.44 4.98 4.75 1.93 1.93	AB 0 18 9 109 109 0 9 6 4 4 3 3 0 2 2 5565 6 6 3 9 61 27 12 34 4 4 9 9 61 19 5 3 11	R 0 0 2 2 2 2 15 5 1 0 0 1 1 69 9 0 0 0 18 0 0 18 0 0 19 0 0 0 18 0 0 0 19 0 0 0 0 0 0 0 0 0 0 0 0 0 0 0	H 0 0 3 3 5 5 27 7 0 0 0 0 1 1 1 1 1 1 1 1 1 1 1 1 1 1	0 5 5 11 47 0 0 0 1 1 2 2 207 8 5HO 1 0 0 0 0 0 0 0 0 0 0 0 0 0 0 0 0 0 0	0 2 2 0 0 6 0 0 0 0 0 0 0 0 0 0 0 0 0 0	0 0 0 0 0 0 0 0 0 0 0 0 0 0 0 0 0 0 0	0 0 0 2 4 4 0 0 0 0 0 0 0 0 0 0 0 0 0 0	0 1 2 20 0 0 0 0 0 1 1 7 5 0 0 0 0 0 0 1 1 7 5 0 0 0 0 0 0 0 0 0 0 0 0 0 0 0 0 0 0	1 0 0 0 0 0 0 0 0 0 0 0 0 0 0 1 1 ERR 17 34 4 82 29 34 57 16 3 3	0 0 0 0 0 0 0 0 0 0 0 0 0 0 0 0 0 0 0	0 0 0 0 1 0 0 0 0 0 0 0 0 0 0 0 0 0 0 0	0 5 0 0 20 0 0 0 0 0 0 0 0 0 0 1 101 101 154 464 4149 4719 4719 4719 4719 4719 4719 471	0 0 0 0 0 0 0 0 0 0 0 0 0 0 0 0 0 0 0	0 3 1 35 0 4 0 0 1 1 0 0 0 1 1 0 0 1 1 0 0 1 1 0 0 1 1 0 0 1 1 0 1 1 0 1 1 0 1 1 0 1 1 0 1	0 0 0 0 0 0 0 0 0 0 0 0 0 0 0 1 1 2 2 WPP 5 8 8 6 3 8 8 2 2 5 5 3 3 4 4 0 0	1 0 0 0 0 0 0 0 0 0 0 0 0 0 0 0 0 0 0 0
PLAYER Jaughman Jaughman	AVG	11 1 2 2 154 4.27 6.05 5.56 3.39 4.4.4 4.98 4.75 1.93 6.75 6.75 6.75 6.75 6.75 6.75 6.75 6.75	AB 0 18 9 109 109 9 6 6 4 4 3 3 0 3 2 2 2 565	R 0 0 2 2 2 2 15 5 1 1 0 0 1 1 1 0 0 2 2 2 0 0 0 0 0 0 0 0	H 0 0 3 3 5 5 27 7 0 0 0 0 1 1 1 1 1 1 1 1 1 1 1 1 1 1	0 5 5 11 47 0 0 1 1 278 20 0 1 1 1 278 20 0 0 0 0 0 0 0 0 0 0 0 0 0 0 0 0 0 0	0 2 2 0 6 6 0 0 0 0 0 0 0 0 0 0 0 0 0 0	0 0 0 0 1 0 0 0 0 0 0 0 0 0 0 0 0 0 0 0	0 0 0 2 4 4 0 0 0 0 0 0 0 0 0 0 0 0 0 0	0 1 2 2 20 0 0 0 0 0 1 1 0 0 0 0 0 0 1 1 7 5 0 0 0 0 0 0 0 0 0 0 0 0 0 0 0 0 0 0	1 0 0 0 0 0 0 0 0 0 0 0 0 0 0 0 0 1 1 ERR 17 16 3 3 0 3 0 0	0 0 0 0 0 0 0 0 0 0 0 0 0 0 0 0 0 0 0	0 0 0 0 1 0 0 0 0 0 0 0 0 0 0 0 0 0 0 0	0 5 0 0 0 0 0 0 0 0 0 0 0 0 1 1001 1001	0 0 0 0 0 0 0 0 0 0 0 0 0 0 0 0 0 0 0	0 0 3 1 1 355 0 0 4 4 0 0 1 1 0 0 0 1 1 1 0 0 1 1 1 0 0 1 1 1 1 0 1	0 0 0 0 0 0 0 0 0 0 0 0 1 2 2 WP 5 8 8 6 6 3 8 8 2 2 5 3 4 4 0 0 4	1 0 0 0 0 0 0 0 0 0 0 0 0 0 0 0 0 0 0 0
PLAYER Jaughman Jolick Jaughman Jolick Jarcia Jalman Jalma	AVG	1 9 2 31 3 4 4 2 2 2 100 7 7 3 3 1111 1 2 2 2 154 4.14 4.27 4.14 4.27 4.14 4.27 4.14 4.27 4.15 5.56 6.05 5.56 6.05 5.56 6.75 5.09	0 18 9 109 109 6 4 4 3 3 0 2 2 5665 6 G 39 61 127 122 34 49 961 19 53 11 8 14	R 0 0 2 2 2 2 15 5 1 0 0 1 1 69 0 0 0 0 18 8 0 34 4 0 0 0 19 9 0 0 6 6 14	H 0 0 3 5 5 27 7 0 0 0 0 2 2 0 0 1 1 1 1 1 1 1 1 1 1 1 1	0 5 5 111 477 70 0 0 0 1 1 278 SHO 1 0 0 0 0 0 0 0 0 0 0 0 0 0 0 0 0 0 0	0 2 2 0 0 0 0 0 0 0 0 0 0 0 0 0 0 0 0 0	0 0 0 0 0 0 0 0 0 0 0 0 0 0 0 0 0 0 0	0 0 0 2 4 4 0 0 0 0 0 0 0 0 0 0 0 0 0 0	0 1 2 20 0 0 0 0 0 1 1 7 5 0 0 0 0 0 0 1 1 7 5 0 0 0 0 0 0 0 0 0 0 0 0 0 0 0 0 0 0	1 0 0 0 0 0 0 0 0 0 0 0 0 0 0 0 0 1 1 ERR 17 34 4 82 9 34 4 57 7 16 3 3 30 0 4 3	0 0 0 0 0 0 0 0 0 0 0 0 0 0 0 0 0 0 0	0 0 0 0 0 0 0 0 0 0 0 0 0 0 0 0 0 0 0	0 5 0 0 0 0 0 0 0 0 0 0 0 0 1 1 1 1 1 1	0 0 0 0 0 0 0 0 0 0 0 0 0 0 0 0 0 0 0	0 3 3 1 3 5 5 0 0 4 4 0 0 1 1 0 0 0 1 1 0 0 0 1 1 28 5 0 1 2 1 2 3 4 7 3 3 5 7 2 9 1 2 3 3 9 4 5 5 6 1 1 1 1 1 1 1 1 1 1 1 1 1 1 1 1 1	0 0 0 0 0 0 0 0 0 0 0 0 0 0 0 0 0 0 0	1 0 0 0 0 0 0 0 0 0 0 0 0 0 0 0 0 0 0 0
PLAYER Saughman Solick Instal Solick Instal Solick Instal Solick Instal Solick Instal Inst	AVG	1 9 2 2 31 3 3 4 4 2 2 2 100 7 3 3 3 1111 1 2 2 2 154 ERA 4.124 4.27 6.05 5.56 6.33 9 4.35 3.14 4.98 4.75 1.93 6.75 5.09 4.03	AB 0 18 9 109 109 9 6 4 4 3 3 0 3 2 2 2 2 565	R 0 0 2 2 2 15 1 1 0 0 1 1 6 9 9 5 6 S 0 0 0 0 1 18 0 0 0 0 0 1 19 0 0 0 0 1 14 2 6 1 1 4 2 6	H 0 0 3 5 5 27 7 0 0 0 0 1 1 1 1 1 1 1 1 1 1 1 1 1 1	0 0 5 5 11 47 0 0 0 0 1 1 2 2 207 7 0 0 0 0 0 0 0 0 0 0 0 0 0 0 0	0 2 2 0 6 6 0 0 0 0 0 0 0 0 0 0 0 0 0 0	0 0 0 0 1 0 0 0 0 0 0 0 0 0 0 0 0 0 0 0	0 0 0 2 4 4 0 0 0 0 0 0 0 0 0 0 0 0 0 0	0 1 2 20 0 0 0 0 0 1 1 75 7 0 0 0 0 0 0 0 0 0 0 0 0 0 0 0 0 0	1 0 0 0 0 0 0 0 0 0 0 0 0 0 0 0 0 0 0 0	0 0 0 0 0 0 0 0 0 0 0 0 0 0 0 0 0 0 0	0 0 0 0 1 0 0 0 0 0 0 0 0 0 0 0 0 0 0 0	0 5 0 0 0 0 0 0 0 0 0 0 1 1 101 101 101	0 0 0 0 0 0 0 0 0 0 0 0 0 0 0 0 0 0 0	0 3 1 355 0 4 4 4 0 0 1 1 0 0 1 1 0 0 1 1 2 0 0 1 1 2 0 0 1 1 2 0 0 1 1 2 1 2	0 0 0 0 0 0 0 0 0 0 0 0 0 0 0 1 2 2	1 0 0 0 0 0 0 0 0 0 0 0 0 0 0 0 0 0 0 0
PLAYER Jaughman Jolick Jaughman Jolick Jarcia Jarcia Jarcia Jarcia Jarcia Jarcia Jarcia Jarcia Jarcia Jalman Jalma	AVG	1 9 2 31 3 4 4 2 2 2 100 7 7 3 3 3 1111 1 2 2 154 4 124 4 2.7 6.05 5.56 6.05 5.56 6.7 5.59 4.35 5.50 4.35 3.30 4.35 5.30 4.35 3.30 4.35 5.30 4.35 3.30 4.35 5.30 4.35 3.30 4.35 5.30 4.35 3.30 4.35 5.30 4.35 5.30 4.35 5.30 4.35 5.30 4.35 5.30 4.35 5.30 4.35 5.30 4.35 5.30 4.35 5.30 4.35 5.30 4.35 5.30 4.35 5.30 4.35 6.75 6.30 4.35 6.75 6.30 4.35 6.75 6.30 4.35 6.75 6.30 4.35 6.75 6.30 4.35 6.75 6.30 4.35 6.75 6.30 4.35 6.75 6.30 4.35 6.75 6.30 4.35 6.75 6.30 4.35 6.75 6.30 6.75 6.75 6.75 6.75 6.75 6.75 6.75 6.75	AB 0 18 9 109 109 6 4 4 3 3 2 2 2 565 565 6 G G 39 6 6 1 12 7 12 3 4 49 6 1 19 5 3 11 1 8 14 37 67 67	R R 0 2 2 2 15 1 1 0 0 1 1 1 0 0 2 2 2 0 0 0 0 1 8 0 0 0 1 8 0 0 0 1 1 0 0 0 0	H 0 0 3 5 5 27 7 0 0 0 0 1 1 1 1 1 1 1 1 1 1 1 1 1 1	0 0 5 5 11 1 47 7 0 0 0 0 1 1 278 SHO 0 0 0 0 0 0 0 0 0 0 0 0 0 0 0 0 0 0 0	0 2 2 0 6 6 0 0 0 0 0 0 0 0 0 1 1 27 0 0 0 0 0 1 1 27 0 0 0 0 0 1 1 27 0 0 0 0 0 0 1 1 1 0 0 0 0 0 0 0 1 1 0	0 0 0 0 0 0 0 0 0 0 0 0 0 0 0 0 0 0 0	0 0 0 2 4 4 0 0 0 0 0 0 0 0 0 0 0 0 0 0	0 1 1 2 2 20 0 0 0 0 1 1 0 0 0 1 1 75 5 0 0 100 100 1 1 75 6 6 8 9 9 7 2 3 3 7 6 0 1 6 3 3 2 4 5 9 2 2 3 1 1 1 1 1 1 1 1 1 1 1 1 1 1 1 1 1	1 0 0 0 0 0 0 0 0 0 0 0 0 0 0 0 0 1 1 ERR 17 34 4 82 29 34 4 34 34 34 38 22 77	0 0 0 0 0 0 0 0 0 0 0 0 0 0 0 0 0 0 0	0 0 0 0 0 0 0 0 0 0 0 0 0 0 0 0 0 0 0	0 5 0 0 0 0 0 0 0 0 0 0 0 1 1 101 101 10	0 0 0 0 0 0 0 0 0 0 0 0 0 0 0 0 0 0 0	0 3 3 1 3 5 5 0 0 4 4 0 0 1 1 0 0 0 1 1 0 0 1 1 0 0 1 1 0 0 1 1 0 0 1 1 0 0 1 1 0 0 1 1 0 0 1 1 0 1 0 1 1 0 1 1 0 1 1 0 1	0 0 0 0 0 0 0 0 0 0 0 0 0 0 0 0 0 0 0	1 0 0 0 0 0 0 0 0 0 0 0 0 0 0 0 0 0 0 0
PLAYER Jaughman Jolick Jaughman Jolick Jarch Jar	AVG	1 9 2 2 311 3 4 2 2 2 100 7 7 3 3 3 111 1 2 2 2 154 154 155 156 15 15 15 15 15 15 15 15 15 15 15 15 15	AB 0 18 9 109 0 9 6 4 3 3 0 2 2 5565 0 6 39 61 127 12 344 9 61 19 53 11 18 14 37 67 5	R 0 0 2 2 2 15 1 1 0 0 1 1 6 9 9 5 0 0 0 3 4 4 0 0 0 0 6 1 4 2 6 0 0 0 0 0	H 0 0 3 3 5 5 7 0 0 0 2 2 0 0 1 1 0 0 1 1 1 1 1 1 1 1 1	0 0 0 0 0 0 0 0 0 0 0 0 0 0 0 0 0 0 0	0 2 2 0 6 6 0 0 0 0 0 0 0 0 0 0 0 0 0 0	0 0 0 0 0 0 0 0 0 0 0 0 0 0 0 0 0 0 0	0 0 0 2 4 4 0 0 0 0 0 0 0 0 0 0 0 0 0 0	0 1 2 20 0 0 0 0 1 1 7 5 0 0 0 0 0 1 1 7 5 0 0 0 0 0 0 0 0 0 0 0 0 0 0 0 0 0 0	1 0 0 0 0 0 0 0 0 0 0 0 0 0 0 0 0 1 1 ERR 177 164 3 3 300 43 43 482 277 10 0 0 0 0 0 0 0 0 0 0 0 0 0 0 0 0 0	0 0 0 0 0 0 0 0 0 0 0 0 0 0 0 0 0 0 0	0 0 0 0 0 0 0 0 0 0 0 0 0 0 0 0 0 0 0	0 5 0 0 2 2 0 0 0 0 0 0 0 0 0 1 1 10	0 0 0 0 0 0 0 0 0 0 0 0 0 0 0 0 0 0 0	31 355 0 4 4 4 0 0 1 1 0 0 1 1 0 0 1 1 2 8 2 2 2 1 2 3 3 7 7 3 3 7 7 2 9 2 1 2 1 2 2 1 2 1 2 1 2 1 2 1 2 1 2 1 2	0 0 0 0 0 0 0 0 0 0 0 0 0 0 0 0 0 0 0	1 0 0 0 0 0 0 0 0 0 0 0 0 0 0 0 0 0 0 0
PLAYER Jaughman John James Jaughman James Jarcia James Jarcia	AVG	19 2 2 311 3 3 4 4 2 2 2 100 7 7 3 3 3 1111 1 2 2 2 154 4.27 6.05 5.56 3.39 4.35 5.56 6.33.9 4.35 6.55 6.56 6.3 1.4 4.98 4.75 6.05 6.56 6.3 1.5 8.8 4.75 6.05 6.09 4.03 3.65 15.88 4.34 4.34	AB 0 18 9 109 109 6 4 4 3 3 2 2 2 565 565 6 G G 39 6 6 1 12 7 12 3 4 49 6 1 19 5 3 11 1 8 14 37 67 67	R R 0 2 2 2 15 1 1 0 0 1 1 1 0 0 2 2 2 0 0 0 0 1 8 0 0 0 1 8 0 0 0 1 1 0 0 0 0	H 0 0 3 5 5 27 7 0 0 0 0 1 1 1 1 1 1 1 1 1 1 1 1 1 1	0 0 5 5 11 1 47 7 0 0 0 0 1 1 278 SHO 0 0 0 0 0 0 0 0 0 0 0 0 0 0 0 0 0 0 0	0 2 2 0 6 6 0 0 0 0 0 0 0 0 0 0 0 0 0 0	0 0 0 0 0 0 0 0 0 0 0 0 0 0 0 0 0 0 0	0 0 0 2 4 4 0 0 0 0 0 0 0 0 0 0 0 0 0 0	0 1 1 2 2 20 0 0 0 0 1 1 0 0 0 1 1 75 5 0 0 100 100 1 1 75 6 6 8 9 9 7 2 3 3 7 6 0 1 6 3 3 2 4 5 9 2 2 3 1 1 1 1 1 1 1 1 1 1 1 1 1 1 1 1 1	1 0 0 0 0 0 0 0 0 0 0 0 0 0 0 0 0 1 1 ERR 17 34 4 82 29 34 4 34 34 34 38 22 77	0 0 0 0 0 0 0 0 0 0 0 0 0 0 0 0 0 0 0	0 0 0 0 0 0 0 0 0 0 0 0 0 0 0 0 0 0 0	0 5 0 0 0 0 0 0 0 0 0 0 0 1 1 101 101 10	0 0 0 0 0 0 0 0 0 0 0 0 0 0 0 0 0 0 0	0 3 3 1 3 5 5 0 0 4 4 0 0 1 1 0 0 0 1 1 0 0 1 1 0 0 1 1 0 0 1 1 0 0 1 1 0 0 1 1 0 0 1 1 0 0 1 1 0 1 0 1 1 0 1 1 0 1 1 0 1	0 0 0 0 0 0 0 0 0 0 0 0 0 0 0 0 0 0 0	1 0 0 0 0 0 0 0 0 0 0 0 0 0 0 0 0 0 0 0
PLAYER Jaughman Jaughman	AVG	1 9 2 2 311 3 4 2 2 2 100 7 7 3 3 3 111 1 2 2 2 154 154 155 156 15 15 15 15 15 15 15 15 15 15 15 15 15	AB 0 18 9 109 109 0 0 9 6 6 4 4 3 3 0 2 2 2 565	R R 0 2 2 2 15 1 1 0 0 1 1 1 0 0 0 0 1 1 1 0 0 0 0	H 0 0 3 5 27 0 0 0 0 1 1 121 1 163 CG 5 0 0 0 0 0 0 0 0 0 0 0 0 0 0 0 0 0 0	0 0 0 1 1 2 2 2007 8 5HO 0 0 0 0 0 0 0 0 0 0 0 0 0 0 0 0 0 0 0	0 2 2 0 6 6 0 0 0 0 0 0 0 0 0 0 0 0 0 0	0 0 0 0 0 0 0 0 0 0 0 0 0 0 0 0 0 0 0	0 0 0 2 4 4 0 0 0 0 0 0 0 0 0 0 0 0 0 0	0 1 1 2 20 0 0 0 0 0 1 1 75 0 0 0 1 1 75 6 89 8 8 97 7 60 6 3 32 45 5 92 2 31 11 66 66	1 0 0 0 0 0 0 0 0 0 0 0 0 0 0 0 0 0 1 1 ERR 17 7 84 9 34 4 57 16 3 30 43 38 22 7 10 62	0 0 0 0 0 0 0 0 0 0 0 0 0 0 0 0 0 0 0	0 0 0 0 0 0 0 0 0 0 0 0 0 0 0 0 0 0 0	0 5 0 0 2 2 0 0 0 0 0 0 0 0 0 0 1 1001 BBB 15 46 41 4 1 49 1 23 32 24 7 7 18 19 19 37 7 2 58 58	0 0 0 0 0 0 0 0 0 0 0 0 0 0 0 0 0 0 0	31 1 355 0 4 4 4 0 0 1 1 0 0 1 1 0 0 1 1 0 0 1 1 28 1 2 1 2 3 4 4 7 3 3 5 7 5 1 1 2 2 3 9 4 5 1 1 2 3 8 7 3 9 0 9 0 1 1 1 1 1 1 1 1 1 1 1 1 1 1 1 1	0 0 0 0 0 0 0 0 0 0 0 0 0 0 0 1 1 2 2	1 0 0 0 0 0 0 0 0 0 0 0 0 0 0 0 0 0 0 0
PLAYER Jaughman Jobick Jaughman Jobick Jaria Jaria Jaria Jaria Jaria Jaria Jame Jame Jame Jame Jame Jame Jame Jam	AVG	11 9 2 2 31 3 3 4 4 2 2 2 100 7 7 3 3 3 1111 1 2 2 2 154 4.14 4.27 4.17 4.19 4.27 4.19 4.27 5.56 6.05 5.56 6.05 4.03 3.65 5.58 4.36 4.62 6.06 6.04 4.36 4.36 4.36 4.36 4.36 4.36 4.36 4.3	AB 0 18 9 109 109 6 4 4 3 3 2 8 398 6 1 27 122 34 49 61 19 53 11 8 14 37 67 5 2 2 15 28 15	R 0 0 2 2 15 1 1 0 0 1 1 1 1 1 1 1 1 1 1 1 1 1 1	H 0 0 3 5 5 27 7 0 0 0 0 1 1 0 0 0 0 0 0 0 0 0 0 0 0	0 0 0 0 0 0 0 0 0 0 0 0 0 0 0 0 0 0 0	0 2 2 0 6 6 0 0 0 0 0 0 0 0 0 1 1 3 3 0 5 5 0 5 5 0 1 1 1 0 0 0 0 0 1 1 1 0 0 0 0	0 0 0 0 0 0 0 0 0 0 0 0 0 0 0 0 0 0 0	0 0 0 0 2 2 4 4 0 0 0 0 0 0 0 0 0 0 0 0	0 1 2 2 0 0 0 0 0 0 1 1 7 5 0 0 0 0 0 0 1 1 7 5 0 0 0 0 0 0 0 0 0 0 0 0 0 0 0 0 0 0	1 0 0 0 0 0 0 0 0 0 0 0 0 0 0 0 0 0 0 0	0 0 0 0 0 0 0 0 0 0 0 0 0 0 0 0 0 0 0	0 0 0 0 0 0 0 0 0 0 0 0 0 0 0 0 0 0 0	0 0 5 0 0 0 0 0 0 0 0 0 1 1 10	0 0 0 0 0 0 0 0 0 0 0 0 0 0 0 0 0 0 0	31 1 35 5 0 0 4 4 0 0 0 1 1 0 0 0 1 1 0 0 0 1 1 28 2 0 0 1 1 28 2 0 1 2 1 2 3 9 1 2 1 2 3 9 1 2 1 2 3 9 0 4 5 1 1 2 7 3 3 9 0 0 4 8 4 8 6 4 6 6 6	0 0 0 0 0 0 0 0 0 0 0 0 0 0 0 1 1 2 2	1 0 0 0 0 0 0 0 0 0 0 0 0 0 0 0 0 0 0 0
PLAYER Baughman Bolick Eristad Fielder Garcia Greene Hollins Johnson Martin Mashore Nevin Palmeiro Salmon Shipley	AVG	1 9 2 31 3 3 4 4 2 2 2 100 7 7 3 3 3 111 1 1 2 2 154 4.27 6.05 5.56 6.33.9 4.35 5.56 6.33.9 4.35 6.75 5.09 3.65 15.88 4.75 1.93 3.65 15.88 4.62 4.94 4.98 4.75 5.09 6.75 6.75 6.75 6.75 6.75 6.75 6.75 6.75	AB 0 18 9 109 109 0 9 6 4 4 3 3 0 3 2 2 2 5655 16	R R 0 2 2 2 15 1 1 0 0 1 1 1 1 1 1 1 1 1 1 1 1 1 1	H 0 0 3 5 5 27 7 0 0 0 0 1 1 1 1 1 1 1 1 1 1 1 1 1 1	0 0 0 0 0 0 0 0 0 0 0 0 0 0 0 0 0 0 0	0 2 2 0 6 6 0 0 0 0 0 0 0 0 0 0 0 0 0 0	0 0 0 0 0 0 0 0 0 0 0 0 0 0 0 0 0 0 0	0 0 0 2 4 4 0 0 0 0 0 0 0 0 0 0 0 0 0 0	0 1 2 2 0 0 0 0 0 1 1 75 0 0 0 0 1 1 75 0 0 0 0 0 0 0 0 0 0 0 0 0 0 0 0 0 0	1 0 0 0 0 0 0 0 0 0 0 0 0 0 0 0 0 0 1 1	0 0 0 0 0 0 0 0 0 0 0 0 0 0 0 0 0 0 0	0 0 0 0 1 0 0 0 0 0 0 0 0 0 0 0 0 0 0 0	00 5 0 0 2 2 0 0 0 0 0 0 0 0 1 1 101 101 101	0 0 0 0 0 0 0 0 0 0 0 0 0 0 0 0 0 0 0	31 35 0 4 4 0 0 1 1 0 0 1 1 0 0 1 1 0 0 1 1 0 0 1 1 0 0 1 1 0 0 1 1 0 0 1 1 1 0 1	0 0 0 0 0 0 0 0 0 0 0 0 0 0 0 0 0 0 0	1 0 0 0 0 0 0 0 0 0 0 0 0 0 0 0 0 0 0 0

WIN STREAK: 9, May 31-June

LOSING STREAK: 6, July 1-9

CLUB HISTORY

YEAR BY YEAR STATISTICAL REVIEW



	TTING	

PLAYER	AVG	G	AB	R	Н	TB	2B	3B	HR	RBI	SH	SF	HP	BB	IBB	SO	SB	CS
Anderson, G.	.303	157	620	88	188	291	36	2	21	80	0	6	0	34	8	81	3	4
Belcher, T.	.200	24	5	0	1	2	1	0	0	0	0	0	0	0	0	2	0	0
Colangelo, M.	.500	1	2	0	1	1	0	0	0	0	0	0	0	1	0	0	0	0
DaVanon, J.	.200	7	20	4	4	9	0	1	1	4	0	0	0	2	0	7	0	1
Decker, S.	.238	28	63	5	15	21	6	0	0	5	1	1	1	13	0	9	0	0
DiSarcina, G.	.229	81	271	32	62	74	7	1	1	29	9	1	2	15	0	32	2	2
Durrington, T.	.180	43	122	14	22	24	2	0	0	2	5	0	0	9	0	28	4	3
Edmonds, J.	.250	55	204	34	51	87	17	2	5	23	0	1	0	28	0	45	5	4
Erstad, D.	.253	142	585	84	148	219	22	5	13	53	2	3	1	47	3	101	13	7
Finley, C.	.000	33	4	0	0	0	0	0	0	0	1	0	0	0	0	3	0	0
Glaus, T.	.240	154	551	85	132	248	29	0	29	79	0	3	6	71	1	143	5	1
Greene, T.	.243	97	321	36	78	140	20	0	14	42	0	2	3	12	0	63	1	4
Hemphill, B.	.143	12	21	3	3	3	0	0	0	2	1	1	0	4	0	4	0	0
Hill, K.	.000	26	3	0	0	0	0	0	0	0	0	0	0	0	0	0	0	0
Huson, J.	.262	97	225	21	59	68	7	1	0	18	1	3	0	16	0	27	10	1
Luke, M.	.300	18	30	4	9	18	0	0	3	6	0	0	0	2	0	10	0	0
Molina, B.	.257	31	101	8	26	34	5	0	1	10	0	0	2	6	0	6	0	1
O'Brien, C.	.097	27	62	3	6	9	0	0	1	4	1	1	2	1	0	12	0	0
Olivares, O.	.333	20	6	0	2	3	1	0	0	0	1	0	0	0	0	1	0	0
Palmeiro, O.	.278	109	317	46	88	105	12	1	1	23	6	3	6	39	1	30	5	5
Pritchett, C.	.156	20	45	3	7	11	1	0	1	2	1	1	0	2	0	9	1	1
Salmon, T.	.266	98	353	60	94	173	24	2	17	69	0	6	0	63	2	82	4	1
Sheets, A.	.197	87	244	22	48	67	10	0	3	29	6	5	0	14	0	59	1	2
Silvestri, D.	.091	3	11	0	1	2	1	0	0	1	0	0	0	0	0	1	0	0
Sparks, S.	.333	29	3	0	1	2	1	0	0	2	0	0	0	0	0	1	0	0
Unroe, T.	.241	27	54	5	13	18	2	0	1	6	0	0	1	4	0	16	0	0
Vaughn, M.	.281	139	524	63	147	266	20	0	33	108	0	3	11	54	7	127	0	0
Velarde, R.	.306	95	376	57	115	165	15	4	9	48	2	0	4	43	1	56	13	4
Walbeck, M.	.240	107	288	26	69	88	8	1	3	22	3	1	3	26	1	46	2	3
Williams, R.	.222	30	63	8	14	22	1	2	1	6	1	1	1	5	0	21	2	1
PITCHERS	.190	9	21	0	4	7	3	0	0	2	2	0	0	0	0	7	0	0
TOTALS	.256	162	5494	711	1404	2170	248	22	158	673	41	42	43	511	24	1022	71	45

1999 ANGELS DESIGNATED HITTERS

PLAYER	AVG	G	AB	R	Н	TB	2B	3B	HR	RBI	SH	SF	HP	BB	IBB	SO	SB	CS
Anderson, G.	.500	4	16	1	8	10	2	0	0	1	0	0	0	2	0	1	0	0
DaVanon, J.	.000	2	3	1	0	0	0	0	0	0	0	0	0	0	0	3	0	0
Decker, S.	.143	3	7	0	1	1	0	0	0	0	0	0	0	1	0	2	0	0
Durrington, T.	.000	1	0	0	0	0	0	0	0	0	0	0	0	0	0	0	0	0
Edmonds, J.	.250	9	36	6	9	13	4	0	0	3	0	0	0	2	0	8	3	0
Erstad, D.	.000	2	8	0	0	0	0	0	0	0	0	0	0	1	0	2	1	0
Glaus, T.	.000	1	4	1	0	0	0	0	0	0	0	0	0	1	0	0	0	0
Greene, T.	.236	44	161	18	38	69	10	0	7	25	0	1	1	6	0	33	0	0
Huson, J.	.273	7	11	2	3	4	1	0	0	4	0	0	0	0	0	4	0	0
Palmeiro, O.	.303	10	33	1	10	11	1	0	0	2	1	0	1	5	0	1	1	1
Pritchett, C.	.167	5	12	0	2	2	0	0	0	0	0	0	0	1	0	1	0	0
Salmon, T.	.042	7	24	3	1	4	0	0	1	5	0	0	0	7	0	6	0	0
Unroe, T.	.222	8	9	1	2	2	0	0	0	1	0	0	1	0	0	2	0	0
Vaughn, M.	.292	67	260	31	76	150	11	0	21	64	0	1	4	24	4	53	0	0
Walbeck, M.	.500	1	2	1	1	1	0	0	0	0	0	0	0	1	0	0	0	0
Williams, R.	.250	3	4	0	1	1	0	0	0	1	0	0	0	0	0	2	0	0
TOTALS	.258	153	590	66	152	268	29	0	29	106	1	2	7	51	4	118	5	1

1999 ANGELS PITCHING

PITCHER	W-L	ERA	G	GS	CG	SHO	SV	IP	н	R	ER	HR	HB	BB	IB	SO	WP	BK
Alvarez, J.	0-1	3.00	8	0	0	0	0	3	1	1	1	0	0	4	0	4	1	0
Belcher, T.	6-8	6.73	24	24	0	0	0	132.1	168	104	99	27	5	46	0	52	7	1
Cooper, B.	1-1	4.88	5	5	0	0	0	27.2	23	15	15	3	4	18	0	15	0	0
Finley, C.	12-11	4.43	33	33	1	0	0	213.1	197	117	105	23	8	94	2	200	15	0
Fyhrie, M.	0-4	5.05	16	7	0	0	0	51.2	61	32	29	8	0	21	1	26	0	0
Hasegawa, S.	4-6	4.91	64	1	0	0	2	77	80	45	42	14	2	34	2	44	4	0
Hill, K.	4-11	4.77	26	22	0	0	0	128.1	129	72	68	14	4	76	1	76	5	0
Holtz, M.	2-3	8.06	28	0	0	0	0	22.1	26	20	20	3	2	15	1	17	3	0
Levine, A.	1-1	3.39	50	1	0	0	0	85	76	40	32	13	3	29	2	37	3	0
Magnante, M.	5-2	3.38	53	0	0	0	0	69.1	68	30	26	2	3	29	4	44	3	1
McDowell, J.	0-4	8.05	4	4	0	0	0	19	31	17	17	4	2	5	0	12	0	0
Mintz, S.	0-0	3.60	3	0	0	0	0	5	8	2	2	1	0	2	0	2	0	0
Olivares, O.	8-9	4.05	20	20	3	0	0	131	135	62	59	11	6	49	0	49	4	0
Ortiz, R.	2-3	6.52	9	9	0	0	0	48.1	50	35	35	7	2	25	0	44	2	2
Percival, T.	4-6	3.79	60	0	0	0	31	57	38	24	24	9	3	22	0	58	3	0
Petkovsek, M.	10-4	3.47	64	0	0	0	1	83	85	37	32	6	2	21	2	43	3	1
Pote, L.	1-1	2.15	20	0	0	0	3	29.1	23	9	7	1	0	12	1	20	1	0
Schoeneweis, S	S. 1-1	5.49	31	0	0	0	0	39.1	47	27	24	4	0	14	1	22	1	0
Sparks, S.	5-11	5.42	28	26	0	0	0	147.2	165	101	89	21	9	82	0	73	8	0
Washburn, J.	4-5	5.25	16	10	0	0	0	61.2	61	36	36	6	1	26	0	39	2	0
TOTALS	70-92	4.79	162	162	4	7	37	1431.1	1472	826	762	177	56	624	17	877	65	5
OPP.	92-70	4.06	162	162	14	11	50	1441.1	1404	711	650	158	43	511	24	1022	41	5

WIN STREAK: 5, Sept. 12-15; Sept. 29-Oct. 3

LOSING STREAK: 11, July 16-26







2000 ANG	ELS E	BATTIN	G															
PLAYER	AVG	G	AB	R	н	TB	2B	3B	HR	RBI	SH	SF	HP	BB	IBB	SO	SB	CS
Anderson, G.	.286	159	647	92	185	336	40	3	35	117	1	9	0	24	5	87	7	6
Baughman, J.	.227	16	22	4	5	7	2	0	0	0	0	0	0	1	0	2	3	0
Bottenfield, K.	.667	21	3	1	2	2	0	0	0	0	0	0	0	0	0	1	0	0
Clemente, E.	.218	46	78	4	17	19	2	0	0	5	1	0	1	0	0	27	0	1
Cooper, B.	.000	15	4	0	0	0	0	0	0	0	0	0	0	0	0	3	0	0
DiSarcina, G.	.395	12	38	6	15	20	2	0	1	11	2	0	1	1	0	3	0	1
Durrington, T.	.000	4	3	0	0	0	0	0	0	0	0	0	0	0	0	0	0	0
Erstad, D.	.355	157	676★	121	240★	366	39	6	25	100	2	4	1	64	9	82	28	8
Etherton, S.	.000	11	2	1	0	0	0	0	0	0	0	0	0	1	0	0	0	0
Gant, R.	.232	34	82	15	19	42	3	1	6	16	0	1	0	20	0	18	1	2
Gil, B.	.239	110	301	28	72	106	14	1	6	23	5	2	5	30	0	59	10	6
Glaus, T.	.284	159	563	120	160	340	37	1	47★	102	0	1	2	112	6	163	14	11
Hasegawa, S.	.000	66	1	0	0	0	0	0	0	0	0	0	0	0	0	0	0	0
Hill, K.	.333	16	3	0	1	1	0	0	0	0	1	0	0	0	0	0	0	0
Johnson, K.	.500	6	4	2	2	2	0	0	0	0	1	0	0	2	0	0	0	0
Kennedy, A.	.266	156	598	82	159	241	33	11	9	72	8	4	3	28	5	73	22	8
Luuloa, K.	.333	6	18	3	6	6	0	0	0	0	0	0	0	1	0	1	0	0
Molina, B.	.281	130	473	59	133	199	20	2	14	71	4	7	6	23	0	33	1	0
Palmeiro, O.	.300	108	243	38	73	97	20	2	0	25	10	3	2	38	0	20	4	1
Salmon, T.	.290	158	568	108	165	307	36	2	34	97	0	2	6	104	5	139	0	2
Schoeneweis,		27	3	0	1	1	0	0	0	1	0	0	0	0	0	0	0	0
Spiezio, S.	.242	123	297	47	72	138	11	2	17	49	1	4	3	40	2	56	1	2
Stocker, K.	.197	70	229	21	45	64	13	3	0	16	8	1	2	32	0	54	0	3
Vaughn, M.	.272	161	614	93	167	306	31	0	36	117	0	5	14	79	11	181★		0
Walbeck, M.	.199	47	146	17	29	52	5	0	6	12	1	0	1	7	0	22	0	1
Washburn, J.	.333	14	3	0	1	1	0	0	0	2	2	0	0	1	0	0	0	0
Wooten, S.	.556	7	9	2	5	6	1	0	0	1	0	0	0	0	0	0	0	0
PITCHERS	.263	12	19	2	5	5	0	0	0	3	3	0	0	2	0	4	0	0
TOTALS	.280	162	5628	864	1574	2659	309	34	236	837	47	43	47	608	43	1024	93	52
OPP.	.273	162	5609	869	1534	2540	276	23	228	831	40	53	36	662	44	846	101	56

2000 ANGELS DESIGNATED HITTERS

PLAYER	AVG	G	AB	R	Н	TB	2B	3B	HR	RBI	SH	SF	HP	BB	IBB	SO	SB	CS
Anderson, G.	.300	10	40	4	12	20	2	0	2	10	0	0	0	1	0	5	0	0
Baughman, J.	.000	4	2	1	0	0	0	0	0	0	0	0	0	0	0	0	1	0
Erstad, D.	.407	20	91	19	37	56	4	0	5	18	0	0	0	6	1	8	5	2
Palmeiro, O.	.180	19	50	4	9	9	0	0	0	4	1	0	1	5	0	3	0	0
Salmon, T.	.287	33	115	23	33	55	7	0	5	15	0	0	2	28	0	18	0	0
Spiezio, S.	.224	50	161	19	36	61	7	0	6	16	0	1	3	27	2	27	1	1
Vaughn, M.	.260	14	50	9	13	23	4	0	2	9	0	0	1	7	0	17	0	0
Walbeck, M.	.000	1	2	0	0	0	0	0	0	0	0	0	0	0	0	1	0	0
TOTALC	275	152	E70	0.2	150	264	27	0	26	01	- 1	- 1	7	96	2	06		-

2000 ANGELS PITCHING

																					OPP
PITCHER	W	L	ERA	G	GS	CG	SHO	GF	SV	IP	н	R	ER	HR	НВ	BB	IBB	SO	WP	BK	AVG
Alvarez, J.	0	0	13.50	11	0	0	0	3	0	6.0	14	9	9	3	0	7	1	2	1	0	.467
Belcher, T.	4	5	6.86	9	9	1	0	0	0	40.2	45	31	31	8	2	22	1	22	1	1	.281
Bottenfield, K.	7	8	5.71	21	21	0	0	0	0	127.2	144	82	81	25	3	56	4	75	1	0	.285
Cooper, B.	4	8	5.90	15	15	1	1	0	0	87.0	105	66	57	18	2	35	1	36	1	0	.300
Dickson, J.	2	2	6.11	6	6	0	0	0	0	28.0	39	20	19	5	1	7	0	18	0	0	.336
Etherton, S.	5	1	5.52	11	11	0	0	0	0	60.1	68	38	37	16	1	22	0	32	2	0	.278
Fyhrie, M.	0	0	2.39	32	0	0	0	7	0	52.2	54	14	14	4	0	15	4	43	0	0	.269
Hasegawa, S.	10	6	3.57	66	0	0	0	26	9	95.2	100	43	38	11	2	38	6	59	2	1	.270
Hill, K.	5	7	6.52	16	16	0	0	0	0	78.2	102	59	57	16	2	53	1	50	6	0	.323
Hinchliffe, B.	0	0	5.40	2	0	0	0	0	0	1.2	1	1	1	0	0	1	0	0	0	0	.167
Holtz, M.	3	3	5.05	61	0	0	0	6	0	41.0	37	26	23	4	2	18	2	40	1	0	.248
Karl, S.	2	2	6.65	6	4	0	0	0	0	21.2	31	21	16	2	0	12	0	9	2	0	.337
Levine, A.	3	4	3.87	51	5	0	0	12	2	95.1	98	44	41	10	2	49	5	42	1	0	.266
Mercker, K.	1	3	6.52	21	7	0	0	2	0	48.1	57	35	35	12	2	29	3	30	2	0	.300
Ortiz, R.	8	6	5.09	18	18	2	0	0	0	111.1	96	69	63	18	2	55	0	73	7	4	.236
Percival, T.	5	5	4.50	54	0	0	0	45	32	50.0	42	27	25	7	2	30	4	49	1	0	.228
Petkovsek, M.	4	2	4.22	64	1	0	0	21	2	81.0	86	39	38	8	3	23	6	31	3	0	.277
Pote, L.	1	1	3.40	32	1	0	0	12	1	50.1	52	23	19	4	0	17	1	44	3	0	.267
Schoeneweis, S.	. 7	10	5.45	27	27	1	1	0	0	170.0	183	112	103	21	6	67	2	78	4	3	.276
Turnbow, D.	0	0	4.74	24	1	0	0	16	0	38.0	36	21	20	7	2	36	0	25	3	1	.254
Ward, B.	0	0	5.63	7	0	0	0	2	0	8.0	8	6	5	1	0	2	0	3	2	0	.235
Washburn, J.	7	2	3.74	14	14	0	0	0	0	84.1	64	38	35	16	1	37	0	49	1	0	.215
Weaver, E.	0	2	6.87	17	0	0	0	4	0	18.1	20	16	14	5	0	16	1	8	1	0	.267
Weber, B.	1	0	1.84	10	0	0	0	1	0	14.2	12	6	3	0	0	2	1	8	1	0	.214
Wise, M.	3	3	5.54	8	6	0	0	0	0	37.1	40	23	23	7	1	13	1	20	1	0	.272
TOTALS	82	80	5.00	162	162	5	3	157	46	1448.0	1534	869	805	228	36	662	44	846	47	10	.273
OPP.	80	82	5.11	162	162	10	5	152	33	1445.1	1574	864	820	236	47	608	43	1024	45	2	.280

WIN STREAK: 4, July 6-9; Sept. 12-16

LOSING STREAK: 6, Aug. 30-Sept. 5

YEAR BY YEAR STATISTICAL REVIEW



2001 ANGELS BATTING

PLAYER	AVG	G	AB	R	н	ТВ	2B	3B	HR	RBI	SH	SF	HP	ВВ	IBB	so	SB	CS
Anderson, G.	.289	161	672	83	194	321	39	2	28	123	0	5	0	27	4	100	13	6
Barnes, L.	.100	14	40	2	4	7	0	0	1	2	0	0	0	1	0	9	0	0
Burke, J.	.200	5	5	1	1	1	0	0	0	0	0	0	0	0	0	2	0	0
DaVanon, J.	.193	34	88	7	17	36	2	1	5	9	0	1	0	11	0	29	1	3
Eckstein, D.	.285	148	582	82	166	208	26	2	4	41	16★	2	21★	43	0	60	29	4
Erstad, D.	.258	157	631	89	163	227	35	1	9	63	1	7	10	62	7	113	24	10
Fabregas, J.	.223	47	148	9	33	47	4	2	2	16	4	2	0	3	0	15	0	0
Fernandez, J.	.080	11	25	1	2	3	1	0	0	0	0	0	0	2	0	10	0	1
Gil, B.	.296	92	260	33	77	124	15	4	8	39	2	2	0	14	0	57	3	4
Glaus, T.	.250	161	588	100	147	312	38	2	41	108	0	7	6	107	7	158	10	3
Hill, G.	.136	16	66	4	9	12	0	0	1	2	0	0	0	0	0	20	0	0
Holtz, M.	.000	1	0	0	0	0	0	0	0	0	0	0	0	0	0	0	0	0
Joyner, W.	.243	51	148	14	36	52	5	1	3	14	0	0	0	13	0	18	1	1
Kennedy, A.	.270	136	478	48	129	178	25	3	6	40	7	9	11	27	3	71	12	7
Molina, B.	.262	96	325	31	85	114	11	0	6	40	2	4	8	16	3	51	0	1
Molina, J.	.270	13	37	8	10	19	3	0	2	4	2	0	0	3	0	8	0	0
Nieves, J.	.245	23	53	5	13	24	3	1	2	3	2	0	2	2	0	20	0	1
Ortiz, R.	.000	2	7	0	0	0	0	0	0	0	0	0	0	0	0	2	0	0
Palmeiro, O.	.243	95	230	29	56	74	10	1	2	23	7	5	3	25	2	24	6	6
Rapp, P.	.000	2	5	0	0	0	0	0	0	0	0	0	0	0	0	2	0	0
Salmon, T.	.227	137	475	63	108	182	21	1	17	49	0	2	8	96	4	121	9	3
Schoeneweis,	S000	1	0	0	0	0	0	0	0	0	0	0	0	2	0	0	0	0
Spiezio, S.	.271	137	457	57	124	200	29	4	13	54	3	4	5	34	4	65	5	2
Valdez, I.	.200	2	5	0	1	1	0	0	0	0	0	0	0	0	0	2	1	0
Washburn, J.	.600	2	5	1	3	3	0	0	0	0	0	0	0	1	0	2	0	0
Weber, B.	.000	1	0	0	0	0	0	0	0	0	0	0	0	0	0	0	0	0
Wooten, S.	.312	73	221	24	69	103	8	1	8	32	0	3	3	5	0	42	2	0
PITCHERS	.182	11	22	1	4	4	0	0	0	0	0	0	0	3	0	8	1	0
TOTALS	.261	162	5551	691	1447	2248	275	26	158	662	46	53	77	494	34	1001	116	52

2001 ANGELS DESIGNATED HITTERS

PLAYER	AVG	G	AB	R	H	TB	2B	3B	HR	RBI	SH	SF	HP	BB	IBB	SO	SB	CS
Anderson, G.	.308	12	52	3	16	25	3	0	2	10	0	0	0	0	0	13	0	0
Burke, J.	1.000	1	1	1	1	1	0	0	0	0	0	0	0	0	0	0	0	0
Eckstein, D.	.232	14	56	2	13	14	1	0	0	5	2	0	3	6	0	8	4	0
Erstad, D.	.000	4	15	0	0	0	0	0	0	0	0	0	0	3	0	6	1	1
DaVanon, J.	.182	6	11	1	2	5	0	0	1	2	0	0	0	1	0	5	0	1
Fernandez, J.	.095	7	21	1	2	3	1	0	0	0	0	0	0	2	0	7	0	1
Gil, B.	.172	14	29	0	5	5	0	0	0	2	0	1	0	3	0	9	0	1
Glaus, T.	.143	2	7	1	1	1	0	0	0	1	0	0	0	2	0	1	1	0
Hill, G.	.136	16	66	4	9	12	0	0	1	2	0	0	0	0	0	20	0	0
Joyner, W.	.346	9	26	3	9	13	1	9	1	3	0	0	0	5	0	5	0	1
Kennedy, A.	.267	5	15	0	4	5	1	0	0	1	1	0	0	1	0	5	0	0
Molina, B.	.333	1	3	0	1	1	0	0	0	0	0	0	0	0	0	1	0	0
Nieves, J.	.500	4	2	0	1	1	0	0	0	0	0	0	0	0	0	0	0	0
Palmeiro, O.	.208	30	77	8	16	18	2	0	0	11	2	3	0	12	1	8	1	2
Salmon, T.	.222	12	45	6	10	21	2	0	3	7	0	0	0	7	3	13	0	0
Spiezio, S.	.164	20	55	5	9	11	2	0	0	5	0	1	1	5	1	8	0	0
Wooten, S.	.242	27	91	5	22	27	5	0	0	7	0	1	2	1	0	23	1	0
TOTALS	.212	153	572	40	121	163	18	0	8	56	5	6	6	48	5	132	8	7

2001 ANGELS PITCHING

PITCHER	W	L	ERA	G	GS	CG	SHO	GF	SV	IP	Н	R	ER	HR	НВ	BB	IB	SO	WP	BK	AVG
Borland, T.	0	1	10.80	2	0	0	0	1	0	3.1	8	5	4	1	0	1	0	0	0	0	.471
Cooper, B.	0	1	2.63	7	1	0	0	5	0	13.2	10	5	4	2	0	4	0	7	0	0	.200
Green, S.	0	0	3.00	1	1	0	0	0	0	6.0	4	2	2	0	0	6	0	4	2	0	.190
Hasegawa, S.	5	6	4.04	46	0	0	0	10	0	55.2	52	28	25	5	2	20	5	41	2	0	.248
Holtz, M.	1	2	4.86	63	0	0	0	11	0	37.0	40	24	20	5	2	15	4	38	5	0	.274
Levine, A.	8	10	2.38	64	1	0	0	21	2	75.2	71	25	20	7	2	28	4	40	6	0	.257
Lukasiewicz, M.	0	2	6.04	24	0	0	0	11	0	22.1	21	17	15	6	2	9	2	25	2	0	.247
Miadich, B.	0	0	4.50	11	0	0	0	4	0	10.0	6	5	5	2	0	8	0	11	1	0	.182
Ortiz, R.	13	11	4.36	32	32	2	0	0	0	208.2	223	114	101	25	12	76	6	135	7	0	.274
Percival, T.	4	2	2.65	57	0	0	0	50	39	57.2	39	19	17	3	2	18	1	71	2	0	.187
Pote, L.	2	0	4.15	44	1	0	0	15	2	86.2	88	41	40	11	3	32	5	66	3	0	.258
Rapp, P.	5	12	4.76	31	28	1	0	1	0	170.0	169	96	90	20	2	71	2	82	4	0	.261
Schoeneweis, S.	10	11	5.08	32	32	1	0	0	0	205.1	227	122	116	21	14	77	2	104	4	1	.281
Shields, S.	0	0	0.00	8	0	0	0	6	0	11.0	8	1	0	0	1	7	0	7	2	0	.200
Valdez, I.	9	13	4.45	27	27	1	0	0	0	163.2	177	82	81	20	8	50	3	100	3	0	.277
Washburn, J.	11	10	3.77	30	30	1	0	0	0	193.1	196	89	81	25	7	54	4	126	3	0	.263
Weber, B.	6	2	3.42	56	0	0	0	19	0	68.1	66	28	26	4	5	31	8	40	0	1	.251
Wise, M.	1	4	4.38	11	9	0	0	2	0	49.1	47	27	24	11	2	18	1	50	0	0	.250
TOTALS	75	87	4.20	162	162	6	1	156	43	1437.2	1452	730	671	168	64	525	47	947	46	2	.263
OPP.	87	75	3.96	162	162	9	12	153	46	1444	1447	691	636	158	77	494	34	1001	58	4	.261





2002 ANG	ELS B	ATTIN	G															
PLAYER	AVG	G	AB	R	н	ТВ	2B	3B	HR	RBI	SH	SF	HP	ВВ	IBB	SO	SB	CS
Amezaga, A.	.538	12	13	3	7	9	2	0	0	2	0	0	0	0	0	1	1	0
Anderson, G.	.306	158	638	93	195	344	56★	3	29	123	0	10	0	30	11	80	6	4
Appier, K.	.000	32	2	0	0	0	0	0	0	0	2	0	0	0	0	2	0	0
Bellinger, C.	.000	2	1	0	0	0	0	0	0	0	0	0	0	0	0	1	0	0
DaVanon, J.	.167	16	30	3	5	11	3	0	1	4	1	0	0	2	0	6	1	0
Eckstein, D.	.293	152	608	107	178	236	22	6	8	63	14★	8	27★	45	0	44	21	13
Erstad, D.	.283	150	625	99	177	243	28	4	10	73	5	4	2	27	4	67	23	3
Fabregas, J.	.193	35	88	8	17	18	1	0	0	8	2	0	0	6	1	6	0	0
Fasano, S.	.000	2	1	0	0	0	0	0	0	0	0	0	0	0	0	1	0	0
Figgins, C.	.167	15	12	6	2	3	1	0	0	1	0	0	0	0	0	5	2	1
Fullmer, B.	.289	130	429	75	124	228	35	6	19	59	0	3	15	32	6	44	10	3
Gil, B.	.285	61	130	11	37	56	8	1	3	20	2	2	0	5	0	33	2	1
Glaus, T.	.250	156	569	99	142	258	24	1	30	111	0	8	6	88	4	144	10	3
Kennedy, A.	.312	144	474	65	148	213	32	6	7	52	5	4	7	19	1	80	17	4
Molina, B.	.245	122	428	34	105	138	18	0	5	47	6	6	4	15	3	34	0	0
Molina, J.	.271	29	70	5	19	22	3	0	0	5	4	2	0	5	0	15	0	2
Nieves, J.	.289	45	97	17	28	30	2	0	0	6	1	0	0	2	0	14	1	1
Ochoa, A.	.277	37	65	8	18	31	7	0	2	10	0	0	0	10	0	5	2	2
Ortiz, R.	.000	32	7	0	0	0	0	0	0	0	0	0	0	0	0	3	0	0
Palmeiro, O.	.300	110	263	35	79	93	12	1	0	31	4	3	0	30	1	22	7	2
Ramirez, J.	.281	29	32	6	9	14	0	1	1	7	0	0	1	2	0	14	0	2
Salmon, T.	.286	138	483	84	138	243	37	1	22	88	0	7	7	71	3	102	6	3
Schoeneweis,	S000	54	2	0	0	0	0	0	0	0	0	0	0	0	0	2	0	0
Sele, A.	.500	26	2	0	1	1	0	0	0	0	0	0	0	0	0	1	0	0
Spiezio, S.	.285	153	491	80	140	214	34	2	12	82	3	6	4	67	7	52	6	7
Washburn, J.	.200	32	5	0	1	1	0	0	0	0	0	0	0	0	0	3	0	0
Wooten, S.	.292	49	113	13	33	50	8	0	3	19	0	1	1	6	1	24	2	0
PITCHERS	.111	10	18	0	2	2	0	0	0	0	2	0	0	0	0	11	0	0
TOTALS	.282	162	5678	851	1603	2456	333	32	152	811	49	64	74	462	42	805	117	51
OPP.	.247	162	5453	644	1345	2138	248	19	169	609	27	59	49	509	24	999	78	51

ZUUZ ANG	iELS D	ESIGN/	AIEDH	III I ER	(2													
PLAYER	AVG	G	AB	R	Н	TB	2B	3B	HR	RBI	SH	SF	HP	BB	IBB	SO	SB	CS
Anderson, G.	.317	10	41	2	13	19	3	0	1	6	0	0	0	2	0	1	0	0
DaVanon, J.	.250	4	4	1	1	2	1	0	0	0	1	0	0	0	0	0	1	0
Eckstein, D.	.308	3	13	3	4	5	1	0	0	2	0	0	0	1	0	1	1	0
Erstad, D.	.188	4	16	0	3	4	1	0	0	1	1	0	0	1	0	2	1	0
Fullmer, B.	.277	93	328	54	91	166	27	6	12	48	0	3	11	22	2	34	7	2
Gil, B.	.438	10	16	3	7	16	1	1	2	6	0	0	0	1	0	4	0	0
Kennedy, A.	.200	1	5	1	1	1	0	0	0	0	0	0	0	0	0	0	0	0
Palmeiro, O.	.625	6	8	1	5	5	0	0	0	2	0	0	0	1	0	1	0	0
Salmon, T.	.256	25	82	18	21	43	7	0	5	11	0	0	2	14	0	20	1	1
Wooten, S.	.236	26	72	8	17	28	2	0	3	9	0	1	1	4	1	15	1	0

20	α	A M	OFI	CD	ITAI	IING

OCCO AMORI O DECIGNIATED HITTEDO

																					UPP
PITCHER	W	L	ERA	G	GS	CG	GF	SV	SHO	IP	Н	R	ER	HR	НВ	BB	IB	SO	WP	BK	AVG
Appier, K.	14	12	3.92	32	32	0	0	0	0	188.1	191	89	82	23	7	64	2	132	7	0	.267
Callaway, M.	2	1	4.19	6	6	0	0	0	0	34.1	31	20	16	4	3	11	0	23	2	0	.235
Cook, D.	1	1	3.38	37	0	0	5	0	0	24.0	21	9	9	2	1	10	0	13	0	0	.241
Donnelly, B.	1	1	2.17	46	0	0	11	1	0	49.2	32	13	12	2	2	19	3	54	1	0	.184
Lackey, J.	9	4	3.66	18	18	1	0	0	0	108.1	113	52	44	10	4	33	0	69	7	2	.267
Levine, A.	4	4	4.24	52	0	0	21	5	0	63.2	61	35	30	8	2	34	3	40	2	0	.253
Lukasiewicz, M.	2	0	3.86	17	0	0	4	0	0	14.0	17	6	6	0	0	9	0	15	0	0	.298
Ortiz, R.	15	9	3.77	32	32	4	0	0	1	217.1	188	97	91	40	5	68	0	162	7	3	.230
Percival, T.	4	1	1.92	58	0	0	50	40	0	56.1	38	12	12	5	0	25	1	68	5	0	.188
Pote, L.	0	2	3.22	31	0	0	13	0	0	50.1	33	20	18	7	3	26	2	32	3	0	.194
Rodriguez, F.	0	0	0.00	5	0	0	4	0	0	5.2	3	0	0	0	1	2	1	13	0	0	.167
Schoeneweis, S.	. 9	8	4.88	54	15	0	4	1	0	118.0	119	68	64	17	5	49	4	65	1	1	.264
Sele, A.	8	9	4.89	26	26	1	0	0	1	160.0	190	92	87	21	7	49	2	82	5	0	.299
Shields, S.	5	3	2.20	29	1	0	13	0	0	49.0	31	13	12	4	1	21	1	30	3	0	.188
Wall, D.	0	0	6.43	17	0	0	8	0	0	21.0	17	15	15	3	1	7	1	13	2	0	.221
Washburn, J.	18	6	3.15	32	32	1	0	0	0	206.0	183	75	72	19	3	59	1	139	5	1	.235
Weber, B.	7	2	2.54	63	0	0	16	7	0	78.0	70	25	22	4	3	22	3	43	2	0	.249
Wise, M.	0	0	3.24	7	0	0	6	0	0	8.1	7	3	3	0	1	1	0	6	0	0	.233
TOTALS	99	63	3.69	162	162	7	155	54	14	1452.1	1345	644	595	169	49	509	24	999	52	7	.247
OPP.	63	99	4.77	162	162	8	154	36	8	1437	1603	851	762	152	74	462	42	805	55	11	.282

WIN STREAK: 10, Aug. 29-Sept. 8

LOSING STREAK: 6, Apr. 8-13

CLUB HISTORY

YEAR BY YEAR STATISTICAL REVIEW



		IGEL		

PLAYER	AVG	G	AB	R	н	TB	2B	3B	HR	RBI	SH	SF	HP	BB	IBB	SO	SB	CS
Amezaga, A.	.210	37	105	15	22	35	3	2	2	7	5	0	1	9	0	23	2	2
Anderson, G.	.315	159	638	80	201	345	49	4	29	116	0	4	0	31	10	83	6	3
DaVanon, J.	.282	123	330	56	93	147	16	1	12	43	4	5	1	42	0	59	17	5
Delgado, W.	.320	19	50	4	16	16	0	0	0	4	0	0	0	8	0	8	0	0
Durrington, T.	.143	12	14	5	2	2	0	0	0	1	0	0	0	3	0	0	1	1
Eckstein, D.	.252	120	452	59	114	147	22	1	3	31	10	4	15	36	0	45	16	5
Erstad, D.	.252	67	258	35	65	86	7	1	4	17	2	2	4	18	1	40	9	1
Figgins, C.	.296	71	240	34	71	88	9	4	0	27	6	4	0	20	0	38	13	7
Fullmer, B.	.306	63	206	32	63	103	9	2	9	35	0	1	2	26	4	31	5	4
Gil, B.	.192	62	125	12	24	34	5	1	1	9	4	2	0	4	1	33	5	1
Glaus, T.	.248	91	319	53	79	148	17	2	16	50	0	1	1	46	4	73	7	2
Gregorio, T.	.158	12	19	1	3	3	0	0	0	2	0	0	1	1	0	8	0	0
Johnson, G.	.375	5	8	1	3	4	1	0	0	0	0	0	0	1	0	1	0	1
Kennedy, A.	.269	143	449	71	121	179	17	1	13	49	2	5	9	45	4	73	22	9
Molina, B.	.281	119	409	37	115	181	24	0	14	71	2	4	2	13	2	31	1	1
Molina, J.	.184	53	114	12	21	25	4	0	0	6	4	1	3	1	0	26	0	0
Owens, E.	.270	111	241	29	65	74	6	0	1	20	4	1	1	10	0	24	11	8
Quinlan, R.	.287	38	94	13	27	35	4	2	0	4	1	0	0	6	0	16	1	2
Ramirez, J.	.000	6	2	1	0	0	0	0	0	0	1	0	0	0	0	0	0	0
Riggs, A.	.246	24	61	11	15	30	4	1	3	5	2	0	0	9	0	9	3	1
Salmon, T.	.275	148	528	78	145	245	35	4	19	72	0	6	10	77	3	93	3	1
Spiezio, S.	.265	158	521	69	138	236	36	7	16	83	2	7	5	46	8	66	6	3
Wooten, S.	.243	98	272	25	66	95	8	0	7	32	0	3	1	24	5	45	0	4
PITCHERS	.095	162	21	1	2	2	0	0	0	0	1	0	0	0	0	9	0	0
TOTALS	.268	162	5487	736	1473	2265	276	33	150	687	50	50	56	476	42	838	129	61

2003 ANGELS DESIGNATED HITTERS

PLAYER	AVG	G	AB	R	н	TB	2B	3B	HR	RBI	SH	SF	HP	BB	IBB	so	SB	CS
Amezaga, A.	.000	1	0	0	0	0	0	0	0	0	0	0	0	0	0	0	0	0
Anderson, G.	.361	15	61	7	22	37	3	0	4	17	0	0	0	4	1	7	2	0
DaVanon, J.	.000	1	0	0	0	0	0	0	0	0	0	0	0	1	0	0	0	0
Durrington, T.	.000	2	0	0	0	0	0	0	0	0	0	0	0	0	0	0	0	1
Eckstein, D.	.182	3	11	0	2	2	0	0	0	0	0	0	0	1	0	1	2	0
Figgins, D.	.000	3	4	0	0	0	0	0	0	0	0	0	0	0	0	1	0	1
Fullmer, B.	.277	41	141	19	39	63	6	0	6	26	0	1	1	16	1	24	2	3
Gil, B.	.000	2	1	1	0	0	0	0	0	0	0	0	0	0	0	0	0	0
Glaus, T.	.286	4	14	3	4	8	1	0	1	4	0	0	0	2	0	3	0	0
Kennedy, A.	.000	1	0	0	0	0	0	0	0	0	0	0	0	1	0	0	0	0
Owens, E.	.500	3	2	1	1	1	0	0	0	0	0	0	0	0	0	1	0	0
Quinlan, R.	.333	3	12	1	4	5	1	0	0	1	0	0	0	0	0	3	0	0
Ramirez, J.	.000	1	0	1	0	0	0	0	0	0	1	0	0	0	0	0	0	0
Riggs, A.	.000	3	4	0	0	0	0	0	0	0	0	0	0	2	0	0	0	0
Salmon, T.	.250	68	248	26	62	102	17	1	7	30	0	3	3	37	2	48	0	0
Wesson, B.	.000	1	0	1	0	0	0	0	0	0	0	0	0	0	0	0	0	0
Wooten, S.	.171	28	76	5	13	21	2	0	2	8	0	0	0	2	1	11	0	1
PITCHERS	.095	9	21	1	2	2	0	0	0	0	1	0	0	0	0	9	0	0

2003 ANGELS PITCHING

																					OPP
PITCHER	W	L	ERA	G	GS	CG	GF	SHO	SV	IP	Н	R	ER	HR	НВ	BB	IB	SO	WP	BK	AVG
Appier, K.	7	7	5.63	19	19	0	0	0	0	92.2	105	60	58	17	8	36	4	50	4	1	.279
Bootcheck, C.	0	1	9.58	4	1	0	2	0	0	10.1	16	13	11	5	0	6	0	7	0	0	.340
Callaway, M.	1	4	6.81	17	4	0	8	0	0	38.1	57	32	29	7	1	16	1	22	0	0	.345
Donnelly, B.	2	2	1.58	63	0	0	15	0	3	74.0	55	14	13	2	4	24	1	79	1	0	.200
Glover, G.	1	0	5.00	18	0	0	7	0	0	27.0	34	15	15	3	1	8	1	14	1	0	.315
Gregg, K.	2	0	3.28	5	3	0	0	0	0	24.2	18	9	9	3	1	8	0	14	0	0	.205
Jones, G.	0	0	4.88	18	0	0	7	0	0	27.2	29	15	15	3	2	14	0	28	5	0	.261
Lackey, J.	10	16	4.63	33	33	2	0	2	0	204.0	223	117	105	31	10	66	4	151	11	1	.278
Miadich, B.	0	0	18.00	1	0	0	0	0	0	2.0	5	4	4	0	1	1	0	3	1	0	.500
Ortiz, R.	16	13	5.20	32	32	1	0	0	0	180.0	209	121	104	28	12	63	0	94	4	0	.287
Percival, T.	0	5	3.47	52	0	0	49	0	33	49.1	33	22	19	7	3	23	1	48	1	0	.184
Rodriguez, F.	8	3	3.03	59	0	0	23	0	2	86.0	50	30	29	12	2	35	5	95	7	0	.172
Rodriguez, R.	0	0	2.45	3	0	0	2	0	0	3.2	4	1	1	0	0	1	0	3	0	0	.308
Schoeneweis, S	. 1	1	3.96	39	0	0	12	0	0	38.2	37	19	17	2	3	10	3	29	1	0	.250
Sele, A.	7	11	5.77	25	25	0	0	0	0	121.2	135	82	78	17	12	58	1	53	5	0	.284
Shields, S.	5	6	2.85	44	13	0	5	0	1	148.1	138	56	47	12	5	38	6	111	4	0	.247
Turnbow, D.	2	0	0.59	11	0	0	7	0	0	15.1	7	1	1	0	0	3	0	15	0	0	.140
Washburn, J.	10	15	4.43	32	32	2	0	0	0	207.1	205	106	102	34	11	54	4	118	4	1	.256
Weber, B.	5	1	2.69	62	0	0	20	0	0	80.1	84	26	24	7	0	22	7	46	4	0	.275
TOTALS	77	85	4.28	162	162	5	157	9	39	1431.1	1444	743	680	190	76	486	38	980	53	3	.261
OPP.	85	77	4.28	162	162	12	150	12	46	1432.1	1473	736	681	150	56	476	42	838	47	7	.268

WIN STREAK: 5; three times; last, Aug. 13-17

LOSING STREAK: 5; three times; last, Sept. 9-13



2004 ANG	ELS B	ATTIN	G															
PLAYER	AVG	G	AB	R	н	TB	2B	3B	HR	RBI	SH	SF	HP	BB	IBB	SO	SB	CS
Amezaga, A.	.161	73	93	12	15	23	2	0	2	11	6	0	3	3	0	24	3	2
Anderson, G.	.301	112	442	57	133	197	20	1	14	75	0	3	1	29	6	75	2	1
Colon, B.	.000	34	3	0	0	0	0	0	0	0	0	0	0	0	0	1	0	0
DaVanon, J.	.277	108	285	41	79	119	11	4	7	34	1	5	0	46	2	54	18	3
Eckstein, D.	.276	142	566	92	156	188	24	1	2	35	14	2	13	42	1	49	16	5
Erstad, D.	.295	125	495	79	146	198	29	1	7	69	3	4	4	37	1	74	16	1
Escobar, K.	.000	33	2	0	0	0	0	0	0	0	0	0	0	0	0	0	0	0
Figgins, C.	.296	148	577	83	171	242	22	17	5	60	10	2	0	49	0	94	34	13
Galarraga, A.	.300	7	10	1	3	6	0	0	1	2	0	0	1	0	0	3	0	0
Glaus, T.	.251	58	207	47	52	119	11	1	18	42	0	1	3	31	3	52	2	3
Guerrero, V.	.337	156	612	124★	206	366★	39	2	39	126	0	8	8	52	14	74	15	3
Guillen, J.	.294	148	565	88	166	281	28	3	27	104	0	3	15	37	5	92	5	4
Halter, S.	.202	46	114	10	23	40	5	0	4	13	0	0	0	7	0	30	1	1
Hensley, M.	.000	16	1	0	0	0	0	0	0	0	0	0	0	0	0	1	0	0
Kennedy, A.	.278	144	468	70	130	190	20	5	10	48	9	2	13	41	7	92	15	5
Kotchman, C.	.224	38	116	7	26	32	6	0	0	15	0	1	4	7	3	11	3	0
Lackey, J.	.000	33	2	0	0	0	0	0	0	0	0	0	0	0	0	1	0	0
McPherson, D.	.225	16	40	5	9	19	1	0	3	6	0	0	0	3	0	17	1	0
Molina, B.	.276	97	337	36	93	136	13	0	10	54	2	4	2	18	1	35	0	1
Molina, J.	.261	73	203	26	53	76	10	2	3	25	5	0	0	10	0	52	4	1
Ortiz, R.	.000	34	3	0	0	0	0	0	0	0	0	0	0	0	0	0	0	0
Paul, J.	.243	46	70	11	17	26	3	0	2	10	3	1	0	7	0	17	2	1
Pride, C.	.250	35	40	5	10	13	3	0	0	3	1	0	1	0	0	11	1	0
Quinlan, R.	.344	56	160	23	55	84	14	0	5	23	0	1	2	14	0	26	3	1
Riggs, A.	.194	16	36	2	7	10	3	0	0	3	0	0	0	1	0	10	1	0
Salmon, T.	.253	60	186	15	47	60	7	0	2	23	0	4	2	14	0	41	1	0
Sele, A.	.000	28	1	0	0	0	0	0	0	0	0	0	0	0	0	1	0	0
Shields, S.	.000	60	1	0	0	0	0	0	0	0	0	0	0	0	0	1	0	0
Washburn, J.	.400	25	5	0	2	2	0	0	0	1	2	0	0	0	0	0	0	0
2004	.105	15	19	0	2	2	0	0	0	1	2	0	0	0	0	5	0	0
TOTALS	.282	162	5675	836	1603	2435	272	37	162	783	56	41	73	450	43	942	143	46
OPP.	.263	162	5617	734	1476	2330	298	23	170	706	35	47	44	502	27	1164	87	44

2004 ANGELS DESIGNATED HITTERS

PLAYER	AVG	G	AB	R	Н	TB	2B	3B	HR	RBI	SH	SF	HP	BB	IBB	SO	SB	CS
Anderson, G.	.275	18	69	5	19	27	5	0	1	7	0	0	0	5	3	14	0	0
DaVanon, J.	.273	19	66	9	18	32	4	2	2	11	0	0	0	8	1	11	2	1
Eckstein, D.	.200	1	5	0	1	1	0	0	0	0	0	0	0	0	0	0	0	0
Figgins, D.	.000	1	0	1	0	0	0	0	0	0	0	0	0	0	0	0	2	0
Galarraga, A.	.167	4	6	1	1	4	0	0	1	1	0	0	1	0	0	1	0	0
Glaus, T.	.241	39	133	31	32	70	5	0	11	22	0	1	2	24	3	34	1	2
Guerrero, V.	.265	13	49	9	13	22	3	0	2	6	0	0	1	4	1	3	1	0
Guillen, J.	.270	10	37	7	10	17	1	0	2	7	0	0	2	5	1	5	0	0
Halter, S.	.182	3	11	0	2	3	1	0	0	0	0	0	0	0	0	2	0	0
Kotchman, C.	1.000	2	1	0	1	1	0	0	0	1	0	0	0	1	0	0	1	0
Molina, B.	.167	5	12	1	2	6	1	0	1	1	0	0	0	1	0	7	0	0
Mondesi, R.	.000	1	2	0	0	0	0	0	0	0	0	0	0	1	0	0	0	0
Paul, J.	.250	2	4	2	1	4	0	0	1	2	0	0	0	2	0	1	0	0
Pride, C.	.333	2	3	0	1	2	1	0	0	0	0	0	0	0	0	0	0	0
Quinlan, R.	.154	4	13	2	2	2	0	0	0	0	0	0	1	1	0	4	1	0
Riggs, A.	.133	4	15	1	2	3	1	0	0	1	0	0	0	1	0	6	0	0
Salmon, T.	.221	39	149	11	33	39	3	0	1	15	0	4	1	12	0	33	1	0

2004 ANGELS PITCHING

																					UPP
PITCHER	w	L	ERA	G	GS	CG	GF	SHO	SV	IP	н	R	ER	HR	НВ	ВВ	IBB	SO	WP	BK	AVG
Bergman, D.	0	0	13.50	1	0	0	1	0	0	2.0	4	3	3	0	0	1	0	1	1	0	.444
Colon, B.	18	12	5.01	34	34	0	0	0	0	208.1	215	122	116	38	3	71	1	158	1	0	.265
Donnelly, B.	5	2	3.00	40	0	0	10	0	0	42.0	34	14	14	5	1	15	0	56	0	0	.224
Dunn, S.	0	0	9.00	3	0	0	1	0	0	3.0	7	3	3	0	0	1	0	2	1	0	.438
Escobar, K.	11	12	3.93	33	33	0	0	0	0	208.1	192	91	91	21	7	76	2	191	9	0	.244
Gregg, K.	5	2	4.21	55	0	0	23	0	1	87.2	86	43	41	6	3	28	3	84	13	1	.255
Hensley, M.	0	2	4.88	16	0	0	13	0	0	27.2	32	15	15	5	2	7	1	30	0	0	.294
Lackey, J.	14	13	4.67	33	32	1	0	1	0	198.1	215	108	103	22	8	60	4	144	11	1	.278
Ortiz, R.	5	7	4.43	34	14	0	13	0	0	128.0	139	64	63	18	4	38	4	82	5	3	.280
Percival, T.	2	3	2.90	52	0	0	48	0	33	49.2	43	19	16	7	3	19	3	33	2	0	.230
Rodriguez, F.	4	1	1.82	69	0	0	29	0	12	84.0	51	21	17	2	1	33	1	123	5	0	.172
Sele, A.	9	4	5.05	28	24	0	1	0	0	132.0	163	84	74	16	5	51	2	51	4	2	.310
Shields, S.	8	2	3.33	60	0	0	12	0	4	105.1	97	42	39	6	3	40	5	109	4	0	.238
Turnbow, D.	0	0	0.00	4	0	0	4	0	0	6.1	2	0	0	0	0	7	0	3	0	0	.105
Washburn, J.	11	8	4.64	25	25	1	0	1	0	149.1	159	81	77	20	4	40	1	86	5	0	.269
Weber, B.	0	2	8.06	18	0	0	5	0	0	22.1	37	24	20	4	0	15	0	11	0	0	.363
TOTALS	92	70	4.28	162	162	2	160	11	50	1454.1	1476	734	692	170	44	502	27	1164	61	7	.263
OPP.	70	92	4.75	162	162	6	156	10	33	1442.1	1603	836	762	162	73	450	43	942	35	8	.282

WIN STREAK: 9; Aug. 18-27 & May 1-9

LOSING STREAK: 5; June 4-9

YEAR BY YEAR STATISTICAL REVIEW



2005 ANGELS BATTING

PLAYER	AVG	G	AB	R	н	TB	2B	3B	HR	RBI	SH	SF	HP	BB	IBB	SO	SB	CS
Anderson, G.	.283	142	575	68	163	250	34	1	17	96	0	5	0	23	8	84	1	1
Byrd, P.	.250	31	4	0	1	1	0	0	0	0	0	0	0	0	0	0	0	0
Cabrera, O.	.257	141	540	70	139	197	28	3	8	57	4	2	3	38	4	50	21	2
Colon, B.	.333	33	3	0	1	1	0	0	0	1	0	0	0	0	0	2	0	0
DaVanon, J.	.231	108	225	42	52	70	10	1	2	15	3	2	2	39	1	44	11	6
Donnelly, B.	.000	66	1	0	0	0	0	0	0	0	0	0	0	0	0	0	0	0
Erstad, D.	.273	153	609	86	166	226	33	3	7	66	4	2	1	47	3	109	10	3
Escobar, K.	.000	16	1	0	0	0	0	0	0	0	1	0	0	0	0	0	0	0
Figgins, C.	.290	158	642	113	186	255	25	10	8	57	9	5	0	64	1	101	62★	17
Finley, S.	.222	112	406	41	90	152	20	3	12	54	1	4	3	26	3	71	8	4
Guerrero, V.	.317	141	520	95	165	294	29	2	32	108	0	5	8	61	26★	48	13	1
Izturis, M.	.246	77	191	18	47	66	8	4	1	15	1	1	0	17	2	21	9	3
Kennedy, A.	.300	129	416	49	125	154	23	0	2	37	5	3	7	29	1	64	19	4
Kotchman, C.	.278	47	126	16	35	61	5	0	7	22	1	1	0	15	0	18	1	1
Lackey, J.	.000	33	6	0	0	0	0	0	0	0	0	0	0	0	0	1	0	0
Mathis, J.	.333	5	3	1	1	1	0	0	0	0	0	0	0	0	0	1	0	0
McPherson, D.	.244	61	205	29	50	92	14	2	8	26	0	0	1	14	0	64	3	3
Merloni, L.	.000	5	5	1	0	0	0	0	0	1	0	1	0	1	0	2	0	0
Molina, B.	.295	119	410	45	121	183	17	0	15	69	5	6	1	27	2	41	0	2
Molina, J.	.228	75	184	14	42	64	4	0	6	25	4	0	2	13	0	41	2	0
Paul, J.	.189	34	37	4	7	14	1	0	2	4	1	0	0	2	0	9	0	0
Pride, C.	.091	11	11	2	1	2	1	0	0	0	0	0	0	0	0	4	0	0
Quinlan, R.	.231	54	134	17	31	54	8	0	5	14	0	1	1	7	0	26	0	1
Rivera, J.	.271	106	350	46	95	159	17	1	15	59	2	1	0	23	0	44	1	9
Salmon, T.	.000	0	0	0	0	0	0	0	0	0	0	0	0	0	0	0	0	0
Shields, R.	.000	78	1	0	0	0	0	0	0	0	0	0	0	0	0	1	0	0
Sorensen, Z.	.167	12	12	3	2	3	1	0	0	0	1	0	0	0	0	2	0	0
Washburn, J.	.000	29	4	1	0	0	0	0	0	0	0	0	0	1	0	0	0	0
PITCHERS	.100	13	20	1	2	2	0	0	0	1	1	0	0	1	0	4	0	0
TOTALS	.270	162	5624	761	1520	2299	278	30	147	726	43	39	29	447	51	848	161	57
	25.4	460				2240	205		450			25						42

2005 ANGELS DESIGNATED HITTERS

PLAYER	AVG	G	AB	R	н	TB	2B	3B	HR	RBI	SH	SF	HP	BB	IBB	SO	SB	CS
Anderson, G.	.199	36	151	13	30	41	8	0	1	15	0	1	0	6	2	27	0	0
DaVanon, J.	.267	30	86	21	23	26	3	0	0	7	2	1	0	13	0	18	7	2
Erstad, D.	.300	5	20	3	6	11	2	0	1	3	0	0	0	1	0	6	0	1
Figgins, C.	.308	7	26	5	8	11	1	1	0	2	0	0	0	4	0	6	4	1
Finley, S.	.222	5	18	2	4	6	0	1	0	4	0	0	0	1	0	6	0	0
Guerrero, V.	.282	19	71	11	20	36	1	0	5	13	0	2	1	8	2	10	2	1
Kotchman, C.	.239	20	67	7	16	28	3	0	3	6	1	0	0	7	0	12	1	0
Mathis, J.	.500	2	2	1	1	1	0	0	0	0	0	0	0	0	0	1	0	0
Molina, B.	.433	11	30	3	13	19	3	0	1	7	0	3	0	5	1	2	0	0
Molina, J.	.375	5	8	0	3	3	0	0	0	2	0	0	0	1	0	0	0	0
Paul, J.	.000	1	0	0	0	0	0	0	0	0	0	0	0	0	0	0	0	0
Pride, C.	.167	3	6	2	1	2	1	0	0	0	0	0	0	0	0	2	0	0
Rivera, J.	.242	28	99	10	24	47	4	0	3	10	1	0	0	8	0	12	1	0
Sorensen, Z.	.000	1	0	0	0	0	0	0	0	0	0	0	0	0	0	0	0	0
TOTALS	.255	153	584	78	149	221	26	2	14	69	4	7	1	54	5	102	15	5

2005 ANGELS PITCHING

Bootcheck, C. 0 1 1 3.38 5 2 0 1 0 1 18.2 19 7 7 1 0 4 1 8 1 0 Byrd, P. 12 11 3.74 31 31 2 0 1 0 204.1 216 95 85 22 7 28 1 102 1 0 Christinsen, J. 0 0 2.45 12 0 0 1 0 204.1 216 95 85 22 7 28 1 102 1 0 Colon, B. 21 8 3.48 33 33 2 0 0 0 0 222.2 215 93 86 26 3 43 0 157 2 1 Donnelly, B. 9 3 3.72 65 0 0 14 0 0 65.1 60 30 27 9 2 19 3 53 3 0 Escobar, K. 3 2 3.02 16 7 0 2 0 1 59.2 45 21 20 4 2 21 1 63 4 0 Gregg, K. 1 2 5.04 33 2 0 9 0 0 64.1 70 37 36 8 3 29 2 52 5 5 0 Lackey, J. 14 5 3.44 33 33 1 0 0 0 5.1 7 4 4 2 0 2 0 2 0 6 0 0 Lackey, J. 14 5 3.44 33 33 1 0 0 0 0 20.90 208 85 80 13 11 71 3 199 18 0 Peralta, J. 1 0 3.89 28 0 0 10 0 0 34.2 28 15 15 6 0 14 2 30 2 0 Rodríguez, F. 2 5 2.67 66 0 0 5 8 0 45 67.1 45 20 20 7 0 32 3 91 8 0 Santana, E. 12 8 4.65 23 23 1 0 1 0 133.3 139 7 36 9 17 8 47 2 99 4 0 Santana, E. 12 8 4.65 23 23 1 0 1 0 133.2 139 73 69 17 8 47 2 99 4 0 Sandares, J. 0 0 7.71 2 2 0 0 0 0 9.1 10 8 8 8 3 0 4 0 4 1 0 Shields, S. 10 11 2.75 78 0 0 21 0 7 91.2 66 33 28 5 2 37 2 98 12 0 Woods, J. 1 1 4.55 28 0 0 10 0 0 27.2 30 18 14 7 2 8 0 20 2 0 TOTALS 95 67 3.68 162 162 7 155 11 54 1464.1 1419 643 598 158 48 443 24 1126 70 1																						UPP
Byrd, P. 12 11 3.74 31 31 2 0 0 1 0 204.1 216 95 85 22 7 28 1 102 1 0 Christiansen, J. 0 0 2.45 12 0 0 1 0 0 3.2 7 1 1 0 0 2 0 4 0 0 Christiansen, J. 0 1 2.4 8 3.48 33 33 2 0 0 0 222.2 215 93 86 26 3 43 0 157 2 1 Donnelly, B. 9 3 3.72 65 0 0 14 0 0 65.1 60 30 27 9 2 19 3 53 3 0 Escobar, K. 3 2 3.02 16 7 0 2 0 1 59.2 45 21 20 4 2 21 1 63 4 0 Gregg, K. 1 2 5.04 33 2 0 0 9 0 0 64.1 70 37 36 8 3 29 2 25 5 5 0 Jones, G. 0 0 6.75 6 0 0 6 0 0 5.1 7 4 4 2 0 2 0 2 0 6 0 0 Jones, G. 0 0 6.75 6 0 0 6 0 0 5.1 7 4 4 2 0 2 0 2 0 6 0 0 Jones, G. 1 1 2 5.44 33 33 1 0 0 0 209.0 208 85 80 13 11 71 3 199 18 0 Peralta, J. 1 0 3.89 28 0 0 0 10 0 0 34.2 28 15 15 6 0 14 2 30 2 0 Rodriguez, F. 2 5 2.67 66 0 0 5 88 0 45* 67.1 45 20 20 7 0 32 3 91 8 0 Santana, E. 12 8 4.65 23 23 1 0 1 0 13.32 139 73 69 17 8 47 2 99 4 0 Santana, E. 12 8 4.65 23 23 1 0 1 0 13.32 139 73 69 17 8 47 2 99 4 0 Shields, S. 10 11 2.75 78 0 0 21 0 7 91.2 66 33 28 5 2 37 2 98 12 0 Washburn, J. 8 8 3.20 29 29 1 0 1 10 177.1 184 66 63 19 8 51 0 94 2 0 Washburn, J. 8 8 3.20 29 29 1 0 1 0 17.71 184 66 63 19 8 51 0 94 2 0 TOTALS 95 67 3.68 162 162 7 155 11 54 1464.1 1419 643 558 158 48 443 24 1126 70 1 TOTALS	PITCHER	W	L	ERA	G	GS	CG	GF	SHO	SV	IP	н	R	ER	HR	HB	BB	IBB	SO	WP	BK	AVG
Christiansen, J. 0 0 0 2.45 12 0 0 0 1 0 0 3.2 7 1 1 0 0 0 2 0 4 0 0 3.2 Colon, B. 21★ 8 3.48 33 33 2 0 0 0 22.2 215 93 86 26 3 43 0 157 2 1 Donnelly, B. 9 3 3.72 65 0 0 14 0 0 65.1 60 30 27 9 2 19 3 53 3 3 0 Escobar, K. 3 2 3.02 16 7 0 2 2 0 1 59.2 45 21 20 4 2 21 1 63 4 0 Escobar, K. 3 2 3.02 16 7 0 2 2 0 1 59.2 45 21 20 4 2 21 1 63 4 0 Donse, G. 0 0 6.75 6 0 0 6 0 0 5.1 7 4 4 2 0 2 0 6 0 0 Donse, G. 0 0 6.75 6 0 0 0 6 0 0 5.1 7 4 4 2 0 2 0 6 0 0 Lackey, J. 14 5 3.44 33 33 1 0 0 0 0 29.0 208 85 80 13 11 71 3 199 18 0 Peralta, J. 1 0 3.89 28 0 0 10 0 0 342 28 15 15 6 0 14 2 30 2 0 Prinz, B. 0 1 3.00 3 0 0 2 0 0 3.0 4 1 1 1 1 0 1 0 1 0 1 0 0 Rodríguez, F. 2 5 2.67 66 0 0 5 8 0 45 ★ 67.1 45 20 20 7 0 32 3 91 8 0 Saunders, J. 0 0 7.71 2 2 0 0 0 0 0 9.1 10 8 8 3 0 4 0 4 1 0 1 Saunders, J. 0 0 7.71 2 2 0 0 0 0 9.1 10 8 8 3 0 4 0 4 1 0 4 1 0 Saunders, J. 1 1 2.75 78 0 0 21 0 7 91.2 66 33 28 5 2 37 2 98 12 0 Woods, J. 1 1 4.55 28 0 0 10 0 0 27.2 30 18 14 7 2 8 0 20 2 0 TOTALS 95 67 3.68 162 162 7 155 11 54 1464.1 1419 643 598 158 48 443 24 1126 70 1 TOTALS	Bootcheck, C.	0	1	3.38	5	2	0	1	0	1	18.2	19	7	7	1	0	4	1	8	1	0	.257
Colon, B. 21	Byrd, P.	12	11	3.74	31	31	2	0	1	0	204.1	216	95	85	22	7	28	1	102	1	0	.272
Donnelly, B. 9 3 3,72 65 0 0 14 0 0 65.1 60 30 27 9 2 19 3 53 3 0 0 Escobar, K. 3 2 3.02 16 7 0 2 0 1 59.2 45 21 20 4 2 21 1 63 4 0 Gregg, K. 1 2 5.04 33 2 0 9 0 0 64.1 70 37 36 8 3 29 2 52 55 0 Jones, G. 0 0 6.75 6 0 0 6 0 0 5.1 7 4 4 2 0 2 0 6 0 0 0 Lackey, J. 14 5 3.44 33 33 1 0 0 0 209 0 208 85 80 13 11 71 3 199 18 0 Peralta, J. 1 0 3.89 28 0 0 10 0 0 34.2 28 15 15 6 0 14 2 30 2 0 0 Perinta, B. 0 1 3.00 3 0 0 2 0 0 34.2 28 15 15 6 0 14 2 30 2 0 Rodriguez, F. 2 5 2.67 66 0 0 58 0 45★ 67.1 45 20 20 7 0 32 3 91 8 0 Santana, E. 1 2 8 465 23 23 1 0 1 0 133.2 139 73 69 17 8 47 2 99 4 0 Shields, S. 10 11 2.75 78 0 0 21 0 7 91.2 66 33 28 5 2 37 2 98 12 0 Washburn, J. 8 8 3.20 9 29 1 0 1 0 177.1 184 66 63 19 8 51 0 94 2 0 Woods, J. 1 1 4.55 28 0 0 10 0 0 27.2 30 18 14 7 2 8 0 20 2 0 Yan, E. 1 1 4.55 49 0 0 21 10 7 155 11 54 1464.1 1419 643 588 158 48 443 24 1126 70 1 TOTALS 95 67 3.68 162 162 7 155 11 54 1464.1 1419 643 588 158 48 443 24 1126 70 1	Christiansen, J.	0	0	2.45	12	0	0	1	0	0	3.2	7	1	1	0	0	2	0	4	0	0	.389
Escobar, K. 3 2 3.02 16 7 0 2 0 1 59.2 45 21 20 4 2 21 1 63 4 0 Gregg, K. 1 2 5.04 33 2 0 9 0 0 64.1 70 37 36 8 3 29 2 52 5 0 Jones, G. 0 0 6.75 6 0 0 6 0 0 5.1 7 4 4 2 0 2 0 6 0 0 Lackey, J. 14 5 3.44 33 33 1 0 0 0 0 2209.0 208 85 80 13 11 71 3 199 18 0 Peralta, J. 1 0 3.89 28 0 0 10 0 0 34.2 28 15 15 6 0 14 2 30 2 0 Prinz, B. 0 1 3.00 3 0 0 2 0 0 3.0 4 1 1 1 0 1 0 1 0 1 0 0 Rodríguez, F. 2 5 2.67 66 0 0 58 0 45* 67.1 45 20 20 7 0 32 3 91 8 0 Santana, E. 12 8 4.65 23 23 1 0 1 0 133.2 139 73 69 17 8 47 2 99 4 0 Saunders, J. 0 0 7.71 2 2 0 0 0 0 0 9.1 10 8 8 3 3 0 4 0 4 1 1 0 Shields, S. 10 11 2.75 78 0 0 21 0 7 91.2 66 33 28 5 2 37 2 98 12 0 Woods, J. 1 1 4.55 28 0 0 10 0 0 7.72 184 66 33 28 5 2 37 2 98 12 0 Woods, J. 1 1 4.55 28 0 0 10 0 7 27.2 30 18 14 7 2 8 0 20 2 0 TOTALS 95 67 3.68 162 162 7 155 11 54 1464.1 1419 643 598 158 48 443 24 1126 70 1	Colon, B.	21★	8	3.48	33	33	2	0	0	0	222.2	215	93	86	26	3	43	0	157	2	1	.254
Gregg, K. 1 2 5.04 33 2 0 9 9 0 0 64.1 70 37 36 8 3 29 2 52 55 0 Jones, G. 0 0 6.75 6 0 0 6 6 0 0 5.1 7 4 4 2 0 2 0 6 0 0 Lackey, J. 14 5 3.44 33 33 1 0 0 0 209.0 208 85 80 13 11 71 3 199 18 0 Peralta, J. 1 0 3.89 28 0 0 10 0 0 34.2 28 15 15 6 0 14 2 30 2 0 Peralta, J. 1 1 3.00 3 0 0 2 0 0 3.0 4 1 1 1 1 0 1 0 1 0 1 0 0 Rodriguez, F. 2 5 2.67 66 0 0 5 8 0 45 * 67.1 45 20 20 7 0 32 3 91 8 0 Santana, E. 12 8 4.65 23 23 1 0 1 0 13.32 139 73 69 17 8 47 2 99 4 0 Shields, S. 10 11 2.75 78 0 0 21 0 7 91.2 66 33 28 5 2 37 2 98 12 0 Washburn, J. 8 8 3.20 29 29 1 0 1 0 177.1 184 66 63 19 8 51 0 94 2 0 Woods, J. 1 1 4.55 28 0 0 10 0 0 27.2 30 18 14 7 2 8 0 20 2 0 Yan, E. 1 1 4.55 49 0 0 21 00 66.2 66 36 34 8 0 43 24 1126 70 1 TOTALS 95 67 3.68 162 162 7 155 11 54 1464.1 1419 643 598 158 48 443 24 1126 70 1	Donnelly, B.	9	3	3.72	65	0	0	14	0	0	65.1	60	30	27	9	2	19	3	53	3	0	.244
Dines, G. 0 0 6.75 6 0 0 6 0 0 5.1 7 4 4 2 0 2 0 6 0 0 0 1	Escobar, K.	3	2	3.02	16	7	0	2	0	1	59.2	45	21	20	4	2	21	1	63	4	0	.207
Lackey, J. 14 5 3.44 33 33 1 0 0 0 209.0 208 85 80 13 11 71 3 199 18 0 2 0 1 1 0 1 0 1 0 1 0 1 0 1 0 1 0 1 0	Gregg, K.	1	2	5.04	33	2	0	9	0	0	64.1	70	37	36	8	3	29	2	52	5	0	.273
Peralta, J. 1 0 3.89 28 0 0 10 0 0 34.2 28 15 15 6 0 14 2 30 2 0 2 0 2 0 0 3.0 4 1 1 1 0 1 0 1 0 0 3 2 3 9 1 8 0 2 0 2 0 0 3.0 4 1 1 1 1 0 1 0 1 0 0 1 8 0 3 9 1 8 0 2 0 1 2 0 1 2 1 2 1 2 1 2 1 2 1 2 1 2	Jones, G.	0	0	6.75	6	0	0	6	0	0	5.1	7	4	4	2	0	2	0	6	0	0	.318
Prinz, B. 0 1 3.00 3 0 0 2 0 0 3.0 4 1 1 1 0 1 0 1 0 0 3.0 3 0 0 2 0 0 3.0 4 1 1 1 0 1 0 0 3.0 3 91 8 0 3.2 3 91 8 0 2.2 0 0 5.7 1 0 1 0 1.0 13.2 139 73 69 17 8 47 2 99 4 0 2.3 Saunders, J. 0 0 7.71 2 2 0 0 0 91 1 0 8 8 3 0 4 0 4 1 0 .2 3 1 1 1 2 2 9 0 0 21 0 9 1 1 0 2 2 9 0 0 2 1 0 3 <td< td=""><td>Lackey, J.</td><td>14</td><td>5</td><td>3.44</td><td>33</td><td>33</td><td>1</td><td>0</td><td>0</td><td>0</td><td>209.0</td><td>208</td><td>85</td><td>80</td><td>13</td><td>11</td><td>71</td><td>3</td><td>199</td><td>18</td><td>0</td><td>.258</td></td<>	Lackey, J.	14	5	3.44	33	33	1	0	0	0	209.0	208	85	80	13	11	71	3	199	18	0	.258
Rodriguez, F. 2 5 2.67 66 0 0 58 0 45 ★ 67.1 45 20 20 7 0 32 3 91 8 0 Santana, E. 12 8 4.65 23 23 1 0 1 0 133.2 139 73 69 17 8 47 2 99 4 0 Santana, E. 12 8 4.65 23 23 1 0 1 0 1 30 133.2 139 73 69 17 8 47 2 99 4 0 Shields, S. 10 11 2.75 78 0 0 21 0 7 91.2 66 33 28 5 2 37 2 98 12 0 Shields, S. 10 11 2.75 78 0 0 21 0 7 91.2 66 33 28 5 2 37 2 98 12 0 Washburn, J. 8 8 3.20 29 29 1 0 1 0 177.1 184 66 63 19 8 51 0 94 2 0 Woods, J. 1 1 4.55 28 0 0 10 0 0 27.2 30 18 14 7 2 8 0 20 2 2 0 Yan, E. 1 1 4.55 49 0 0 21 0 0 66.2 66 36 34 8 0 30 4 4 5 5 0 TOTALS 95 67 3.68 162 162 7 155 11 54 1464.1 1419 643 598 158 48 443 24 1126 70 1	Peralta, J.	1	0	3.89	28	0	0	10	0	0	34.2	28	15	15	6	0	14	2	30	2	0	.219
Santana, E. 12 8 4.65 23 23 1 1 0 1 0 133.2 139 73 69 17 8 47 2 99 4 0 Saunders, J. 0 0 7.71 2 2 0 0 0 0 9.1 10 8 8 3 0 4 0 4 1 0 Shields, S. 10 11 2.75 78 0 0 21 0 7 91.2 66 33 28 5 2 37 2 98 12 0 Washburn, J. 8 8 3.20 29 29 1 0 1 0 1 0 177.1 184 66 63 19 8 51 0 94 2 0 Woods, J. 1 1 4.55 28 0 0 10 0 0 27.2 30 18 14 7 2 8 0 20 2 2 0 TOTALS 95 67 3.68 162 162 7 155 11 54 1464.1 1419 643 598 158 48 443 24 1126 70 1	Prinz, B.	0	1	3.00	3	0	0	2	0	0	3.0	4	1	1	1	0	1	0	1	0	0	.308
Sainders, J. 0 0 7,71 2 2 0 0 0 0 9,1 10 8 8 3 0 4 0 4 1 0 2. Shields, S. 10 11 2.75 78 0 0 21 0 7 91.2 66 33 28 5 2 37 2 98 12 0 2 2 0 2 0 2 0 2 0 2 0 2 0 2 0 2 0	Rodriguez, F.	2	5	2.67	66	0	0	58	0	45★	67.1	45	20	20	7	0	32	3	91	8	0	.184
Shields, S. 10 11 2.75 78 0 0 21 0 7 91.2 66 33 28 5 2 37 2 98 12 0 2 Washburn, J. 8 8 3.20 29 29 1 0 1 0 177.1 184 66 63 19 8 51 0 94 2 0 2 Woods, J. 1 1 4.55 28 0 0 10 0 27.2 30 18 14 7 2 8 0 0 2 0 1.2 1 1 4.59 0 0 21.2 0 0 66 3 34 8 0 30 4 45 5 0 0 Yan, E. 1 1 4.59 49 0 0 21 0 0 66 36 34 8 0	Santana, E.	12	8	4.65	23	23	1	0	1	0	133.2	139	73	69	17	8	47	2	99	4	0	.266
Washburn, J. 8 8 3.20 29 29 1 0 1 0 177.1 184 66 63 19 8 51 0 94 2 0 2 Woods, J. 1 1 4.55 28 0 0 10 0 0 27.2 30 18 14 7 2 8 0 20 2 0 2 7 2 2 2 2 2 2 2 2 2 2 2 2 2	Saunders, J.	0	0	7.71	2	2	0	0	0	0	9.1	10	8	8	3	0	4	0	4	1	0	.270
Woods, J. 1 1 4.55 28 0 0 10 0 0 27.2 30 18 14 7 2 8 0 20 2 0 Yan, E. 1 1 4.59 49 0 0 21 0 0 66.2 66 36 34 8 0 30 4 45 5 0 TOTALS 95 67 3.68 162 162 7 155 11 54 1464.1 1419 643 598 158 48 443 24 1126 70 1	Shields, S.	10	11	2.75	78	0	0	21	0	7	91.2	66	33	28	5	2	37	2	98	12	0	.201
Yan, E. 1 1 4.59 49 0 0 21 0 0 66.2 66 36 34 8 0 30 4 45 5 0 TOTALS 95 67 3.68 162 162 7 155 11 54 1464.1 1419 643 598 158 48 443 24 1126 70 1	Washburn, J.	8	8	3.20	29	29	1	0	1	0	177.1	184	66	63	19	8	51	0	94	2	0	.274
TOTALS 95 67 3.68 162 162 7 155 11 54 1464.1 1419 643 598 158 48 443 24 1126 70 1	Woods, J.	1	1	4.55	28	0	0	10	0	0	27.2	30	18	14	7	2	8	0	20	2	0	.270
	Yan, E.	1	1	4.59	49	0	0	21	0	0	66.2	66	36	34	8	0	30	4	45	5	0	.258
OPP. 67 95 4.35 162 162 7 155 6 33 1446.1 1520 761 699 147 29 447 51 848 34 7	TOTALS	95	67	3.68	162	162	7	155	11	54	1464.1	1419	643	598	158	48	443	24	1126	70	1	.254
	OPP.	67	95	4.35	162	162	7	155	6	33	1446.1	1520	761	699	147	29	447	51	848	34	7	.270

WIN STREAK: 8; June 20-28 & Sept. 16-24

LOSING STREAK: 5; Aug. 25-30







			ATT	

PLAYER	AVG	G	AB	R	Н	ТВ	2B	3B	HR	RBI	SH	SF	HP	BB	IBB	SO	SB	CS
Alfonzo, E.	.100	18	50	1	5	6	1	0	0	1	0	0	0	2	0	3	0	0
Anderson, G.	.280	141	543	63	152	235	28	2	17	85	0	7	0	38	11	95	1	0
Aybar, E.	.250	34	40	5	10	13	1	1	0	2	0	0	0	0	0	8	1	0
Cabrera, O.	.282	153	607	95	171	245	45	1	9	72	3	11	3	51	0	58	27	3
Erstad, D.	.221	40	95	8	21	31	8	1	0	5	1	1	2	6	0	18	1	1
Figgins, C.	.267	155	604	93	161	227	23	8	9	62	5	7	2	65	1	100	52	16
Guerrero, V.	.329	156	607	92	200	335	34	1	33	116	0	4	4	50	25★	68	15	5
Izturis, M.	.293	104	352	64	103	145	21	3	5	44	5	1	3	38	1	35	14	6
Kendrick, H.	.285	72	267	25	76	111	21	1	4	30	0	3	4	9	2	44	6	0
Kennedy, A.	.273	139	451	50	123	173	26	6	4	55	3	5	5	39	5	72	16	10
Kotchman, C.	.152	29	79	6	12	17	2	0	1	6	2	0	0	7	0	13	0	1
Mathis, J.	.145	23	55	9	8	16	2	0	2	6	0	1	0	7	1	14	0	0
McPherson, D.	.261	40	115	16	30	55	4	0	7	13	0	0	0	6	0	40	1	0
Molina, J.	.240	78	225	18	54	83	17	0	4	22	7	2	2	9	0	49	1	0
Morales, K.	.234	57	197	21	46	73	10	1	5	22	0	1	0	17	1	28	1	1
Murphy, T.	.229	48	70	12	16	25	4	1	1	6	1	1	0	5	0	21	4	1
Napoli, M.	.228	99	268	47	61	122	13	0	16	42	0	1	5	51	0	90	2	3
Pride, C.	.222	22	27	6	6	11	2	0	1	2	0	0	0	6	0	8	0	0
Quinlan, R.	.321	86	234	28	75	115	11	1	9	32	0	1	2	7	1	28	2	1
Rivera, J.	.310	124	448	65	139	235	27	0	23	85	0	6	7	33	0	59	0	4
Salmon, T.	.265	76	211	30	56	95	8	2	9	27	0	1	3	29	1	44	0	2
Santana, E.	.250	33	4	0	1	1	0	0	0	0	0	0	0	0	0	3	0	0
Willits, R.	.267	28	45	12	12	13	1	0	0	2	2	0	0	11	0	10	4	3
PITCHERS	.105	11	19	0	2	2	0	0	0	2	2	0	0	0	0	9	0	0
TOTALS	.274	162	5609	766	1539	2383	309	29	159	737	31	53	42	486	49	914	148	57

2006 ANGELS DESIGNATED HITTERS

PLAYER	AVG	G	AB	R	Н	TB	2B	3B	HR	RBI	SH	SF	HP	BB	IBB	SO	SB	CS
Alfonzo, E.	.000	1	4	0	0	0	0	0	0	0	0	0	0	0	0	0	0	0
Anderson, G.	.301	45	176	24	53	85	8	0	8	28	0	2	0	12	2	29	0	0
Aybar, E.	.000	5	2	1	0	0	0	0	0	0	0	0	0	0	0	2	0	0
Figgins, C.	.235	6	17	3	4	4	0	0	0	1	0	0	0	1	0	2	2	0
Guerrero, V.	.363	30	113	18	41	67	6	1	6	24	0	1	0	8	2	14	5	1
Izturis, M.	.250	2	4	0	1	1	0	0	0	0	0	0	0	0	0	1	0	0
Kendrick, H.	.167	2	6	1	1	1	0	0	0	1	0	0	10	0	0	1	1	0
Kennedy, A.	.000	2	3	0	0	0	0	0	0	0	0	0	0	1	1	2	0	0
Mathis, J.	.000	2	1	0	0	0	0	0	0	0	0	0	0	1	0	0	0	0
McPherson,D	1.000	2	2	2	2	6	1	0	1	1	0	0	0	0	0	0	0	0
Pride, C.	.500	4	6	2	3	7	1	0	1	2	0	0	0	0	0	2	0	0
Quinlan, R.	.000	2	1	0	0	0	0	0	0	0	0	0	0	0	0	0	0	0
Rivera, J.	.279	18	68	12	19	43	3	0	7	16	0	0	1	4	0	10	0	0
Willits, R.	.000	2	1	2	0	0	0	0	0	0	0	0	0	0	0	0	1	0
TOTALS	294	153	586	92	172	290	27	2	29	97	0	4	5	53	5	98	q	2

2006 ANGELS PITCHING

																					OPP
PITCHER	W	L	ERA	G	GS	CG	GF	SHO	SV	IP	Н	R	ER	HR	НВ	BB	IBB	SO	WP	BK	AVG
Bootcheck, C.	0	1	10.45	7	0	0	5	0	0	10.1	16	12	12	3	0	9	0	7	1	0	.364
Bulger, J.	0	0	16.20	2	0	0	1	0	0	1.2	1	3	3	0	0	3	0	1	1	0	.167
Carrasco, H.	7	3	3.41	56	3	0	24	0	1	100.1	93	42	38	10	5	27	1	72	6	0	.244
Colon, B.	1	5	5.11	10	10	1	0	1	0	56.1	71	39	32	11	3	11	0	31	1	0	.306
Donnelly, B.	6	0	3.94	62	0	0	17	0	0	64.0	58	32	28	8	4	28	3	53	6	0	.240
Escobar, K.	11	14	3.61	30	30	1	0	0	0	189.1	192	93	76	17	4	50	2	147	7	0	.264
Gregg, K.	3	4	4.14	32	3	0	12	0	0	78.1	88	41	36	10	2	21	0	71	6	0	.280
Jones, G.	0	0	6.00	5	0	0	2	0	0	6.0	8	5	4	1	0	2	0	1	0	0	.348
Lackey, J.	13	11	3.56	33	33	3	0	2	0	217.2	203	98	86	14	9	72	4	190	16	0	.246
Moseley, D.	1	0	9.00	3	2	0	1	0	0	11.0	22	11	11	3	0	2	0	3	0	0	.440
Rodriguez, F.	2	3	1.73	69	0	0	58	0	477	₹ 73.0	52	16	14	6	1	28	5	98	10	0	.197
Romero, J.	1	2	6.70	65	0	0	16	0	0	48.1	57	40	36	3	1	28	2	31	1	0	.298
Santana, E.	16	8	4.28	33	33	0	0	0	0	204.0	181	106	97	21	11	70	2	141	10	2	.241
Saunders, J.	7	3	4.71	13	13	0	0	0	0	70.2	71	42	37	6	1	29	1	51	2	1	.264
Shields, S.	7	7	2.87	74	0	0	13	0	2	87.2	70	30	28	8	1	24	4	84	8	0	.217
Weaver, Jef.	3	10	6.29	16	16	0	0	0	0	88.2	114	68	62	18	4	21	0	62	4	0	.309
Weaver, Jer.	11	2	2.56	19	19	0	0	0	0	123.0	94	36	35	15	3	33	1	105	2	0	.209
Yan, E.	0	0	6.85	13	0	0	8	0	0	22.1	19	18	17	4	_1	13	2	16	4	0	.232
TOTALS	89	73	4.04	162	162	5	157	12	50	1452.2	1410	732	652	158	50	471	27	1164	85	3	.254
OPP.	73	89	4.46	162	162	7	155	8	33	1444.2	1539	766	716	159	42	486	49	914	53	4	.274

WIN STREAK: 8; July 8-18

LOSING STREAK: 6; May 17-22 & Apr. 28-May 3

YEAR BY YEAR STATISTICAL REVIEW



2007 ANGELS BATTING

PLAYER	AVG	G	AB	R	н	TB	2B	3B	HR	RBI	SH	SF	HP	ВВ	IBB	SO	SB	CS
Anderson, G.	.297	108	417	67	124	205	31	1	16	80	0	6	0	27	9	54	1	0
Aybar, E.	.237	79	194	18	46	56	5	1	1	19	3	2	2	10	0	32	4	4
Brown, M.	.000	4	5	0	0	0	0	0	0	0	0	0	0	2	0	1	1	0
Budde, R.	.167	12	18	0	3	4	1	0	0	1	0	0	0	0	0	6	0	0
Cabrera, O.	.301	155	638	101	192	253	35	1	8	86	3	11	5	44	0	64	20	4
Evans, T.	.091	8	11	3	1	4	0	0	1	2	0	0	0	2	0	4	0	0
Figgins, C.	.330	115	442	81	146	191	24	6	3	58	2	8	0	51	0	81	41	12
Gorneault, N.	.000	2	4	1	0	0	0	0	0	0	0	0	0	1	0	1	0	0
Guerrero, V.	.324	150	574	89	186	314	45	1	27	125	0	6	9	71	28★	62	2	3
Haynes, N.	.267	40	45	10	12	14	0	1	0	1	0	0	0	3	0	11	1	2
Hillenbrand, S.	254	53	197	19	50	64	5	0	3	22	0	1	1	5	0	18	0	2
Izturis, M.	.289	102	336	47	97	136	17	2	6	51	1	4	0	33	2	39	7	1
Kendrick, H.	.322	88	338	55	109	152	24	2	5	39	1	1	4	9	2	61	5	4
Kotchman, C.	.296	137	443	64	131	207	37	3	11	68	3	5	4	53	1	43	2	4
Mathis, J.	.211	59	171	24	36	60	12	0	4	23	3	4	2	15	0	49	0	1
Matthews, G.	.252	140	516	79	130	216	26	3	18	72	0	6	2	55	6	102	18	4
Morales, K.	.294	43	119	12	35	57	10	0	4	15	0	0	1	6	2	21	0	1
Murphy, T.	.184	20	38	2	7	8	1	0	0	2	0	0	1	0	0	9	0	0
Napoli, M.	.247	75	219	40	54	97	11	1	10	34	1	5	5	33	2	63	5	2
Quinlan, R.	.247	79	178	21	44	62	9	0	3	21	0	1	1	14	1	27	3	2
Rivera, J.	.279	14	43	3	12	19	1	0	2	8	0	0	0	1	0	4	0	0
Santana, E.	.200	2	5	1	1	2	1	0	0	2	0	0	0	0	0	3	0	0
Weaver, J.	.250	2	4	0	1	1	0	0	0	0	0	0	0	0	0	1	0	0
Willits, R.	.293	136	430	74	126	148	20	1	0	34	11	5	3	69	2	83	27	8
Wood, B.	.152	13	33	2	5	9	1	0	1	3	0	0	0	0	0	12	0	0
PITCHERS	.200	10	20	1	4	5	1	0	0	2	1	0	0	0	0	6	0	0
TOTALS	.284	162	5554	822	1578	2317	324	23	123	776	32	65	40	507	55	883	139	55
OPP.	.266	162	5563	731	1480	2290	289	34	151	684	28	40	51	477	22	1156	107	31

2007 ANGELS DESIGNATED HITTERS

PLAYER	AVG	G	AB	R	н	ТВ	2B	3B	HR	RBI	SH	SF	HP	ВВ	IBB	SO	SB	CS
Anderson, G.	.208	20	72	9	15	22	4	0	1	4	0	1	0	7	4	14	0	0
Aybar, E.	.000	2	3	0	0	0	0	0	0	0	0	0	0	0	0	2	0	0
Budde, R.	.000	2	2	0	0	0	0	0	0	0	0	0	0	0	0	1	0	0
Cabrera, O.	.250	2	8	0	2	2	0	0	0	1	0	1	0	0	0	1	1	0
Figgins, C.	1.000	1	1	0	1	1	0	0	0	0	0	0	0	0	0	0	0	0
Guerrero, V.	.270	41	159	25	43	81	6	1	10	36	0	1	3	15	8	19	1	0
Haynes, N.	.500	3	2	2	1	1	0	0	0	0	0	0	0	0	0	0	0	0
Hillendbrand,	S238	45	172	14	41	55	5	0	3	20	0	1	1	4	0	13	0	2
Izturis, M.	.400	3	10	4	4	4	0	0	0	0	0	0	0	3	0	1	0	1
Kotchman, C.	.500	1	2	2	1	4	0	0	1	2	0	0	0	2	0	0	0	1
Mathis, J.	.000	2	2	0	0	0	0	0	0	0	0	0	0	0	0	1	0	0
Evans, T.	.000	1	1	0	0	0	0	0	0	0	0	0	0	0	0	0	0	0
Matthews, G.	.143	4	14	3	2	2	0	0	0	0	0	0	0	1	0	5	0	0
Morales, K.	.305	15	59	9	18	32	5	0	3	9	0	0	0	3	1	6	0	0
Quinlan, R.	.222	7	18	3	4	5	1	0	0	0	0	0	0	2	0	3	2	0
Rivera, J.	.250	4	12	0	3	3	0	0	0	1	0	0	0	0	0	0	0	0
Willits, R.	.300	15	50	11	15	17	2	0	0	6	1	0	1	9	0	12	2	2
TOTALS	.257	153	591	85	152	231	23	1	18	79	1	4	5	47	13	78	6	7

2007 ANGELS PITCHING

																					OPP	
PITCHER	w	L	ERA	G	GS	CG	GF	SHO	SV	IP	н	R	ER	HR	НВ	ВВ	IBB	SO	WP	ВК	AVG	
Bootcheck, C.	3	3	4.77	51	0	0	17	0	0	77.1	81	43	41	7	5	24	3	56	6	1	.274	
Bulger, J.	0	0	2.84	6	0	0	4	0	0	6.1	5	2	2	0	0	3	0	8	1	0	.227	
Carrasco, H.	2	1	6.57	29	1	0	9	0	0	38.1	44	34	28	8	1	23	1	33	3	0	.272	
Colon, B.	6	8	6.34	19	18	0	0	0	0	99.1	132	74	70	15	5	29	1	76	1	0	.320	
Escobar, K.	18	7	3.40	30	30	3	0	1	0	195.2	182	79	74	11	3	66	2	160	9	0	.248	
Gwyn, M.	0	0	11.81	3	0	0	2	0	1	5.1	9	9	7	3	0	5	0	3	1	0	.360	
Jones, G.	0	0	6.23	9	0	0	8	0	0	8.2	10	6	6	2	1	5	0	5	1	0	.278	
Lackey, J.	19	9	3.01	33	33	2	0	2	0	224.0	219	87	75	18	12	52	2	179	9	1	.254	
Moseley, D.	4	3	4.40	46	8	0	13	0	0	92.0	97	45	45	7	3	27	3	50	6	1	.277	
Oliver, D.	3	1	3.78	61	0	0	20	0	0	64.1	58	31	27	5	1	23	2	51	1	1	.239	
Resop, C.	0	0	4.15	4	0	0	3	0	0	4.1	4	2	2	1	0	1	0	2	0	0	.308	
Rodriguez, F.	5	2	2.81	64	0	0	56	0	40	67.1	50	22	21	3	1	34	0	90	7	1	.204	
Santana, E.	7	14	5.76	28	26	0	1	0	0	150.0	174	103	96	26	8	58	3	126	7	0	.288	
Saunders, J.	8	5	4.44	18	18	0	0	0	0	107.1	129	56	53	11	1	34	1	69	3	0	.298	
Shields, R.	4	5	3.86	71	0	0	13	0	2	77.0	62	36	33	7	4	33	0	77	6	0	.220	
Speier, J.	2	3	2.88	51	0	0	9	0	0	50.0	36	17	16	6	4	12	1	47	2	0	.202	
Thompson, R.	0	0	10.80	7	0	0	2	0	0	6.2	10	8	8	4	0	3	0	9	2	0	.345	
Weaver, J.	13	7	3.91	28	28	0	0	0	0	161.0	178	77	70	17	2	45	3	115	4	0	.280	
TOTALS	94	68	4.23	162	162	5	157	9	43	1435.0	1480	731	674	151	51	477	22	1156	69	5	.266	
OPP.	68	94	4.74	162	162	5	157	8	34	1425.1	1578	822	751	123	40	507	55	883	51	2	.284	

WIN STREAK: 6; May 16-22

LOSING STREAK: 6; Apr. 12-18







ANGFI	

PLAYER	AVG	G	AB	K	н	IB	ZB	38	нк	KBI	SH	5F	нР	BB	IRR	50	SB	CS
Anderson, G.	.293	145	557	66	163	241	27	3	15	84	0	6	1	29	6	77	7	4
Aybar, E.	.277	98	346	53	96	133	18	5	3	39	9	1	5	14	0	45	7	2
Brown, M.	.053	11	19	0	1	2	1	0	0	3	0	0	0	1	0	10	0	0
Budde, R.	.000	8	2	0	0	0	0	0	0	0	1	0	0	0	0	0	0	0
Figgins, C.	.276	116	453	72	125	144	14	1	1	22	2	0	3	62	3	80	34	13
Guerrero, V.	.303	143	541	85	164	282	31	3	27	91	0	4	4	51	16	77	5	3
Hunter, T.	.278	146	551	85	153	257	37	2	21	78	0	1	6	50	6	108	19	5
Izturis, M.	.269	79	290	44	78	105	14	2	3	37	2	2	1	26	0	27	11	2
Kendrick, H.	.306	92	340	43	104	143	26	2	3	37	1	4	4	12	3	58	11	4
Kotchman, C.	.287	100	373	47	107	167	24	0	12	54	0	2	5	18	3	23	2	1
Mathis, J.	.194	94	283	35	55	90	8	0	9	42	8	4	3	30	4	90	2	2
Matthews, G.	.242	127	426	53	103	152	19	3	8	46	0	2	4	45	2	95	8	3
Morales, K.	.213	27	61	7	13	24	2	0	3	8	0	0	1	4	0	7	0	1
Napoli, M.	.273	78	227	39	62	133	9	1	20	49	1	6	5	35	5	70	7	3
Quinlan, R.	.262	68	164	15	43	51	1	2	1	11	0	1	2	14	0	28	4	2
Rivera, J.	.246	89	256	31	63	112	13	0	12	45	0	8	0	16	0	33	1	1
Rodriguez, S.	.204	59	167	18	34	53	8	1	3	10	2	1	3	14	0	55	3	1
Sandoval, F.	.167	6	6	0	1	1	0	0	0	0	0	0	0	1	0	0	0	0
Teixeira, M.	.358	54	193	39	69	122	14	0	13	43	0	5	4	32	4	23	2	0
Willits, R.	.194	82	108	21	21	25	4	0	0	7	5	2	0	21	0	26	2	1
Wilson, B.	.167	7	6	0	1	1	0	0	0	1	0	0	0	1	0	3	0	0
Wood, B.	.200	55	150	12	30	49	4	0	5	13	1	1	1	4	0	43	4	0
PITCHERS	.000	9	21	0	0	0	0	0	0	1	0	0	0	1	0	9	0	0
TOTALS	.268	162	5540	765	1486	2287	274	25	159	721	32	50	52	481	52	987	129	48
OPP.	.261	162	5571	697	1455	2263	272	28	160	664	36	33	63	457	32	1106	109	31

2008 ANGELS DESIGNATED HITTERS

PLAYER	AVG	G	AB	R	Н	TB	2B	3B	HR	RBI	SH	SF	HP	BB	IBB	SO	SB	CS
Anderson, G.	.279	60	240	32	67	104	6	2	9	36	0	1	0	16	3	33	3	2
Figgins, C.	.250	2	8	1	2	2	0	0	0	1	0	0	0	1	0	0	1	0
Guerrero, V.	.317	44	164	29	52	96	9	1	11	35	0	2	2	17	5	22	2	0
Hunter, T.	.125	9	32	3	4	5	1	0	0	2	0	0	1	5	1	8	1	0
Matthews, G.	.220	13	50	5	11	16	2	0	1	3	0	1	0	6	0	14	0	0
Morales, K.	.000	3	8	0	0	0	0	0	0	0	0	0	0	0	0	1	0	0
Quinlan, R.	.273	4	11	0	3	3	0	0	0	0	0	0	0	0	0	2	0	0
Rivera, J.	.250	17	60	10	15	24	3	0	2	6	0	1	0	4	0	7	0	0
Rodriguez, S.	.000	2	2	0	0	0	0	0	0	0	0	0	0	0	0	1	0	0
Sandoval, F.	.000	4	3	0	0	0	0	0	0	0	0	0	0	0	0	0	0	0
Teixeira, M.	.500	3	12	2	6	9	0	0	1	5	0	0	0	2	1	1	0	0
Willits, R.	.286	5	7	1	2	2	0	0	0	1	2	0	0	1	0	1	0	0
TOTALS	271	152	E07	92	162	261	21	2	24	90	2		2	E2	10	90	7	2

2008 ANGELS PITCHING

																					OPP
PITCHER	W	L	ERA	G	GS	CG	GF	SHO	SV	IP	Н	R	ER	HR	НВ	ВВ	IBB	SO	WP	ВК	AVG
Adenhart, N.	1	0	9.00	3	3	0	0	0	0	12.0	18	12	12	0	0	13	0	4	2	0	.360
Arredondo, J.	10	2	1.62	52	0	0	10	0	0	61.0	42	15	11	3	1	22	0	55	1	0	.190
Bootcheck, C.	0	1	10.13	10	0	0	4	0	0	16.0	30	18	18	2	0	12	0	14	2	0	.385
Bulger, J.	0	0	7.31	14	0	0	7	0	0	16.0	15	13	13	3	2	9	0	20	0	0	.242
Garland, J.	14	8	4.90	32	32	1	0	0	0	196.2	237	116	107	23	8	59	4	90	4	0	.303
Jepsen, K.	0	1	4.32	9	0	0	0	0	0	8.1	8	5	4	0	0	4	0	7	1	0	.250
Lackey, J.	12	5	3.75	24	24	3	0	0	0	163.1	161	71	68	26	10	40	1	130	5	0	.260
Loux, S.	0	0	2.81	7	0	0	5	0	0	16.0	16	6	5	1	2	2	0	4	0	0	.262
Moseley, D.	2	4	6.79	12	10	0	1	0	0	50.1	70	38	38	6	2	20	0	37	3	1	.332
O'Day, D.	0	1	4.57	30	0	0	17	0	0	43.1	49	24	22	2	4	14	6	29	1	0	.283
Oliver, D.	7	1	2.88	54	0	0	9	0	0	72.0	67	24	23	5	4	16	2	48	3	0	.254
Rodriguez, F.	2	3	2.24	76★	0	0	69	r 0	62★	68.1	54	21	17	4	2	34	4	77	6	0	.216
Santana, E.	16	7	3.49	32	32	2	0	1	0	219.0	198	89	85	23	8	47	2	214	5	1	.237
Saunders, J.	17	7	3.41	31	31	1	0	0	0	198.0	187	82	75	21	6	53	2	103	3	0	.253
Serrano, A.	0	0	0.00	1	0	0	1	0	0	1.0	1	0	0	0	0	0	0	1	0	0	.250
Shields, S.	6	4	2.70	64	0	0	12	0	4	63.1	56	29	19	6	2	29	2	64	2	0	.236
Speier, J.	2	8	5.03	62	0	0	19	0	0	68.0	69	41	38	15	6	27	5	56	8	0	.261
Thompson, R.	0	0	22.50	2	0	0	1	0	0	2.0	4	5	5	0	0	2	0	1	1	0	.400
Weaver, J.	11	10	4.33	30	30	0	0	0	0	176.2	173	88	85	20	6	54	4	152	3	0	.254
TOTALS	100	62	3.99	162	162	7	155	10	66	1451.1	1455	697	644	160	63	457	32	1106	50	2	.261
OPP.	62	100	4.38	162	162	10	152	6	28	1434.1	1486	765	698	159	52	481	52	987	54	5	.268

WIN STREAK: 7; May 31-June 7

LOSING STREAK: 4; May 7-11

YEAR BY YEAR STATISTICAL REVIEW



113

ZUUS ANU	IELO D	AI IINI	u									
PLAYER	AVG	G	AB	R	н	TB	2B	3B	HR	RBI	SH	SF
Abreu, B.	.293	152	563	96	165	245	29	3	15	103	0	9
Aybar, E.	.312	137	504	70	157	213	23	9	5	58	12	5
Budde, R.	.000	3	3	0	0	0	0	0	0	0	0	0
Evans, T.	.286	11	7	2	2	2	0	0	0	1	0	0
Figgins, C.	.298	158	615	114	183	242	30	7	5	54	8	4
Guerrero, V.	.295	100	383	59	113	176	16	1	15	50	0	4
Hunter, T.	.299	119	451	74	135	229	26	1	22	90	0	5
Izturis, M.	.300	114	387	74	135	168	22	3	8	65	3	7
Kendrick H	291	105	37/	61	109	166	21	3	10	61	2	0

Aybar, E.	.312	137	504	70	157	213	23	9	5	58	12	5	5	30	1	54	14	7
Budde, R.	.000	3	3	0	0	0	0	0	0	0	0	0	0	0	0	2	0	0
Evans, T.	.286	11	7	2	2	2	0	0	0	1	0	0	0	0	0	2	0	0
Figgins, C.	.298	158	615	114	183	242	30	7	5	54	8	4	1	101★	0	114	42	17
Guerrero, V.	.295	100	383	59	113	176	16	1	15	50	0	4	1	19	3	56	2	1
Hunter, T.	.299	119	451	74	135	229	26	1	22	90	0	5	3	47	4	92	18	4
Izturis, M.	.300	114	387	74	135	168	22	3	8	65	3	7	5	35	2	41	13	5
Kendrick, H.	.291	105	374	61	109	166	21	3	10	61	2	0	4	20	1	71	11	4
Mathis, J.	.211	84	237	26	50	73	8	0	5	28	8	1	4	22	0	73	2	3
Matthews Jr.,	G250	103	316	44	79	114	19	2	4	50	0	2	2	40	2	74	4	1
Morales, K.	.306	152	566	86	173	322	43	2	34	108	0	8	2	46	10	117	3	7
Napoli, M.	.272	114	382	60	104	188	22	1	20	56	0	3	7	40	1	103	3	3
Pettit, C.	.286	10	7	2	2	2	0	0	0	0	0	0	0	0	0	1	0	0
Quinlan, R.	.243	54	115	13	28	39	5	0	2	14	0	0	0	5	0	30	1	1
Rivera, J.	.287	138	529	72	152	253	24	1	25	88	0	5	2	36	1	57	0	1
Rodriguez, S.	.200	12	25	4	5	11	0	0	2	4	0	1	0	3	0	7	0	0
Sandoval, F.	.182	5	11	2	3	1	0	0	0	0	0	0	0	0	0	3	0	0
Willits, R.	.213	49	80	16	17	19	2	0	0	6	6	1	0	5	0	17	5	1
Wilson, B.	.200	12	5	0	1	2	1	0	0	0	1	0	0	0	0	1	1	0
Wood, B.	.195	18	41	5	8	12	1	0	1	3	1	0	1	3	0	19	0	0
PITCHERS	.143	10	21	4	3	3	0	0	0	2	2	0	0	1	0	7	0	0
TOTALS	.285	162	5622	883	1604	2482	293	33	173	841	43	52	41	547	32	1054	148	63
OPP.	.272	162	5562	761	1513	2401	298	25	180	720	52	54	58	523	35	1062	128	39

2009 ANGELS DESIGNATED HITTERS

PLAYER	AVG	G	AB	R	н	TB	2B	3B	HR	RBI	SH	SF	HP	BB	IBB	SO	SB	CS
Abreu, B.	.314	14	51	12	16	22	6	0	0	13	0	0	0	12	0	8	1	0
Budde, R.	.000	1	1	0	0	0	0	0	0	0	0	0	0	0	0	1	0	0
Figgins, C.	.000	2	7	2	0	0	0	0	0	0	1	0	0	2	0	2	2	0
Guerrero, V.	.291	93	371	55	108	168	16	1	14	48	0	1	4	18	2	55	2	1
Hunter, T.	.429	4	14	4	6	15	0	0	3	4	0	0	0	2	0	1	0	0
Izturis, M.	.148	7	27	3	4	5	1	0	0	3	0	0	0	0	0	6	1	0
Kendrick, H.	.318	6	22	4	7	11	1	0	1	3	0	0	0	2	0	3	0	0
Mathis, J.	.200	4	5	0	1	1	0	0	0	1	0	0	0	0	0	2	0	
Matthews Jr.	.167	4	6	2	1	1	0	0	0	1	0	0	0	0	0	2	0	0
Napoli, M.	.359	18	64	10	23	38	6	0	3	11	0	0	0	8	0	13	1	1
Pettit, C.	.000	3	1	1	0	0	0	0	0	0	0	0	0	0	0	0	0	0
Quinlan, R.	.100	5	10	1	1	0	0	0	0	0	0	0	0	0	0	4	0	0
Rivera, J.	.395	10	43	9	17	30	1	0	4	9	0	0	0	2	0	2	0	0
TOTALS	200	152	617	104	104	202	21	- 1	35	02	- 2	- 1	- 1	A.C.	2	OF.		

2009 ANGELS PITCHING

																					OPP
PITCHER	w	L	ERA	G	GS	CG	GF	SHO	SV	IP	Н	R	ER	HR	НВ	BB	IBB	SO	WP	BK	AVG
Adenhart, N.	0	0	0.00	1	1	0	0	0	0	6.0	7	0	0	0	0	3	0	5	1	0	.292
Arredondo, J.	2	3	6.00	43	0	0	15	0	0	45.0	47	30	30	6	0	23	2	47	5	1	.269
Bell, T.	1	2	9.74	8	4	0	1	0	0	20.1	40	25	22	3	0	11	2	14	1	0	.412
Bulger, J.	6	1	3.56	65	0	0	20	0	1	65.2	46	26	26	7	1	30	1	68	5	0	.207
Davidson, D.	0	0	5.40	4	0	0	1	0	0	1.2	3	1	1	0	0	3	1	0	0	0	.375
Escobar, K.	0	1	3.60	1	1	0	0	0	0	5.0	4	2	2	0	1	4	0	5	0	0	.235
Fuentes, B.	1	5	3.93	65	0	0	57	0	48★	55.0	53	24	24	6	5	24	2	46	1	0	.254
Jepsen, K.	6	4	4.94	54	0	0	13	0	1	54.2	63	33	30	2	0	19	2	48	6	0	.292
Kazmir, S.	2	2	1.73	6	6	0	0	0	0	36.1	28	8	7	1	1	10	0	26	3	0	.212
Lackey, J.	11	8	3.83	27	27	1	0	1	0	176.1	177	84	75	17	9	47	1	139	6	0	.263
Loux, S.	2	3	5.86	18	6	0	7	0	0	58.1	84	42	38	4	4	19	0	19	3	0	.343
Mosebach, B.	0	0	7.71	3	0	0	1	0	0	2.1	4	3	2	0	1	3	1	8	0	0	.364
Moseley, D.	1	0	4.30	3	3	0	0	0	0	14.2	20	8	7	3	0	3	1	8	0	0	.323
O'Sullivan, S.	4	2	5.92	12	10	0	1	0	0	51.2	60	34	34	12	1	16	1	29	1	0	.296
Oliver, D.	5	1	2.71	63	1	0	9	0	0	73.0	61	22	22	5	5	22	8	65	7	0	.237
Ortega, A.	0	2	9.24	3	3	0	0	0	0	12.2	19	15	13	4	0	6	0	7	0	0	.345
Palmer, M.	11	2	3.93	40	13	1	10	0	0	121.1	105	55	53	12	4	55	2	69	5	0	.240
Rodriguez, F.	0	0	27.00	1	0	0	0	0	0	0.2	1	3	2	1	0	2	0	1	1	0	.250
Rodriguez, R.	0	1	5.58	18	0	0	6	0	0	30.2	47	22	19	4	1	9	1	10	1	0	.356
Santana, E.	8	8	5.03	24	23	2	0	2	0	139.2	159	83	78	24	10	47	4	107	4	0	.288
Saunders, J.	16	7	4.60	31	31	1	0	1	0	186.0	202	102	95	29	6	64	2	101	5	1	.279
Shields, S.	6	4	2.70	64	0	0	12	0	4	63.1	56	29	19	6	2	29	2	64	2	0	.236
Speier, J.	1	3	6.62	20	0	0	2	0	1	17.2	16	14	13	1	0	15	0	12	1	0	239
Thompson, R.	0	0	5.12	13	0	0	2	0	0	19.1	27	11	11	6	1	7	0	21	5	0	.329
Weaver, J.	16	8	3.75	33	33	4	0	2	0	211.0	196	91	88	26	4	66	3	174	3	0	.246
TOTALS	97	64	4.45	162	162	9	153	13	51	1445.0	1513	761	715	180	58	523	35	1062	67	2	.272
OPP.	65	97	5.01	162	162	6	156	6	32	1429.1	1604	883	796	173	41	547	32	1054	70	8	.285







2010 ANGELS BATTING

CLUB HISTORY YEAR BY YEAR STATISTICAL REVIEW

ZUTU ANG		HIII																				
PLAYER	AVG	G	AB		R	Н	TB		2B	3B	HR		RBI	SH	SF	HP	BB			SO	SB	CS
Abreu, B.	.255	154	573		38	146	249		41	1	20		78	0	5	2	87			132	24	10
Aldridge, C.	.077	5	13		0	1	3		0	1	0		1	0	0	0	0		0	5	0	0
Aybar, E.	.253	138	534		9	135	176		18	4	5		29	11	2	7	35		1	81	22	8
Bourjos, P.	.204	51	181	1	19	37	69)	6	4	6		15	3	1	2	6		0	40	10	3
Budde, R.	.400	6	10		2	4	8		1	0	1		3	0	0	0	1		0	5	0	0
Callaspo, A.	.249	58	213	2	21	53	67	7	8	0	2		13	1	1	1	12		1	13	2	2
Conger, H.	.172	13	29		2	5	8	3	1	1	0		5	0	0	0	5		0	9	0	0
Evans, T.	.000	1	1		0	0	C)	0	0	0		0	0	0	0	0		0	1	0	0
Frandsen, K.	.250	54	160	2	24	40	51	l	11	0	0		14	3	0	1	9		0	10	2	0
Hunter, T.	.281	152	573	7	76	161	266	5	36	0	23		90	0	5	7	61		6	106	9	12
Izturis, M.	.250	61	212		27	53	77		13	1	3		27	1	2	2	21		0	27	7	3
Kendrick, H.	.279	158	616		57	172	251		41	4	10		75	4	5	5	28		2	94	14	4
Mathis, J.	.195	68	205		9	40	57		6	1	3		18	3	3	1	-6		0	59	3	0
Matsui, H.	.274	145	482		55	132	221		24	1	21		84	0	4	1	67		6	98	0	1
McAnulty, P.	.136	9	22		2	3			0	0	1		2	0	0	0	2		0	11	0	0
Morales, K.	.290	51	193		29	56	94		5	0	11		39	0	1	5	12		3	31	0	1
Napoli, M.	.238	140	453		50	108	212		24	1	26		68	0	4	11	42			137	4	2
	.121	23	33		4	4	212		2	0	0		2	1	0	0	2		0	6	2	0
Quinlan, R.	.121	124	416		3	105	170		20	0	15		52	0	2	4	33		4	58	2	2
Rivera, J.				-	-																-	
Romine, A.	.091	5	11		0	1	. 1	-	0	0	0		0	1	0	0	0		0	4	0	0
Ryan, M.	.205	22	39		3	8	12	-	4	0	0		2	0	1	0	1		0	5	0	0
Trumbo, M.	.067	8	15		2	1	1	-	0	0	0		2	0	0	0	1		0	8	0	0
Willits, R.	.258	97	159	_	23	41	48		7	0	0		8	3	0	1	19		0	26	2	4
Wilson, B.	.229	40	96		2	22	40		6	0	4		15	2	0	0	8		0	23	0	0
Wood, B.	.146	81	226	2	20	33	47	7	2	0	4		14	8	1	2	6		0	71	1	0
PITCHERS	.087	9	23		4	2	2		0	0	0		0	1	0	0	2		0	10	0	0
TOTALS	.248	162	5488	68	31 1	L363	2142	2 2	76	19	155	6	56	42	37	52	466	2	8 1	070	104	52
OPP.	.256	162	5556	70)2 :	L422	2241	. 3	13	31	148	6	70	41	42	46	565	3	3 1	130	133	41
2010 ANG	EL C DE	CICK	IATED	шт	LED	e																
												_							_			
PLAYER	AVG	G	AB		R	Н	TB		2B	3B	HR	R	RBI	SH	SF	HP	BB			SO	SB	CS
Abreu, B.	.143	17	70		5	10	14		4	0	0		5	0	0	0	6		0	17	0	1
Aybar, E.	1.000	1	1		1	1	1	-	0	0	0		0	0	0	0	0		0	0	1	0
Conger, H.	.000	1	1		0	0	C		0	0	0		0	0	0	0	0		0	1	0	0
Hunter, T.	.135	9	37		1	5	6		1	0	0		3	0	0	0	3		0	5	0	0
Izturis, M.	.000	3	8		0	0	C)	0	0	0		1	1	1	0	1		0	2	0	0
Mathis, J.	.000	1	1		0	0	C)	0	0	0		0	0	0	0	0		0	1	0	0
Ryan, M.	.000	1	1		0	0	C)	0	0	0		0	0	0	0	0		0	0	0	0
Matsui, H.	.263	120	418	4	16	110	181	L	21	1	16		61	0	4	1	60		4	88	0	1
McAnulty	.250	1	4		1	1	4	1	0	0	1		2	0	0	0	0		0	3	0	0
Napoli, M.	.000	2	3		1	0	C)	0	0	0		0	0	0	0	0		0	3	0	0
Quinlan, R.	.000	3	3		0	0	C)	0	0	0		0	0	0	0	0		0	1	0	0
Rivera, J.	.125	3	8		0	1	2	2	1	0	0		0	0	0	0	1		0	3	0	0
Trumbo, M.	.000	1	1		0	0	C		0	0	0		0	0	0	0	0		0	0	0	0
Willits, R.	.000	10	2		3	0	C		0	0	0		0	1	0	0	0		0	0	0	0
Wilson, B.	1.000	1	1		0	1	1		ō	0	0		0	ō	0	0	ő		0	0	0	0
TOTALS	.231	153	559	5	i9	129	209		27	1	17		72	2	5	1	71			122	1	2
				-						-			-	-	_	-	-				-	_
2010 ANG	iELS PI	CHI	NG																			
																						OPP
PITCHER	W	L	ERA	G	GS	CG	GF S	SHO	SV		P	Н	R	ER	HR	НВ	ВВ	IBB	SO	WP	BK	AVG
Bell, T.	2	5	4.72	25	7	0	8	0	0	61.	0	77	35	32	2	1	21	2	45	5	0	.312
Bulger, J.	0	0	4.88	25	0	0	5	0	0	24.	0	25	14	13	3	2	15	0	25	1	0	.269
Cassevah, B.	1	2	3.15	16	0	0	9	0	0	20.		23	11	7	0	1	8	2	8	1	0	.277
Fuentes,B.	4	1	3.52	39	ō	ō	33	ō	23	38.		28	17	15	5	1	18	1	39	2	1	.201
Haren, D.	5	4	2.87	14	14	1	0	0	0	94.	0	84	31	30	8	2	25	2	75	4	1	.237
Jepsen, K.	2	4	3.97	68	0	0	4	0	0	59.		54	26	26	2	2	29	5	61	8	0	.250
Kazmir, S.	9	15	5.94	28	28	0	o o	0	0	150.		158	103	99	25	12	79	2	93	6	0	.271
Kohn, M.	2	0	2.11	24	0	0	8	0	1	21.		17	5	5	0	0	16	1	20	0	0	.227
O'Sullivan, S.	1	0	2.08	5	1	0	2	0	0	13.		7	3	3	1	0	4	2	6	0	0	.156
Palmer, M.	1	2	4.54	14	1	0	3	0	0	33.		38	20	17	1	1	20	1	17	2	0	.281
Pineiro, J.	10	7	3.84	23	23	3	0	1	0	152.	_	155	66	65	15	1	34	6	92	4	0	.261
Rodney, F.	4	3	4.24	72	23	0	30	0	14	68.		70	33	32	4	5	35	1	53	4	0	.263
	1	3	4.24	43	0	0	14	0	0	47.		46	23	23	5	5 1	35 26	3	36	8	1	.254
Rodriguez, F.	0	0	4.50	43	0	0		0	0	47.	-	46 1		23 1	0	1	26	0		0	0	.254
Rodriguez, R.				_		-	1				-	_	1	_	-	-	-		1			
Santana, E.	17	10	3.92	33	33	4	0	1	0	222.		221	104	97	27	12	73	2	169	11	1	.259
Saunders, J.	6	10	4.62	20	20	2	0	1	0	120.		135	70	62	14	1	45	1	64	3	0	.290
Shields, R.	0	3	5.28	43	1	0	17	0	0	46.		45	31	27	6	2	34	1	39	7	0	.254
Stokes, B.	0	0	8.10	16	0	0	6	0	0	16.		26	18	15	4	1	16	1	16	2	0	.361
Thompson, R.		0	1.37	13	0	0	7	0	0	19.		12	4	3	2	0	4	0	15	4	0	.171
Walden, J.	0	1	2.35	16	0	0	5	0	1	15.		13	4	4	1	0	7	0	23	1	1	.224
Weaver, J.	13	12	3.01	34	34	0	0	0	0	224.	1	187	83	75	23	0	54	0	2337	k 7	11	.222
TOTALC	90			163		10			20													256

39 1449.1 1422 702 651 148 46 565

9 42 1453.0 1363 681 632 155 52 466

.256

.248

6

33 1130 80

28 1070 44

TOTALS

WIN STREAK: 6; June 2-7

OPP.

80 82 4.04 162 162 10 152

82 80

5 157

LOSING STREAK: 7; Apr. 30-May 6

3.91 162 162

YEAR BY YEAR STATISTICAL REVIEW



		ATT	

PLAYER	AVG	G	AB	R	Н	ТВ	2B	3B	HR	RBI	SH	SF	HP	ВВ	IBB	SO	SB	CS
Abreu, B.	.253	142	502	54	127	183	30	1	8	60	1	3	1	78	5	113	21	5
Amarista, A.	.154	23	52	2	8	13	3	1	0	5	1	1	0	2	0	8	0	0
Aybar, E.	.279	143	556	71	155	234	33	8	10	59	9	3	6	31	1	68	30	6
Bourjos, P.	.271	147	502	72	136	220	26	11	12	43	7	1	10	32	0	124	22	9
Branyan, R.	.185	37	65	7	12	26	2	0	4	12	0	1	0	11	0	21	2	0
Callaspo, A.	.288	141	475	54	137	178	23	0	6	46	0	2	1	58	8	48	8	1
Chatwood, T.	.667	27	3	1	2	2	0	0	0	0	2	0	0	0	0	0	0	0
Conger, H.	.209	59	177	14	37	63	8	0	6	19	2	0	1	17	2	37	0	0
Haren, D.	.333	35	3	0	1	1	0	0	0	1	1	0	0	0	0	1	0	0
Hunter, T.	.262	156	580	80	152	249	24	2	23	82	0	3	4	62	2	125	5	7
Izturis, M.	.276	122	449	51	124	174	35	0	5	38	0	4	8	33	3	65	9	6
Kendrick, H.	.285	140	537	86	153	249	30	6	18	63	3	0	10	33	3	119	14	6
Mathis, J.	.174	93	247	18	43	64	12	0	3	22	14	3	2	15	2	75	1	2
Moore, J.	.125	8	8	3	1	1	0	0	0	0	0	0	0	0	0	2	0	0
Navarro, E.	.200	8	10	1	2	3	1	0	0	0	1	0	0	1	0	1	0	0
Pettit, C.	.000	1	0	0	0	0	0	0	0	0	0	0	0	0	0	0	0	0
Pineiro, J.	.000	27	5	0	0	0	0	0	0	0	1	0	0	0	0	4	0	0
Romine, A.	.125	10	16	2	2	2	0	0	0	0	1	0	0	1	0	6	1	0
Santana, E.	.500	33	2	0	1	1	0	0	0	0	0	0	0	0	0	1	0	0
Trout, M.	.220	40	123	20	27	48	6	0	5	16	0	1	2	9	0	30	4	0
Trumbo, M.	.254	149	539	65	137	257	31	1	29	87	0	4	5	25	6	120	9	4
Velazquez, G.	.500	4	6	0	3	3	0	0	0	1	0	1	0	0	0	0	0	0
Weaver, J.	.000	33	4	0	0	0	0	0	0	0	0	0	0	0	0	1	0	0
Wells, V.	.218	131	505	60	110	208	15	4	25	66	0	3	1	20	0	86	9	4
Willits, R.	.045	22	22	0	1	2	1	0	0	1	2	0	0	4	0	7	0	0
Wilson, B.	.189	57	111	5	21	32	8	0	1	8	4	2	0	10	1	16	0	2
Wood, B.	.143	6	14	1	2	3	1	0	0	0	1	0	0	0	0	8	0	0
PITCHERS	.235	9	17	1	4	4	0	0	0	1	4	0	0	0	0	7	0	0
TOTALS	.253	162	5513	667	1394	2216	289	34	155	629	50	32	51	442	33	1086	135	52

2011 ANGELS DESIGNATED HITTERS

PLAYER	AVG	G	AB	R	н	ТВ	2B	3B	HR	RBI	SH	SF	HP	BB	IBB	so	SB	CS
Abreu, B.	.247	108	397	40	98	137	19	1	6	47	1	3	0	61	3	83	16	5
Branyan, R.	.156	13	32	3	5	8	0	0	1	3	0	0	0	7	0	11	2	0
Conger, H.	.000	1	2	0	0	0	0	0	0	0	0	0	0	0	0	1	0	0
Hunter, T.	.246	19	65	17	16	36	3	1	5	13	0	1	1	15	0	18	0	1
Izturis, M.	.244	12	45	4	11	13	2	0	0	2	0	0	0	2	0	9	1	1
Mathis, J.	.000	2	2	0	0	0	0	0	0	0	0	0	0	0	0	0	0	0
Trout, M.	.000	1	1	0	0	0	0	0	0	0	0	0	0	0	0	1	0	0
Wells, V.	.231	7	26	4	6	15	1	1	2	5	0	0	0	5	0	3	0	0
Wilson, B.	.000	2	3	0	0	0	0	0	0	0	0	0	0	1	0	0	0	0
TOTALS	.237	153	573	68	136	209	25	3	14	70	1	4	1	87	3	126	19	7

2011 ANGELS PITCHING

OPP.

																					OPP
PITCHER	W	L	ERA	G	GS	CG	GF	SHO	SV	IP	Н	R	ER	HR	НВ	BB	IBB	SO	WP	BK	AVG
Bell, T.	1	1	3.41	19	0	0	14	0	0	34.1	39	14	13	2	1	10	1	17	2	0	.291
Bulger, J.	0	1	0.96	5	0	0	4	0	0	9.1	6	4	1	2	0	10	1	7	0	0	.182
Cassevah, B.	1	1	2.72	30	0	0	6	0	0	39.2	28	12	12	1	1	19	2	24	3	0	.207
Chatwood, T.	6	11	4.75	27	25	0	0	0	0	142.0	166	81	75	14	6	71	4	74	3	1	.303
Downs, S.	6	3	1.34	60	0	0	10	0	1	53.2	39	11	8	3	0	15	3	35	2	0	.199
Haren, D.	16	10	3.17	35	34	4	1	3	0	238.1	211	91	84	20	5	33	1	192	6	0	.235
Jepsen, K.	1	2	7.62	16	0	0	5	0	0	13.0	21	11	11	2	1	9	4	6	5	0	.375
Kazmir, S.	0	0	27.00	1	1	0	0	0	0	1.2	5	5	5	1	2	2	0	0	0	1	.500
Kohn, M.	0	1	7.30	14	0	0	7	0	1	12.1	14	10	10	6	1	9	0	9	1	0	.280
Palmer, M.	1	1	5.74	3	3	0	0	0	0	15.2	19	11	10	0	1	4	0	7	0	0	.306
Pineiro, J.	7	7	5.13	27	24	0	2	0	0	145.2	182	90	83	16	2	38	3	62	2	0	.311
Ramirez, H.	1	0	6.00	12	0	0	3	0	0	9.0	16	7	6	1	0	2	0	4	1	0	.432
Richards, G.	0	2	5.79	7	3	0	2	0	0	14.0	16	11	9	4	0	7	0	9	2	0	.291
Rodney, F.	3	5	4.50	39	0	0	15	0	3	32.0	26	18	16	1	3	28	0	26	2	0	.224
Rodriguez, F.	0	0	4.61	10	0	0	4	0	0	13.2	13	7	7	2	0	5	0	7	0	0	.241
Santana, E.	11	12	3.38	33	33	4	0	1	0	228.2	207	95	86	26	8	72	4	178	10	1	.241
Takahashi, H.	4	3	3.44	61	0	0	18	0	2	68.0	58	30	26	7	0	25	8	52	1	0	.232
Thompson, R.	1	3	3.00	44	0	0	16	0	0	54.0	46	18	18	5	0	20	0	56	1	1	.224
Walden, J.	5	5	2.98	62	0	0	42	0	32	60.1	49	22	20	3	1	26	3	67	6	0	.223
Weaver, J.	18	8	2.41	33	33	4	0	2	0	235.2	182	65	63	20	3	56	0	198	8	0	.212
Williams, J.	4	0	3.68	10	6	0	1	0	0	44.0	45	20	18	6	1	15	0	28	0	0	.269
TOTALS	86	76	3.57	162	162	12	150	11	39	1465.0	1388	633	581	142	36	476	34	1058	55	4	.251
OPP.	76	86	3.73	162	162	7	155	11	31	1456.2	1394	667	603	155	51	442	33	1086	48	5	.253

WIN STREAK: 6; Aug. 18-24

LOSING STREAK: 6; June 4-10







CLUB HISTORY YEAR BY YEAR STATISTICAL REVIEW

2012 ANG	ELS B	ATTIN	G															
PLAYER	AVG	G	AB	R	н	ТВ	2B	3B	HR	RBI	SH	SF	HP	ВВ	IBB	so	SB	CS
Abreu, B.	.208	8	24	1	5	8	3	0	0	5	0	1	0	2	0	5	0	0
Amarista, A.	.000	1	0	1	0	0	0	0	0	0	0	0	0	0	0	0	0	0
Aybar, E.	.290	141	517	67	150	215	31	5	8	45	7	2	5	22	1	61	20	4
Bourjos, P.	.220	101	168	27	37	53	7	0	3	19	6	3	3	15	0	44	3	1
Calhoun, K.	.174	21	23	2	4	5	1	0	0	1	0	0	0	2	1	6	1	0
Callaspo, A.	.252	138	457	55	115	165	20	0	10	53	3	4	0	56	1	59	4	3
Conger, H.	.167	7	18	0	3	3	0	0	0	1	1	1	1	1	0	0	0	0
Haren, D.	.000	31	4	0	0	0	0	0	0	0	3	0	0	0	0	2	0	0
Hester, J.	.212	39	85	14	18	28	1	0	3	4	1	0	1	8	0	25	0	0
Hunter, T.	.313	140	534	81	167	241	24	1	16	92	1	3	8	38	1	133	9	1
Iannetta, C.	.240	79	221	27	53	88	6	1	9	26	0	1	2	29	0	60	1	3
Izturis, M.	.256	100	289	35	74	91	11	0	2	20	3	0	2	25	0	38	17	2
Kendrick, H.	.287	147	550	57	158	220	32	3	8	67	6	5	4	29	1	115	14	6
Langerhans, R.		2	1	0	0	0	0	0	0	0	1	0	0	0	0	1	0	0
Morales, K.	.273	134	484	61	132	226	26	1	22	73	0	3	4	31	1	116	0	1
Pujols, A.	.285	154	607	85	173	313	50	0	30	105	0	6	5	52	16	76	8	1
Richards, G.	.000	30	2	0	0	0	0	0	0	0	0	0	0	0	0	1	0	0
Romine, A.	.412	12	17	2	7	7	0	0	0	1	1	0	0	3	0	3	1	0
Santana, E.	.000	30	4	0	0	0	0	0	0	0	1	0	0	0	0	4	0	0
Segura, J.	.000	1	3	0	0	0	0	0	0	0	0	0	0	0	0	0	2	0
Trout, M.	.326	139	559	129	182	315	27	8	30	83	0	7	6	67	4	139	49	5
Trumbo, M.	.268	144	544	66	146	267	19	3	32	95	0	2	4	36	3	153	4	5
Weaver, J.	.500	30	2	1	1	1	0	0	0	0	0	0	0	1	0	1	0	0
Wells, V.	.230	77	243	36	56	98	9	0	11	29	0	2	1	16	0	35	3	1
Williams, J.	.250	32	4	1	1	2	1	0	0	0	0	0	0	0	0	0	0	0
Wilson, B.	.211	75	171	19	36	50	5	0	3	13	13	1	1	15	0	33	0	0
Wilson, C.	.000	34	5	0	0	0	0	0	0	0	0	0	0	1	0	1	0	0
PITCHERS	.100	10	20	2	2	3	1	0	0	0	4	0	0	2	0	8	0	0
TOTALS	.274	162	5536	767	1518	2396	273	22	187	732	47	41	47	449	29	1113	134	33
OPP.	.246	162	5434	699	1339	2191	250	22	186	661	31	45	40	483	20	1157	127	41
2012 ANG	FLSD	FSIGN	ATFD H	HTTF	RS													
PLAYER	AVG	G	AB	R	Н	ТВ	2B	3B	HR	RBI	SH	SF	НР	ВВ	IBB	so	SB	cs
Bourjos, P.	.000	1	1	0	0	0	0	0	0	0	0	0	0	0	0	0	0	0

PLAYER	AVG	G	AB	R	Н	TB	2B	3B	HR	RBI	SH	SF	HP	BB	IBB	SO	SB	CS
Bourjos, P.	.000	1	1	0	0	0	0	0	0	0	0	0	0	0	0	0	0	0
Calhoun, K.	.000	1	1	0	0	0	0	0	0	0	0	0	0	0	0	0	0	0
Hunter, T.	.381	6	21	4	8	11	0	0	1	3	0	0	0	1	0	3	1	0
Morales, K.	.271	92	365	54	99	167	17	0	17	53	0	2	3	20	0	91	0	0
Pujols, A.	.246	34	134	16	33	58	13	0	4	19	0	0	0	10	2	21	0	0
Trumbo, M.	.310	22	84	10	26	48	3	2	5	16	0	0	3	6	0	24	2	0
Wilson, B.	.000	1	1	0	0	0	0	0	0	0	0	0	0	0	0	0	0	0
TOTALC	272	450				204		-			•	-	_	~-	•	420	•	•

2012 ANGELS PITCHING

																					OPP
PITCHER	W	L	ERA	G	GS	CG	GF	SHO	SV	IP	Н	R	ER	HR	НВ	BB	IBB	SO	WP	BK	AVG
Carpenter, D.	1	2	4.76	28	0	0	12	0	0	39.2	42	21	21	6	0	17	0	28	2	0	.276
Cassevah, B.	1	0	7.20	4	0	0	0	0	0	5.0	5	4	4	2	1	6	1	2	0	0	.263
Downs, S.	1	1	3.15	57	0	0	11	0	9	45.2	43	17	16	3	0	17	2	32	1	0	.246
Enright, B.	0	0	14.73	3	0	0	2	0	0	3.2	7	6	6	1	0	1	0	0	0	0	.368
Frieri, E.	4	2	2.32	56	0	0	46	0	23	54.1	26	15	14	7	5	26	0	80	1	0	.140
Geltz, S.	0	0	4.50	2	0	0	2	0	0	2.0	2	1	1	0	0	3	0	1	0	0	.286
Greinke, Z.	6	2	3.53	13	13	0	0	0	0	89.1	80	35	35	11	2	26	0	78	4	0	.242
Haren, D.	12	13	4.33	30	30	1	0	1	0	176.2	190	95	85	28	3	38	3	142	5	1	.275
Hawkins, L.	2	3	3.64	48	0	0	7	0	1	42.0	45	20	17	5	0	13	1	23	0	0	.280
Isringhausen, J.	3	2	4.14	50	0	0	17	0	0	45.2	44	22	21	7	0	19	3	31	3	0	.251
Jepsen, K.	3	2	3.02	49	0	0	11	0	2	44.2	39	17	15	3	2	12	1	38	1	0	.244
Maronde, N.	0	0	1.50	12	0	0	1	0	0	6.0	6	1	1	0	0	3	0	7	0	0	.261
Mills, B.	1	0	0.00	1	1	0	0	0	0	5.0	3	0	0	0	0	0	0	6	0	0	.167
Pauley, D.	0	1	4.35	5	0	0	3	0	0	10.1	16	6	5	1	0	3	1	4	0	0	.356
Richards, G.	4	3	4.69	30	9	0	4	0	1	71.0	77	46	37	7	3	34	1	47	2	0	.280
Santana, E.	9	13	5.16	30	30	1	0	1	0	178.0	165	109	102	39	9	61	2	133	4	0	.239
Takahashi, H.	0	3	4.93	42	0	0	9	0	0	42.0	39	24	23	6	0	10	1	41	0	0	.242
Taylor, A.	0	0	11.57	3	0	0	2	0	0	2.1	3	3	3	0	0	4	0	0	1	0	.300
Thompson, R.	0	1	15.43	2	0	0	2	0	0	2.1	5	4	4	1	0	1	0	3	0	0	.417
Walden, J.	3	2	3.46	45	0	0	20	0	1	39.0	35	15	15	3	0	18	1	48	7	0	.229
Weaver, J.	20	5	2.81	30	30	3	0	2	0	188.2	147	63	59	20	4	45	0	142	2	0	.214
Williams, J.	6	8	4.58	32	15	1	7	1	1	137.2	139	73	70	17	5	35	1	98	1	0	.263
Wilson, C.	13	10	3.83	34	34	0	0	0	0	202.1	181	102	86	19	6	91	2	173	4	1	.239
TOTALS	89	73	4.02	162	162	6	156	16	38	1433.1	1339	699	640	186	40	483	20	1157	38	2	.246
OPP.	73	89	4.50	162	162	5	157	13	35	1425.0	1518	767	713	187	47	449	29	1113	62	5	.274

WIN STREAK: 8; May 22-29

LOSING STREAK: 5; Apr. 22-27

YEAR BY YEAR STATISTICAL REVIEW



201	13	AN	GEL	SB	ATT	ING

PLAYER	AVG	G	AB	R	н	TB	2B	3B	HR	RBI	SH	SF	HP	BB	IBB	SO	SB	CS
Aybar, E.	.271	138	550	68	149	210	33	5	6	54	8	5	3	23	1	59	12	7
Bourjos, P.	.274	55	175	26	48	66	3	3	3	12	4	1	6	10	0	43	6	0
Calhoun, K.	.282	58	195	29	55	90	7	2	8	32	0	5	1	21	0	41	2	2
Callaspo, A.	.252	86	294	32	74	102	13	0	5	36	3	5	0	34	2	22	0	2
Conger, H.	.249	92	233	23	58	94	13	1	7	21	0	1	4	17	2	61	0	1
Cousins, S.	.000	7	4	1	0	0	0	0	0	0	0	0	0	1	0	3	0	0
Cowgill, C.	.231	50	91	11	21	34	3	2	2	8	3	0	0	5	0	27	1	0
Field, T.	.154	15	26	4	4	4	0	0	0	0	0	0	0	1	0	7	0	0
Green, G.	.280	40	125	16	35	48	8	1	1	16	0	1	1	10	0	38	0	0
Hamilton, J.	.250	151	576	73	144	249	32	5	21	79	0	9	4	47	4	158	4	0
Harris, B.	.206	44	107	14	22	38	4	0	4	9	2	1	1	6	0	29	0	1
Hawpe, B.	.185	17	27	2	5	5	0	0	0	2	0	0	0	5	0	14	0	0
Hester, J.	.000	1	0	1	0	0	0	0	0	0	0	0	0	1	0	0	0	0
Iannetta, C.	.225	115	325	40	73	121	15	0	11	39	0	4	2	68	2	100	0	1
Jimenez, L.	.260	34	104	15	27	33	6	0	0	5	0	1	3	2	0	28	0	2
Kendrick, H.	.297	122	478	55	142	210	21	4	13	54	3	3	6	23	5	89	6	3
Navarro Jr, E.	.250	4	4	0	1	1	0	0	0	1	0	0	0	2	0	1	1	0
Nelson, C.	.220	33	109	10	24	38	1	2	3	18	0	1	1	8	0	36	2	1
Pujols, A.	.258	99	391	49	101	171	19	0	17	64	0	7	5	40	8	55	1	1
Romine, A.	.259	47	108	9	28	31	3	0	0	10	6	1	1	7	0	24	1	0
Shuck, J.	.293	129	437	60	128	160	20	3	2	39	6	7	1	27	0	54	8	4
Trout, M.	.323	157	589	109★	190	328	39	9	27	97	0	8	9	110★	10	136	33	7
Trumbo, M.	.234	159	620	85	145	281	30	2	34	100	0	4	0	54	6	184	5	2
PITCHERS	.100	13	20	1	2	2	0	0	0	0	2	0	0	1	0	12	0	0
TOTALS	.264	162	5588	733	1476	2316	270	39	164	696	37	64	48	523	40	1221	82	34
OPP	261	162	5646	727	1475	2204	286	21	167	689	27	25	45	533	36	1200	121	35

2013 ANGELS DESIGNATED HITTERS

PLAYER	AVG	G	AB	R	Н	TB	2B	3B	HR	RBI	SH	SF	HP	BB	IBB	SO	SB	CS
Callaspo, A.	.000	1	3	0	0	0	0	0	0	0	0	0	0	0	0	0	0	0
Conger, H.	.333	3	9	1	3	3	0	0	0	1	0	0	0	1	0	1	0	0
Hamilton, J.	.315	37	146	22	46	78	7	3	7	23	0	1	0	17	2	46	1	0
Jimenez, L.	.000	1	3	0	0	0	0	0	0	0	0	0	0	0	0	0	0	0
Kendrick, H.	.176	4	17	2	3	5	2	0	0	0	0	0	0	0	0	3	0	0
Nelson, C.	.500	1	4	0	2	0	0	0	0	1	0	0	0	0	0	2	0	0
Pujols, A.	.271	65	266	30	72	111	15	0	8	35	0	1	3	27	7	39	1	0
Shuck, J.	.286	16	56	6	16	21	2	0	1	5	0	2	0	5	0	12	1	0
Trout, M.	.103	9	29	3	3	4	1	0	0	2	0	0	0	11	1	13	1	0
Trumbo, M.	.203	17	69	8	14	25	2	0	3	23	0	0	0	7	1	22	0	0
TOTALS	.264	152	602	73	159	249	29	2	19	81	0	4	3	69	11	138	4	0

2013 ANGELS PITCHING

																					OPP
PITCHER	W	L	ERA	G	GS	CG	GF	SHO	SV	IP	Н	R	ER	HR	НВ	BB	IBB	SO	WP	BK	AVG
Blanton, J.	2	14	.604	28	20	0	7	0	0	132.2	180	96	89	29	4	34	4	108	9	0	.317
Boshers, B.	0	0	4.70	25	0	0	1	0	0	15.1	13	8	8	0	1	8	1	13	0	0	.241
Brasier, R.	0	0	2.00	7	0	0	7	0	0	9.0	7	2	2	1	0	4	0	7	0	0	.233
Buckner, B.	1	0	4.67	7	2	0	4	0	0	17.1	17	9	9	5	1	7	0	7	2	0	.270
Burnett, S.	0	0	0.93	13	0	0	1	0	0	9.2	9	1	1	1	0	4	0	7	1	0	.265
Carpenter, D.	0	0	108.00	1	0	0	0	0	0	0.1	2	4	4	1	0	2	0	1	1	0	.667
Coello, R.	2	2	3.71	16	0	0	8	0	1	17.0	14	7	7	1	0	8	0	23	0	0	.219
De La Rosa, D.	6	1	2.86	75	0	0	20	0	2	72.1	56	25	23	3	1	28	2	65	6	0	.219
Downs, S.	2	3	1.84	43	0	0	3	0	0	29.1	26	7	6	1	2	11	2	22	1	0	.243
Enright, B.	0	2	12.96	4	2	0	1	0	0	8.1	12	12	12	2	0	7	0	6	1	0	.333
Frieri, E.	2	4	3.80	67	0	0	51	0	37	68.2	55	29	29	11	3	30	1	98	1	0	.216
Gutierrez, J.	1	4	5.19	28	0	0	4	0	0	26.0	16	15	3	0	12	1	2	28	2	0	.255
Hanson, T.	4	3	5.42	15	13	0	1	0	0	73.0	83	47	44	10	3	30	3	56	6	0	.286
Jepsen, K.	1	3	4.50	45	0	0	7	0	0	36.0	41	21	18	3	1	14	4	36	2	0	.283
Kohn, M.	1	4	3.74	63	0	0	13	0	0	53.0	42	22	22	7	3	28	3	52	4	0	.212
Lowe, M.	1	0	9.26	11	0	0	2	0	0	11.2	11	12	12	1	0	11	1	7	2	0	.256
Maronde, N.	0	0	6.75	10	0	0	2	0	0	5.1	4	6	4	1	0	8	1	5	1	0	.200
Rasmus, C.	1	1	4.20	16	0	0	4	0	0	15.0	16	9	7	2	0	10	2	14	0	1	.262
Richards, G.	7	8	4.16	47	17	1	6	0	1	145.0	151	73	67	12	1	44	4	101	11	0	.269
Roth, M.	1	1	7.20	15	1	0	5	0	0	20.0	24	16	16	0	1	6	0	17	2	0	.300
Shoemaker, M.	0	0	0.00	1	1	0	0	0	0	5.0	2	0	0	0	0	2	0	5	1	0	.118
Stange, D.	0	1	16.20	3	0	0	3	0	0	1.2	2	3	3	1	0	2	0	1	0	0	.286
Vargas, J.	9	8	4.02	24	24	3	0	2	0	150.0	162	68	67	17	5	46	2	109	0	1	.276
Weaver, J.	11	8	3.27	24	24	0	0	0	0	154.1	139	58	56	17	7	37	0	117	2	0	.237
Williams, J.	9	10	4.57	37	25	0	8	0	0	169.1	181	93	86	23	4	55	2	107	5	0	.272
Wilson, C.	17	7	3.39	33	33	0	0	0	0	212.1	200	93	80	15	8	85	3	188	14	2	.246
TOTALS	78	84	4.23	162	162	4	158	12	41	1457.2	1475	737	685	167	45	533	36	1200	74	4	.261
OPP.	84	78	4.05	162	162	4	158	8	43	1461.0	1476	733	658	164	48	523	40	1221	51	4	.264

WIN STREAK: 8; May 18-26

LOSING STREAK: 6; July 26-31







CLUB HISTORY YEAR BY YEAR STATISTICAL REVIEW

eckham, G. 268	LAYER	AVG	G	AB	R	Н	ТВ	2B	3B	HR	RBI	SH	SF	HP	BB	so	SB	CS	0
peach, B. 187 27 75 6 14 22 2 0 0 2 7 0 0 2 0 2 19 3 0 0 1 19 3 0 0 1 10 10 10 14 1 1 1 1 1 1 1 1 1 1 1	ybar, E.	.278	156	589	77	164	223	30	4	7	68	3	8	5	36	62	16	9	.70
usk, i. 200 5 5 5 0 1 1 1 0 0 0 0 0 0 0 0 0 0 0 2 0 0 2 0 0 3 3 1 1 0 0 0 0 0 0 0 0 0 0 0 2 0 0 0 0 2 0 0 0 0 2 0 0 0 0 3 2 0 0 0 0										_									.7
alhoun, K. 272 127 493 99 134 222 31 3 17 58 2 2 2 38 104 5 5 3 109 mpan, T. 333 18 15 6 5 5 5 0 0 0 0 2 2 0 0 0 0 6 0 1 109 mpan, T. 333 18 15 6 5 5 5 0 0 0 0 0 2 0 0 0 0 6 0 0 1 109 mpan, T. 333 18 15 6 5 5 5 0 0 0 0 0 0 0 0 0 0 0 0 0 0 0																			.49
Impanant, T. 333 18 15 6 5 5 5 0 0 0 0 2 0 0 0 0 0 0 6 0 0 1 0 0 0 0 0 0 0 0 0 0																			.5
Different in the content of the cont																			.7
Degil C. 250 106 260 37 65 92 10 1 5 21 2 0 5 26 74 4 0 0 0 0 0 0 0 0 0 0 0 0 0 0 0 0 0																		_	.6
con, C.									-			_	-					_	.6
eese, D. 260 134 462 53 120 177 25 1 10 55 0 5 6 38 124 1 1 3 meren, G. 273 43 99 7 27 35 5 0 1 11 0 55 0 5 6 38 124 1 1 3 amilton, J. 263 89 338 44 3 89 140 21 0 10 44 0 6 5 52 0 2 20 18 3 0 3 anex, R. 157 57 166 16 26 44 5 2 2 0 7 43 0 5 8 54 108 3 3 0 anex, R. 157 57 166 16 26 44 5 2 2 0 7 43 0 5 8 54 10 1 3 0 0 anex, R. 157 57 166 16 26 44 5 2 2 0 7 43 0 5 8 54 10 1 1 4 3 0 0 anex, R. 157 57 166 16 26 44 5 2 2 3 21 0 0 1 0 2 2 0 2 0 1 1 4 8 10 1 1 4 3 0 0 anex, R. 157 57 166 16 26 44 5 2 2 3 2 1 1 0 0 1 0 2 2 1 0 1 1 0 23 1 43 3 0 0 anex, R. 157 57 166 16 26 44 5 2 2 3 2 1 1 0 1 0 2 2 2 0 1 2 0 1 1 4 8 10 1 1 4 2 1 0 1 1 1 1 1 1 1 1 1 1 1 1 1 1 1 1 1																			.6
reen, G. 273																			.7
smilton, J. 263 89 338 43 89 140 21 0 10 0 44 0 6 5 32 108 3 3 annetts, C. 252 108 33 3 anetts, C. 252 108 33 6 41 77 120 22 0 7 43 0 5 8 554 91 3 0 anet, R. 157 57 166 16 26 44 5 2 3 21 0 1 1 0 23 43 3 2 anet, R. 157 57 166 16 26 44 5 2 0 3 21 0 1 0 0 23 43 3 2 anet, R. 157 57 166 16 26 44 5 2 0 3 21 0 1 0 0 23 43 3 2 anet, R. 157 57 166 17 85 181 245 33 5 7 75 3 2 2 4 48 110 14 5 5 5 5 5 5 7 75 3 2 2 4 78 110 1 1 0 3 2 3 43 3 2 anet, R. 157 57 166 17 85 181 245 33 5 7 75 3 2 2 4 48 110 1 4 5 5 5 5 5 5 7 75 3 2 2 4 78 110 1 1 1 1 2 3 3 2 3 0 0 0 1 3 3 0 0 0 0 1 3 2 7 1 3 3 3 3 3 0 0 0 0 1 0 0 0 0 0 1 3 2 7 1 1 3 3 3 1 1 2 2 0 0 0 1 3 2 7 1 1 3 3 3 1 1 2 2 0 0 1 1 1 1 1 1 1 1 1 1 1 1 1 1	eese, D.									10									.7
ments, C. 252 108 306 41 77 120 22 0 7 43 0 5 8 54 91 3 0 0 anez, R. 157 57 166 16 26 44 5 2 3 3 11 0 1 0 23 43 3 3 2 anez, R. 157 57 166 16 26 44 5 2 3 3 5 7 75 3 21 0 1 0 23 43 3 3 2 anez, R. 152 57 57 166 16 26 44 5 2 3 3 5 7 75 3 2 1 0 1 0 2 3 157 66 16 2 4 4 13 15 5 2 0 0 5 5 5 1 2 7 7 18 1 1 10 14 5 5 5 5 5 5 5 1 2 7 7 18 5 1 1 2 5 5 5 5 5 5 1 2 2 7 7 18 1 1 1 1 1 1 1 1 1 1 1 1 1 1 1 1	reen, G.	.273		99				5		-			2	-	2		-	4	.6
anez, R. 157 57 166 16 26 444 5 2 3 21 0 1 1 0 22 34 33 3 2 nemera, L. 157 57 166 16 26 444 5 2 3 21 0 1 1 0 12 0 2 0 2 0 3 0 3 0 0 0 0 0 0 0 0 0 0 0	amilton, J.	.263	89	338	43	89	140	21	0	10	44	0	6	5	32	108	3	3	.7
memer, L. 162 18 8 37 3 6 8 2 0 0 0 2 2 0 0 13 0 0 0 0 0 0 0 0 0 0 0 0 0 0 0 0	nnetta, C.	.252	108	306	41	77	120	22	0	7	43	0	5	8	54	91	3	0	.7
Indirick, H. 293 157 617 85 181 245 33 5 7 75 3 2 4 48 110 14 5 Chonald, J. 171 95 76 4 13 15 2 0 0 0 5 5 1 2 7 18 1 1 1 warro, E. 245 64 159 17 39 54 10 1 1 1 14 2 0 0 0 13 27 1 3 Malley, S188 11 1 6 3 3 3 0 0 0 1 1 0 0 0 0 0 0 8 2 2 0 1 0 10 1 1 1 14 2 0 0 0 13 27 1 1 3 Malley, S188 11 1 6 3 3 3 0 0 0 0 1 0 0 0 0 0 0 8 2 2 0 0 10 15, A272 159 633 89 172 295 37 1 28 105 0 9 5 48 71 5 1 2 0 0 10 10 10 10 10 10 10 10 10 10 10 10	anez, R.	.157	57	166	16	26	44	5	2	3	21	0	1	0	23	43	3	2	.5
Chomaid, J. 171	nenez, L.	.162	18	37	3	6	8	2	0	0	2	2	0	2	0	13	0	0	.4
Chomaid, J. 171	ndrick. H.	.293	157	617	85	181	245	33	5	7	75	3	2	4	48	110	14	5	.7
warro, E. 245 64 159 17 39 54 10 1 1 14 2 0 0 0 13 27 1 2 3 Malley, S. 188 11 16 3 3 3 3 0 0 0 1 0 0 0 0 0 8 2 3 Joseph A. 272 159 633 89 172 295 37 1 28 105 0 9 5 48 71 5 1 1 Luck, J. 1.67 22 84 10 14 21 1 0 2 9 1 0 0 0 3 11 2 7 5 1 Luck, J. 1.76 24 68 8 12 26 2 3 2 7 0 0 1 3 31 1 1 0 Luck, J. 1.76 24 68 8 12 26 2 3 2 7 0 0 0 1 3 31 1 1 0 Luck, J. 1.76 24 68 8 1 12 26 2 3 3 2 7 0 0 0 1 3 31 1 1 0 Luck, J. 1.76 24 68 8 1 12 26 2 3 3 2 7 0 0 0 1 3 31 1 1 0 Luck, J. 1.76 24 68 8 1 12 26 2 3 3 2 7 0 0 0 1 3 31 1 1 0 Luck, J. 1.76 24 68 8 1 12 26 2 3 3 2 7 0 0 0 1 3 31 1 1 0 Luck, J. 1.76 24 68 8 1 12 26 2 3 3 2 7 0 0 0 1 3 3 31 1 1 0 Luck, J. 1.76 24 68 8 1 12 26 2 3 3 2 7 0 0 0 1 3 3 31 1 1 0 Luck, J. 1.76 24 68 8 1 12 26 2 3 3 2 7 0 0 0 1 3 3 31 1 1 0 Luck, J. 1.76 24 68 8 1 12 26 2 3 3 2 7 0 0 0 1 0 10 83 184* 16 2 Luck, J. 1.76 24 68 13 39 9 36 1111* Luck, J. 1.76 24 68 1 3 1 1 0 0 0 0 0 0 0 0 0 0 1 1 0 0 0 Luck, J. 1.76 24 68 1 3 1 1 0 0 0 0 0 0 0 0 0 0 0 1 1 0 0 0 Luck, J. 1.76 24 68 1 3 1 1 0 0 0 0 0 0 0 0 0 0 0 0 0 0 0 0																			.4
Malley, S																			.6
jols, Å. 272 159 633 89 172 295 37 1 28 105 0 9 5 48 71 5 1 1 1 1 1 1 2 0 2 9 1 0 0 1 3 31 1 2 0 2 2 1 1 0 2 9 1 0 0 1 3 31 1 2 0 2 2 1 1 0 0 1 3 3 3 1 1 2 0 2 2 1 1 0 0 1 3 3 3 3 1 1 0 0 0 0 0 0 0 0																			.3
LOUGH, J																		-	.7
EVENT, I. 1.76																		_	.4
Dut, M. 287 157 602 115★ 173 338★ 39 9 36 111★ 0 10 10 83 184★ 16 2 1 10								_											
TCHERS																			.6
TALS						1/3	338★												.9
## PAGELS DESIGNATED HITTERS ## AVG						1_	1												.0
AVER AVG G AB R H TB 2B 3B HR RBI SH SF HP BB SO SB CS esch, B167 14 48 5 8 15 1 0 2 7 0 2 0 1 15 1 0 0 0 0, C248 38 125 14 31 55 6 0 6 21 0 0 0 1 1 6 39 0 0 0 0, C248 38 125 14 31 55 6 0 0 6 21 0 0 0 1 1 6 39 0 0 0 0 0, C248 38 125 14 31 55 6 0 0 6 21 0 0 0 1 1 6 39 0 0 0 0 0, C248 38 125 14 31 55 6 10 0 1 2 0 0 0 1 1 6 39 0 0 0 0 0, C248 38 125 14 31 55 6 10 0 1 1 2 0 0 0 1 1 8 9 0 0 0 0 0, C248 38 125 14 31 55 6 10 0 1 1 2 0 0 0 1 1 8 9 0 0 0 0 0 0 0 0 0 0 0 0 0 0 0 0 0 0									31										.7
AYER AVG G AB R H TB 28 3B HR RBI SH SF HP BB SO 5B CS esch, B167 14 48 5 8 15 1 0 2 7 0 2 0 1 15 1 0 0 0 1 1 0 0 0 0 1 1 1 0 0 0 0	P.	.236	162	5533	630	1307	1941	228	14	126	592	29	49	63	504	1342	106	39	.6
AYER AVG G AB R H TB 28 3B HR RBI SH SF HP BB SO 5B CS esch, B167 14 48 5 8 15 1 0 2 7 0 2 0 1 15 1 0 0 0 1 1 0 0 0 0 1 1 1 0 0 0 0	014 ΔΝ Ω	GELS D	FSIG	NATFD	HITT	FRS													
esch, B.							TR	2B	3B	HR	RRI	SH	SE	НР	RR	so	SB	cs	o
wgill, C333																			.4
DATE OF THE PRINCE OF THE PRIN															_				1.1
peese, D					_														
een, G000																			.7
Imilton, J. 321										_					_			-	.5
anez, R. 1.40 27 93 8 12 23 2 1 2 9 0 1 0 14 28 2 2 0 noneirez, L000 2 3 3 0 0 0 0 0 0 0 0 0 0 0 0 0 0 1 4 0 1 0 0 0 0							-			-			-		-	-		-	.0
nenez, L. 0.00														_					.9
Indrick, H. 308 3 13 3 4 10 0 0 2 5 0 0 0 1 4 0 0 1 Chonald, J. 1,000 2 1 1 0 1 1 0 0 0 0 0 0 1 1 0 0 0 0																			.4
Edmaid, J. 1,000																			.(
Narro, E. 0.77	ndrick, H.					4	10			_					1			_	1.1
Malley, S. 1.000	Donald, J.	1.000		1	0	1	1								0			0	2.0
jols, Å. 325 43 163 23 53 93 10 0 10 33 0 3 3 11 22 2 1 1 2 1 4 1 1 10 0 1 0 1 0 2 13 1 0 0 2 1 1 1 0 0 1 1 0 2 1 1 1 1 0 0 1 1 0 2 1 1 1 1	varro, E.	.077	4	13	1	1	1	0	0	0	0	0	0	0	1	3	0	0	.2
Note May 1, May	Malley, S.	1.000	1	2	0	2	2	0	0	0	1	0	0	0	0	0	0	0	2.0
DITALLY NOT SHELD BY THE PART OF THE PART	jols, A.	.325	43	163	23	53	93	10	0	10	33	0	3	3	11	22	2	1	.9
### OF CHER W L ERA G GS CG GF SHO SV IP H R ER HR HB BB IBB SO WP BK Warez, J. 0 0 0 0 0 0 0 0 0		.316	8	38	5	12	21	4	1	1	10	0	1	0	2	13	1	0	.8
### OF CHER W L ERA G GS CG GF SHO SV IP H R ER HR HB BB IBB SO WP BK Warez, J. 0 0 0 0 0 0 0 0 0					72			27	2	27			7		47		6	8	
TCHER W L ERA G GS CG GF SHO SV IP H R ER HR HB BB IBB SO WP BK Varez, J. 0 0 0 0.00 2 0 0 1 0 0 0 0.2 1 0 0 0 0 0 0 0 1 0 0 1 drosian, C. 0 1 6.52 17 0 0 0 0 0 0 1.9.1 23 17 14 2 0 12 1 20 1 1 rnett, S. 0 0 13.50 3 0 0 0 0 0 0 0.2 1 1 1 1 0 0 0 0 2 0 0 0 0 0 rpenter, D. 0 0 0.00 1 0 0 0 0 0 0 0 0.2 1 1 1 1 0 0 0 0 0 0 0 0 0 rpenter, D. 0 0 11.57 3 0 0 2 0 0 0 2.1 3 3 3 0 0 3 1 0 1 0 0 az, J. 0 0 3.18 5 0 0 2 2 0 0 0 5.2 4 2 2 0 0 0 3 0 0 3 0 8 0 0 az, J. 0 0 3.18 5 0 0 0 2 0 0 0 5.2 4 2 2 0 0 0 3 0 0 3 0 8 0 0 az, J. 0 0 13.50 1 0 0 0 13.50 1 3 0 0 0 0 0 0 0 0 0 0 0 0 0 0 0 0 0			ITCH	INC															
rarez, J. 0 0 0.00 2 0 0 1 1 0 0 0.00 2 0 0 1 1 0 0 0 0.0 2 1 1 0 0 0 0 0 0 0 0 1 0 0 0 0 0 0 0	JIT AIN	JEEO I		iiitu															
droslan, C. 0 1 6.52 17 0 0 0 0 0 19.1 23 17 14 2 0 12 1 20 1 1 1 1 0 0 0 0 0 0 0 0 0 0																			-
rriett, S. 0 0 13.50 3 0 0 0 0 0 0 0 2 1 1 1 1 1 0 0 0 0 0 0 0							1												-
rpenter, D. 0 0 0.000 1.50 0 0 0 0 0 0 0 0 0 0 0 0 0 0 0 0 0 0																			
La Rosa, D. 0 0 11.57 3 0 0 0 2 0 0 0 2.1 3 3 3 3 0 0 0 3 1 0 1 0 0 0 erl, E. 0 3 6.39 34 0 0 22 0 11 31 33 32 22 22 8 1 9 1 38 0 0 erl, E. 0 3 6.39 34 0 0 22 0 11 31 33 32 22 22 8 1 9 1 38 0 0 0 1 11, J. 1 3 3.48 40 0 0 22 0 11 31 33 32 22 22 8 1 1 9 1 38 0 0 0 11, J. 1 3 3.48 40 0 0 6 0 1 33.2 29 15 13 0 3 10 1 36 1 0 0 0 0 0 0 0 0 0 0 0 0 0 0 0 0 0 0																			
az, J. 0 0 0 3.18 5 0 0 2 2 0 0 5.2 4 2 2 0 0 3 3 0 8 0 0 0 0 0 0 0 0 0 0 0 0 0 0																-			-
eri, E. 0 3 6.39 34 0 0 0 22 0 11 31 33 32 22 22 8 1 9 1 38 0 0 0 lilli, 1 1 3 3.48 40 0 0 6 0 1 33.2 29 15 13 0 3 10 1 36 1 0 0 lilli, 1 1 2.70 20 0 0 1 2.70 1 1 1 1 1 1 0 0 0 0 0 0 0 0 0 0 0 0 0																			
IIII, J.																			:
ube, J. 0 0 13.50 1 0 0 1 1 0 0 1 1 0 0 0 0 0 0 0 0 0 0																			
rrera, Y.																			
I, R. 0 0 - 2 0 0 0 0 0 0 0 0 0 1 1 1 1 0 0 3 3 0 0 1 0 0 1 0 0 0 0																			-
seen, K. 0 2 2.63 74 0 0 10 0 2 65.0 45 19 19 4 2 23 2 75 5 0 hn, M. 2 1 3.04 25 0 0 4 0 0 23.2 11 9 8 1 2 20 1 26 3 0 lanc, W. 1 1 3.45 10 3 0 2 0 0 28.2 25 11 11 2 1 2 20 1 26 3 0 lanc, W. 1 1 3.45 10 3 0 2 0 0 8.2 25 11 11 2 1 1 6 1 21 1 0 lanc, M. 2 1 2 2 2 3 1 2 75 5 0 hr, M. 4 4 2.90 60 0 0 10 0 0 5.90 51 22 19 3 3 19 6 54 3 0 lanc, W. 0 0 0 0.93 12 0 0 3 0 0 6.1 12 9 9 0 1 7 7 0 7 1 0 lanc, M. 4 4 2.90 60 0 0 10 0 0 0 59.0 51 22 19 3 3 19 6 54 3 0 lanc, M. 0 0 0 0.93 12 0 0 3 0 0 0 9.2 5 1 1 1 1 0 0 4 0 13 1 0 lanc, M. 3 1 1 1 1 1 1 1 1 1 1 1 1 1 1 1 1 1 1				2.70															1.
hn, M. 2 1 3.04 25 0 0 4 0 0 23.2 11 9 8 1 2 20 1 26 3 0 8 8 1 8 8 1 8 8 1 8 8 1 8 8 1 8 8 1 8 8 1 8 8 1 8 1 8 8 1				2.63															1.0
$\begin{array}{llllllllllllllllllllllllllllllllllll$																			
aronde, N. 0 0 12.79 11 0 0 3 0 0 6.1 12 9 9 0 1 7 7 0 7 1 0 0 0 1 0 0 0 1 0 0 0 0 0		-																	- 3
prin, M. 4 4 2.90 60 0 0 10 0 0 59.0 51 22 19 3 3 19 6 54 3 0 stano, V. 0 0 0.93 12 0 0 3 0 0 9.2 5 1 1 1 1 0 4 0 13 1 0 6 stano, V. 0 0 0.93 12 0 0 5 0 0 9.2 5 1 1 1 1 0 0 4 0 13 1 0 6 stano, V. 0 1 5 0 17 1 57 0 0 0 1 1 0 1 1 0 1 1 0 1 1 0 1 1 0 1 1 0 1 1 1 0 1 1 1 0 1 1 1 1 0 1																			- 2
$ \begin{array}{cccccccccccccccccccccccccccccccccccc$																			
smus, C. 3 2 2.57 30 6 0 7 0 0 56.0 42 17 16 5 0 17 1 57 0 0 hards, G. 13 4 2.61 26 26 1 0 1 0 168.2 124 51 49 5 7 51 1 164 22* 11 14, M. 1 0 8.76 7 0 0 2 0 0 12.1 16 12 12 2 3 9 2 9 0 0 0 cinski, D. 0 0 4.91 3 0 0 2 0 0 7.1 9 4 4 0 1 2 0 8 0 0																			
.hards, G. 13 4 2.61 26 26 1 0 1 0 168.2 124 51 49 5 7 51 1 164 22★ 1 tht, M. 1 0 8.76 7 0 0 2 0 0 12.1 16 12 12 2 3 9 2 9 0 0 clinsk), D. 0 0 4.91 3 0 0 2 0 0 7.1 9 4 4 0 1 2 0 8 0 0															17				
icinski, D. 0 0 4.91 3 0 0 2 0 0 7.1 9 4 4 0 1 2 0 8 0 0		13	4		26 2	6 1	0	1 0			124 51		5		51	1 1	64 22		
cinski, D. $$ 0 0 4.91 3 0 0 2 0 0 7.1 9 4 4 0 1 2 0 8 0 0				0.76	7	n n	2	0 0	12	1	16 12	12	2	3	a	2	0 0	0	
las. F. 5 0 3.38 58 0 0 11 0 0 58.2 50 22 22 5 1 14 4 61 1 1	th, M.																		
nds, 1. 5 0 3.30 30 0 0 11 0 0 3.52 30 22 22 3 1 14 4 01 1 1 1	ith, M. icinski, D.	(0	4.91	3	0 0	2	0 0	7	.1	9 4	4	0	1	2	0	8 0	0	

WIN STREAK: 10; Sept. 4-13

Santiago, H.

Smith, J.

Wall, J.

Weaver, J.

Wilson, C

Street, H.

Thatcher, J.

Shoemaker, M. Skaggs, T.

1 161 LOSING STREAK: 4; May 30-June 3 & Aug. 5-8

23

0 0

0 0

26.1

6.1

3 31 1466.1

122 107

24 13

1464 773

59

6 6

127.1

136.0

113.0

213.1

175.2 1482.2

46 54

24 30

0 2

63

86

41 1342

0 0

.248 .241 .253

.172

.240

.714

.239

.258

27 18 20 18

3.75

3 04

4.30

1.71

8.53

54.00

3.59

3.58

5 7

4.51

.333

.000

.766

1 0

CLUB HISTORY

YEAR BY YEAR STATISTICAL REVIEW



2015 ANG	GELS	BATTI	NG															
PLAYER	AVG	G	AB	R	н	ТВ	2B	3B	HR	RBI	SH	SF	HP	BB	so	SB		OPS
Aybar, E.	.270	156	597	74	161	202	30	1	3	44	7	5	4	25	73	15		.639
Bandy, J.	.500	2	2	1	1	4	0	0	1	1	0	0	0	0	0	0		.500
Butera, D.	.190	10	21	3	4	4	0	0	0	0	0	0	0	0	2	0		.380
Calhoun, K.	.256	159	630	78	161	266	23	2	26	83	2	4	5	45	164	4		.730
Cowart, K.	.174	34	46	8	8	13	2	0	1	4	1	0	0	5	19	1		.538
Cowgill, C.	.188	55	69 378	10 37	13 99	20	2 17	1	1	2 51	1	0	0 5	4 17	19 82	2		.523 .739
Cron, C. DeJesus, D.	.262 .125	113 30	378 56	3/	99 7	166 8	1/	1	16 0	4	0	3	2	2	13	3 0		.739
Featherston, T		101	154	23	25	38	5	1	2	9	4	1	3	7	46	4		.459
Freese, D.	.257	121	424	53	109	178	27	0	14	56	0	3	12	31	107	1		.743
Giavotella, J.	.272	129	453	51	123	170	25	5	4	49	9	6	2	32	59	2		.693
Gillaspie, C.	.203	17	64	4	13	22	4	1	1	9	0	0	0	4	13	0		.594
Green, G.	.190	21	42	6	8	11	0	0	1	3	0	0	0	2	14	0		.489
lannetta, C.	.188	92	272	28	51	91	10	0	10	34	0	3	1	41	83	0	1 .	.628
Jackson, R.	.000	22	9	0	0	0	0	0	0	0	4	0	0	1	5	0	0	.100
Joyce, M.	.174	93	247	17	43	72	12	1	5	21	1	2	4	30	67	0	3 .	.563
Krauss, M.	.143	11	35	2	5	10	2	0	1	5	0	0	0	3	11	0		.429
Kubitza, K.	.194	19	36	6	7	7	0	0	0	1	0	0	0	3	15	0		.450
Marte, A.	.333	5	6	0	2	2	0	0	0	0	0	0	1	1	1	0		.833
Murphy, D.	.265	48	155	16	41	62	6	0	5	23	0	1	0	4	20	0		.681
Navarro, E.	.253	54	83	9	21	25	4	0	0	5	0	0	0	5	16	0		.596
Nieuwenhuis,		10	22	4	3	5	2	0	0	1	0	0	0	2	9	0		.435
Perez, C.	.250	86 157	260 602	20 85	65 147	90 289	13 22	0	4 40	21 95	2	2	0 6	19 50	49 72	2 5		.645 .787
Pujols, A. Robertson, D.		37	75	10	21	289	22	0	40	95 7	3	0	0	2	72	0		.787
Trout, M.	.299	159	575	104	172	339	32	6	41	90	0	5	10	92	158	11		.992
Victorino, S.	.214	38	84	9	18	24	2	2	0	3	2	2	3	7	18	2		.578
PITCHERS	.150	13	20	0	3	3	0	0	0	0	1	0	0	1	8	0		.340
TOTALS	.246	162	5417	661	1331	2144	243	21	176	621	37	40	58	435	1150	116		.703
OPP.	.248	162	5467	675	1355	2164	273	19	166	643	42	50	71	466	1221	93	43	.709
2015 AN	GELS	DESIG	ΝΔΤΕΓ	HIT.	TFRS													
PLAYER	AVG	G	AB	R	н	ТВ	2B	3B	HR	RBI	SH	SF	НР	ВВ	so	SB	CS	OPS
Aybar, E.	.000	1	1	0	0	0	0	0	0	0	0	0	0	0	0	0		.000
Calhoun, K.	1.000	1	1	0	1	1	0	0	0	1	0	0	0	0	0	0	0 2	.000
Cowgill, C.	1.000	1	1	1	1	1	0	0	0	0	0	0	0	0	0	0	0 2	.000
Cron, C.	.262	50	172	17	45	74	9	1	6	23	0	2	4	6	36	2		.729
Featherston, T	000	1	1	2	0	0	0	0	0	0	0	0	0	1	1	0	0	.500
Freese, D.	.227	6	22	1	5	9	2	0	1	4	0	1	1	1	5	1		.689
Green, G.	.000	1	1	0	0	0	0	0	0	0	0	0	0	0	0	0		.000
lannetta, C.	.250	1	4	1	1	1	0	0	0	0	0	0	0	0	0	0		.250
Joyce, M.	.143	18	56	4	8	11	3	0	0	4	1	1	0	8	19	0		.443
Krauss, M.	.136	7	22	1	3	4	1	0	0	2	0	0	0	3	6	0		.422
Marte, A.	.000	1	1	0	0	0	0	0	0	0	0	0	1	1	1	0		.667
Murphy, D.	.273	8	33	3	9	14	2	0	1	3	0	0	0	0	5	0		.697

.231 2015 ANGELS PITCHING

.000

.000

.243

Navarro, E. Perez, C.

Pujols, A.

Trout, M.

TOTALS

																					OPP
PITCHER	w	L	ERA	G	GS	CG	GF	SHO	SV	IP	н	R	ER	HR	НВ	ВВ	IBB	so	WP	ВК	AVG
Alvarez, J.	4	3	3.49	64	0	0	18	0	0	67.0	58	29	26	5	5	23	4	59	1	0	.228
Bedrosian, C.	1	0	5.40	34	0	0	10	0	0	33.1	40	21	20	3	2	19	2	34	2	0	.303
Gott, T.	4	2	3.02	48	0	0	7	0	0	47.2	43	18	16	2	3	16	3	27	1	0	.242
Heaney, A.	6	4	3.49	18	18	0	0	0	0	105.2	99	41	41	9	6	28	1	78	4	0	.248
Ibarra, E.	0	0	2.25	2	0	0	1	0	0	4.0	4	1	1	0	0	3	0	3	1	0	.250
Latos, M.	0	0	4.91	2	0	0	1	0	0	3.2	4	2	2	2	0	1	0	3	0	0	.267
Mattheus, R.	0	0	0.00	1	0	0	1	0	0	1.0	0	0	0	0	0	1	0	2	0	0	.000
Morin, M.	4	2	6.37	47	0	0	10	0	1	35.1	36	28	25	3	2	9	2	41	0	0	.265
Pestano, V.	1	0	5.40	19	0	0	3	0	0	11.2	15	9	7	3	1	8	2	13	1	0	.306
Ramos, C.	2	1	2.75	65	0	0	21	0	0	52.1	55	17	16	2	3	15	0	43	5	0	.279
Rasmus, C.	0	0	5.23	16	1	0	5	0	0	20.2	15	12	12	3	1	11	2	27	0	0	.200
Reyes, J.	1	0	0.00	1	0	0	0	0	0	0.1	0	0	0	0	0	0	0	0	0	0	.000
Richards, G.	15	12	3.65	32	32	1	0	1	0	207.1	181	94	84	20	5	76	2	176	17	0	.236
Rucinski, D.	0	2	7.71	4	1	0	2	0	0	7.0	10	6	6	1	1	6	0	4	2	0	.357
Salas, F.	5	2	4.24	72	0	0	13	0	0	63.2	61	34	30	8	3	12	5	74	3	0	.249
Santiago, H.	9	9	3.59	33	32	0	0	0	0	180.2	156	80	72	29	10	71	5	162	1	3	.227
Shoemaker, M.	7	10	4.46	25	24	0	1	0	0	135.1	135	70	67	24	4	35	2	116	3	0	.259
Smith, J.	5	5	3.58	70	0	0	13	0	5	65.1	64	26	26	4	2	19	4	57	1	0	.259
Street, H.	3	3	3.18	62	0	0	51	0	40	62.1	52	22	22	7	0	20	5	57	6	0	.226
Tropeano, N.	3	2	3.82	8	7	0	0	0	0	37.2	40	18	16	2	0	10	0	38	0	0	.270
Weaver, J.	7	12	4.64	26	26	1	0	1	0	159.0	163	84	82	24	12	33	3	90	2	0	.264
Wilk, A.	0	0	4.50	1	0	0	1	0	0	2.0	2	1	1	1	1	1	0	2	0	0	.250
Wilson, C.	8	8	3.89	21	21	0	0	0	0	132.0	118	59	57	13	10	46	2	110	11	1	.240
Wright, W.	0	0	3.18	9	0	0	2	0	0	5.2	4	3	2	1	0	3	1	5	0	0	.200
TOTALS	85	77	3.94	162	162	2	160	12	46	1440.2	1355	675	630	166	71	466		1221	61	4	.248
OPP.	77	85	3.87	162	162	5	157	11	38	1438.2	1331	661	618	176	58	435	34	1150	73	3	.246

9 14 0

0 0

2

239 32 58 109

WIN STREAK: 7; July 12-22 & Sept. 22-29

LOSING STREAK: 6; July 28-Aug. 2

ANGELS.COM





0

0

39



CLUB HISTORY YEAR BY YEAR STATISTICAL REVIEW

OPP

2016 ANG	ELS B	ALIIN	G															
PLAYER	AVG	G	AB	R	н	TB	2B	3B	HR	RBI	SH	SF	HP	BB	so	SB	CS	OPS
Bandy, J.	.234	70	209	23	49	82	9	0	8	25	3	4	4	11	38	1	0	.673
Buss, N.	.198	36	81	7	16	28	7	1	1	8	1	2	0	6	24	2	1	.620
Calhoun, K.	.271	157	594	91	161	260	35	5	18	75	0	5	6	67	118	2	3	.786
Choi, J.	.170	54	112	9	19	38	4	0	5	12	0	1	0	16	27	2	4	.610
Cowart, K.	.176	31	85	8	15	22	4	0	1	8	0	1	1	0	23	0	0	.443
Cron, C.	.278	116	407	51	113	190	25	2	16	69	0	5	7	24	75	2	3	.792
Escobar, Y.	.304	132	517	68	157	202	28	1	5	39	3	4	3	40	67	0	3	.746
Graterol, J.	.286	9	14	2	4	6	2	0	0	3	1	0	0	0	3	0	0	.715
Marte, J.	.252	88	258	38	65	124	14	0	15	44	0	3	5	18	59	2	2	.791
Ortega, R.	.232	66	185	24	43	54	8	0	1	16	3	0	0	13	23	8	3	.575
Pennington, C.	.209	74	172	18	36	53	4	2	3	10	3	0	0	13	55	1	0	.573
Perez, C.	.209	87	268	25	56	87	16	0	5	31	8	2	1	12	49	1	0	.569
Petit, G.	.245	89	204	21	50	71	13	1	2	17	2	1	1	15	51	1	1	.647
Pujols, A.	.268	152	593	71	159	271	19	0	31	119	0	6	2	49	75	4	0	.780
Robinson, S.	.173	65	98	16	17	23	3	0	1	10	2	0	1	10	17	3	2	.492
Simmons, A.	.281	124	448	48	126	164	22	2	4	44	1	4	2	28	38	10	1	.690
Soto, G.	.269	26	78	11	21	38	5	0	4	9	2	0	0	6	21	0	0	.808
Trout, M.	.315	159	549	123★	173	302	32	5	29	100	0	5	11	1167	₹ 137	30	7	.991
PITCHERS	.100	12	20	1	2	2	0	0	0	0	0	0	0	1	7	0	0	.340
TOTALS	.260	162	5431	717	1410	2197	279	20	156	686	36	49	51	471	991	73	34	.727
OPP	269	162	5495	727	1480	2419	275	20	208	688	22	48	56	498	1136	93	47	774

2016 ANG	ELS D	ESIGN/	ATED H	ITTER	35													
PLAYER	AVG	G	AB	R	Н	TB	2B	3B	HR	RBI	SH	SF	HP	BB	SO	SB	CS	OPS
Bandy, J.	.000	1	1	0	0	0	0	0	0	0	0	0	0	0	0	0	0	.000
Calhoun, K.	.000	2	8	0	0	0	0	0	0	0	0	0	0	0	0	0	0	.000
Choi, J.	.000	2	5	1	0	0	0	0	0	0	0	0	0	1	3	0	0	.167
Cron, C.	.316	11	38	3	12	24	1	1	3	12	0	1	0	2	4	0	1	.973
Marte, J	.167	4	12	1	2	3	1	0	0	1	0	0	0	1	3	0	0	.481
Nava, D.	.200	1	5	1	1	1	0	0	0	0	0	0	1	0	0	0	0	.533
Pennington, C.	000	1	1	0	0	0	0	0	0	0	0	0	0	0	0	0	0	.000
Pujols, A.	.269	123	490	58	132	224	17	0	25	99	0	5	1	36	64	3	0	.775
Trout, M.	.176	11	34	4	6	10	1	0	1	3	0	0	2	10	12	5	1	.685

2016 ANGELS PITCHING

TOTALS

																					OPP
PITCHER	W	L	ERA	G	GS	CG	GF	SHO	SV	IP	Н	R	ER	HR	НВ	BB	IBB	SO	WP	BK	AVG
Achter, A.	1	0	3.11	27	0	0	17	0	0	37.2	43	13	13	7	1	12	1	14	0	0	.295
Alburquerque, A.	0	0	4.50	2	0	0	1	0	0	2.0	2	3	1	1	0	2	0	1	0	0	.200
Alvarez, J.	1	3	3.45	64	0	0	12	0	0	57.1	71	29	22	4	1	15	4	51	2	0	.298
Bailey, A.	0	0	2.38	12	0	0	10	0	6	11.1	9	3	3	1	1	2	0	8	1	0	.214
Bedrosian, C.	2	0	1.12	45	0	0	9	0	1	40.1	30	7	5	1	2	14	1	51	3	0	.207
Chacin, J.	5	6	4.68	29	17	1	5	0	0	117.1	124	64	61	10	5	47	4	92	8	1	.272
Ege, C.	1	0	1.04	13	0	0	3	0	0	8.2	8	1	1	1	0	3	0	9	0	0	.250
Guerra, D.	3	0	3.21	44	0	0	11	0	0	53.1	52	23	19	6	2	7	0	36	2	1	.249
Guerra, J.	0	0	5.68	7	0	0	1	0	0	6.1	5	4	4	1	1	7	1	0	1	0	.227
Heaney, A.	0	1	6.00	1	1	0	0	0	0	6.0	7	4	4	2	0	0	0	7	0	0	.280
Huff, D.	0	2	11.81	2	2	0	0	0	0	5.1	13	10	7	4	0	2	0	3	0	0	.464
Lincecum, T.	2	6	9.16	9	9	0	0	0	0	38.1	68	41	39	11	2	23	0	32	3	0	.395
Mahle, G.	1	0	5.40	24	0	0	1	0	0	18.1	23	13	11	4	2	10	2	14	1	0	.315
Meyer, A.	1	3	5.68	7	6	0	0	0	0	25.1	25	16	16	3	0	17	0	29	3	0	.255
Morin, M.	2	2	4.37	60	0	0	8	0	0	55.2	52	31	27	6	1	15	1	49	1	1	.250
Nolasco, R.	4	6	3.21	11	11	1	0	1	0	73.0	63	27	26	8	2	15	0	51	3	9	.232
Oberholtzer, B.	1	1	8.55	11	2	0	4	0	0	20.0	27	19	19	7	1	9	1	16	0	0	.318
Ramirez, J.	2	1	2.91	43	0	0	9	0	1	46.1	42	17	15	5	4	13	0	31	4	0	.241
Rasmus, C.	0	2	5.84	19	1	0	4	0	0	24.2	25	16	16	4	1	16	1	17	2	2	.260
Richards, G.	1	3	2.34	6	6	0	0	0	0	34.2	31	16	9	2	1	15	1	34	3	0	.238
Salas, F.	3	6	4.47	58	0	0	22	0	6	56.1	52	28	28	9	0	19	1	45	0	0	.248
Santiago, H.	10	4	4.25	22	22	0	0	0	0	120.2	104	61	57	20	4	57	0	107	2	1	.233
Shoemaker, M.	9	13	3.88	27	27	1	0	1	0	160.0	166	71	69	18	7	30	1	143	2	0	.266
Skaggs, T.	3	4	4.17	10	10	0	0	0	0	49.2	51	23	23	5	2	23	0	50	0	0	.267
Smith, J.	1	4	3.82	38	0	0	16	0	6	37.2	36	16	16	4	5	13	3	25	0	1	.257
Street, H.	3	2	6.45	26	0	0	21	0	9	22.1	31	16	16	5	0	12	2	14	0	0	.337
Tropeano, N.	3	2	3.56	13	13	0	0	0	0	68.1	70	27	27	14	2	31	1	68	4	0	.270
Valdez, J.	2	3	4.24	25	0	0	4	0	0	23.1	17	11	11	4	0	16	0	22	2	1	.202
Weaver, J.	12	12	5.06	31	31	1	0	1	0	178.0	209	106	100	37	4	51	2	103	1	2	.297
Wright, D.	1	3	5.40	5	5	0	0	0	0	26.2	32	16	16	5	5	6	0	15	1	0	.314
TOTALS	74	88	4.28	162	162	4	158	12	29	1421.1	1480	727	676	208	56	498	27	1136	47	10	.269
OPP.	88	74	4.14	162	162	4	158	7	52	1429.0	1410	717	657	156	51	471	21	991	58	6	.260

WIN STREAK: 6; July 15-20 LOSING STREAK: 11; August 4-15

YEAR BY YEAR STATISTICAL REVIEW



		TING

PLAYER	AVG	G	AB	R	н	ТВ	2B	3B	HR	RBI	SH	SF	HP	ВВ	SO	SB	CS	OPS
Calhoun, K.	.244	155	569	77	139	223	23	2	19	71	0	6	8	71	134	5	1	.725
Cowart, K.	.225	50	102	18	23	39	5	1	3	11	2	0	3	10	28	4	2	.695
Cron, C.	.248	100	339	39	84	148	14	1	16	56	0	3	7	22	96	3	2	.741
Escobar, Y.	.274	89	350	43	96	139	20	1	7	31	0	0	2	29	51	1	4	.730
Espinosa, D.	.162	77	228	27	37	63	8	0	6	29	1	2	4	19	91	3	5	.513
Flores, R.	.125	3	8	0	1	1	0	0	0	1	0	1	0	0	1	0	0	.236
Fontana, N.	.050	12	20	1	1	4	0	0	1	1	0	0	0	3	8	1	1	.374
Franklin, N.	.125	13	24	2	3	4	1	0	0	2	0	0	1	5	3	0	0	.467
Graterol, J.	.202	48	84	5	17	21	4	0	0	10	0	2	0	1	13	0	0	.457
Maldonado, M	221	138	429	43	95	158	19	1	14	38	8	1	18	15	119	0	2	.645
Marte, J.	.173	45	127	10	22	39	5	0	4	14	0	1	4	13	34	1	0	.576
Maybin, C.	.235	93	336	57	79	118	19	1	6	22	0	1	2	48	78	29	5	.685
Pennington, C.	.253	87	194	23	49	64	6	0	3	21	1	5	1	16	58	3	1	.635
Perez, C.	.100	11	20	1	2	5	0	0	1	3	0	0	0	1	6	0	0	.393
Phillips, B.	.255	24	102	13	26	39	7	0	2	8	1	0	0	2	16	1	0	.652
Puello, C.	.250	1	4	0	1	1	0	0	0	1	0	0	0	0	1	2	0	.500
Pujols, A.	.241	149	593	53	143	229	17	0	23	101	0	4	2	37	93	3	0	.672
Revere, B.	.275	109	291	37	80	100	13	2	1	20	0	2	0	15	25	21	6	.652
Robinson, S.	.194	20	31	7	6	6	0	0	0	1	0	1	0	3	5	2	0	.451
Simmons, A.	.278	158	589	77	164	248	38	2	14	69	0	8	3	47	67	19	6	.752
Trout, M.	.306	114	402	92	123	253	25	3	33	72	0	4	7	94	90	22	4	1.071
Upton, J.	.245	27	98	19	24	52	7	0	7	15	0	0	0	17	33	4	0	.887
Valbuena, L.	.199	117	347	42	69	150	15	0	22	65	0	5	1	48	106	0	2	.727
Young Jr., E.	.264	47	110	24	29	46	5	0	4	16	3	0	7	5	31	12	3	.754
PITCHERS	.056	162	18	0	1	1	0	0	0	0	1	0	0	2	11	0	0	.206
TOTALS	.243	162	5415	710	1314	2151	251	14	186	678	17	46	70	523	1198	136	44	.712

2017 ANGELS DESIGNATED HITTERS

PLAYER	AVG	G	AB	R	Н	TB	2B	3B	HR	RBI	SH	SF	HP	BB	SO	SB	CS	OPS
Escobar, Y.	.000	1	4	0	0	0	0	0	0	0	0	0	0	0	0	0	0	.000
Fontana, N.	.000	1	1	0	0	0	0	0	0	0	0	0	0	0	0	0	0	.000
Marte, J.	.000	2	5	0	0	0	0	0	0	0	0	0	0	0	3	0	0	.000
Perez, C.	.000	1	1	0	0	0	0	0	0	0	0	0	0	0	1	0	0	.000
Pujols, A.	.242	143	570	52	138	223	16	0	23	100	0	4	2	35	91	3	0	.678
Revere, B.	.000	1	1	0	0	0	0	0	0	0	0	0	0	0	0	0	0	.000
Trout, M.	.313	6	16	1	5	9	1	0	1	2	0	1	1	6	1	3	1	1.063
Valbuena, L.	.250	3	8	2	2	3	1	0	0	0	0	0	0	1	2	0	0	.708
Young, E.	.000	2	1	2	0	0	0	0	0	0	0	0	1	0	0	1	0	.500
TOTALS	.239	152	607	58	145	235	18	0	24	102	0	5	4	42	98	7	1	.677

2017 ANGELS PITCHING

																					OPP
PITCHER	W	L	ERA	G	GS	CG	GF	SHO	SV	IP	Н	R	ER	HR	НВ	BB	IBB	SO	WP	BK	AVG
Alvarez, J.	0	3	3.88	64	0	0	12	0	1	48.2	50	23	21	7	0	12	5	45	1	0	.263
Bailey, A.	2	0	0.00	4	0	0	2	0	0	4.0	1	0	0	0	0	0	0	2	0	0	.077
Bedrosian, C.	6	5	4.43	48	0	0	13	0	6	44.2	41	26	22	5	0	17	1	53	7	0	.240
Bridwell, P.	10	3	3.64	21	20	0	0	0	0	121.0	115	52	49	19	4	30	0	73	4	0	.252
Chavez, J.	7	11	5.35	38	21	0	6	0	0	138.0	148	83	82	28	2	45	2	119	1	0	.276
Guerra, D.	2	2	4.68	19	0	0	5	0	0	25.0	20	13	13	4	0	12	0	22	2	0	.217
Gurka, J.	0	0	0.00	3	0	0	0	0	0	0.2	2	0	0	0	0	1	0	0	0	0	.500
Heaney, A.	1	2	7.06	5	5	0	0	0	0	21.2	27	17	17	12	0	9	0	27	2	0	.300
Hernandez, D.	1	0	2.23	38	0	0	10	0	1	36.1	29	10	9	0	1	8	0	37	3	0	.223
Magnifico, D.	0	0	0.00	1	0	0	0	0	0	0.1	0	0	0	0	0	2	0	1	0	0	.000
Meyer, A.	4	5	3.74	13	13	0	0	0	0	67.1	48	30	28	6	4	42	0	75	5	1	.197
Middleton, K.	6	1	3.86	64	0	0	17	0	3	58.1	60	25	25	11	0	18	2	63	2	0	.265
Morin, M.	0	0	6.91	10	0	0	3	0	0	14.1	21	11	11	3	1	2	1	10	0	0	.350
Nolasco, R.	6	15	4.92	33	33	1	0	1	0	181.0	205	102	99	35	3	58	3	143	4	0	.286
Norris, B.	2	6	4.21	60	3	0	35	0	19	62.0	56	29	29	8	3	27	3	74	6	0	.236
Paredes, E.	0	1	4.43	18	0	0	6	0	1	22.1	21	11	11	2	3	6	1	17	0	0	.259
Parker, B.	3	3	2.54	71	0	0	17	0	8	67.1	40	20	19	7	1	16	0	86	4	0	.172
Petit, Y.	5	2	2.76	60	1	0	10	0	4	91.1	69	32	28	9	1	18	4	101	0	0	.207
Pounders, B.	1	0	10.45	11	0	0	10	0	0	10.1	17	12	12	4	1	5	1	12	0	1	.362
Ramirez, J.	11	10	4.15	27	24	0	1	0	0	147.1	149	72	68	21	6	49	1	105	5	1	.267
Ramirez, N.	0	0	2.16	10	0	0	0	0	0	8.1	3	3	2	0	0	4	0	10	0	0	.111
Richards, G.	0	2	2.28	6	6	0	0	0	0	27.2	18	8	7	1	0	7	0	27	2	0	.180
Salas, F.	1	0	2.63	13	0	0	4	0	0	13.2	7	4	4	0	0	2	0	9	0	0	.167
Scribner, T.	2	1	4.18	10	4	0	3	0	0	23.2	17	14	11	7	2	10	0	18	0	0	.195
Shoemaker, M.	6	3	4.52	14	14	0	0	0	0	77.2	73	41	39	15	4	28	0	69	2	1	.251
Skaggs, T.	2	6	4.55	16	16	0	0	0	0	85.0	90	46	43	13	6	28	0	76	5	2	.274
Street, H.	0	0	0.00	4	0	0	2	0	0	4.0	2	0	0	0	0	1	0	3	0	0	.143
Valdez, J.	0	0	18.00	1	0	0	0	0	0	1.0	1	2	2	1	0	1	0	1	0	0	.250
Wood, B.	2	0	4.76	17	0	0	2	0	0	17.0	20	9	9	3	0	4	1	22	1	0	.290
Wright, D.	0	1	4.58	5	2	0	3	0	0	19.2	21	12	10	1	2	8	0	11	1	0	.284
Yates, K.	0	0	18.00	1	0	0	0	0	0	1.0	2	2	2	2	0	0	0	1	0	0	.400
TOTALS	80	82	4.20	162	162	1	161	10	43	1440.2	1373	709	672	224	44	470	25	1312	57	6	.251
OPP.	82	80	4.03	162	162	3	159	12	46	1443.1	1314	710	646	186	70	523	30	1198	47	7	.243

ANGELS.COM



399



CLUB HISTORY YEAR BY YEAR STATISTICAL REVIEW

LAYER	AVG	G	AB	R	н	TB	2B	3B	HR	RBI	SH	SF	HP	BB	SO	SB	CS	OP.
rcia, F.	.204	40	103	10	21	44	5	0	6	23	0	0	2	1	27	1	0	.65
lash, J.	.103	24	39	4	4	5	1	0	0	1	0	1	0	5	24	2	1	.32
riceno, J.	.239	46	117	12	28	45	2	0	5	10	1	0	2	8	35	0	1	.68
alhoun, K.	.208	137	491	71	102	181	18	2	19	57	0	6	1	53	133	6	2	.65
lowart, K.	.134	47	112	7	15	27	7	1	1	10	0	1	1	10	44	1	0	.45
Cozart, Z.	.219	58	224	29	49	81	13	2	5	18	0	3	7	19	42	0	0	.65
ernandez, J.	.267	36	116	9	31	45	8	0	2	11	0	0	1	6	15	1	0	.69
letcher, D.	.275	80	284	35	78	103	18	2	1	25	3	2	3	15	34	3	0	.67
ontana, N.	.091	8	11	1	1	4	0	0	1	1	0	0	0	1	6	0	0	.53
Graterol, J.	1.000	1	1	0	1	1	0	0	0	0	0	0	0	0	0	0	0	2.00
lermosillo, M.	.211	31	57	7	12	19	4	0	1	1	0	0	2	3	17	0	1	.60
Hudson, J.	.167	8	12	0	2	3	1	0	0	1	0	0	0	0	0	0	0	.41
ohnson, S.	.000	10	10	0	0	0	0	0	0	0	0	0	1	0	4	0	0	.09
Cinsler, I.	.239	91	355	49	85	144	20	0	13	32	0	2	4	30	40	9	4	.71
Maldonado, M	.223	78	265	24	59	88	14	0	5	32	1	1	10	13	73	0	1	.61
Marte, J.	.216	90	194	28	42	72	7	1	7	22	0	0	2	13	41	1	1	.64
Ohtani, S.	.285	104	326	59	93	184	21	2	22	61	0	1	2	37	102	10	4	.92
Pujols, A.	.245	117	465	50	114	191	20	0	19	64	0	3	2	28	65	1	0	.70
Rivera, R.	.244	30	82	8	20	36	4	0	4	11	0	0	1	4	32	0	0	.72
Schimpf, R.	.200	5	5	2	1	4	0	0	1	2	0	0	0	2	3	0	0	1.22
Simmons, A.	.292	146	554	68	162	231	26	5	11	75	1	5	5	35	44	10	2	.75
rout, M.	.312	140	471	101	147	296	24	4	39	79	0	4	10	122★	124	24	2	★ 1.08
Joton, J.	.257	145	533	80	137	247	18	1	30	85	0	6	10	64	176	8	2	.80
albuena. L.	.199	96	266	23	53	89	9	0	9	33	0	2	1	19	100	3	0	.58
Vard, T.	.178	40	135	14	24	45	3	0	6	15	0	0	3	9	45	2	0	.57
oung, C.	.168	56	113	17	19	41	2	1	6	13	1	1	2	11	37	2	0	.61
oung Jr., E.	.202	41	109	12	22	33	4	2	1	8	0	1	1	6	28	5	1	.55
ITCHERS	.045	162	22	1	1	1	0	0	0	0	0	0	0	0	9	0	0	.09
OTALS	.242	162	5472	721	1323	2260	249	23	214	690	7	39	73	514	1300	89	22	.72
OPP.	.248	162	5445	722	1353	2262	256	19	205	683	14	35	65	546	1386	46	33	.73

2018 ANG	FF2 DF2	IGNATE	ו ווא ע:	FK2														
PLAYER	AVG	G	AB	R	H	TB	2B	3B	HR	RBI	SH	SF	HP	BB	SO	SB	CS	OPS
Arcia, F.	.000	1	1	0	0	0	0	0	0	0	0	0	0	0	0	0	0	.000
Blash, J.		1	0	0	0	0	0	0	0	0	0	0	0	0	0	0	0	.000
Fernandez, J.	.444	2	9	1	4	4	0	0	0	0	0	0	0	0	1	0	0	.888
Marte, J.	.000	1	1	0	0	0	0	0	0	0	0	0	0	0	0	0	0	.000
Ohtani, S.	.283	82	307	55	87	171	20	2	20	57	0	1	2	34	93	9	4	.915
Pujols, A.	.263	47	186	21	49	89	7	0	11	34	0	2	1	13	30	0	0	.790
Rivera, R.	.000	1	1	0	0	0	0	0	0	0	0	0	0	0	1	0	0	.000
Simmons, A.	.250	1	4	0	1	1	0	0	0	0	0	0	0	0	0	0	0	.500
Trout, M.	.196	15	46	6	9	12	0	0	1	4	0	0	1	16	18	3	1	.674
Upton, J.	.222	4	18	1	4	8	1	0	1	2	0	0	0	0	9	0	0	.666
Valbuena, L.	.000	1	1	0	0	0	0	0	0	0	0	0	0	0	1	0	0	.000
Young, C.	.000	1	3	0	0	0	0	0	0	0	0	0	0	0	2	1	0	.000
TOTALS	.267	152	577	84	154	285	28	2	33	97	0	3	4	63	155	12	5	.836

2018 ANGELS PITCHING

																					OPP
PITCHER	w	L	ERA	G	GS	CG	GF	SHO	SV	IP	н	R	ER	HR	HB	BB	IBB	SO	WP	BK	AVG
Almonte, M.	0	0	10.29	8	0	0	4	0	0	7.0	9	8	8	1	1	3	0	7	1	0	.300
Alvarez, J.	6	4	2.71	76	0	0	5	0	1	63.0	51	20	19	3	2	22	2	59	1	0	.217
Anderson, J.	3	3	4.07	57	0	0	10	0	4	55.1	42	25	25	3	4	40	3	67	9	1	.214
Arcia, F.	0	0	9.00	2	0	0	2	0	0	3.0	5	3	3	2	0	0	0	0	0	0	.385
Bard, L.	0	0	5.40	8	0	0	3	0	0	11.2	10	7	7	4	3	5	1	13	1	0	.222
Barria, J.	10	9	3.41	26	26	0	0	0	0	129.1	117	50	49	17	6	47	0	98	3	1	.242
Bedrosian, C.	5	4	3.80	71	0	0	7	0	1	64	63	30	27	7	2	26	0	57	1	0	.263
Bridwell, P.	1	0	17.55	5	1	0	2	0	0	6.2	14	13	13	5	0	2	0	3	0	0	.438
Buttrey, T.	0	1	3.31	16	0	0	4	0	4	16.1	15	7	6	0	0	5	0	20	0	1	.238
Cole, T.	4	2	2.75	18	2	0	4	0	0	36.0	20	11	11	3	3	12	0	39	1	0	.169
Despaigne, O.	0	3	8.20	8	4	0	0	0	0	18.2	30	18	17	3	1	11	0	17	0	0	.361
Drake, O.	0	1	5.19	8	0	0	6	0	0	8.2	15	5	5	2	0	1	0	8	0	0	.385
Heaney, A.	9	10	4.15	30	30	1	0	1	0	180.0	171	91	83	27	8	45	0	180	9	0	.248
Jerez, W.	0	0	6.00	17	0	0	1	0	0	15.0	17	14	10	3	0	8	0	15	2	0	.270
Jewell, J.	0	1	9.00	3	0	0	1	0	0	2.0	2	2	2	0	2	1	0	1	1	0	.250
Johnson, J.	5	3	3.84	62	1	0	14	0	2	63.1	64	38	27	9	1	22	1	45	5	0	.268
Krol, I.	0	0	0.00	1	0	0	0	0	0	2.0	1	0	0	0	0	1	0	2	0	0	.143
Lamp, J.	0	1	7.20	3	3	0	0	0	0	10.0	15	10	8	4	0	4	1	11	0	0	.326
McGuire, D.	0	2	6.07	17	4	0	6	0	0	29.2	29	22	20	7	5	21	0	26	2	0	.266
Middleton, K.	0	0	2.04	16	0	0	9	0	6	17.2	14	4	4	1	1	9	1	16	1	0	.233
Morales, O.	0	0	0.00	1	0	0	1	0	0	0.1	1	0	0	0	0	0	0	0	1	0	.500
Morris, A.	0	0	5.79	9	0	0	7	0	0	14.0	18	9	9	3	0	8	0	7	1	0	.316
Ohtani, S.	4	2	3.31	10	10	0	0	0	0	51.2	38	19	19	6	1	22	0	63	5	0	.203
Paredes, E.	0	0	6.87	14	0	0	7	0	0	18.1	25	14	14	5	1	7	0	15	0	0	.325
Parker, B.	2	1	3.26	67	0	0	41	0	14	66.1	63	24	24	12	3	19	1	70	8	0	.249
Pena, F.	3	5	4.18	19	17	0	1	0	0	92.2	87	45	43	12	4	28	0	85	7	0	.247
Ramirez, J.	0	2	9.45	2	2	0	0	0	0	6.2	7	8	7	3	0	7	0	4	0	0	.237
Ramirez, N.	7	5	4.54	69	1	0	12	0	1	83.1	75	43	42	15	6	30	3	95	4	0	.269
Richards, G.	5	4	3.66	16	16	0	0	0	0	76.1	64	43	31	11	1	34	0	87	15	0	.222
Robles, H.	0	1	2.97	37	0	0	11	0	2	36.1	32	15	12	2	1	15	0	36	1	0	.237
Shoemaker, M.	2	2	4.94	7	7	0	0	0	0	31.0	29	17	17	3	1	10	0	33	3	0	.244
Skaggs, T.	8	10	4.02	24	24	0	0	0	0	125.1	127	60	56	14	5	40	0	129	2	0	.262
Tazawa, J.	ō	0	2.25	9	0	ō	2	ō	ō	8.0	7	3	2	1	ō	3	ō	4	1	ō	.226
Tropeano, N.	5	6	4.74	14	14	ō	0	ō	ō	76.0	68	41	40	16	2	31	2	64	2	ō	.242
Wood, B.	1	0	2.31	13	0	0	1	0	0	11.2	8	3	3	1	1	7	2	10	0	0	.211
TOTALS	80	82	4.15	162	162	1	161	9	35	1437.1	1353	722	662	205	65	546	17	1386	87	3	.248
OPP.	82	80	4.22	162	162	2	160	10	46	1438.2	1323	721	674	214	73	514		1300	83	7	.242
UFF.	82	οU	4.22	102	102		100	10	40	1438.2	1323	/21	0/4	214	/3	514	38	1300	63	,	.242

WIN STREAK: 7; Apr. 8-14 LOSING STREAK: 6; June 23-28 & Aug. 19-26

YEAR BY YEAR STATISTICAL REVIEW



2019 ANG	ELS B/	ATTING																
PLAYER	AVG	G	AB	R	н	ТВ	2B	3B	HR	RBI	SH	SF	HP	ВВ	so	SB	CS	OPS
Calhoun, K.	.244	155	569	77	139	223	23	2	19	71	0	6	8	71	134	5	1	.725
Bemboom, A.	.102	22	49	2	5	8	0	0	1	3	1	0	0	1	19	0	0	.283
Bour, J.	.172	52	151	18	26	55	5	0	8	26	0	1	1	17	52	0	0	.623
Bourjos, P.	.091	26	44	4	4	5	1	0	0	2	0	1	0	1	15	2	0	.222
Calhoun, K.	.232	152	532	92	128	258	29	1	33	74	0	2	7	70	162	4	1	.792
Cowart, K.	.160	9	25	1	4	7	3	0	0	1	0	0	0	1	7	1	0	.472
Cozart, Z.	.124	38	97	4	12	14	2	0	0	7	0	3	2	5	16	0	0	.322
Fletcher, D.	.290	154	596	83	173	229	30	4	6	49	1	1	0	55	64	8	3	.734
Garneau, D.	.232	28	69	11	16	25	3	0	2	7	0	0	4	8	18	0	0	.708
Goodwin, B.	.262	136	413	65	108	194	29	3	17	47	1	3	3	38	129	7	3	.796
Hermosillo, M.	.139	18	36	7	5	8	1	1	0	3	0	1	4	5	19	2	0	.304
La Stella, T.	.295	80	292	49	86	142	8	0	16	44	0	0	3	20	28	0	0	.832
Lucroy, J.	.242	74	240	28	58	89	8	1	7	30	0	3	4	21	39	0	0	.680
Ohtani, S.	.286	106	384	51	110	194	20	5	18	62	0	4	2	33	110	12	3	.848
Parker, J.	.000	5	12	1	0	0	0	0	0	0	0	0	0	3	8	0	0	.200
Puello, C.	.390	12	41	6	16	28	3	0	3	12	0	0	0	3	8	0	0	1.183
Pujols, A.	.244	131	491	55	120	211	22	0	23	93	0	8	3	43	68	3	0	.734
Rengifo, L.	.238	108	357	44	85	130	18	3	7	33	1	3	5	40	93	0	0	.685
Simmons, A.	.264	103	398	47	105	145	19	0	7	40	0	0	2	24	37	10	2	.673
Smith, K.	.251	67	191	21	48	75	12	0	5	20	0	1	3	16	37	2	0	.710
Stassi, M.	.071	20	42	3	3	3	0	0	0	2	0	2	0	5	15	0	0	.235
Thaiss, M.	.211	53	147	17	31	62	7	0	8	23	0	0	0	17	52	0	0	.714
Tovar, W.	.193	31	83	5	16	21	5	0	0	5	0	0	0	5	15	0	0	.492
Trout, M.	.291	134	470	110	137	303	27	2	45	104	0	4	16	110	120	11	2∗	1.083
Upton, J.	.215	63	219	34	47	91	8	0	12	40	0	5	0	32	78	1	1	.724
Walsh, J.	.203	31	79	6	16	26	5	1	1	5	0	0	2	6	35	0	0	.605
Ward, T.	.190	20	42	4	8	14	3	0	1	2	0	0	0	6	23	0	0	.625
Wong, K.	.000	1	4	1	0	0	0	0	0	0	0	0	0	0	1	0	0	.000
PITCHERS	.059	14	17	0	1	1	0	0	0	0	0	0	0	1	7	0	0	.170
TOTALS	.247	162	5542	769	1368	2338	268	21	220	734	4	42	67	586	1276	65	20	.746
OPP.	.254	162	5575	868	1417	2558	284	28	267	832	12	43	82	576	1404	99	35	.790
2019 ANG	FLS DE	SIGNA	TEN HI	TTFR	2													
PLAYER	AVG	G	AB	R	н	ТВ	2B	3B	HR	RBI	SH	SF	HP	ВВ	so	SB	cs	OPS
Bour, J.	.000	3	6	0	0	0	0	0	0	0	0	0	- 0	1	4	0	0	.143
La Stella, T.	.250	3	12	2	3	10	1	0	2	2	0	0	1	0	1	0	0	1.141
Lucroy, J.	.077	3	13	0	1	1	ō	0	0	0	0	0	0	0	1	0	0	.154
Ohtani, S.	.284	92	373	50	106	190	20	5	18	61	0	4	2	30	106	12	3	.847
Pujols, A.	.179	29	106	9	19	28	6	0	10	12	0	3	2	7	12	1	0	.501
Simmons, A.	.500	1	4	0	2	20	0	0	0	12	0	0	0	0	0	0	0	1.000
Smith, K.	.353	5	17	4	6	8	2	0	0	1	0	0	0	2	3	0	0	.892
	.220	12	41	13	9	14	2	0		3	0	0	2	13	7		0	.892
Trout, M.					4		_	-	1	4	-	-	0			1	-	
Upton, J.	.190	5	21	2	4	8	0	0	1	4	0	0	0	1	9	0	1	.608

		ITCH	

																					OPP
PITCHER	W	L	ERA	G	GS	CG	GF	SHO	SV	IP	Н	R	ER	HR	НВ	BB	IBB	SO	WP	BK	AVG
Allen, C.	0	2	6.26	25	0	0	13	0	4	23	24	16	16	9	0	20	0	29	3	0	.255
Anderson, J.	3	0	5.55	54	0	0	7	0	1	47	42	32	29	6	1	32	0	60	4	0	.232
Bard, L.	3	3	4.78	32	3	0	5	0	0	49	41	27	26	8	5	13	1	40	5	1	.228
Barria, J.	4	10	6.42	19	13	0	1	0	0	82.2	92	61	59	24	2	27	0	75	1	0	.275
Bedrosian, C.	3	3	3.23	59	7	0	5	0	1	61.1	48	30	22	7	3	22	0	64	9	0	.207
Buttrey, T.	6	7	3.98	72	0	0	6	0	2	72.1	69	34	32	8	5	23	0	84	6	0	.247
Cahill, T.	4	9	5.98	37	11	0	12	0	0	102.1	111	71	68	25	6	39	0	81	14	0	.273
Canning, G.	5	6	4.58	18	17	0	1	0	0	90.1	80	46	46	14	8	30	0	96	9	1	.235
Cole, T.	3	4	5.92	38	6	0	9	0	0	51.2	58	35	34	2	2	24	4	50	3	0	.286
Curtiss, J.	0	0	3.86	1	0	0	1	0	0	2.1	2	1	1	0	0	3	0	1	0	0	.222
Del Pozo, M.	1	1	10.61	17	0	0	1	0	0	9.1	10	11	11	3	0	8	0	11	0	0	.286
Freeman, S.	0	0	4.50	1	0	0	0	0	0	2	3	1	1	1	0	2	0	0	0	0	.333
García, L.	2	1	4.35	64	2	0	18	0	1	62	61	35	30	13	5	33	1	57	7	0	.257
Harvey, M.	3	5	7.09	12	12	0	0	0	0	59.2	63	48	47	13	3	29	0	39	3	0	.275
Heaney, A.	4	6	4.91	18	18	0	0	0	0	95.1	93	53	52	20	7	30	1	118	4	0	.251
Jewell, J.	0	0	6.84	18	0	0	7	0	0	26.1	28	20	20	8	3	8	0	23	0	0	.275
Mejia, A.	0	0	3.46	20	0	0	2	0	0	13	9	6	5	1	0	8	0	13	0	0	.184
Middleton, K.	0	0	1.17	11	0	0	0	0	0	7.2	4	1	1	0	0	7	0	6	1	0	.154
Peters, D.	4	4	5.38	17	12	0	1	0	0	72	85	50	43	18	5	26	1	55	1	2	.290
Peña, F.	8	3	4.58	22	7	0	1	0	0	96.1	80	56	49	16	6	34	0	101	8	0	.219
Ramírez, JC	0	0	4.50	5	0	0	3	0	0	8	8	4	4	1	1	1	0	4	1	0	.250
Ramirez, N.	5	4	3.99	51	7	0	10	0	0	67.2	59	30	30	9	5	20	1	79	2	0	.232
Ramsey, M.	0	0	0.00	1	0	0	1	0	0	1	0	0	0	0	0	0	0	1	0	0	.000
Robles, H.	5	1	2.48	71	1	0	51	0	23	72.2	58	20	20	6	0	16	1	75	4	1	.221
Rodriguez, J.	0	1	2.75	9	1	0	2	0	0	19.2	17	6	6	5	0	11	0	13	1	0	.233
Sandoval, P.	0	4	5.03	10	9	0	0	0	0	39.1	35	22	22	6	1	19	0	42	4	1	.240
Skaggs, T.	7	7	4.29	15	15	0	0	0	0	79.2	73	41	38	9	2	28	0	78	2	2	.242
Stratton, C.	0	2	8.59	7	5	0	0	0	0	29.1	43	28	28	6	0	18	0	22	1	0	.344
Suarez, J.	2	6	7.11	19	15	0	0	0	0	81	100	67	64	23	10	33	1	72	5	1	.304
Tropeano, N.	0	1	9.88	3	1	0	0	0	0	13.2	18	15	15	6	2	6	0	10	0	0	.316
Walsh, J.	0	0	1.80	5	0	0	5	0	0	5	3	1	1	0	0	6	0	5	0	0	.176
TOTALS	72	90	5.12	162	162	0	162	0	32	1442.2	1417	868	820	267	82	576	11	1404	98	9	.254
OPP.	90	72	4.41	162	162	0	158	4	36	1452.1	1368	769	711	220	67	586	29	1276	75	3	.247

LOSING STREAK: 8; July 31-Aug. 9







CLUB HISTORY YEAR BY YEAR STATISTICAL REVIEW

2020	ANGELS BAT	HNG
PLAYER	AVG	G
Adell I	161	38

PLAYER	AVG	G	AB	R	н	TB	2B	3B	HR	RBI	SH	SF	HP	BB	SO	SB	CS	OPS
Adell, J.	.161	38	124	9	20	33	4	0	3	7	0	0	1	7	55	0	1	.478
Barreto, F.	.118	6	17	0	2	2	0	0	0	2	0	0	1	0	8	1	0	.284
Bemboom, A.	.208	21	48	9	10	20	1	0	3	5	2	1	2	7	13	0	1	.744
Briceño, J.	.200	2	5	0	1	1	0	0	0	0	0	0	0	1	1	0	0	.533
Castro, J.	.192	18	52	5	10	20	4	0	2	6	0	0	0	10	23	0	0	.707
Fletcher, D.	.319	49	207	31	66	88	13	0	3	18	1	2	0	20	25	2	1	.801
Goodwin, B.	.242	30	95	12	23	44	7	1	4	17	0	1	1	12	35	1	0	.793
Hermosillo, M.	.250	7	8	0	2	2	0	0	0	2	0	1	0	1	1	1	0	.550
Jones, J.	.429	3	7	2	3	3	0	0	0	1	0	0	0	0	2	0	0	.857
La Stella, T.	.273	28	99	15	27	47	8	0	4	14	1	1	1	15	7	1	0	.845
Ohtani, S.	.190	44	153	23	29	56	6	0	7	24	0	0	0	22	50	7	1	.657
Pujols, A.	.224	39	152	15	34	60	8	0	6	25	0	1	1	9	25	0	0	.665
Rendon, A.	.286	52	189	29	54	94	11	1	9	31	0	0	5	38	31	0	0	.916
Rengifo, L.	.156	33	90	12	14	18	1	0	1	3	2	0	0	14	26	3	1	.469
Simmons, A.	.297	30	118	19	35	42	7	0	0	10	0	0	1	8	16	2	0	.702
Soto, E.	.333	3	6	2	2	3	1	0	0	0	0	0	0	1	1	0	0	.929
Stassi, M.	.278	31	90	12	25	48	2	0	7	20	0	3	1	11	21	0	0	.886
Thaiss, M.	.143	8	21	3	3	6	0	0	1	1	0	0	0	4	8	0	0	.566
Trout, M.	.281	53	199	41	56	120	9	2	17	46	0	4	3	35	56	1	1	.993
Upton, J.	.204	42	147	20	30	62	5	0	9	22	0	1	7	11	43	0	2	.711
Walsh, J.	.293	32	99	19	29	64	4	2	9	26	0	3	1	5	15	0	0	.970
Ward, T.	.277	34	94	16	26	36	6	2	0	5	0	0	0	8	28	2	0	.716
PITCHERS		1	0	0	0	0	0	0	0	0	0	0	0	1	0	0	0	1.000
TOTALS	.248	60	2020	294	501	869	97	8	85	285	6	18	25	239	490	21	8	.762
OPP.	.245	60	2011	321	492	864	106	10	82	304	3	21	21	199	523	50	17	.746

2020 ANGELS DESIGNATED HITTERS

PLAYER	AVG	G	AB	R	н	TB	2B	3B	HR	RBI	SH	SF	HP	BB	SO	SB	CS	OPS	
La Stella, T.	.000	3	7	0	0	0	0	0	0	0	0	0	0	3	0	0	0	.300	
Ohtani, S.	.187	40	150	22	28	55	6	0	7	24	0	0	0	22	48	7	1	.657	
Pujols, A.	.196	12	51	5	10	23	1	0	4	9	0	0	0	4	9	0	0	.706	
Thaiss, M.	.000	2	5	0	0	0	0	0	0	0	0	0	0	2	1	0	0	.286	
Trout, M.	.500	1	2	2	1	2	1	0	0	0	0	0	0	2	0	0	0	1.750	
Upton, J.	.091	3	11	1	1	4	0	0	1	1	0	0	0	0	7	0	0	.455	
Ward, T.	.000	1	1	0	0	0	0	0	0	0	0	0	0	0	0	0	0	.000	
TOTALS	.176	60	227	30	40	84	8	0	12	34	0	0	0	33	65	7	1	.651	

2020 ANGELS PITCHING

																					OPP
PITCHER	W	L	ERA	G	GS	CG	GF	SHO	SV	IP	Н	R	ER	HR	HB	BB	IBB	SO	WP	BK	AVG
Andriese, M.	2	4	4.50	16	1	0	3	0	2	32.0	21	17	16	5	1	11	0	33	0	0	.184
Bard, L.	0	0	6.75	6	0	0	3	0	0	5.1	7	4	4	2	0	0	0	7	0	1	.304
Barnes, J.	0	2	5.50	18	0	0	5	0	0	18.0	19	13	11	1	2	4	0	24	0	0	.275
Barria, J.	1	0	3.62	7	5	0	2	0	0	32.1	27	13	13	3	1	9	1	27	0	0	.223
Bedrosian, C.	0	0	2.45	11	0	0	3	0	0	14.2	10	4	4	0	0	6	0	11	1	0	.196
Bemboom, A.	0	0	0.00	1	0	0	1	0	0	1.0	0	0	0	0	0	1	0	0	0	0	.000
Buchter, R.	2	0	4.50	10	0	0	1	0	0	6.0	5	4	3	2	0	6	0	8	1	0	.217
Bundy, D.	6	3	3.29	11	11	1	0	0	0	65.2	51	27	24	5	4	17	1	72	2	0	.208
Buttrey, T.	2	3	5.81	27	0	0	14	0	5	26.1	28	18	17	4	1	9	3	18	2	0	.283
Canning, G.	2	3	3.99	11	11	0	0	0	0	56.1	54	29	25	8	1	23	0	56	5	0	.257
Heaney, A.	4	3	4.46	12	12	0	0	0	0	66.2	63	35	33	9	2	19	1	70	2	0	.246
Keller, K.	0	0	7.71	2	0	0	1	0	0	2.1	3	2	2	0	0	2	0	1	1	0	.273
Mayers, M.	2	0	2.10	29	0	0	4	0	2	30.0	18	10	7	2	1	9	0	43	0	0	.162
Middleton, K.	0	1	5.25	13	0	0	4	0	0	12.0	12	8	7	2	0	6	0	11	1	0	.273
Milner, H.	0	0	8.10	19	0	0	4	0	0	13.1	13	12	12	5	1	6	0	13	0	0	.250
Ohtani, S.	0	1	37.80	2	2	0	0	0	0	1.2	3	7	7	0	0	8	0	3	1	0	.375
Peña, F.	3	0	4.05	25	0	0	5	0	2	26.2	27	12	12	2	1	8	0	29	3	0	.255
Peters, D.	0	0	16.20	1	1	0	0	0	0	1.2	3	4	3	2	0	0	0	2	0	0	.333
Quijada, J.	0	1	7.36	6	0	0	1	0	0	3.2	6	4	3	1	1	2	0	6	0	0	.375
Ramirez, N.	1	0	3.00	21	0	0	3	0	0	21.0	15	7	7	2	1	9	2	14	1	0	.203
Robles, H.	0	2	10.26	18	0	0	5	0	1	16.2	19	20	19	4	1	10	0	20	1	0	.284
Rodriguez, J.	0	0	0.00	1	0	0	0	0	0	1.2	2	0	0	0	0	1	0	0	0	0	.286
Sandoval, P.	1	5	5.65	9	6	0	0	0	0	36.2	37	26	23	10	0	12	0	33	2	0	.252
Suarez, J.	0	2	38.57	2	2	0	0	0	0	2.1	10	10	10	1	1	5	0	2	1	0	.588
Teheran, J.	0	4	10.05	10	9	0	0	0	0	31.1	39	35	35	12	2	16	0	20	1	0	.305
TOTALS	26	34	5.09	60	60	1	59	2	12	525.1	492	321	297	82	21	199	8	523	25	1	.245
OPP	34	26	4 62	60	60	1	59	3	15	529.2	501	294	272	85	25	239	8	490	23	- 1	248

WIN STREAK: 5; Sept. 3-6 LOSING STREAK: 4; Aug. 12-16 & Aug. 18-21

CAREER BATTING LEADERS



	AVERAGE ★	
1.	Vladimir Guerrero	.319
2.	Rod Carew	.314
3.	MIKE TROUT	.305
4.	Garret Anderson	.296
5.	Howie Kendrick	.292
6.	Chone Figgins	.291
7.	Wally Joyner	.286
	Darin Erstad	.286
9.	Tim Salmon	.282
10.	Adam Kennedy	.280
	OAMEO	

	GAMES	
1.	Garret Anderson	2,013
2.	Tim Salmon	1,672
3.	Brian Downing	1,661
4.	Jim Fregosi	1,429
5.	Darin Erstad	1,320
6.	MIKE TROUT	1,288
7.	Bobby Grich	1,222
8.	Erick Aybar	1,220
9.	Albert Pujols	1,181
10.	Gary DiSarcina	1,086
	Dick Schofield	1,086

	AT-BATS	
1	. Garret Anderson	7,989
2	. Tim Salmon	5,934
3	. Brian Downing	5,854
4	. Darin Erstad	5,258
5	. Jim Fregosi	5,244
6	. MIKE TROUT	4,656
7	. Albert Pujols	4,613
8	. Erick Aybar	4,427
9	. Howie Kendrick	4,117
10	. Bobby Grich	4,100

	KUNS	
1.	Garret Anderson	1,024
2.	Tim Salmon	986
3.	MIKE TROUT	967
4.	Brian Downing	889
5.	Darin Erstad	818
6.	Jim Fregosi	691
7.	Bobby Grich	601
8.	Chone Figgins	596
9.	Erick Aybar	572
10.	Albert Pujols	561

	HITS	
1.	Garret Anderson	2,368
2.	Tim Salmon	1,674
3.	Brian Downing	1,588
4.	Darin Erstad	1,505
5.	MIKE TROUT	1,419
6.	Jim Fregosi	1,408
7.	Erick Aybar	1,223
8.	Howie Kendrick	1,204
9.	Albert Pujols	1,180
10.	Bobby Grich	1,103

	•	
	TOTAL BASES	
1.	Garret Anderson	3,743
2.	Tim Salmon	2,958
3.	MIKE TROUT	2,715
4.	Brian Downing	2,580
5.	Darin Erstad	2,186
6.	Jim Fregosi	2,112
7.	Albert Pujols	2,062
8.	Bobby Grich	1,788
9.	Vladimir Guerrero	1,767
10.	Howie Kendrick	1,747

	EXTRA-BASE HI	TS
1.	Garret Anderson	796
2.	Tim Salmon	662
3.	MIKE TROUT	627
4.	Brian Downing	526
5.	Albert Pujols	437
6.	Darin Erstad	423
7.	Jim Fregosi	404
8.	Vladimir Guerrero	377
9.	Bobby Grich	357
	Howie Kendrick	357
DOUBLES		

	Howie Kendrick	357
	DOUBLES	
1.	Garret Anderson	489
2.	Tim Salmon	339
3.	Brian Downing	282
4.	Darin Erstad	279
5.	MIKE TROUT	268
6.	Howie Kendrick	249
7.	Erick Aybar	222
8.	Jim Fregosi	219
9.	Albert Pujols	214
LO.	Vladimir Guerrero	194

	TRIPLES	
1.	Jim Fregosi	70
2.	Chone Figgins	53
3.	MIKE TROUT	49
4.	Erick Aybar	43
5.	Garret Anderson	35
6.	Adam Kennedy	32
	Mickey Rivers	32
8.	Darin Erstad	30
	Howie Kendrick	30
10.	Luis Polonia	27
	Dick Schofield	27

	HOME RUNS	
1.	MIKE TROUT	310
2.	Tim Salmon	299
3.	Garret Anderson	272
4.	Brian Downing	222
	Albert Pujols	222
6.	Troy Glaus	182
7.	Vladimir Guerrero	173
8.	Chili Davis	156
9.	Bobby Grich	154
10.	Don Baylor	141

	RUNS BATTED IN	
1.	Garret Anderson	1,292
2.	Tim Salmon	1,016
3.	Brian Downing	846
4.	MIKE TROUT	816
5.	Albert Pujols	783
6.	Darin Erstad	625
7.	Chili Davis	618
8.	Vladimir Guerrero	616
9.	Bobby Grich	557
10.	Jim Fregosi	546

	BASES ON BALLS	
1.	Tim Salmon	970
2.	Brian Downing	866
3.	MIKE TROUT	865
3.	Bobby Grich	630
5.	Jim Fregosi	558
6.	Chili Davis	493
7.	Troy Glaus	470
8.	Darin Erstad	419
9.	Chone Figgins	412
10.	Rod Carew	405

	STRIKEOUTS				
1.	Tim Salmon	1,360			
2.	MIKE TROUT	1,215			
3.	Garret Anderson	1,117			
4.	Kole Calhoun	862			
5.	Jim Fregosi	835			
6.	Darin Erstad	796			
7.	Troy Glaus	784			
8.	Howie Kendrick	761			
9.	Brian Downing	759			
10.	Bobby Grich	758			

	STOLEN BASES	
1.	Chone Figgins	280
2.	MIKE TROUT	203
3.	Gary Pettis	186
4.	Luis Polonia	174
5.	Darin Erstad	170
6.	Erick Aybar	141
7.	Sandy Alomar	139
8.	Mickey Rivers	126
9.	Adam Kennedy	123
	Devon White	123

ON-BASE PCT. ★			
1.	MIKE TROUT	.419	
2.	Rod Carew	.393	
3.	Tim Salmon	.385	
4.	Vladimir Guerrero	.381	
5.	Albie Pearson	.379	
6.	Brian Downing	.372	
7.	Bobby Grich	.370	
8.	Chili Davis	.365	
9.	Bobby Abreu	.364	
10.	Chone Figgins	.363	

	SLUGGING PCT. ★	
1.	MIKE TROUT	.583
2.	Vladimir Guerrero	.546
3.	Tim Salmon	.498
4.	Troy Glaus	497
5.	Garret Anderson	.469
6.	Chili Davis	.464
7.	Doug DeCinces	.463
8.	Wally Joyner	.450
9.	Don Baylor	.448
10.	Albert Pujols	.447

OPS ★			
1.	MIKE TROUT	1.002	
2.	Vladimir Guerrero	.927	
3.	Tim Salmon	.884	
4.	Troy Glaus	.854	
5.	Chili Davis	.829	
6.	Brian Downing	.813	
7.	Bobby Grich	.806	
8.	Wally Joyner	.801	
9.	Doug DeCinces	.798	
10.	Garret Anderson	.796	

All Caps/BOLD — Current Angel

Based on 3,000-or-more plate appearances





CLUB HISTORY SINGLE SEASON BATTING

Dag		ST AVERAG	E	
	sed on 502 plate appearar		2000	
1.	Darin Erstad	.355	2000	
2.	Rod Carew	.339	1983	
3.	Vladimir Guerrero	.337	2004	
4.	Rod Carew	.331	1980	
5.	Chone Figgins	.330	2007	
_	Tim Salmon	.330	1995	
7.	Vladimir Guerrero	.329	2006	
_	Alex Johnson	.329	1970★	
9.	MIKE TROUT Brian Downing	. 326 .326	2012 1979	
	ſ	AMES		
1.		162	1979★	
	Sandy Alomar	162	1971★	
	Sandy Alomar	162	1970★	
	Jim Fregosi	162	1966	
	Bobby Knoop	162	1964	
6.	Garret Anderson	161	2001	
	Troy Glaus	161	2001	
	Mo Vaughn	161	2000	
	Jim Fregosi	161	1969	
	Bobby Knoop	161	1966	
	Jim Fregosi	161	1965	
	A	T-BATS		
1.	Sandy Alomar	689	1971★	
2.	Darin Erstad	676	2000★	
3.	Garret Anderson	672	2001	
	Sandy Alomar	672	1970	
5.	Billy Moran	659	1962	
6.	Carney Lansford	654	1979	
7.	Garret Anderson	647	2000	
8.	Chone Figgins	642	2005	
9.	Devon White	639	1987	
10.	Orlando Cabrera	638	2007	
	Garret Anderson	638	2003	
	Garret Anderson	638	2002	
		RUNS		
1.	MIKE TROUT	129	2012★	
2.	Vladimir Guerrero	124	2004★	
3.	MIKE TROUT	123	2016★	
4.	Darin Erstad	121	2000	
5.	Troy Glaus	120	2000	
	Jim Edmonds	120	1995	
	Don Baylor	120	1979★	
8.	Tony Phillips	119	1995	
9.	MIKE TROUT	115	2014★	
	Jim Edmonds	115	1998	
	Albie Pearson	115	1962★	
		HITS		
1.	Darin Erstad	240	2000★	
2.	Vladimir Guerrero	206	2004	
3.	Alex Johnson	202	1970	
4.	Garret Anderson	201	2003	
5.	Vladimir Guerrero	200	2006	
6.	Garret Anderson	195	2002	
7.	Garret Anderson	194	2001	
8	Orlando Cabrera	192	2007	

2013

192 2007

189 1997

	TO	TAL BASES	
1.	Vladimir Guerrero	366	2004★
	Darin Erstad	366	2000
3.	Garret Anderson	345	2003
4.	Garret Anderson	344	2002
5.	Troy Glaus	340	2000
6.	MIKE TROUT	339	2015
7.	MIKE TROUT	338	2014★
8.	Garret Anderson	336	2000
9.	Vladimir Guerrero	335	2006
10.	Don Baylor	333	1979
	EXT	RA-BASE HIT	S
1.	Garret Anderson	88	2002
2.	Troy Glaus	85	2000
3.	MIKE TROUT	84	2014
4.	Garret Anderson	82	2003
5.	Troy Glaus	81	2001
6.	SHOHEI OHTANI	80	2021
	Albert Pujols	80	2012
	Vladimir Guerrero	80	2004
9.	MIKE TROUT	79	2015
	Kendrys Morales	79	2009
		DOUBLES	
1.	Garret Anderson	56	2002★
2.	Albert Pujols	50	2012
3.	Garret Anderson	49	2003★
4.	Vladimir Guerrero	45	2007
	Orlando Cabrera	45	2006
6.	Kendrys Morales	43	2009
7.	Jim Edmonds	42	1998
	Johnny Ray	42	1988
	Doug DeCinces	42	1982
10.	Garret Anderson	41	1998
	Howie Kendrick	41	2010
	Bobby Abreu	41	2010
		TRIPLES	
1.	Chone Figgins	17	2004
2.	Devon White	13	1989
	Mickey Rivers	13	1975★
	Jim Fregosi	13	1968★
5.	Jim Fregosi	12	1963
6.	Peter Bourjos	11	2011
	Adam Kennedy	11	2000
	Mickey Rivers	11	1974★
	Bobby Knoop	11	1966★
10.	Chone Figgins	10	2005
	Jerry Remy	10	1977
		OME RUNS	
1.	Troy Glaus	UNIL KUNS	2000★
2.	SHOHEI OHTANI	46	2021
3.	MIKE TROUT	45	2019
4.	MIKE TROUT	41	2015
	Troy Glaus	41	2001
6.	Albert Pujols	40	2015
7.	MIKE TROUT	39	2018
•	Vladimir Guerrero	39	2004
	Reggie Jackson	39	1982★
10.	Bobby Bonds	37	1977
	Leon Wagner	37	1962
	Leon wagner		

9. MIKE TROUT

10. Garret Anderson

8. Orlando Cabrera

^{★ =} led or tied for league lead

CLUB HISTORY SINGLE SEASON BATTING



RUNS BATTED IN				
1.	Don Baylor	139	1979★	
2.	Tim Salmon	129	1997	
3.	Vladimir Guerrero	126	2004	
4.	Vladimir Guerrero	125	2007	
5.	Garret Anderson	123	2002	
	Garret Anderson	123	2001	
7.	Albert Pujols	119	2016	
8.	Garret Anderson	117	2000	
	Mo Vaughn	117	2000	
	Wally Joyner	117	1987	

	BASES ON BALLS				
1.	MIKE TROUT	122	2018★		
2.	MIKE TROUT	116	2016★		
3.	Tony Phillips	113	1995		
4.	Troy Glaus	112	2000		
5.	MIKE TROUT	110	2013★		
	MIKE TROUT	110	2019		
7.	Troy Glaus	107	2001		
8.	Brian Downing	106	1987★		
9.	Tim Salmon	104	2000		
10.	Chone Figgins	101	2009★		

	:	STRIKEOUTS	
1.	SHOHEI OHTANI	189	2021
2.	MIKE TROUT	184	2014★
	Mark Trumbo	184	2013
4.	Mo Vaughn	181	2000★
5.	JUSTIN UPTON	176	2018
6.	Kole Calhoun	164	2015
7.	Troy Glaus	163	2000
8.	Kole Calhoun	162	2019
9.	MIKE TROUT	158	2015
	Josh Hamilton	158	2013
	Troy Glaus	158	2001

		STOLEN BASES	
1.	Mickey Rivers	70	1975★
2.	Chone Figgins	62	2005★
3.	Gary Pettis	56	1985
4.	Luis Polonia	55	1993
5.	Chone Figgins	52	2006
6.	Luis Polonia	51	1992
7.	Gary Pettis	50	1986
8.	MIKE TROUT	49	2012★
9.	Chad Curtis	48	1993
	Luis Polonia	48	1991
	Gary Pettis	48	1984

		SACRIFICE HI	TS	
1.	Tim Foli	26	5	1982★
2.	Bob Boone	23	3	1982
3.	Luis Sojo	19	Э	1991★
	Bobby Grich	19	Э	1978
	Jerry Remy	19	Э	1977
6.	David Eckstein	16	5	2001★
	Gary DiSarcina	16	5	1996
	Bob Boone	16	5	1985
	Juan Beniquez	16	5	1982
	Rod Carew	16	5	1982

	SACF	RIFICE FLIES	S
1.	Dan Ford	13	1979★
2.	Johnny Ray	12	1989
	Wally Joyner	12	1986★
	Doug DeCinces	12	1984
	Don Baylor	12	1979★
	Don Baylor	12	1978★
7.	Orlando Cabrera	11	2007★
	Orlando Cabrera	11	2006★
	Tim Salmon	11	1997
	Carney Lansford	11	1980

	HIT BY	PITCH	
1.	David Eckstein	27	2002★
2.	David Eckstein	21	2001★
3.	Martin Maldonado	18	2017
	Don Baylor	18	1978★
	Rick Reichardt	18	1968
6.	Brian Downing	17	1987
	Brian Downing	17	1986
8.	MIKE TROUT	16	2019
9.	Jose Guillen	15	2004
	David Eckstein	15	2003
	Brad Fullmer	15	2002

	ON-BASE	PCT.	
Bas	ed on 502 plate appearances)		
1.	MIKE TROUT	.460	2018★
2.	MIKE TROUT	.442	2017★
3.	MIKE TROUT	.441	2016★
4.	MIKE TROUT	.438	2019★
5.	MIKE TROUT	.432	2013
6.	Tim Salmon	.429	1995
	Chili Davis	.429	1995
8.	Albie Pearson	.420	1961
9.	Brian Downing	.418	1979
10.	Chili Davis	.410	1994
	Tim Salmon	.410	1998

	SLUGGI	NG PCT. ★	*
1.	MIKE TROUT	.645	2019★
2.	MIKE TROUT	.629	2017★
3.	MIKE TROUT	.628	2018★
4.	Troy Glaus	.604	2000
5.	MIKE TROUT	.603	2020
6.	Vladimir Guerrero	.598	2004
7.	Tim Salmon	.594	1995
8.	SHOHEI OHTANI	.594	2021
9.	MIKE TROUT	.590	2015★
10.	Kendrys Morales	.569	2009

		OPS★★	
1.	MIKE TROUT	1.088	2018★
2.	MIKE TROUT	1.083	2019★
3.	MIKE TROUT	1.071	2017★
4.	Tim Salmon	1.024	1995
5.	Troy Glaus	1.008	2000
6.	MIKE TROUT	.993	2020
7.	MIKE TROUT	.991	2016
	MIKE TROUT	.991	2015★
9.	Vladimir Guerrero	.989	2004
10.	MIKE TROUT	.988	2013

All CAPS/BOLD - Current Angel

★ = led or tied for league lead

Based on 3.1 plate appearances multiplied by games played







CLUB HISTORY ROOKIE SINGLE SEASON BATTING

F	A		
	HIGHEST A	VERAGI	E
(Bas	ed on 502 plate ap	pearances)
1.	MIKE TROUT	.326	2012
2.	Reggie Willits	.293	2007
3.	Wally Joyner	.290	1986
4.	David Eckstein	.287	2001
5.	Lee Thomas	.284	1961
	Tim Salmon	.283	1993
	GAM	ES	
1.	Bobby Knoop	162	1964
2.	Devon White	159	1987
3.	Gary DiSarcina	157	1992
4.	Adam Kennedy	156	2000
5.	Paul Schaal	155	1965
	Bob Rodgers	155	1962
	AT-BA	ATS	
1.	Devon White	639	1987
2.	Adam Kennedy	598	2000
3.	Wally Joyner	593	1986
4.	David Eckstein	579	2001
5.	Jerry Remy	569	1975
	RUN	S	
1.	MIKE TROUT	129	2012
2.	Devon White	103	1987
3.	Tim Salmon	93	1993
4.	David Eckstein	82	2001
	Adam Kennedy	82	2000
	Wally Joyner	82	1986
	Jerry Remy	82	1975
	HIT	S _	
1.	MIKE TROUT	182	2012

4.	David Eckstein	166	2001		
5.	Adam Kennedy	159	2000		
	,				
	TOTAL BA	ISES			
1.	MIKE TROUT	315	2012		
2.	Devon White	283	1987		
3.	Tim Salmon	276	1993		
4.	Wally Joyner	271	1986		
5.	Mark Trumbo	257	2011		
EXTRA-BASE HITS					
1.	Tim Salmon	67	1993		
2.	MIKE TROUT	65	2012		

172 1986

168 1987

62 1987

61 2011

57 1961

2. Wally Joyner

3. Devon White

Devon White

4. Mark Trumbo

Ken Hunt

DOUBLES					
1.	Tim Salmon	35	1993		
2.	Bob Rodgers	34	1962		
3.	Adam Kennedy	33	2000		
	Devon White	33	1987		
5.	Mark Trumbo	31	2011		

TRIPLES					
1.	Adam Kennedy	11	2000		
2.	MIKE TROUT	8	2012		
3.	Gary Pettis	6	1984		
	Bob Rodgers	6	1962		
5.	4 PLAYERS TIED	5			
HOME RUNS					
1.	Tim Salmon	31	1993		

	III III III III III					
1.	Tim Salmon	31	1993			
2.	MIKE TROUT	30	2012			
3.	Mark Trumbo	29	2011			
4.	Ken Hunt	25	1961			
5.	Devon White	24	1987			
	Lee Thomas	24	1961			
RUNS BATTED IN						
1.	Wally Joyner	100	1986			

2. Tim Salmon

5. Ken Hunt

3. Mark Trumbo

Devon White

1993

95

87 2011

87 1987

1961

	ON-BASE PCT					
Based on 502 plate appearances)						
1.	MIKE TROUT	.399	2012			
2.	Reggie Willits	.391	2007			
3.	TIm Salmon	.382	1993			
4.	David Eckstein	.355	2001			
5.	Lee Thomas	.353	1961			

Based on 502 plate appearances)				
1.	MIKE TROUT	.564	2012	
2.	Tim Salmon	.536	1993	
3.	Lee Thomas	.491	1961	
4.	Ken Hunt	.454	1961	
5.	Mark Trumbo	.477	2011	

SLUGGING PCT

	OPS		
Bas	ed on 502 plate appe	arances)
1.	MIKE TROUT	.963	2012
2.	Tim Salmon	.918	1993
3.	Lee Thomas	.844	1961
4.	Ken Hunt	.810	1961
5.	Wally Joyner	.805	1986
	DACECONE	MILO	

	RASES UN BALLS				
1.	Tim Salmon	82	1993		
2.	Reggie Willits	69	2007		
3.	MIKE TROUT	67	2012		
4.	Willie Aikens	61	1979		
	Paul Schaal	61	1965		

	21KIKEUU12							
	MIKE TROUT	139	2012					
١.	Tim Salmon	135	1993					
	Devon White	135	1987					
١.	Mark Trumbo	120	2011					
	Ken Hunt	120	1961					

	STOLEN BAS	SES	
1.	MIKE TROUT	49	2012
2.	Gary Pettis	48	1984
3.	Chad Curtis	43	1992
4.	Jose Cardenal	37	1965
5.	Jerry Remy	34	1975

	SACRIFICE HITS				
1.	David Eckstein	16	2001		
2.	Mark McLemore	15	1987		
3.	Devon White	14	1987		
4.	Steve Lubratich	13	1983		
	Dick Schofield	13	1984		

	SACRIFICE FLIES					
1.	Wally Joyner	12	1986			
2.	Tim Salmon	8	1993			
	Bob Rodgers	8	1962			
4.	J.B. Shuck	7	2013			
	MIKE TROUT	7	2012			
	Bengie Molina	7	2000			
	Carney Lansford	7	1978			

HIT BY PI	TCH	
David Eckstein	21	2001
Rick Reichardt	13	1966
Charlie Dees	8	1963
Gary DiSarcina	7	1992
Ron Jackson	7	1976
Dave Chalk	7	1974
	David Eckstein Rick Reichardt Charlie Dees Gary DiSarcina Ron Jackson	Rick Reichardt 13 Charlie Dees 8 Gary DiSarcina 7 Ron Jackson 7

	GAMES BY POSITION						
1B	Wally Joyner	152	1986				
2B	Bobby Knoop	161	1964				
SS	Gary DiSarcina	157	1992				
3B	Paul Schaal	153	1965				
OF	Devon White	159	1987				
OF	Tim Salmon	140	1993				
OF	MIKE TROUT	139	2012				
С	Bob Rodgers	150	1962				
DH	SHOHEI OHTANI	82	2018				

	ROOKIE ALL-STARS				
OF	MIKE TROUT	2012			
1B	Wally Joyner	1986★			
SS	Dave Chalk	1974			

All CAPS/BOLD — Current Angel

★ Indicates starter



President Ronald Reagan

CLUB HISTORY YEARLY LEADERS BATTING



★ Based on 502 plate appearances ★★ Based on 3.1 plate appearances multiplied by games played by Angels # Led or tied for league Bold face indicates club record

Year	Average★	Games	At Bats	Runs	Hits	Total Bases
1961	Pearson	Hunt	Hunt	Pearson	L. Thomas	Wagner
	(.288)	(149)	(479)	(92)	(129)	(232)
1962	L. Thomas	4 with	Moran	Pearson#	Moran	Wagner
	(.290)	(160)	(659)	(115)	(186)	(306)
1963	Pearson	Fregosi, Pearson	Moran	Pearson	Pearson	Wagner
	(.304)	(154)	(597)	(92)	(176)	(251)
1964	Fregosi	Knoop	Rodgers	Fregosi	Fregosi	Fregosi
	(.277)	(162)	(514)	(86)	(140)	(234)
1965	Fregosi	Fregosi	Fregosi	Fregosi	Fregosi	Fregosi
	(.277)	(161)	(602)	(66)	(167)	(245)
1966	Cardenal	Fregosi	Fregosi	Fregosi	Cardenal	Fregosi
	(.276)	(162)	(611)	(78)	(155)	(239)
1967	Fregosi	Knoop	Fregosi	Mincher	Fregosi	Mincher
	(.290)	(159)	(590)	(81)	(171)	(237)
1968	Reichardt	Fregosi	Fregosi	Fregosi	Fregosi	Reichardt
	(.255)	(159)	(614)	(77)	(150)	(225)
1969	Johnstone	Fregosi	Fregosi	Fregosi	Alomar	Fregosi
	(.270)	(161)	(580)	(78)	(153)	(221)
1970	Johnson#	Alomar#	Alomar	Fregosi	Johnson	Johnson
	(.329)	(162)	(672)	(95)	(202)	(282)
1971	Alomar	Alomar#	Alomar#	Alomar	Alomar	McMullen
	(.260)	(162)	(689)	(77)	(179)	(234)
1972	Pinson	Alomar	Alomar	Alomar	Oliver	Oliver
	(.275)	(155)	(610)	(65)	(154)	(222)
1973	Robinson	Oliver	Oliver	Robinson	Oliver	Robinson
	(.266)	(151)	(544)	(85)	(144)	(261)
1974	Rivers	Doyle	Doyle	Robinson	Rivers, Doyle	Robinson
	(.285)	(147)	(511)	(75)	(133)	(197)
1975	Rivers	Rivers	Rivers	Remy	Rivers	Rivers
	(.284)	(155)	(616)	(82)	(175)	(221)
1976	Remy	Bochte	Remy	Remy	Remy	Remy
	(.263)	(146)	(502)	(64)	(132)	(152)
1977	Chalk	Bonds	Bonds	Bonds	Bonds	Bonds
	(.277)	(158)	(592)	(103)	(156)	(308)
1978	Bostock	Baylor	Baylor	Baylor	Bostock	Baylor
	(.296)	(158)	(591)	(103)	(168)	(279)
1979	Downing	Baylor#	Lansford	Baylor#	Lansford	Baylor
	(.326)	(162)	(654)	(120)	(188)	(333)
1980	Carew	Lansford	Lansford	Lansford	Carew	Carew
	(.331)	(151)	(602)	(87)	(79)	(236)
1981	Carew★★	Burleson#	Burleson	Carew	Burleson	Grich
	(.305)	(109)	(430)	(57)	(126)	(191)
1982	Carew	Downing	Downing	Downing	Downing	DeCinces
	(.319)	(158)	(623)	(109)	(175)	(315)
1983	Carew	Boone	Carew	Downing	Carew	Lynn
	(.339)	(142)	(472)	(68)	(160)	(211)
1984	Downing	Downing	DeCinces	Lynn	Downing	Downing
	(.275)	(156)	(547)	(84)	(148)	(249)
1985	Carew	Boone, Downing	Downing	Downing	Downing	Jackson
	(.280)	(150)	(520)	(80)	(137)	(224)
1986	Joyner	Joyner, Pettis	Joyner	Pettis	Joyner	Joyner
	(.290)	(154)	(593)	(93)	(172)	(271)
1987	Joyner	White	White	Downing	White	Joyner
	(.285)	(159)	(639)	(110)	(168)	(298)
1988	Ray	C. Davis, Joyner	Ray	C. Davis, Joyner	Ray	C. Davis
	(.306)	(158)	(602)	(81)	(184)	(259)
1989	Ray	Joyner	White	White	Joyner	Joyner
	(.289)	(159)	(636)	(86)	(167)	(249)
1990	Parrish	Parrish	Parrish	Winfield	Polonia	Winfield
	(.268)	(133)	(470)	(70)	(135)	(215)
1991	Joyner	Gaetti	Polonia	Polonia	Polonia	Joyner
	(.301)	(152)	(604)	(92)	(179)	(269)
1992	Polonia	DiSarcina	Polonia	Polonia	Polonia	Polonia
	(.286)	(157)	(577)	(83)	(165)	(190)







CLUB HISTORY YEARLY LEADERS BATTING

Year	Average★	Games	At Bats	Runs	Hits	Total Bases
1993	Curtis	Davis	Curtis	Curtis	Curtis	Salmon
	(.285)	(153)	(583)	(94)	(166)	(276)
1994	Davis★★	Curtis	Curtis	Davis	Davis	Davis
1995	(.311) Salmon	(114) Salmon, Snow	(453) Edmonds	(72) Edmonds	(122) Salmon	(220) Salmon
1999	(.330)	(143)	(558)	(120)	(177)	(319)
1996	Davis	Salmon	Anderson	Salmon	Anderson	Salmon
	(.292)	(156)	(607)	(90)	(173)	(291)
1997	Anderson	Salmon	Anderson	Hollins	Anderson	Salmon
	(.303)	(157)	(624)	(101)	(189)	(301)
1998	Edmonds (.307)	DiSarcina (157)	Anderson (622)	Edmonds (115)	Edmonds (184)	Edmonds (303)
1999	Anderson	Anderson	Anderson	Anderson	Anderson	Anderson
1333	(.303)	(157)	(620)	(88)	(188)	(291)
2000	Erstad	Vaughn	Erstad#	Erstad	Erstad#	Erstad
	(.355)	(161)	(676)	(121)	(240)	(366)
2001	Anderson	Anderson, Glaus	Anderson	Glaus	Anderson	Anderson
2000	(.289)	(161)	(672)	(100)	(194)	(321)
2002	Kennedy (.312)	Anderson (158)	Anderson (638)	Eckstein (107)	Anderson (195)	Anderson (344)
2003	Anderson	Anderson	Anderson	Anderson	Anderson	Anderson
	(.315)	(159)	(638)	(80)	(201)	(345)
2004	Guerrero	Guerrero	Guerrero	Guerrero#	Guerrero	Guerrero#
	(.337)	(156)	(612)	(124)	(206)	(366)
2005	Guerrero	Figgins (158)	Figgins (642)	Figgins	Figgins (186)	Guerrero (294)
2006	(.317) Guerrero	Guerrero	Figgins, Cabrera	(113) Cabrera	Guerrero	Guerrero
2000	(.329)	(156)	(607)	(95)	(200)	(335)
2007	Figgins	Cabrera	Cabrera	Cabrera	Cabrera	Guerrero
	(.330)	(155)	(638)	(101)	(192)	(314)
2008	Guerrero	Hunter	Anderson	Hunter, Guerrero	Guerrero	Guerrero
2000	(.303)	(146)	(557)	(85)	(164)	(282)
2009	Aybar (.312)	Figgins (158)	Figgins (615)	Figgins (114)	Figgins (183)	Morales (322)
2010	Hunter	Kendrick	Kendrick	Abreu	Kendrick	Hunter
	(.281)	(158)	(616)	(88)	(172)	(266)
2011	Callaspo (.288)	Hunter (156)	Hunter (580)	Kendrick (86)	Aybar (155)	Trumbo (257)
2012	Trout	Pujols	Pujols	Trout#	Trout	Trout
2012	(.326)	(154)	(607)	(129)	(182)	(315)
2013	Trout	Trumbo	Trumbo	Trout#	Trout	Trout
	(.323)	(159)	(620)	(109)	(190)	(328)
2014	Kendrick	Pujols	Pujols	Trout#	Kendrick	Trout
	(.293)	(159)	633	115	(181)	(338)
2015	Tout	Calhoun, Trout	Calhoun	Trout	Trout	Trout
	(.299)	(159)	(630)	(104)	(172)	(339)
2016	Trout	Trout	Calhoun	Trout#	Trout	Trout
2017	(.315)	(159)	(594)	(123)	(173)	(302)
2017	Trout (.306)	Simmons (158)	Pujols (593)	Trout (92)	Simmons (164)	Trout (253)
2018	(.306) Trout	(158) Simmons	Simmons	(92) Trout	Simmons	(253) Trout
-010	(.312)	(146)	(554)	(101)	(162)	(296)
2019	Trout	Fletcher	Fletcher	Trout	Fletcher	Trout
	(.291)	(154)	(596)	(110)	(173)	(303)
2020	Fletcher★★	Trout	Fletcher	Trout	Fletcher	Trout
	(.319)	(53)	(207)	(41)	(66)	(120)
2021	Walsh	Ohtani	Fletcher	Ohtani	Fletcher	Trout
	(.277)	(158)	(626)	(103)	(164)	(318)



	<u>Doubles</u>	Triples	Home Runs	RBI	SB	SF
1961	Hunt	L. Thomas	Wagner	Hunt	Pearson	Wagner
	(29)	(5)	(28)	(84)	(11)	(7)
1962	Rodgers	Pearson, Rodgers	Wagner	Wagner	Pearson	Rodgers
	(34)	(6)	(37)	(107)	(15)	(8)
1963	Torres	Fregosi	Wagner	Wagner	Pearson	Moran, Wagner
	(32)	(12)	(26)	(90)	(17)	(7)
1964	Fregosi, Clinton	Fregosi	Adcock	Fregosi	Fregosi	Rodgers
	(22)	(9)	(21)	(72)	(8)	(7)
1965	Knoop	W. Smith	Fregosi	Fregosi	Cardenal	Fregosi, Rodgers
	(24)	(9)	(15)	(64)	(37)	(8)
1966	Fregosi	Knoop#	Adcock	Knoop	Cardenal	Knoop#
	(32)	(11)	(18)	(72)	(24)	(7)
1967	Fregosi, Mincher	Fregosi	Mincher	Mincher	Cardenal	Rodgers, Schaal
	(23)	(6)	(25)	(76)	(10)	(4)
1968	Fregosi	Fregosi#	Reichardt	Reichardt	Davalillo	Repoz#
	(21)	(13)	(21)	(73)	(17)	(8)
1969	Fregosi	Fregosi	Reichardt	Reichardt		Reichardt, Rodriguez
	(22)	(6)	(13)	(68)	(18)	(7)
1970	Fregosi	Johnson, Repoz	Fregosi	Johnson	Alomar	Voss
	(33)	(6)	(22)	(86)	(35)	(5)
1971	Alomar	Alomar	McMullen	McMullen	Alomar	Spencer
1972	(24)	(3)	(21)	(68)	(39)	(5)
	Pinson	Oliver	Oliver	Oliver	Alomar	Oliver
13/2	(24)	(5)	(20)	(76)	(20)	(5)
1973	Robinson	Pinson	Robinson	Robinson	Alomar	Pinson
	(29)	(6)	(30)	(97)	(25)	(7)
1974	Robinson	Rivers#	Robinson	Robinson	Rivers	Valentine, Llenas
	(26)	(11)	(20)	(63)	(30)	(7)
1975	Chalk	Rivers#	Stanton	Stanton	Rivers#	Chalk
	(24)	(13)	(14)	(82)	(70)	(9)
1976	Jackson	5 with	Bonds	Bonds	Remy	3 tied
	(18)	(3)	(10)	(54)	(35)	(5)
1977	Bonds, Chalk	Remy	Bonds	Bonds	Bonds, Remy	Bonds
	(27)	(10)	(37)	(115)	(41)	(10)
1978	Rudi	Jackson	Baylor	Baylor	Baylor	Baylor#
	(17)	(6)	(34)	(99)	(22)	(12)
1979	Baylor	4 tied	Baylor	Baylor#	Baylor	Ford#
	(33)	(5)	(36)	(139)	(22)	(13)
1980	Carew	Carew	Thompson	Lansford	Carew	Lansford#
	(34)	(7)	(17)	(80)	(23)	(11)
1981	Baylor	Hobson	Grich#	Baylor	Carew	Baylor
	(18)	(4)	(22)	(66)	(16)	(6)
1982	DeCinces (42)	3 tied (5)	Jackson# (39)	Jackson (101)	Baylor, Carew (10)	
1983	Carew	4 tied	Lynn	Lynn	Pettis	DeCinces
	(24)	(3)	(22)	(74)	(8)	(8)
1984	Downing, Lynn	Pettis	Jackson	Downing	Pettis	DeCinces
	(28)	(6)	(25)	(91)	(48)	(12)
1985	Jackson (27)	Pettis	Jackson (27)	Downing, Jackson (85)		DeCinces
1986	Downing, Joyner	(8) Schofield (6)	DeCinces	Joyner	Pettis	(7) Joyner (12)
1987	Joyner, White	Howell, White	Joyner	(100) Joyner	(50) White	Joyner
1988	(33) Ray	(5) Ray	Downing	(117) C. Davis	(32) Schofield	(10) C. Davis
1989	Joyner	(7) White	(25) Davis	(93) Davis	(20) White	(10) Ray
	(30)	(13)	(22)	(90)	(44)	(12)
1990	Ray	Polonia	Parrish	Winfield	White	Winfield
	(23)	(9)	(24)	(78)	(21)	(7)
1991	Joyner	Polonia	Winfield	Joyner	Polonia	Winfield
	(34)	(8)	(28)	(96)	(48)	(6)



CLUB HISTORY YEARLY LEADERS BATTING

Year	Doubles	Triples F	lome Runs	RBI	SB	SF
1993	Salmon	Polonia	Salmon	Davis	Polonia	Salmon
	(35)	(6)	(31)	(112)	(55)	(8)
1994	Curtis (23)	Curtis (4)	Davis (26)	Davis (84)	Curtis (25)	Davis (6)
1995	Salmon (34)	DiSarcina (6)	Salmon (34)	Edmonds (107)	Phillips, Hudler (13)	Davis (9)
1996		DiSarcina, Salmon (4)	Salmon (30)	Salmon (98)	Hudler (14)	Davis (6)
1997	Anderson (36)	Alicea (7)	Salmon (33)	Salmon (129)	Erstad (23)	Salmon (11)
1998	Edmonds (42)	Anderson (7)	Salmon (26)	Edmonds (91)	Erstad (20)	Salmon (10)
1999	Anderson (36)	Erstad (5)	Vaughn (33)	Vaughn (108)		Anderson, Salmon (6)
2000	Anderson (40)	Kennedy (11)	Glaus# (47)	Anderson, Vaugh (117)		Anderson (9)
2001	Anderson (39)	Gil, Spiezo (4)	Glaus (41)	Anderson (123)	Eckstein (29)	Kennedy (9)
2002	Anderson# (56)	3 tied (6)	Glaus (30)	Anderson (123)	Erstad (23)	Anderson (10)
2003	Anderson# (49)	Spiezio (7)	Anderson (29)		Kennedy (22)	Spiezio (7)
2004	Guerrero (39)	Figgins (17)	Guerrero (39)	Guerrero (126)	Figgins (34)	Guerrero (8)
2005	Anderson (34)	Figgins (10)	Guerrero (32)	Guerrero (108)	Figgins# (62)	B. Molina (6)
2006	Cabrera (45)	Figgins (8)	Guerrero (33)	Guerrero (116)	Figgins (52)	Cabrera# (11)
2007	Guerrero (45)	Figgins (6)	Guerrero (27)	Guerrero (125)	Figgins (41)	Cabrera (11)
2008	Hunter (37)	Aybar (5)	Guerrero (27)	Guerrero (91)	Figgins (34)	Rivera (8)
2009	Morales (43)	Aybar (9)	Morales (34)	Morales (108)	Figgins (42)	Abreu (9)
2010	Abreu, Kendrick (41)		Napoli (26)	Hunter (90)	Abreu (24)	Abreu, Kendrick (5)
2011	Izturis (35)	Bourjos (11)	Trumbo (29)	Trumbo (87)	Aybar (30)	Trumbo, Izturis (4)
2012	Pujols (50)	Trout (8)	Trumbo (32)	Pujols (105)	Trout# (49)	Trout (7)
2013	Trout (39)	Trout (9)	Trumbo (34)	Trumbo (100)	Trout (33)	Hamilton (9)
2014	Trout (39)	Trout (9)	Trout (36)	Trout# (111)	Trout, Aybar (16)	Trout
2015	Trout (32)	Trout (6)	Trout (41)	Pujols (95)	Aybar (15)	Giavotella (6)
2016	Calhoun (35)	Calhoun, Trout (5)	Pujols (31)	Pujols (119)	Trout (30)	Pujols (6)
2017	Simmons	Trout	Trout	Pujols	Maybin	Simmons
2010	(38)	(3)	(33)	(101)	(29)	(8)
2018	Simmons (26)	Simmons (5)	Trout (39)	Upton (85)	Trout (24)	Calhoun, Upton (8)
2019	Fletcher	Ohtani	Trout	Trout	Ohtani	Pujols
	(30)	(5)	(45)	(104)	(12)	(8)
2020	Fletcher	3 tied	Trout	Trout	Ohtani	Trout
	(13)	(2)	(17)	(46)	(7)	(4)
2021	Walsh	Ohtani	Ohtani	Ohtani	Ohtani	3 tied
	(34)	(8)	(46)	(100)	(26)	(3)

CLUB BATTING STATS BY YEAR



	AVG	AB	R	Н	2B	3B	HR	RBI	SH	SF	SB	CS
1961	.245	5424	744	1331	218	22	189	700	80	37	37	28
1962	.250	5499	718	1377	232	35	137	667	82	43	46	27
1963	.250	5506	597	1378	208	38	95	551	84	46	43	30
1964	.243	5332	544	1297	186	27	102	508	78	37	49	39
1965	.239	5354	527	1279	200	36	97	486	93	44	107	57
1966	.232	5360	604	1244	179	54	122	562	69	46	80	54
1967	.238	5307	567	1265	170	37	114	524	88	23	40	36
1968	.227	5331	498	1209	170	33	83	453	75	37	62	50
1969	.225	5416	528	1221	151	29	88	480	75	41	54	39
1970 1071	.251	5532	631	1391	197	40	114 96	597 477	69	37	69	27
1971 1972	.231 .242	5495 5165	511 454	1271 1249	213 171	18 26	96 78	477	83 66	31 25	72 57	34 37
1973	.253	5505	629	1395	183	29	93	595	60	45	59	47
1974	.254	5401	618	1372	203	31	95	550	82	48	119	79
1975	.246	5377	628	1324	195	41	55	572	97	47	220★	108
1976	.235	5385	550	1265	210	23	63	511	92	48	126	80
1977	.255	5410	675	1380	233	40	131	636	74	51	159	89
1978	.259	5472	691	1417	226	28	108	646	72	56	86	69
1979	.282	5550	866★	1563	242	43	164	808★	79	56	100	52
1980	.265	5443	698	1442	236	32	106	655	75	44	91	63
1981	.256	3688	476	944	134	16	97	439	51	30	44	33
1982	.274	5532	814	1518	268	26	186	760	114★	56★	55	53
1983	.260	5640	722	1467	241	22	154	682	68	46	41	39
1984	.249	5470	696	1363	211	30	150	649	65	46	80	51
1985	.251	5442	732	1364	215	31	153	685	99	35	106	51
1986	.255	5433	786	1387	236	36	167	743	91★	61★	109	42
1987	.252	5570	770	1406	257	26	172	709	70	36	125	44
1988	.261	5582	714	1458	258	31	124	660	63	52	86	52
1989	.256	5543	669	1421	207	37	145★	623	54	46	89	40
1990	.260	5570	690	1448	237	27	147	646	58	45	68	<u>43</u> ★
1991	.255	5470	653	1396	245	29	115	607	63	31	94	56
1992 1993	.243 .260	5364 5391	579 684	1306 1399	202 259	20 24	88 114	537 644	56 50	40 46	160 169	101 100★
1994	.264	3943	543	1042	178	16	120	518	42	29	65	54
1995	.277	5019	801	1390	252	25	186	761	33	38	57	39
1996	.276	5686	762	1571	256	24	192	727	45	33	53	39
1997	.272	5628	829	1531	279	25	161	775	40	57	126	72
1998	.272	5630	787	1530	314	27	147	739	49	41	93	45
1999	.256	5494	711	1404	248	22	158	673	41	42	71	45
2000	.280	5628	864	1574	309	34	236	837	47	43	93	52
2001	.261	5551	691	1447	275	26	158	662	46	53	116	52
2002	.282★	5678★	851	1603★	333	32	152	811	49★	64	117	51
2003	.268	5487	736	1473	276	33	150	687	50	50	129	61
2004	.282★		836	1603	272	37	162	783	56	41	143★	46
2005	.270	5624	761	1520	278	30	147	726	43	39	161★	57
2006	.274	5609	766	1539	309	29	159	737	31	53	148★	57
2007	.284	5554	822	1578	324	23	123	776	32	65	139	55
2008	.268	5540	765	1486	274	25	159	721	32	50	129	48
2009	.285★	5622	883	1604★	293	33	173	841	43	52	148	63
2010 2011	.248 .253	5488 5513	681 667	1363 1394	276 289	19 34	155 155	656 629	<u>42</u> 50	37 32	104 135	<u>52</u> 52
2011	.253 .274★	5536	767	1518	289	22	187	732	50 47★	32 41	134	33
2012	.274×	5588	733	1476	273	22 39★	164	696	47 ★ 37	41 64★	82	33
2013	.259	5652 ★	733 773★	1464	304	31	155	729	26	54 ×	81	39
2015	.246	5417	661	1331	243	21	176	621	37	40	52	34
2016	.260	5431	717	1410	279	20	156	686	36	49	73	34
2017	.243	5415	710	1314	251	14	186	678	17	46	136	44
2018	.242	5472	721	1323	249	23	214	690	7	39	89	22
2019	.247	5542	769	1368	268	21	220	734	4	42	65	20
2020	.248	2020	294	501	97	8	85	285	6	18	21	8
2021	.245	5437	723	1331	265	23	190	691	30	25	79	26
★Led	or tied f	for League	lead									







CLUB HISTORY CLUB DESIGNATED HITTERS

	AVG	AB	R	Н	ТВ	2B	3B	HR	RBI	SH	SF	ВВ	SO	SB	CS
1973	.255	604	88	154	276	27	1	31	100	2	3	90	105	1	2
1974	.240	572	85	137	242	32	2	23	78	1	8	101	110	8	2
1975	.225	579	75	130	195	22	2	13	80	6	13	90	102	24	9
1976	.251	618	66	155	226	29	3	12	77	6	6	58	93	11	7
1977	.242	592	83	143	245	30	3	22	73	3	4	73	104	20	12
1978	.240	604	96	145	256	25	1	28	92	2	9	71	103	13	6
1979	.318	616	110	196	340	31	1	37	134	2	7	80	82	14	6
1980	.310	609	88	189	267	29	2	15	101	1	11	74	74	8	11
1981	.233	407	55	95	170	17	2	18	72	0	6	47	52	4	3
<u>1982</u>	.261	637	85	166	274	25	1	27	103	0	8	61	75	10	4
1983	.257	635	84	163	247	21	0	21	82	2	5	76	138	2	6
1984	.230	613	76	141	253	21	2	29	96	2	1	69	152	8	4
1985	.225	605	88	136	244	27	3	25	97	2	7	84	143	6	5
1986	.249	602	94	150	249	21	3	24	76	1	5	109	142	1	3
1987	.278	630	106	175	300	35	3	28	89	3	3	95	74	3	5
1988	.237	608	91	144	249	20	2	27	80	6	6	91	78	5	4
1989	.277	629	67	174	260	32	3	16	72	1	5	61	105	0	2
1990	.285	617	89	176	280	35	3	21	87	0	7	88	96	2	5
1991	.236	636	67	150	233	28	2	17	73	1	4	48	130	8	. 5
1992	.247	647	77	160	226	27	3	11	62	4	3	34	102	18	<u> 15</u>
1993	.245	624	83	153	269	35	0	27	119	0	1	74	146	5	5
1994	.309	424	74	131	229	18	1	26	84	1	6	72	96	3	2
1995	.302	530	101	160	252	26	0	22	99	0	10	103	97	5	4
1996 1997	.278	612	80	170	288	26 25	1	30	106 62	2	7 9	94 72	115	5	2
	.237	595	78	141	213		1	15		3			107	13	6
1998 1999	.288 .258	565 590	95 66	163 152	278 268	36 29	2 0	25 29	100 106	1 1	10 2	101 51	128 118	2	2 1
2000	.275	578	93	152	264	29 27	0	29	81	1	1	86	96	5 8	5
2000	.212	572	40	121	163	18	0	8	56	5	6	48	132	8	5 7
2001	.212	589	93	165	294	43	7	24	86	2	4	46	78	12	3
2002	.256	574	65	147	239	30		20	86	1	4	66	99	6	<u> </u>
2003	.240	575	80	138	233	25	2	22	74	0	5	65	121	9	3
2005	.255	584	78	149	221	26	2	14	69	4	7	54	102	15	5
2006	.294	586	92	172	290	27	2	29	97	0	4	52	98	9	3
2007	.257	591	85	152	231	23	1	18	79	1	4	47	78	6	7
2008	.271	597	83	162	289	21	3	24	89	2	5	98	115	3	Ó
2009	.296	622	104	184	292	31	1	25	93	3	1	46	99	7	2
2010	.231	559	59	129	209	27	1	17	72	2	5	71	122	1	2
2011	.237	573	68	136	209	25	3	14	70	1	4	87	126	19	7
2012	.273	607	84	166	284	33	2	27	91	0	2	37	139	3	0
2013	.264	602	73	159	249	29	2	19	81	0	4	69	138	4	0
2014	.253	593	72	150	262	27	2	27	97	1	7	47	148	6	8
2015	.235	570	67	134	231	26	1	23	77	1	6	44	103	6	3
2016	.258	594	72	153	262	20	1	29	115	0	6	50	86	10	2
2017	.239	607	58	145	235	18	0	24	102	0	5	42	98	9	1
2018	.267	577	84	154	285	28	2	33	97	0	3	63	155	12	5
2019	.253	601	81	152	264	33	5	23	84	0	7	55	146	15	4
2020	.178	225	35	40	84	8	0	12	34	0	0	33	65	7	1
2021	.260	497	96	129	298	21	8	44	93	0	1	86	173	25	8

HUNDRED HOME RUN HALOS

	There have been 19 players to c	Officer for	100. Home		
1.	Mike Trout (2011-)	310	11.	Kole Calhoun (2012-2019)	140
2.	Tim Salmon (1992-2006)	299	12.	Doug DeCinces (1982-1987)	130
3.	Garret Anderson (1994-2008)	272	13.	Reggie Jackson (1982-1986)	123
T4.	Brian Downing (1978-1990)	222	14.	Jim Edmonds (1993-1999)	121
	Albert Pujols (2012-2021)	222	15.	Wally Joyner (1986-1991, 2001)	117
6.	Troy Glaus (1998-2004)	182	16.	Jim Fregosi (1961-1971)	115
7.	Vladimir Guerrero (2004-2009)	173	17.	Darin Erstad (1996-2006)	114
8.	Chili Davis (1988-1996)	156	18.	Torii Hunter (2008-2012)	105
9.	Bobby Grich (1977-1986)	154	19.	Jack Howell (1985-90, 1996-97)	100
10.	Don Baylor (1977-1982)	141			

CLUB HISTORY CLUB PINCH HITTER



	AV/C	AD			20	20	LUD	DDI	CE	D.D.	60	CD
1961	.239	AB 247	21	H 59	2B 8	3B	<u>HR</u> 7	RBI 30	SF 2	34	SO 50	SB 0
1962	.166	187	18	31	4	1	5	33	4	32	59	0
1963	.207	193	13	40	4	0	2	21	3	22	49	1
1964	.267	191	19	51	7	1	2	25	2	23	39	0
1965	.202	208	14	42	3	1	1	17	1	25	41	3
1966	.217	203	21	44	5	0	4	23	3	32	52	0
1967	.204	216	23	44	4	0	3	25	1	29	49	0
1968	.215	242	11	52	1	0	2	32	6	30	55	0
1969	.214	201	12	43	5	0	1	25	3	32	41	0
1970	.203	236	13	48	4	0	2	28	7	11	60	0
1971	.231	216	16	50 43	6	0	4	31	4	27	40	0
1972 1973	.250 .247	172 174	25 23	43 43	5 5	0 0	3 3	38 38	3 4	25 25	38 40	0 1
1974	.247	154	11	33	8	0	1	33	7	25 25	25	2
1975	.224	107	8	24	7	1	0	27	2	16	30	1
1976	.223	148	13	33	3	1	1	22	1	21	43	Ō
1977	.248	137	10	34	6	Ō	3	22	1	18	30	Ö
1978	.202	99	5	20	1	0	2	22	0	13	23	2
1979	.262	65	6	17	3	1	0	13	1	11	12	1
1980	.282	117	10	33	7	0	2	27	0	14	25	0
1981	.148	54	0	8	1	0	0	5	1	2	10	1
1982	.338	65	9	22	8	0	1	17	1	13	17	1
1983	.277	101	12	28	5	0	4	22	0	7	23	0
1984	.271	129	12	35	6	0	3	17	2	12	26	0
1985	.188	149	13	28	4	1	2	22	0	30	36	1
1986	.256	125	22	32	5	0	4	22	2	27	26	1
1987 1988	.327	147 140	22 20	48 40	7 4	2 2	9 3	35 31	0 4	13 19	32 27	0
1989	.286 .206	63	20	13	2	3	1	9	0	3	26	0
1990	.184	98	4	18	0	1	2	10	1	10	21	1
1991	.230	74	7	17	3	0	2	10	0	3	9	<u>+</u>
1992	.233	133	11	31	4	Ö	3	22	3	17	31	1
1993	.272	103	11	28	2	2	3	15	1	15	24	0
1994	.262	84	11	22	2	0	2	11	0	14	25	0
1995	.252	127	6	32	6	0	1	22	1	7	22	1
1996	.252	127	10	32	4	0	7	20	0	12	21	0
1997	.211	71	9	15	5	0	0	8	1	9	19	0
1998	.200	100	5	20	7	0	0	9	0	12	23	0
1999	.234	111	15	26	6	0	2	11	2	20	35	0
2000	.231 .245	82 102	12 16	<u>19</u> 25	3	0 1	<u>2</u> 4	11 15	2	<u>22</u> 7	<u>19</u> 28	<u>1</u>
2001 2002	.245	118	12	25 34	6	1	2	20	0	7	28 27	5
2002	.313	99	14	31	9	0	1	18	0	12	25	2
2003	.260	77	13	20	4	0	2	11	1	7	26	4
2005	.234	77	10	18	6	Ö	1	12	1	10	16	1
2006	.171	82	13	14	2	3	4	8	1	16	28	2
2007	.250	84	12	34	7	Ō	2	10	2	13	23	2
2008	.182	66	2	12	2	1	0	13	1	3	12	1
2009	.308	65	11	20	1	0	2	12	0	9	15	1
2010	.171	76	9	13	0	0	0	5	1	12	24	2
2011	.145	76	6	11	2	0	2	9	2	9	21	2
2012	.194	67	7	13	2	0	2	17	1	3	18	2
2013	.225	71	11	16	2	0	3	6	0	12	23	0
2014	.238	105	10	25	6	1	1	17	2	1	28	0
2015	.238	101	8	22	3	0	1	14	1	2	23	0
2016	.171	82 99	9 9	14	4	0 0	1 1	11 19	0	13	29 27	0
2017 2018	.253 .162	99 99	13	25 16	5 3	0	5	19 14	1 0	8 11	27 38	5 3
2018	.162	99 83	6	16 17	3 1	0	2	14 14	1	13	38 35	0
2020	.203	19	1	4	1	0	0	14	0	13	8	0
2021	.154	65	9	10	1	0	0	9	1	4	22	0
		33	,	-0	-	J	J	,	-	•		Ü

f /angels



CLUB HISTORY CAREER LEADERS PITCHING

_	001101110			- 04450			MOSTOCIONA	
	COMBINED ERA ★	2.00	1.	SAVES Troy Possival	316	1	MOST SO/9 IP *	11.70
1.	Dean Chance	2.83	1. 2.	Troy Percival Francisco Rodriguez	316 208	1. 2.	Francisco Rodriguez Bryan Harvey	11.70
2. 3.	Nolan Ryan Frank Tanana	3.07 3.08	3.	Bryan Harvey	126	3.	Troy Percival	10.68
3. 4		3.08	3. 4.	Ernesto Frieri	71	3. 4.	Nolan Ryan	9.97
5.	George Brunet Clyde Wright	3.28	٦.	Brian Fuentes	71	5.	Cam Bedrosian	9.40
6.	Jered Weaver	3.55	6.	Huston Street	66	6.	Andrew Heaney	9.37
7.	Rudy May	3.67	7.	Dave LaRoche	65	7.	GRIFFIN CANNING	9.20
8.	Chuck Finley	3.72	8.	Donnie Moore	61	8.	Brendan Donnelly	9.00
9	Mike Witt	3.76	9.	Bob Lee	58	9.	Felix Pena	8.99
10.	John Lackey	3.81	10.	Joe Grahe	45	10.	Kevin Jepsen	8.69
10.	•	5.01		STARTERSERA	#		FEWEST HITS/9 IP	
1.	WINS Chuck Finley	165	1.	Dean Chance	2.86	1.	Troy Percival	6.03
2.	Jered Weaver	150	2.	Andy Messersmith	2.94	2.	Francisco Rodriguez	6.08
3.	Nolan Ryan	138	3.	Nolan Ryan	3.05	3.	Nolan Ryan	6.27
4.	Mike Witt	109	4.	Frank Tanana	3.08	4.	Bryan Harvey	6.41
5	Frank Tanana	102	5.	George Brunet	3.12	5.	Andy Messersmith	6.53
٥.	John Lackey	102	6.	Clyde Wright	3.27	6.	Bob Lee	6.62
7.	Ervin Santana	96	7.	Jim McGlothlin	3.29	7.	Mark Clear	7.02
8.	Mark Langston	88	9.	Fred Newman	3.44	8.	Brendan Donnelly	7.29
9.	Clyde Wright	87	9.	Garrett Richards	3.45	9.	Art Fowler	7.31
10.	Kirk McCaskill	78	10.	Jered Weaver	3.55	10.	George Brunet	7.41
	LOSSES			INNINGS PITCHE	D		LOWEST WHIP*	
1.	Chuck Finley	140	1.	Chuck Finley	2,675	1.	Bob Lee	1.09
2.	Nolan Ryan	121	2.	Nolan Rvan	2,181.1	2.	Trov Percival	1.10
3.	Mike Witt	107	3.	Jered Weaver	2,025	3.	Art Fowler	1.11
4.	Jered Weaver	93	4.	Mike Witt	1,965.1	4.	Francisco Rodriguez	1.11
5.	Clyde Wright	85	5.	Frank Tanana	1,615.1	5.	Bryan Harvey	1.12
6.	Ervin Santana	80	6.	John Lackey	1,501	6.	Andy Messersmith	1.14
7.	Frank Tanana	78	7.	Ervin Santana	1,475.2	7.	Dan Haren	1.14
8.	Rudy May	76	8.	Mark Langston	1,445.1	8.	Frank Tanana	1.17
9.	Mark Langston	74	9.	Clyde Wright	1,403.1	9.	Brendan Donnelly	1.17
	Kirk McCaskill	74	10.	Dean Chance	1,236.2	10.	Darren Oliver	1.18
	Jim Abbott	74		HITS			RELIEF ERA*	
	GAMES		1.	Chuck Finley	2,544	1.	Bob Lee	1.97
1.		579	2.	Mike Witt	1,932	2.	Francisco Rodriguez	2.35
2.	Scot Shields	491	3.	Jered Weaver	1,861	3.	Bryan Harvey	2.49
3.	Chuck Finley	436	4.	Nolan Ryan	1,520	4.	Greg Minton	2.66
4.	Francisco Rodriguez	408	5.	John Lackey	1,519	5.	Donnie Moore	2.75
5.	Jered Weaver	322	6.	Frank Tanana	1,461	6.	Dan Aase	2.76
6.	Kevin Jepsen	315	7.	Ervin Santana	1,444	7.	Mark Eichorn	2.81
7.	Mike Witt	314	8.	Mark Langston	1,341	8.	Dyar Miller	2.81
8.	Dave LaRoche	304	9.	Clyde Wright	1,310	9.	Brendan Donnelly	2.87
9.	Mike Holtz	301	10.	Kirk McCaskill	1,191	10.	Troy Percival	2.99
10.	Nolan Ryan	291		HOME RUNS			FEWEST BB/9 IP*	
	STARTS		1.	Chuck Finley	254	1.	Paul Byrd	1.23
1.	Chuck Finley	379	2.	Jered Weaver	246	2.	Dan Haren	1.70
2.	Jered Weaver	322	3.	Ervin Santana	203	3.	Bert Blyleven	1.74
3.	Nolan Ryan	288	4.	Mike Witt	167	4.	Don Sutton	2.05
4.	Mike Witt	272	5.	John Lackey	151	5.	Matt Shoemaker	2.13
5.	John Lackey	233	6.	Jarrod Washburn	150	-	Paul Hartzell	
	Ervin Santana					6.	Joel Pineiro	2.14
7.		233	7.	Frank Tanana	146	7.		2.17
8.	Frank Tanana	218	7. 8.	Mark Langston	146 145	7. 8.	Gary Ross	2.17 2.18
	Frank Tanana Mark Langston	218 210	7. 8. 9.	Mark Langston Ramon Ortiz	146 145 136	7. 8. 9.	Gary Ross Ken Forsch	2.17 2.18 2.24
9.	Frank Tanana Mark Langston Kirk McCaskill	218 210 189	7. 8.	Mark Langston	146 145	7. 8.	Gary Ross	2.17 2.18
	Frank Tanana Mark Langston	218 210	7. 8. 9.	Mark Langston Ramon Ortiz Nolan Ryan	146 145 136 115	7. 8. 9.	Gary Ross Ken Forsch	2.17 2.18 2.24
	Frank Tanana Mark Langston Kirk McCaskill Clyde Wright	218 210 189	7. 8. 9. 10.	Mark Langston Ramon Ortiz Nolan Ryan BASES ON BALL	146 145 136 115	7. 8. 9.	Gary Ross Ken Forsch John Candelaria	2.17 2.18 2.24
	Frank Tanana Mark Langston Kirk McCaskill	218 210 189	7. 8. 9.	Mark Langston Ramon Ortiz Nolan Ryan	146 145 136 115	7. 8. 9. 10.	Gary Ross Ken Forsch John Candelaria FEWEST HR/9 IP* Mark Eichhorn Mark Clear	2.17 2.18 2.24 2.26 0.32 0.32
9.	Frank Tanana Mark Langston Kirk McCaskill Clyde Wright COMPLETE GAMES Nolan Ryan	218 210 189 189	7. 8. 9. 10.	Mark Langston Ramon Ortiz Nolan Ryan BASES ON BALL Nolan Ryan Chuck Finley	146 145 136 115 S	7. 8. 9. 10.	Gary Ross Ken Forsch John Candelaria FEWEST HR/9 IP* Mark Eichhorn	2.17 2.18 2.24 2.26
9.	Frank Tanana Mark Langston Kirk McCaskill Clyde Wright COMPLETE GAMES	218 210 189 189 156 92 70	7. 8. 9. 10.	Mark Langston Ramon Ortiz Nolan Ryan BASES ON BALL Nolan Ryan Chuck Finley Mike Witt Mark Langston	146 145 136 115 S 1,302 1,118 656 551	7. 8. 9. 10. 1. 2. 3. 4.	Gary Ross Ken Forsch John Candelaria FEWEST HR/9 IP* Mark Eichhorn Mark Clear Greg Minton Ed Figueroa	2.17 2.18 2.24 2.26 0.32 0.32 0.35 0.44
9. 1. 2. 3. 4.	Frank Tanana Mark Langston Kirk McCaskill Clyde Wright COMPLETE GAMES Nolan Ryan Frank Tanana Mike Witt Chuck Finley	218 210 189 189 156 92 70 57	7. 8. 9. 10.	Mark Langston Ramon Ortiz Nolan Ryan BASES ON BALL Nolan Ryan Chuck Finley Mike Witt Mark Langston Jered Weaver	146 145 136 115 S 1,302 1,118 656 551 539	7. 8. 9. 10. 1. 2. 3. 4. 5.	Gary Ross Ken Forsch John Candelaria FEWEST HR/9 IP* Mark Eichhorn Mark Clear Greg Minton Ed Figueroa Dean Chance	2.17 2.18 2.24 2.26 0.32 0.32 0.35 0.44 0.44
1. 2. 3.	Frank Tanana Mark Langston Kirk McCaskill Clyde Wright COMPLETE GAMES Nolan Ryan Frank Tanana Mike Witt Chuck Finley Clyde Wright	218 210 189 189 156 92 70 57 51	7. 8. 9. 10. 1. 2. 3. 4. 5. 6.	Mark Langston Ramon Ortiz Nolan Ryan BASES ON BALL Nolan Ryan Chuck Finley Mike Witt Mark Langston Jered Weaver Rudy May	146 145 136 115 S 1,302 1,118 656 551 539 484	7. 8. 9. 10. 1. 2. 3. 4. 5. 6.	Gary Ross Ken Forsch John Candelaria FEWEST HR/9 IP* Mark Eichhorn Mark Clear Greg Minton Ed Figueroa Dean Chance Nolan Ryan	2.17 2.18 2.24 2.26 0.32 0.32 0.35 0.44 0.47
9. 1. 2. 3. 4. 5. 6.	Frank Tanana Mark Langston Kirk McCaskill Clyde Wright COMPLETE GAMES Nolan Ryan Frank Tanana Mike Witt Chuck Finley Clyde Wright Dean Chance	218 210 189 189 156 92 70 57 51 48	7. 8. 9. 10. 1. 2. 3. 4. 5. 6. 7.	Mark Langston Ramon Ortiz Nolan Ryan BASES ON BALL Nolan Ryan Chuck Finley Mike Witt Mark Langston Jered Weaver Rudy May Ervin Santana	146 145 136 115 S 1,302 1,118 656 551 539 484 475	7. 8. 9. 10. 1. 2. 3. 4. 5. 6. 7.	Gary Ross Ken Forsch John Candelaria FEWEST HR/9 IP* Mark Eichhorn Mark Clear Greg Minton Ed Figueroa Dean Chance Nolan Ryan Lloyd Allen	2.17 2.18 2.24 2.26 0.32 0.32 0.35 0.44 0.44 0.47
1. 2. 3. 4. 5.	Frank Tanana Mark Langston Kirk McCaskill Clyde Wright COMPLETE GAMES Nolan Ryan Frank Tanana Mike Witt Chuck Finley Clyde Wright Dean Chance Andy Messersmith	218 210 189 189 156 92 70 57 51 48 42	7. 8. 9. 10. 1. 2. 3. 4. 5. 6. 7. 8.	Mark Langston Ramon Ortiz Nolan Ryan BASES ON BALL Nolan Ryan Chuck Finley Mike Witt Mark Langston Jered Weaver Rudy May Ervin Santana Dean Chance	146 145 136 115 S 1,302 1,118 656 551 539 484 475 462	7. 8. 9. 10. 1. 2. 3. 4. 5. 6. 7.	Gary Ross Ken Forsch John Candelaria FEWEST HR/9 IP* Mark Eichhorn Mark Clear Greg Minton Ed Figueroa Dean Chance Nolan Ryan Lloyd Allen Paul Hartzell	2.17 2.18 2.24 2.26 0.32 0.32 0.35 0.44 0.44 0.47 0.49
1. 2. 3. 4. 5. 6.	Frank Tanana Mark Langston Kirk McCaskill Clyde Wright COMPLETE GAMES Nolan Ryan Frank Tanana Mike Witt Chuck Finley Clyde Wright Dean Chance Andy Messersmith Geoff Zahn	218 210 189 189 156 92 70 57 51 48 42 42	7. 8. 9. 10. 1. 2. 3. 4. 5. 6. 7. 8. 9.	Mark Langston Ramon Ortiz Nolan Ryan BASES ON BALL Nolan Ryan Chuck Finley Mike Witt Mark Langston Jered Weaver Rudy May Ervin Santana Dean Chance Clyde Wright	146 145 136 115 S 1,302 1,118 656 551 539 484 475 462 449	7. 8. 9. 10. 1. 2. 3. 4. 5. 6. 7. 8. 9.	Gary Ross Ken Forsch John Candelaria FEWEST HR/9 IP* Mark Eichhorn Mark Clear Greg Minton Ed Figueroa Dean Chance Nolan Ryan Lloyd Allen Paul Hartzell Kevin Jepsen	2.17 2.18 2.24 2.26 0.32 0.32 0.35 0.44 0.47 0.49 0.51
9. 1. 2. 3. 4. 5. 6.	Frank Tanana Mark Langston Kirk McCaskill Clyde Wright COMPLETE GAMES Nolan Ryan Frank Tanana Mike Witt Chuck Finley Clyde Wright Dean Chance Andy Messersmith Geoff Zahn Rudy May	218 210 189 189 156 92 70 57 51 48 42 42 35	7. 8. 9. 10. 1. 2. 3. 4. 5. 6. 7. 8.	Mark Langston Ramon Ortiz Nolan Ryan BASES ON BALL Nolan Ryan Chuck Finley Mike Witt Mark Langston Jered Weaver Rudy May Ervin Santana Dean Chance	146 145 136 115 S 1,302 1,118 656 551 539 484 475 462	7. 8. 9. 10. 1. 2. 3. 4. 5. 6. 7.	Gary Ross Ken Forsch John Candelaria FEWEST HR/9 IP* Mark Eichhorn Mark Clear Greg Minton Ed Figueroa Dean Chance Nolan Ryan Lloyd Allen Paul Hartzell	2.17 2.18 2.24 2.26 0.32 0.32 0.35 0.44 0.44 0.47 0.49
1. 2. 3. 4. 5. 6.	Frank Tanana Mark Langston Kirk McCaskill Clyde Wright COMPLETE GAMES Nolan Ryan Frank Tanana Mike Witt Chuck Finley Clyde Wright Dean Chance Andy Messersmith Geoff Zahn	218 210 189 189 156 92 70 57 51 48 42 42	7. 8. 9. 10. 1. 2. 3. 4. 5. 6. 7. 8. 9.	Mark Langston Ramon Ortiz Nolan Ryan BASES ON BALL Nolan Ryan Chuck Finley Mike Witt Mark Langston Jered Weaver Rudy May Ervin Santana Dean Chance Clyde Wright	146 145 136 115 S 1,302 1,118 656 551 539 484 475 462 449	7. 8. 9. 10. 1. 2. 3. 4. 5. 6. 7. 8. 9.	Gary Ross Ken Forsch John Candelaria FEWEST HR/9 IP* Mark Eichhorn Mark Clear Greg Minton Ed Figueroa Dean Chance Nolan Ryan Lloyd Allen Paul Hartzell Kevin Jepsen	2.17 2.18 2.24 2.26 0.32 0.32 0.35 0.44 0.47 0.49 0.51
1. 2. 3. 4. 5. 6.	Frank Tanana Mark Langston Kirk McCaskill Clyde Wright COMPLETE GAMES Nolan Ryan Frank Tanana Mike Witt Chuck Finley Clyde Wright Dean Chance Andy Messersmith Geoff Zahn Rudy May Bill Singer	218 210 189 189 156 92 70 57 51 48 42 42 35	7. 8. 9. 10. 1. 2. 3. 4. 5. 6. 7. 8. 9.	Mark Langston Ramon Ortiz Nolan Ryan BASES ON BALL Nolan Ryan Chuck Finley Mike Witt Mark Langston Jered Weaver Rudy May Ervin Santana Dean Chance Clyde Wright Kirk McCaskill	146 145 136 115 S 1,302 1,118 656 551 539 484 475 462 449	7. 8. 9. 10. 1. 2. 3. 4. 5. 6. 7. 8. 9.	Gary Ross Ken Forsch John Candelaria FEWEST HR/9 IP* Mark Eichhorn Mark Clear Greg Minton Ed Figueroa Dean Chance Nolan Ryan Lloyd Allen Paul Hartzell Kevin Jepsen Bill Singer	2.17 2.18 2.24 2.26 0.32 0.32 0.35 0.44 0.47 0.49 0.51
1. 2. 3. 4. 5. 6.	Frank Tanana Mark Langston Kirk McCaskill Clyde Wright COMPLETE GAMES Nolan Ryan Frank Tanana Mike Witt Chuck Finley Clyde Wright Dean Chance Andy Messersmith Geoff Zahn Rudy May	218 210 189 189 156 92 70 57 51 48 42 42 35	7. 8. 9. 10. 1. 2. 3. 4. 5. 6. 7. 8. 9.	Mark Langston Ramon Ortiz Nolan Ryan BASES ON BALL Nolan Ryan Chuck Finley Mike Witt Mark Langston Jered Weaver Rudy May Ervin Santana Dean Chance Clyde Wright Kirk McCaskill STRIKEOUTS Nolan Ryan Chuck Finley	146 145 136 115 S 1,302 1,118 656 551 539 484 475 462 449 448	7. 8. 9. 10. 1. 2. 3. 4. 5. 6. 7. 8. 9. 10.	Gary Ross Ken Forsch John Candelaria FEWEST HR/9 IP* Mark Eichhorn Mark Clear Greg Minton Ed Figueroa Dean Chance Nolan Ryan Lloyd Allen Paul Hartzell Kevin Jepsen Bill Singer RELIEF WINS Sot Shields Dave LaRoche	2.17 2.18 2.24 2.26 0.32 0.35 0.44 0.44 0.47 0.49 0.49 0.51 0.54
9. 1. 2. 3. 4. 5. 6. 7.	Frank Tanana Mark Langston Kirk McCaskill Clyde Wright COMPLETE GAMES Nolan Ryan Frank Tanana Mike Witt Chuck Finley Clyde Wright Dean Chance Andy Messersmith Geoff Zahn Rudy May Bill Singer SHUTOUTS	218 210 189 189 156 92 70 57 51 48 42 42 35 35	7. 8. 9. 10. 1. 2. 3. 4. 5. 6. 7. 8. 9. 10.	Mark Langston Ramon Ortiz Nolan Ryan BASES ON BALL Nolan Ryan Chuck Finley Mike Witt Mark Langston Jered Weaver Rudy May Ervin Santana Dean Chance Clyde Wright Kirk McCaskill STRIKEOUTS Nolan Ryan	146 145 136 115 S 1,302 1,118 656 551 539 484 475 462 449 448	7. 8. 9. 10. 1. 2. 3. 4. 5. 6. 7. 8. 9. 10.	Gary Ross Ken Forsch John Candelaria FEWESTHR/9 IP* Mark Eichhorn Mark Clear Greg Minton Ed Figueroa Dean Chance Nolan Ryan Lloyd Allen Paul Hartzell Kevin Jepsen Bill Singer RELIEF WINS Scot Shields Dave LaRoche Shigetoshi Hasegawa	2.17 2.18 2.24 2.26 0.32 0.32 0.35 0.44 0.47 0.49 0.51 0.54
9. 1. 2. 3. 4. 5. 6. 7. 9.	Frank Tanana Mark Langston Kirk McCaskill Clyde Wright COMPLETE GAMES Nolan Ryan Frank Tanana Mike Witt Chuck Finley Clyde Wright Dean Chance Andy Messersmith Geoff Zahn Rudy May Bill Singer SHUTOUTS Nolan Ryan Frank Tanana Dean Chance	218 210 189 189 189 156 92 70 57 51 48 42 42 35 35 40 24 21	7. 8. 9. 10. 1. 2. 3. 4. 5. 6. 7. 8. 9. 10.	Mark Langston Ramon Ortiz Nolan Ryan BASES ON BALL Nolan Ryan Chuck Finley Mike Witt Mark Langston Jered Weaver Rudy May Ervin Santana Dean Chance Clyde Wright Kirk McCaskill STRIKEOUTS Nolan Ryan Chuck Finley Jered Weaver Mike Witt	146 145 136 115 136 1,302 1,118 656 551 539 484 475 462 449 448 2,416 2,151 1,598 1,283	7. 8. 9. 10. 1. 2. 3. 4. 5. 6. 7. 8. 9. 10.	Gary Ross Ken Forsch John Candelaria FEWEST HR/9 IP* Mark Eichhorn Mark Clear Greg Minton Ed Figueroa Dean Chance Nolan Ryan Lloyd Allen Paul Hartzell Kevin Jepsen Bill Singer RELIEF WINS Scot Shields Dave LaRoche Shigetoshi Hasegawa Troy Percival	2.17 2.18 2.24 2.26 0.32 0.32 0.35 0.44 0.47 0.49 0.49 0.51 0.54
9. 1. 2. 3. 4. 5. 6. 7. 9.	Frank Tanana Mark Langston Kirk McCaskill Clyde Wright COMPLETE GAMES Nolan Ryan Frank Tanana Mike Witt Chuck Finley Clyde Wright Dean Chance Andy Messersmith Geoff Zahn Rudy May Bill Singer SHUTOUTS Nolan Ryan Frank Tanana Dean Chance George Brunet	218 210 189 189 189 156 92 70 57 51 48 42 35 35 35	7. 8. 9. 10. 1. 2. 3. 4. 5. 6. 7. 8. 9. 10.	Mark Langston Ramon Ortiz Nolan Ryan BASES ON BALL Nolan Ryan Chuck Finley Mike Witt Mark Langston Jered Weaver Rudy May Ervin Santana Dean Chance Clyde Wright Kirk McCaskill STRIKEOUTS Nolan Ryan Chuck Finley Jered Weaver Mike Witt Frank Tanana	146 145 136 115 S 1,302 1,118 656 656 551 539 484 475 462 449 448 2,416 2,151 1,598 1,283	7. 8. 9. 10. 1. 2. 3. 4. 5. 6. 7. 8. 9. 10.	Gary Ross Ken Forsch John Candelaria FEWESTHR/9IP* Mark Eichhorn Mark Clear Greg Minton Ed Figueroa Dean Chance Nolan Ryan Lloyd Allen Paul Hartzell Kevin Jepsen Bill Singer RELIEF WINS Scot Shields Dave LaRoche Shigetoshi Hasegawa Troy Percival Luis Sanchez	2.17 2.18 2.24 2.26 0.32 0.32 0.35 0.44 0.47 0.49 0.51 0.54 42 34 30 29 28
1. 2. 3. 4. 5. 6. 7. 9. 1. 2. 3. 4.	Frank Tanana Mark Langston Kirk McCaskill Clyde Wright COMPLETE GAMES Nolan Ryan Frank Tanana Mike Witt Chuck Finley Clyde Wright Dean Chance Andy Messersmith Geoff Zahn Rudy May Bill Singer SHUTOUTS Nolan Ryan Frank Tanana Dean Chance George Brunet Chuck Finley	218 210 189 189 189 156 92 70 57 51 48 42 42 35 35	7. 8. 9. 10. 1. 2. 3. 4. 5. 6. 7. 8. 9. 10.	Mark Langston Ramon Ortiz Nolan Ryan BASES ON BALL Nolan Ryan Chuck Finley Mike Witt Mark Langston Jered Weaver Rudy May Ervin Santana Dean Chance Clyde Wright Kirk McCaskill STRIKEOUTS Nolan Ryan Chuck Finley Jered Weaver Mike Witt Frank Tanana John Lackey	146 145 136 115 S 1,302 1,118 656 551 539 484 475 462 449 448 2,416 2,151 1,598 1,283 1,233 1,201	7. 8. 9. 10. 1. 2. 3. 4. 5. 6. 7. 8. 9. 10.	Gary Ross Ken Forsch John Candelaria FEWEST HR/9 IP* Mark Eichhorn Mark Clear Greg Minton Ed Figueroa Dean Chance Nolan Ryan Lloyd Allen Paul Hartzell Kevin Jepsen Bill Singer RELIEF WINS Scot Shields Dave LaRoche Shigetosh Hasegawa Troy Percival Luis Sanchez Francisco Rodríguez	2.17 2.18 2.24 2.26 0.32 0.32 0.35 0.44 0.47 0.49 0.51 0.54
9. 1. 2. 3. 4. 5. 6. 7. 9.	Frank Tanana Mark Langston Kirk McCaskill Clyde Wright COMPLETE GAMES Nolan Ryan Frank Tanana Mike Witt Chuck Finley Clyde Wright Dean Chance Andy Messersmith Geoff Zahn Rudy May Bill Singer SHUTOUTS Nolan Ryan Frank Tanana Dean Chance George Brunet Chuck Finley Geoff Zahn	218 210 189 189 156 92 70 57 51 48 42 42 42 42 42 42 41 41 41	7. 8. 9. 10. 1. 2. 3. 4. 5. 6. 7. 8. 9. 10.	Mark Langston Ramon Ortiz Nolan Ryan BASES ON BALL Nolan Ryan Chuck Finley Mike Witt Mark Langston Jered Weaver Rudy May Ervin Santana Dean Chance Clyde Wright Kirk McCaskill STRIKEOUTS Nolan Ryan Chuck Finley Jered Weaver Mike Witt Frank Tanana John Lackey Ervin Santana	146 145 136 115 S 1,302 1,118 656 551 539 484 475 462 449 448 2,416 2,151 1,598 1,283 1,203 1,167	7. 8. 9. 10. 1. 2. 3. 4. 5. 6. 7. 8. 9. 10.	Gary Ross Ken Forsch John Candelaria FEWEST HR/9 IP* Mark Eichhorn Mark Clear Greg Minton Ed Figueroa Dean Chance Nolan Ryan Lloyd Allen Paul Hartzell Kevin Jepsen Bill Singer RELIEF WINS Sot Shields Dave LaRoche Shigetoshi Hasegawa Troy Percival Luis Sanchez Francisco Rodriguez Brendan Donnelly	2.17 2.18 2.24 2.26 0.32 0.32 0.35 0.44 0.47 0.49 0.51 0.54 42 34 30 29 28 23 23
1. 2. 3. 4. 5. 6. 7. 9. 1. 2. 3. 4. 6. 7.	Frank Tanana Mark Langston Kirk McCaskill Clyde Wright COMPLETE GAMES Nolan Ryan Frank Tanana Mike Witt Chuck Finley Clyde Wright Dean Chance Andy Messersmith Geoff Zahn Rudy May Bill Singer SHUTOUTS Nolan Ryan Frank Tanana Dean Chance George Brunet Chuck Finley Geoff Zahn Rudy May Bill Singer	218 210 189 189 189 156 92 70 57 51 48 42 35 35 35 40 24 21 14 14 13 12	7. 8. 9. 10. 1. 2. 3. 4. 5. 6. 7. 8. 9. 10.	Mark Langston Ramon Ortiz Nolan Ryan BASES ON BALL Nolan Ryan Chuck Finley Mike Witt Mark Langston Jered Weaver Rudy May Ervin Santana Dean Chance Clyde Wright Kirk McCaskill STRIKEOUTS Nolan Ryan Chuck Finley Jered Weaver Mike Witt Frank Tanana John Lackey Ervin Santana Mark Langston	146 145 136 115 S 1,302 1,118 656 551 539 484 475 462 449 448 2,416 2,151 1,598 1,283 1,283 1,283 1,213 1,167 1,117	7. 8. 9. 10. 1. 2. 3. 4. 5. 6. 7. 8. 9. 10.	Gary Ross Ken Forsch John Candelaria FEWESTHR/9IP* Mark Eichhorn Mark Clear Greg Minton Ed Figueroa Dean Chance Nolan Ryan Lloyd Allen Paul Hartzell Kevin Jepsen Bill Singer RELIEF WINS Scot Shields Dave LaRoche Shigetoshi Hasegawa Troy Percival Luis Sanchez Francisco Rodriguez Brendan Donnelly Mark Clear	2.17 2.18 2.24 2.26 0.32 0.32 0.35 0.44 0.47 0.49 0.51 0.54 42 34 30 29 28 23 23 22
9. 1. 2. 3. 4. 5. 6. 7. 9.	Frank Tanana Mark Langston Kirk McCaskill Clyde Wright COMPLETE GAMES Nolan Ryan Frank Tanana Mike Witt Chuck Finley Clyde Wright Dean Chance Andy Messersmith Geoff Zahn Rudy May Bill Singer SHUTOUTS Nolan Ryan Frank Tanana Dean Chance George Brunet Chuck Finley Geoff Zahn Rudy May Kirk McCaskill	218 210 189 189 156 92 70 57 51 48 42 42 35 35 35	7. 8. 9. 10. 1. 2. 3. 4. 5. 6. 7. 8. 9. 10.	Mark Langston Ramon Ortiz Nolan Ryan BASES ON BALL Nolan Ryan Chuck Finley Mike Witt Mark Langston Jered Weaver Rudy May Ervin Santana Dean Chance Clyde Wright Kirk McCaskill STRIKEOUTS Nolan Ryan Chuck Finley Jered Weaver Mike Witt Frank Tanana John Lackey Ervin Santana Mark Langston Dean Chance	146 145 136 115 S 1,302 1,118 656 551 539 484 475 462 449 448 2,416 2,151 1,598 1,283 1,233 1,201 1,167 1,112	7. 8. 9. 10. 1. 2. 3. 4. 5. 6. 7. 8. 9. 10.	Gary Ross Ken Forsch John Candelaria FEWEST HR/9IP* Mark Eichhorn Mark Clear Greg Minton Ed Figueroa Dean Chance Nolan Ryan Lloyd Allen Paul Hartzell Kevin Jepsen Bill Singer RELIFE WINS Scot Shields Dave LaRoche Shigetoshi Hasegawa Troy Percival Luis Sanchez Francisco Rodríguez Brendan Donnelly Mark Clear Minnie Rojas	2.17 2.18 2.24 2.26 0.32 0.35 0.44 0.47 0.49 0.51 0.54 42 34 30 29 28 23 23 22 21
1. 2. 3. 4. 5. 6. 7. 9. 1. 2. 3. 4. 6. 7. 8.	Frank Tanana Mark Langston Kirk McCaskill Clyde Wright COMPLETE GAMES Nolan Ryan Frank Tanana Mike Witt Chuck Finley Clyde Wright Dean Chance Andy Messersmith Geoff Zahn Rudy May Bill Singer SHUTOUTS Nolan Ryan Frank Tanana Dean Chance George Brunet Chuck Finley Geoff Zahn Rudy May Kirk McCaskill Andy Messersmith	218 210 189 189 156 92 70 57 51 48 42 42 35 35 40 24 21 14 14 13 12 11	7. 8. 9. 10. 1. 2. 3. 4. 5. 6. 7. 8. 9. 10.	Mark Langston Ramon Ortiz Nolan Ryan BASES ON BALL Nolan Ryan Chuck Finley Mike Witt Mark Langston Jered Weaver Rudy May Ervin Santana Dean Chance Clyde Wright Kirk McCaskill STRIKEOUTS Nolan Ryan Chuck Finley Jered Weaver Mike Witt Frank Tanana John Lackey Ervin Santana Mark Langston	146 145 136 115 S 1,302 1,118 656 551 539 484 475 462 449 448 2,416 2,151 1,598 1,283 1,283 1,283 1,213 1,167 1,117	7. 8. 9. 10. 1. 2. 3. 4. 5. 6. 7. 8. 9. 10.	Gary Ross Ken Forsch John Candelaria FEWESTHR/9IP* Mark Eichhorn Mark Clear Greg Minton Ed Figueroa Dean Chance Nolan Ryan Lloyd Allen Paul Hartzell Kevin Jepsen Bill Singer RELIEF WINS Scot Shields Dave LaRoche Shigetoshi Hasegawa Troy Percival Luis Sanchez Francisco Rodriguez Brendan Donnelly Mark Clear	2.17 2.18 2.24 2.26 0.32 0.32 0.35 0.44 0.47 0.49 0.51 0.54 42 34 30 29 28 23 23 22
1. 2. 3. 4. 5. 6. 7. 9. 1. 2. 3. 4. 6. 7.	Frank Tanana Mark Langston Kirk McCaskill Clyde Wright COMPLETE GAMES Nolan Ryan Frank Tanana Mike Witt Chuck Finley Clyde Wright Dean Chance Andy Messersmith Geoff Zahn Rudy May Bill Singer SHUTOUTS Nolan Ryan Frank Tanana Dean Chance George Brunet Chuck Finley Geoff Zahn Rudy May Kirk McCaskill	218 210 189 189 156 92 70 57 51 48 42 42 35 35 35	7. 8. 9. 10. 1. 2. 3. 4. 5. 6. 7. 8. 9. 10.	Mark Langston Ramon Ortiz Nolan Ryan BASES ON BALL Nolan Ryan Chuck Finley Mike Witt Mark Langston Jered Weaver Rudy May Ervin Santana Dean Chance Clyde Wright Kirk McCaskill STRIKEOUTS Nolan Ryan Chuck Finley Jered Weaver Mike Witt Frank Tanana John Lackey Ervin Santana Mark Langston Dean Chance	146 145 136 115 S 1,302 1,118 656 551 539 484 475 462 449 448 2,416 2,151 1,598 1,283 1,233 1,201 1,167 1,112	7. 8. 9. 10. 1. 2. 3. 4. 5. 6. 7. 8. 9. 10. 1. 2. 3. 4. 5. 6. 7. 8. 9. 10.	Gary Ross Ken Forsch John Candelaria FEWEST HR/9IP* Mark Eichhorn Mark Clear Greg Minton Ed Figueroa Dean Chance Nolan Ryan Lloyd Allen Paul Hartzell Kevin Jepsen Bill Singer RELIFE WINS Scott Shields Dave LaRoche Shigetoshi Hasegawa Troy Percival Luis Sanchez Francisco Rodriguez Brendan Donnelly Mark Clear Minnie Rojas Four players tied	2.17 2.18 2.24 2.26 0.32 0.35 0.44 0.47 0.49 0.51 0.54 42 34 30 29 28 23 23 23 21 19
1. 2. 3. 4. 5. 6. 7. 9. 1. 2. 3. 4. 6. 7. 8.	Frank Tanana Mark Langston Kirk McCaskill Clyde Wright COMPLETE GAMES Nolan Ryan Frank Tanana Mike Witt Chuck Finley Clyde Wright Dean Chance Andy Messersmith Geoff Zahn Rudy May Bill Singer SHUTOUTS Nolan Ryan Frank Tanana Dean Chance George Brunet Chuck Finley Geoff Zahn Rudy May Kirk McCaskill Andy Messersmith	218 210 189 189 156 92 70 57 51 48 42 42 35 35 40 24 21 14 14 13 12 11	7. 8. 9. 10. 1. 2. 3. 4. 5. 6. 7. 8. 9. 10.	Mark Langston Ramon Ortiz Nolan Ryan BASES ON BALL Nolan Ryan Chuck Finley Mike Witt Mark Langston Jered Weaver Rudy May Ervin Santana Dean Chance Clyde Wright Kirk McCaskill STRIKEOUTS Nolan Ryan Chuck Finley Jered Weaver Mike Witt Frank Tanana John Lackey Ervin Santana Mark Langston Dean Chance	146 145 136 115 S 1,302 1,118 656 551 539 484 475 462 449 448 2,416 2,151 1,598 1,283 1,233 1,201 1,167 1,112	7. 8. 9. 10. 1. 2. 3. 4. 5. 6. 7. 8. 9. 10. 1. 2. 3. 4. 5. 6. 6. 7. 8. 9. 10. 10. 10. 10. 10. 10. 10. 10. 10. 10	Gary Ross Ken Forsch John Candelaria FEWESTHR/9IP* Mark Eichhorn Mark Clear Greg Minton Ed Figueroa Dean Chance Nolan Ryan Lloyd Allen Paul Hartzell Kevin Jepsen Bill Singer RELIEF WINS Scot Shields Dave LaRoche Shigetoshi Hasegawa Troy Percival Luis Sanchez Francisco Rodriguez Brendan Donnelly Mark Clear Minnie Rojas Four Players tied CAPS/BOLD — Current Ang	2.17 2.18 2.24 2.26 0.32 0.35 0.44 0.47 0.49 0.51 0.54 42 34 30 29 28 23 23 23 21 19
1. 2. 3. 4. 5. 6. 7. 9. 1. 2. 3. 4. 6. 7. 8.	Frank Tanana Mark Langston Kirk McCaskill Clyde Wright COMPLETE GAMES Nolan Ryan Frank Tanana Mike Witt Chuck Finley Clyde Wright Dean Chance Andy Messersmith Geoff Zahn Rudy May Bill Singer SHUTOUTS Nolan Ryan Frank Tanana Dean Chance George Brunet Chuck Finley Geoff Zahn Rudy May Kirk McCaskill Andy Messersmith	218 210 189 189 156 92 70 57 51 48 42 42 35 35 40 24 21 14 14 13 12 11	7. 8. 9. 10. 1. 2. 3. 4. 5. 6. 7. 8. 9. 10.	Mark Langston Ramon Ortiz Nolan Ryan BASES ON BALL Nolan Ryan Chuck Finley Mike Witt Mark Langston Jered Weaver Rudy May Ervin Santana Dean Chance Clyde Wright Kirk McCaskill STRIKEOUTS Nolan Ryan Chuck Finley Jered Weaver Mike Witt Frank Tanana John Lackey Ervin Santana Mark Langston Dean Chance	146 145 136 115 S 1,302 1,118 656 551 539 484 475 462 449 448 2,416 2,151 1,598 1,283 1,233 1,201 1,167 1,112	7. 8. 9. 10. 1. 2. 3. 4. 5. 6. 7. 8. 9. 10. 1. 2. 3. 4. 5. 6. 7. 8. 9. 10. 1. 2. 3. 4. 4. 5. 6. 10. ALL *M	Gary Ross Ken Forsch John Candelaria FEWEST HR/9 IP* Mark Eichhorn Mark Clear Greg Minton Ed Figueroa Dean Chance Nolan Ryan Lloyd Allen Paul Hartzell Kevin Jepsen Bill Singer RELIEF WINS Scot Shields Dave LaRoche Shigetoshi Hasegawa Troy Percival Luis Sanchez Francisco Rodríguez Brendan Donnelly Mark Clear Minnie Rojas Four players tied CAPS/BOLD — Current Anginimum of 1000 IP	2.17 2.18 2.24 2.26 0.32 0.35 0.44 0.47 0.49 0.51 0.54 42 34 30 29 28 23 23 23 21 19
1. 2. 3. 4. 5. 6. 7. 9. 1. 2. 3. 4. 6. 7. 8.	Frank Tanana Mark Langston Kirk McCaskill Clyde Wright COMPLETE GAMES Nolan Ryan Frank Tanana Mike Witt Chuck Finley Clyde Wright Dean Chance Andy Messersmith Geoff Zahn Rudy May Bill Singer SHUTOUTS Nolan Ryan Frank Tanana Dean Chance George Brunet Chuck Finley Geoff Zahn Rudy May Kirk McCaskill Andy Messersmith	218 210 189 189 156 92 70 57 51 48 42 42 35 35 40 24 21 14 14 13 12 11	7. 8. 9. 10. 1. 2. 3. 4. 5. 6. 7. 8. 9. 10.	Mark Langston Ramon Ortiz Nolan Ryan BASES ON BALL Nolan Ryan Chuck Finley Mike Witt Mark Langston Jered Weaver Rudy May Ervin Santana Dean Chance Clyde Wright Kirk McCaskill STRIKEOUTS Nolan Ryan Chuck Finley Jered Weaver Mike Witt Frank Tanana John Lackey Ervin Santana Mark Langston Dean Chance	146 145 136 115 S 1,302 1,118 656 551 539 484 475 462 449 448 2,416 2,151 1,598 1,283 1,233 1,201 1,167 1,112	1. 2. 3. 4. 5. 6. 7. 8. 9. 10. 11. 2. 3. 4. 4. 5. 6. 7. 8. 9. 10. 12. 3. 4. 5. 6. 10. 10. 11. 12. 12. 13. 14. 15. 15. 16. 10. 11. 12. 13. 14. 15. 15. 16. 15. 16. 16. 17. 17. 18. 19. 19. 19. 19. 19. 19. 19. 19. 19. 19	Gary Ross Ken Forsch John Candelaria FEWESTHR/9IP* Mark Eichhorn Mark Clear Greg Minton Ed Figueroa Dean Chance Nolan Ryan Lloyd Allen Paul Hartzell Kevin Jepsen Bill Singer RELIEF WINS Scot Shields Dave LaRoche Shigetoshi Hasegawa Troy Percival Luis Sanchez Francisco Rodriguez Brendan Donnelly Mark Clear Minnie Rojas Four Players tied CAPS/BOLD — Current Ang	2.17 2.18 2.24 2.26 0.32 0.35 0.44 0.47 0.49 0.51 0.54 42 34 30 29 28 23 23 23 21 19

CLUB HISTORY SINGLE SEASON PITCHING



(hace	ed on min. of 162 IP)			
1.	Dean Chance	1.65	1964★	
2.	Nolan Ryan	2.28	1972	
3.	Chuck Finley	2.40	1990	
4. 5.	Jered Weaver Frank Tanana	2.41	2011 1976	
5. 6.	Andy Messersmith	2.52	1969	
7.	Frank Tanana	2.54	1977★	
8.	George Brunet	2.56	1965	
9. 10.	Chuck Finley Rickey Clark	2.57 2.59	1989 1967	1
10.	-	2.33	1307	
1.	WINS Nolan Ryan	22	1974	
1.	Clyde Wright	22	1970	
3.	Bartolo Colon	21	2005★	
5.	Nolan Ryan Jered Weaver	21 20	1973 2012H	
5.	Bill Singer	20	1973	
	Andy Messersmith	20	1971	
_	Dean Chance	20	1964★	
9.	John Lackey Mark Langston	19 19	2007 1991	
	Nolan Ryan	19	1977	
	Frank Tanana	19	1976	
	Nolan Ryan	19	1972	
	LOSSES			
1.	Kirk McCaskill	19	1991★	
	Frank Tanana Clyde Wright	19 19	1974 1973	
	George Brunet	19	1967★	
5.	Jim Abbott	18	1996★	
	Nolan Ryan	18 18	1976	
	Dean Chance	18	1963	
1.	GAMES Scot Shields	78	2005	
2.	José Álvarez	76	2005	
	Joe Smith	76	2014	
_	Francisco Rodriguez	76	2008★	
5. 6.	Dane De La Rosa Kevin Jepsen	75 74	2013 2014	
0.	Scot Shields	74	2006	
8.	Ty Buttrey	72	2019	
	Fernando Salas Fernando Rodney	72 72	2015 2010	
	Minnie Rojas	72	1967	1
	STARTS			
1.	Nolan Ryan	41	1974	
2.	Bill Singer	40	1973	
3.	Nolan Ryan	39 39	1976 1973	
	Nolan Ryan Nolan Ryan	39	1973	
	Clyde Wright	39	1970	
7.	Andy Messersmith	38	1971	
9.	Tom Murphy Nolan Ryan	38 37	1970 1977	
٥.	Clyde Wright	37	1971	1
	George Brunet	37	1967	
	Dean Chance	37	1966	(n
	COMPLETE G	AMES		
1.	Nolan Ryan Nolan Ryan	26 26	1974 1973	_
3.	Frank Tanana	23	1973	
4.	INDIALI NYALI	22	1977★	
5.	Nolan Ryan	21	1976	
6.	Frank Tanana Nolan Ryan	20 20	1977 1972	
8.	Bill Singer	19	1973	
9.	Nolan Ryan	17	1979	1
10.	Ed Figueroa	16 16	1975 1975	
	Frank Tanana	-	19/5	(n
1.	SHUTOUT Dean Chance	S 11	1964★	
1. 2.	Nolan Ryan	9	1964 ★ 1972 ★	
3.	Frank Tanana	7	1977★	
-	Nolan Ryan	7	1976★	
5.	Jim McGlothlin	6	1967	

	SAVES		
1.	Francisco Rodriguez	62	2008★
2.	Brian Fuentes	48	2009★
3.	Francisco Rodriguez	47	2006★
4. 5.	Bryan Harvey Francisco Rodriguez	46 45	1991★ 2005★
6.	Troy Percival	42	1998
7.	Huston Street	40	2015
	Francisco Rodriguez	40	2007
10.	Troy Percival Troy Percival	40 39	2002 2001
10.			2001
1.	INNINGS PIT Nolan Ryan	332.2	1974★
2.	Nolan Ryan	326	1974
3.	Bill Singer	315.2	1973
4.	Nolan Ryan Frank Tanana	299	1977
5. 6.	Frank Tanana Nolan Ryan	288.1 284.1	1976 1976
7.	Nolan Ryan	284	1972
8.	Dean Chance	278.1	1964★
9.	Andy Messersmith	276.2	1971
	Clyde Wright	276.2	1971
	HOME RUI		
1.	Ramon Ortiz Shawn Boskie	40 40	2002★ 1996★
3.	Ervin Santana	39	2012★
4.	Bartolo Colon	38	2004
	Don Sutton	38	1987
6.	Jered Weaver Allen Watson	37 37	2016
8.	Ricky Nolasco	37 35	1997★ 2017
9.	Jarrod Washburn	34	2003★
	Mike Witt	34	1987
	BASES ON B	ALLS	
1.	Nolan Ryan	204	1977★
2.	Nolan Ryan	202	1974★ 1976★
3. 4.	Nolan Ryan Nolan Ryan	183 162	1976 ★ 1973 ★
5.	Nolan Ryan	157	1972★
6.	Nolan Ryan	148	1978★
7.	Nolan Ryan	132	1975
8. 9.	Bill Singer Bo Belinsky	130	1973 1962★
10.	Andy Messersmith	122 121	1971
	STRIKEOU	TS.	
1.	Nolan Ryan	383	1973★
2.	Nolan Ryan	367	1974★
3. 4.	Nolan Ryan Nolan Ryan	341 329	1977★ 1972★
5.	Nolan Ryan	327	1976★
6.	Frank Tanana Frank Tanana	269	1975★
7.	Frank Tanana	261	1976
8. 9.	Nolan Ryan Bill Singer	260 241	1978★ 1973
9. 10.	Jered Weaver	233	2010★
	MOST SO/		
min.	of 162 IP)	J IF	
1.	Nolan Ryan	10.57	1973★
2.	Nolan Ryan	10.43	1972★
3. 4.	Nolan Ryan Nolan Ryan	10.35 10.26	1976★ 1977★
5.	Nolan Ryan	9.97	1977★
6.	Nolan Ryan	9.93	1974★
7.	Frank Tanana	9.41	1975★
8. 9.	Jered Weaver Nolan Ryan	9.35 9.01	2010 1979★
9. 10.	Andrew Heaney	9.01	2018
	FEWESTHITS		
min.	of 162 IP)	3/3 IF	
1.	Nolan Ryan	5.26	1972★
2.	Nolan Ryan	5.96	1977★
3.	Nolan Ryan	5.98	1974★

	FEWESTBB/	9 IP	
1.	Paul Byrd	1.23	2005
2.	Dan Haren	1.25	2011★
3.	Ken Forsch	1.59	1981
4.	Bert Blyleven	1.64	1989
5. 6.	Bartolo Colon Paul Hartzell	1.74 1.81	2005 1977
7.	Fred Newman	1.85	1964
8.	Tommy John	1.88	1983
9.	Don Sutton	1.93	1987
10.	Ervin Santana	1.93	2008
min	LOWEST WH . of 162 IP)	III .	
1.	Frank Tanana	0.99	1976
2.	Dean Chance	1.01	1964
3.	Jered Weaver	1.01	2011
4.	Jered Weaver	1.02	2012
5.	Dan Haren	1.02	2011
6.	Garrett Richards	1.04	2014
7.	George Brunet	1.06	1968
8.	Jered Weaver	1.07	2010
9.	Andy Messersmith	1.08	1969
10.	Mike Witt	1.08	1986
	FEWEST HR/	9 IP	
	. of 162 IP)	0.22	40044
1. 2.	Dean Chance	0.23	1964★
3.	Andy Messersmith Garrett Richards	0.27 0.27	1972 2014★
4.	Paul Hartzell	0.33	1976
5.	Nolan Ryan	0.36	1977★
6.	Dean Chance	0.36	1963
7.	Mike Witt	0.40	1982★
8.	George Brunet	0.41	1965
9.	Nolan Ryan	0.41	1976
10.	Fred Newman	0.41	164
	RELIEF WIN	S	
1.	Minnie Rojas	12	1967
	Jack Sanford	12	1966
3.	Mark Clear	11	1980
	Mark Clear	11	1979
5.	Jose Arredondo	10	2008
	Scot Shields	10	2005
	Shigetoshi Hasegawa	10	2000
	Dave LaRoche	10	1978
	Mark Petkovsek	10	1999
			1983
	Luis Sanchez	10	1983
1	RELIEF APPEAR	10 ANCES	
1.	RELIEF APPEAR	10 ANCES 78	2005
1. 2.	RELIEF APPEAR Scot Shields José Álvarez	10 ANCES 78 76	2005 2018
	RELIEF APPEAR Scot Shields José Álvarez Joe Smith	10 ANCES 78 76 76	2005 2018 2014
2.	RELIEF APPEAR. Scot Shields José Álvarez Joe Smith Francisco Rodriguez	10 78 76 76 76	2005 2018 2014 2008★
	RELIEF APPEAR Scot Shields José Álvarez Joe Smith	10 ANCES 78 76 76	2005 2018 2014
 5. 	RELIEF APPEAR. Scot Shields José Álvarez Joe Smith Francisco Rodriguez Dane De La Rosa Steve Cishek	10 78 76 76 76 76 76 75	2005 2018 2014 2008★ 2013
 5. 	RELIEF APPEARI Scot Shields José Álvarez Joe Smith Francisco Rodriguez Dane De La Rosa	10 78 76 76 76 76 75 74 74 74	2005 2018 2014 2008* 2013 2021
 5. 	RELIEF APPEAR. Scot Shields José Álvarez Joe Smith Francisco Rodriguez Dane De La Rosa Steve Cishek Kevin Jepsen Scot Shields Ty Buttrey	10 78 76 76 76 76 75 74 74 74	2005 2018 2014 2008* 2013 2021 2014
2. 5. 6.	RELIEFAPPEAR Scot Shields José Álvarez Joe Smith Francisco Rodríguez Dane De La Rosa Steve Cishek Kevin Jepsen Scot Shields Ty Buttrey Fernando Salas	78 76 76 76 76 75 74 74 74 72 72	2005 2018 2014 2008* 2013 2021 2014 2006 2019 2015
2. 5. 6.	RELIEF APPEAR Scot Shields José Álvarez Joe Smith Francisco Rodriguez Dane De La Rosa Steve Cishek Kevin Jepsen Scot Shields Ty Buttrey Fernando Salas Fernando Rodney	78 76 76 76 76 75 74 74 74 72 72	2005 2018 2014 2008* 2013 2021 2014 2006 2019 2015 2010
2. 5. 6.	RELIEF APPEAR. Scot Shields José Álvarez Joe Smith Francisco Rodriguez Dane De La Rosa Steve Cishek Kevin Jepsen Scot Shields Ty Buttrey Fernando Salas Fernando Rodney Minnie Rojas	78 76 76 76 75 74 74 72 72 72	2005 2018 2014 2008* 2013 2021 2014 2006 2019 2015 2010 1967
2. 5. 6. 9.	RELIEF APPEAR Scot Shields José Álvarez Joe Smith Francisco Rodriguez Dane De La Rosa Steve Cishek Kevin Jepsen Scot Shields Ty Buttrey Fernando Salas Fernando Rodney Minnie Rojas SAVES-BLOWN SA	78 76 76 76 75 74 74 72 72 72	2005 2018 2014 2008* 2013 2021 2014 2006 2019 2015 2010 1967
2. 5. 6. 9.	RELIEF APPEAR Scot Shields José Álvarez Joe Smith Francisco Rodríguez Dane De La Rosa Steve Cishek Kevin Jepsen Scot Shields Ty Buttrey Fernando Salas Fernando Rodney Minnie Rojas SAVES-BLOWN SA 30 Saves)	10 ANCES 78 76 76 76 75 74 74 72 72 72 72 72 VES PC	2005 2018 2014 2008 ** 2013 2021 2014 2006 2019 2015 2010 1967
2. 5. 6. 9.	RELIEF APPEAR. Scot Shields José Álvarez Joe Smith Francisco Rodriguez Dane De La Rosa Steve Cishek Kevin Jepsen Scot Shields Ty Buttrey Fernando Salas Fernando Rodney Minnie Rojas SAVES-BLOWN SA. 30 saves) Troy Percival 39-3	10 ANCES 78 76 76 76 75 74 74 74 72 72 72 72 72 72 92.9	2005 2018 2014 2014 2008★ 2013 2021 2014 2006 2019 2015 2010 1967
2. 5. 6. 9.	RELIEF APPEAR Scot Shields José Álvarez Joe Smith Francisco Rodríguez Dane De La Rosa Steve Cishek Kevin Jepsen Scot Shields Ty Buttrey Fernando Salas Fernando Rodney Minnie Rojas SAVES-BLOWN SA 30 saves) Troy Percival 36-3	10 ANCES 78 76 76 76 75 74 74 72 72 72 72 72 92.9 92.9	2005 2018 2014 2014 2008 ** 2013 2021 2014 2006 2019 2015 2010 1967
2. 5. 6. 9.	RELIEF APPEAR. Scot Shields José Álvarez Joe Smith Francisco Rodriguez Dane De La Rosa Steve Cishek Kevin Jepsen Scot Shields Ty Buttrey Fernando Salas Fernando Rodney Minnie Rojas SAVES-BLOWN SA. 30 saves) Troy Percival 39-3	10 ANCES 78 76 76 76 75 74 74 74 72 72 72 72 72 72 92.9	2005 2018 2014 2014 2008★ 2013 2021 2014 2006 2019 2015 2010 1967

ALL CAPS/BOLD — Current Angels ★Led or tied for league lead

37-4 90.2 2013

37-4 90.2 1995

40-5 88.9

90.0 2005

89.9 89.2 2008 2003

5. Ernesto Frieri

Lee Smith

10. Huston Street

7. Francisco Rodriguez 45-5

Francisco Rodriguez 62-7
 Troy Percival 33-4





6.08 1969★

6.27 1964

6.57 1973

6.62 2014

6.62 1976

6.63 1972

1976★ 6.11

Andy Messersmith

Nolan Ryan

Dean Chance

Nolan Ryan

Frank Tanana

9.

Garrett Richards

Andy Messersmith



CLUB HISTORY ROOKIE SEASON PITCHING

		WINS		
l.	Matt Shoemaker	16	2014	
2.	Frank Tanana	14	1974	
	Marcelino Lopez	14	1965	
	Dean Chance	14	1962	
5.	Jason Dickson	13	1997	
		GAMES		
1.	Dane De La Rosa	75	2013	
2.	Ty Buttrey	72	2019	
3.	Noé Ramirez	69	2018	
	Bill Kelso	69	1967	
4.	Keynan Middleton	64	2017	
	José Álvarez	64	2015	
	Jason Bulger	64	2009	
	Bob Lee	64	1964	
	5	STARTS		
1.	Ken McBride	36	1961	
2.	Frank Tanana	35	1974	
3.	Ron Romanick	33	1984	
4.	Jason Dickson	32	1997	
	Marcelino Lopez	32	1965	

	RELIEF APPEA	RAN	CES
1.	Dane De La Rosa	75	2013
2.	Ty Buttrey	72	2019
3.	Noé Ramirez	68	2018
	Bill Kelso	68	1967
4.	Keynan Middleton	64	2017
	José Álvarez	64	2015
	Jason Bulger	64	2009

	COMPLETE	GAM	ES
1.	Frank Tanana	12	1974
2.	Ken McBride	11	1961
3.	Ron Romanick	8	1984
	Marcelino Lopez	8	1965
5.	Mike Witt	7	1981
	Paul Hartzell	7	1976

		SHUTOUTS		
1.	Frank Tanana	4	1974	
2.	Bo Belinsky	3	1962	
3.	Julio Valera	2	1992	
	Jim Abbott	2	1989	
	Ron Romanick	2	1984	
	Paul Hartzell	2	1976	
	Dean Chance	2	1962	
		0.41/50		

		SHVLS	
1.	Jordan Walden	32	2011
2.	Ken Tatum	22	1969
3.	Bob Lee	19	1964
4.	Bryan Harvey	17	1988
	DeWayne Buice	17	1987

		INNINGS FILL	ILD
1.	Frank Tanana	268.2	1974
2.	Ken McBride	241.2	1961
3.	Ron Romanick	229.2	1984
4.	Marcelino Lope	z 215.1	1965
5.	Dean Chance	206.2	1962

	BAS	ES ON BALL	S							
1.	Bo Belinsky	122	1962★							
2.	Ken McBride	102	1961							
3.	Ron Moeller	83	1961							
4.	Marcelino Lopez	82	1965							
5.	Rudy May	78	1965							
STRIKEOUTS										
_	~ .		1071							
1.	Frank Tanana	180	1974							
	Ken McBride	180	1961							
3.	Bo Belinsky	145	1962							
4.	Dean Chance	127	1962							
5.	Matt Shomaker	124	2014							
	CTDI	VEQUEC /0	ID.							
	21KI	KEOUTS/9	IP .							
(mir	n. 50 innings pitched)									

mir	n. 50 innings pitched)		
1.	Troy Percival	11.4	1995
2.	SHOHEI OHTANI	10.97	2018
3.	Justin Anderson	10.90	2018
4.	Ty Buttrey	10.45	2019
5.	Noé Ramirez	10.26	2018

ROOKIE AL	L-STAR SELECTIONS
RHP Jordan Walden	2011
RHP Jason Dickson	1997
RHP Mark Clear	1979
RHP Ken McBride	1961

ALL CAPS/BOLD — Current Angels ★Led or tied for league lead



Dean Chance

CLUB HISTORY YEARLY LEADERS PITCHING



Year	Wins	Losses	ERA * (Starter)	ERA ** (Reliever)	Shutouts	Saves
1961	McBride	McBride	McBride	Morgan	Four	Fowler, Morgan
	(12)	(15)	(3.63)	(2.35)	with 1	(8)
1962	Chance (14)	Belinsky, D. Lee	Chance	Fowler (2.81)	McBride (4)	Duren
1963	Chance, McBride	(11) Chance	(3.10) McBride	(2.81) Fowler	(4) Four	(9) Fowler, Navarro
1903	(13)	(18)	(3.26)	(2.42)	with 2	(8)
1964	Chance#	McBride	Chance#	B. Lee	Chance#	B. Lee
	(20)	(13)	(1.57)	(1.31)	(11)	(17)
1965	Chance	Newman	Brunet	B. Lee	Chance	B. Lee
	(15)	(16)	(2.56)	(1.92)	(4)	(21)
1966	Brunet, Sanford	Chance	Chance	B. Lee	Brunet, Chance, Lopez	B. Lee
1967	(13) Clark, McGlothlin, Roja	(17) s Brunet #	(3.04) Clark	(2.74)	(2) McGlothlin	(12)
1967	(12)	(19)	(2.68)	Rojas (2.52)	(6)	Rojas (22)
1968	Brunet	Brunet#	Brunet	Pattin	Brunet	Rojas
1500	(13)	(17)	(2.82)	(2.60)	(5)	(5)
1969	Messersmith	McGlothlin, Murphy	Messersmith	Tatum	Brunet, Messersmith	Tatum
	(16)	(16)	(2.62)	(1.36)	(2)	(22)
1970	Wright	May, Murphy	Wright	Tatum	May, Murphy	Tatum
	(22)	(13)	(2.83)	(2.94)	(2)	(17)
1971	Messersmith	Murphy, Wright	May	Queen	Messersmith	Allen
1972	(20) Ryan	(17) Ryan	(2.91) Ryan	(1.78) Allen	(4) Ryan#	(15) Allen
19/2	(19)	(16)	(2.28)	(2.72)	(9)	(5)
1973	Ryan	Wright	Ryan	Sells	May, Ryan	Sells
1373	(21)	(19)	(2.84)	(3.71)	(4)	(10)
1974	Ryan	Tanana	Hassler	Lockwood	Tanana	Pena
	(22)	(19)	(2.62)	(3.74)	(4)	(3)
1975	Tanana, Figueroa	Singer	Tanana	Kirkwood	Ryan, Tanana	Kirkwood
	(16)	(15)	(2.62)	(2.50)	(5)	(7)
1976	Tanana	Ryan#	Tanana	Hartzell	Ryan#	Drago
	(19)	(18)	(2.43)	(3.00)	(7)	(6)
1977	Ryan (19)	Ryan (16)	Tanana (2.54)	Miller (3.02)	Tanana# (7)	LaRoche (13)
1978	Tanana	Ryan	Tanana	(3.02) Miller	(7) Tanana	LaRoche
13/6	(18)	(13)	(3.65)	(2.66)	(4)	(25)
1979	Frost, Ryan	Ryan	Frost	Clear	Ryan	Clear
	(16)	(14)	(3.37)	(3.63)	(5)	(14)
1980	Tanana, Clear	Aase	Tanana	Aase	Aase, Kison, Martinez	Hassler
	(11)	(13)	(4.10)	(2.08)	(1)	(10)
1981	Forsch	Zahn	Forsch	Aase	Forsch	Aase
	(11)	(11)	(2.88)	(2.34)	(4)	(11)
1982	Zahn	Forsch	Zahn	Hassler	Forsch, Zahn	Corbett
1983	(18)	(11) Witt	(3.73) Zahn	(2.78)	(4) Zahn	(8) Sanchez
1983	Forsch, John, Kison (11)	(14)	(3.34)	Sanchez (3.66)	(3)	Sanchez (7)
1984	Witt	John	Zahn	Corbett	Zahn#	Sanchez
1304	(15)	(13)	(3.12)	(2.03)	(5)	(11)
1985	Witt	McCaskill	Witt	Moore	Four	Moore
-	(15)	(12)	(3.56)	(1.92)	with 2	(31)
1986	Witt	Sutton	Witt	Moore	Witt	Moore
	(18)	(11)	(2.84)	(2.97)	(3)	(21)
1987	Witt	Witt	Witt	Minton	Fraser, McCaskill, Reuss	Buice
	(16)	(14)	(4.01)	(3.08)	(1)	(17)
1988	Witt	Witt	Witt (4.15)	Harvey	McCaskill, Witt	Harvey
1989	(13) Blyleven	(16) Witt	(4.15) Finley	(2.13) McClure	(2) Blyleven#	(17) Harvey
1202	(17)	(15)	(2.57)	(1.55)	(5)	(25)
1990	Finley	Langston	Finley	Fraser	Finley	Harvey
	(18)	(17)	(2.40)	(3.08)	(2)	(25)
1991	Langston	McCaskill#	J. Abbott	Harvey	Finley	Harvey#
				(1.60)	(2)	(46)
1991	(19)	(19)	(2.89)	(1.00)	(2)	(40)
1992	(19) Langston	(19) Abbott	(2.89) Abbott	Grahe	Langston, Valera	Grahe

Bold indicates club record



ANGELS.COM



[#] Led or tied for league lead

* Min. 150 IP as a starting pitcher that season to qualify (ERA as a starter only)

** Min. 50 IP as a reliever that season to qualify (ERA as a reliever only)



CLUB HISTORY YEARLY LEADERS PITCHING

Year	Wins	Losses	ERA * (Starter)	ERA ** (Reliever)	Shutouts	Saves
1993	Finley, Langston	Finley	Finley	Grahe	Finley	Frey
	(16)	(14)	(3.15)	(2.86)	(2)	(13)
1994	Finley	Finley, Leftwich	Finley	Leiter	Finley	Grahe
	(10)	(10)	(4.32)	(4.35)	(2)	(13)
1995	Finley, Langston	Finley	Finley	Percival	Abbott, Finley, Langston	Smith
	(15)	(12)	(4.21)	(1.95)	(1)	(37)
1996	Finley	Abbott#	Finley	Percival	Finley, Grimsley, Springer	Percival
	(15)	(18)	(4.16)	(2.31)	(1)	(36)
1997	Dickson, Finley	Watson	Finley	Hasegawa	Dickson, Finley, Springer	Percival
	(13)	(12)	(4.23)	(2.83)	(1)	(27)
1998	Finley	Dickson	Finley	Hasegawa	Finley	Percival
	(11)	(10)	(3.39)	(3.14)	(1)	(42)
1999	Finley	Finley, Hill, Sparks	Finley	Magnante	None	Percival
	(12)	(11)	(4.43)	(3.38)		(31)
2000	Hasegawa	Schoeneweis	Schoeneweis	Fyhrie	Cooper, Schoeneweis	Percival
	(10)	(10)	(5.45)	(2.39)	(1)	(32)
2001	Ortiz	Valdes	Washburn	Levine	None	Percival
	(13)	(13)	(3.77)	(2.11)		(39)
2002	Washburn	Appier	Washburn	Percival	Ortiz, Sele	Percival
	(18)	(12)	(3.15)	(1.92)	(1)	(40)
2003	Ortiz	Lackey	Washburn	Donnelly	Lackey	Percival
	(16)	(16)	(4.43)	(1.58)	(2)	(33)
2004	Colon	Lackey	Escobar	Rodriguez	Lackey, Washburn	Percival
	(18)	(13)	(3.93)	(1.82)	(1)	(33)
2005	Colon#	Byrd, Shields	Washburn	Rodriguez	Byrd, Santana, Washburn	Rodriguez#
	(21)	(11)	(3.20)	(2.67)	(1)	(45)
2006	Santana	Escobar	Lackey	Rodriguez	Lackey#	Rodriguez#
	(16)	(14)	(3.56)	(1.73)	(2)	(47)
2007	Lackey	Santana	Lackey#	Rodriguez	Lackey#	Rodriguez
	(19)	(14)	(3.01)	(2.81)	(2)	(40)
2008	Saunders	Weaver	Saunders	Arredondo	Santana	Rodriguez#
	(17)	(10)	(3.41)	(1.62)	(1)	(62)
2009		ackey, Weaver, Santan		Oliver	Santana, Weaver	Fuentes#
	(17)	(8)	(3.75)	(2.74)	(2)	(48)
2010	Santana	Kazmir	Weaver	Jepsen	Piniero, Santana, Saunders	Fuentes
	(17)	(15)	(3.01)	(3.97)	(1)	(23)
2011	Weaver	Santana	Weaver	Downs	Haren	Walden
	(18)	(12)	(2.41)	(1.34)	(3)	(32)
2012	Weaver#	Santana, Haren	Weaver	Frieri	Weaver	Frieri
	(20)	(13)	(2.81)	(2.32)	(2)	(23)
2013	Wilson	Blanton	Weaver	De La Rosa	Vargas	Frieri
	(17)	(14)	(3.27)	(2.86)	(2)	(37)
2014	Weaver	Wilson	Richards	Smith	Richards, Wilson	Street
	(18)	(10)	(2.61)	(1.81)	(1)	(17)
2015	Richards	Richards, Weaver	Santiago	Ramos	Richards, Weaver	Street
	(15)	(12)	(3.59)	(2.75)	(1)	(40)
2016	Weaver	Shoemaker	Shoemaker	Guerra	Nolasco, Shoemaker, Weaver	Street
	(12)	(13)	(3.88)	(3.21)	(1)	(9)
2017	Ramirez, JC	Nolasco	Bridwell	Parker	Nolasco	Norris
	(11)	(15)	(3.64)	(2.54)	(1)	(19)
2018	Barria	Heaney, Skaggs	Heaney	Álvarez	Heaney	Parker
-010	(10)	(10)	(4.15)	(2.71)	(1)	(14)
2010						
2019	Pena	Barria	No qualifiers	Robles	None	Robles
	(8)	(10)		(2.51)		(23)
2020	Bundy	Sandoval	Bundy^	Mayers^^	None	Buttrey
	(6)	(10)	(3.29)	(2.10)		(5)
2021	Ohtani (9)	Bundy (9)	No qualifiers	Iglesias (2.57)	None	Iglesias (34)

Bold face indicates club record

Bold face indicates club record

Led or tied for league lead

* Min. 150 IP as a starting pitcher that season to qualify (ERA as a starter only)

** Min. 50 IP as a reliever that season to qualify (ERA as a reliever only)

^^ Min 50 IP as a starter due to 60-game season (ERA as a starter only)

^^ Min 20 IP as a reliever due to 60-game season (ERA as a starter only)



Year	Games	Starts	Complete Games	Innings	Strikeouts	Walks
1961	Morgan	McBride	McBride	McBride	McBride	Grba
	(59)	(36)	(11)	(242)	(180)	(115)
1962	Spring	Belinsky, D. Lee	Chance, McBride	Chance (207)	Belinsky	Belinsky#
1963	(57) Fowler, Navarro	(31) McBride	(6) McBride	(207) McBride	(145) Chance	(122) Chance
	(57)	(36)	(11)	(251)	(168)	(90)
1964	B. Lee	Chance	Chance#	Chance#	Chance	Chance
	(64)	(35)	(15)	(278.1)	(207)	(86)
1965	B. Lee (69)	Newman (36)	Chance, Newman (10)	Newman (260.2)	Chance (164)	Chance (101)
1966	B. Lee	Chance	Chance	Chance	Chance	Chance#
	(61)	(37)	(11)	(259.2)	(180)	(114)
1967	Rojas	Brunet	McGlothlin	Brunet	Brunet	Brunet
1968	(72) Burgmeier	(37) Brunet	(9) Brunet, McGlothlin	(250) Brunet	(165) McGlothlin	(90) Brunet
1500	(56)	(36)	(8)	(245.1)	(135)	(68)
1969	Fisher	McGlothlin, Murphy		Messersmith	Messersmith	Messersmith
	(52)	(35)	(10)	(250)	(211)	(100)
1970	Fisher (67)	Wright (39)	Wright (7)	Wright (260.2)	May (164)	Wright (88)
1971	Fisher	Messersmith	Messersmith	Messersmith, Wright	Messersmith	Messersmith
	(43)	(38)	(14)	(276.2)	(179)	(121)
1972	Fisher	Ryan	Ryan	Ryan	Ryan#	Ryan#
1973	(43) Sells	(39) Singer	(20) Ryan	(284) Ryan	(329) Ryan#	(157) Ryan#
1973	(51)	(40)	(26)	(326)	(383)	(162)
1974	Ryan	Ryan	Ryan	Ryan#	Ryan#	Ryan#
	(42)	(41)	(26)	(332.2)	(367)	(202)
1975	Scott (50)	Tanana (33)	Tanana, Figueroa (16)	Tanana (257.1)	Tanana# (269)	Ryan (132)
1976	Drago	Ryan	Tanana	Tanana	Ryan#	Ryan#
	(43)	(39)	(23)	(288.1)	(327)	(183)
1977	LaRoche	Ryan	Ryan#	Ryan	Ryan#	Ryan#
1978	(46)	(37)	(22)	(299)	(341)	(204)
1978	LaRoche (59)	Tanana (33)	Ryan (14)	Tanana (239.1)	Ryan# (260)	Ryan# (148)
1979	LaRoche	Ryan	Ryan	Frost	Ryan#	Ryan
1000	(53)	(34)	(17)	(239)	(223)	(114)
1980	Clear (58)	Tanana (31)	Tanana (7)	Tanana (204)	Tanana (113)	Aase (66)
1981	Hassler	Zahn	Forsch	Zahn	Witt	Witt
	(42)	(25)	(10)	(161.1)	(75)	(47)
1982	Hassler (54)	Forsch (35)	Forsch, Zahn (12)	Zahn (229.1)	Kison (86)	Zahn (65)
1983	Sanchez	John	Forsch, Zahn	John	Kison	Witt
	(56)	(34)	(11)	(234.2)	(83)	(75)
1984	Sanchez (49)	Witt (34)	Witt, Zahn (9)	Witt (246.2)	Witt (196)	Witt (84)
1985	Moore		Caskill, Romanick, W		Witt	Witt
	(65)	(35)	(6)	(250)	(180)	(98)
1986	Moore	Witt, Sutton	Witt	Witt	Witt	McCaskill
1987	(49) Buice	(34) Witt	(14) Witt	(269) Witt	(208) Witt	(92) Witt
130/	(57)	(36)	(10)	(247)	(192)	(84)
1988	Harvey	Witt	Witt	Witt	Witt	Witt
	(50)	(34)	(12)	(249.2)	(133)	(87)
1989	Minton	Blyleven, Witt	Finley	Blyleven	Finley	Finley
1990	(62) Eichhorn	(33) Abbott, Langston	(9) Finley	(241) Finley	(156) Langston	(82) Langston
2330	(60)	(33)	(7)	(236)	(195)	(104)
1991	Eichhorn	J. Abbott, Finley, Langs	ton Langston	Langston	Langston	Finley
	(70)	(34)	(7)	(246.1)	(183)	(101)
1992	Crim (57)	Langston	Langston (Q)	Langston (229)	Langston (174)	Finley (98)
1993	(57) Frey	(32) Finley, Langston	(9) Finley#	Langston	Langston	Langston
	(55)	(35)	(13)	(256.1)	(196)	(85)
1994	B. Patterson	Finley	Finley	Finley#	Finley	Finley
	(47)	(25)	(7)	(183.1)	(148)	(71)



Year	Games	Starts	Complete Games	Innings	Strikeouts	Walks
1995	Patterson, Perciva	l Finley	Finley, Langston	Finley	Finley	Finley
	(62)	(32)	(2)	(203)	(195)	(93)
1996	James	Finley	Finley	Finley	Finley	Finley
	(69)	(35)	(4)	(238)	(215)	(94)
1997	Holtz	Watson	Finley, Springer	Dickson	Finley	Springer, Watson
	(66)	(34)	(3)	(203.2)	(155)	(73)
1998	Percival	Finley F	inley, Watson, Olivares	Finley	Finley	Finley
	(67)	(34)	(1)	(223.1)	(212)	(109)
1999	Hasegawa, Petkovse	ek Finley	Olivares	Finley	Finley	Finley
	(64)	(33)	(3)	(213.1)	(200)	(94)
2000	Hasegawa	Schoeneweis	Ortiz	Schoeneweis	Schoeneweis	Schoeneweis
	(66)	(27)	(2)	(170)	(78)	(67)
2001	Levine	Ortiz, Schoenewei:	s Ortiz	Ortiz	Ortiz	Schoeneweis
	(64)	(32)	(2)	(208.2)	(135)	(77)
2002	Weber	Appier, Ortiz, Washb	urn Ortiz	Ortiz	Ortiz	Ortiz
	(63)	(32)	(4)	(217.1)	(162)	(68)
2003	Donnelly	Lackey	Lackey, Wasburn	Washburn	Lackey	Lackey
	(63)	(33)	(2)	(207.1)	(151)	(66)
2004	Rodriguez	Colon	Lackey, Washburn	Colon, Escobar	Escobar	Escobar
	(69)	(34)	(1)	(208.1)	(191)	(76)
2005	Shields	Colon, Lackey	Byrd, Colon	Colon	Lackey	Lackey
	(78)	(33)	(2)	(222.2)	(199)	(71)
2006	Shields	Lackey, Santana	Lackey	Lackey	Lackey	Lackey
	(74)	(33)	(3)	(217.2)	(190)	(72)
2007	Shields	Lackey	Escobar	Lackey	Lackey	Lackey
	(71)	(33)	(3)	(224)	(179)	(66)
2008	Rodriguez	Garland, Santana		Santana	Santana	Garland
	(76)	(32)	(3)	(219)	(214)	(59)
2009	Fuentes	Weaver	Weaver	Weaver	Weaver	Weaver
	(65)	(33)	(4)	(211)	(174)	(66)
2010	Rodney	Weaver	Santana	Weaver	Weaver#	Kazmir
	(72)	(34)	(4)	(224.1)	(233)	(79)
2011	Walden		laren, Weaver, Santana	Haren	Weaver	Santana
	(62)	(34)	(4)	(238.1)	(198)	(72)
2012	Downs	Wilson#	Weaver	Wilson	Wilson	Wilson
	(57)	(34)	(3)	(202.1)	(173)	(91)
2013	De La Rosa	Wilson	Vargas	Wilson	Wilson	Wilson
	(75)	(33)	(3)	(212.1)	(188)	(85)
2014	Smith		eaver, Wilson, Richards		Weaver	Wilson
	(76)	(34)	(1)	(213.1)	(169)	(85)
2015	Salas		Weaver, Richards	Richards	Richards	Richards
	(72)	(32)	(1)	(207.1)	(176)	(76)
2016	Álvarez	Weaver	Four	Weaver	Shoemaker	Santiago
	(64)	(31)	with 1	(178)	(143)	(57)
2017	Parker	Nolasco	Nolasco	Nolasco	Nolasco	Nolasco
	(71)	(33)	(1)	(181)	(143)	(58)
2018	Álvarez	Heaney	Heaney	Heaney	Heaney	Barria
	(76)	(30)	(1)	(180)	(180)	(47)
2019	Buttrey	Heaney	None	Cahill	Heaney	Cahill
	(72)	(18)		(102.1)	(118)	(39)
2020	Mayers	Heaney	Bundy	Heaney	Bundy	Canning
	(29)	(12)	(1)	(66.2)	(72)	(23)
2021	Cishek	Ohtani	Suarez	Ohtani	Ohtani	Guerra
-721	(74)	(23)	(1)	(130.1)	(156)	(46)
	(/4)	(23)	(1)	(130.1)	(130)	(40)

Led or tied for League lead Bold face indicates club record

ANGELS BY THE DECADES

YEARS	RECORD/PCT.	.500 -or-BETTER SEASONS	
1961-1969	685-770 (.471)	3	
1970-1979	781-831 (.484)	3	
1980-1989	783-783 (.500)	5	
1990-1999	738-817 (.475)	4	
2000-2009	900-720 (.556)	7	
2010-2019	822-798 (.507)	4	
2020-	103-119 (.464)	Ö	

CLUB HISTORY CLUB PITCHING YEAR BY YEAR



	ED.A	66	CHO	CV	ID.			FD	ш	ш	D.D.	60	WD
1961	4.31	25	SHO 5	28	1438	1391	784	ER 689	180	HB 34	713	973	<u>WP</u> 53
1962	3.70	23	15	46	1466	1412	706	602	118	49	616	858	39
1963	3.52	30	13	21	1455.1	1317	660	570	120	52	578	889	48
1964	2.91	30	28	41	1450.2	1273	551	469	100	50	530	965	42
1965	3.17	39	14	33	1441.2	1259	569	508	91	27	563	847	52
1966	3.56	31	12	40	1457.1	1364	643	577	136	38	511	836	49
1967	3.19	19	14	44	1430.1	1246	587	507	118	40	525	892	61
1968	3.43	29	11	31	1437	1234	615	548	131	33	519	869	68
1969	3.54	25	9	39	1438.1	1294	652	566	126	51	517	885	64
1970 1971	3.48	21 39	10 11	49 32	1462.1 1481	1280 1246	630	566	154 101	43 36	559	922 904	52 60
1971	3.10 3.06	59 57	18	32 16	1377.2	1109	576 533	510 469	90	28	607 620	1000	49
1973	3.57	72★	13	19	1456.1	1351	657	577	104	41	614	1010★	56
1974	3.52	64	13	12	1439	1339	657	563	101	47	649	986★	50
1975	3.89	59	19	16	1453.1	1366	723	628	123	39	643	975★	62
1976	3.36	64	15	17	1477.1	1323	631	551	95	38	553	992★	27
1977	3.76	53	13	26	1437.2	1383	695	600	136	47	572	965★	56
1978	3.65	44	13	33	1455.2	1382	666	590	125	32	599	892★	36
1979	4.34	46	9	33	1436	1463	768	692	131	33	573	820★	53
1980	4.52	22	6	30	1428.1	1548	797	717	141	39	529	725	32
1981	3.71	27	8	19 27	971.1	958	453 670	400	81	21	323	426	18
1982 1983	3.82 4.32	40 39	10 7	27	1464 1474★	1436 1636	779	621 708	124 130	42 30	482 496	728 668	36 51
1984	3.96	36	12	26	1474 🛪	1526	697	641	143	27	474	754	44
1985	3.91	22	8	41	1457.1	1453	703	633	171	27	514	767	45
1986	3.85	29	12	40	1455.2	1356	684	622	153	27	478	955	44
1987	4.38	20	7	36	1457.1	1481	803	709	212	32	504	941	54
1988	4.32	26	9	33	1455.2	1530	771	698	135	42	568	817	68
1989	3.28	32★	20	38	1454.1	1384	578	530	113	29	465	896	51
1990	3.79	21	13	42	1454	1482	706	613	106	38	544	944	50
1991	3.69	18	10	50	1441.2	1351	749	591	141	38	543	990	49
1992	3.84	26★	13	42	1446	1449	671	617	130	39	532	888	42
1993 1994	4.34 5.42	26★	6 4	41 21	1430.1	1482 1149	770 660	690	153	51 45★	550 436	843 682	55 48
1995	4.52	11 8	9	42	1027 1284.1	1310	697	618 645	150 163	43	486	901	42
1996	5.30	12	8	38	1439	1546	943	847	219	84★	662	1052	80
1997	4.52	9	5	39	1454.2	1506	794	730	202★	54	605	1050	57
1998	4.49	3	5	52	1444	1481	783	720	164	47	630	1091	70
1999	4.79	4	7	37	1431.1	1472	826	762	177	56	624	877	65★
2000	5.00	5	3	46★	1448	1534	869	805	228	36	662	846	47
2001	4.20	6	1	43	1437.2	1452	730	671	168	64	525	947	46
2002	3.69	7	14	54★	1452.1★	1345	644	595	169	49	509	999	52
2003 2004	4.28 4.28	5 2	9 11	39 50	1431.1 1454.1	1444 1476	743 734	680 692	190 170	76 44	486 502	980 1164★	53 61
2004	3.68	7	11	50 54★	1454.1	1419	643	592 598	158	44	443	1126★	70
2006	4.04	5	12	50	1452.2★	1410★	732	652	158	50	471	1164★	85★
2007	4.23	5	9	43	1435	1480	731	674	151	51	477	1156	69
2008	3.99	7	10	66★	1451.1	1455	697	644	159	63	457	1106	50
2009	4.45	9	13★	51★	1445	1513	761	715	180	58	523	1062	67
2010	4.04	10	9	39	1449.1	1422	702	651	148	46	565	1130	80
2011	3.57	12	11	39	1465	1388	633	581	142	36	476	1058	55
2012	4.02	6	16★	38	1433.1	1339	699	640	186	40	583	1157	38
2013	4.23	4	12	41	1457.2	1475	737	685	167	45	533	1200	74
2014 2015	3.58 3.45	3 2	13 12	46 46	1482.2★ 1440.2	1307 1355	630 675	590 630	126 166	63 71	504 466	1342 1221	74 61
2015	4.28	4	12	29	1440.2	1480	727	676	208	56	498	1136	47
2017	4.20	1	10	43	1440.2	1373	709	672	224	44	470	1312	57
2018	4.15	1	9	35	1437.1	1353	722	662	205	65	546	1386	87
2019	5.12	0	2	32	1442.2	1417	868	820	267	82	576	1404	98
2020	4.49	1	0	12	525.1	492	321	297	82	21	199	523	25
2021	4.69	1	4	39	1421.2	1373	804	741	188	76	592★	1453	56

[★] Led or tied for league lead







CLUB HISTORY CLUB FIELDING YEAR BY YEAR

YEAR	PCT.	PO	Α	-	TC	DP	TD	РВ
1961	.969	4314	1756	192	6262	154	0	24
1962	.972	4393	1791	175	6364	153	ŏ	16
1963	.974	4366	1837	163	6366	155	ŏ	18
1964	.978	4352	1851	138	6341	168	Ó	8
1965	.981	4325	1874	123	6322	149	0	20
1966	.979	4372	1861	136	6369	186	0	16
1967	.982★	4291	1711	111	6113	135	0	13
1968	.977	4311	1712	140	6163	156	0	18
1969	.978	4315	1760	136	6211	164	0	30
1970	.980	4387	1775	127	6289	169	1	27
1971 1972	.980 .981	4443 4133	1891 1607	131 114	6465 5854	159 135	0 1	25 21
1973	.975	4369	1689	156	6214	153	0	16
1974	.976	4317	1721	147	6185	150	ő	23
1975	.971	4360	1705	184	6249	164	ŏ	12
1976	.977	4432	1840	150	6422	139	ŏ	15
1977	.978	4313	1693	147	6153	137	2★	5
1978	.978	4367	1624	136	6127	136	0	5
1979	.978	4308	1602	135	6045	172	0	12
1980	.978	4285	1576	134	5995	144	0	10
1981	.977	2914	1286	101	4301	120	0	6
1982	.983	4392	1984★	108	6484★	171	0	4
1983	.977	4422★	2077★	154	6653★	190★	0	6
1984 1985	.980 .982★	4374 4372	1803 1841	128 112	6305 6325	170 202★	0	4 8
1986	.983	4368	1718	107	6193	156	0	12
1987	.981	4372	1640	117	6129	162	ő	11
1988	.979	4367	1825	135	6327	175	ő	9
1989	.985	4363	1887★	96	6346	173	ŏ	14
1990	.978	4362	1871★	142	6375★	186★	0	15
1991	.984	4325	1858★	102	6285	156	0	23
1992	.979	4338	1810	134	6282	172	0	5
1993	.980	4291	1694	120	6105	161	0	10
1994	.983	3081	1196	76	4353	110	0	11
1995 1996	.982 .979	3853 4317	1416 1702	95 128	5364 6147	120 156	1★	13 12
1997	.980	4364	1592	123	6079	140	1★	19
1998	.983	4332	1646	106	6084	146	0	28
1999	.983	4294	1723	106	6123	156	ő	20
2000	.978	4344	1746	134	6224	182	ő	6
2001	.983	4313	1690	103	6106	142	Ö	16
2002	.986	4357★	1575	87	6019	151	Ó	7
2003	.982	4294	1517	105	5916	138	0	11
2004	.985	4363	1511	90	5964	126	0	11
2005	.986★	4393	1670	.94	6191	154	Ō	6
2006	.979	4358★	1545	124	6027	154	0	8
2007	.983	4305	1550	101	5956	154	0	8 10
2008 2009	.985 .986	4354 4335	1646 1623	91 85	6091 6043	159 174	0	10
2010	.981	4348	1562	113	6023	116	Ö	16
2011	.985	4395	1723	93	6211	157	ő	7
2012	.984	4300	1578	98	5976	141	ŏ	11
2013	.981	4373	1500	112	5985	135	0	7
2014	.986★	4448★	1482	83	6013	127	Ö	5
2015	.984	4322	1491	93	5906	108	0	13
2016	.983	4264	1483	97	5844	148	0	7
2017	.986	4322	1462	80	5864	135	0	10
2018	.987	4312	1502	76	5890	173★	0	18
2019	.984	4328	1469	92	5889	118	0	11
2020 2021	.983 .985	1576 4265	485	36 88★	2097	36 131	0	<u>3</u> 18
ZUZ1	.985	4205	1418	δδ≭	5771	131	U	18

H Led League

GAMES PLAYED BY POSITION

			GAIVIES PLAT	EDD	POSITION		
	CATCHER		FIRST BASE		SECOND BASE		THIRD BASE
1.	Bob Boone961	1.	Wally Joyner 879	1.	Bobby Grich 1,097	1.	Troy Glaus 778
2.	Buck Rodgers895	2.	Rod Carew 718	2.	Adam Kennedy 969	2.	Doug DeCinces 748
3.	Bengie Molina 685	3.	Albert Pujols 613	3.	Howie Kendrick 967	3.	Jack Howell 600
4.	Jeff Mathis 411	4.	Darin Erstad 578	4.	Bobby Knoop 801	4.	Chone Figgins 540
5.	Mike Napoli 406	5.	J.T. Snow 487	5.	Sandy Alomar 703	5.	Paul Schaal 490
6.	Lance Parrish386	6.	Jim Spencer 473	6.	Jerry Remy432	6.	Carney Lansford 424
7.	Chris lannetta 380	7.	Scott Spiezio 391	7.	Billy Moran 365	7.	Ken McMullen 417
8.	Jose Molina 348	8.	Kendrys Morales 312	8.	Johnny Ray363	8.	Dave Chalk399
9.	Brian Downing 310	9.	Casey Kotchman 310	9.	Rob Wilfong323	9.	Alberto Callaspo 398
10.	Jorge Fabregas 309	10.	Mark Trumbo 299	10.	Randy Velarde 260	10.	Felix Torres 317
	SHORTSTOP		DESIGNATED HITTER		OUTFIELD		
1.	Jim Fregosi 1,367	1.	Brian Downing 597	1.	Garret Anderson 1,755	All C	APS/BOLD — Current Angels
2.	Erick Aybar 1,134	2.	Chili Davis 587	2.	Tim Salmon 1,266		
3.	Dick Schofield 1,073	3.	Albert Pujols 558	3.	MIKE TROUT 1,218		
4.	Gary DiSarcina 1,069	4.	Don Baylor516	4.	Kole Calhoun 944		
5.	Andrelton Simmons . 559	5.	Reggie Jackson374	5.	Brian Downing 722		
6.	David Eckstein 527	6.	Tim Salmon 358	6.	Darin Erstad708		
7.	Orlando Cabrera 445	7.	Frank Robinson 250	7.	Torii Hunter 666		
8.	Dave Chalk324	8.	Vladimir Guerrero240	8.	Jim Edmonds 654		
9.	Joe Koppe 260	9.	Garret Anderson 236	9.	Vladimir Guerrero 598		
10.	Tim Foli 213	10.		10.			
	LEFT FIELD		CENTER FIELD		RIGHT FIELD		
1.	Garret Anderson . 1,236	1.		1.	Tim Salmon 1,263		
2.	Brian Downing 722	2.	Gary Pettis 567	2.	Kole Calhoun942		
3.	Rick Reichardt 516	3.	Jim Edmonds566	3.	Vladimir Guerrero598		
4.	Luis Polonia 456	4.	Devon White 464	4.	Leroy Stanton 467		
5.	JUSTIN UPTON 349	5.	Darin Erstad455	5.	Torii Hunter 316		
6.	Juan Rivera 339	6.	Garret Anderson 404	6. 7.	Reggie Jackson 274		
7.	Leon Wagner 335 Joe Rudi	7.	Albie Pearson 378		Dan Ford 265 Bobby Bonds 238		
8. 9.	Darin Erstad 260	8. 9.	Fred Lynn	8. 9.	Bobby Abreu 238		
	Orlando Palmeiro 219	10.		10.	Dave Winfield 223		
10.	Orianuo ranneno 219	10.	reter bourjos352	10.	Dave Willield223		

HIGHEST FIELDING PCT. BY POSITION



// 00 00 HO								
(100-OR-MOI	RE GAMES)							
POSITION	PLAYER	PCT	YEAR	G	PO	Α	E	TC
Catcher	Bengie Molina	.999	2002	121	707	60	1	768
First Base	Scott Spiezio	.999	2001	105	819	74	1	894
Second Base	Bobby Grich	.997	1985	116	224	380	2	606
Shortstop	David Eckstein	.988	2004	138	198	309	6	513
	Orlando Cabrera	.988	2005	141	229	347	7	583
Third Base	Carney Lansford	.983	1979	157	135	263	7	405
Outfield	Ken Berry	1.000	1972	116	272	13	0	285
	Bobby Clark	1.000	1982	102	88	2	0	90
	Brian Downing	1.000	1984	131	272	5	0	277
		1.000	1982	158	321	9	0	330
	Torii Hunter	1.000	2008	137	350	4	0	354
	Mike Trout	1.000	2018	125	271	7	0	278
		1.000	2015	156	428	7	0	435
	Juan Lagares	1.000	2021	112	167	5	0	172
Pitcher#	Tommy John	1.000	1983	34	16	39	0	55
	Bert Blyleven	1.000	1989	33	14	38	0	52

50-or-more total chances

ANGELS TRIPLE PLAYS

- 1. June 26, 1970 at Kansas City... "around the horn" on a ground ball hit by Amos Otis; Chico Ruiz (3b) to Sandy Alomar (2b) to Billy Cowan (1b).
- 2. June 27, 1972 at Minnesota...fly ball hit by Jim Nettles and ensuing rundown of runners originally at second (Steve Braun) and third (Harmon Killebrew), Jim Spencer (If) to Ken McMullen (3b) to Sandy Alomar (2b) to Leo Cardenas (ss).
- 3. July 14, 1977 vs. Seattle... "around the horn" on a ground ball hit by Lee Stanton; Ron Jackson (3b) to Jerry Remy (2b) to Tony Solaita (1b).
- 4. July 23, 1977 at Minnesota...line drive hit by Lyman Bostock with runners being doubled off second (Jerry Terrell) and first (Mike Cubbage) bases; Rance Mulliniks (ss) to Jerry Remy (2b) to Tony Solaita (1b).
- 5. Sept. 8, 1996 at Minnesota..."around the horn" on a ground ball hit by Ron Coomer; Jack Howell (3b) to Rex Hudler (2b) to J.T. Snow (1b).
- 6. July 5, 1997 vs. Seattle...deep fly hit by Rich Amaral with runners being doubled of second (Russ Davis) and first (Dan Wilson) bases; Garret Anderson (cf) to Gary DiSarcina (ss) to Darin Erstad (1b).

OPPONENTS TRIPLE PLAYS

- 1. Sept. 28, 1963 at Boston...Felix Torres hit comebacker to Bob Heffner who started unique triple play; Heffner (p) to Frank Malzone (3b) to Ed Bressoud (ss) to Felix Mantilla (2b), who was covering first base.
- 2. Aug. 18, 1966 at Minnesota... "around the horn" on ground ball hit by Frank Malzone; Rich Rollins (3b) to Cesar Tovar (2b) to Harmon Killebrew (1b).
- 3. May 10, 1979 at Boston...line drive hit by Joe Rudi with runners being doubled off second (Rod Carew) and first (Don Baylor) bases; Jerry Remy (2b) to Rick Burleson (ss) to George Scott (1b).
- 4. May 16, 1979 vs. Milwaukee... "around the horn" on a ground ball hit by Bobby Grich; Sal Bando (3b) to Paul Molitor (2b) to Cecil Cooper (1b).
- 5. July 23, 1979 at Boston...line drive hit by Willie Aikens with runners being doubled off second (Dan Ford) and first (Don Baylor) bases; Rick Burleson (ss) to Carl Yastrzemski (1b).
- 6. Apr. 27, 1981 at Oakland...line drive hit by Don Baylor with runners being doubled off second (John Harris) and first (Ed Ott) bases; Rob Picciolo (ss) to Dave Revering (1b).
- 7. Aug. 8, 1983 vs. Minnesota...line drive hit by Ron Jackson with runners doubled off second (Bobby Grich) and first (Reggie Jackson) bases; Gary Gaetti (3b) to John Castino (2b) to Kent Hrbek (1b).
- 8. Aug. 25, 1992 at Baltimore...line drive hit by Gary Gaetti with runners being doubled off third (Tim Salmon) and first (Chad Curtis) bases; Leo Gomez (3b) to Randy Milligan (1b).
- 9. July 7, 2004 at Chicago (A.L.)... "around the horn" on ground ball hit by Bengie Molina; Joe Crede (3b) to Juan Uribe (2b) to Paul Konerko (1b).
- 10. June 1, 2017 vs. Minnesota..."around the horn" on ground ball hit by Jefry Marte; Miguel Sano (3b) to Brian Dozier (2B) to Joe Mauer (1b).
- 11. Aug. 16, 2018 at Texas...ground ball hit to third by David Fletcher; Jurickson Profar (3b) tagged runner (Taylor Ward) at third base, stepped on third base for force out of runner from second (Eric Young Jr.) and throws to Rougned Odor (2b) for force out of runner from first (Kole Calhoun).









CLUB HISTORY DAY BY DAY BEST/WORST RECORDS

	GAME NO.	BEST RECORD	(H. Lank Times)	WORST RECORD	(# - Last Time)	GAME NO.	BEST RECORD	/# Look Times \ \	WORST RECORD	(# look Time)
2. 2-0 (10-707) 0-2 (8-16) 83. 51-32 (06, 707) 31-52 (96, 98) 3. 3-0 (4-707) 0-3 (776, 92, 14) 84. 52-32 (05) 31-53 (10-70) 4. 4-0 (70) 0-4 (776, 92, 14) 85. 52-33 (4-707) 31.5-5 (10-70) 7. 5-2 (9-21) 1-6 (10-19) 85. 52-33 (9-70) 31.5-5 (10-70) 7. 5-2 (9-21) 1-6 (10-19) 88. 55-33 (95) 33.5-5 (10-70) 8. 6-2 (4-72) 1-14 (10-19) 88. 55-33 (95) 33.5-5 (10-70) 9. 6-2-1 (770) 1-14 (10-19) 88. 55-33 (95) 33.5-5 (10-70) 9. 6-2-1 (770) 1-14 (10-19) 9. 85. 55-33 (95) 33.5-5 (10-70) 9. 6-2-1 (770) 1-14 (10-19) 9. 90. 56-38 (10-70) 33.5-5 (10-70) 9. 6-2-1 (770) 1-14 (10-19) 9. 90. 56-38 (10-70) 33.5-5 (10-70) 11. 8-3 (4-718) 3-8 (10-10) 9. 90. 56-38 (10-70) 33.5-5 (10-70) 11. 8-3 (77-92, 14) 4-8 (10-10) 9. 90. 56-38 (10-70) 33.5-5 (10-70) 11. 8-3 (77-92, 14) 4-8 (10-10) 9. 90. 57-36 (10-10) 33.5-5 (10-10) 11. 11. 13. 175, 18) 4-10 (10-11) 11. 13. 175, 18) 4-10 (10-11) 11. 13. 175, 18) 4-10 (10-11) 11. 13. 175, 18) 4-10 (10-11) 11. 13. 175, 18) 4-10 (10-11) 11. 13. 175, 18) 4-10 (10-11) 11. 13. 175, 18) 4-10 (10-11) 11. 13. 175, 18) 4-10 (10-11) 11. 13. 15. 11. 13. 15. 11. 13. 15. 11. 13. 15. 11. 13. 15. 11. 13. 15. 11. 13. 15. 11. 13. 15. 11. 13. 15. 11. 13. 15. 11. 13. 15. 11. 13. 15. 11. 13. 15. 11. 13. 15. 11. 13. 15. 11. 13. 15. 11. 13. 15. 11. 13. 15. 15. 15. 15. 15. 15. 15. 15. 15. 15			(# - Last Time) (31-'21)							(# - Last Time) ('69)
4. 4-0 (70) 0-4 (76,92) 85. 52-33 (4-07) 31-54 (76) 5. 5-0 (70) 1-4 (8-19) 88. 53-33 (98,93) 32-55 (76) 6. 5-5 (4-22) 1-5 (76) 1-16 (76,19) 88. 53-33 (98,93) 33-55 (76) 8. 6-2 (4-22) 1-7 (74) 1-8 (76) 1-9 (81) 89. 56-33 (99) 33-55 (76) 89. 9. 6-2-1 (74) 1-8 (76) 1-9 (76) 1	2.		(10-'07)		(8-'16)			('05, '07)		('69,'80)
5. 5-0 (70) 1-4 (8-16) 86. 53-33 (98) 92 32-54 (99) 17. 5-1 (70) 1-5 (61, 129) 87. 54-33 (93) 32-55 (99) 17. 5-2 (971) 1-6 (61, 129) 88. 53-33 (93) 33-57 (90, 78) 19. 5-2 (971) 1-6 (70, 70) 1-8 (61) 90. 55-3 (99) 33-57 (90, 78) 19. 5-2 (971) 19. 5-2 (971) 19. 5-2 (971) 19. 5-2 (971) 19. 5-2 (971) 19. 5-2 (971) 19. 5-3 (971) 19. 5-4 (971					('76, '92, '14)					
6. 5-1 (70, 07) 1-5 (61, 19) 87. 54-33 (95) 32-55 (69) 88. 6-23 (4721) 1-6 (61, 19) 88. 55-33 (95) 33-55 (69) 89. 88. 6-23 (4721) 1-7 (61) 88. 55-33 (95) 33-55 (78) 89. 89. 89. 89. 89. 89. 89. 89. 89. 89.										
8. 6-2 (4-21) 1-7 (61) 89, 56-33 (95) 33-56 (20) 10. 7-2-1 (74) 1-8 (61) 90, 56-34 (95) 33-57 (20) 10. 7-2-1 (74) 1-8 (61) 39, 56-35 (95) 34-57 (20) 11. 7-2-1 (74) 1-8 (61) 39, 56-35 (95) 34-57 (20) 11. 1-3 (79, 18) 4-8 (71, 13) 91, 56-35 (95) 34-57 (20) 11. 1-3 (79, 18) 4-9 (61, 12, 13) 94, 58-36 (95) 34-59 (78) 11. 1-3 (79, 18) 4-10 (61, 13) 95, 59-36 (95) 34-60 (78) 11. 1-3 (79, 18) 4-10 (61, 13) 95, 59-36 (95) 34-61 (78) 11. 1-3 (79, 18) 5-10 (51, 13) 96, 60-36 (95) 35-61 (20) 11. 1-3 (79, 18) 5-11 (61, 76) 97, 60-37 (95) 35-61 (20) 11. 1-3 (79, 18) 5-12 (61, 12) 96, 60-36 (95) 35-61 (20) 11. 1-3 (79, 18) 5-12 (61, 12) 99, 60-36 (95) 35-61 (20) 11. 1-3 (79, 18) 5-12 (61, 12) 99, 60-36 (95) 35-61 (20) 11. 1-3 (79, 18) 5-12 (61, 12) 99, 60-38 (95) 35-61 (20) 11. 1-3 (79, 18) 5-12 (61, 12) 99, 60-38 (95) 35-61 (20) 11. 1-3 (79, 18) 5-12 (61, 12) 99, 60-38 (95) 35-61 (20) 11. 1-3 (79, 18) 5-12 (61, 12) 99, 60-38 (95) 35-61 (20) 11. 1-3 (79, 18) 5-12 (14, 12) 99, 60-38 (95) 35-61 (20) 11. 1-3 (79, 18) 5-12 (14, 12) 99, 60-38 (95) 35-61 (20) 11. 1-3 (79, 18) 5-12 (14, 12) 99, 60-38 (95) 35-61 (20) 11. 1-3 (79, 18) 5-12 (14, 12) 99, 60-38 (95) 35-61 (20) 11. 1-3 (79, 18) 5-12 (14, 12) 99, 60-38 (95) 35-61 (20) 11. 1-3 (14, 12) 10, 10, 10, 10, 10, 10, 10, 10, 10, 10,					(61, 19)					('69)
9. 6-2-1 (**74)			(9-'21)				55-33	('95)		('69, '80)
10.										
11.1. 8-3 (**18) 3-8 (**51,00**13) 92. 57.35 (**95) 34.58 (**90) 13. 10.3 (**79,12*) 4-8 (**713) 93. 57.36 (**95) 34.59 (**90) 13. 10.3 (**79,12*) 4-8 (**61,12*) 94. 58.36 (**95) 34.60 (**90) 13. 11. 11. 13. 3 (**71,18) 4.10 (**61,13) 94. 58.36 (**95) 34.60 (**90) 13. 11. 11. 13. 3 (**18) 5-12 (**61,13) 94. 58.36 (**95) 34.61 (**80) 13. 11. 13. 3 (**18) 5-12 (**61,76) 97. 60.37 (**95) 35.61 (**80) 13. 13. 13. 13. 13. 13. 13. 13. 13. 13.										
12. 9-3 (79, 92, 18) 4-8 (7-13) 93. 57-36 (95) 34-50 (80) 14. 11.3 (79, 18) 4-10 (61, 12, 13) 94. 8-36.6 (95) 34-61 (80) 14. 11.3 (79, 18) 4-10 (61, 13) 95. 59-36 (95) 34-61 (80) 14. 11.3 (79, 18) 5-10 (61, 12, 13) 95. 59-36 (95) 34-61 (80) 15. 12. 13. (79, 18) 5-10 (61, 12) 95. 10. 10. 10. 10. 10. 10. 10. 10. 10. 10					('61, '13)					
14. 11-3		9-3	('79, '82, '18)	4-8	(7-'13)		57-36	('95)	34-59	('80)
15. 12.3 (*18) 5-10 (5-13) '9 6. 60-36 (*95) 3-561 (*80) 17. 13.4 (*18) 5-12 (*61, 76) 97. 60-37 (*95) 3-661 (*80) 17. 13.4 (*18) 5-12 (*61, 76) 98. 61-37 (*95) 3-61 (*80) 17. 13.4 (*18) 5-12 (*61, 76) 98. 61-37 (*95) 3-61 (*80) 17. 13.1 (*80) 17										
16. 13-3 (18) 5-11 (61,76) 97, 60-37 (99) 36-61 (80) 17. 13-4 (18) 5-12 (61,76) 98, 61-37 (99) 37-62 (80) 18. 13-5 (82) 91,18) 6-12 (4-12) 99, 61-38 (99) 37-62 (80) 19. 14-5 (82) 6-13 (75,02,12) 100, 62-38 (99) 37-62 (80) 20. 14-6 (78,82) 6-14 (70,72,12) 101, 63-38 (99) 37-62 (80) 21. 14-6 (78,82) 6-14 (70,72,12) 101, 63-38 (99) 37-62 (80) 22. 15-7 (82) 7-15 (76,12,20) 113, 63-38 (99) 38-63 (80) 22. 15-7 (82) 7-15 (76,12,20) 113, 64-39 (99,83) 40-64 (80) 22. 16-8 (82) 18 8-16 (76,20) 105, 65-40 (80) 40-64 (80) 23. 16-8 (82) 18 8-17 (20) 106, 66-40 (80) 40-64 (80) 25. 17-8 (82) 8-17 (20) 106, 66-40 (80) 41-65 (69) 26. 17-9 (4-95) 8-18 (20) 107, 67-40 (80) 41-65 (69) 27. 18-9 (70,78,95) 8-19 (20) 108, 68-40 (80) 42-66 (69) 28. 18-10 (4-04) 9-12 (20) 111, 60-42 (80) 43-66 (69) 29. 20. 10 (70,04) 9-22 (20) 111, 60-42 (80) 43-67 (74) 20. 20. 10 (70,04) 9-22 (20) 112, 60-42 (80) 43-67 (74) 21. 21. 10 (70,04) 9-22 (20) 112, 60-42 (80) 43-69 (74) 23. 22-10 (70,04) 11-22 (20) 113, 70-43 (80) 43-69 (74) 24. 23-11 (70,04) 11-23 (69) 115, 72-43 (80) 45-69 (74) 25. 21-12 (70,04) 11-23 (69) 115, 72-43 (80) 45-69 (74) 26. 12-12 (70,04) 11-25 (69) 115, 72-43 (80) 45-69 (74) 27. 13-12 (70,04) 11-25 (69) 115, 72-43 (80) 45-69 (74) 28. 22-10 (70,04) 11-25 (69) 115, 72-43 (80) 45-69 (74) 29. 22-11 (70,04) 11-25 (69) 116, 73-43 (80) 45-69 (74) 20. 22-12 (70,04) 11-25 (69) 116, 73-43 (80) 45-69 (74) 21. 22-14 (70,04) 11-25 (69) 116, 73-43 (80) 45-69 (74) 22-14 (70,04) 11-25 (69) 116, 73-43 (80) 45-70 (74) 23. 22-12 (70,04) 11-25 (69) 116, 73-43 (80) 45-70 (80) 47-72 (74) 24. 28-14 (70,04) 11-25 (69) 116, 73-74 (80) 49, 75-74 (74) 25. 24-12 (70,04) 11-25 (69) 116, 73-74 (80) 45-77 (80) 45-77 (74) 24. 28-14 (70,04) 11-25 (69) 117, 74-74 (80) 44-72 (74) 25. 34-13 (60) 33-38 (60) 33-38 (60) 33-38 (60) 33-38 (75) 26. 33-38 (80) 34-59 (80) 34-59 (80) 34-59 (80) 34-59 (80) 34-59 (80) 34-59 (80) 34-59 (80) 34-59 (80) 34-59 (80) 34-59 (80) 34-59 (80) 34-59 (80) 34-59 (80) 34-59 (80) 34-59 (80) 34-59 (80) 34-59 (80) 34-59 (80) 34-59 (80) 34-5										
17. 13-4 (18) 5-12 (61,76) 98. 61-37 (95) 37-61 (80) 18. 13-5 (82,93,18) 6-12 (64,72) 99. 61-38 (95) 37-63 (80) 19. 14-5 (82) 6-13 (76,702,12) 101. 62-38 (95) 37-63 (80) 19. 14-6 (78,82) 6-14 (72,12) 101. 62-38 (95) 37-63 (80) 11. 13-5 (82) 7-14 (76,72) 102. 61-38 (95) 38-64 (80) 11. 13-5 (82) 7-14 (76,72) 102. 61-38 (95) 38-64 (80) 11. 13-5 (82) 7-14 (76,72) 103. 64-38 (95) 38-64 (80) 11. 13-5 (82) 7-14 (76,72) 103. 64-38 (95) 38-64 (80) 12. 14 (16,72) 103. 64-38 (95) 38-64 (80) 12. 15 (16,72) 103. 64-38 (95) 38-64 (80) 12. 16 (16,72) 103. 64-38 (95) 38-64 (80) 12. 16 (16,72) 103. 64-39 (95) 38-64 (80) 12. 17-9 (80) 103. 64-30 (95) 38-64 (80) 12. 18-9 (70,78,95) 8-19 (20) 105. 65-40 (80) 41-65-1 (74) 12. 18-9 (70,78,95) 8-19 (20) 108. 68-40 (80) 42-66 (69) 12. 18-9 (70,78,95) 8-19 (20) 108. 68-40 (80) 42-66 (69) 12. 18-9 (70,78,95) 8-19 (20) 108. 68-40 (80) 42-66 (69) 12. 18-9 (70,78,95) 8-19 (20) 111. 69-42 (80) 43-66 (69) 12. 19-10 (70,94) 9-12 (20) 111. 69-42 (80) 43-66 (79) 12. 19-10 (70,94) 10-22 (20) 113. 70-33 (80) 44-69-1 (74) 13. 20-10 (70,94) 11-22 (4-20) 114. 72-43 (80) 43-67 (74) 13. 22-11 (70,94) 11-22 (67) 113. 70-43 (80) 45-70-1 (74) 13. 23-12 (70,94) 11-24 (69) 116. 73-43 (80) 45-70-1 (74) 13. 23-13 (70,94) 11-24 (69) 116. 73-43 (80) 45-70-1 (74) 13. 23-13 (70,94) 11-24 (69) 116. 73-43 (80) 45-70-1 (74) 13. 23-14 (70,94) 11-25 (69) 118. 73-43 (80) 45-70-1 (74) 13. 23-12 (70,94) 11-26 (69) 118. 73-43 (80) 45-70-1 (74) 13. 23-13 (47,94) 11-25 (69) 118. 73-43 (80) 45-70-1 (74) 13. 23-14 (70,94) 11-26 (69) 116. 73-43 (80) 45-70-1 (74) 14. 23-15 (80) 14-80 (80) 14-80 (80) 14-70-1 (74) 14. 23-15 (80) 14-80 (80) 14-70 (80) 14-80 (80) 14-70-1 (74) 14. 23-15 (80) 14-80 (80) 14-80 (80) 14-70-1 (74) 14. 23-15 (80) 14-80 (80) 14-80 (80) 14-70-1 (74) 14. 23-15 (80) 14-80 (80) 14-80 (80) 14-70-1 (74) 14. 23-16 (80) 14-80 (80) 14-80 (80) 14-80 (80) 14-70-1 (74) 14. 23-16 (80) 14-80 (80) 14-80 (80) 14-80 (80) 14-80 (80) 14-80 (80) 14-80 (80) 14-80 (80) 14-80 (80) 14-80 (80) 14-80 (80) 14-80 (80) 14-80 (80) 14-								('95)		
19.			('18)		('61, '76)			('95)	37-61	(′80)
20. 14-6 (78, 82) 6-14 (02, 12) 101. 63-38 (95) 38-64 (80) 21. 15-6 (82) 7-14 (4-20) 102. 64-38 (95) 38-64 (80) 22. 15-7 (82) 7-15 (76, 12, 20) 103. 64-39 (95, 08) 39-64 (80) 23. 16-7 (82) 7-16 (76) 104. 64-40 (95, 08) 39-64 (80) 24. 16-8 (82) 88 16 (76, 20) 105. 66-40 (98) 40-64 (70) (70, 20) 20. 2					(4-'12)					
121. 15-6 (82) 7-14 (4-20) 102. 64-38 (95) 38-64 (80) 221. 15-7 (82) 7-15 (76, 12, 20) 103. 64-39 (95, 08) 36-64 (80) 231. 16-8 (82) 81-16 (76, 20) 104. 64-40 (95, 08) 40-64 (80) 42-65					('76, '02, '12)					
22. 15-7 (82) 7-15 (76, 12, 20) 103. 64-39 (95, 08) 39-64 (80) 23. 16-7 (82) 7-16 (76) 104. 64-40 (95, 08) 40-64 (80) 24. 16-8 (82'18) 8-16 (76, 20) 105. 65-40 (08) 41-65 (69) 25. 17-8 (82) 8-17 (20) 106. 66-40 (08) 41-65 (69) 26. 17-9 (4'95) 8-18 (20) 107. 67-40 (08) 41-65 (69) 27. 18-9 (70, 78, '95) 8-19 (20) 108. 68-40 (08) 42-66 (69) 28. 18-10 (70, 04) 9-19 (20) 110. 109. 68-40 (08) 42-66 (69) 28. 18-10 (70, 04) 9-19 (20) 110. 109. 68-40 (08) 43-66 (69) 29. 11. 11. 100 (70, 04) 9-19 (20) 110. 109. 68-40 (08) 43-66 (79) 31. 11. 101 (70, 04) 9-12 (720) 112. 70-42 (08) 43-66 (79) 32. 22-10 (70, 04) 10-22 (720) 112. 70-42 (08) 43-69 (79) 33. 22-11 (70, 04) 11-23 (69) 115. 70-43 (08) 44-69-1 (74) 34. 23-11 (70, 04) 11-22 (6-20) 114. 71-43 (08) 44-69-1 (74) 35. 23-12 (70, 04) 11-25 (69) 115. 72-43 (08) 44-69-1 (74) 36. 24-12 (70, 04) 11-26 (69) 115. 72-43 (08) 45-69-1 (74) 37. 25-12 (70, 04) 11-26 (69) 116. 73-43 (08) 45-70-1 (74) 38. 25-13 (4'04) 11-27 (69) 119. 75-44 (08) 45-71-1 (74) 39. 26-13 (4'04) 11-28 (69) 120. 75-45 (08) 45-71-1 (74) 41. 27-14 (70, 82, '89) 13-28 (69) 120. 75-45 (08) 45-72-1 (74) 42. 28-14 (70, 02, '89) 13-28 (69) 121. 76-45 (08) 45-72-1 (74) 43. 23-15 (4'04) 11-28 (69) 120. 75-45 (08) 45-72-1 (74) 44. 23-14 (70, 82, '89) 13-28 (69) 121. 76-45 (08) 45-72-1 (74) 44. 28-14 (70) 13-29 (69) 123. 76-47 (08) 45-72-1 (74) 44. 28-14 (70, 82, '89) 13-28 (69) 122. 76-46 (08) 45-72-1 (74) 43. 28-15 (88, '89) 13-38 (69) 123. 76-47 (08) 45-72-1 (74) 44. 28-14 (70) 13-29 (69) 123. 76-46 (08) 45-72-1 (74) 45. 28-15 (88, '89) 13-36 (69) 122. 76-46 (08) 45-72-1 (74) 46. 29-15 (88, '89) 13-38 (69) 122. 76-46 (08) 45-72-1 (74) 47. 31-16 (88, '80) 13-38 (69) 122. 76-46 (08) 45-72-1 (74) 48. 28-15 (88, '89) 13-36 (69) 122. 76-46 (08) 45-72-1 (74) 49. 33-16 (89) 13-36 (69) 122. 76-46 (08) 45-72-1 (74) 49. 33-16 (89) 13-36 (69) 122. 76-46 (08) 45-72-1 (74) 49. 33-16 (89) 13-36 (69) 122. 76-46 (08) 45-72-1 (74) 49. 33-16 (89) 13-38 (69) 13-38 (69) 122. 76-46 (08) 45-72-1 (74) 49. 33-16 (89) 13-38 (69) 13-38 (69			('82)					('95)		
23. 16-7 (82) 7-16 (76) 104. 64-40 (95,08) 40-64 (80) 24. 16-8 (82'18) 8-16 (76,20) 105. 65-40 (08) 40-641 (74) 25. 17-8 (82) 8-17 (72) 105. 65-40 (08) 41-65 (69) 42. 17-9 (4'95) 8-18 (72) 107. 108. 68-40 (08) 41-65 (79) 41-65 (69) 42. 17-9 (4'95) 8-19 (70,78,95) 8-19 (70,78,95) 108. 68-40 (08) 41-65 (79) 42-66 (69) 42. 18-19 (10,10) 42-66 (69) 42. 18-19 (10,10) 42-66 (69) 42. 18-19 (10,10) 42-66 (69) 42. 18-19 (10,10) 42-66 (69) 43. 18-19 (10,10) 42-66 (69) 43. 18-19 (10,10) 42-66 (69) 43. 18-19 (10,10) 43-19 (10,10) 42-19 (10,10) 43-19 (10,10) 43-19 (10,10) 43-19 (10,10) 43-19 (10,10) 43-19 (10,10) 43-19 (10,10) 43-19 (10,10) 43-69 (10,										
25. 17-8 (82) 8-17 (20) 106. 66-40 (08) 41-65 (69) 26. 17-9 (4-95) 8-18 (20) 107. 67-40 (08) 41-65 (74) 27. 18-9 (70,78,95) 8-19 (20) 108. 68-40 (08) 42-66 (69) 28. 18-10 (4-04) 9-19 (61,20) 109. 69-40 (08) 43-66 (79) 29. 19-10 (70,04) 9-21 (20) 111. 69-42 (08) 43-66 (74) 31. 21-10 (70,04) 9-22 (20) 112. 70-42 (08) 43-65-1 (74) 31. 21-10 (70,04) 10-22 (20) 113. 70-43 (08) 43-66-1 (74) 31. 21-10 (70,04) 10-22 (20) 113. 70-43 (08) 43-66-1 (74) 32. 22-10 (70,04) 11-23 (69) 114. 71-43 (08) 44-69-1 (74) 33. 22-11 (70,04) 11-23 (69) 116. 72-43 (08) 44-69-1 (74) 34. 23-11 (70,04) 11-25 (69) 116. 72-43 (08) 44-69-1 (74) 35. 22-12 (70,04) 11-25 (69) 118. 72-43 (08) 44-69-1 (74) 36. 22-12 (70,04) 11-25 (69) 118. 72-43 (08) 44-71-1 (74) 37. 25-12 (70,04) 11-25 (69) 118. 75-43 (08) 44-71-1 (74) 38. 25-13 (4-04) 11-27 (69) 119. 75-44 (08) 45-71-1 (74) 40. 26-14 (4-04) 11-28 (69) 120. 75-45 (08) 48-71-1 (74) 41. 27-14 (70,82,89) 13-28 (69) 121. 76-45 (08) 48-71-1 (74) 42. 28-14 (70) 13-29 (69) 122. 76-46 (08) 48-71-1 (74) 43. 28-15 (4-04) 14-29 (69) 124. 76-48 (08) 48-71-1 (74) 44. 29-15 (82,89,04) 15-30 (69) 125. 77-48 (08) 49-75 (80) 44. 29-15 (82,89,04) 15-30 (69) 126. 77-49 (08) 49-75 (80) 45. 29-16 (82,89) 16-31 (69) 123. 75-47 (08) 49-75 (80) 46. 30-16 (82,89) 16-31 (69) 123. 75-47 (08) 50-76 (80) 46. 30-16 (82,89) 16-31 (69) 123. 75-40 (08) 50-76 (80) 47. 31-16 (82,89) 16-31 (69) 123. 75-40 (08) 50-76 (80) 48. 32-16 (89) 16-32 (69) 123. 75-50 (08) 50-76 (80) 49. 33-16 (89) 16-33 (69) 130. 79-51 (08) 50-76 (74) 49. 33-16 (89) 16-34 (69) 126. 77-49 (08) 50-76 (80) 50. 33-17 (89) 16-33 (69) 130. 79-51 (08) 50-76 (80) 50. 33-17 (89) 16-34 (69) 132. 80-52 (18) 51-81 (99) 51. 33-18 (89) 17-34 (69) 132. 80-52 (18) 51-81 (99) 52. 34-18 (89) 17-34 (69) 132. 80-52 (18) 51-81 (99) 53. 34-18 (89) 17-34 (69) 132. 80-52 (18) 50-74 (19) 50-74 (19) 50-74 (19) 50-74 (19) 50-74 (19) 50-74 (19) 50-74 (19) 50-74 (19) 50-74 (19) 50-74 (19) 50-74 (19) 50-74 (19) 50-74 (19) 50-74 (19) 50-74 (19) 50-74 (19) 50-74 (19) 50-74 (19) 50-74 (19) 5					('76)			('95, '08)		
25. 17-9 (4-95) 8-18 (*20) 107. 67-40 (*08) 41-65-1 (*74)					('76, '20)					
27. 18-9 (70, 78, 95) 8-19 (20) 108. 68-40 (08) 42-66 (69) 28. 18-10 (4'04) 9-19 (61, 20) 109. 69-40 (08) 43-66 (69) 29. 19-10 (70, 04) 9-21 (20) 111. 69-42 (08) 43-66-1 (74) 31. 21-10 (70, 04) 9-22 (20) 111. 69-42 (08) 43-66-1 (74) 31. 21-10 (70, 04) 10-22 (20) 113. 70-42 (08) 43-66-1 (74) 31. 21-10 (70, 04) 10-22 (20) 113. 70-42 (08) 43-66-1 (74) 32. 22-10 (70, 04) 11-23 (69) 115. 70-42 (08) 44-69-1 (74) 33. 22-11 (70, 04) 11-23 (69) 115. 72-43 (08) 44-69-1 (74) 34. 23-11 (70, 04) 11-25 (69) 115. 72-43 (08) 44-69-1 (74) 35. 23-12 (70, 04) 11-25 (69) 117. 74-34 (08) 44-69-1 (74) 36. 24-12 (70, 04) 11-25 (69) 117. 74-34 (08) 45-70-1 (74) 37. 25-12 (70, 04) 11-25 (69) 117. 74-34 (08) 45-70-1 (74) 38. 25-13 (40-04) 11-26 (69) 117. 74-34 (08) 45-70-1 (74) 40. 25-14 (4-04) 11-28 (69) 110. 75-44 (08) 48-77-1 (74) 40. 25-14 (70, 32, 28) 13-28 (69) 122. 75-46 (08) 48-71-1 (74) 41. 27-14 (70, 32, 28) 13-28 (69) 122. 75-46 (08) 48-71-1 (74) 42. 28-14 (70) 13-29 (69) 124. 76-48 (08) 48-71-1 (74) 43. 28-15 (40-04) 14-29 (69) 124. 76-48 (08) 48-71-1 (74) 44. 29-15 (52, 28) (04) 15-30 (69) 126. 77-49 (08) 49-75 (80) 44. 29-15 (52, 28) (04) 15-30 (69) 126. 77-49 (08) 49-75 (80) 45. 29-16 (52, 28) (04) 15-30 (69) 126. 77-49 (08) 50-76-1 (74) 48. 32-16 (88) 16-33 (69) 130. 79-51 (08) 50-76-1 (74) 49. 33-16 (88) 16-33 (69) 130. 79-51 (08) 50-76-1 (74) 49. 33-16 (88) 16-33 (69) 130. 79-51 (08) 50-76-1 (74) 49. 33-16 (88) 16-33 (69) 130. 79-51 (08) 50-76-1 (74) 49. 33-16 (88) 16-33 (69) 130. 79-51 (08) 50-76-1 (74) 49. 33-16 (89) 16-34 (69) 132. 80-52 (08) 51-80 (09) 51. 33-18 (88) 17-34 (69) 132. 80-52 (08) 51-80 (09) 52. 34-18 (88) 17-34 (69) 132. 80-52 (08) 51-80 (09) 52. 34-18 (88) 17-34 (69) 132. 80-52 (08) 51-80 (09) 53. 35-18 (88) 18-35 (69) 130. 89-55 (02) (14) 58-87 (02) 58-88 (02) 64. 40-24 (07) 23-44 (60, 69) 131. 80-51 (08) 50-78 (17) 64. 40-24 (07) 23-44 (60, 69) 132. 80-52 (08) 50-78 (17) 65. 40-25 (07) 23-44 (60, 69) 131. 80-51 (08) 50-78 (17) 66. 41-25 (07) 23-44 (60, 69) 131. 80-51 (02) 58-88 (17) 66. 41-25 (07)			(82) (4-'95)		(20)					
28. 18-10 (4-O4) 9-19 (51, 20) 109, 69-40 (08) 43-66 (69) 29. 19-10 (70, O4) 9-20 (20) 110. 69-41 (08) 43-661 (74) 30. 20-10 (70, O4) 9-21 (20) 111. 69-41 (08) 43-661 (74) 31. 21-10 (70, O4) 9-22 (20) 112. 70-42 (08) 43-671 (74) 32. 22-10 (70, O4) 10-22 (4-720) 113. 70-43 (08) 43-69-1 (74) 33. 22-11 (70, O4) 11-23 (69) 115. 72-43 (08) 43-69-1 (74) 34. 23-11 (70, O4) 11-23 (69) 116. 73-43 (08) 45-69-1 (74) 35. 23-12 (70, O4) 11-24 (69) 116. 73-43 (08) 45-69-1 (74) 36. 24-12 (70, O4) 11-25 (69) 118. 75-43 (08) 45-70-1 (74) 37. 25-12 (70, O4) 11-25 (69) 118. 75-43 (08) 45-70-1 (74) 38. 23-11 (70, O4) 11-25 (69) 118. 75-43 (08) 45-71-1 (74) 39. 26-13 (4-O4) 11-25 (69) 118. 75-44 (08) 45-71-1 (74) 39. 26-13 (4-O4) 11-27 (69) 120. 75-45 (08) 46-72-1 (74) 40. 26-14 (4-O4) 11-28 (69) 120. 75-45 (08) 46-72-1 (74) 41. 27-14 (70, S2, S9) 13-28 (69) 120. 75-45 (08) 48-72-1 (74) 42. 28-14 (70) 13-29 (69) 122. 76-46 (08) 48-72-1 (74) 43. 23-15 (44) (13-23 (69) 122. 76-46 (08) 48-72-1 (74) 44. 27-15 (44) (70) 13-29 (69) 120. 75-45 (08) 48-72-1 (74) 44. 29-15 (42) (28) (13-23 (69) 122. 76-46 (18) 48-72-1 (74) 44. 29-16 (52, S9, O4) 14-39 (69) 120. 75-47 (08) 48-72-1 (74) 45. 29-16 (52, S9, O4) 15-30 (69) 122. 76-46 (18) 48-72-1 (74) 46. 30-16 (52, S9) 15-31 (69) 123. 76-47 (18) 48-72-1 (74) 47. 31-16 (52, S9) 15-31 (69) 123. 76-49 (18) 55-76 (18) 48. 32-16 (89) 15-32 (69) 13-3. 85-50 (08) 55-76 (80) 48. 33-16 (89) 15-34 (69) 13-3. 85-50 (08) 55-76 (74) 49. 33-16 (89) 15-34 (69) 13-38 (69					('20)					(/
30. 20-10 (70,04) 9-21 (20) 111. 69-42 (08) 43-67-1 (74) 31. 21-10 (70,04) 9-22 (20) 112. 70-42 (08) 43-69-1 (74) 32. 22-10 (70,04) 10-22 (20) 113. 70-43 (08) 43-69-1 (74) 33. 22-11 (70,04) 11-22 (4-720) 114. 71-43 (08) 43-69-1 (74) 34. 23-11 (70,04) 11-23 (69) 115. 72-43 (08) 45-69-1 (74) 35. 23-12 (70,04) 11-26 (69) 115. 72-43 (08) 45-69-1 (74) 36. 24-12 (70,04) 11-26 (69) 118. 75-43 (08) 45-70-1 (74) 37. 25-12 (70,04) 11-26 (69) 117. 74-43 (08) 45-70-1 (74) 38. 25-13 (4-70) 11-26 (69) 119. 75-44 (08) 46-71-1 (74) 38. 25-13 (4-70) 11-28 (69) 120. 75-45 (08) 46-71-1 (74) 40. 26-14 (4-70) 11-28 (69) 121. 76-45 (08) 48-72-1 (74) 41. 27-14 (70,52,78) 13-28 (69) 121. 76-45 (08) 48-72-1 (74) 42. 28-14 (70) 13-29 (69) 122. 76-46 (08) 48-72-1 (74) 43. 28-15 (4-70) 13-29 (69) 123. 76-47 (08) 48-74-1 (74) 44. 29-15 (52,78) 04) 14-30 (69) 125. 77-48 (08) 49-75 (80) 44. 29-16 (52,78) 04) 14-30 (69) 125. 77-49 (08) 49-75 (80) 45. 29-16 (52,78) 04) 16-30 (69) 125. 77-49 (08) 50-76 (80) 46. 30-16 (52,78) 04) 16-30 (69) 125. 77-49 (08) 50-76 (80) 47. 31-16 (52,78) 04) 16-30 (69) 125. 77-49 (08) 50-76 (80) 48. 32-16 (89) 16-32 (69) 129. 79-50 (08) 50-761 (74) 49. 33-16 (89) 16-32 (69) 129. 79-50 (08) 50-761 (74) 49. 33-16 (89) 16-32 (69) 131. 80-51 (08) 50-761 (74) 49. 33-16 (89) 16-34 (69) 131. 80-51 (08) 50-781 (74) 50. 33-17 (89) 16-33 (69) 130. 79-51 (08) 50-781 (74) 51. 33-18 (89) 17-35 (69) 131. 80-51 (08) 51-80 (79) 51. 33-18 (89) 17-35 (69) 133. 81-52 (08) 51-80 (79) 52. 34-18 (89) 17-35 (69) 133. 81-52 (08) 52-84 (09) 55. 36-19 (89) 19-37 (69) 134. 82-52 (08) 52-84 (09) 55. 36-19 (89) 19-37 (69) 137. 88-53 (08) 52-84 (07) 60. 38-22 (07) 21-44 (61,69,80) 14. 88-55 (02,14) 58-851 (74) 61. 38-22 (07) 24-44 (61,69,80) 14. 88-55 (02,14) 58-851 (74) 62. 39-23 (07) 22-44 (61,69,80) 14. 88-55 (02,14) 58-851 (74) 63. 42-25 (07) 24-44 (61,69,80) 14. 89-55 (02,14) 58-851 (74) 64. 40-24 (07) 24-46 (69,80) 151. 95-56 (02) 68-94 (17) 65. 40-27 (07) 26-48 (69) 155. 95-59 (08) 63-94 (17) 66. 40-26 (07) 24-46 (69,80) 151. 95-56 (02)	20.		(4-'04)		('61, '20)			('08)	43-66	('69)
31. 21-10 (70,04) 9-22 (20) 112. 70-42 (08) 43-68-1 (74) 32. 22-10 (70,04) 10-22 (20) 113. 70-43 (08) 43-69-1 (74) 33. 22-11 (70,04) 11-22 (4-20) 114. 71-43 (08) 44-69-1 (74) 34. 23-11 (70,04) 11-23 (69) 115. 72-43 (08) 44-69-1 (74) 35. 23-12 (70,04) 11-25 (69) 116. 73-43 (08) 45-70-1 (74) 36. 24-12 (70,04) 11-25 (69) 116. 73-43 (08) 45-70-1 (74) 37. 25-12 (70,04) 11-26 (69) 118. 75-43 (08) 45-71-1 (74) 38. 25-13 (4-04) 11-27 (69) 119. 75-44 (08) 46-71-1 (74) 39. 26-13 (4-04) 11-28 (69) 120. 75-45 (08) 47-72-1 (74) 40. 26-14 (4-04) 11-28 (69) 120. 75-45 (08) 47-72-1 (74) 41. 27-14 (70,62,78) 13-28 (69) 121. 76-45 (08) 48-73-1 (74) 42. 28-14 (70) 13-29 (69) 122. 76-46 (08) 48-73-1 (74) 43. 28-15 (4-04) 14-29 (69) 124. 76-48 (08) 49-75 (80) 44. 29-16 (82,78),04) 14-30 (69) 124. 76-48 (08) 49-75 (80) 45. 29-16 (82,78),04) 15-30 (69) 126. 77-49 (08) 50-76 (80) 46. 30-16 (82,78) 16-31 (69) 128. 77-49 (08) 50-76 (80) 47. 31-16 (82,78) 16-31 (69) 128. 77-50 (08) 50-76 (80) 48. 33-16 (83) 16-33 (69) 132. 78-50 (08) 50-77 (74) 49. 33-16 (83) 16-34 (69) 131. 80-51 (08) 50-77 (74) 49. 33-16 (83) 16-34 (69) 131. 80-51 (08) 50-79 (74) 49. 33-16 (83) 16-34 (69) 131. 80-51 (08) 50-79 (74) 49. 33-16 (89) 16-34 (69) 131. 80-51 (08) 50-79 (74) 49. 33-16 (89) 16-34 (69) 131. 80-51 (08) 50-79 (74) 49. 33-16 (89) 16-34 (69) 131. 80-51 (08) 50-79 (74) 49. 33-16 (89) 16-34 (69) 131. 80-51 (08) 50-79 (74) 49. 33-16 (89) 16-34 (69) 131. 80-51 (08) 50-79 (74) 49. 33-16 (89) 16-34 (69) 131. 80-51 (08) 50-79 (74) 49. 33-16 (89) 16-34 (69) 131. 80-51 (08) 50-79 (74) 49. 33-16 (89) 16-34 (69) 131. 80-51 (08) 50-79 (74) 49. 33-16 (89) 16-34 (69) 131. 80-51 (08) 50-79 (74) 49. 33-16 (89) 16-34 (69) 131. 80-51 (08) 50-79 (74) 49. 33-16 (89) 16-34 (69) 131. 80-51 (08) 50-79 (74) 49. 33-16 (89) 16-34 (69) 131. 80-51 (08) 50-79 (17) 49. 33-16 (80) 16-32 (69) 130. 79-51 (08) 50-79 (17) 49. 33-18 (89) 16-34 (69) 131. 80-51 (08) 50-79 (17) 49. 33-18 (89) 16-34 (69) 131. 80-51 (08) 50-79 (17) 49. 33-18 (89) 16-34 (69) 131. 80-51 (89) 50-79 (17) 40. 4			('70, '04)							
32. 22-10 (70,04) 10-22 (20) 113. 70-43 (08) 43-69-1 (74) 34. 23-11 (70,04) 11-22 (4-720) 114. 71-43 (08) 45-69-1 (74) 35. 23-12 (70,04) 11-24 (69) 115. 72-43 (08) 45-69-1 (74) 36. 24-12 (70,04) 11-26 (69) 115. 72-43 (08) 45-69-1 (74) 37. 25-12 (70,04) 11-26 (69) 117. 74-43 (08) 45-70-1 (74) 38. 25-13 (4'04) 11-27 (69) 119. 75-44 (08) 46-71-1 (74) 38. 25-13 (4'04) 11-28 (69) 120. 75-45 (08) 46-72-1 (74) 49. 26-14 (4'04) 11-28 (69) 121. 76-45 (08) 48-72-1 (74) 40. 26-14 (4'04) 11-28 (69) 121. 76-45 (08) 48-72-1 (74) 41. 27-14 (70, '82,'89) 13-28 (69) 121. 76-45 (08) 48-72-1 (74) 42. 28-14 (70) 13-29 (69) 123. 76-47 (08) 48-74-1 (74) 43. 28-15 (4'04) 14-29 (69) 123. 76-47 (08) 48-74-1 (74) 44. 29-15 (82,'89) (4) 15-30 (69) 125. 77-48 (08) 49-75 (80) 44. 29-16 (82,'89) 16-30 (69) 125. 77-49 (08) 49-76 (80) 45. 29-16 (82,'89) 16-30 (69) 125. 77-49 (08) 50-76 (80) 46. 30-16 (82,'89) 16-30 (61,'64,'69) 127. 77-50 (08) 50-76 (80) 48. 32-16 (89) 16-32 (69) 129. 79-50 (08) 50-761 (74) 49. 33-16 (89) 16-33 (69) 130. 79-51 (08) 50-771 (74) 49. 33-16 (89) 16-34 (69) 131. 80-51 (08) 50-781 (74) 50. 33-17 (89) 16-34 (69) 131. 80-51 (08) 50-781 (74) 51. 33-18 (89) 17-35 (69) 133. 81-52 (08) 51-80 (79) 51. 33-18 (89) 17-35 (69) 133. 81-52 (08) 51-80 (79) 52. 34-18 (89) 18-36 (69) 135. 83-52 (08) 52-84 (09) 55. 36-19 (89) 19-37 (69) 138. 88-54 (02,'08) 53-84-1 (74) 60. 38-22 (707) 20-39 (69) 139. 88-54 (02,'08) 53-84-1 (74) 61. 38-22 (707) 21-39 (69) 139. 88-54 (02,'08) 53-84-1 (74) 62. 39-23 (707) 21-41 (61,'69,'80) 14. 88-55 (02,'14) 58-87-1 (74) 63. 40-24 (707) 24-44 (61,'69,'80) 147. 92-55 (02,'14) 58-88-1 (74) 64. 40-24 (707) 24-44 (61,'69,'80) 147. 92-55 (02,'14) 58-88-1 (74) 64. 40-24 (707) 24-44 (61,'69,'80) 147. 92-55 (02,'14) 58-88-1 (74) 65. 40-25 (707) 24-44 (61,'69,'80) 147. 92-55 (02,'14) 58-88-1 (74) 66. 41-25 (707) 24-44 (61,'69,'80) 147. 92-55 (02,'14) 58-88-1 (74) 67. 42-26 (707) 24-44 (61,'69,'80) 147. 92-55 (02,'14) 58-88-1 (74) 68. 42-26 (707) 24-44 (61,'69,'80) 151. 95-56 (02,'14) 58-88-1 (74) 68. 42-26 (7			(70, 04) ('70 '04)							
33. 22-11 (70, '04) 11-23 (6-9) 115. 72-43 (08) 44-69-1 (74) 34. 23-11 (70, '04) 11-23 (69) 115. 72-43 (08) 45-69-1 (74) 35. 23-12 (70, '04) 11-25 (69) 116. 73-43 (08) 45-70-1 (74) 36. 24-12 (70, '04) 11-25 (69) 116. 73-43 (08) 45-70-1 (74) 37. 25-12 (70, '04) 11-26 (69) 118. 75-43 (08) 45-70-1 (74) 38. 25-13 (4'-04) 11-27 (69) 119. 75-44 (08) 46-72-1 (74) 39. 26-13 (4'-04) 11-28 (69) 120. 75-54 (08) 46-72-1 (74) 40. 26-14 (4'-04) 12-28 (69) 120. 75-45 (08) 47-72-1 (74) 41. 27-14 (70, '82, '89) 13-28 (69) 122. 76-45 (08) 48-73-1 (74) 42. 28-14 (70) 13-29 (69) 122. 76-46 (08) 48-73-1 (74) 43. 28-15 (4'-04) 14-29 (69) 122. 76-46 (08) 48-73-1 (74) 44. 29-15 (82, '89, '04) 14-30 (69) 122. 76-47 (08) 49-75 (80) 45. 29-16 (82, '89, '04) 15-30 (69) 126. 77-49 (08) 49-76 (80) 45. 29-16 (82, '89, '04) 15-30 (69) 126. 77-49 (08) 50-76 (80) 46. 30-16 (82, '89) 16-31 (69) 126. 77-49 (08) 50-76 (80) 47. 31-16 (82, '89) 16-32 (69) 127. 77-50 (08) 50-77-1 (74) 48. 32-16 (89) 16-32 (69) 129. 79-90 (08) 50-77-1 (74) 49. 33-16 (89) 16-33 (69) 129. 79-90 (08) 50-77-1 (74) 49. 33-16 (89) 16-33 (69) 130. 79-51 (08) 50-79-1 (74) 49. 33-18 (89) 16-34 (69) 132. 80-52 (08) 51-81 (79) 50. 33-17 (89) 16-34 (69) 132. 80-52 (08) 51-81 (79) 51. 33-18 (89) 17-35 (69) 132. 80-52 (08) 51-82 (79) 51. 33-18 (89) 17-35 (69) 133. 81-52 (08) 51-82 (79) 52. 34-18 (89) 13-36 (69) 133. 81-52 (08) 51-82 (79) 53. 35-18 (89) 13-36 (69) 133. 83-52 (08) 51-82 (79) 54. 35-19 (89) 13-37 (69) 138. 88-54 (02, '08) 53-81 (74) 55. 36-21 (89) 20-37 (69) 138. 88-54 (02, '08) 53-81 (74) 60. 38-22 (07) 21-39 (69) 130. 141. 87-54 (02) 58-81 (74) 61. 38-23 (07) 21-41 (61) (69, '80) 141. 87-54 (02) 58-81 (74) 62. 39-23 (07) 21-41 (61) (69, '80) 141. 88-55 (02, '14) 58-81 (74) 63. 40-24 (07) 23-41 (61, '69, '80) 141. 89-55 (02, '14) 58-81 (74) 64. 40-24 (07) 23-41 (61, '69, '80) 141. 89-55 (02, '14) 58-81 (74) 65. 40-25 (07) 24-46 (69, '80) 151. 99-60 (08) 63-941 (74) 66. 41-25 (07) 24-46 (69, '80) 151. 99-60 (08) 63-941 (74) 77. 42-28 (07) 25-47 (61, '69, '80) 151. 99-		22-10	('70, '04)							
35. 23-12 (770, '04) 11-24 (69) 116. 73-43 ('08) 45-70-1 (74) 36. 24-12 (770, '04) 11-25 (69) 117. 74-43 ('08) 45-71-1 (74) 37. 25-12 (770, '04) 11-26 (69) 118. 75-43 ('08) 45-71-1 (74) 38. 25-13 (4'04) 11-27 (69) 119. 75-44 ('08) 46-72-1 (74) 39. 26-13 (4'04) 11-28 (69) 120. 75-45 ('08) 47-72-1 (74) 40. 26-14 (4'04) 12-28 (69) 121. 76-45 ('08) 47-72-1 (74) 41. 27-14 ('70, '82, '89) 13-28 (69) 121. 76-45 ('08) 48-72-1 ('74) 42. 28-14 ('70) 13-29 (69) 123. 76-47 ('08) 48-73-1 ('74) 43. 28-15 (4'04) 14-29 (69) 123. 76-47 ('08) 48-73-1 ('74) 44. 29-15 ('82, '89, '04) 14-30 ('69) 124. 76-48 ('08) 49-76 ('80) 45. 29-16 ('82, '89, '04) 15-30 ('69) 125. 77-49 ('08) 50-76 ('80) 46. 30-16 ('82, '89) 16-30 ('61, '64, '69) 127. 77-50 ('08) 50-76-1 ('74) 48. 32-16 ('89) 16-32 ('69) 129. 79-50 ('08) 50-76-1 ('74) 49. 33-16 ('89) 16-33 ('69) 129. 79-50 ('08) 50-78-1 ('74) 49. 33-16 ('89) 16-33 ('69) 130. 79-51 ('08) 50-78-1 ('74) 50. 33-17 ('89) 16-34 ('69) 131. 80-51 ('08) 51-80 ('99) 51. 33-18 ('89) 17-35 ('69) 132. 80-52 ('08) 51-81 ('99) 52. 33-18 ('89) 17-34 ('69) 131. 80-51 ('08) 51-81 ('99) 52. 33-18 ('89) 13-36 ('69) 132. 80-52 ('08) 51-81 ('99) 53. 35-19 ('89) 18-36 ('69) 132. 80-52 ('08) 51-81 ('99) 54. 33-19 ('89) 13-36 ('69) 134. 82-52 ('08) 51-81 ('99) 55. 36-19 ('89) 13-36 ('69) 136. 83-53 ('08) 51-81 ('99) 56. 36-20 ('89) 13-36 ('69) 136. 83-53 ('08) 51-81 ('74) 57. 36-21 ('89) 13-36 ('69) 136. 83-53 ('08) 51-81 ('74) 58. 36-22 ('89, '07) 20-38 ('69) 138. 84-54 ('02, '08) 53-84-1 ('74) 59. 37-22 ('07) 21-39 ('61, '69, '80) 144. 89-55 ('02, '14) 55-86-1 ('74) 66. 41-25 ('07) 22-41 ('61) ('61, '69, '80) 144. 89-55 ('02, '14) 55-86-1 ('74) 67. 42-25 ('07) 23-44 ('61, '69, '80) 144. 89-55 ('02, '14) 55-86-1 ('74) 68. 42-26 ('07) 24-46 ('69, '80) 148. 99-55 ('02, '14) 55-86-1 ('74) 69. 43-26 ('07) 24-46 ('69, '80) 149. 94-55 ('02, '14) 55-86-1 ('74) 69. 43-26 ('07) 24-46 ('69, '80) 149. 94-55 ('02, '14) 56-81 ('74) 77. 49-28 ('07) 25-46 ('61, '69, '80) 150. 94-56 ('02, '14) 61-91 ('74) 78. 49-29 ('07) 25-46 ('61, '			('70, '04)							
36. 24-12 (70, '04) 11-25 (69) 117, 74-43 (08) 45-71-1 (74) 37. 25-12 (70, '04) 11-26 (69) 118, 75-43 (08) 45-71-1 (74) 38. 25-13 (4'04) 11-27 (69) 119, 75-44 (08) 46-72-1 (74) 39. 26-13 (4'04) 11-28 (69) 120, 75-45 (08) 47-72-1 (74) 40. 26-14 (4'04) 12-28 (69) 122, 76-45 (08) 48-72-1 (74) 41. 27-14 (70, 82, '89) 13-28 (69) 122, 76-46 (08) 48-73-1 (74) 42. 28-14 (70) 13-29 (69) 124, 76-47 (08) 48-74-1 (74) 43. 28-15 (4'04) 14-29 (69) 124, 76-48 (08) 48-74-1 (77) 44. 29-15 (82, '89, '04) 14-30 (69) 124, 76-48 (08) 49-75 (80) 45. 29-16 (82, '89, '04) 15-30 (69) 126, 77-49 (08) 50-76 (80) 45. 29-16 (82, '89) 16-31 (69) 128, 77-49 (08) 50-76 (74) 47. 31-16 (82, '89) 16-31 (69) 128, 77-50 (08) 50-76-1 (74) 48. 32-16 (89) 16-33 (69) 129, 79-50 (08) 50-77-1 (74) 49. 33-16 (89) 16-33 (69) 130, 79-51 (08) 50-76-1 (74) 49. 33-17 (89) 16-34 (69) 131, 80-51 (08) 50-79-1 (74) 49. 33-18 (89) 17-34 (69) 132, 80-52 (08) 51-81 (99) 51. 33-18 (89) 17-34 (69) 132, 80-52 (08) 51-81 (99) 52. 34-18 (89) 17-35 (69) 134, 82-52 (08) 51-81 (99) 53. 35-19 (89) 18-35 (69) 134, 82-52 (08) 51-81 (99) 55. 36-19 (89) 18-36 (69) 136, 83-53 (08, '14) 52-84 (99) 55. 36-19 (89) 19-36 (69) 136, 83-53 (08, '14) 52-84 (99) 55. 36-20 (89) 19-36 (69) 136, 83-53 (08, '14) 52-84 (99) 55. 36-20 (89) 19-36 (69) 138, 84-54 (02, '08) 53-84-1 (74) 59. 37-22 (07) 20-39 (69) 140, 86-54 (02, '08) 53-84-1 (74) 60. 38-22 (07) 21-40 (61, '69, '80) 144, 89-55 (02, '14) 58-81 (74) 61. 38-23 (07) 21-40 (61, '69, '80) 144, 89-55 (02, '14) 58-81 (74) 62. 39-33 (07) 21-44 (61, '69, '80) 148, 89-55 (02, '14) 58-81 (74) 63. 40-24 (07) 22-41 (61, '69, '80) 146, 91-55 (02, '14) 58-81 (74) 64. 40-24 (07) 22-44 (61, '69, '80) 146, 91-55 (02, '14) 58-81 (74) 65. 40-25 (07) 22-41 (61, '69, '80) 148, 89-55 (02, '14) 58-81 (74) 66. 41-25 (07) 22-44 (66, '80) 151, 93-55 (02, '14) 58-81 (74) 77. 49-28 (07) 22-44 (66, '80) 151, 99-60 (08) 63-94 (74) 77. 49-28 (07) 22-49 (69, '80) 151, 99-60 (08) 63-94 (74) 77. 49-28 (07) 28-48 (69) 155, 99-60 (08) 6										
37. 25-12 (70, '04) 11-26 (69) 118. 75-43 (08) 46-71-1 (74) 38. 25-13 (4'04) 11-28 (69) 120. 75-45 (08) 46-72-1 (74) 39. 26-14 (4'04) 11-28 (69) 120. 75-45 (08) 47-72-1 (74) 40. 26-14 (4'04) 12-28 (69) 121. 76-45 (08) 48-72-1 (74) 41. 27-14 (70, '82, '89) 13-28 (69) 122. 76-46 (08) 48-73-1 (74) 42. 28-14 (70, '82, '89) 13-29 (69) 122. 76-46 (08) 48-73-1 (74) 43. 28-15 (4'04) 14-29 (69) 123. 76-47 (08) 48-74-1 (74) 44. 29-15 (82, '89, '04) 14-30 (69) 125. 77-48 (08) 49-76 (80) 44. 29-15 (82, '89, '04) 14-30 (69) 125. 77-48 (08) 49-76 (80) 45. 29-16 (82, '89) 16-30 (61, '64, '69) 127. 77-50 (08) 50-76 (80) 46. 30-16 (82, '89) 16-30 (61, '64, '69) 127. 77-50 (08) 50-76 (74) 48. 32-16 (89) 16-32 (69) 129. 79-50 (08) 50-77-1 (74) 48. 32-16 (89) 16-33 (69) 133. 89-10 (10) 128. 78-50 (88) 50-77-1 (74) 49. 33-16 (89) 16-33 (69) 131. 80-51 (08) 50-79-1 (74) 50. 33-17 (89) 16-34 (69) 131. 80-51 (08) 51-80 (99) 51. 33-18 (89) 17-35 (69) 131. 80-52 (08) 51-81 (99) 52. 34-18 (89) 17-35 (69) 133. 81-52 (08) 51-81 (99) 54. 35-19 (89) 18-36 (69) 133. 81-52 (08) 51-82 (99) 55. 36-19 (89) 19-37 (69) 134. 82-52 (08) 52-82 (99) 56. 36-20 (89) 19-37 (69) 135. 83-52 (08) 52-84 (99) 56. 36-20 (89) 19-37 (69) 137. 84-53 (08) 52-84 (99) 57. 36-21 (89) 20-37 (69) 138. 84-54 (02) 08 53-851 (74) 58. 36-22 (707) 21-39 (69) 138. 84-54 (02) 08 53-851 (74) 59. 37-22 (707) 20-39 (69) 140. 86-54 (02) 08 53-851 (74) 66. 40-24 (07) 22-41 (61, '69, '80) 142. 88-54 (02) (14) 58-87-1 (74) 67. 42-25 (07) 22-44 (61, '69, '80) 144. 89-55 (02, '14) 58-87-1 (74) 68. 42-26 (07) 24-44 (69, '80) 144. 89-55 (02, '14) 58-87-1 (74) 69. 42-27 (07) 22-48 (69) 155. 96-59 (02, '14) 58-81 (74) 77. 49-28 (07) 22-48 (69, '80) 155. 96-59 (02, '14) 58-81 (74) 77. 49-28 (07) 22-48 (69, '80) 154. 96-58 (02) (14) 58-81 (74) 77. 49-28 (07) 22-48 (69) 155. 96-59 (02, '14) 58-81 (74) 78. 49-29 (07) 28-48 (69) 155. 96-59 (02, '14) 58-81 (74) 79. 49-30 (07) 29-50 (69) 159. 99-60 (08) 64-94 (74) 79. 49-30 (07) 29-50 (69) 159. 150. 99-60 (08) 64-94 (74) 79. 49-30 (07) 29-50 (69)			('70, '04)							
39. 26-13 (4-'04) 11-28 (69) 120. 75-45 (08) 47-72-1 ('74) 40. 26-14 (4-'04) 12-28 ('69) 121. 76-45 ('08) 48-72-1 ('74) 41. 27-14 ('70, '82, '89) 13-28 ('69) 122. 76-46 ('08) 48-72-1 ('74) 42. 28-14 ('70) 13-29 ('69) 122. 76-46 ('08) 48-73-1 ('74) 43. 28-15 ('4-'04) 14-29 ('69) 123. 76-47 ('08) 48-73-1 ('74) 43. 28-15 ('82, '89, '04) 14-30 ('69) 125. 77-48 ('08) 49-75 ('80) 44. 29-15 ('82, '89, '04) 15-30 ('69) 126. 77-49 ('08) 49-76 ('80) 45. 29-16 ('82, '89, '04) 15-30 ('69) 126. 77-49 ('08) 50-76 ('80) 47. 31-16 ('82, '89) 16-31 ('69) 127. 77-50 ('08) 50-76-1 ('74) 48. 32-16 ('89) 16-32 ('69) 129. 79-50 ('08) 50-76-1 ('74) 48. 32-16 ('89) 16-33 ('69) 130. 79-51 ('08) 50-78-1 ('74) 50. 33-17 ('89) 16-34 ('69) 131. 80-51 ('08) 51-80 ('99) 52. 34-18 ('89) 17-35 ('69) 133. 81-52 ('08) 51-81 ('99) 52. 34-18 ('89) 17-35 ('69) 133. 81-52 ('08) 51-82 ('08) 51-81 ('99) 55. 35-18 ('89) 18-35 ('69) 133. 81-52 ('08) 51-82 ('08) 55-35 ('89) 15. 35-18 ('69) 135. 83-51 ('08) 52-82 ('80, '99) 55. 36-19 ('89) 19-36 ('69) 136. 83-53 ('08) 15-22 ('08) 59-85 ('08) 55-86 ('174) 59. 37-22 ('08) 19-37 ('69) 137. 84-53 ('08) 52-83 ('08) 99 55. 36-19 ('89) 19-36 ('69) 137. 84-53 ('08) 52-84 ('02) 58-85-1 ('74) 59. 37-22 ('07) 20-38 ('69) 138. 85-54 ('02) ('08) 53-85-1 ('74) 59. 37-22 ('07) 21-39 ('69) 138. 85-54 ('02) ('02) 55-85-1 ('74) 66. 40-24 ('07) 23-44 ('69) 80) 144. 89-55 ('02, '14) 56-87-1 ('74) 66. 40-24 ('07) 23-44 ('69) 80) 144. 89-55 ('02, '14) 58-87-1 ('74) 66. 40-24 ('07) 23-44 ('69, '80) 148. 93-55 ('02, '14) 58-88-1 ('74) 66. 41-25 ('07) 24-44 ('61, '69, '80) 148. 93-55 ('02, '14) 58-87-1 ('74) 66. 41-25 ('07) 23-44 ('69, '80) 148. 93-55 ('02, '14) 58-87-1 ('74) 66. 41-25 ('07) 23-44 ('69, '80) 148. 93-55 ('02, '14) 58-87-1 ('74) 66. 41-25 ('07) 23-44 ('69, '80) 148. 93-55 ('02, '14) 58-87-1 ('74) 66. 41-25 ('07) 23-44 ('69, '80) 148. 93-55 ('02, '14) 58-87-1 ('74) 66. 41-25 ('07) 23-44 ('69, '80) 148. 93-55 ('02, '14) 58-87-1 ('74) 77. 49-28 ('07) 23-44 ('69, '80) 148. 93-55 ('02, '14) 58-87-1 ('74) 77. 49-28 ('07)			('70, '04)							
40. 26-14 (4-04) 12-28 (69) 121. 76-45 (08) 48-72-1 (74) 41. 27-14 (70) 13-29 (69) 122. 76-46 (08) 48-73-1 (74) 42. 28-14 (70) 13-29 (69) 123. 76-47 (08) 48-74-1 (74) 43. 28-15 (4-04) 14-29 (69) 124. 76-48 (08) 49-75 (80) 44. 29-15 (82, 89, 04) 14-30 (69) 125. 77-48 (08) 49-76 (80) 45. 29-16 (82, 89, 04) 15-30 (69) 125. 77-49 (08) 50-76 (80) 46. 30-16 (82, 89) 16-31 (69) 125. 77-49 (08) 50-76 (80) 47-47. 31-16 (82, 89) 16-31 (69) 128. 78-50 (08) 50-76-1 (74) 47. 31-16 (82, 89) 16-31 (69) 129. 79-50 (08) 50-77-1 (74) 48. 32-16 (89) 16-32 (69) 129. 79-50 (08) 50-78-1 (74) 49. 33-16 (89) 16-33 (69) 130. 79-51 (08) 50-79-1 (74) 49. 33-17 (89) 16-34 (69) 131. 80-51 (08) 51-80 (99) 51. 33-18 (89) 17-34 (69) 132. 80-52 (08) 51-81 (99) 52. 34-18 (89) 17-34 (69) 132. 80-52 (08) 51-81 (99) 53. 35-18 (39) 18-35 (69) 133. 81-52 (08) 51-81 (99) 53. 35-18 (39) 18-35 (69) 134. 82-52 (08) 52-82 (80) 99) 55. 36-19 (89) 18-36 (69) 137. 84-53 (08) 52-84 (74) 55. 36-19 (89) 19-37 (69) 137. 84-53 (08) 52-84 (74) 55. 36-19 (89) 19-37 (69) 137. 84-53 (08) 52-84 (74) 55. 36-20 (89) 19-37 (69) 137. 84-53 (08) 52-84 (74) 55. 36-20 (89) 19-37 (69) 137. 84-53 (08) 52-84 (74) 55. 36-22 (89, 07) 20-38 (69) 139. 85-54 (02) 68-58-1 (74) 60. 38-22 (07) 21-39 (61, 69, 80) 141. 87-55 (02) 44-56 (02) 58-85-1 (74) 66. 41-25 (07) 23-42 (61, 69, 80) 141. 87-54 (02) 58-85-1 (74) 66. 41-25 (07) 23-42 (61, 69, 80) 141. 87-54 (02) 58-85-1 (74) 66. 41-25 (07) 23-44 (69, 80) 144. 89-55 (02, 14) 58-88-1 (74) 66. 41-25 (07) 23-44 (69, 80) 147. 92-55 (02, 14) 58-88-1 (74) 66. 41-25 (07) 23-44 (69, 80) 145. 95-55 (02, 14) 58-88-1 (74) 79. 49-28 (07) 23-44 (69, 80) 147. 92-55 (02, 14) 58-88-1 (74) 79. 49-28 (07) 23-44 (69, 80) 147. 92-55 (02, 14) 58-88-1 (74) 79. 49-28 (07) 23-44 (69, 80) 147. 92-55 (02, 14) 58-88-1 (74) 79. 49-28 (07) 23-44 (69, 80) 147. 92-55 (02, 14) 58-88-1 (74) 79. 49-28 (07) 23-44 (69, 80) 151. 99-60 (08) 63-94-1 (74) 79. 49-28 (07) 23-44 (69, 80) 151. 99-60 (08) 63-94-1 (74) 79. 49-28 (07) 23-44 (69, 80) 151. 99-60 (08) 63-94-1 (74) 79.			(4-'04)							
41. 27-14 (70, '82, '89) 13-28 (69) 122. 76-46 (08) 48-73-1 (74) 42. 28-14 (70) 13-29 (69) 123. 76-47 (08) 48-73-1 (74) 43. 28-15 (82, '89, '04) 14-29 (69) 124. 76-48 (08) 49-75 (80) 48. 44. 29-15 (82, '89, '04) 14-30 (69) 125. 77-48 (08) 49-76 (80) 45. 29-16 (82, '89, '04) 14-30 (69) 125. 77-48 (08) 49-76 (80) 46. 30-16 (82, '89) 16-30 (61, '64, '69) 127. 77-50 (08) 50-76 (74) 48. 32-16 (82, '89) 16-31 (69) 128. 78-50 (08) 50-76-1 (74) 48. 32-16 (89) 16-32 (69) 129. 79-50 (08) 50-77-1 (74) 48. 32-16 (89) 16-32 (69) 129. 79-50 (08) 50-78-1 (74) 50. 33-17 (89) 16-33 (69) 130. 79-51 (08) 50-79-1 (74) 50. 33-18 (89) 17-34 (69) 131. 80-51 (08) 51-80 (99) 51. 33-18 (89) 17-35 (69) 133. 80-52 (08) 51-81 (99) 52. 34-18 (89) 17-35 (69) 133. 80-52 (08) 51-81 (99) 55. 36-19 (89) 18-35 (69) 134. 82-52 (08) 52-82 (80) 99) 55. 36-19 (89) 19-36 (69) 136. 83-53 (08, '14) 52-84 (99) 55. 36-19 (89) 19-36 (69) 136. 83-53 (08, '14) 52-84 (99) 55. 36-19 (89) 19-36 (69) 136. 83-53 (08, '14) 52-84 (99) 55. 36-21 (89) 19-37 (69) 138. 84-53 (08) 52-82 (78) 599) 55. 36-21 (89) 20-37 (69) 138. 84-54 (02, '08) 53-84-1 (74) 59. 37-22 (07) 20-39 (69) 138. 84-53 (08) 52-84 (02) 55-84-1 (74) 59. 37-22 (07) 20-39 (69) 139. 85-54 (02, '08) 53-84-1 (74) 59. 37-22 (07) 20-39 (69) 139. 85-54 (02, '08) 53-84-1 (74) 56. 40-23 (07) 21-39 (61, '69, '80) 141. 87-54 (02) 55-85-1 (74) 56. 40-23 (07) 21-41 (61) 143. 88-55 (02, '14) 56-86-1 (74) 56. 40-25 (07) 23-41 (61, '69, '80) 142. 88-54 (02, '02, '03, '03, '03, '03, '03, '03, '03, '03										
42. 28-14 (770) 13-29 (69) 123. 76-47 (08) 48-74-1 (774) 43. 28-15 (4-04) 14-29 (69) 124. 76-48 (08) 49-75 (80) 44. 29-15 (82, '89, '04) 14-30 (69) 125. 77-48 ('08) 49-75 ('80) 45. 29-16 ('82, '89, '04) 15-30 (69) 125. 77-49 ('08) 50-76 ('80) 46. 30-16 ('82, '89) 16-31 ('69) 127. 77-50 ('08) 50-76 ('80) 47-47 (74) 47. 31-16 ('82, '89) 16-31 ('69) 129. 79-50 ('08) 50-77-1 ('74) 48. 32-16 ('89) 16-32 ('69) 129. 79-50 ('08) 50-77-1 ('74) 49. 33-16 ('89) 16-32 ('69) 129. 79-50 ('08) 50-78-1 ('74) 49. 33-16 ('89) 16-34 ('69) 131. 80-51 ('08) 50-79-1 ('74) 49. 33-18 ('89) 16-34 ('69) 131. 80-51 ('08) 50-79-1 ('74) 50. 33-17 ('89) 16-34 ('69) 131. 80-51 ('08) 51-80 ('99) 51. 33-18 ('89) 17-35 ('69) 132. 80-52 ('08) 51-81 ('99) 52. 34-18 ('89) 17-35 ('69) 134. 82-52 ('08) 51-82 ('99) 54. 35-19 ('89) 18-36 ('69) 134. 82-52 ('08) 52-82 ('08) 52-82 ('80, '99) 55. 36-19 ('89) 19-36 ('69) 136. 83-53 ('08, '14) 52-84 ('99) 55. 36-19 ('89) 19-36 ('69) 136. 83-53 ('08, '14) 52-84 ('99) 55. 36-19 ('89) 19-37 ('69) 138. 84-54 ('02, '08) 52-82 ('08) 53-84-1 ('74) 58. 36-22 ('89, '07) 20-38 ('69) 139. 85-54 ('02, '08) 52-84 ('02, '08) 53-85-1 ('74) 60. 38-22 ('07) 21-39 ('69) 138. 84-54 ('02, '08) 53-85-1 ('74) 60. 38-23 ('07) 21-40 ('61, '69, '80) 141. 85-54 ('02, '08) 53-85-1 ('74) 66. 40-24 ('07) 23-41 ('61, '69, '80) 141. 85-54 ('02, '08) 53-85-1 ('74) 66. 40-24 ('07) 23-41 ('61, '69, '80) 144. 85-55 ('02, '14) 56-86-1 ('74) 66. 40-24 ('07) 23-41 ('61, '69, '80) 144. 85-55 ('02, '14) 56-86-1 ('74) 66. 40-24 ('07) 23-41 ('61, '69, '80) 145. 90-55 ('02, '14) 56-86-1 ('74) 66. 40-25 ('07) 23-42 ('07) 23-43 ('06, '80) 145. 90-55 ('02, '14) 56-86-1 ('74) 66. 40-25 ('07) 23-44 ('61, '69, '80) 145. 90-55 ('02, '14) 56-86-1 ('74) 66. 40-26 ('07) 23-44 ('61, '69, '80) 145. 90-55 ('02, '14) 56-86-1 ('74) 66. 40-26 ('07) 23-44 ('61, '69, '80) 145. 90-55 ('02, '14) 56-86-1 ('74) 66. 40-26 ('07) 23-44 ('61, '69, '80) 145. 90-55 ('02, '14) 58-87-1 ('74) 66. 40-26 ('07) 23-46 ('69, '80) 145. 90-55 ('02, '14) 58-87-1 ('74) 66. 40-26 ('07) 23-										
43. 28-15 (4-04) 14-29 (69) 124, 76-48 (08) 49-75 (80) 44. 29-15 (82, '89, '04) 14-30 (69) 125, 77-48 (08) 50-76 (80) 45. 29-16 ('82, '89, '04) 15-30 ('69) 126, 77-49 (08) 50-76 ('80) 46. 30-16 ('82, '89) 16-30 ('61, '64, '69) 127, 77-50 ('08) 50-76-1 ('74) 47. 31-16 ('82, '89) 16-32 ('69) 128, 78-50 ('08) 50-77-1 ('74) 48. 32-16 ('89) 16-32 ('69) 130, 79-51 ('08) 50-78-1 ('74) 49. 33-16 ('89) 16-34 ('69) 130, 79-51 ('08) 50-78-1 ('74) 50. 33-17 ('89) 16-34 ('69) 131, 80-51 ('08) 51-80 ('99) 51. 33-18 ('89) 17-34 ('69) 132, 80-52 ('08) 51-81 ('99) 52. 34-18 ('89) 17-35 ('69) 134, 82-52 ('08) 51-82 ('99) 53. 35-18 ('89) 18-36 ('69) 135, 83-52 ('08) 52-82 ('08) 59-85 55. 36-19 ('89) 19-36 ('69) 135, 83-52 ('08) 52-83 ('80, '99) 55. 36-20 ('89) 19-37 ('69) 137, 84-53 ('08) 52-84 ('74) 57. 36-21 ('89) 20-37 ('69) 139, 84-54 ('02, '08) 53-84-1 ('74) 58. 36-22 ('89) 70-20-39 ('69) 139, 88-54 ('02, '08) 53-88-1 ('74) 60. 38-22 ('07) 20-39 ('69) 140, 86-54 ('02, '08) 53-88-1 ('74) 61. 38-23 ('07) 21-40 ('61, '69, '80) 141, 88-55 ('02, '14) 55-87-1 ('74) 64. 40-24 ('07) 23-41 ('61) ('69, '80) 145, 90-55 ('02, '14) 58-87-1 ('74) 65. 40-25 ('07) 23-41 ('61) ('69, '80) 145, 90-55 ('02, '14) 58-87-1 ('74) 66. 41-25 ('07) 23-44 ('61, '69, '80) 145, 90-55 ('02, '14) 58-87-1 ('74) 67. 42-25 ('07) 23-44 ('61, '69, '80) 145, 90-55 ('02, '14) 58-87-1 ('74) 68. 42-26 ('07) 24-44 ('61, '69, '80) 145, 90-55 ('02, '14) 58-87-1 ('74) 69. 43-26 ('07) 24-44 ('61, '69, '80) 145, 90-55 ('02, '14) 58-87-1 ('74) 61. 42-25 ('07) 23-44 ('61, '69, '80) 145, 90-55 ('02, '14) 58-87-1 ('74) 61. 42-25 ('07) 22-46 ('61, '69, '80) 145, 90-55 ('02, '14) 58-87-1 ('74) 62. 43-26 ('07) 24-46 ('61, '69, '80) 145, 90-55 ('02, '14) 58-87-1 ('74) 63. 40-27 ('07) 22-48 ('69) 155, 95-57 ('02, '14) 58-87-1 ('74) 64. 40-24 ('07) 23-41 ('61, '69, '80) 145, 90-55 ('02, '14) 58-87-1 ('74) 65. 40-25 ('07) 23-46 ('61, '69, '80) 145, 90-55 ('02, '14) 58-87-1 ('74) 67. 42-25 ('07) 22-46 ('61, '69, '80) 145, 90-55 ('02, '14) 58-87-1 ('74) 77. 49-28 ('07) 22-48 ('69) 15										
45. 29-16 (*82, *89, '04) 15-30 (*69) 126. 77-49 ('08) 50-76 (*80) 46. 30-16 (*82, *89) 16-31 (*69) 127. 77-50 ('08) 50-76-1 (*74) 47. 31-16 (*82, *89) 16-31 (*69) 128. 78-50 ('08) 50-77-1 (*74) 48. 32-16 (*89) 16-32 (*69) 130. 79-51 ('08) 50-77-1 (*74) 48. 32-16 (*89) 16-33 (*69) 130. 79-51 ('08) 50-79-1 ('74) 50. 33-17 (*89) 16-34 (*69) 131. 80-51 ('08) 51-80 ('99) 51. 33-18 (*89) 17-35 (*69) 132. 80-52 ('08) 51-80 ('99) 52. 34-18 (*89) 17-35 (*69) 133. 81-52 ('08) 51-82 ('99) 52. 34-18 (*89) 17-35 (*69) 133. 81-52 ('08) 52-83 (*80, '99) 54. 35-19 (*89) 18-36 (*69) 135. 83-52 ('08) 52-83 (*80, '99) 55. 36-19 (*89) 19-36 (*69) 135. 83-52 ('08) 52-83 (*80, '99) 55. 36-19 (*89) 19-36 (*69) 136. 83-53 ('08) 52-84 (*99) 55. 36-20 (*89) 19-37 (*69) 138. 84-54 ('02, '08) 53-84-1 ('74) 57. 36-21 (*89) 20-37 (*69) 138. 84-54 ('02, '08) 53-83-1 ('74) 59. 37-22 ('07) 20-39 (*69) 140. 86-54 ('02) 53-85-1 ('74) 60. 38-22 ('07) 21-39 (*61, '69, '80) 141. 87-54 ('02) 55-85-1 ('74) 61. 38-23 ('07) 21-40 (*61, '69, '80) 141. 87-54 ('02) 55-85-1 ('74) 64. 40-24 ('07) 22-41 (*61, '69, '80) 144. 89-55 ('02, '14) 56-86-1 ('74) 66. 40-25 ('07) 22-41 (*61, '69, '80) 144. 89-55 ('02, '14) 56-86-1 ('74) 66. 40-25 ('07) 22-41 (*61, '69, '80) 144. 89-55 ('02, '14) 56-86-1 ('74) 66. 40-25 ('07) 22-41 (*61, '69, '80) 145. 90-55 ('02, '14) 58-87-1 ('74) 66. 40-25 ('07) 22-41 (*61, '69, '80) 146. 91-55 ('02, '14) 58-87-1 ('74) 66. 41-25 ('07) 22-44 (*61, '69, '80) 145. 90-55 ('02, '14) 58-87-1 ('74) 66. 41-25 ('07) 22-44 ('61, '69, '80) 146. 91-55 ('02, '14) 58-87-1 ('74) 69. 42-26 ('07) 22-44 ('61, '69, '80) 145. 90-55 ('02, '14) 58-87-1 ('74) 69. 42-26 ('07) 22-44 ('61, '69, '80) 145. 90-55 ('02, '14) 58-87-1 ('74) 69. 42-26 ('07) 22-44 ('61, '69, '80) 145. 90-55 ('02, '14) 58-87-1 ('74) 69. 42-26 ('07) 22-44 ('61, '69, '80) 145. 90-55 ('02, '14) 58-87-1 ('74) 69. 42-26 ('07) 22-48 ('61, '69, '80) 145. 90-55 ('02, '14) 58-88-1 ('74) 74. 42-26 ('07) 22-48 ('61, '69, '80) 145. 90-55 ('02, '14) 58-89-1 ('74) 74. 42-26 ('07) 22-48 ('69, '69)										
46. 30-16 (*82, *89) 16-30 (*61, *64, *69) 127. 77-50 (*08) 50-76-1 (*74) 47. 31-16 (*82, *89) 16-31 (*69) 128. 78-50 (*08) 50-77-1 (*74) 48. 32-16 (*89) 16-33 (*69) 129. 79-50 (*08) 50-78-1 (*74) 49. 33-16 (*89) 16-33 (*69) 130. 79-51 (*08) 50-79-1 (*74) 49. 33-16 (*89) 16-34 (*69) 131. 80-51 (*08) 50-79-1 (*74) 50. 33-17 (*89) 16-34 (*69) 131. 80-51 (*08) 51-80 (*99) 51. 33-18 (*89) 17-34 (*69) 132. 80-52 (*08) 51-81 (*99) 52. 34-18 (*89) 17-35 (*69) 133. 81-52 (*08) 51-81 (*99) 53. 35-18 (*89) 18-36 (*69) 134. 82-52 (*08) 52-82 (*80, *99) 54. 35-19 (*89) 18-36 (*69) 136. 83-53 (*08, *14) 52-84 (*90) 55. 36-19 (*89) 19-36 (*69) 136. 83-53 (*08, *14) 52-84 (*99) 55. 36-19 (*89) 19-37 (*69) 137. 84-53 (*08) 52-84-1 (*74) 58. 36-22 (*89, *07) 20-38 (*69) 138. 84-54 (*02, *08) 53-84-1 (*74) 58. 36-22 (*89, *07) 20-38 (*69) 139. 85-54 (*02, *08) 53-85-1 (*74) 60. 38-22 (*07) 21-39 (*61, *69, *80) 141. 87-54 (*02) 55-85-1 (*74) 61. 38-23 (*07) 21-40 (*61, *69, *80) 142. 88-54 (*02) 55-86-1 (*74) 66. 40-24 (*07) 23-41 (*61) 143. 88-55 (*02, *14) 55-86-1 (*74) 66. 40-24 (*07) 23-41 (*61) 143. 88-55 (*02, *14) 58-87-1 (*74) 66. 40-24 (*07) 23-41 (*61) 143. 88-55 (*02, *14) 58-87-1 (*74) 66. 41-25 (*07) 23-44 (*61, *69, *80) 142. 88-54 (*02, *14) 58-87-1 (*74) 66. 41-25 (*07) 23-44 (*61, *69, *80) 144. 89-55 (*02, *14) 58-87-1 (*74) 66. 41-25 (*07) 23-44 (*61, *69, *80) 144. 89-55 (*02, *14) 58-87-1 (*74) 66. 41-25 (*07) 23-44 (*61, *69, *80) 148. 93-55 (*02, *14) 58-87-1 (*74) 67. 42-25 (*07) 23-44 (*61, *69, *80) 148. 93-55 (*02, *14) 58-88-1 (*74) 67. 42-26 (*07) 24-46 (*69, *80) 149. 94-55 (*02, *14) 58-88-1 (*74) 67. 42-26 (*07) 24-46 (*69, *80) 149. 94-55 (*02, *14) 58-88-1 (*74) 67. 42-26 (*07) 24-46 (*69, *80) 149. 94-55 (*02, *14) 58-88-1 (*74) 67. 42-26 (*07) 24-46 (*69, *80) 149. 94-55 (*02, *14) 58-89-1 (*74) 67. 42-26 (*07) 24-46 (*69, *80) 149. 94-55 (*02, *14) 58-89-1 (*74) 67. 42-26 (*07) 24-46 (*69, *80) 149. 94-55 (*02, *03, *14) 59-89-1 (*74) 67. 42-26 (*07) 24-46 (*69, *80) 149. 94-55 (*02, *03, *14										
48. 32-16 (*82, *89) 16-31 (*69) 128. 78-50 (*08) 50-77-1 (*74) 48. 32-16 (*89) 16-32 (*69) 129. 79-50 (*08) 50-78-1 (*74) 49. 33-16 (*89) 16-34 (*69) 130. 79-51 (*08) 50-79-1 (*74) 50. 33-17 (*89) 16-34 (*69) 131. 80-51 (*08) 51-80 (*99) 51. 33-18 (*89) 17-34 (*69) 132. 80-52 (*08) 51-81 (*99) 52. 34-18 (*89) 17-35 (*69) 132. 80-52 (*08) 51-81 (*99) 53. 35-18 (*89) 18-36 (*69) 133. 81-52 (*08) 51-82 (*99) 53. 35-18 (*89) 18-36 (*69) 135. 83-52 (*08) 52-82 (*80, *99) 54. 35-19 (*89) 19-36 (*69) 135. 83-52 (*08) 52-83 (*80, *99) 55. 36-19 (*89) 19-36 (*69) 136. 83-53 (*08) 52-84 (*89) (*99) 55. 36-19 (*89) 19-36 (*69) 137. 84-53 (*08) 52-84 (*99) 55. 36-20 (*89) 19-37 (*69) 137. 84-53 (*08) 52-84-1 (*74) 57. 36-21 (*89) 20-37 (*69) 138. 84-54 (*02, *08) 53-84-1 (*74) 58. 36-22 (*89, *07) 20-38 (*69) 139. 85-54 (*02, *08) 53-84-1 (*74) 59. 37-22 (*07) 20-39 (*69) 140. 86-54 (*02, *08) 53-85-1 (*74) 60. 38-22 (*07) 21-39 (*61, *69, *80) 141. 87-54 (*02) 55-85-1 (*74) 61. 38-23 (*07) 21-40 (*61, *69, *80) 141. 87-54 (*02) 55-85-1 (*74) 62. 39-23 (*07) 21-40 (*61, *69, *80) 141. 87-54 (*02) 55-85-1 (*74) 63. 40-23 (*07) 22-41 (*61) 143. 88-55 (*02, *14) 56-86-1 (*74) 66. 40-24 (*07) 23-41 (*61, *69, *80) 145. 90-55 (*02, *14) 56-86-1 (*74) 66. 40-25 (*07) 23-42 (*61, *69, *80) 145. 90-55 (*02, *14) 58-87-1 (*74) 66. 41-25 (*07) 23-44 (*61, *69, *80) 146. 91-55 (*02, *14) 58-87-1 (*74) 66. 41-25 (*07) 23-44 (*61, *69, *80) 148. 93-55 (*02, *14) 58-87-1 (*74) 66. 41-25 (*07) 23-44 (*61, *69, *80) 148. 93-55 (*02, *14) 58-87-1 (*74) 67. 42-26 (*07) 24-46 (*61, *69, *80) 149. 94-55 (*02, *14) 58-87-1 (*74) 67. 42-26 (*07) 24-46 (*61, *69, *80) 149. 94-55 (*02, *14) 58-87-1 (*74) 67. 42-26 (*07) 24-46 (*61, *69, *80) 150. 94-56 (*02, *14) 68-91-1 (*74) 77. 44-26 (*07) 25-47 (*61, *69, *80) 150. 94-56 (*02, *14) 61-91-1 (*74) 77. 42-28 (*07) 22-48 (*69) 155. 96-59 (*02, *14) 61-91-1 (*74) 77. 42-28 (*07) 22-48 (*69) 155. 96-59 (*02, *14) 61-91-1 (*74) 77. 42-28 (*07) 22-49 (*69, *80) 150. 94-56 (*02, *14) 61-91-1 (*74) 77										
49. 33-16 (*89) 16-33 (*69) 130. 79-51 (*08) 50-79-1 (*74) 50. 33-17 (*89) 16-34 (*69) 131. 80-51 (*08) 51-80 (*99) 51. 33-18 (*89) 17-34 (*69) 132. 80-52 (*08) 51-81 (*99) 52. 34-18 (*89) 17-35 (*69) 133. 81-52 (*08) 51-82 (*99) 53. 35-18 (*89) 18-35 (*69) 134. 82-52 (*08) 52-82 (*30, *99) 54. 35-19 (*89) 18-36 (*69) 135. 83-52 (*08) 52-83 (*30, *99) 55. 36-19 (*89) 19-36 (*69) 136. 83-53 (*08, *14) 52-84 (*99) 55. 36-19 (*89) 19-36 (*69) 137. 84-53 (*08) 52-84 (*99) 56. 36-20 (*89) 19-36 (*69) 137. 84-53 (*08) 52-84 (*99) 57. 36-21 (*89) 20-37 (*69) 138. 84-54 (*02, *08) 53-84-1 (*74) 57. 36-21 (*89) 20-37 (*69) 138. 84-54 (*02, *08) 53-84-1 (*74) 58. 36-22 (*89, *07) 20-38 (*69) 139. 85-54 (*02, *08) 53-85-1 (*74) 59. 37-22 (*07) 20-39 (*69) 139. 85-54 (*02, *08) 53-85-1 (*74) 60. 38-22 (*07) 21-39 (*61, *69, *80) 141. 87-54 (*02) 55-85-1 (*74) 61. 38-23 (*07) 21-40 (*61, *69, *80) 141. 87-54 (*02) 55-85-1 (*74) 62. 39-23 (*07) 21-41 (*61) 144. 89-55 (*02, *14) 56-86-1 (*74) 63. 40-23 (*07) 22-41 (*61) 144. 89-55 (*02, *14) 56-86-1 (*74) 66. 40-25 (*07) 23-41 (*61, *69, *80) 147. 92-55 (*02, *14) 58-87-1 (*74) 66. 41-25 (*07) 23-44 (*61, *69, *80) 147. 92-55 (*02, *14) 58-87-1 (*74) 68. 42-26 (*07) 23-44 (*61, *69, *80) 147. 92-55 (*02, *14) 58-88-1 (*74) 69. 43-66 (*07) 24-46 (*61, *69, *80) 149. 94-55 (*02, *14) 58-89-1 (*74) 69. 43-66 (*07) 24-46 (*61, *69, *80) 149. 94-55 (*02, *14) 58-89-1 (*74) 79. 44-26 (*07) 24-46 (*61, *69, *80) 150. 94-56 (*02, *14) 60-89-1 (*74) 79. 44-26 (*07) 24-46 (*61, *69, *80) 150. 94-56 (*02, *14) 61-91-1 (*74) 79. 44-26 (*07) 25-47 (*61, *69, *80) 151. 95-56 (*02, *14) 61-91-1 (*74) 79. 44-26 (*07) 24-46 (*61, *69, *80) 151. 95-56 (*02, *14) 61-91-1 (*74) 79. 44-26 (*07) 24-46 (*61, *69, *80) 151. 95-56 (*02, *14) 61-91-1 (*74) 79. 44-26 (*07) 24-46 (*61, *69, *80) 151. 95-56 (*02, *14) 61-93-1 (*74) 79. 44-26 (*07) 24-46 (*61, *69, *80) 151. 95-56 (*02, *14) 61-93-1 (*74) 79. 44-26 (*07) 24-46 (*61, *69, *80) 151. 95-56 (*02, *14) 61-93-1 (*74) 79. 44-26 (*07) 24-46 (*61,										
50. 33-17 (*89) 16-34 (*69) 131. 80-51 (*08) 51-80 (*99) 51. 33-18 (*89) 17-34 (*69) 132. 80-52 (*08) 51-81 (*99) 52. 34-18 (*89) 17-35 (*69) 133. 81-52 (*08) 51-82 (*99) 53. 35-18 (*89) 18-35 (*69) 134. 82-52 (*08) 52-82 (*80, *99) 55. 35-19 (*89) 18-36 (*69) 135. 83-52 (*08) 52-83 (*80, *99) 55. 36-19 (*89) 19-36 (*69) 135. 83-52 (*08) 52-83 (*80, *99) 55. 36-19 (*89) 19-36 (*69) 136. 83-53 (*08, *14) 52-84 (*99) 55. 36-19 (*89) 19-37 (*69) 137. 84-53 (*08) 52-841 (*74) 57. 36-21 (*89) 20-37 (*69) 138. 84-54 (*02, *08) 53-84-1 (*74) 58. 36-22 (*89, *07) 20-38 (*69) 139. 85-54 (*02, *08) 53-84-1 (*74) 58. 36-22 (*89, *07) 20-38 (*69) 139. 85-54 (*02, *08) 53-85-1 (*74) 59. 37-22 (*07) 21-39 (*61, *69, *80) 141. 87-54 (*02) 55-85-1 (*74) 60. 38-22 (*07) 21-39 (*61, *69, *80) 141. 87-54 (*02) 55-85-1 (*74) 61. 38-23 (*07) 21-40 (*61, *69, *80) 141. 88-55 (*02, *14) 56-86-1 (*74) 63. 40-23 (*07) 22-41 (*61) 143. 88-55 (*02, *14) 56-86-1 (*74) 64. 40-24 (*07) 23-41 (*61, *69, *80) 146. 91-55 (*02, *14) 58-87-1 (*74) 66. 40-25 (*07) 23-42 (*61, *69, *80) 146. 91-55 (*02, *14) 58-87-1 (*74) 66. 41-25 (*07) 23-44 (*69, *80) 148. 93-55 (*02, *14) 58-87-1 (*74) 66. 41-25 (*07) 23-44 (*69, *80) 148. 93-55 (*02, *14) 58-87-1 (*74) 68. 42-26 (*07) 24-44 (*61, *69, *80) 148. 93-55 (*02, *14) 58-87-1 (*74) 69. 43-26 (*07) 24-44 (*61, *69, *80) 148. 93-55 (*02, *14) 58-88-1 (*74) 77. 42-26 (*07) 24-44 (*61, *69, *80) 148. 93-55 (*02, *14) 58-88-1 (*74) 77. 42-26 (*07) 24-44 (*61, *69, *80) 148. 93-55 (*02, *14) 58-89-1 (*74) 77. 44-26 (*07) 24-44 (*61, *69, *80) 149. 94-55 (*02, *14) 58-89-1 (*74) 77. 42-26 (*07) 24-44 (*61, *69, *80) 149. 94-55 (*02, *14) 58-89-1 (*74) 77. 42-26 (*07) 24-44 (*61, *69, *80) 150. 94-56 (*02, *14) 69-91 (*74) 77. 42-26 (*07) 24-46 (*69, *80) 150. 94-56 (*02, *14) 69-91 (*74) 77. 42-26 (*07) 24-46 (*69, *80) 150. 94-56 (*02, *14) 61-91-1 (*74) 77. 42-28 (*07) 25-47 (*61, *69, *80) 150. 94-56 (*02, *03, *14) 61-91-1 (*74) 77. 42-28 (*07) 25-47 (*61, *69, *80) 150. 94-56 (*02, *03, *14) 61-91-1 (
51. 33-18 ('89) 17-34 ('69) 132. 80-52 ('08) 51-81 ('99) 52. 34-18 ('89) 17-35 ('69) 134. 82-52 ('08) 51-82 ('99) 53. 35-18 ('89) 18-36 ('69) 134. 82-52 ('08) 52-82 ('80, '99) 54. 35-19 ('89) 18-36 ('69) 135. 83-52 ('08) 52-83 ('80, '99) 56. 36-20 ('89) 19-37 ('69) 137. 84-53 ('08) 52-84-1 ('74) 57. 36-21 ('89) 20-37 ('69) 139. 85-54 ('02, '08) 53-85-1 ('74) 58. 36-22 ('89) 077 20-39 ('69) 139. 85-54 ('02, '08) 53-85-1 ('74) 59. 37-22 ('07) 20-39 ('69) 140. 86-54 ('02) 54-85-1 ('74) 60. <td></td>										
53. 35-18 (*89) 18-35 (*69) 134. 82-52 (*08) 52-82 (*80, *99) 54. 35-19 (*89) 18-36 (*69) 135. 83-52 (*08) 52-83 (*80, *99) 55. 36-19 (*89) 19-36 (*69) 136. 83-53 (*08, *14) 52-84 (*99) 56. 36-20 (*89) 19-37 (*69) 136. 83-53 (*08, *14) 52-84 (*99) 56. 36-20 (*89) 19-37 (*69) 138. 84-54 (*08) 52-841 (*74) 58. 36-21 (*89) 20-37 (*69) 138. 84-54 (*02) (*08) 53-84-1 (*74) 58. 36-22 (*89, *07) 20-38 (*69) 139. 85-54 (*02, *08) 53-85-1 (*74) 58. 36-22 (*07) 20-39 (*69) 140. 86-54 (*02) 53-85-1 (*74) 60. 38-22 (*07) 21-39 (*61, *69, *80) 141. 87-54 (*02) 53-85-1 (*74) 61. 38-23 (*07) 21-40 (*61, *69, *80) 142. 88-54 (*02) 55-86-1 (*74) 62. 39-23 (*07) 22-41 (*61) 143. 88-55 (*02, *14) 55-86-1 (*74) 63. 40-23 (*07) 22-41 (*61) 144. 89-55 (*02, *14) 55-86-1 (*74) 64. 40-24 (*07) 23-41 (*61, *69, *80) 146. 91-55 (*02, *14) 57-87-1 (*74) 65. 40-25 (*07) 23-42 (*61, *69, *80) 146. 91-55 (*02, *14) 58-87-1 (*74) 66. 41-25 (*07) 23-43 (*69, *80) 147. 92-55 (*02, *14) 58-87-1 (*74) 68. 42-26 (*07) 24-44 (*61, *69, *80) 148. 93-55 (*02, *14) 58-87-1 (*74) 68. 42-26 (*07) 24-44 (*61, *69, *80) 148. 93-55 (*02, *14) 58-88-1 (*74) 69. 43-26 (*07) 24-44 (*61, *69, *80) 149. 94-55 (*02) (*14) 58-89-1 (*74) 70. 44-26 (*07) 24-44 (*61, *69, *80) 149. 94-55 (*02) (*14) 58-89-1 (*74) 71. 45-26 (*07) 24-46 (*69, *80) 149. 94-55 (*02) (*14) 58-89-1 (*74) 71. 45-26 (*07) 24-46 (*69, *80) 149. 94-55 (*02) (*14) 58-89-1 (*74) 71. 45-26 (*07) 25-47 (*61, *69, *80) 151. 95-56 (*02) (*14) 61-91-1 (*74) 71. 45-26 (*07) 25-47 (*61, *69, *80) 151. 95-56 (*02) (*02, *61, *92) (*07) 25-47 (*61, *69, *80) 151. 95-56 (*02) (*03, *63-93-1 (*74) 71. 45-26 (*07) 25-47 (*61, *69, *80) 151. 95-56 (*02) (*03, *63-93-1 (*74) 71. 45-26 (*07) 25-47 (*61, *69, *80) 151. 95-56 (*02) (*03, *63-93-1 (*74) 71. 45-26 (*07) 25-47 (*61, *69, *80) 151. 95-56 (*02) (*03, *63-93-1 (*74) 71. 45-26 (*07) 25-47 (*61, *69, *80) 151. 95-56 (*02) (*03, *63-93-1 (*74) 71. 45-26 (*07) 25-47 (*61, *69, *80) 151. 95-56 (*02) (*03, *63-93-1 (*74) 71. 45-26 (*07) 25-47 (*61, *69, *										
54. 35-19 (*89) 18-36 (*69) 135. 83-52 (*08) 52-83 (*80, *99) 55. 36-19 (*89) 19-36 (*69) 136. 83-53 (*08, *14) 52-84 (*99) 56. 36-20 (*89) 19-37 (*69) 137. 84-53 (*08) 52-84-1 (*74) 57. 36-21 (*89) 20-37 (*69) 138. 84-54 (*02, *08) 53-84-1 (*74) 58. 36-22 (*89, *07) 20-38 (*69) 139. 85-54 (*02, *08) 53-85-1 (*74) 59. 37-22 (*07) 20-39 (*69) 139. 85-54 (*02) 53-85-1 (*74) 60. 38-22 (*07) 21-39 (*61, *69, *80) 141. 87-54 (*02) 55-85-1 (*74) 61. 38-23 (*07) 21-40 (*61, *69, *80) 142. 88-54 (*02) 55-86-1 (*74) 62. 39-23 (*07) 21-41 (*61) 143. 88-55 (*02, *14) 56-86-1 (*74) 63. 40-23 (*07) 22-41 (*61) 144. 89-55 (*02, *14) 56-86-1 (*74) 64. 40-24 (*07) 23-41 (*61, *69, *80) 145. 90-55 (*02, *14) 58-87-1 (*74) 66. 41-25 (*07) 23-42 (*61, *69, *80) 147. 92-55 (*02, *14) 58-87-1 (*74) 66. 41-25 (*07) 23-44 (*69, *80) 147. 92-55 (*02, *14) 58-88-1 (*74) 68. 42-26 (*07) 24-46 (*61, *69, *80) 148. 93-55 (*02, *14) 58-89-1 (*74) 69. 43-26 (*07) 24-46 (*61, *69, *80) 149. 94-55 (*02) 59-89-1 (*74) 69. 43-26 (*07) 24-46 (*61, *69, *80) 150. 94-56 (*02, *14) 58-89-1 (*74) 70. 44-26 (*07) 24-46 (*61, *69, *80) 150. 94-56 (*02, *14) 68-91 (*74) 71. 45-26 (*07) 25-47 (*61, *69, *80) 151. 95-56 (*02, *14) 61-91-1 (*74) 71. 45-26 (*07) 25-47 (*61, *69, *80) 151. 95-56 (*02, *14) 61-91-1 (*74) 71. 45-26 (*07) 25-47 (*61, *69, *80) 151. 95-56 (*02, *14) 61-91-1 (*74) 71. 45-26 (*07) 25-47 (*61, *69, *80) 151. 95-56 (*02, *14) 61-91-1 (*74) 71. 45-26 (*07) 25-47 (*61, *69, *80) 151. 95-56 (*02, *14) 61-91-1 (*74) 71. 45-26 (*07) 25-47 (*61, *69, *80) 151. 95-56 (*02, *14) 61-91-1 (*74) 71. 45-26 (*07) 25-47 (*61, *69, *80) 151. 95-56 (*02, *14) 61-91-1 (*74) 71. 45-26 (*07) 25-48 (*61, *69, *80) 151. 95-56 (*02, *14) 61-91-1 (*74) 71. 45-26 (*07) 25-47 (*61, *69, *80) 151. 95-56 (*02, *14) 61-91-1 (*74) 71. 45-26 (*07) 25-47 (*61, *69, *80) 151. 95-56 (*02, *14) 61-91-1 (*74) 71. 45-26 (*07) 25-48 (*69) 153. 95-57 (*02, *14) 61-91-1 (*74) 71. 45-26 (*07) 25-47 (*61, *69, *80) 151. 95-56 (*02, *14) 61-91-1 (*74) 71. 45-26 (*07) 25-47										
55. 36-19 (*89) 19-36 (*69) 136. 83-53 (*08, '14) 52-84 (*99) 56. 36-20 (*89) 19-37 (*69) 137. 84-53 (*08) 52-84-1 (*74) 57. 36-21 (*89) 20-37 (*69) 138. 84-54 (*02, '08) 53-84-1 (*74) 58. 36-22 (*89, '07) 20-38 (*69) 139. 85-54 (*02, '08) 53-85-1 (*74) 59. 37-22 (*07) 20-39 (*69) 140. 86-54 (*02, '08) 53-85-1 (*74) 60. 38-22 (*07) 21-39 (*61, '69, '80) 141. 87-54 (*02) 55-85-1 (*74) 61. 38-23 (*07) 21-40 (*61, '69, '80) 141. 87-54 (*02) 55-85-1 (*74) 62. 39-23 (*07) 21-40 (*61, '69, '80) 141. 88-55 (*02, '14) 56-86-1 (*74) 63. 40-23 (*07) 22-41 (*61) 143. 88-55 (*02, '14) 56-87-1 (*74) 64. 40-24 (*07) 23-41 (*61, '69, '80) 145. 90-55 (*02, '14) 56-87-1 (*74) 65. 40-25 (*07) 23-42 (*61, '69, '80) 146. 91-55 (*02, '14) 58-87-1 (*74) 66. 41-25 (*07) 23-43 (*69, '80) 146. 91-55 (*02, '14) 58-87-1 (*74) 66. 41-25 (*07) 23-44 (*69, '80) 148. 93-55 (*02, '14) 58-87-1 (*74) 68. 42-26 (*077) 24-44 (*61, '69, '80) 148. 93-55 (*02, '14) 58-89-1 (*74) 69. 43-26 (*07) 24-44 (*61, '69, '80) 149. 94-55 (*02, '14) 58-89-1 (*74) 69. 43-26 (*07) 24-44 (*61, '69, '80) 149. 94-55 (*02, '14) 58-89-1 (*74) 70. 44-26 (*07) 24-46 (*69, '80) 150. 94-56 (*02, '14) 60-89-1 (*74) 71. 45-26 (*07) 25-46 (*61, '69, '80) 151. 95-56 (*02, '14) 61-90-1 (*74) 71. 45-26 (*07) 25-47 (*61, '69, '80) 151. 95-56 (*02, '14) 61-90-1 (*74) 72. 45-27 (*07) 25-47 (*61, '69, '80) 153. 95-58 (*02, '14) 61-90-1 (*74) 74. 47-27 (*07) 26-48 (*69) 155. 96-59 (*02, '08, '14) 61-90-1 (*74) 75. 48-27 (*07) 26-48 (*69) 155. 96-59 (*02, '08, '14) 61-90-1 (*74) 77. 49-28 (*07) 28-49 (*69) 155. 96-59 (*02, '08, '14) 61-90-1 (*74) 77. 49-28 (*07) 28-49 (*69) 156. 97-59 (*08) 63-93-1 (*74) 77. 49-28 (*07) 28-49 (*69) 156. 97-59 (*08) 63-93-1 (*74) 77. 49-28 (*07) 28-49 (*69) 156. 97-59 (*08) 63-93-1 (*74) 77. 49-28 (*07) 28-49 (*69) 156. 97-59 (*08) 63-93-1 (*74) 77. 49-28 (*07) 28-49 (*69) 156. 97-59 (*08) 63-93-1 (*74) 77. 49-28 (*07) 28-49 (*69) 156. 97-59 (*08) 63-93-1 (*74) 77. 49-28 (*07) 28-49 (*69) 156. 97-59 (*08) 63-93-1 (*74) 77. 49-28 (*07) 28-50 (*69) 160.										
56. 36-20 (*89) 19-37 (*69) 137. 84-53 (*08) 52-84-1 (*74) 57. 36-21 (*89) 20-37 (*69) 138. 84-54 (*02, *08) 53-84-1 (*74) 58. 36-22 (*89, *07) 20-38 (*69) 139. 85-54 (*02, *08) 53-85-1 (*74) 59. 37-22 (*07) 20-39 (*69) 140. 86-54 (*02) 54-85-1 (*74) 60. 38-22 (*07) 21-39 (*61, *69, *80) 140. 86-54 (*02) 54-85-1 (*74) 61. 38-23 (*07) 21-39 (*61, *69, *80) 142. 88-54 (*02) 55-85-1 (*74) 61. 38-23 (*07) 21-40 (*61, *69, *80) 142. 88-54 (*02) 55-86-1 (*74) 62. 39-23 (*07) 21-41 (*61) 144. 89-55 (*02, *14) 56-87-1 (*74) 63. 40-23 (*07) 22-41 (*61, *69, *80) 144. 89-55 (*02, *14) 56-87-1 (*74) 64. 40-24 (*07) 23-41 (*61, *69, *80) 145. 90-55 (*02, *14) 58-87-1 (*74) 65. 40-25 (*07) 23-42 (*61, *69, *80) 146. 91-55 (*02, *14) 58-87-1 (*74) 66. 41-25 (*07) 23-44 (*69, *80) 147. 92-55 (*02, *14) 58-87-1 (*74) 66. 41-25 (*07) 23-44 (*69, *80) 147. 92-55 (*02, *14) 58-88-1 (*74) 68. 42-26 (*07) 24-44 (*61, *69, *80) 148. 93-55 (*02, *14) 58-89-1 (*74) 69. 43-26 (*07) 24-45 (*61, *69, *80) 149. 94-55 (*02, *14) 68-89-1 (*74) 70. 44-26 (*07) 24-45 (*61, *69, *80) 150. 94-56 (*02, *14) 60-89-1 (*74) 71. 45-26 (*07) 25-46 (*61, *69, *80) 151. 95-57 (*02, *14) 61-90-1 (*74) 71. 45-26 (*07) 25-47 (*61, *69, *80) 152. 95-57 (*02, *14) 61-90-1 (*74) 71. 45-26 (*07) 25-47 (*61, *69, *80) 152. 95-57 (*02, *14) 61-90-1 (*74) 71. 45-26 (*07) 25-46 (*61, *69, *80) 151. 95-58 (*02, *14) 61-90-1 (*74) 71. 45-26 (*07) 25-47 (*61, *69, *80) 152. 95-57 (*02, *14) 61-90-1 (*74) 71. 45-26 (*07) 25-47 (*61, *69, *80) 152. 95-57 (*02, *14) 61-90-1 (*74) 71. 45-26 (*07) 25-48 (*69, *80) 152. 95-57 (*02, *14) 61-90-1 (*74) 71. 45-26 (*07) 25-48 (*69, *80) 152. 95-57 (*02, *14) 61-90-1 (*74) 71. 45-26 (*07) 25-48 (*69, *80) 152. 95-57 (*02, *14) 61-90-1 (*74) 71. 45-26 (*07) 25-47 (*61, *69, *80) 155. 96-59 (*02, *08, *14) 61-91-1 (*74) 71. 45-26 (*07) 25-48 (*69, *80) 155. 96-59 (*02, *08, *14) 61-91-1 (*74) 71. 45-26 (*07) 25-48 (*69, *80) 155. 96-59 (*02, *08, *14) 61-91-1 (*74) 71. 45-26 (*07) 25-48 (*69, *80) 155. 96-59 (*02, *08, *14) 61-9										
58. 36-22 ('89, '07) 20-38 ('69) 139. 85-54 ('02, '08) 53-85-1 ('74) 59. 37-22 ('07) 20-39 ('69) 140. 86-54 ('02) 54-85-1 ('74) 60. 38-22 ('07) 21-39 ('61, '69, '80) 141. 87-54 ('02) 55-85-1 ('74) 61. 38-23 ('07) 21-40 ('61, '69, '80) 142. 88-54 ('02) 55-86-1 ('74) 62. 39-23 ('07) 21-41 ('61) 143. 88-55 ('02, '14) 56-86-1 ('74) 63. 40-23 ('07) 22-41 ('61) 144. 89-55 ('02, '14) 56-86-1 ('74) 64. 40-24 ('07) 23-41 ('61, '69, '80) 145. 90-55 ('02, '14) 56-87-1 ('74) 66. 40-25 ('07) 23-42 ('61, '69, '80) 146. 91-55 ('02, '14) 58-87-1 ('74) 66. 41-25 ('07) 23-43 ('69, '80) 146. 91-55 ('02, '14) 58-87-1 ('74) 66. 41-25 ('07) 23-44 ('69, '80) 148. 93-55 ('02, '14) 58-88-1 ('74) 67. 42-25 ('07) 23-44 ('69, '80) 148. 93-55 ('02, '14) 58-88-1 ('74) 68. 42-26 ('07) 23-44 ('61, '69, '80) 149. 94-55 ('02, '14) 58-89-1 ('74) 69. 43-26 ('07) 24-45 ('61, '69, '80) 150. 94-56 ('02, '14) 60-89-1 ('74) 70. 44-26 ('07) 24-45 ('61, '69, '80) 150. 94-56 ('02, '14) 60-89-1 ('74) 71. 45-26 ('07) 25-46 ('61, '69, '80) 151. 95-56 ('02, '14) 61-90-1 ('74) 72. 45-27 ('07) 25-46 ('61, '69, '80) 152. 95-57 ('02, '14) 61-90-1 ('74) 73. 46-27 ('07) 25-47 ('61, '69, '80) 154. 96-58 ('02, '14) 61-91-1 ('74) 75. 48-27 ('07) 26-48 ('69) 155. 96-59 ('02, '08) 62-93-1 ('74) 75. 48-27 ('07) 28-48 ('69) 155. 96-59 ('02, '08) 63-93-1 ('74) 77. 49-28 ('07) 28-49 ('69) 158. 98-60 ('08) 63-93-1 ('74) 77. 49-28 ('07) 28-49 ('69) 158. 98-60 ('08) 63-93-1 ('74) 77. 49-28 ('07) 28-49 ('69) 158. 98-60 ('08) 63-93-1 ('74) 77. 49-28 ('07) 28-49 ('69) 158. 98-60 ('08) 63-93-1 ('74) 77. 49-28 ('07) 28-49 ('69) 158. 98-60 ('08) 63-93-1 ('74) 79. 49-30 ('07) 28-50 ('69) 159. 99-60 ('08) 63-94-1 ('74) 79. 49-30 ('07) 28-50 ('69) 159. 99-60 ('08) 63-94-1 ('74) 79. 49-30 ('07) 28-50 ('69) 159. 99-60 ('08) 63-94-1 ('74) 79. 49-30 ('07) 28-50 ('69) 159. 99-60 ('08) 63-94-1 ('74) 79. 49-30 ('07) 28-50 ('69) 159. 99-60 ('08) 63-94-1 ('74) 79. 49-30 ('07) 30-50 ('69) 150. 160. 99-61 ('08) 65-95 ('80) 80. 50-30 ('07) 30-50 ('69) 800 160. 99-61 ('08) 65-95 ('80) 80. 50-30 ('	56.	36-20	('89)	19-37	('69)	137.	84-53	('08)	52-84-1	('74)
59. 37-22 ('07) 20-39 ('69) 140. 86-54 ('02) 54-85-1 ('74) 60. 38-22 ('07) 21-39 ('61, '69, '80) 141. 87-54 ('02) 55-86-1 ('74) 61. 38-23 ('07) 21-40 ('61, '69, '80) 142. 88-54 ('02) 55-86-1 ('74) 62. 39-23 ('07) 21-41 ('61) 143. 88-55 ('02, '14) 56-87-1 ('74) 63. 40-23 ('07) 22-41 ('61) 144. 89-55 ('02, '14) 56-87-1 ('74) 64. 40-24 ('07) 23-41 ('61, '69, '80) 145. 90-55 ('02, '14) 56-87-1 ('74) 65. 40-25 ('07) 23-42 ('61, '69, '80) 146. 91-55 ('02, '14) 58-87-1 ('74) 66. 41-25 ('07) 23-44 ('69, '80) 147. 92-55 ('02, '14) 58-88-1 ('74) 66. 41-25 ('07) 23-44 ('69, '80) 147. 92-55 ('02, '14) 58-88-1 ('74) 68. 42-26 ('07) 23-44 ('69, '80) 148. 93-55 ('02, '14) 58-89-1 ('74) 69. 43-26 ('07) 24-45 ('61, '69, '80) 149. 94-55 ('02, '14) 58-89-1 ('74) 69. 43-26 ('07) 24-45 ('61, '69, '80) 150. 94-56 ('02, '14) 60-89-1 ('74) 70. 44-26 ('07) 24-46 ('69, '80) 151. 95-56 ('02, '14) 60-89-1 ('74) 71. 45-26 ('07) 25-46 ('61, '69, '80) 151. 95-57 ('02, '14) 61-90-1 ('74) 72. 45-27 ('07) 25-47 ('61, '69, '80) 153. 95-58 ('02, '14) 61-90-1 ('74) 73. 46-27 ('07) 26-48 ('69) 153. 95-58 ('02, '14) 61-90-1 ('74) 73. 46-27 ('07) 26-48 ('69) 153. 95-58 ('02, '14) 61-90-1 ('74) 75. 48-27 ('07) 27-48 ('69) 155. 96-59 ('02, '08, '14) 61-93-1 ('74) 76. 49-27 ('07) 28-48 ('69) 155. 96-59 ('02, '08, '14) 61-93-1 ('74) 77. 49-28 ('07) 28-49 ('69) 155. 96-59 ('02, '08, '14) 61-93-1 ('74) 77. 49-28 ('07) 28-49 ('69) 155. 96-59 ('02, '08, '14) 61-93-1 ('74) 77. 49-28 ('07) 28-49 ('69) 155. 96-59 ('02, '08, '14) 61-93-1 ('74) 77. 49-28 ('07) 28-49 ('69) 159. 99-60 ('08) 63-93-1 ('74) 77. 49-28 ('07) 28-49 ('69) 159. 99-60 ('08) 63-93-1 ('74) 77. 49-28 ('07) 28-49 ('69) 159. 99-60 ('08) 63-93-1 ('74) 79. 49-30 ('07) 29-50 ('69) 159. 99-60 ('08) 63-93-1 ('74) 79. 49-30 ('07) 29-50 ('69) 159. 99-60 ('08) 63-93-1 ('74) 79. 49-30 ('07) 29-50 ('69) 159. 99-60 ('08) 63-93-1 ('74) 79. 49-30 ('07) 29-50 ('69) 150. 99-61 ('08) 65-95 ('08) 66-94-1 ('74) 79. 49-30 ('07) 30-50 ('69) 150. 160. 99-61 ('08) 65-95 ('08) 66-94-1 ('74) 79. 49-30 ('07) 30-50 ('69)										
60. 38-22 ('07) 21-39 ('61, '69, '80) 141. 87-54 ('02) 55-85-1 ('74) 61. 38-23 ('07) 21-40 ('61, '69, 80) 142. 88-54 ('02) 55-86-1 ('74) 62. 39-23 ('07) 21-41 ('61) 143. 88-55 ('02, '14) 56-86-1 ('74) 63. 40-23 ('07) 22-41 ('61) 144. 89-55 ('02, '14) 56-87-1 ('74) 64. 40-24 ('07) 23-41 ('61, '69, '80) 145. 90-55 ('02, '14) 57-87-1 ('74) 65. 40-25 ('07) 23-42 ('61, '69, '80) 146. 91-55 ('02, '14) 58-87-1 ('74) 66. 41-25 ('07) 23-43 ('69, '80) 146. 91-55 ('02, '14) 58-87-1 ('74) 66. 41-25 ('07) 23-44 ('69, '80) 148. 93-55 ('02, '14) 58-87-1 ('74) 67. 42-25 ('07) 23-44 ('69, '80) 148. 93-55 ('02, '14) 58-89-1 ('74) 68. 42-26 ('07) 24-44 ('61, '69, '80) 148. 93-55 ('02, '14) 58-89-1 ('74) 69. 43-26 ('07) 24-44 ('61, '69, '80) 149. 94-55 ('02) 59-89-1 ('74) 69. 43-26 ('07) 24-46 ('69, '80) 150. 94-56 ('02, '14) 60-89-1 ('74) 70. 44-26 ('07) 24-46 ('69, '80) 151. 95-56 ('02, '14) 61-90-1 ('74) 71. 45-26 ('07) 25-46 ('61, '69, '80) 151. 95-56 ('02) 16-89-1 ('74) 72. 45-27 ('07) 25-47 ('61, '69, '80) 153. 95-58 ('02, '14) 61-90-1 ('74) 73. 46-27 ('07) 26-47 ('61, '69, '80) 154. 96-58 ('02, '14) 61-90-1 ('74) 75. 48-27 ('07) 27-48 ('69) 155. 96-59 ('02, '08, '14) 61-93-1 ('74) 76. 49-27 ('07) 27-48 ('69) 155. 96-59 ('02, '08, '14) 61-93-1 ('74) 77. 49-28 ('07) 28-49 ('69) 155. 96-59 ('02, '08, '14) 61-93-1 ('74) 77. 49-28 ('07) 28-49 ('69) 155. 96-59 ('02, '08, '14) 61-93-1 ('74) 77. 49-28 ('07) 28-49 ('69) 155. 96-59 ('02, '08, '14) 61-93-1 ('74) 77. 49-28 ('07) 28-49 ('69) 155. 96-59 ('02, '08, '14) 61-93-1 ('74) 77. 49-28 ('07) 28-49 ('69) 156. 97-59 ('08) 63-93-1 ('74) 77. 49-28 ('07) 28-49 ('69) 158. 98-60 ('08) 63-93-1 ('74) 77. 49-28 ('07) 28-49 ('69) 159. 99-60 ('08) 63-93-1 ('74) 79. 49-30 ('07) 28-50 ('69) 160. 99-61 ('08) 65-95 ('08) 66-94-1 ('74) 79. 49-30 ('07) 28-50 ('69) 160. 99-61 ('08) 65-95 ('08) 66-94-1 ('74) 79. 49-30 ('07) 30-50 ('69) 160. 99-61 ('08) 65-95 ('08) 66-94-1 ('74) 79. 49-30 ('07) 30-50 ('69) 160. 99-61 ('08) 67-95 ('08) 66-94-1 ('74) 79. 49-30 ('07) 30-50 ('69) 160. 99-61 ('08) 67-95 ('								('02, '08)		
61. 38-23 ('07) 21-40 ('61, '69, 80) 142. 88-54 ('02) 55-86-1 ('74) 62. 39-23 ('07) 21-41 ('61) 143. 88-55 ('02, '14) 56-86-1 ('74) 63. 40-23 ('07) 22-41 ('61) 144. 89-55 ('02, '14) 56-87-1 ('74) 64. 40-24 ('07) 23-41 ('61, '69, '80) 145. 90-55 ('02, '14) 58-87-1 ('74) 66. 40-25 ('07) 23-42 ('61, '69, '80) 146. 91-55 ('02, '14) 58-87-1 ('74) 66. 41-25 ('07) 23-43 ('69, '80) 147. 92-55 ('02, '14) 58-87-1 ('74) 66. 41-25 ('07) 23-44 ('69, '80) 147. 92-55 ('02, '14) 58-88-1 ('74) 68. 42-26 ('07) 23-44 ('69, '80) 149. 94-55 ('02, '14) 58-89-1 ('74) 69. 43-26 ('07) 24-45 ('61, '69, '80) 150. 94-56 ('02, '14) 60-89-1 ('74) 69. 43-26 ('07) 24-46 ('69, '80) 151. 95-56 ('02) 61-89-1 ('74) 71. 45-26 ('07) 25-46 ('61, '69, '80) 151. 95-56 ('02) 61-89-1 ('74) 72. 45-27 ('07) 25-46 ('61, '69, '80) 152. 95-57 ('02, '14) 61-90-1 ('74) 73. 46-27 ('07) 25-47 ('61, '69) 80) 154. 96-58 ('02, '14) 61-90-1 ('74) 75. 48-27 ('07) 26-48 ('69, '80) 155. 96-59 ('02, '08, '04) 61-91-1 ('74) 75. 48-27 ('07) 27-48 ('69) 155. 96-59 ('02, '08, '14) 61-93-1 ('74) 76. 49-27 ('07) 28-48 ('69) 156. 97-59 ('08) 63-93-1 ('74) 77. 49-28 ('07) 28-49 ('69) 158. 98-60 ('08) 63-93-1 ('74) 77. 49-28 ('07) 28-49 ('69) 158. 98-60 ('08) 63-93-1 ('74) 77. 49-28 ('07) 28-49 ('69) 158. 98-60 ('08) 63-93-1 ('74) 77. 49-28 ('07) 28-49 ('69) 158. 98-60 ('08) 63-93-1 ('74) 77. 49-28 ('07) 28-49 ('69) 158. 98-60 ('08) 63-93-1 ('74) 79. 49-30 ('07) 28-50 ('69) 159. 99-60 ('08) 63-94-1 ('74) 79. 49-30 ('07) 28-50 ('69) 159. 99-60 ('08) 63-94-1 ('74) 79. 49-30 ('07) 28-50 ('69) 159. 99-60 ('08) 63-94-1 ('74) 79. 49-30 ('07) 28-50 ('69) 159. 99-60 ('08) 63-94-1 ('74) 79. 49-30 ('07) 28-50 ('69) 159. 99-60 ('08) 63-94-1 ('74) 79. 49-30 ('07) 28-50 ('69) 159. 99-60 ('08) 63-94-1 ('74) 79. 49-30 ('07) 30-50 ('69) 150. 160. 99-61 ('08) 65-95 ('08) 66-94-1 ('74) 79. 49-30 ('07) 30-50 ('69) 160. 99-61 ('08) 65-95 ('08) 66-94-1 ('74) 79. 49-30 ('07) 30-50 ('69) 80) 161. 90-62 ('08) 67-95 ('68)										
63. 40-23 ('07) 22-41 ('61) 444. 89-55 ('02, '14) 56-87-1 ('74) 64. 40-24 ('07) 23-41 ('61, '69, '80) 145. 90-55 ('02, '14) 57-87-1 ('74) 65. 40-25 ('07) 23-42 ('61, '69, '80) 146. 91-55 ('02, '14) 58-87-1 ('74) 66. 41-25 ('07) 23-43 ('69, '80) 147. 92-55 ('02, '14) 58-88-1 ('74) 67. 42-25 ('07) 23-44 ('69, '80) 148. 93-55 ('02, '14) 58-88-1 ('74) 68. 42-26 ('07) 24-44 ('61, '69, '80) 148. 93-55 ('02, '14) 58-88-1 ('74) 69. 43-26 ('07) 24-45 ('61, '69, '80) 150. 94-56 ('02, '14) 68-91 ('74) 69. 43-26 ('07) 24-45 ('61, '69, '80) 151. 95-56 ('02, '14) 60-89-1 ('74) 71. 45-26 ('07) 25-46 ('61, '69, '80) 151. 95-56 ('02, '14) 61-90-1 ('74) 72. 45-27 ('07) 25-47 ('61, '69, '80) 152. 95-57 ('02, '14) 61-90-1 ('74) 73. 46-27 ('07) 26-47 ('61, '69, '80) 154. 96-58 ('02) 61-92-1 ('74) 74. 47-27 ('07) 26-47 ('61, '69, '80) 155. 96-59 ('02, '08, '14) 61-91-1 ('74) 75. 48-27 ('07) 27-48 ('69) 156. 97-59 ('08) 62-93-1 ('74) 77. 49-28 ('07) 28-48 ('69) 156. 97-59 ('08) 62-93-1 ('74) 77. 49-28 ('07) 28-49 ('69) 158. 98-60 ('08) 63-93-1 ('74) 77. 49-28 ('07) 28-49 ('69) 158. 98-60 ('08) 63-93-1 ('74) 79. 49-30 ('07) 28-50 ('69) 159. 99-61 ('08) 65-95 ('08) 65-95 ('08) 66-94-1 ('74) 79. 49-30 ('07) 29-50 ('69) 159. 99-61 ('08) 65-95 ('08) 66-94-1 ('74) 79. 49-30 ('07) 30-50 ('69, '80) 161. 99-62 ('08) 65-95 ('80) 66-94-1 ('74) 79. 49-30 ('07) 30-50 ('69, '80) 161. 99-62 ('08) 67-95 ('68)	61.	38-23	('07)	21-40	('61, '69, 80)	142.		('02)	55-86-1	('74)
66. 40-25 (°07) 23-42 (°61, ′69, ′80) 146. 91-55 (°02, ′14) 58-87-1 (°74) 66. 41-25 (°07) 23-43 (°69, ′80) 147. 92-25 (°02, ′14) 58-88-1 (°74) 67. 42-25 (°07) 23-44 (°69, ′80) 148. 93-55 (°02, ′14) 58-88-1 (°74) 68. 42-26 (°07) 24-44 (′61, ′69, ′80) 149. 94-55 (°02) 59-89-1 (°74) 69. 43-26 (°07) 24-45 (°61, ′69, ′80) 150. 94-56 (°02, ′14) 60-89-1 (°74) 70. 44-26 (°07) 24-46 (′69, ′80) 151. 95-56 (°02) 61-89-1 (°74) 71. 45-26 (°07) 25-46 (°61, ′69, ′80) 151. 95-56 (°02) 41, 61-90-1 (°74) 72. 45-27 (°07) 25-47 (°61, ′69, ′80) 152. 95-57 (°02, ′14) 61-90-1 (°74) 73. 46-27 (°07) 26-47 (°61, ′69, ′80) 153. 95-58 (°02, ′14) 61-90-1 (°74) 74. 47-27 (°07) 26-48 (°69) 155. 96-59 (°02, ′08, ′14) 61-93-1 (°74) 75. 48-27 (°07) 27-48 (°69) 155. 96-59 (°02, °08, ′14) 61-93-1 (°74) 76. 49-27 (°07) 28-48 (°61, ′69, ′80) 156. 97-59 (°08) 62-93-1 (°74) 77. 49-28 (°07) 28-48 (°61, ′69, ′80) 158. 98-60 (°08) 63-93-1 (°74) 77. 49-28 (°07) 28-49 (°69) 158. 98-60 (°08) 63-93-1 (°74) 77. 49-28 (°07) 28-49 (°69) 158. 98-60 (°08) 63-93-1 (°74) 78. 49-29 (°07) 28-50 (°69) 159. 99-60 (°08) 63-93-1 (°74) 79. 49-30 (°07) 29-50 (°69) 160. 99-61 (°08) 65-95 (°08) 80. 50-30 (°07) 30-50 (°69, ′80) 161. 99-62 (°08) 65-95 (°08) 66-94-1 (°74) 781. 50-31 (°05, ′07) 30-50 (°69, ′80) 161. 99-62 (°08) 67-95 (°68)								('02, '14)		
66. 40-25 (°07) 23-42 (°61, ′69, ′80) 146. 91-55 (°02, ′14) 58-87-1 (°74) 66. 41-25 (°07) 23-43 (°69, ′80) 147. 92-25 (°02, ′14) 58-88-1 (°74) 67. 42-25 (°07) 23-44 (°69, ′80) 148. 93-55 (°02, ′14) 58-88-1 (°74) 68. 42-26 (°07) 24-44 (′61, ′69, ′80) 149. 94-55 (°02) 59-89-1 (°74) 69. 43-26 (°07) 24-45 (°61, ′69, ′80) 150. 94-56 (°02, ′14) 60-89-1 (°74) 70. 44-26 (°07) 24-46 (′69, ′80) 151. 95-56 (°02) 61-89-1 (°74) 71. 45-26 (°07) 25-46 (°61, ′69, ′80) 151. 95-56 (°02) 41, 61-90-1 (°74) 72. 45-27 (°07) 25-47 (°61, ′69, ′80) 152. 95-57 (°02, ′14) 61-90-1 (°74) 73. 46-27 (°07) 26-47 (°61, ′69, ′80) 153. 95-58 (°02, ′14) 61-90-1 (°74) 74. 47-27 (°07) 26-48 (°69) 155. 96-59 (°02, ′08, ′14) 61-93-1 (°74) 75. 48-27 (°07) 27-48 (°69) 155. 96-59 (°02, °08, ′14) 61-93-1 (°74) 76. 49-27 (°07) 28-48 (°61, ′69, ′80) 156. 97-59 (°08) 62-93-1 (°74) 77. 49-28 (°07) 28-48 (°61, ′69, ′80) 158. 98-60 (°08) 63-93-1 (°74) 77. 49-28 (°07) 28-49 (°69) 158. 98-60 (°08) 63-93-1 (°74) 77. 49-28 (°07) 28-49 (°69) 158. 98-60 (°08) 63-93-1 (°74) 78. 49-29 (°07) 28-50 (°69) 159. 99-60 (°08) 63-93-1 (°74) 79. 49-30 (°07) 29-50 (°69) 160. 99-61 (°08) 65-95 (°08) 80. 50-30 (°07) 30-50 (°69, ′80) 161. 99-62 (°08) 65-95 (°08) 66-94-1 (°74) 781. 50-31 (°05, ′07) 30-50 (°69, ′80) 161. 99-62 (°08) 67-95 (°68)								('02, '14)		
66. 41-25 ('07) 23-43 ('69, '80) 147. 92-55 ('02, '14) 58-88-1 ('74) 67. 42-25 ('07) 23-44 ('69, '80) 148. 93-55 ('02, '14) 58-89-1 ('74) 68. 42-26 ('07) 24-44 ('61, '69, '80) 149. 94-55 ('02) 59-89-1 ('74) 69. 43-26 ('07) 24-45 ('61, '69, '80) 150. 94-56 ('02, '14) 60-89-1 ('74) 70. 44-26 ('07) 24-46 ('69, '80) 151. 95-56 ('02) 61-89-1 ('74) 71. 45-26 ('07) 25-46 ('61, '69, '80) 151. 95-56 ('02) 61-89-1 ('74) 71. 45-26 ('07) 25-47 ('61, '69, '80) 152. 95-57 ('02, '14) 61-90-1 ('74) 72. 45-27 ('07) 25-47 ('61, '69, '80) 153. 95-58 ('02, '14) 61-91-1 ('74) 73. 46-27 ('07) 26-47 ('61, '69, '80) 154. 96-58 ('02) 61-92-1 ('74) 74. 47-27 ('07) 26-48 ('69) 153. 95-58 ('02, '14) 61-91-1 ('74) 75. 48-27 ('07) 27-48 ('69) 155. 96-59 ('02, '08, '14) 61-93-1 ('74) 76. 49-27 ('07) 28-48 ('69) 156. 97-59 ('08) 63-93-1 ('74) 77. 49-28 ('07) 28-48 ('61, '69, '80) 157. 97-60 ('08) 63-93-1 ('74) 77. 49-28 ('07) 28-49 ('69) 158. 98-60 ('08) 63-93-1 ('74) 79. 49-29 ('07) 28-50 ('69) 159. 99-60 ('08) 63-94-1 ('74) 79. 49-30 ('07) 29-50 ('69) 150. 99-61 ('08) 65-95 ('80) 80. 50-30 ('07) 30-50 ('69, '80) 161. 99-62 ('08) 65-95 ('80) 80. 50-30 ('07) 30-50 ('69, '80) 161. 99-62 ('08) 67-95 ('68) 81. 50-31 ('05, '07) 30-50 ('69, '80) 162. 100-62 ('08) 67-95 ('68)								('02, '14)		
68. 42-26 ('07) 24-44 ('61, '69, '80) 149. 94-55 ('02) 59-89-1 ('74) 69. 43-26 ('07) 24-45 ('61, '69, '80) 150. 94-56 ('02, '14) 60-89-1 ('74) 70. 44-26 ('07) 24-46 ('69, '80) 151. 95-56 ('02, '14) 61-90-1 ('74) 71. 45-26 ('07) 25-46 ('61, '69, '80) 152. 95-57 ('02, '14) 61-90-1 ('74) 72. 45-27 ('07) 25-47 ('61, '69) 153. 95-58 ('02, '14) 61-90-1 ('74) 73. 46-27 ('07) 26-47 ('61, '69, '80) 154. 96-58 ('02, '14) 61-91-1 ('74) 74. 47-27 ('07) 26-48 ('69) 155. 96-59 ('02, '08, '14) 61-93-1 ('74) 75. 48-27 ('07) 28-48 ('69) 156. 97-59 ('08) 62-93-1 ('74) 76. 49-27 ('07) 28-48 ('61, '69, '80) 157. 97-60 ('08) 63-93-1 ('74) 77. 49-28 ('07) 28-48 ('69) 158. 98-60 ('08) 63-93-1 ('74) 77. 49-28 ('07) 28-49 ('69) 158. 98-60 ('08) 63-94-1 ('74) 79. 49-30 ('07) 29-50 ('69) 159. 99-60 ('08) 63-94-1 ('74) 79. 49-30 ('07) 29-50 ('69) 150. 99-61 ('08) 65-95 ('80) 80. 50-30 ('07) 30-50 ('69, '80) 161. 99-62 ('08) 65-95 ('80) 80. 50-30 ('07) 30-51 ('69, '80) 162. 100-62 ('08) 67-95 ('68)	66.		('07)		('69, '80)				58-88-1	('74)
69. 43-26 ('07) 24-45 ('61, '69, '80) 150. 94-56 ('02, '14) 60-89-1 ('74) 70. 44-26 ('07) 24-46 ('69, '80) 151. 95-56 ('02) 61-89-1 ('74) 71. 45-26 ('07) 25-46 ('61, '69, '80) 152. 95-57 ('02, '14) 61-90-1 ('74) 72. 45-27 ('07) 25-47 ('61, '69) 153. 95-58 ('02, '14) 61-91-1 ('74) 73. 46-27 ('07) 26-47 ('61, '69) 153. 95-58 ('02, '14) 61-91-1 ('74) 74. 47-27 ('07) 26-48 ('69) 155. 96-58 ('02) 61-92-1 ('74) 75. 48-27 ('07) 27-48 ('69) 155. 96-59 ('02, '08, '14) 61-93-1 ('74) 75. 48-27 ('07) 27-48 ('69) 156. 97-59 ('08) 63-93-1 ('74) 77. 49-28 ('07) 28-48 ('69) 157. 97-50 ('08) 63-93-1 ('74) 77. 49-28 ('07) 28-49 ('69) 158. 98-60 ('08) 63-93-1 ('74) 77. 49-28 ('07) 28-49 ('69) 159. 99-60 ('08) 63-94-1 ('74) 79. 49-30 ('07) 28-50 ('69) 159. 99-60 ('08) 63-94-1 ('74) 79. 49-30 ('07) 29-50 ('69) 150. 99-61 ('08) 65-95 ('80) 80. 50-30 ('07) 30-50 ('69, '80) 161. 99-62 ('08) 65-95 ('80) 80. 50-30 ('07) 30-51 ('69, '80) 161. 99-62 ('08) 67-95 ('68) 81. 50-31 ('05, '07) 30-51 ('69, '80) 162. 100-62 ('08) 67-95 ('68)										
70. 44-26 ('07) 24-46 ('69, '80) 151. 95-56 ('02) 61-89-1 ('74) 71. 45-26 ('07) 25-46 ('61, '69, '80) 152. 95-57 ('02, '14) 61-90-1 ('74) 72. 45-27 ('07) 25-47 ('61, '69) 153. 95-58 ('02, '14) 61-91-1 ('74) 73. 46-27 ('07) 26-47 ('61, '69) 154. 96-58 ('02) (19-1) 1 ('74) 74. 47-27 ('07) 26-48 ('69) 155. 96-59 ('02, '08, '14) 61-93-1 ('74) 75. 48-27 ('07) 27-48 ('69) 156. 97-59 ('08) 62-93-1 ('74) 76. 49-27 ('07) 28-48 ('61, '69, '80) 157. 97-60 ('08) 63-93-1 ('74) 77. 49-28 ('07) 28-48 ('61, '69, '80) 157. 97-60 ('08) 63-93-1 ('74) 78. 49-29 ('07) 28-49 ('69) 158. 98-60 ('08) 63-94-1 ('74) 78. 49-29 ('07) 28-50 ('69) 159. 99-60 ('08) 64-94-1 ('74) 79. 49-30 ('07) 29-50 ('69) 160. 99-61 ('08) 65-95 ('80) 80. 50-30 ('07) 30-50 ('69, '80) 161. 99-62 ('08) 66-94-1 ('74) 81. 50-31 ('05, '07) 30-51 ('69, '80) 162. 100-62 ('08) 67-95 ('68)					('61, '69, '80)					
71. 45-26 ('07) 25-46 ('151, '69, '80) 152. 95-57 ('02, '14) 61-90-1 ('74) 72. 45-27 ('07) 25-47 ('61, '69) 153. 95-58 ('02, '14) 61-91-1 ('74) 73. 46-27 ('07) 26-47 ('61, '69, '80) 154. 96-58 ('02) 61-92-1 ('74) 74. 47-27 ('07) 26-48 ('69) 155. 96-59 ('02, '08, '14) 61-93-1 ('74) 75. 48-27 ('07) 27-48 ('69) 156. 97-59 ('08) 62-93-1 ('74) 76. 49-27 ('07) 28-48 ('61, '69, '80) 157. 97-60 ('08) 63-93-1 ('74) 77. 49-28 ('07) 28-49 ('69) 158. 98-60 ('08) 63-93-1 ('74) 77. 49-29 ('07) 28-49 ('69) 158. 98-60 ('08) 63-94-1 ('74) 79. 49-30 ('07) 28-50 ('69) 159. 99-60 ('08) 64-94-1 ('74) 79. 49-30 ('07) 29-50 ('69) 150. 99-61 ('08) 65-95 ('80) 80. 50-30 ('07) 30-50 ('69, '80) 161. 99-62 ('08) 66-94-1 ('74) 81. 50-31 ('05, '07) 30-51 ('69, '80) 162. 100-62 ('08) 67-95 ('68)										
73. 46-27 ('07) 26-47 ('61, '69, '80) 154. 96-58 ('02) 61-92-1 ('74) 74. 47-27 ('07) 26-48 ('69) 155. 96-59 ('02, '08, '14) 61-93-1 ('74) 75. 48-27 ('07) 27-48 ('69) 156. 97-59 ('08) 62-93-1 ('74) 76. 49-27 ('07) 28-48 ('61, '69, '80) 157. 97-60 ('08) 63-93-1 ('74) 77. 49-28 ('07) 28-49 ('69) 158. 98-60 ('08) 63-94-1 ('74) 78. 49-29 ('07) 28-50 ('69) 159. 99-60 ('08) 63-94-1 ('74) 79. 49-30 ('07) 29-50 ('69) 159. 99-60 ('08) 65-95 ('80) 80. 50-30 ('07) 30-50 ('69, '80) 161. 99-61 ('08) 66-94-1 ('74) 81. 50-31 ('05, '07) 30-51 ('69, '80) 162. 100-62 ('08) 67-95 ('68)	71.	45-26	('07)	25-46	('61, '69, '80)	152.	95-57	('02, '14)	61-90-1	('74)
74. 47-27 (°07) 26-48 (°69) 155. 96-59 (°02, '08, '14) 61-93-1 (°74) 75. 48-27 (°07) 27-48 (°69) 156. 97-59 (°08) 62-93-1 (°74) 76. 49-27 (°07) 28-48 (°61, '69, '80) 157. 97-60 (°08) 63-93-1 (°74) 77. 49-28 (°07) 28-49 (°69) 158. 98-60 (°08) 63-94-1 (°74) 78. 49-29 (°07) 28-50 (°69) 159. 99-60 (°08) 63-94-1 (°74) 79. 49-30 (°07) 29-50 (°69) 159. 99-61 (°08) 65-95 (°80) 80. 50-30 (°07) 30-50 (°69, '80) 161. 99-62 (°08) 66-94-1 (°74) 81. 50-31 (°05, '07) 30-51 (°69, '80) 162. 100-62 (°08) 67-95 (°68)					('61, '69)					
75. 48-27 ('07) 27-48 ('69) 156. 97-59 ('08) 62-93-1 ('74) 76. 49-27 ('07) 28-48 ('61, '69, '80) 157. 97-60 ('08) 63-93-1 ('74) 77. 49-28 ('07) 28-49 ('69) 158. 98-60 ('08) 63-94-1 ('74) 78. 49-29 ('07) 28-50 ('69) 159. 99-60 ('08) 64-94-1 ('74) 79. 49-30 ('07) 29-50 ('69) 160. 99-61 ('08) 65-95 ('80) 80. 50-30 ('07) 30-50 ('69, '80) 161. 99-62 ('08) 66-94-1 ('74) 81. 50-31 ('05, '07) 30-51 ('69, '80) 162. 100-62 ('08) 67-95 ('68)										
76. 49-27 ('07) 28-48 ('61, '69, '80) 157. 97-60 ('08) 63-93-1 ('74) 77. 49-28 ('07) 28-49 ('69) 158. 98-60 ('08) 63-94-1 ('74) 78. 49-29 ('07) 28-50 ('69) 159. 99-60 ('08) 64-94-1 ('74) 79. 49-30 ('07) 29-50 ('69) 160. 99-61 ('08) 65-95 ('80) 80. 50-30 ('07) 30-50 ('69, '80) 161. 99-62 ('08) 66-94-1 ('74) 81. 50-31 ('05, '07) 30-51 ('69, '80) 162. 100-62 ('08) 67-95 ('68)										
77. 49-28 (°07) 28-49 (°69) 158. 98-60 (°08) 63-94-1 (°74) 78. 49-29 (°07) 28-50 (°69) 159. 99-60 (°08) 64-94-1 (°74) 79. 49-30 (°07) 29-50 (°69) 160. 99-61 (°08) 65-95 (°80) 80. 50-30 (°07) 30-50 (°69, '80) 161. 99-62 (°08) 66-94-1 (°74) 81. 50-31 (°05, '07) 30-51 (°69, '80) 162. 100-62 (°08) 67-95 (°68)	76.	49-27	('07)	28-48	('61, '69, '80)	157.	97-60	('08)	63-93-1	(′74)
79. 49-30 ('07) 29-50 ('69) 160. 99-61 ('08) 65-95 ('80) 80. 50-30 ('07) 30-50 ('69, '80) 161. 99-62 ('08) 66-94-1 ('74) 81. 50-31 ('05, '07) 30-51 ('69, '80) 162. 100-62 ('08) 67-95 ('68)					('69)					
80. 50-30 ('07) 30-50 ('69, '80) 161. 99-62 ('08) 66-94-1 ('74) 81. 50-31 ('05, '07) 30-51 ('69, '80) 162. 100-62 ('08) 67-95 ('68)										
81. 50-31 ('05, '07) 30-51 ('69, '80) 162. 100-62 ('08) 67-95 ('68)										
163. — 68-94-1 (′74)			('05, '07)			162.			67-95	('68)
						163.			68-94-1	('74)

CLUB HISTORY DAY OF THE WEEK TOTALS



YEAR	MON.	TUE.	WED.	THU.	FRI.	SAT.	SUN.	RECORD
1961 1962	6-9 7-2	12-14 9-16	8-13 19-6	4-16 10-7	14-14 12-14	17-6 12-14	9-19 17-17	70-91 86-76
1962	7-2 7-7	9-16	15-19	5-11	8-16	14-11	17-17	70-91
1964	5-9	14-11	18-9	7-5	10-17	12-13	16-16	82-80
1965	8-8	14-8	13-18	4-8	14-12	14-11	8-22	75-87
1966	8-9	11-9	12-12	7-10	14-10	15-11	13-21	80-82
1967	11-8	11-19	13-7	2-5	18-8	11-16	18-14	84-77
1968	9-12	9-13	7-18	5-9	13-13	10-14	14-16	67-95
1969	10-5	9-16	13-13	5-8	11-19	10-14	13-16	71-91
1970	9-4	13-14	14-12	9-8	13-13	9-16	19-9	86-76
1971	6-9	11-11	11-13	8-15	14-11	12-12	14-15	76-86
1972	5-10	11-12	13-10	8-6	10-16	14-12	14-14	75-80
1973	9-4	11-13	17-8	7-13	11-14	14-12	10-19	79-83
1974	7-10	8-15	14-12	4-8	14-14	12-15	9-20	68-94
1975	7-9	9-15	11-13	9-5	8-18	14-15	14-14	72-89
1976	10-7	12-11	11-12	9-9	8-16	14-14	12-17	76-86
1977	9-10	11-11	10-12	7-9	12-14	10-16	15-16	74-88
1978	5-12	9-14	11-11	15-2	16-12	15-14	16-10	87-75
1979	11-5	10-14	11-15	8-9	13-12	20-6	15-13	88-74
1980	8-10	12-10	12-12	5-13	14-13	8-17	6-20	65-95
1981	9-6	9-8	7-9	6-4	6-10	6-12	8-10	51-59
1982	11-4	12-13	10-13	11-10	17-9	16-10	16-10	93-69
1983 1984	8-15 8-13	11-11 15-10	12-12 11-14	6-9 7-8	11-15 13-12	12-15 15-10	10-15 12-14	70-92 81-81
1984	8-13 11-9	10-12	12-12	7-8 10-8	13-12	15-10	18-8	90-72
1986	12-8	17-12	15-8	8-10	11-15	17-8	12-13	92-70
1987	9-12	13-11	15-8	6-10	9-17	11-15	12-13	75-87
1988	8-11	7-16	11-13	9-8	16-11	10-16	14-12	75-87
1989	8-10	13-10	14-11	9-10	16-10	13-13	18-7	91-71
1990	11-9	15-9	11-15	8-9	12-13	11-14	12-13	80-82
1991	10-9	15-10	11-12	10-7	7-19	15-11	13-13	81-81
1992	7-10	8-18	9-16	8-9	14-12	16-10	10-15	72-90
1993	4-12	9-15	13-12	7-11	12-15	13-13	13-13	71-91
1994	2-10	8-9	9-9	5-8	8-11	8-10	7-11	47-68
1995	9-8	12-9	8-14	11-6	11-11	11-11	16-8	78-67
1996	7-13	9-15	11-12	7-11	14-11	9-17	13-12	70-91
1997	10-8	13-11	10-14	9-10	14-11	14-12	14-12	84-78
1998	12-5	11-11	15-11	10-9	11-14	11-15	15-12	85-77
1999	6-11	11-15	12-13	9-8	12-13	9-18	11-14	70-92
2000	9-9	13-12	11-14	8-8	18-8	13-13	10-16	82-80
2001	5-4	8-16	11-14	16-10	12-13	10-16	13-14	75-87
2002	6-8	13-12	16-9	11-8	19-8	15-11	19-7	99-63
2003 2004	4-8 7-4	11-14 13-11	14-10 11-14	9-12 11-13	12-14 17-9	15-12 19-7	12-15 14-12	77-85 92-70
2004	12-4	12-13	12-13	11-13	17-9 18-7	16-11	14-12	95-67
2005	12-10	16-9	11-14	6-6	14-12	16-11	14-12	89-73
2007	10-7	13-12	12-13	10-7	18-9	16-10	15-10	94-68
2008	12-8	17-8	14-11	10-4	14-12	16-10	17-9	100-62
2009	11-6	14-12	13-12	12-5	15-11	14-12	18-7	97-65
2010	10-8	8-17	14-11	5-11	14-12	16-10	13-13	80-82
2011	8-12	15-10	13-12	8-5	14-12	14-13	14-12	86-76
2012	12-7	15-9	13-12	6-10	16-10	14-11	13-14	89-73
2013	4-14	9-15	11-13	12-6	14-11	19-8	9-17	78-84
2014	10-9	15-11	15-9	105	17-9	17-9	14-12	98-64
2015	10-10	16-9	14-11	8-7	16-9	12-15	9-16	85-77
2016	11-10	11-14	12-12	8-6	7-19	11-15	14-12	74-88
2017	6-9	18-7	13-12	5-14	9-17	15-11	14-12	80-82
2018	9-7	13-12	13-10	8-10	16-11	10-17	11-15	80-82
2019	5-11	14-12	10-11	8-12	8-18	15-12	12-14	72-90
2020	3-3	5-4	1-7	4-2	3-7	8-3	2-8	26-34
2021	9-10	11-15	10-12	10-8	10-17	14-12	13-11	77-85
Totals	493-510	702-716	721-717	480-511	819-753	793-733	778-810	4,812-4,838

🥑 🧭 @angels



CLUB HISTORY ANGELS MONTH BY MONTH TOTALS

YEAR	MARCH	APRIL	MAY	JUNE	JULY	AUG.	SEPT.	OCT.
1961	_	4-9	12-16	12-22	17-10	13-19	12-14	0-1
1962	_	7-9	17-11	17-13	16-13	18-14	11-16	_
1963 1964	_	11-10 6-7	11-17 10-22	19-12 19-12	12-19 19-12	8-18 14-15	9-15 12-11	 2-1
1964	_	6-7	18-17	9-17	14-14	14-15	12-11	2-1 1-1
1966	_	7-6	16-14	16-15	15-14	13-17	12-15	1-1
1967		8-9	10-14	20-11	17-14	11-16	17-11	1-1
1968		8-10	14-15	15-13	11-18	13-21	6-18	-
1969	_	6-10	8-19	11-18	15-14	15-12	16-16	0-2
1970	_	13-7	17-10	13-14	15-14	16-13	11-18	1-0
1971	_	12-11	11-16	12-18	17-11	11-16	13-14	_
1972	_	5-8	13-15	13-14	13-16	13-14	17-11	1-2
1973	_	9-8	15-12	15-15	10-19	12-14	18-15	_
1974	_	11-11	12-15	9-20	9-18	11-17	14-13	2-0
1975	_	12-8	10-18	13-17	12-16	15-14	10-16	_
1976	_	5-12	14-18	12-15	14-14	13-15	16-11	2-1
1977	_	9-13	15-10	12-12	11-18	14-15	12-19	1-1
1978	_	14-7	11-14	15-15	16-14	14-13	16-12	1-0
1979 1980		15-8 8-10	15-12 11-15	14-15 6-21	17-11 12-16	11-17 14-15	16-11 14-14	0-4
1980 1981	-	8-10 10-11	11-15 13-16	6-21 8-2	12-16	9-10	14-14 10-18	0-4 1-2
1981	=	15-7	16-11	8-2 14-12	13-14	17-12	15-13	3-0
1983	_	13-8	14-12	13-14	9-20	12-18	7-20	2-0
1984	_	15-11	11-14	15-12	12-14	13-16	15-14	_
1985	_	14-7	12-13	15-12	16-11	16-13	14-13	3-3
1986	_	13-8	10-17	17-10	15-11	19-10	17-10	1-4
1987	_	12-11	9-17	17-11	15-11	13-16	7-19	2-2
1988	_	10-13	9-19	15-11	19-8	15-14	7-20	0-2
1989		15-10	18-7	12-14	18-10	15-14	12-16	1-0
1990	_	8-11	15-14	15-13	12-16	16-12	12-15	2-1
1991 1992	_	10-10 11-10	16-11 10-17	15-12 11-17	11-15 14-13	11-18 13-16	15-13 10-16	3-2 3-1
1992	_	13-10	10-17	10-17	14-13	11-17	10-16	3-1 2-1
1994		9-16	14-13	10-17	11-17	3-6	10-16	2-1
1995	_	2-2	18-11	14-13	20-7	13-17	10-16	1-1
1996	_	13-12	13-14	15-14	10-16	11-18	8-17	
1997	_	12-12	16-12	13-15	19-9	14-15	10-15	_
1998	_	15-11	12-15	22-6	9-18	18-12	9-15	_
1999 2000		11-12	13-15	11-15	8-17	8-21	16-12	3-0
2000	_	13-13	14-13	14-12	16-12	11-15	14-14	0-1
2001	_	10-15	14-13	14-13	16-11	15-14	6-15	0-6
2002	0-1	11-13	19-7	17-12	16-10	18-11	18-9	
2003	0-1	13-13	13-13	14-13	12-15	14-15	11-15	0-0
2004 2005	_	13-10 13-11	17-10 17-11	11-16 17-9	15-12	19-8	15-13 19-9	2-1
2005		12-13	11-17	17-9	13-14 19-7	14-13 16-13	19-9	2-0 0-1
2007		15-11	18-11	17-14	12-12	18-11	14-14	0-1
2008	0-1	18-10	15-13	16-10	19-6	15-13	17-9	_
2009	_	9-12	16-12	17-9	19-7	17-12	16-12	3-1
2010	_	12-12	14-15	18-9	9-17	11-16	14-12	2-1
2011	1-0	14-12	14-16	13-12	17-10	14-13	13-13	_
2012	_	8-15	18-11	17-9	14-12	13-15 14-14	18-9	1-2
2013	_	9-17	16-13	14-13	9-15	14-14	16-12	_
2014	0-1	14-12	16-12	15-10	19-8	19-10	15-11	
2015 2016	_	11-11	16-13 13-15	14-13 8-19	14-10 15-11	10-19 12-16	18-9 14-13	2-2 1-1
2016	_	11-13 14-13	14-15	8-19 14-14	9-13	18-10	14-13	1-1
2017	2-1	14-13	14-15	14-14	9-13 11-13	18-10	14-13	1-0
2018	1-3	12-14	14-13	15-14	14-11	9-18	7-18	=
2020		-		-	2-6	10-18	14-20	
2021	_	12-12	12-18	15-11	13-11	14-15	9-17	2-1
TOTALS	4-8	655-631	828-843	839-800	827-778	823-891	770-846	56-51
NOTE: Bold	denotes hest recor	rd						

NOTE: Bold denotes best recor

ANGELS VS.	AMERICAN L	EAGUE DIVISIONS

VS. EAST			ST VS. CENTRAL					VS. WEST			
YEAR	HOME	ROAD	TOTAL	HOME	ROAD	TOTAL	HOME	ROAD	TOTAL		
1969	20-16	11-25	31-41				23-22	17-28	40-50		
1970	18-18	18-18	36-36				25-20	52-20	50-40		
1971	20-16	15-21	35-37				15-30	26-19	41-49		
1972		15-21	34-38				25-19	16-23	41-49		
1972	19-17	15-21									
1973	18-18	16-20	34-38				25-20	20-25	45-45		
1974	13-23	14-22	27-45				23-22	18-27	41-49		
1975	17-19	18-17	35-36				18-27	19-26	37-53		
1976	17-19	14-22	31-41				21-24	24-21	45-45		
1977	17-19	17-19	34-38				22-23	18-27	40-50		
1978	20-16	15-21	35-37				30-15	22-23	52-38		
1979	25-17	16-26	41-43				24-15	23-16	47-31		
1980	9-33	16-24	25-57				21-18	19-20	40-38		
1981	19-13	13-14	32-27				7-15	12-17	19-32		
1982	23-19	21-21	44-40				29-10	20-19	49-29		
1983											
	20-22	18-24	38-46				15-24	17-22	32-46		
1984	19-23	23-19	42-42				18-21	21-18	39-39		
1985	28-14	17-25	45-39				21-16	24-17	45-33		
1986	23-20	21-20	44-40				27-12	21-18	48-30		
1987	20-22	16-26	36-48				18-21	21-18	39-39		
1988	19-23	20-22	39-45				16-23	20-19	36-42		
1989	30-12	20-22	50-34				22-17	19-20	41-37		
1990	23-19	19-23	42-42				19-20	19-20	38-40		
1991	23-19	21-21	44-40				17-22	20-19	37-41		
1992	24-18	14-28	38-46				17-22	17-22	34-44		
1993	24-18	12-30	36-48				20-19	15-24	35-43		
1994	8-18	11-13	19-31	9-13	8-7	17-20	6-9	5-8	11-17		
1995				13-11	18-7		13-7	6-13			
	13-15	15-14	28-29			31-18			19-20		
1996	19-12	11-19	30-31	16-15	9-21	25-36	8-11	7-13	15-24		
1997	16-12	9-18	25-30	17-11	13-14	30-25	12-5	13-5	25-11		
1998	13-15	14-13	27-28	13-14	16-12	29-26	10-8	9-9	19-17		
1999	11-15	9-21	20-36	13-15	11-13	24-28	11-7	9-9	20-16		
2000	17-13	11-14	28-27	13-10	12-16	25-26	9-10	8-11	17-21		
2001	10-9	14-8	24-17	15-9	9-12	24-21	9-20	8-21	17-41		
2002	15-7	13-6	28-13	15-6	15-9	30-15	18-11	12-17	30-28		
2003	7-14	8-16	15-30	17-6	9-9	26-15	15-14	10-19	25-33		
2004	14-8	11-10	25-18	13-8	15-7	28-15	15-14	17-12	32-26		
2005	12-8	7-14	19-22	15-10	15-7	30-17	16-11	18-11	34-22		
2006	16-8	10-11	26-19	10-9	14-9	24-18	15-14	17-11	32-25		
2007	14-5	12-13	26-18	14-10	8-11	22-21	18-11	14-14	32-25		
2008	18-6	12-10	30-16	11-8	13-9	24-17	17-12	19-9	36-21		
2008	15-6	11-11	26-17	11-8	13-9	24-17	17-12	16-12	30-21		
2009				14-8 10-13							
2010	7-14	8-13	15-27		9-13	19-26	21-7	14-15	35-22		
2011	8-11	13-12	21-23	14-9	11-9	25-18	16-14	11-16	27-30		
2012	13-11	9-9	22-20	15-5	10-15	25-20	12-16	18-11	30-27		
2013	10-8	8-8	18-16	7-9	11-5	18-14	17-20	15-24	32-44		
2014	8-8	11-6	19-14	14-2	10-7	24-9	24-15	19-18	43-33		
2015	9-7	7-9	16-16	11-6	6-11	17-17	24-14	20-18	44-32		
2016	6-11	7-10	13-21	11-4	6-11	17-15	18-21	17-20	35-41		
2017	9-7	10-6	19-13	7-11	4-12	11-23	20-17	19-20	39-37		
2018	6-11	5-10	11-21	12-5	10-7	22-12	19-18	18-21	37-39		
						13-15					
2019	7-10	10-8	17-18	6-10	7-8		17-21	13-25	30-46		
2020							13-8	6-13	19-21		
2021	9-8	7-9	16-17	12-5	9-7	21-12	14-24	15-23	29-47		
TOTALS	818-750	693-862	1511-1612	337-242	291-277	628-519	929-871	893-936	1805-1818		

CLUB HISTORY ANGELS AWARD WINNERS



A.L. Rookie of the Year

1993—Tim Salmon 2012—Mike Trout

2018—Shohei Ohtani



2012 A.L. Rookie of the Year Mike Trout & 2018 A.L. Rookie of the Year Shohei Ohtani

A.L. Cy Young

1964—Dean Chance 2005—Bartolo Colon



2005 A.L. Cy Young - Bartolo Colon

A.L. Comeback Player of the Year

1970—Clyde Wright (Sporting News)

1986—John Candelaria (Sporting News) 1986—Rick Burleson (UPI)

1989—Bert Blyleven (Sporting News & UPI)

1990—Dave Winfield (Sporting News) 2002—Tim Salmon (Sporting News)



2002 A.L. Comeback Player of the Year -Tim Salmon

A.L. Most Valuable Player

1979-Don Baylor 2004-Vladimir Guerrero 2014-Mike Trout

2016-Mike Trout 2019-Mike Trout 2021—Shohei Ohtani



Angels MVP winners: Vladimir Guerrero (2004), Don Baylor (1979) & Mike Trout (2014, 2016 and 2019)

A.L. Batting Champion

1970—Alex Johnson



1970 AL Batting Champ - Alex Johnson

A.L. Relief Pitcher of the Year

1967-Minnie Rojas (Fireman of the Year)

1991—Bryan Harvey

2006—Francisco Rodriguez

2008-Francisco Rodriguez



2008 A.L. Relief Pitcher of the Year -Francisco Rodriguez

2022 **A**

CLUB HISTORY ANGELS AWARD WINNERS

EXECUTIVE OF THE YEAR

1962—Fred Haney (UPI)




1962 Executive of the Year - Fred Haney

MANAGER OF THE YEAR

1962-Bill Rigney (AP & UPI)

2002—Mike Scioscia (BBWAA & Sporting News) 2009—Mike Scioscia (BBWAA & Sporting News)

2014—Mike Scioscia (Sporting News)



2009 A.L. Manager of the Year - Mike Scioscia

RAWLINGS GOLD GLOVE WINNERS

1964—Vic Power, 1b **1966**—Bobby Knoop, 2b **1967**—Bobby Knoop, 2b

Jim Fregosi, ss 1968—Bobby Knoop, 2b 1970—Jim Spencer, 1b

1972—Ken Berry, of 1978—Rick Miller, of

1982—Bob Boone, c 1985—Garv Pettis, of

1986—Gary Pettis, of & Bob Boone, c

1987—Bob Boone, c 1988—Bob Boone, c & Devon White, of

1989—Devon White, of 1991—Mark Langston, p 1992—Mark Langston, p

1993—Mark Langston, p 1994—Mark Langston, p 1995—Mark Langston, p

J.T. Snow, 1b 1996—J.T. Snow, 1b 1997—Jim Edmonds, of 1998—Jim Edmonds, of 2000—Darin Erstad, of 2002—Darin Erstad, of &

Bengie Molina, c **2003**—Bengie Molina, c

2004—Darin Erstad, 1b 2007—Orlando Cabrera, ss 2008—Torii Hunter, of

2009—Torii Hunter, of 2011—Erick Aybar, ss 2015—Kole Calhoun. of 2017—Martin Maldonado, c Andrelton Simmons, ss 2018—Andrelton Simmons, ss #lan Kinsler. inf

2020—Griffin Canning, p

- Traded by Angels to Boston in July



2020 Gold Glove Winner -Griffin Canning



2021 Silver Slugger Winner - Shohei Ohtani

LOUISVILLE SILVER SLUGGER AWARD

1981—Rick Burleson, ss & Bobby Grich, 2b

1982—Doug DeCinces, 3b & Reggie Jackson, of 1990—Lance Parrish, c

1995—Tim Salmon, of 2000—Darin Erstad, of & Troy Glaus, inf 2001—Troy Glaus, inf 2002—Garret Anderson, of

2003—Garret Anderson, of 2004—Vladimir Guerrero, of 2005—Vladimir Guerrero, of

2006—Vladimir Guerrero, of 2007—Vladimir Guerrero, of 2009—Torii Hunter, of 2012—Mike Trout, of 2013—Mike Trout, of 2014—Mike Trout, of

2015—Mike Trout, of 2016—Mike Trout, of 2017—#Justin Upton, of

2018—Mike Trout, of 2019—Mike Trout, of 2020—Mike Trout, of 2021—Shoehi Ohtani, dh

- Acquired by Angels from Detroit in August

ANGELS AWARD WINNERS



ALL-MLB TEAM SELECTIONS

YEAR	PLAYER	POSITION	YEAR	PLAYER	POSITION
2019	Mike Trout	Outfield (First team)	2021	Shohei Ohtani	Designated Hitter (First team);
2020	Mike Trout	Outfield (First team)			Starting Pitcher (Second team)
				Raisel Iglesias	Relief Pitcher (Second team)

	TOPPS ROOKIE ALL-STAR SELECTIONS							
YEAR	PLAYER	POSITION	YEAR	PLAYER	POSITION	YEAR	PLAYER	POSITION
1961	Lee Thomas	Outfield	1979	Mark Clear	Pitcher	1995	Garret Anderson	Outfield
1962	Bob Rodgers	Catcher	1986	Wally Joyner	First Base	1997	Jason Dickson	Pitcher
1962	Dean Chance	Pitcher	1987	Devon White	Outfield	2000	Adam Kennedy	Second Base
1965	Paul Schaal	Third Base	1988	Bryan Harvey	Pitcher	2000	Bengie Molina	Catcher
1965	Jose Cardenal	Outfield	1989	Jim Abbott	Pitcher	2001	Shawn Wooten	Catcher
1965	Marcelino Lopez	Pitcher	1993	Tim Salmon	Outfield	2011	Mark Trumbo	First Base
1974	Frank Tanana	Pitcher	1993	J.T. Snow	First Base	2012	Mike Trout	Outfield
1975	Jerry Remy	Second Base	1994	Brian Anderson	Pitcher	2018	Shohei Ohtani	RHP/DH

19/5	Jerry Kemy	Second Base 1994	Brian Anderson	Pitcher 201	8 Shonei Ontani KHP/DH
	BBW	AA AWARD WINNE	RS - LOCAL CHAP	TER (PRESENTED	1961-2018)
YEAR	MVP	ROOKIE	YEAF	MVP	ROOKIE
1961	Ken McBride	Lee Thomas	1989	Bert Blyleven	Jim Abbott
1962	Leon Wagner	Bob Rodgers	s 1990	Lance Parrish	Lee Stevens
1963	Albie Pearson	Charlie Dees	s 1991	Bryan Harvey	Ron Tingley
1964	Dean Chance	Bobby Knoo	p 1992	Luis Polonia	Gary DiSarcina
1965	Jim Fregosi	Marcelino L	opez 1993	Chili Davis	Tim Salmon
1966	Bobby Knoop	Jay Johnstor	ne 199 4	Chili Davis	Brian Anderson
1967	Jim Fregosi	Rick Clark	1995	Tim Salmon	Garret Anderson
1968	Tom Satriano	Andy Messe	rsmith 1996	Chili Davis	Darin Erstad
1969	Jim Fregosi	Ken Tatum	1997	Tim Salmon	Jason Dickson
1970	Jim Fregosi &	Dave LaRoch			
	Alex Johnson		1999		
1971	Sandy Alomar	Lloyd Allen	2000		Bengie Molina
1972	Bob Oliver	Lee Stanton			
1973	Frank Robinsor	,	2002		
1974	Nolan Ryan	Frank Tanan			
1975	Lee Stanton &	Jerry Remy	2004		
	Frank Tanana		2005		
1976	Frank Tanana	Paul Hartzel			
1977	Bobby Bonds	Rance Mulli			- 00
1978	Don Baylor	Carney Lans			
1979	Don Baylor	Mark Clear	2009		
1980	Jason Thompso				
1981	Bobby Grich	Mike Witt	2011		
1982	Doug DeCinces		2012		Mike Trout
1983	Bob Boone	Daryl Sconie			J.B. Shuck
1984	Brian Downing	Ron Romani			Matt Shoemaker
1985	Donnie Moore	Stewart Clib			Andrew Heaney
1986	Mike Witt	Wally Joyne			Jett Bandy
1987	Wally Joyner	Devon Whit			Parker Bridwell
1988	Chili Davis	Bryan Harve	ey 201 8	Mike Trout	Shohei Ohtani



1975 & 1976 BBWAA Team MVP -Frank Tanana



1993 BBWAA Team Rookie of the Year -Tim Salmon





CLUB HISTORY ANGELS AWARD WINNERS

ANGELS MOST VALUABLE PLAYER AWARD

Awarded by vote of the players to the Angel(s) who most truly exemplifies the qualities of inspirational leadership, sportsmanship and professional ability.

			-		
1962	_	Billy Moran	1984	_	Juan Beniquez &
1963	_	Jim Fregosi			Brian Downing
1964	_	Bobby Knoop	1985	_	Donnie Moore
1965	_	Bobby Knoop	1986	_	Mike Witt
1966	_	Bobby Knoop	1987	_	Wally Joyner
1967	_	Don Mincher	1988	_	Bob Boone &
1968	_	Bobby Knoop			Johnny Ray
1969	_	Jim Fregosi	1989	_	Bert Blyleven &
1970	_	Jim Fregosi			Chili Davis
1971	_	Ken McMullen	1990	_	Chuck Finley
1972	_	Bob Oliver &	1991	_	Jim Abbott &
		Vada Pinson			Bryan Harvey
1973	_	Nolan Ryan	1992	_	Luis Polonia
1974	_	Nolan Ryan	1993	_	Mark Langston 8
1975	_	Mickey Rivers			Tim Salmon
1976	_	Jerry Remy	1994	_	Chili Davis
1977	_	Bobby Bonds	1995	_	Tim Salmon
1978	_	Don Baylor	1996	_	Troy Percival
1979	_	Don Baylor	1997	_	Tim Salmon
1980	_	Bobby Grich &	1998	_	Gary DiSarcina
		Jason Thompson	1999	_	Garret Anderson
1981	_	Rick Burleson	2000	_	Darin Erstad
1982	_	Doug DeCinces	2001	_	Garret Anderson
1983	_	Bob Boone	2002	_	Garret Anderson

2003 Garret Anderson 2004 Vladimir Guerrero Bartolo Colon & 2005 Chone Figgins 2006 Vladimir Guerrero 2007 -Vladimir Guerrero 2008 -Francisco Rodriguez 2009 Kendrys Morales 2010 Torii Hunter 2011 Mark Trumbo 2012 -Mike Trout 2013 Mike Trout 2014 Mike Trout 2015 Mike Trout 2016 Mike Trout 2017 Andrelton Simmons & Mike Trout 2018 Mike Trout 2019 Mike Trout 2020 Mike Trout

Shohei Ohtani

2021



In 2021, Shohei Ohtani became the first player to win both the Angels MVP Award and Nick Adenhart Award in the same season

NICK ADENHART PITCHER OF THE YEAR AWARD

This annual award was established in 2009 in memory of Angels pitcher Nick Adenhart. On Apr. 8, 2009, Adenhart, 22, along with Courtney Stewart, Henry Pearson and Jon Wilhite were in a terrible traffic accident. Adenhart, Stewart and Pearson were killed and Wilhite was seriously injured. The accident happened shortly after Adenhart, a native of Silver Springs, MD, pitched a masterful six innings against Oakland (6 IP, 7 H, 0 R, 3 BB, 5 SO), leaving with a 4-0 lead before a late-inning rally resulted in a 6-4 Angels defeat.

The award is given to the Angels' pitcher whose Major League performance is selected by his teammates as the most outstanding throughout the course of the regular season

tile re	guiai	season.			
2009	_	Jered Weaver	2016	_	Matt Shoemaker
2010	_	Jered Weaver	2017	_	Yusmeiro Petit
2011	_	Jered Weaver	2018	_	Andrew Heaney
2012	_	Jered Weaver	2019	_	Hansel Robles
2013	_	C.J. Wilson	2020	_	Dylan Bundy
2014	_	Garrett Richards	2021	_	Shoehi Ohtani
2015	_	Huston Street			



A.L. WEEKLY & MONTHLY AWARDS



PLAYER OF THE WEEK

2021 - MAX STASSI (June 7-13); SHOHEI OHTANI (June 14-20); SHOHEI OHTANI (June 28-July 4): DAVID FLETCHER (July 5 -11)

2019 — MIKE TROUT (April 1-7); MIKE TROUT (June 17-23)

2018 — SHOHEI OHTANI (April 2-8); SHOHEI OHTANI (Sept. 3-9)

2016 — MATT SHOEMAKER (July 11-17)

2015 - MIKE TROUT (July 6-12)

2014 — MIKE TROUT (July 7-13); JOSH HAMILTON (Mar. 31-Apr. 6)

2013 — CHRIS IANNETTA (Sept. 15-29)

2012 — JERED WEAVER (Apr. 30-May 6); TORII HUNTER/MIKE TROUT (June 4-10);

ALBERT PUJOLS (July 30-Aug. 5) 2011 - DAN HAREN (Apr. 11-17); ERVIN SANTANA (July 25-31);

ERICK AYBAR (Sept. 12-18) 2010 — KENDRYS MORALES (Apr. 19-25); BOBBY ABREU (Aug. 9-16)

2009 - KENDRYS MORALES (July 27-Aug. 2)

2008 — FRANCISCO RODRIGUEZ (Aug. 18-24)

2007 - VLADIMIR GUERRERO (Apr. 2-8)

2005 — VLADIMIR GUERRERO (Aug. 9-15)

2004 — JOSE GUILLEN (May 3-9); ADAM KENNEDY (Aug. 23-29); VLADIMIR GUERRERO (Sept. 27-Oct. 3)

2003 - SCOTT SPIEZIO (May 12-18); TROY GLAUS (May 19-25); GARRET ANDERSON (July 7-12)

2001 - TROY GLAUS (Sept. 21-30)

2000 - MO VAUGHN (May 8-14); DARIN ERSTAD (May 22-28); DARIN ERSTAD (July 3-9); TIM SALMON (July 31-Aug. 6); TIM SALMON (Aug. 21-27)

1999 - TIM SALMON (Apr. 12-18); MO VAUGHN (May 10-16); TROY GLAUS (May 31-June 6)

1998 - DARIN ERSTAD (June 8-14); TIM SALMON (Aug. 3-9)

1997 — JIM EDMONDS (May 12-18); CHUCK FINLEY (July 28-Aug. 3)

1996 - CHUCK FINLEY (July 22-28)

1995 - JIM EDMONDS (June 12-18); JIM EDMONDS (July 17-23)

1994 — TIM SALMON (May 15-21)

1993 - J.T. SNOW (Apr. 19-25); J.T. SNOW (Sept. 27-Oct. 3)

1992 - JUNIOR FELIX (Apr. 27-May 3)

1991 - DAVE WINFIELD (Apr. 8-14); WALLY JOYNER (May 13-19); DAVE WINFIELD (May 27-June 2)

1990 — BRIAN DOWNING (Aug. 6-12)

1989 — BERT BLYLEVEN (Apr. 10-16); CHILI DAVIS (July 31-Aug. 6)

1988 - JOHNNY RAY (Apr. 18-24): MIKE WITT (June 13-19): CHILI DAVIS (July 4-10); WALLY JOYNER (July 25-31)

1987 — WALLY JOYNER (Apr. 20-26); MIKE WITT (June 1-7)

1986 — DON SUTTON (June 16-22); DOUG DeCINCES (Aug. 4-10)

1985 - ROD CAREW (July 29-Aug. 4)

1984 — BOBBY GRICH (Sept. 10-16); MIKE WITT (Sept. 23-30)

1983 - ROD CAREW (May 2-8)

1982 - DOUG DeCINCES (Aug. 2-8)

1980 - MARK CLEAR (June 30-July 6); JASON THOMPSON (July 21-27)

1979 - NOLAN RYAN (Apr. 16-22); DON BAYLOR (July 2-8); DAN FORD (Aug. 6-12)

1977 — JOE RUDI (Apr. 7-11)

1975 - NOLAN RYAN (Apr. 7-13); NOLAN RYAN (May 12-18); NOLAN RYAN (May 27-June 1); LEE STANTON (June 8-15); FRANK TANANA (July 14-20)

1974 — ELLIE RODRIGUEZ (May 29-June 4); NOLAN RYAN (Aug. 14-20); NOLAN RYAN (Sept. 25 -Oct. 1)

PLAYER/PITCHER OF THE MONTH

2021 — SHOHEI OHTANI (June); SHOHEI OHTANI (July)

2018 - MIKE TROUT (Sept.)

2017 - MIKE TROUT (Apr.)

2015 - MIKE TROUT (July); ALBERT PUJOLS (June)

2014 — MATT SHOEMAKER (Aug.); MIKE TROUT (June)

2013 — JASON VARGAS (May)

2012 - MIKE TROUT (July)

2011 — JERED WEAVER (Apr.)

2009 - BOBBY ABREU (July); KENDRYS MORALES (Aug.)

2008 - JOHN LACKEY (June)

2006 - JOHN LACKEY (July)

2005 — BARTOLO COLON (Aug.)

2004 - VLADIMIR GUERRERO (Sept.)

1998 — CHUCK FINLEY (Apr.)

1997 — TIM SALMON (July); CHUCK FINLEY (July)

1995 — GARRET ANDERSON (July)

1990 - CHUCK FINLEY (July)

1989 — CHUCK FINLEY (May)

1988 - CHILI DAVIS (July)

1987 — BRIAN DOWNING (Apr.)

1986 - MIKE WITT (Aug.); DOUG DeCINCES (Aug.)

1983 — ROD CAREW (May)

1982 — GEOFF ZAHN (Apr.); DOUG DeCINCES (Aug.)

1980 — ROD CAREW (June)

1979 - DON BAYLOR (May); DON BAYLOR (July)

1978 — FRANK TANANA (Apr.)

1977 — FRANK TANANA (May)

1976 - NOLAN RYAN (Sept.); FRANK TANANA (Sept.)

1974 — NOLAN RYAN (Aug.)

ROOKIE OF THE MONTH

2020 - JARED WALSH (Sept.)

2018 — SHOHEI OHTANI (Apr.): SHOHEI OHTANI (Sept.)

2015 — ANDREW HEANEY (July)

2014 — MATT SHOEMAKER (Aug.)

2012 - MIKE TROUT (May); MIKE TROUT (June); MIKE TROUT (July); MIKE TROUT (Aug.)

2004 - ROBB QUINLAN (July)

RELIEVER OF THE MONTH

2021 — RAISEL IGLESIAS (July)

2020 - MIKE MAYERS (Sept.)

2008 - FRANCISCO RODRIGUEZ (June)

2006 — FRANCISCO RODRIGUEZ (Aug.)







CLUB HISTORY ANGELS IN THE ALL-STAR GAME

ANGELS ALL-STAR SELECTIONS

1961 — Ryne Duren, first game; Ken McBride, both games
1962 — Leon Wagner★, Billy Moran★, Lee Thomas, both
games; Bill Rigney (coach), Ken McBride, second game.
1963 — Ken McBride★, Leon Wagner★, Albie Pearson★

1964 — Dean Chance★. Jim Fregosi★

1965 - Bob Lee

1966 — Bobby Knoop★, Jim Fregosi

1967 - Jim McGlothlin, Don Mincher, Jim Fregosi, Bill Rigney

1968 — Jim Fregosi★

1969 - Jim Fregosi

1970 — Sandy Alomar, Jim Fregosi, Alex Johnson, Clyde Wright, Lefty Phillips (coach)

1971 - Andy Messersmith 1972 - Nolan Ryan

1973 - Nolan Ryan, Bill Singer

1974 — Dave Chalk, Frank Robinson, Dick Williams (manager), Whitey Herzog (coach), Freddie Frederico (trainer)

1975 - Dave Chalk, Nolan Ryan

1976 - Frank Tanana

1977 — Frank Tanana, Dave LaRoche, Nolan Ryan

1978 - Frank Tanana

1979 — Rod Carew, Bobby Grich, Brian Downing, Don Baylor★, Nolan Ryan★, Mark Clear

1980 — Rod Carew★, Bobby Grich, Bob Clear (coach)

1981 — Rod Carew★, Fred Lynn, Rick Burleson, Ken Forsch, Jimmie Reese (coach)

1982 — Rod Carew★★★, Reggie Jackson★ Fred Lynn★, Bobby Grich★

1983 — Rod Carew★, Reggie Jackson★, Fred Lynn★, Doug DeCinces, Bob Boone

1984 — Rod Carew★, Reggie Jackson★, Rick Smith (trainer)

1985 - Donnie Moore

1986 — Wally Joyner★, Mike Witt

1987 - Mike Witt 1988 - Johnny Ray

1989 - Chuck Finley, Devon White, Doug Rader (coach), Marcel Lachemann (coach), Rick Smith (trainer)

1990 — Chuck Finley, Lance Parrish

1991 — Bryan Harvey, Mark Langston

1992 — Mark Langston, Jimmie Reese (honorary captain), Rick Turner (bullpen catcher), Ned Bergert (trainer)

1993 — Mark Langston★

1994 — Chili Davis

1995 — Gary DiSarcina, Jim Edmonds, Chuck Finley, Lee Smith

1996 - Chuck Finley, Troy Percival

1997 — Jason Dickson, Rick Smith (trainer) 1998 — Darin Erstad, Trov Percival

1999 - Troy Percival

2000 - Darin Erstad, Troy Glaus

2001 — Troy Glaus, Troy Percival

2002 - Garret Anderson, Mike Scioscia (coach), Ned Bergert (trainer)

2003 -Garret Anderson★,Troy Glaus★, Brendan Donnelly, Mike Scioscia (manager), Joe Maddon (coach), Buddy Black (coach), Mickey Hatcher (coach), Ron Roenicke (coach), Alfredo Griffin (coach), Orlando Mercado (coach)

2004 -Vladimir Guerrero★, Francisco Rodriguez, Ned Bergert (trainer)

2005 — Garret Anderson, Bartolo Colon, Vladimir Guerrero★

2006 — Vladimir Guerrero★

2007 — Vladimir Guerrero★, Francisco Rodriguez, John Lackey. 2008 — Joe Saunders, Ervin Santana, Francisco Rodriguez.

2009 - Brian Fuentes, Torii Hunter, Chone Figgins

2010 - Torii Hunter, Jered Weaver, Mike Scioscia (coach), Ned Bergert (trainer)

2011 — Howie Kendrick, Jordan Walden, Jered Weaver

2012 - Mike Trout, Mark Trumbo, C.J. Wilson, Jered Weaver

2013 - Mike Trout★

2014 - Mike Trout★, Erick Aybar

2015 — Mike Trout★ Albert Pujols★★, Hector Santiago, Adam Nevala (trainer)

Mike Trout★, Yoichi Terada (trainer)

2017 - Mike Trout★★★

2018 - Mike Trout★

2019 - Mike Trout★, Tommy La Stella

2020 - All-Star Game Cancelled 2021 — Shohei Ohtani★ (DH & SP), Mike Trout★★★, Jared

★ Elected as starter

★★ Elected as reserve but replaced injured starter

★★★ Elected as starter but replaced due to injury

TED WILLIAMS ALL-STAR GAME MVP

1962 (2)—Leon Wagner (Wrigley Field, Chicago) 1983—Fred Lynn (Comiskey Park, Chicago)

2003—Garret Anderson (U.S. Cellular Field, Chicago)

2014—Mike Trout (Target Field, Minnesota)

2015—Mike Trout (Great American Ball Park, Cincinnati)

HOME RUN DERBY PARTICIPANTS

1986—Wally Joyner (The Astrodome, Houston)

2001—Troy Glaus (SAFECO Field, Seattle)

2003—Garret Anderson (U.S. Cellular Field, Chicago)★

2007—Vladimir Guerrero (AT&T Park, San Francisco) ★

2012—Mark Trumbo (Kauffman Stadium, Kansas City)

2015—Albert Pujols (Great American Ball Park, Cincinnati)

2021—Shohei Ohtani (Coors Field, Denver)

★ Won contest

ANGELS ALL-STAR GAME BESTS

Single Game Bests Career Bests (with Angels only) GAMES Mike Trout (2012-18) - did not play in HITS Garret Anderson, 2006 2017 due to ini Leon Wagner, 1962 STARTS Mike Trout (2013-18) - named starter RUNS 3 times; last, Mike Trout, 2015 2 in 2017 & 2021 but missed game due to injury RBI Fred Lynn, 1983 HITS 7 -Mike Trout HR 6 times; last, Mike Trout, 2018 RRI 5 Fred Lynn M. Trout (2015 & '18), HR Mike Trout, 2015 SB 1 -V. Guerrero (2006), Rod Carew, 1980 G. Anderson (2003), F. Lynn (1983), IP Dean Chance, 1964 L. Wagner (1962) Ken McBride, 1963 Nolan Ryan SO SO 4 - Chuck Finley, 1996 5 Chuck Finley

CLUB HISTORY

LOW HIT GAMES BY ANGELS

NO-HITTERS (9)

- 1. Bo Belinsky, vs. Baltimore, May 5, 1962 (2-0)
- 2. Clyde Wright, vs. Oakland, July 3, 1970 (4-0)
- 3. Nolan Ryan, at Kansas City, May 15, 1973 (3-0)
- 4. Nolan Ryan, at Detroit, July 15, 1973 (6-0)
- 5. Nolan Ryan, vs. Minnesota, Sept. 28, 1974 (4-0)
- 6. Nolan Ryan, vs. Baltimore, June 1, 1975 (1-0)
- 7. Mike Witt, at Texas, Sept. 30, 1984 (1-0, perfect game)
- 8. Ervin Santana, at Cleveland, July 27, 2011 (3-1)
- 9. Jered Weaver, vs. Minnesota, May 2, 2012 (9-0)

COMBINED NO-HITTERS (3)

- 1. Mark Langston-Mike Witt, vs. Seattle, Apr. 11, 1990 (1-0)
- 2. Jered Weaver-Jose Arredondo, at LAD, June 28, 2008 (0-1) *
- 8-inning unofficial no-hitter.
- Taylor Cole-Felix Pena, vs. Seattle, July 12, 2019 (13-0)

ONE-HITTERS (19)

- 1. Dean Chance, at Minnesota, Sept. 10, 1962 (5-0)
- 2. Bob Turley, at Chicago, June 12, 1963 (5-0)
- 3. Nolan Ryan, vs. Boston, July 9, 1972 (3-0)
- 4. Nolan Ryan, vs. New York, Aug. 29, 1973 (5-0)
- 5. Nolan Ryan, vs. Texas, June 27, 1974 (5-0)
- 6. Andy Hassler, vs. Chicago, Sept. 8, 1974 (0-1)
- 7. Nolan Ryan, vs. Seattle, Apr. 15, 1977 (7-0) 8. Nolan Ryan, vs. Cleveland, May 5, 1978 (5-0)
- 9. Chris Knapp, at Toronto, Sept. 3, 1978 (3-1)
- 10. Nolan Ryan, vs. New York, July 13, 1979 (6-1)
- 11. Bruce Kison, at Minnesota, Apr. 23, 1980 (17-0)
- 12. Kirk McCaskill, at Texas, June 25, 1986 (7-1)
- 13. Willie Fraser, vs. Seattle, Aug. 10, 1988 (2-1)
- 14. Kirk McCaskill, vs. Toronto, Apr. 28, 1989 (9-0)
- 15. Chuck Finley, at Boston, May 26, 1989 (5-0)
- 16. John Lackey, at Oakland, July 7, 2006 (3-0) 17. Dan Haren, vs. Cleveland, Apr. 12, 2011 (2-0)
- 18. Ervin Santana, vs. Arizona, June 16, 2012 (2-0)
- 19. Andrew Heaney, vs. Kansas City, June 5, 2018 (1-0)



Ellie Rodriguez and Nolan Ryan

COMBINED ONE-HITTERS (14)

- 1. Ken McBride-Julio Navarro, at Washington, Apr. 13, 1964 (4-0, Opening Day)
- Rick Clark-Clyde Wright, vs. Baltimore, Aug. 20, 1968 (7-2)
- Bill Harrelson-Andy Messersmith, at New York, Aug. 27, 1968 (2-0) Frank Tanana-Don Kirkwood, vs. Oakland, Apr. 26, 1975 (1-0)
- Bartolo Colon-Francisco Rodriguez-Troy Percival, vs. Texas, July 27, 2004 (2-0)
- Matt Palmer-Darren Oliver-Jose Arredondo-Kevin Jepsen-Rafael Rodriguez, vs. Texas, Sept. 30, 2009 (5-0)
- 7. Jerome Williams-Jordan Walden, vs. Cleveland, Sept. 7, 2011 (2-1)
- C.J. Wilson-Ernesto Frieri, at Oakland, May 22, 2012 (5-0)
- 9. Garrett Richards-Joe Smith-Ernesto Frieri, at Seattle. Apr. 9, 2014 (2-0)
- 10. Matt Shoemaker-Mike Morin-Jason Grilli, at Boston, Aug. 21, 2014 (2-0)
- 11. C.J. Wilson-Joe Smith-Huston Street, vs. Seattle, Sept. 17, 2014 (5-0)
- 12. Garrett Richards-Fernando Salas-Joe Smith-Huston Street vs. Houston, May 10, 2015 (3-1)
- 13. Alex Meyer-David Hernandez-Jose Álvarez vs. Washington, July 19, 2017 (7-0)
- 14. Garrett Richards-Jim Johnson-Blake Parker-Blake Wood vs. Cleveland, Aug. 4, 2018 (13-2)

LOW HIT GAMES VS. ANGELS

NO-HITTERS (6)

- 1. Earl Wilson, at Boston, June 26, 1962 (2-0)
- 2. Dennis Eckersley, at Cleveland, May 30, 1977 (1-0)
- 3. Bert Blyleven, Texas, at Anaheim, Sept. 22, 1977 (6-0)
- 4. Joe Cowley, Chicago, at Anaheim, Sept. 19, 1986 (7-1)
- 5. Kenny Rogers, at Texas, July 28, 1994 (4-0, perfect game)
- 6. Eric Milton, at Minnesota, Sept. 11, 1999 (7-0)

COMBINED NO-HITTERS (1)

1. Vida Blue-Glenn Abbott-Paul Lindblad-Rollie Fingers, at Oakland, Sept. 28, 1975 (5-0)

COMBINED ONE-HITTERS (12)

- 1. Whitey Ford-Jim Coates-Buddy Daley-Bob Turley, at New York, May 22, 1962 (2-1, 12 inn.)
- 2. Mike Paul-Gary Kroll-Jack Hamilton-Stan Williams, at Cleveland, June 8, 1969 (3-2)
- 3. Marty Pattin-Steve Mingori, at Kansas City, June 26, 1976 (3-0)
- 4. Gary Beare-Sam Hinds-Bill Castro, at Milwaukee, June 18, 1977 (4-2)
- Ross Baumgarten-Randy Scarbery, at Chicago, May 25, 1979 (6-1)
- 6. Joe Niekro-Al Holland, New York, at Anaheim, June 4, 1986 (11-0)
- 7. John Burkett-Jeff Zimmerman-John Wetteland, vs. Texas, June 29, 1999 (5-0)
- 8. Freddy Garcia-Neal Cotts, vs. Chicago (A.L.), Sept. 13, 2006 (9-0)
- 9. Anthony Swarzak-Matt Capps-Alex Burnett, at Minnesota, May 28, 2011 (1-0)
- 10. Justin Verlander-Jose Valverde, at Detroit, July 31, 2011 (3-2)
- 11. Jesse Chavez-Dan Otero-Tyler Clippard, vs. Oakland, Apr. 23, 2015 (0-2)
- 12. Mike Clevinger-Dan Otero-Bryan Shaw-Andrew Miller-Cody Allen, at Cleveland, Aug. 13, 2016 (5-1)

ONE-HITTERS (23)

- 1. Steve Barber, Balt.., at Anaheim (GM 2), Apr. 16, 1967 (3-0)
- Gary Peters, at Chicago (GM 2), May 14, 1967 (3-1)
- Wally Bunker, Kansas City, at Anaheim, Sept. 11, 1969 (3-0)
- Sonny Siebert, Boston, at Anaheim, July 31, 1970 (2-0) Rich Hand, at Cleveland, Aug. 28, 1970 (5-1)
- Bill Gogolewski, Texas, at Anaheim, Sept. 12, 1972 (3-0)
- Jim Kaat, Minnesota, at Anaheim, July 1, 1973 (2-1)
- Mike Cuellar, Baltimore, at Anaheim, May 31, 1975 (1-0)
- Rick Langford, Oakland, at Anaheim, July 5, 1979 (3-0)
- Ross Baumgarten, at Chicago, July 2, 1980 (1-0)
- Britt Burns, at Chicago, Sept. 9, 1983 (11-0)
- Dennis Martinez, at Baltimore, June 5, 1985 (4-0) Charlie Hough, Texas, at Anaheim, June 16, 1986 (1-2)
- 14. Walt Terrell, at Detroit, Aug. 20, 1986 (3-0)
- 15. Scott Sanderson, New York, at Anaheim, July 11, 1991 (2-0)
- Dennis Rasmussen, Kansas City, at Anaheim, Sept. 29, 1992 (2-0)
- 17. Jimmy Key, New York, at Anaheim, Apr. 27, 1993 (5-0)
- 18. David Cone, Kansas City, at Anaheim, May 22, 1994 (4-0) Steve Trachsel, New York (N.L.), at Anaheim, June 15, 2003, (8-0)
- 20. James Shields, at Tampa Bay, May 9, 2008 (2-0)
- 21. Chris Sale, at Chicago (A.L.), May 12, 2013 (3-0) 22. Justin Verlander, at Detroit, Aug. 26, 2015 (5-0)
- 23. Mike Leake, at Seattle, July 19, 2019 (10-0)





CLUB HISTORY ANGELS HISTORY

ANGELS HOME RAINOUTS

Dodger Stadium:

1 — Apr. 14, 1963, vs. Chicago (Easter Sunday)

2 - Sept. 17, 1963, vs. Baltimore (Tuesday Night)

3 - Apr. 12, 1965, vs. Cleveland (Monday - Opening Night)

4 - Sept. 18, 1965, vs. Baltimore (Saturday -Day)

5 - Sept. 19, 1965, vs. Baltimore (Sunday)

Angel Stadium:

6 - Apr. 4, 1967, vs. Chicago Cubs (Preseason - Tuesday Night)

7 — Apr. 8, 1975, vs. Kansas City (Tuesday Night)

8 - Sept. 5, 1978, vs. Texas (Tuesday Night)

9 - Apr. 19, 1981, vs. Minnesota (Easter Sunday)

10- Apr. 19, 1983, vs. Oakland (Tuesday Night)

11 - Apr. 20, 1983, vs. Oakland (Wednesday Night)

12 - Apr. 28, 1983, vs. Detroit (Thursday Night)

13 - Sept. 24, 1986, vs. Cleveland (Wednesday Night)

14 — Apr. 14, 1988, vs. Chicago (Thursday Day)

15 — June 16, 1995, vs. Chicago (Friday Night) 16 — July 19, 2015 vs. Boston (Sunday Day)

17 - May 22, 2019 vs. Minnesota (Wednesday Night)

The Angels have had electrical delays/failures on three occasions at Angel Stadium:

Apr. 21, 1977 – Game cancelled due to blackout. Rescheduled as part of doubleheader on Sept. 8, 1977.

June 13, 1986 – Game delayed 38 minutes due to electrical outage delay.

June 24, 2010 - Game delayed 18 minutes due to electrical delay.

STRAIGHT STEALS OF HOME

1963 - Albie Pearson vs. Detroit (July 20, at Dodger Stadium)

1964 — Ed Kirkpatrick at Kansas City (May 5)

1965 — Jose Cardenal vs. Kansas City (May 9, at Dodger Stadium) Jose Cardenal at Boston (June 1) Jose Cardenal at Boston (July 25)

1966 — Jim Fregosi vs. Washington (Sept. 3) Paul Schaal vs. Washington (Sept. 3)

1967 — Jose Cardenal vs. Minnesota (July 23)

1972 — Mickey Rivers at Oakland (May 22)

1974 — Dave Chalk vs. Kansas City (May 12)
Lee Stanton vs. Minnesota (July 28, 2nd game)
Bruce Bochte at Chicago (Sept. 15)

John Doherty at Minnesota (Sept. 20) Morris Nettles at Kansas City (Sept. 25)

Denny Doyle vs. Oakland (Oct. 1) 1976 — Dave Collins vs. Detroit (Aug. 30)

1977 — Bobby Bonds at Toronto (Aug. 15)

1979 — Bob Clark at Toronto (Aug. 24)

1981 — Rod Carew at Seattle (Apr. 12) 1985 — Gary Pettis at Seattle (Apr. 28)

Gary Pettis at Seattle (Apr. 26)

1989 — Devon White vs. Boston (Sept. 9)★

1992 — Luis Polonia at Seattle (June 26)

Luis Polonia at New York (Aug. 21)

1994 — Chris Turner at Boston (July 5) 1995 — Rex Hudler vs. Detroit (July 21)

1997 — Tony Phillips at Seattle (June 28)

2006 - Orlando Cabrera vs. Dodgers (July 2)

2009 - Gary Matthews Jr. at Arizona (June 28)

2011 — Erick Aybar at Toronto (Sept. 20)

2013 — Collin Cowgill vs. Seattle (Sept. 21)

★ Stole for cycle

YEAR	W-L	POS	GB	YEAR	W-L	POS	GB
1961	35-51	T8th	-20 1/2	1992	35-52	7th	-18
1962	45-37	3rd	- 2 1/2	1993	43-43	T4th	-2
1963	41-46	7th	-12	1994★	38-51	3rd	- -5
1964	37-44	7th	-13 1/2	1995★	39-30	T1st	_
1965	41-44	6th	-13 1/2	1996	43-45	T3rd	-8 1/2
1966	46-39	4th	-11	1997	44-42	2nd	-4 1/2
1967	45-40	4th	- 4 1/2	1998	49-37	1st	+1 1/2
1968	39-43	6th	-15 1/2	1999	41-45	4th	-6 1/2
1969	36-58	6th	- 22	2000	47-41	3rd	-5
1970	51-35	2nd	- 5	2001	42-45	3rd	-21
1971	42-50	4th	-16 1/2	2002	51-35	2nd	-3
1972★	40-52	5th	-16 1/2	2003	49-43	3rd	-8 1/2
1973	48-48	T4th	- 7	2004	47-40	3rd	-2 1/2
1974	39-59	6th	-17	2005	52-36	1st	+5
1975	40-51	6th	-17	2006	43-45	3rd	-2
1976	35-52	6th	-18 1/2	2007	53-35	1st	+2 1/2
1977	42-46	5th	-11	2008	57-38	1st	+6
1978	46-40	1st	+ 1	2009	49-37	1st	+1.5
1979	55-38	1st	+ 2	2010	47-44	2nd	-4 1/2
1980	29-48	7th	-16 1/2	2011	50-42	2nd	-1
1981★	31-29	4th	- 6	2012	48-38	2nd	-4
1982	49-37	1st	+ 1	2013	44-49	3rd	-11
1983	42-36	2nd	- 2	2014	57-37	2nd	-1 1/2
1984	44-42	3rd	- 1	2015	48-40	1st	-0.5
1985	52-35	1st	+ 6	2016	37-52	5th	-16.5
1987	46-43	4th	- 3	2017	45-47	T2nd	-16.5
1988	41-46	T4th	-12 1/2	2018	49-48	4th	-14
1989	52-33	1st	+ 1 1/2	2019	45-46	4th	-12.5
1990	41-43	4th	-11	2020	All-Star Ga	me canceled	
1991	44-37	3rd	- 2	2021	45-44	4th	-9

ANGELS AT THE ALL-STAR BREAK

★ Player Strikes from April 5-14, 1972, June 12-July 31, 1981, Aug. 12, 1994-end of season and April 2 - 24, 1995.

ANGELS MISC. HOME RUNS



PINCH-HIT HOME RUNS (138)

	,
1961 — (7)Steve Bilko, Ken Hunt, Ted Kluszewski, Albie Pearson, Del Rice, Lee Thomas and Leon Wagner	1992 — (3)Bobby Rose, Gary Gaetti and Damion Easley 1993 — (3)Torey Lovullo and Greg Myers (2)
1962 — (5)Earl Averill, Tom Burgess, Ed Sadowski, Tom	1994 — (2)Dwight Smith and Bo Jackson
Satriano and Leon Wagner	1995 — (1)Eduardo Perez
1963 — (2)Hank Foiles and Frank Kostro	1996 — (7)Jack Howell (4), Mike Aldrete (2) and Jim
1964 — (2)Jim Fregosi and Tom Satriano	Edmonds
1965 — (1)Julio Gotay	1997 — NONE
1966 — (4)Joe Adcock (3) and Jose Cardenal	1998 — NONE
1967 — (3)Jimmie Hall, Jay Johnstone and John Werhas	1999 — (2)Todd Greene and Matt Luke
1968 — (2)Ed Kirkpatrick and Roger Repoz	2000 — (2)Scott Spiezio (2)
1969 — (1)Billy Cowan	2001 — (4)Shawn Wooten (2), Orlando Palmeiro and
1970 — (2)Billy Cowan and Jay Johnstone	Bengie Molina
1971 — (4)Jim Fregosi, Syd O'Brien, Roger Repoz and Tom	2002 — (2)Jeff DaVanon and Julio Ramirez
Reynolds	2003 — (1)Adam Kennedy
1972 — (3)Jack Hiatt, Syd O'Brien and John Stephenson	2004 — (2)Shane Halter and Andres Galarraga
1973 — (3)Mike Epstein, Winston Llenas and Frank Robinson	2005 — (1)Dallas McPherson
1974 — (2)Charlie Sands and Winston Llenas	2006 — (4)Tim Salmon (2), Robb Quinlan and Dallas
1975 — (1)Adrian Garrett	McPherson
1976 — (1)Ron Jackson	2007 — (2)Robb Quinlan and Brandon Wood
1977 — (3)Ike Hampton and Tony Solaita (2)	2008 — NONE
1978 — (2)Merv Rettenmund and Joe Rudi	2009 — (2)Gary Matthews Jr. and Kendrys Morales
1980 — (2)Al Cowens and Jason Thompson	2010 - NONE
1981 — NONE	2011 — (2)Russell Branyan (2)
1982 — (1)Rod Carew	2012 — (2)Alberto Callaspo and Kendrys Morales
1983 — (4)Daryl Sconiers (2), Rob Wilfong and Reggie Jackson	2013 — (3)Hank Conger, Grant Green and Chris lannetta
1984 — (3)Jerry Narron (2) and Daryl Sconiers	2014 — (1)David Freese
1985 — (2)Juan Beniquez and Jerry Narron	2015 — (2)C.J. Cron and Jett Bandy
1986 — (4)Ruppert Jones (2), Bobby Grich and Mark Ryal	2016 — (1)Jefry Marte
1987 — (9)George Hendrick (3), Jack Howell (2), Ruppert	2017 — (1)C.J. Cron
Jones (2) and Mark Ryal (2)	2018 — (5)Jose Briceño (2), Jefry Marte, Shohei Ohtani (2)
Jones (2) and Hark Ryal (2)	(2)303c Bricerio (2), Jerry Warte, Shorier Oritanii (2)

INSIDE THE PARK HOME RUNS (27)

1988 — (3).....Tony Armas, George Hendrick and Johnny Ray

1989 — (1).....Claudell Washington

1990 — (2).....Jack Howell and Dave Winfield

1991 - (2)....Bobby Rose and Max Venable

INSIDE-I HE-FARR HUME RUNS (21)
1962 — Jim Fregosi, Sept. 19 vs. Baltimore (Steve Barber)
1963 — Jim Fregosi, Sept. 6 vs. Kansas City (Dave Wickersham)
1964 — Buck Rodgers, Sept. 7 vs. Boston (Dick Radatz)
1966 — Paul Schaal, Aug. 2 vs. New York (Hal Reniff)
Jose Cardenal, Aug. 30 vs. Boston (Roland Sheldon)
1967 — Rick Reichardt, June 25 at Kansas City (John Odom)
Jose Cardenal, Aug. 13 at Boston (Jim Lonborg)
1969 — Sandy Alomar, June 23 vs Minnesota (Dick Woodson)
Rick Reichardt, Sept. 24 vs. Seattle (Gene Brabender)
1971 — Ken McMullen, Sept. 5 at Milwaukee (Skip Lockwood)
1972 — Leo Cardenas, July 15 at Milwaukee (Gary Ryerson)
1973 — Rudy Meoli, July 28 at Kansas City (Gene Garber)
1976 — Dave Collins, Sept. 23 vs. Texas (Tommy Boggs)
1977 — Bobby Bonds, Aug. 3 vs. New York (Ron Guidry)
1983 — Gary Pettis, Sept. 27 vs. Toronto (Luis Leal)
1984 — Rob Picciolo, July 4 at Toronto (Dave Stieb)
1987 — Gary Pettis, Apr. 22 vs. Oakland (Curt Young)
1990 — Luis Polonia, Aug. 14 vs. New York (Tim Leary)
1991 — Luis Polonia, Aug. 9 vs. Oakland (Dave Stewart)
1996 — Darin Erstad, Sept. 6 at Minnesota (Brad Radke)
1997 — Darin Erstad, May 24 at Toronto (Woody Williams)

Chone Figgins, Sept. 29 vs. Oakland (Kiko Calero) 2007 — Gary Matthews Jr., June 17 at Los Angeles-NL (Brett Tomko) 2012 — Peter Bourjos, Apr. 11 at Minnesota (Carl Pavano)

2006 — Vladimir Guerrero, May 26 vs. Baltimore (Todd Williams)

Dallas McPherson, June 17 vs. San Diego (Jake Peavy)

2019 — Tommy La Stella, June 25 vs. Cincinnati (Tyler Mahle)



Hideki Matsui homers Opening Day, April 5, 2010 vs. Twins

HOME RUN IN FIRST AT-BAT AS ANGEL (10)

Ted Kluszewski, Apr. 11, 1961 Bob Cerv, Apr. 11, 1961 Don Rose, May 24, 1972 (1st Major League at-bat) Frank Robinson, Apr. 6, 1973 Dave Machemer, June 21, 1978 (1st Major League at-bat) Mark Ryal, Sept. 2, 1986 Claudell Washington, Apr. 4, 1989 Dave Parker, Apr. 9, 1991

Mike Napoli, May 4, 2006 (1st Major League at-bat)

2019 — (2).....Brian Goodwin, Jared Walsh

2020 - NONE

2021 -NONE

BOLD - Grand Slam

Von Hayes, Apr. 7, 1992

HOME RUN IN FIRST GAME AS ANGEL (33)

Ted Kluszewski, April 11, 1961 Bob Cerv, April 11, 1961 Lou Clinton, June 5, 1964 Vic Power, June 14, 1964 Don Mincher, April 11, 1967 Woodie Held, June 16, 1967 Ken McMullen, April 28, 1970 Billy Parker, Sept. 9, 1971 Bob Oliver, May 7, 1972 Frank Robinson, April 6, 1973 Richie Scheinblum, June 16, 1973 Orlando Alvarez, May 13, 1976 Joe Rudi, April 6, 1977 Dave Machemer, June 21, 1978 Dave Skaggs, May 14, 1980 Mark Ryal, Sept. 2, 1986 Claudell Washington, April 4, 1989 Dave Parker, April 9, 1991 Von Hayes, April 7, 1992 Rene Gonzales, April 12, 1992 J.T. Snow, April 6, 1993 Eduardo Perez, July 27, 1993 Andy Allanson, April 26, 1995 Mike Napoli, May 4, 2006 Kendrys Morales, May 23, 2006 Hideki Matsui, April 5, 2010 Paul McAnulty, July 4, 2010 Carlos Perez, May 5, 2015 Zack Cozart, Mar. 29, 2018 Jose Briceño, May 26, 2018 Francisco Arcia, July 26, 2018 Jason Castro July 24, 2020 Anthony Rendon, July 28, 2020





ANGELS.COM





CLUB HISTORY ANGELS IN INTERLEAGUE PLAY

N.L. WEST ARIZONA DIAMONDBACKS							
YEAR 1998 1999 2000	0-0 1-2 0-0	2-1 0-0 1-2	2-1 1-2 1-2				
2000 2001 2006	0-0 1-2 0-0	0-0 1-2 0-0 2-1	1-2 1-2 1-2 2-1				
2009 2012 2015	0-0 2-1 1-1	3-0 0-0 1-1	3-0 2-1 2-2				
2018 2020 2021	1-1 1-2 0-0	0-2 0-0 3-0	1-3 1-2 3-0				
TOTALS	7-9	12-7	19-16				

COLORADO ROCKIES							
YEAR	HOME	ROAD	TOTALS				
1997 1998 1999 2000 2001 2006 2009 2010 2012 2015 2018 2020 2021	0-2 3-0 0-0 3-0 1-2 2-1 0-0 2-0 1-1 0-0 2-1	1-1 0-0 2-1 0-0 3-0 0-0 0-0 3-0 2-0 1-1 2-1	1-3 3-0 2-1 3-0 3-0 1-2 2-1 2-1 3-0 4-0 2-2 2-1 2-1				
TOTALS	14-7	14-4	30-12				
1.00	ANGELE	C D O D O	ED.C				

LOS	ANGELE	S DODG	ERS
YEAR	HOME	ROAD	TOTALS
1997 1998 1999 2000 2001 2001 2002 2003 2004 2005 2006 2007 2008 2010 2011 2012 2013 2014 2015 2016 2017 2018 2019 2020 2021 TOTALS	0-2 2-0 2-1 2-1 2-1 2-1 3-0 1-2 3-0 2-1 2-1 2-1 2-1 2-1 2-1 2-1 2-1 2-1 2-1	0-2 1-1 1-2 2-1 1-2 2-1 1-2 2-1 2-1 3-0 2-1 2-1 3-0 2-1 1-1 1-1 1-2 2-0 0-3 1-3 1-3 1-3	0-4 3-1 2-4 4-2-3 3-2-3 3-1-1 2-4-1 3-3-3 5-1-2 4-2 1-3-5 4-2 1-3-5 4-6-3 73-63

S	AN DIEG	O PADRE	S
YEAR	HOME	ROAD	TOTALS
1997 1998 1999 2000 2001 2006 2009 2012 2015 2015 2020 2021	1-1 0-0 0-3 0-0 2-1 1-2 3-0 0-0 1-2 0-0 1-1	1-1 1-2 0-0 2-1 0-0 0-0 0-0 1-2 0-0 3-0 2-0	2-2 1-2 0-3 2-1 2-1 1-2 3-0 1-2 1-2 3-0 3-1 2-2
TOTALS	10-11	11-7	21-18

SAN	I FRANCI:	SCO GIA	NTS
YEAR	HOME	ROAD	TOTALS
1997	0-2	1-1	1-3
1998	1-2	0-0	1-2
1999	0-0	1-2	1-2
2000	2-1	0-0	2-1
2001	0-0	0-3	0-3
2006	0-0	1-2	1-2
2009	0-0	3-0	3-0
2012	2-1	0-0	2-1
2015	0-0	0-3	0-3
2018	1-2	0-0	1-2
2020	1-1	0-2	1-3
2021	0-2	1-1	1-3
TOTALS	7-11	7-14	14-25

N.L. CENTRAL			
	CHICAG	O CUBS	
YEAR	HOME	ROAD	TOTALS
2004 2010 2013 2016 2019	1-2 0-0 1-1 0-2 0-0	0-0 2-1 1-1 0-2 1-2	1-2 2-1 2-2 0-4 1-2
TOTALS	2-5	4-6	6-11

CINCINNATI REDS			
YEAR	HOME	ROAD	TOTALS
2002	2-1	0-0	2-1
2007	0-0	2-1	2-1
2013	0-0	1-2	1-2
2016	3-0	0-0	3-0
2019	2-0	0-2	2-2
TOTALS	7.1	2 5	10.6

ŀ	IOUSTON	ASTRO	S
YEAR	HOME	ROAD	TOTALS
2004 2007	0-0 2-1	1-2 0-0	1-2 2-1
TOTALS	2-1	1-2	3-3

MILWAUKEE BREWERS				
YEAR	HOME	ROAD	TOTALS	
2002	0-0	3-0	3-0	
2004	1-2	0-0	1-2	
2010	1-2	0-0	1-2	
2013	0-0	3-0	3-0	
2016	0-0	1-2	1-2	
2019	3-0	0-0	3-0	
TOTALS	5-4	7-2	12-6	

PITTSBURGH PIRATES				
YEAR	HOME	ROAD	TOTALS	
2002	2-1	0-0	2-1	
2004	0-0	1-2	1-2	
2007	3-0	0-0	3-0	
2013	0-3	0-0	0-3	
2016	0-0	2-1	2-1	
2019	1-2	0-0	1-2	
TOTAL	S 6-6	3-3	9-9	

	ST. LOUIS C	ARDINA	LS
YEAR	HOME	ROAD	TOTALS
2002	0-0	1-2	1-2
2007	0-0	2-1	2-1
2010	0-0	1-2	1-2
2013	2-1	0-0	2-1
2016	0-3	0-0	0-3
2019	0-0	1-2	1-2
TOTAL	S 2-4	5-7	7-11

N.L. EAST			
	ATLANTA	BRAVES	
YEAR	HOME	ROAD	TOTALS
2005	0-0	2-1	2-1
2008	1-2	0-0	1-2
2011	2-1	0-0	2-1
2014	0-0	1-2	1-2
2017	2-1	0-0	2-1
TOTALS	5-4	3-3	8-7

MIAMI MARLINS				
YEAR	HOME	ROAD	TOTALS	
2003	0-0	2-1	2-1	
2005	2-1	0-0	2-1	
2011	0-0	2-1	2-1	
2014	2-1	0-0	2-1	
2017	0-0	1-2	1-2	
TOTALS	4-2	5-4	9-6	

NEW YORK METS				
YEAR	HOME	ROAD	TOTALS	
2003	1-2	0-0	1-2	
2005	0-0	2-1	2-1	
2008	1-2	0-0	1-2	
2011	0-0	2-1	2-1	
2014	2-1	0-0	2-1	
2017	0-0	1-2	1-2	
TOTALS	4-5	5-4	9-9	

PHILADELPHIA PHILLIES			
YEAR	HOME	ROAD	TOTALS
2003	2-1	0-0	2-1
2008	0-0	3-0	3-0
2014	2-0	2-0	4-0
2017	3-0	0-0	3-0
TOTALS	7-1	5-0	12-1

WAS	HINGTO	OITAN N	NALS
YEAR	HOME	ROAD	TOTALS
2003*	0-0	2-1	2-1
2005	1-2	0-0	1-2
2008	0-0	2-1	2-1
2011	3-0	0-0	3-0
2014	0-0	2-1	2-1
2017	1-1	1-1	2-2
TOTALS	5.2	7-/1	12-7

^{*} vs. Montreal Expos (in San Juan, PR)

BY DIVISION									
DIVISION	HOME	ROAD	TOTAL						
N.L. West	82-65	75-69	157-134						
N.L. Centr	al 24-21	23-25	47-46						
N.L. East	25-15	25-15	50-30						
TOTALS	131-101	123-109	254-210						

CLUB HISTORY SERIES SWEEPS



		3-G	AME				AME	
RIZONA	TOT. 1	W/L W	H/R R	LAST TIME June 11-13, 2021	тот. 0	W/L W	H/R H	LAST TIME
ALTIMORE	тот.	W/L	H/R	LAST TIME	тот.	W/L	H/R	LAST TIME
	11 11	Ŵ	H	July 2-4, 2021 Aug. 27-29, 2010	0	Ŵ	H H	
	2	w	R	Aug. 19-21, 2011	ō	w	R	_
OSTON	10 TOT.	W/L	R H/R	Aug. 3-5, 2010 LAST TIME	2 TOT.	W/L	R H/R	July 17-20, 2003 LAST TIME
JSTON	13	W	Н	Aug. 28-30, 2012	1	W	Н	July 17-20, 2015
	12 4	L W	H R	Apr. 17-19, 2018 Aug. 21-23, 2012	1 2	L W	H R	June 12-15, 1980 Aug. 18-21, 2014
	16	L	R	June 26-28, 2018	3	L	R	Apr. 21-24, 2011
iicago (al)	тот.	W/L W	H/R	LAST TIME	тот.	W/L W	H/R	LAST TIME
	11 9	W L	H	May 15-17, 2017 Sept. 24-26, 2010	1	W L	H H	Sept. 28-Oct 1, 19 Sept. 22-25, 1983
	7 11	W L	R R	Sept. 7-9, 2018 Aug. 10-12, 2015	1 4	W	R R	July 28-31, 1988 July 5-8, 2010
EVELAND	TOT.	W/L	H/R	LAST TIME	тот.	W/L	H/R	LAST TIME
LVLDAIVD	12	W	Н	Apr. 28-30, 2014	2	w	Н	May 13-16, 1982
	13 4	L W	H R	Sept. 9-11, 2019 Sept. 3-5, 2004	0 2	L W	H R	July 28-30, 1997
	6	L	R	Aug. 20-22, 2021	6	L	R	Aug. 30-Sept. 2, 19
LORADO	TOT. 2	W/L W	H/R	July 7-9, 2000	ТОТ. 0	W/L W	H/R H	LAST TIME
	0	L	н	· -	0	L	н	=
	0	W L	R R	June 8-10, 2012	0	W	R R	=
TROIT	тот.	W/L	H/R	LAST TIME	тот.	W/L	H/R	LAST TIME
	12 8	W	H	Aug. 6-8, 2018 Aug. 16-18, 1993	4	W	H H	May 28-31, 2015
	5	w	R	Aug 17-19, 2021	1	w	R	July 13-16, 1995
	12	L	R	Apr. 30-May 2, 2010	1	L	R	July 1-4, 1968
USTON	ТОТ. 0	W/L W	H/R H	LAST TIME	TOT. 2	W/L W	H/R H	LAST TIME Sept 4-6, 2020
	1	L	н	Aug. 24-26, 2018	1	L	H	May 31-June 3, 20
	1 5	W L	R R	June 28-30, 2013 Aug. 23-25, 2019	0	W L	R R	=
NSAS CITY	тот.	W/L	H/R	LAST TIME	тот.	W/L	H/R	LAST TIME
	13 8	W	н	June 7-9, 2021 June 25-27, 2007	0	W	H H	— May 6-9, 1996
	9	w	R	April 12-14, 2018	2	w	R	May 23-26, 2013
	8	L	R	Apr. 14-16, 2017	0	L	R	_
S ANGELES	ТОТ. 3	W/L W	H/R H	LAST TIME May 18-20, 2007	ТОТ. 0	W/L W	H/R H	LAST TIME
	1	L	н	Aug 14-16, 2020	0	L	H	-
	1 4	W L	R R	June 11-13,2010 Sept 25-27, 2020	0	W	R R	=
LWAUKEE	тот.	W/L	H/R	LAST TIME	тот.	W/L	H/R	LAST TIME
	10 4	W L	H	Apr. 8-10, 2019 Sept. 19-21, 1988	0	W	H H	_
	4	w	R	Aug. 30-Sept. 1, 2013	1	w	R	July 27-30, 1995
NNESOTA	5 ТОТ.	W/L	R H/R	May 9-11, 1997 LAST TIME	0 TOT.	W/L	R H/R	LAST TIME
INNESOTA	14	W	Н	June 24-26, 2014	0	W	Н	- LAST TIME
	7 10	L W	H R	May 20-21, 23, 2019 July 31-Aug. 2, 2009	L 2	H W	Sept. 22-25, 1988 R	Sept. 4-7, 2014
	8	L	R	Apr. 17-19, 2009	2	L	R	Sept. 27-30, 199
W YORK (AL)		W/L	H/R	LAST TIME	тот.	W/L	H/R	LAST TIME
	9 8	W L	H	July 10-12, 2009 Apr. 27-29, 2018	0 2	W L	H H	July 21-24, 1994
	6 7	W L	R R	May 25-27, 2007 June 5-7, 2015	0 5	W	R R	 July 22-25, 1993
KLAND	тот.	W/L	H/R	LAST TIME	тот.	W/L	H/R	LAST TIME
ILLAND.	12	W	Н	Aug. 28-30, 2017	5	w	н	Aug. 28-31, 2014
	8	L W	H R	Sept. 17-19, 2021 Sept. 3-5, 2012	3 1	L W	H R	Oct. 4-7, 2001 July 10-13, 1997
	14	Ï.	R	June 14-16, 2021	2	Ë	R	Apr. 18-20, 1980
ILADELPHIA	тот.	W/L	H/R	LAST TIME Aug. 1-3, 2017	тот.	W/L	H/R	LAST TIME
	1	W L	H	June 20-23, 2008	0	W L	H H	Ξ
	0	W L	R R	_	0	W	R R	=
TSBURGH	TOT.	W/L	H/R	LAST TIME	тот.	W/L	H/R	LAST TIME
	1	w	н	June 22-24, 2007 June 21-23, 2013	0	W	Н	
	0	L W	H R		0	L W	H R	Ξ
	0	L	R	June 12-14, 2001	0	L	R	
N DIEGO	TOT.	W/L W	H/R H	June 12-14, 2009	ТОТ. 0	W/L W	H/R H	LAST TIME
	1	L	н	July 18-20, 1999	0	L	Н	_
	1	W	R R	Aug. 13-15, 2018	0	W	R R	=
N FRANCISCO		W/L	H/R	LAST TIME	тот.	W/L	H/R	LAST TIME
	0	W	н		0	W	Н	_
	0	L W	H R	June 15-17, 2009	0	L W	H R	Ξ
	2	L	R	May 1-3, 2015	0	L	R	-
TTLE	TOT. 10	W/L W	H/R H	July 12-14, 2019	ТОТ. 4	W/L W	H/R H	July 7-10, 2011
	8	L	н	June 11-13, 2018	2	L	Н	July 7-10, 2005
	11 6	W	R R	June 4-6, 2010 Sept. 26-28, 2014	3 1	W	R R	Aug. 10-13, 2017 Apr. 19-22, 2001
MPA BAY	тот.	W/L	H/R	LAST TIME	тот.	W/L	H/R	LAST TIME
	4 2	w	Н	Aug. 10-12, 2009	1	W	H H	May 6-9, 2004
	3	L W	H R	July 31-Aug. 2, 2018 July 14-16, 2006	2	L W	R	May 3-6, 2021 —
	3	L	R	Apr. 24-26, 2012	0	L	R	_
	тот.	W/L W	H/R H	LAST TIME Sept. 24-26, 2018	ТОТ.	W/L W	H/R	LAST TIME
KAS			Ĥ	Aug. 5-7, 2013	0	L	н	=
KAS	17 5	L					R	July 10-13, 2014
KAS	5 11	w	R R	April 9-11, 2018 Aug 7-9, 2020	1	W		
	5 11 11	W L	R	Aug 7-9, 2020	4	L	R	Sept. 26-29, 201
	5 11 11 TOT.	W L W/L W	R H/R H	Aug 7-9, 2020 LAST TIME Apr. 30-May 2, 2019	4 TOT. 0	W/L W	R H/R H	Sept. 26-29, 201 LAST TIME
	5 11 11 TOT. 6 3	W L W/L W L	R H/R H H	Aug 7-9, 2020 LAST TIME	4 TOT. 0 0	U W/L W L	R H/R H H	Sept. 26-29, 201 LAST TIME — — — —
RONTO SHINGTON	5 11 11 TOT.	W L W/L W	R H/R H	Aug 7-9, 2020 LAST TIME Apr. 30-May 2, 2019 Aug 21-23, 2015	4 TOT. 0	W/L W	R H/R H	Sept. 26-29, 2013 LAST TIME





CLUB HISTORY MARATHONS IN ANGELS HISTORY

	NING		

(14 INNINGS-OR-MORE)											
DATE	OPPONENT	H/A	INNINGS	SCORE	WINNER	LOSER					
4/13/82 **	Seattle	H	20	4-3 0-1	Sanchez	Nelson					
7/ 9/71 8/9/14	Oakland Boston	A H	20 19	0-1 5-4	Knowles Shoemaker	Queen Workman					
4/29/13	Oakland	A	19	8-10	Blevins	Enright					
7/28/05	Toronto	A	18	1-2	Walker	Shields					
6/8/04	Milwaukee	H	17	0-1	Kinney	Ortiz					
9/21/89	Cleveland	A	17	4-5	Bailes	Monteleone					
9/10/88	Texas	Α	17	2-3	Vande Berg	Cook					
5/31/66	Cleveland	Н	17	5-7	Hargan	Chance					
7/25/19	Baltimore	н	16	8-10	Scott	Canning					
7/18/14	Seattle	Н	16	3-2	Santiago	Leone					
9/8/10 **	Cleveland	Н	16	4-3	Palmer	Ambriz					
7/6/90	Milwaukee	Α	16	9-8	Minton	Edens					
7/22/89	Detroit	Н	16	5-4	Petry	Hudson					
7/7/86	Milwaukee	Α	16	3-1	Forster	Plesac					
4/8/82	Oakland	A	16	8-6	Sanchez	Jones					
7/24/78	Cleveland	A	16	5-4 3-0	Griffin	Kern					
9/22/75 7/8/72	Chicago Boston	H H	16 16	3-0 4-3	Kirkwood Barber	Gossage Lee					
8/1/71	Detroit	A	16	4-3 3-4	Niekro	Allen					
5/11/70	Boston	H	16	3-4 2-1	LaRoche	Brett					
4/24/64	Cleveland	Н	16	2-1 2-5	McMahon	Fowler					
8/3/63	Chicago	Н	16	6-5	Foytack	Fisher					
8/30/19	Boston	н	15	6- 7	Cashner	Cahill					
9/6/08	Chicago (A.L.)	R	15	6-7	Wasserman	Speier					
6/13/04	Chicago (N.L.)	H	15	5-6	Leicester	Hensley					
9/7/97	Detroit	A	15	5-4	Hasegawa	Dishman					
9/27/96	Texas	Α	15	4-3	Harris	Whiteside					
9/2/92	Cleveland	Н	15	3-2	Lewis	Lilliquist					
9/13/86	Chicago	Α	15	3-2	Lucas	Dawley					
6/4/85	Baltimore	Α	15	6-5	Cliburn	Dixon					
4/30/85	Boston	н	15	3-2	Cliburn	Ojeda					
6/12/83	Toronto	Н	15	5-6	Clarke	C. Brown					
8/7/80	Minnesota	Н	15	4-2	Hassler	Williams					
8/27/76	New York	Н	15	0-5	Jackson	Monge					
7/28/76	Kansas City	Н	15	2-3	Gura	Kirkwood					
8/19/75	Milwaukee	H	15	5-4 4-3	Scott	Austin					
6/14/74	Boston	H	15 15	4-3 3-4	Raziano	Tiant					
6/14/71 8/21/68	Boston Baltimore	H H	15 15	3-4 3-4	Lyle Brabender	Fisher Pattin					
6/6/64	New York	Н	15	0-2	Stafford	Smith					
4/24/63	Detroit	A	15	3-4	Anderson	Grba					
4/13/63	Chicago	Ĥ	15	1-0	Navarro	Peters					
4/22/19	New York (A.L.)	н	14	3-4	Holder	Bard					
6/10/14	Oakland	H	14	2-1	Rasmus	Francis					
8/20/13	Cleveland	Н	14	1-4	Carrasco	Blanton					
4/9/11	Toronto	н	14	6-5	Haren	Rauch					
9/10/10 **	Seattle	Н	14	4-3	Thompson	Sweeney					
6/5/03	Montreal	R	14	7-8	Eischen	Callaway					
4/27/03	Boston	н	14	4-6	Mendoza	Callaway					
4/28/02	Toronto	н	14	8-5	Lukasiewicz	Borbon					
6/13/97	San Diego	Α	14	7-8	Bochtler	Hasegawa					
5/8/96	Kansas City	Н	14	1-3	Pichardo	Eichhorn					
7/11/93	New York	Н	14	3-2	Linton	Monteleone					
5/24/93	Seattle	A	14	3-4	Henry	Crim					
8/9/92	Chicago Boston	H H	14 14	8-12 2-1	Pall McClure	Bailes					
9/10/89	Boston Toronto	H	14 14	2-1 1-6	McClure Minton	Lamp Henke					
6/21/89 9/10/86	Cleveland	Δ	14	1-6 7-6	Finley	Yett					
6/28/85	Kansas City	A	14	7-6 4-5	Quisenberry	Corbett					
6/26/84	Texas	A	14	4-5 3-2	Kison	lones					
9/14/83	Kansas City	Ĥ	14	0-1	Armstrong	Steirer					
8/24/83	Milwaukee	A	14	0-1	Slaton	Hassler					
7/12/83	Detroit	Ä	14	4-5	Bailey	Witt					
7/13/80	Oakland	Н	14	5-4	Montague	Hamilton					
8/10/79	Seattle	Н	14	6-8	Stein	LaRoche					
8/20/78	Baltimore	Н	14	1-0	Griffin	Stanhouse					
10/2/76	Oakland	Α	14	8-9	Fingers	Verhoeven					
9/13/76	Texas	Α	14	6-2	Drago	Bacsik					
5/30/76	Kansas City	Н	14	2-3	Mingori	Drago					
8/6/70	Minnesota	Α	14	1-2	Williams	Doyle					
6/11/69	Baltimore	Α	14	7-5	Borbon	Richert					
6/24/66	Baltimore	Н	14	5-4	Sanford	Fisher					
6/11/66	Kansas City	н	14	4-3	Sanford	Krausse					
4/12/66	Chicago	A H	14 14	2-3 2-1	Pizarro	Brunet					
9/15/65 9/6/63	Chicago				Sukla	Fisher					
	Kansas City	H A	14 14	4-3 3-4	Osinski	Bowsfield					
			14	3-4	Wilhelm	Navarro					
9/9/62	Baltimore			6.5		Hall					
9/9/62 7/23/62	Baltimore	Н	14	6-5	Chance	Hall					
9/9/62 7/23/62 6/25/61		H H	14 14	8-9		Hall Klin					

ANGELS IN EXTRA INNINGS



YEAR	HOME	ROAD	TOTAL	YEAR	HOME	ROAD	TOTAL
1961	2-5	3-4	5-9	1992	4-3	4-5	8-8
1962	6-5	4-4	10-9	1993	4-3	0-5	4-8
1963	5-3	6-4	11-7	1994	2-6	2-1	4-7
1964	2-4	8-1	10-5	1995	2-4	4-1	6-5
1965	5-3	2-4	7-7	1996	4-2	4-5	8-7
1966	6-6	3-2	9-8	1997	4-3	1-5	5-8
1967	3-2	2-5	5-7	1998	2-3	4-3	6-6
1968	5-4	4-0	9-4	1999	3-4	1-4	4-8
1969	4-5	3-1	7-6	2000	2-2	7-5	9-7
1970	6-4	3-3	9-7	2001	4-5	3-3	7-8
1971	2-4	7-6	9-10	2002	7-3	3-2	10-5
1972	8-2	1-1	9-3	2003	1-2	1-2	2-4
1973	4-7	7-4	11-11	2004	2-4	2-2	4-6
1974	2-3	1-3	3-6	2005	6-4	3-6	9-10
1975	4-7	3-3	7-10	2006	4-4	4-3	8-7
1976	6-7	7-5	13-12	2007	6-2	1-1	7-3
1977	3-3	5-3	8-6	2008	2-3	1-2	3-5
1978	5-3	5-2	10-5	2009	3-2	4-2	7-4
1979	2-3	2-1	4-4	2010	6-4	3-3	9-7
1980	4-6	2-4	6-10	2011	6-5	2-8	8-13
1981	3-0	1-4	4-4	2012	0-1	3-3	3-4
1982	6-2	2-3	8-5	2013	5-6	3-2	8-8
1983	3-9	5-5	8-14	2014	7-4	3-3	10-7
1984	4-5	6-5	10-10	2015	4-4	1-3	5-7
1985	7-1	4-2	11-3	2016	0-3	0-1	0-4
1986	4-1	3-4	7-5	2017	4-4	4-3	8-7
1987	7-5	2-8	9-13	2018	3-4	2-3	5-7
1988	3-6	7-2	10-8	2019	1-3	2-4	3-7
1989	4-3	4-2	8-5	2020	3-2	1-2	4-4
1990	6-2	4-3	10-5	2021	0-4	3-1	3-5
1991	2-7	0-2	2-9				

	ANGELS LUNGEST WINNING STREAMS										
#G	YEAR	OPPONENTS	DATES								
11	1964	(Wash. 5, Cle. 3, K.C. 3)	June 16	_	June 26						
10	2014	(Min. 3, Cle. 1, Tex. 3, Hou. 2)	Sept. 4	_	Sept. 13						
10	1979	(Min. 5, Oak. 5)	Apr. 11	_	Apr. 21						
10	1997	(Sea. 2, Oak. 4, Tex. 2, Det. 2)	July 5	_	July 17						
10	2002	(T.B. 1, Bal. 3, T.B. 3, Bal. 3)	Aug. 29	_	Sept. 8						
9	1998	(Min. 1, K.C. 2, Sea. 2, Col. 3, Ari. 1)	May 31	_	June 9						
9	2004	(Min. 2, Det. 3. T.B. 4)	May 1	_	May 9						
9	2004	(T.B. 2, N.Y. 3, K.C. 3, Min. 1)	Aug. 18	_	Aug. 27						
8	1987	(K.C. 1, Tex. 3, Chi. 3, Cle. 1)	June 21	_	June 29						
8	1995	(Cle. 2, Mil. 4, Sea. 2)	July 25	_	Aug. 2						
8	2002	(Sea. 1, Tor. 3, Cle. 3, Tor. 1)	Apr. 24	_	May 3						
8	2002	(Det. 2, Chi. 3, Det. 2, Chi. 1)	May 8	_	May 17						
8	2005	(Tex. 3, L.A. 3, Tex. 2)	June 20	_	June 28						
8	2005	(Det. 3, Tex. 3, T.B. 2)	Sept. 16	_	Sept. 24						
8	2006	(Oak. 3, TB. 3, Cle. 2)	July 7	_	July 18						
8	2009	(Oak. 2, KC 3, Min. 3)	July 18	_	July 25						
8	2012	(Oak. 2, Sea. 4, NYY 2)	May 22	_	May 29						
8 8 8 8 8 8 8 8 7 7	2013	(Chi. 2, Sea. 2, K.C. 4)	May 18	_	May 26						
7	1961	(Chi. 1, K.C. 3, Min. 2, Det. 1)	July 2	_	July 7						
7	1966	(Chi. 2, Min, 3, K.C. 2)	June 13	_	June 18						
	1967	(Chi. 2, Min. 4, Bos. 1)	July 17	_	July 25						
7	1971	(Chi. 2, K.C. 2, Min. 3)	Apr. 12	_	Apr. 18						
7	1982	(Sea. 4, Min. 3)	Apr. 13	_	Apr. 19						
7	1983	(Cle. 4, N.Y. 3)	May 22	_	May 29						
7	1986	(Bal. 1, N.Y. 2, Det. 4)	Aug. 24	_	Aug. 31						
7	1988	(Tor. 1, Cle. 4, Det. 2)	July 6	_	July 15						
7	1988	(Oak. 1, Chi. 4, Sea. 2)	July 27	_	Aug. 2						
7	1989	(Tor. 1, Det. 4, Oak. 2)	July 18	_	July 25						
7	1990	(Cle. 2, Tor. 2, Mil. 3)	May 21	_	May 27						
7	1995	(Min. 1, Chi. 3, N.Y. 3)	May 18	_	May 25						
7	1996	(Tor. 2, Det. 4, Mil. 1)	Apr. 17	_	Apr. 24						
7	1996	(Cle. 1, K.C. 3, Tor. 3)	June 9	_	June 15						
7	1997	(Chi. 2, Bal. 2, Mil. 3)	June 12	_	June 18						
7	2008	(Tor. 2, Sea. 3, Oak. 2)	May 31	_	June 7						
7	2009	(S.D. 3, S.F. 3, L.A. 1)	June 12	_	June 19						
7	2013	(Det. 3, Hou. 3, Stl. 1)	June 25	_	July 7						
7	2015	(Sea. 1, Bos. 4, Min. 2)	July 12	_	July 22						
7	2015	(Hou. 2, Sea. 3, Oak. 2)	Sept. 22	_	Sept. 29						
7	2018	(Oak. 1, Tex. 3, KC 3)	Apr. 8	_	Apr. 14						
			•								

ANGELS LONGEST LOSING STREAKS

	ANGLEO LONGLOT LOOMG OTHERNO										
#G	YEAR	OPPONENTS	DATES								
13	1988-89	(Mil. 5, Min. 7, Tex. 1)	Sept. 19	_	Apr. 4						
11	1974	(Tex. 1, Oak. 4, Cle. 3, Bal. 3)	June 30	_	July 10						
11	1992	(Sea. 1, Min. 3, Tor. 4, Cle. 2, Det. 1)	June 28	_	July 9						
11	1999	(L.A. 2, S.D. 3. Tex. 2, Bal. 3, T.B. 1)	July 16	_	July 26						
11	2016	(Oak. 1, Sea. 4, Chi. 2, Cle. 4)	Aug. 4		Aug. 20						
10	1963	(Det. 1, Bal. 3, Wash. 4, N.Y. 2)	June 30	_	July 12						
10	1969	(N.Y. 4, Bos. 3, Det. 3)	May 16	_	May 25						
10	1993	(Cle. 2, Bos. 3, N.Y. 4, Oak. 1)	July 17	_	July 26						
9	1961	(N.Y. 3, Chi. 5, K.C. 1)	June 11	_	June 16						
9	1970	(Min. 3, K.C. 2, Chi. 2, Mil. 2)	Sept. 4	_	Sept. 12						
9	1980	(N.Y. 3, Bos. 4, Bal. 2)	June 11	_	June 19						
9	1987	(N.Y. 4, Bal. 2, Tor. 3)	May 22	_	May 31						
9	1995	(Bal. 3, N.Y. 3, Bos. 3)	Aug. 25	_	Sept. 3						
9	1995	(Chi. 1, K.C. 3, Oak. 3, Tex. 2)	Sept. 13	_	Sept. 23						





CLUB HISTORY 1-0 WINS AND LOSSES

GAMES: 231 RECORD: 128-103 HOME/ROAD: 132/99 HOME RECORD: 91-41 ROAD RECORD: 37-62

MOST WINS: Chance (11); Finley (10); Ryan (7); Tanana, Newman (5); May, Washburn (4)
MOST LOSSES: Brunet (6); Wright, Tanana (5); Newman, May, McGlothlin, Ryan, Finley (4)

MOST DECISIONS: Finley (14, 10-4); Chance (13, 11-2); Ryan (11, 7-4); Tanana (10, 5-5); Newman (9, 5-4); Brunet (9, 3-6)

EXTRA-INNING GAMES: 32

RECORD: 20-12 ROAD RECORD: 6-6 HOME RECORD: 14-6

DATE	OPP	H/R	W/L	WINNER	LOSER	DATE	OPP	H/R	W/L	WINNER	LOSER
7/9/61	DET (1)	R	L	Lary	Grba	5/18/69	NY (2)	R	L	Hamilton	Wilhelm
4/12/62	CHI	R	W	McBRIDE	HORLEN	6/22/69	CHI	Н	L	WYNNE	McGlothlin
5/20/62	BOS	R	W	Belinsky	Schwall	7/2/69	KC	R	L	BUTLER	MURPHY
6/6/62	CHI	Н	W	McBRIDE	HERBERT	9/4/69	CHI	Н	W	May	John
7/17/62	DET	Н	W	McBRIDE	Aguirre	4/30/70	NY	R	L	BAHNSEN	May
8/10/62	MIN	H (11)	W	CHANCE	KAAT	9/3/70	KC	Н	W	BRADLEY	ROOKER
4/13/63	CHI	H (15)	W	Navarro	Peters	5/20/71	MIN	Н	W	WRIGHT	Corbin
6/4/63	CHI	HÌ.	W	OSINSKI	Peters	7/2/71	OAK	H	W	CLARK	ODOM
6/21/63	WAS	Н	W	Chance	Rudolph	7/9/71	OAK	R (20)	L	Knowles	Queen
7/17/63	CLE (2)	Н	W	Foytack	Kralick	8/5/71	CHI	Н	L	WOOD	WRIGHT
7/31/63	CLE (1)	R	L	LATMAN	Newman	8/27/71	BOS	Н	W	Messersmith	SIEBERT
8/9/63	NY	Н	L	BOUTON	D. Lee	9/8/71	OAK	R	Ļ	HUNTER	MAY
6/2/64	BOS	H	w	CHANCE	Lamabe	9/13/71	MIN	Н	Ļ	KAAT	MURPHY
6/26/64	KC (1)	H	w	Belinsky	Drabowsky	9/29/71	MIN	R H	L W	BLYLEVEN	WRIGHT
7/11/64	CHI	Н.	w	CHANCE	Talbot	4/15/72	TEX CLE	H	L	MESSERSMITH	Bosman
7/15/64	DET (2)	H	W	CHANCE	Regan	6/15/72 7/5/72	MIL	Н	W	COLBERT RYAN	Wright
7/17/64	MIN	R	W	Newman	Stigman	7/16/72	MIL (1)	R R	W	MAY	STEPHENSON
7/17/64	KC	R	L	O'DONOGHUE	D. Lee			R R	W		COLBORN
8/5/64	BAL	Н	W	Chance	Bunker	7/22/72 7/31/72	NY (1) KC	H	L	Barber NELSON	Lyle
8/18/64	DET (1)	R	W	CHANCE	Aguirre	8/9/72	CHI	Н	Ĺ	WOOD	Ryan Ryan
		R				8/27/72	CLE	H (12)	w	RYAN	Hennigan
8/18/64	DET (2)		L	LOLICH	Newman	9/3/72	BAL	H (10)	W	MESSERSMITH	WATT
8/22/64	CLE (1)	R	L	SIEBERT	Chance	9/15/72	CHI	H (11)	W	MAY	BRADLEY
9/5/64	BAL	H	W	Brunet	Barber	9/22/72	MIN	R (11)	Ľ	BLYLEVEN	MESSERSMITH
9/22/64	CHI	Н	W	NEWMAN	Howard	4/25/73	BAL	H	w	SINGER	McNALLY
9/25/64	MIN	Н	W	CHANCE	KAAT	5/4/73	BAL	R	w	MAY	McNALLY
4/25/65	NY (2)	R	L	STOTTLEMYRE	May	6/9/73	MIL	H	ï	Colborn	MAY
5/3/65	BOS	Н	W	CHANCE	Stephenson	6/21/73	MIN	R	ī	BLYLEVEN	WRIGHT
5/21/65	CHI	Н	W	Newman	JOHN	8/26/73	BOS	Н	w	SINGER	TIANT
6/19/65	CLE	R	L	TERRY	Newman	7/6/74	CLE	Н	Ĺ	Bosman	FIGUEROA
7/4/65	CHI	Н	L	John	Brunet	8/19/74	DET	H	w	TANANA	Holdsworth
7/10/65	CLE	Н	W	Newman	McDOWELL	8/20/74	DET	H (11)	Ĺ	LOLICH	RYAN
8/31/65	NY	Н	W	CHANCE	Stafford	9/5/74	CHI	н`′	L	Johnson	FIGUEROA
9/3/65	KC (2)	Н	L	Krausse	Newman	9/8/74	CHI	Н	L	Kaat	HASSLER
5/5/66	KC	Н	W	Newman	Sheldon	4/26/75	OAK	Н	W	Tanana	HOLTZMAN
6/3/66	DET	Н	L	Aguirre	M. LOPEZ	5/4/75	TEX	R	L	Hands	HASSLER
6/8/66	CHI	Н	W	BRUNET	Lamabe	5/16/75	BAL	R	L	PALMER	TANANA
6/19/66	KC (1)	R	L	KRAUSSE	WRIGHT	5/31/75	BAL	Н	L	CUELLAR	SINGER
6/25/66	BAL	Н	L	Bunker	BRUNET	6/1/75	BAL	Н	W	RYAN	Grimsley
7/6/66	DET	R (10)	w	Brunet	Sherry	6/22/75	TEX	Н	W	FIGUEROA	JENKINS
7/20/66	BOS (2)	R (10)	W	Rojas	Wyatt	6/23/75	TEX	H (13)	L	Umbarger	Kirkwood
8/12/66	CHI	R	Ĺ	JOHN	CHANCE	7/23/75	BAL	R	W	TANANA	PALMER
8/23/66	NY	R	w	CHANCE	Peterson	8/10/75	NY	Н	W	Scott	MAY
5/12/67	CHI	R	L	Horlen	Sanford	9/19/75	MIN	Н	W	Pactwa	BLYLEVEN
5/13/67	CHI	R (10)	Ĺ	O'TOOLE	Rojas	4/26/76	MIL	R	L	Colborn	TANANA
6/1/67	WAS	R (10)	Ĺ	PASCUAL	Clark	5/12/76	TEX	Н	L	SINGER	Kirkwood
7/13/67	CHI	R	Ĺ	Peters	Brunet	5/26/76	CHI	H (11)	L	Brett	KIRKWOOD
						6/15/76	MIL	Н	W	RYAN	COLBORN
8/8/67	NY	Н	L W	Monbuquette	Brunet	8/ 5/76	TEX	R	L	BLYLEVEN	ROSS
8/11/67	BOS	H		McGLOTHLIN	Stange	9/20/76	TEX	Н	W	RYAN	BLYLEVEN
9/2/67	CLE	H (12)	W	Rojas	Allen	10/3/76	OAK	R	W	RYAN	TORREZ
4/10/68	NY	R	L	STOTTLEMYRE	Brunet	5/30/77	CLE	R	L	ECKERSLEY	TANANA
6/28/68	WAS (2)	R (11)	W	Pattin	Knowles	6/10/77	CLE	Η (10)	W	TANANA	GARLAND
7/27/68	CHI	Н	L	Priddy	Brunet	6/24/77	TEX	H (10)	L	Devine	TANANA
8/6/68	WAS (2)	R	L	COLEMAN	McGlothlin	7/31/77	BOS	Н	L	AASE	LaRoche
8/10/68	BAL	R	L	BRABENDER	MURPHY	4/7/78	OAK	Η (4.4)	W	TANANA	Langford
8/19/68	BAL	Н	L	HARDIN	McGLOTHLIN	4/13/78	MIN	H (11)	W	LaRoche	T. Johnson
9/28/68	CHI	Н	W	Pattin	Fisher	6/7/78	OAK (2)	R	L	Keough	Griffin
4/29/69	SEA	R	L	PATTIN	McGLOTHLIN	8/1/78	OAK	Н	Ļ	LANGFORD	RYAN
5/14/69	WAS	Н	W	McGlothlin	Hannan	8/7/78	OAK	R	L	RENKO	AASE
						8/20/78	BAL	H (14)	W	Griffin	Stanhouse

CLUB HISTORY 1-0 WINS AND LOSSES



DATE	OPP	H/R	W/L	WINNER	LOSER	DATE	OPP	H/R	W/L	WINNER	LOSER
9/11/78	TEX	R	L	JENKINS	HARTZELL	5/6/00	SEA	R	L	Sasaki	Holtz
5/2/79	NY	Н	W	RYAN	GUIDRY	9/6/00	DET	R	W	Schoeneweis	Sparks
5/23/79	MIL	R	L	TRAVERS	AASE	9/17/00	MIN	R	L	RADKE	BELCHER
7/2/80	CHI	R	L	BAUMGARTEN	TANANA	6/8/01	LAD	R	W	Valdez	Carrara
9/22/81	CHI	Н	W	Moreno	BAUMGARTEN	6/13/01	SF	R	L	Ortiz	Schoeneweis
10/3/81	TEX	R	L	BUTCHER	MORENO	7/2/01	OAK	R (12)	L	Tam	Hasegawa
5/19/83	SEA	R	L	YOUNG	FORSCH	7/29/01	BAL	Н	L	Mercedes	Valdez
8/24/83	MIL	R (14)	L	Slaton	Hassler	4/23/02	SEA	R	L	Franklin	ORTIZ
9/14/83	KC	H (14)	L	Armstrong	Steirer	7/3/02	BAL	Н	W	Washburn	ERICKSON
6/29/84	MIL	R	L	Haas	ROMANICK	7/11/02	KC	R	W	Washburn	MAY
7/25/84	SEA	H (10)	W	Sanchez	BEATTIE	7/28/02	SEA	R	W	Appier	Sasaki
8/18/84	BAL	R	L	BODDICKER	Witt	8/11/02	TOR	R	W	Washburn	Halladay
9/30/84	TEX	R	W	WITT	HOUGH	9/17/02	OAK	R (10)	W	Weber	Koch
6/9/85	KC	Н	W	Romanick	JACKSON	7/4/03	OAK	R	W	Sele	MULDER
9/27/86	TEX	Н	L	HOUGH	Sutton	5/1/04	MIN	R	W	Rodriguez	Rincon
4/18/87	MIN	Н	W	Candelaria	VIOLA	5/7/04	TB	Н	W	LACKEY	Hendrickson
6/12/87	KC	R	L	SABERHAGEN	WITT	5/18/04	NYY	H (11)	W	Shields	Quantrill
9/29/87	CHI	R	L	Bannister	WITT	6/8/04	MIL	H (17)	L	Kinney	Ortiz
5/4/88	DET	Н	L	MORRIS	PETRY	9/8/04	TOR	Н	L	Miller	Escobar
6/4/88	MIL	R	L	HIGUERA	PETRY	9/15/04	SEA	R	L	FRANKLIN	Lackey
6/7/88	TEX	R	W	Finley	HOUGH	9/19/04	TEX	Н	L	Young	Washburn
6/10/88	KC	Н	W	PETRY	Leibrandt	4/16/05	OAK	R (10)	L	Calero	Shields
4/26/89	DET	Н	W	Finley	MORRIS	4/24/05	OAK	Н	W	Shields	BLANTON
4/30/89	TOR	H (11)	W	McClure	Henke	6/15/05	WAS	Н	L	Drese	COLON
6/7/89	CLE	Н	L	SWINDELL	FINLEY	5/1/06	OAK	Н	L	Zito	Carrasco
7/18/89	TOR	R	W	BLYLEVEN	KEY	9/4/06	BAL	Н	W	Weaver	Lopez
8/20/89	CLE	Н	W	McCASKILL	BLACK	6/27/07	KC	Н	L	de la Rosa	Weaver
4/11/90	SEA	Н	W	Langston	Hanson	4/2/08	MIN	R	W	Saunders	Blackburn
6/4/90	TEX	R	L	Brown	McCaskill	5/26/08	DET	H (12)	W	Arredondo	Dolsi
6/22/90	DET	Н	W	Bailes	Gibson	6/28/08	LAD	R	L	Billingsley	Weaver
8/17/90	BOS	R	W	FINLEY	BODDICKER	6/29/08	LAD	R	W	Lackey	Lowe
9/2/90	CHI	Н	W	Finley	FERNANDEZ	8/1/08	NYY	R	W	Santana	Rivera
8/24/91	BOS	Н	W	McCaskill	Morton	5/9/09	KC	Н	W	SAUNDERS	GREINKE
8/28/91	DET	Н	W	J. Abbott	GULLICKSON	7/8/10	CWS	R	L	DANKS	SANTANA
9/7/91	MIL	Н	W	Finley	NAVARRO	7/23/10	TEX	R	L	Wilson	Saunders
9/8/91	MIL	Н	W	J. Abbott	Plesac	8/29/10	BAL	R	L	Guthrie	Weaver
9/13/91	CHI	Н	L	McDOWELL	J. ABBOTT	5/28/11	MIN	R	L	Burnett	Takahashi
4/29/92	TOR	R	L	STOTTLEMYRE	J. ABBOTT	6/29/11	WAS	Н	W	Haren	ZIMMERMAN
8/11/92	MIL	Н	W	Grahe	Navarro	7/5/11	DET	Н	W	HAREN	Verlander
9/26/92	CHI	R	W	Finley	Fernandez	7/21/11	TEX	Н	W	Weaver	Wilson
8/24/93	BAL	R	L	Moyer	FINLEY	8/5/11	SEA	Н	W	Walden	Cortes
9/22/93	CHI	Н	L	Alvarez	FINLEY	6/19/13	SEA	Н	W	Wilson	Saunders
6/14/94	KC	R	W	FINLEY	Gubicza	7/24/13	MIN	Н	W	Weaver	Pelfrey
6/29/94	OAK	R	L	Eckersley	FINLEY	7/31/14	BAL	R (13)	W	Santiago	Webb
7/2/94	BAL	R	W	LANGSTON	McDONALD	6/13/15	OAK	Н	W	Wilson	GRAVEMAN
7/8/95	MIL	Н	W	LANGSTON	BONES	7/17/15	BOS	Н	W	Smith	Uehara
5/28/96	NY	Н	W	GRIMSLEY	ROGERS	8/19/15	CWS	Н	W	Weaver	Samardzija
6/30/96	OAK	Н	W	Hancock	WASDIN	7/16/16	CWS	Н	W	SHOEMAKER	Shields
7/22/96	DET	Н	W	Finley	OLIVARES	4/16/17	KC	R	L	Kennedy	Skaggs
6/23/97	TEX	R	W	Watson	Oliver	9/12/17	HOU	Н	L	Verlander	Richards
5/12/99	NYY	R	W	Finley	Cone	6/5/18	KC	Н	W	HEANEY	Keller
7/23/99	BAL	R	L	Guzman	McDowell	9/9/18	CWS	R	W	Heaney	Hamilton
9/15/99	KC	R	W	Finley	Carter	9/11/18	TEX	Н	W	N. Ramirez	Sampson
10/3/99	TEX	Н	W	Washburn	Morgan	7/31/21	OAK	Н	W	Barria	Irvin
4/23/00	TB	R	L	Eiland	Dickson						

MLB SECURITY POLICIES

CAPS indicate Complete Games

Bag Inspections: Fans may not bring coolers, backpacks and large bags (exceeding 16x16x8) into any ballpark. All bags will be inspected before they are permitted into the ballpark.

Vehicles: Only authorized vehicles may be parked within 100 feet of any ballpark exterior. Authorized vehicles may include law enforcement/emergency vehicles, broadcast equipment trucks, and vehicles of Club staff, players and their families and umpires. Unattended cars left overnight will be investigated and removed as soon as possible.

Clubhouse and Field Access: Clubhouse security will be provided for at least four hours prior to each game. With the exception of permitted players' family members, absolutely no one without proper credentials will be given access to the clubhouse, field or press box. Except for uniformed players and staff, all persons entering the clubhouse or field area (including credentialed personnel and permitted players' family members) must present photo identification and be logged in prior to gaining access.

Club security personnel will make random credential checks of photographers and others present on the field. All equipment and bags used by members of the press must be thoroughly inspected before being allowed into a ballpark. All broadcast equipment trunks must be removed from the ballpark immediately following pre-game set-up.





CLUB HISTORY ANGELS NOTABLE TRADES

DATE	CLUB	ACQUIRED	TRADED	DATE	CLUB	ACQUIRED	TRADED
4/1/61	Chicago (N.L.)	Lou Johnson, of	Jim McAnany, of	10/5/71	Cleveland	Vada Pinson, of	Alex Johnson, of
4/4/61	New York (A.L.)	Fritz Brickell, inf	Duke Maas, p			Frank Baker, of	Gerry Moses, c
5/8/61	New York (A.L.)	Lee Thomas, of	Tex Clevenger, p	44/00/0		Alan Foster, p	David La David
		Ryne Duren, p	Bob Cerv, of		Minnesota	Leo Cardenas, inf	Dave LaRoche, p
/7/61	Detroit	Johnny James, p Jim Donohue, p	Jerry Casale, p	12/10//1	New York (N.L.)	Nolan Ryan, p Don Rose, p	Jim Fregosi, inf
, , , 01		bononae, p	, casarc, p			Leroy Stanton, of	
/15/62	Kansas City	Gordy Windhorn, of	Marlan Coughtry, inf			Francisco Estrada, c	
/20/62	Minnesota	Don Lee, p	Jim Donohue, p	1/26/72	Milwaukee	Andy Kosco, of/inf	Tommy Reynolds, of
/21/62	Kansas City	Dan Osinski, p	★Ted Bowsfield, p	5/5/72	Kansas City	Bob Oliver, of/inf	Tom Murphy, p
111/02	Philadelphia	Jacke Davis, of	Earl Averill. c/of	6/10/72 7/28/72	Baltimore Milwaukee	Jerry DaVanon, inf Paul Ratliff, c	Roger Repoz, of Syd O'Brien, inf
/15/63	Detroit	Frank Kostro, inf	George Thomas, of	1/20/12	iviliwaukee	Ron Clark, inf	Joe Azcue, c
13/03	Detroit	Paul Foytack, p	George momas, or	7/29/72	Houston	Jack Hiatt, c	CASH
		,		8/15/72	Boston	Chris Coletta, of	Andy Kosco, of
2/2/63	Cleveland	Barry Latman, p	Leon Wagner, of	8/17/72	Chicago (A.L.)	Bruce Miller, inf	Eddie Fisher, p
/aa / - :			★Joe Adcock, inf			Bruce Kimm, c	
/28/64 /4/64	Detroit Boston	Willie Smith, p/of Lou Clinton, of	Julio Navarro, p Lee Thomas, of	11/20/72	Los Angeles	Frank Robinson, of	Andy Messersmith, p
/4/64 /11/64	Boston Cleveland	LOU CIIIILOII, OT	Lee Thomas, of Billy Moran, inf	11/28//2	ros Angeles	Bill Singer, p	Andy Messersmith, p Ken McMullen, inf
	Minnesota	Vic Power, inf	Frank Kostro, inf			Mike Strahler, p	manamen, mi
		Lennie Green, of				Bill Grabarkewitz, inf	
		, .				Bobby Valentine, inf	
/14/64	Milwaukee	Phil Roof, c	★Dan Osinski, p	4/2/73	Cleveland	Tom McCraw, inf/of	Leo Cardenas, inf
		Ron Piche, p				Bob Marcano, inf	
1/21/64	San Francisco	Jose Cardenal, of	Jack Hiatt, c	4/14/73	San Francisco	Al Gallagher, inf	Bruce Miller, inf
2/3/64	Philadelphia	Costen Shockley, inf Rudy May, p	Bo Belinsky, p	5/20/73	Texas	Mike Epstein, inf Rich Hand, p	Jim Spencer, inf Lloyd Allen, p
1/65	Houston	Al Spangler, of	Don Lee. p			Rick Stelmaszek, c	Lioyu Allell, p
15/65	Cleveland	★Bubba Morton, of	Phil Roof, c	6/15/73	Cincinnati	Richie Scheinblum, of	★Thor Skogan, p
						•	★Terry Wilshusen, p
2/2/65	Baltimore	Norm Siebern, inf	Dick Simpson, of	8/14/73	Philadelphia	★Denny Doyle, inf	Billy Grabarkewitz, inf
2/15/65	Houston	Ed Pacheco, c	Barry Latman, p				★Aurelio Monteagudo,
/27/66	Los Angeles	Howie Reed, p	Dick Egan, p				★Chris Coletta, of
			HJohn Butler, inf	10/22/72	Milwaukee	Ellie Rodriguez, c	Clyde Wright, p
2/2/66	Minnesota	Jimmie Hall, of	Dean Chance, p	10/22//3	waukee	Skip Lockwood, p	Steve Barber, p
, _, 00		Don Mincher, inf	★Jackie Hernandez, inf			Gary Ryerson, p	Ken Berry, of
		Pete Cimino, p				Ollie Brown, of	Art Kusnyer, c
	San Francisco	Len Gabrielson, of	Norm Siebern, inf			Joe Lahoud, of	
2/15/66	Los Angeles	Nick Willhite, p	Bob Lee, p	12/6/73	St. Louis	John Andrews, p	Jeff Torborg, c
/6/67 /10/67	Chicago (A.L.)	Bill Skowron, inf	Charles Nash, inf	2/23/74	Kansas City Kansas City	Barry Raziano, p Paul Schaal, inf	Vada Pinson, of Richie Scheinblum, of
/10/67 /10/67	Los Angeles New York (N.L.)	John Werhas, inf Jack Hamilton, p	Len Gabrielson, of Nick Willhite, p	4/30/74 7/28/74	Chicago (N.L.)	Paul Schaal, inf Horatio Pina, p	Richie Scheinblum, of Rick Stelmaszek, c
/15/67	Baltimore	Woody Held, inf/of	Marcelino Lopez, p	7/31/74	St. Louis	Bob Heise, inf	★Doug Howard, of
-,		,	Tom Arruda, p	.,,			,-0, 01
/15/67	Kansas City	Roger Repoz, inf/of	Jack Sanford, p	12/2/74	Boston	Tommy Harper, of	Bob Heise, inf
		Jack Warner, of		12/3/74	New York (A.L.)	Bill Sudakis, inf	Skip Lockwood, p
1/29/67	Cleveland	Chuck Hinton, of	Jose Cardenal, of	3/22/75	New York (N.L.) Boston	Ike Hampton, c ★Chuck Ross, p	Ken Sanders, p
1/30/67	Cincinnati	Sammy Ellis, p	Bill Kelso, p	6/14/75 9/17/75	San Diego	Gary Ross, p	Denny Doyle, inf Bobby Valentine, of
1,30,07	CCIIIIaci	Janniny Lins, p	Jorge Rubio, p	3/11/13	Suit Diego	Ca. , 11033, p	★Rudy Meoli, inf
/15/68	Cleveland	Vic Davalillo, of	Jimmie Hall, of				,,
20/68	Chicago (A.L.)	Wayne Causey, inf	Woody Held, inf/of	12/10/75	Texas	Jim Spencer, inf	Bill Singer, p
				12/11/75	New York (A.L.)	Bobby Bonds, of	Mickey Rivers, of
0/8/68	Cleveland	Eddie Fisher, p	Jack Hamilton, p				Ed Figueroa, p
2/12/68	Kansas City	Hoyt Wilhelm, p	Ed Kirkpatrick, c/of	12/11/75	Chicago (A.L.)	Bill Melton, inf	Jim Spencer, inf
/20/69	Chicago (A.L.)	Bill Voss, of	Dennis Paepke, c Sammy Ellis, p	1/12/76	St. Louis	Steve Dunning, p Dick Sharon, of	Morris Nettles, of Bill Rothan, p
20/03	ccago (A.L.)	Andy Rubilotta, p	Jannay Ellis, p	3/3/76	Boston	Dick Drago, p	John Balaz, of
4/69	Cleveland	Lou Johnson, of	Chuck Hinton, inf/of	.,.,			Dick Sharon, of
14/69	Chicago (A.L.)	Sandy Alomar, inf	Bobby Knoop, inf				Dave Machemer, inf
		Bob Priddy, p		3/21/76	Los Angeles	Orlando Alvarez, of	Ellie Rodriguez, c
/30/69	St. Louis	Jim Hicks, of	Vic Davalillo, of	5/29/76	St. Louis	Mario Guerrero, inf	Ed Jordan, c
15/69	Boston	Joe Azcue, c	Tom Satriano, c	6/6/76	Houston	Terry Humphrey, c Mike Barlow, p	Ed Herrmann, c
1/24/60	Cincinnati	Mel Queen, p	★Jim McGlothlin, p	9/3/76	St. Louis	Mike Barlow, p Mike Easler, of	Ron Farkas, inf
J, 24, UJ	CCIIIIati	★Alex Johnson, of	★Vern Geishert, p	2/3/10	St. Louis	renne Lasier, or	non raikas, iiii
		★Chico Ruiz, inf	* "	12/3/76	Cleveland	★Stan Perzanowski, p	Bill Melton, inf
		★Pedro Borbon, p		4/4/77	Pittsburgh	Randy Sealy, p	Mike Easler, of
14/70	Cincinnati	Jack Fisher, p	Bill Harrelson, p	5/11/77	Cleveland	Dave LaRoche, p Dave Schuler, p	Bruce Bochte, inf Sid Monge, p
la= (c=			Dan Loomer, inf	6/13/77	Baltimore	Dyar Miller, p	Dick Drago, p
/27/70	Washington	Ken McMullen, inf	Aurelio Rodriguez, inf	6/15/77	Chicago (A.L.)	Ken Brett, p	Don Kirkwood, p
9/70	Chicago (N.I.)	Archie Reynolds, p	Rick Reichardt, of Juan Pizarro, p				John Verhoeven, p John Flannery, inf
2/10	Chicago (N.L.)	Archie Reynolds, p	Juan Fizarro, p	6/15/77	Cincinnatti	Gary Nolan, p	Craig Hendrickson, inf
)/11/70	Boston	Tony Conigliaro, of	Ken Tatum, p				-
-,, 10		Ray Jarvis, p	Jarvis Tatum, of	12/5/77	Chicago (A.L.)	Brian Downing, c	Bobby Bonds, of
		Gerry Moses, c	Doug Griffin, inf			Chris Knapp, p	Thad Bosley, of
	Atlanta	John Burns, c	Marty Perez, inf	12/8/77	Boston	Dave Frost, p Don Aase, p	Dick Dotson, p Jerry Remy, inf
/30/70	Chicago (A.L.)	Ken Berry, of	Jay Johnstone, of	12/8/77	Toronto	Don Aase, p Ron Fairly, inf	Jerry Remy, inf Dale Kelly, c
		Syd O'Brien, inf	Tom Egan, c	12,0,,,		Butch Alberts, inf	
145 170	Cincinnati	Billy Wynne, p	Tom Bradley, p	2/4/78	Minnesota	Dan Ford, of	Ron Jackson, inf
		Jim Maloney, p	Greg Garrett, p				Dannii Candiiila a
/28/71	Milwaukee	Gene Brabender, p	Bill Voss, of				Danny Goodwin, c

CLUB HISTORY ANGELS NOTABLE TRADES



DATE	CLUB	ACQUIRED	TRADED	DATE	CLUB	ACQUIRED	TRADED
12/5/78 2/3/79	Montreal Minnesota	CASH Rod Carew, inf	Tony Solaita, inf Ken Landreaux, of Dave Engle, inf	12/6/92	New York (A.L.)	J.T. Snow, inf Russ Springer, p Jerry Nielsen, p	Jim Abbott, p
			Paul Hartzell, p Brad Havens, p	12/8/92	Toronto	Kelly Gruber, inf CASH	Luis Sojo, inf
5/4/79 6/5/79 8/29/79	Texas Baltimore Seattle	Bert Campaneris, inf Larry Harlow, of John Montague, p	Dave Chalk, inf Floyd Rayford, inf HJim Anderson, inf	1/15/93	Montreal	Jeff Tuss, p #Keith Morrison, p	Lee Stevens, inf
12/6/79	Kansas City	Al Cowens, of	Willie Aikens. inf	12/9/93	New York (A.L.)	Spike Owen, inf	Jose Musset, p
		Todd Cruz, inf HCraig Eaton, p	Rance Mulliniks, inf	3/25/94 3/29/94	San Francisco San Diego	Steve Hosey, of Harold Reynolds, 2b	Bob Gamez, p Hilly Hathaway, p
5/27/80 6/12/80	Detroit Chicago (A.L.)	Jason Thompson, inf Randy Scarbery, p	Al Cowens, of Todd Cruz, inf	6/24/94 7/23/94	Baltimore Chicago (A.L.)	HBo Ortiz, of Jeff Schwarz, p	Dwight Smith, of Bob Melvin, c
12/10/80	Boston	Rick Burleson, inf Butch Hobson, inf	Rick Miller, of Mark Clear, p	4/13/95 7/ 8/95	Detroit St. Louis	Tony Phillips, of John Habyan, p	Chad Curtis, of Mark Sweeney, of
1/23/81	Boston	Fred Lynn, of Steve Renko, p	Carney Lansford, inf Joe Rudi, of Frank Tanana, p	7/27/95	Chicago (A.L.)	Jim Abbott, p Tim Fortugno, p	Andrew Lorraine, p Bill Simas, p John Snyder, p
4/1/01	Houston	Jim Dorsey, p		8/9/95	Dhila dalahia	Davis Callaghas of	McKay Christensen, of
4/1/81 4/1/81	Pittsburgh	Ken Forsch, p Ed Ott, c Mickey Mahler, p	Jason Thompson, inf		Philadelphia Oakland	Dave Gallagher, of Mike Aldrete, of	Kevin Flora, of HRuss Springer, p Demond Smith, of
12/11/81	Pittsburgh	Tim Foli, inf	Brian Harper, c	8/24/95 1/18/96	New York (N.L.)	Aaron Ledesma, inf	Kevin Flora, of
1/28/82	Baltimore	Doug DeCinces, inf Jeff Schneider, p	Dan Ford, of	2/15/96	Cleveland	Jason Grimsley, p Pep Harris, p	Brian Anderson, p
5/11/82	Minnesota	Doug Corbett, p Rob Wilfong, inf	Tom Brunansky, of Mike Walters, p	2/29/96 5/27/96	Cincinnati Cincinnati	Don Slaught, c Chuck McElroy, p	CASH Lee Smith, p
8/31/82	New York (A.L.)	Tommy John, p	HDennis Rasmussen, p	6/12/96	New York (A.L.)	Rich Monteleone, p	Mike Aldrete, of
12/8/83	New York (A.L.)	Curt Kaufman, p	Tim Foli, inf	6/15/96 7/27/96	St. Louis Chicago (A.L.)	Pat Borders, c Robert Ellis, p	Ben VanRyn, p Pat Borders, c
12/20/83	Milwaukee	Jim Slaton, p	Bobby Clark, of	7/31/96 8/31/96	Detroit Chicago (A.L.)	Greg Gohr, p HScott Vollmer, c	Damion Easley, inf Don Slaught, c
8/2/85	Pittsburgh	John Candelaria, p Al Holland, p	Mike Brown, of Pat Clements, of	10/28/96	Kansas City	Mark Gubicza, p	Chili Davis, dh
9/10/85	Oakland	George Hendrick, of Don Sutton, p Robert Sharpnack, p	Bob Kipper, p Jerome Nelson, of	11/27/96	San Francisco	Mike Bovee, p Allen Watson, p Fausto Macey, p	J.T. Snow, 1b
				12/5/96	New York (A.L.)	Jim Leyritz c/inf	HJeremy Blevins, p
12/2//85	Montreal	Gary Lucas, p	Luis Sanchez, p Tim Arnold, c	4/14/97 5/18/97	San Francisco Chicago (A.L.)	Rich DeLucia, p Tony Phillips, of	Ryan Kane, inf HTravis Thurmond, p Jorge Fabregas, c
12/19/86	New York (A.L.)	Butch Wynegar, c HAlan Mills, p	Ron Romanick, p	7/29/97	Texas	Chad Kreuter, c Ken Hill, p	Chuck McElroy, p Jim Leyritz, c
8/29/87	Pittsburgh	Johhny Ray, inf	Bill Merrifield, inf				HRobert Sasser, inf
9/16/87	New York (N.L.)	HMiguel Garcia, p Shane Young, p	John Candelaria, p Jeff Richardson, p	8/13/97 8/23/97	San Diego San Diego	Rickey Henderson, of Stevenson Agosto, p Angelo Encarnacion, c	Ryan Hancock, p HGeorge Arias, inf Aaron Guiel, inf/of
12/5/87	Detroit	David Datas and	Gary Pettis, of	10/31/97		Mike Bell, inf	Matt Perisho, p
6/7/88	Cleveland	Dan Petry, p Brian Dorsett, c	HColby Ward, p	10/31/97	Detroit	Phil Nevin, inf/of Matt Walbeck, c	Nick Skuse, p
10/3/88 11/3/88	Philadelphia Minnesota	Lance Parrish, c Bert Blyleven, p	David Holdridge, p Mike Cook, p	3/30/98 7/30/98	St. Louis Chicago (A.L.)	Craig Shipley, inf Charlie O'Brien, c	Chip Hale, inf Jason Stockstill, p
11/3/00	Willinesota	Kevin Trudeau, p Paul Sorrento, inf	Rob Wassenaar, p	8/7/98	Milwaukee	Jeff Juden, p	Brian Tokarse, p
11/17/88	New York (A.L.)	Eric Schmidt, p	Brian Dorsett, c	8/20/98	Oakland	Mike Fetters, p	CASH
12/7/88 9/6/89	Milwaukee Cleveland	Bill Schroeder, c Ron Tingley, c	Gus Polidor, inf HMark McLemore	8/28/98 9/18/98	Philadelphia Chicago (A.L.)	Gregg Jefferies, inf Chad Kreuter, c	HDoug Nickle, p CASH
1/9/90	Cleveland	Scott Bailes, p	Colin Charland, p Jeff Manto, inf	12/14/98 3/29/99	St. Louis San Diego	Mark Petkovsek, p Andy Sheets, inf	HMatt Garrick, c Phil Nevin, inf
4/29/90	New York (A.L.)	Luis Polonia, of	Claudell Washington, of Rich Monteleone, p	3/30/99	Toronto	Gus Kennedy, of Tomas Perez, inf	Keith Volkman, p Dave Hollins, inf
5/11/90	New York (A.L.)	Dave Winfield, of	Mike Witt, p	7/29/99	Oakland	Nathan Haynes, of Jeff DaVanon, of	Omar Olivares, p Randy Velarde, inf
12/2/90	Toronto	Junior Felix, of Luis Sojo, inf	Devon White, of Willie Fraser, p			Elvin Nina, p	
12/4/90	Baltimore	Dave Gallagher, of Mike Hook, p	David Martinez, p	3/23/00	St. Louis	Kent Bottenfield, p Adam Kennedy, inf	HJim Edmonds, of
3/14/91	Milwaukee	Dave Parker, 1b/DH	Dante Bichette,of HBrandy Vann, p	7/30/00 8/22/00	Philadelphia Colorado	Ron Gant, of Scott Karl, p	Kent Bottenfield, p CASH
7/30/91	San Diego	Shawn Abner, of	Jack Howell, inf	12/10/00		Wilmy Caceres, inf	Seth Etherton, p
12/8/91	Philadelphia Milwaukee	Von Hayes, of	Kyle Abbott, Ihp Ruben Amaro, Jr., of	3/25/01 3/28/01	Chicago (N.L.) New York (A.L.)	Jose Nieves, inf Glenallen Hill, of	Mike Fyhrie, p Darren Blakely, of
12/10/91		Chuck Crim, p HKen Rivers, c	Mike Fetters, p HMarcus Moore, p	12/17/01	Tampa Bay	Mickey Callaway, rhp	Wilmy Caceres, inf
12/10/91 4/12/92	New York (N.L.) New York (N.L.)	Hubie Brooks, of Julio Valera, p	Dave Gallagher, of Dick Schofield, inf	12/27/01 1/17/02	New York (N.L.) Toronto	Kevin Appier, rhp Brad Fullmer, 1b/dh	Mo Vaughn, inf Brian Cooper, rhp
7/30/92	Toronto	HJulian Vasquez, p Rob Ducey, of	Mark Eichhorn, p	7/31/02	Milwaukee	Alex Ochoa, of Sal Fasano, c	Jorge Fabregas, c HJohnny Raburn, inf



HPedro Liriano, rhp



Greg Myers, c

ANGELS.COM



CLUB HISTORY ANGELS NOTABLE TRADES

DATE	CLUB	ACQUIRED	TRADED
7/29/03	Chicago (A.L.)	Gary Glover, rhp Tim Bittner, lhp Scott Dunn, rhp	Scott Schoeneweis, Ihp Doug Nickle, rhp
1/19/04	Washington	Maicer Izturis, inf Juan Rivera, of	Jose Guillen, of
	Cincinnati	Dustin Moseley, rhp	Ramon Ortiz, rhp
/29/05	New York (A.L.)	Bret Prinz, rhp	Wil Nieves, c
/30/05	San Francisco	Jason Christiansen, Ihp	Dusty Bergman, Ihp Ronnie Ray, rhp
/20/06	Arizona	Edgardo Alfonzo, inf Jason Bulger, rhp	Steve Finley, of Alberto Callaspo, inf
/30/06	Cincinnati	Kyle Edens, rhp	Esteban Yan, rhp
/5/06	St. Louis	Terry Evans, of	Jeff Weaver, rhp
1/20/06	Florida	Chris Resop, rhp	Kevin Gregg, rhp
2/15/06	Boston	Phil Seibel, lhp	Brendan Donnelly, rhp
/21/07	New York (A.L.)	Jeff Kennard, rhp	Jose Molina, c
1/19/07	Chicago (A.L.)	Jon Garland, rhp	Orlando Cabrera, inf
//29/08	Atlanta	Mark Teixeira, inf	Casey Kotchman, inf Steve Marek, rhp
3/28/09	Tampa Bav	Scott Kazmir, LHP	★Sean Rodriguez, inf
,	r ·1	,	Alex Torres, Ihp
			Matt Sweeney, inf
/22/10	Kansas City	Alberto Callaspo, inf	Sean O'Sullivan, rhp Will Smith, lhp
7/25/10	Arizona	Dan Haren, rhp	Joe Saunders, Ihp
			Rafael Rodriguez, rhp
			Patrick Corbin, Ihp
/27/10	Minnesota	Brian Fuentes, Ihp	★Tyler Skaggs, lhp HLoek Van Mil, rhp
0/21/11		Vernon Wells, of	Mike Napoli, c
. 1001			Juan Rivera, of
1/30/11	Colorado Toronto	Chris Iannetta, c Brad Mills, lhp	Tyler Chatwood, rhp Jeff Mathis, c
/3/12	San Diego	Ernesto Frieri, rhp	Alexi Amarista, inf
	-		Donn Roach, rhp
/27/12	Milwaukee	Zack Greinke, rhp	Jean Segura, inf
			Johnny Hellweg, rhp Ariel Pena, rhp
	Seattle	Jason Vargas, Ihp	Kendrys Morales, inf
/26/13	New York (A.L.)	Exicardo Cayones, of	Vernon Wells, of
/27/13	Tampa Bay	Kramer Sneed, Ihp Dane De La Rosa, rhp	Steven Geltz, rhp
/29/13	Atlanta	Cory Rasmus, rhp	Scott Downs, lhp
/30/13		Grant Green, inf	Alberto Callaspo, inf
1/22/13	St. Louis	David Freese, inf	Peter Bourjos, of
2/10/13	Arizona	Fernando Salas, rhp Tyler Skaggs, lhp	Randal Grichuk, of Mark Trumbo, inf/of
1241:-	D. 1 1	Hector Santiago, Ihp	★A.J. Schugel, rhp
/21/14 /27/14	Detroit Pittsburgh	Jose Alvarez, Ihp Jason Grilli, rhp	Andrew Romine, inf Ernesto Frieri, rhp
/5/14	Arizona	Tony Campana, of	Zach Borenstein, of
		Joe Thatcher, Ihp	Joey Krehbiel, rhp
/19/14	San Diego	Huston Street, rhp Trevor Gott, rhp	Taylor Lindsey, inf Elliot Morris, rhp
		nevor dott, mp	Jose Rondon, inf
7/14	Cleveland	Vinnie Pestano, rhp	R.J. Alvarez, rhp Michael Clevinger, rhp
3/21/14	Chicago (A.L.)	Gordon Beckham, inf	CASH
1/5/14	Houston	Nick Tropeano, rhp	Hank Conger, c
		Carlos Perez, c	-
	Tampa Bay	Cesar Ramos, Ihp	Mark Sappington, rhp
.2/9/14 .2/11/14	Los Angeles Colorado	Drew Butera, c Josh Rutledge, inf	Matt Long, of Jairo Diaz, rhp
2/11/14		Andrew Heaney, lhp	Howie Kendrick, inf
2/16/14	Tampa Bay	Matt Joyce, of	Kevin Jepsen, rhp
2/19/14	Kansas City	Johnny Giavotella, inf	Brian Broderick, rhp
/27/15 /28/15	Boston Tampa Bay	Shane Victorino, of David DeJesus, of	Josh Rutledge, inf Eduar Lopez, rhp
			Eric Stamets, inf
1/12/15	Atlanta	Andrelton Simmons, inf	Erick Aybar, inf
			Sean Newcomb, rhp Chris Ellis, rhp
2/10/15	Washington	Yunel Escobar, inf	Trevor Gott, rhp
2,10,13	**asiiiiRroii	runel Escobal, IIII	nevor dott, mp

DATE	CLUB	ACQUIRED	TRADED		
11/3/16	Detroit	Cameron Maybin, of	Victor Alcantara, rhp		
12/10/16	Washington	Danny Espinosa, inf	Austin Adams, rhp		
0/24/47	Date: 1	to all a trace of	Kyle McGowin, rhp		
8/31/17 8/31/17	Detroit Atlanta	Justin Upton, of Brandon Phillips, inf	Grayson Long, rhp Tony Sanchez, c		
0/31/1/	Atlanta	Brandon Fillings, IIII	iony sanchez, c		
11/30/17	Atlanta	Jim Johnson, rhp	Justin Kelly, Ihp		
		International Pool Space			
12/13/17	Detroit	Ian Kinsler, inf	Wilkel Hernandez, rhp		
			Troy Montgomery, of		
2/17/18	Tampa Bay	★Luis Rengifo, inf	C.J. Cron, inf		
7/26/18 7/30/18	Houston Boston	Brandon Sandoval, Ihp Ty Buttrey, rhp	Martin Maldonado, c Ian Kinsler, inf		
//30/16	BUSTOII	Williams Jerez, Ihp	idii Kilisler, iiii		
		williams serez, imp			
11/29/18	Chicago (N.L.)	Tommy La Stella, inf	★Conor Lillis-White, lhp		
12/4/19	Baltimore	Dylan Bundy, rhp	Kyle Bradish, rhp		
			Kyle Brnovich, rhp		
			Isaac Mattson, rhp		
42/40/40	c	A.C	Zach Peek, rhp		
12/10/19	San Francisco	★Garrett Williams, Ihp	Zack Cozart, inf Will Wilson, inf		
1/14/20	Arizona	Matt Andriese, rhp	Jeremy Beasley, rhp		
8/28/20	Oakland	Franklin Barreto, inf	Tommy La Stella, inf		
8/30/20	San Diego	Gerardo Reyes, rhp	Jason Castro. c		
8/31/20	Cincinnati	Packy Nughton, Ihp	Brian Goodwin, of		
		★Jose Salvador, Ihp			
12/02/20	Baltimore	José Iglesias, inf	Garrett Stalling, rhp		
,,			Jean Pinto, rhp		
12/07/20	Cincinnati	Raisel Iglesias, rhp	Noé Ramirez, rhp		
		CASH	★Leo Rivas, inf		
2/2/21	Baltimore	Alex Cobb, rhp	Jahmai Jones, inf		
-1-1		CASH			
2/4/21	St. Louis	Dexter Fowler, of CASH	CASH		
2/8/21	Tampa Bay	Aaron Slegers, rhp	CASH		
5/18/21	Tampa Bay	Hunter Strickland, rhp	CASH or PTBNL		
6/12/21	Milwaukee	CASH	Hunter Strickland, rhp		
7/30/21	San Francisco	Sam Selman, Ihp	Tony Watson, Ihp		
		Ivan Armstring, rhp			
		Jose Marte, rhp			
	New York (A.L.)	Janson Junk, rhp	Andrew Heaney, Ihp		
11/22/21	Now York (A !)	Elvis Peguero Tyler Wade	PTBNL		
11/22/21	New York (A.L.)	iyier waue	PIDNL		
#Compens	ation for player w	ho retired			
*Designates player to be named later					

NOTABLE FREE AGENT SIGNINGS



DATE	DI AVED (DOCITION	PREMIONIC CLUB		DI AVED (DOCUTION	
DATE 11/16/76	PLAYER/POSITION	PREVIOUS CLUB Oakland	DATE 12/2/05	PLAYER/POSITION	PREVIOUS CLUB
	Don Baylor, dh/of	Oakland		Hector Carrasco, rhp	Washington
11/17/76	Joe Rudi, inf		2/23/06	Jeff Weaver, rhp	Los Angeles (N.L.)
11/24/76	Bobby Grich, inf	Baltimore	11/19/06	Justin Speier, rhp	Toronto
11/21/77	Lyman Bostock, of	Minnesota	11/22/06	Gary Matthews Jr., of	Texas
12/3/78	Jim Barr, rhp	San Francisco	12/11/06	Darren Oliver, Ihp	New York (N.L.)
11/16/79	Bruce Kison, rhp	Pittsburgh	1/8/07	Shea Hillenbrand, inf	San Francisco
12/5/79	Freddie Patek, inf	Kansas City	11/22/07	Torii Hunter, of	Minnesota
12/2/80	Geoff Zahn, LHP	Minnesota	12/31/08	Brian Fuentes, Ihp	Colorado
12/29/80	Juan Beniquez, OF	Seattle	2/12/09	Bobby Abreu, of	New York (A.L.)
1/16/81	Bill Travers, LHP	Milwaukee	12/14/09	Hideki Matsui, of	New York (A.L.)
1/22/82	Reggie Jackson, OF	New York (A.L.)	12/23/09	Fernando Rodney, rhp	Detroit
1/21/83	Ellis Valentine, of	New York (N.L.)	1/20/10	Joel Pineiro, rhp	St. Louis
1/10/85	Rob Wilfong, inf	Minnesota	12/2/10	Hisanori Takahashi, Ihp	New York (N.L.)
1/30/85	Ruppert Jones, of	Detroit	12/10/10	Scott Downs, Ihp	Toronto
12/1/87	Chili Davis, of	San Francisco	12/7/11	LaTroy Hawkins, rhp	Milwaukee
1/17/89	Claudell Washington, of	New York (A.L.)	12/10/11	Albert Pujols, inf	St. Louis
12/1/89	Mark Langston, lhp	Montreal	12/10/11	C.J. Wilson, lhp	Texas
2/21/90	Greg Minton, rhp	San Francisco	11/28/12	Ryan Madson, rhp	Cincinnati
1/23/91	Gary Gaetti, inf	Minnesota	12/12/12	Joe Blanton, rhp	Los Angeles (N.L.)
5/20/91	Fernando Valenzuela, Ihp	Los Angeles (N.L.)	12/12/12	Sean Burnett, lhp	Washington \
2/14/92	Alvin Davis, inf	Seattle	12/15/12	Josh Hamilton, of	Texas
12/11/92	Chili Davis, of	Minnesota	11/29/13	Joe Smith, rhp	Cleveland
2/11/93	Scott Sanderson, rhp	New York (A.L.)	12/27/13	Raul Ibanez, of	Seattle
1/31/94	Bo Jackson, of	Chicago (A.L.)	1/16/14	John McDonald, inf	Boston
2/1/94	Dwight Smith, OF	Chicago (N.L.)	11/9/16	Andrew Bailey	Los Angeles (A.L.)
12/14/94	Lee Smith, rhp	Baltimore	11/11/16	Jesse Chavez, rhp	Los Angeles (N.L.)
11/21/95	Randy Velarde, inf	New York (A.L.)	12/23/16	Ben Revere, of	Washington
11/20/96	Dave Hollins, inf	Seattle	12/9/17	Shohei Ohtani, rhp/dh	Nippon-Ham (Japan)
12/18/96	Eddie Murray, inf	Baltimore	12/15/17	Zack Cozart, inf	Cincinnati
12/11/97	Omar Olivares, rhp	Seattle	12/20/18	Trevor Cahill, rhp	Oakland
12/19/97	Cecil Fielder, inf	New York (A.L.)	12/21/18	Matt Harvey, rhp	Cincinnati
2/27/98	Jack McDowell, rhp	Cleveland	1/20/19	Cody Allen, rhp	Cleveland
12/11/98	Mo Vaughn, inf	Boston	12/13/19	Anthony Rendon, inf	Washington
12/23/98	Tim Belcher, rhp	Kansas City	12/21/19	Julio Teheran, rhp	Atlanta
1/11/00	Scott Spiezio, inf	Oakland	1/7/20	Jason Castro. c	Minnesota
1/26/00	Kent Mercker, Ihp	Boston	12/15/20	Alex Claudio, lhp	Milwaukee
1/11/00	Pat Rapp, rhp	Baltimore	1/15/21	Kurt Suzuki. c	Washington
1/4/01	Ismael Valdez, rhp	Los Angeles (N.L.)	1/22/21	José Quintana, Ihp	Chicago (N.L.)
1/25/01	Wally Joyner, inf	Atlanta	7/14/21	Adam Eaton, of	Chicago (A.L.)
12/19/01	Dennis Cook, Ihp	Philadelphia	11/16/21	Noah Syndergaard, rhp	New York (N.L.)
1/4/02	Aaron Sele, rhp	Seattle	11/22/21	Aaron Loup, lhp	New York (N.L.)
12/30/02	Eric Owens, of	Florida	11/30/21	Michael Lorenzen, rhp/of	
11/24/03	Kelvim Escobar, rhp	Toronto	12/1/21	Raisel Iglesias, rhp	Los Angeles (A.L.)
12/10/03	Bartolo Colon, rhp	Chicago (A.L.)	3/16/22	Matt Duffy, inf	Chicago (N.L.)
12/10/03	Jose Guillen, of	Oakland	3/18/22	Archie Bradley, rhp	Philadelphia
1/14/04	Vladimir Guerrero, of	Montreal	3/19/22	Ryan Tepera, rhp	Chicago (A.L.)
12/11/04	Steve Finley, of		3/13/22	nyan lepera, mp	CITICABO (A.L.)
12/11/04		Los Angeles (N.L.) Atlanta			
	Paul Byrd, rhp				
1/12/05	Orlando Cabrera, inf	Boston			

STADIUM POLICIES

Inside Angel Stadium:

- Guests are prohibited from bringing any alcoholic beverages into the ballpark.
- Guests are prohibited from carrying cans, bottles, thermoses, ice chests, glass containers, or any other container or object that is deemed to be unsafe, hazardous, or posing a threat of injury to guests, participants, officials, or individuals employed at the ballpark.
- Guests are prohibited from bringing bulk quantities of food into the ballpark, as determined by Angel staff in its sole dis-
- Guests are prohibited from preparing food or beverages of any kind where such preparation necessitates the use of an object or practice deemed to be unsafe, hazardous, or posing a threat of injury to guests, participants, officials, or individuals employed at the ballpark.

Outside Angel Stadium:

- Guests are prohibited from selling food or beverages of any kind.
- Guests are prohibited from preparing food or beverages of any kind where such preparation necessitates the use of an object or practice deemed to be unsafe, hazardous, or posing a threat of injury to guests, participants, officials, or individuals employed at the ballpark.
- On-site catering is prohibited.
- Consumption of alcohol is strictly prohibited.







CLUB HISTORY ANGELS FIRST ROUND DRAFT SELECTIONS

EAR		PLAYER	POSITION	MONTH	SIGNE
965	*	Jim Spencer	First Base	June	Ye
966		Ronald Cherry	Catcher	January	N
966		James Vopicka	Shortstop	January (SP)	Ye
966		James Deneff	Shortstop	June	Ye
966	*	Andy Messersmith	Pitcher	June (SP)	Y€
967		David McCormick	Pitcher	January	Ye
967	*	Tom Murphy	Pitcher	January (SP)	Ye
967		William Nunn	Catcher	June	Ye
967	*	Greg Washburn	Pitcher	June (SP)	Ye
968		Robert Johnson	Pitcher	January	N
968		Dayle Campbell	First Base	January (SP)	Ye
968		Lloyd Allen	Pitcher	June	Ye
968		Larry Hanson	Shortstop	June (SP)	Ye
969		Randall Bayer	First Base	January	N
969		Sherwood Hahn	Pitcher	January (SP)	N.
969	*	Alan Bannister	Shortstop	June	N.
969		Robert Beach	Pitcher	June (SP)	N.
970		Paul Sands	Pitcher	January	N
970 970	_	John Doherty	Outfielder	January	Ye
	· •				
970	*	Paul Dade	3B/OF	June (CD)	Ye
970		Richard Soriano	Outfielder	June (SP)	N
971		Earl Austin	Third Base	January (CD)	Ye
971		Robert Allietta	Catcher	January (SP)	Ye
971	*	Frank Tanana	Pitcher	June	Ye
971		John Donovan	Pitcher	June (SPD)	Ye
971		James Officer	Pitcher	June (SPA)	Ye
972	*	Thomas Donohue	Catcher	January	Ye
972	*	Craig Caskey	Pitcher	January (SP)	N
972	*	Dave Chalk	Third Base	June	Ye
972		Dave Collins	1B/OF	June (SP)	Ye
973		Randy Smith	Pitcher	January	Ye
973		Jeff Feramisco	INF/OF	January (SP)	N
973		Billy Taylor	Outfielder	June	Ye
973		David Bedrosian	Second Base	June (SP)	N.
974		Lawrence Howser	Shortstop	January	, N
974 974		David Bedrosian	Second Base		
974 974	_	Mike Milev	Shortstop	January (SP) June	N Ye
			Pitcher		
974		John Caneira		June (SP)	Ye
975		Willie Aikens	First Base	January	Ye
975		Gil Kubski	Third Base	January (SP)	Ye
975		Danny Goodwin	Catcher	June	Ye
975	*	Garry Hancock	Outfielder	June (SP)	N
976		Stephen Tebbetts	Outfielder	January	Ye
976		Greg Johnson	Pitcher	January (SP)	Ye
976	*	Ken Landreaux	Outfielder	June	Ye
976		John Racanelli	Pitcher	June (SP)	Ye
977	*	Alan Wiggins	Infielder	January	Ye
977		Robert Healy	Pitcher	January (SP)	Ye
977	*	Richard Dotson	Pitcher	June	Ye
977	*	Mike Walters	Pitcher	June (SP)	Y
978		Rick Evans	Pitcher	January	
978		James Glenn	Outfielder	January (SP)	,
978	*	Tom Brunansky	Outfielder	June	Y
978	^	Paul Homrig	First Base	June (SP)	
978 979		Dennis Ivv	OF/1B	January	, N
979 979	*	Otis Nixon	Third Base		N N
	*			January (SP)	
979		Mark Pedersen	Pitcher	June (SP)	Y
980		Christopher Ray	Pitcher	January (CD)	Y
980		Thomas McLaughlin	Pitcher	January (SP)	N
980		Dennis Rasmussen	Pitcher	June	Y
980	*	Bill Mooneyham	Pitcher	June (SP)	Y
981		Kevin Price	Pitcher	January	Y
981	*	Ron Romanick	Pitcher	January (SP)	Y
981	*	Dick Schofield	Shortstop	June	Y
981		Reggie Montgomery	Outfielder	June (SP)	Y
982		Jay Lewis	Pitcher	January	Y
982		Kendall Walling	Shortstop	January (SP)	
982	+	Bob Kipper	Pitcher	June	Y.
982	^	Mark Bauer	Pitcher	June (SP)	N N
983		Steve Lee	Outfielder	January (CD)	Ye
983	*	Brad Arnsberg	Pitcher	January (SP)	N
983		Mark Doran	Outfielder	June	Ye
983		Byron Kemmerling	Pitcher	June (SP)	Ye
984		David Martinez	Pitcher	January	Ye
984		Robert Auth	Pitcher	January (SP)	N
	_	Erik Pappas	Catcher	June	Ye
984					

ANGELS FIRST ROUND DRAFT SELECTIONS



YEAR		PLAYER	POSITION	MONTH	SIGNED
1985		John Wilder	Pitcher	Jan.	No
1985	*	Chuck Finley	Pitcher	Jan. (SP)	Yes
1985	*	Willie Fraser	Pitcher	June` ´	Yes
1985#	*	Mike Cook	Pitcher	June	Yes
1985		Gary Nalls	Shortstop	June (SP)	Yes
1986		Brandy Vann	Pitcher	Jan.	Yes
1986		Jeffrey Marr	Pitcher	Jan. (SP)	No
1986	*	Roberto Hernandez	Pitcher	June	Yes
1986	*	Mike Fetters	Pitcher	June	Yes
1986	*	Lee Stevens	First Base	June	Yes
1986		Daryl Green	Pitcher	June	Yes
1987		John Orton	Catcher	June	Yes
1987#	*	David Holdridge	Pitcher	June	Yes
1988	*	Jim Abbott	Pitcher	June	Yes
1989	*	Kyle Abbott	Pitcher	June	Yes
1990		Phillip Leftwich	Pitcher	June	Yes
1991		Eduardo Perez	Outfielder	June	Yes
1991#	*	Jorge Fabregas	Catcher	June	Yes
1992		Pete Janicki	Pitcher	June	Yes
1992#		Jeff Schmidt	Pitcher	June	Yes
1993		Brian Anderson	Pitcher	June	Yes
1994	*	McKay Christensen	Outfielder	June	Yes
1995	*	Darin Erstad	Outfielder	June	Yes
1996		Chuck Abbott	Infielder	June	Yes
1997		Troy Glaus	Infielder	June	Yes
1998		Seth Etherton	Pitcher	June	Yes
1999	*	John Lackey	Pitcher	June	Yes
2000		Joe Torres	Pitcher	June	Yes
2000#		Chris Bootcheck	Pitcher	June	Yes
2001		Casey Kotchman	Infielder	June	Yes
2002		Joe Saunders	Pitcher	June	Yes
2003	*	Brandon Wood	Infielder	June	Yes
2004	*	Jered Weaver	Pitcher	June	Yes
2005	*	Trevor Bell	Pitcher	June	Yes
2006	*	Hank Conger	Catcher	June	Yes
2007		Jonathan Bachanov	Pitcher	June	Yes
2008		Tyler Chatwood	Pitcher	June	Yes
2009		Randal Grichuk	Outfielder	June	Yes
2009		Michael Trout	Outfielder Pitcher	June	Yes Yes
2009#		Tyler Skaggs	Pitcher	June	
2009#	*	Garrett Richards		June	Yes
2009# 2010#	*	Tyler Kehrer Kaleb Cowart	Pitcher Infielder	June June	Yes Yes
		Cam Bedrosian	Pitcher		
2010#	*		Outfielder	June June	Yes Yes
2010 2010#		Chevy Clarke Taylor Lindsey	Infielder	June June	Yes Yes
2010#		Rvan Bolden	Outfielder	June	Yes
2010#		C.J. Cron	Infielder	June	Yes
2011		R.J. (Roy) Alvarez	Pitcher	June	Yes
2012	^	Hunter Green	Pitcher	June	Yes
2013	*	Sean Newcomb	Pitcher	June	Yes
2014	*	Taylor Ward	Catcher	June	Yes
2015		Matt Thaiss	Infielder	June	Yes
2017		Jo Adell	Outfielder	June	Yes
2017	_	Jordyn Adams	Outfielder	June	Yes
2018		Will Wilson	Infielder	June	Yes
2019		Reid Detmers	Pitcher	June	Yes
2020	_	Sam Bachman	Pitcher	July	Yes
2021		Jum Dacimian	rittiei	July	163
CD	Casandan	Disease	# Commonsotion Coloation		

SP - Secondary Phase

SPA - Secondary Phase Active SPD - Secondary Phase Delayed Compensation Selection

r – Played in Major Leagues



Angels 2020 first round draft selection Reid Detmers made his Major League debut in 2021



CLUB HISTORY THE LAST TIME ...

PITCHING/FIELDING

NO-HITTER by ANGELS – Taylor Cole (2.0 IP), Felix Pena (7.0 IP); July 12, 2019 vs. Seattle (13-0 score, 11th no-hitter in Angels' history) NO-HITTER vs. ANGELS – Eric Milton, Sept. 11, 1999 at Minnesota (7-0 score)

ONE-HITTER by ANGELS - Andrew Heaney (9.0 IP); June 5, 2018 vs. Kansas City (1-0 W)

ONE-HITTER vs. ANGELS - Mike Leake (9.0 IP); July 19, 2019 at Seattle (0-10 L)

10-OR-MORE STRIKEOUT GAME by ANGELS STARTER – Shohei Ohtani (10), Sept. 26, 2021 vs Seattle (eleventh 10+ strikeout game by an Angels starter in 2021; four by Shohei Ohtani, three by Andrew Heaney, two by Patrick Sandoval and one by Dylan Bundy and Alex Cobb) 10-OR-MORE STRIKEOUT GAME by OPPONENT STARTER – Blake Snell (11); Sept. 7, 2021 vs San Diego (fourth 10+ strikeout game by an appropent starter in 2021)

CONSECUTIVE 10-or-MORE STRIKEOUT GAMES – Shohei Ohtani, Sept. 19, 2021 vs. Oakland (10 K's) & Sept. 26, 2021 vs. Seattle (10 K's) SHUTOUT by ANGELS – Packy Naughton (5.0 IP), Jimmy Herget (2.0 IP), Steve Cishek (1.0 IP), Raisel Iglesias (1.0 IP); Sept. 7, 2021 at San Diego (4th Angels shutout in 2021)

SHUTOUT vs. ANGELS – Framber Valdez (7.0 IP), Brooks Raley (1.0 IP), Seth Martinez (1.0 IP); Sept. 20, 2021 vs. Houston (13th time being shutout in 2021)

COMPLETE GAME by ANGELS - José Suarez (9 IP - W); Sept. 4, 2021 vs. Texas (1st complete game by an Angels starter in 2021)

COMPLETE GAME vs. ANGELS – Joe Musgrove (9 IP – W); Aug. 27, 2021 vs. San Diego (second complete game by an opposing starter in 2021) CONSECUTIVE SHUTOUTS by ANGELS – Hector Santiago (7 IP), JC Ramírez (1 IP) & Fernando Salas (1 IP); July 15,

2016 vs. Chicago (A.L.) & Matt Shoemaker (9 IP); July 16, 2016 vs. Chicago (A.L.)

CONSECUTIVE SHUTOUTS vs. ANGELS – Frankie Montas (7 IP), Sergio Romo (1 IP), Lou Trivino (1 IP); July 29, 2021 vs. Oakland & Chris Bassitt (7 IP), Sergio Romo (1 IP), Lou Trivino (1 IP); July 30, 2021 vs. Oakland

CONSECUTIVE SHUTOUTS, INDIVIDUAL, by ANGELS – John Lackey, July 7, 2006 at Oakland (3-0 score) & July 14, 2006 vs. Tampa Bay (3-0 score) CONSECUTIVE COMPLETE GAMES by ANGELS – Jerome Williams (9 IP), 4-0 score, May 1, 2012 vs. Minnesota; Jered Weaver (9 IP), 9-0 score, May 2, 2012 vs. Minnesota

CONSECUTIVE COMPLETE GAMES vs. ANGELS – Brandon Morrow (9 IP), 5-0 score, May 3, 2012 vs. Toronto; Henderson Alvarez (9 IP), 4-0 score, May 4, 2012 vs. Toronto

CONSECUTIVE COMPLETE GAME VICTORIES by ANGELS – Jerome Williams (9 IP), 4-0 score, May 1, 2012 vs. Minnesota; Jered Weaver (9 IP), 9-0 score, May 2, 2012 vs. Minnesota

CONSECUTIVE COMPLETE GAME DEFEATS vs. ANGELS – Brandon Morrow (9 IP), 5-0 loss, May 3, 2012 vs. Toronto; Henderson Alvarez (9 IP), 4-0 loss, May 4, 2012 vs. Toronto

1-0 GAME, VICTORY – Jaime Barria (6.2 IP), Steve Cishek (0.1 IP), José Quijada (0.2 IP) & Raisel Iglesias (1.1 IP); July 31, 2021 vs. Oakland 1-0 GAME, DEFEAT – Justin Verlander (8 IP) & Ken Giles (1 IP); Sept. 12, 2017 vs. Houston

LAST ANGELS POSITION PLAYER TO PITCH – Adam Eaton, July 27, 2021 vs. Colorado (1.0 IP, 2 H)

TRIPLE PLAY by ANGELS - July 5, 1997 vs. Seattle


TRIPLE PLAY vs. ANGELS – Aug. 16, 2018 at Texas

BATTING

INSIDE-THE-PARK HOME RUN by ANGELS - Tommy La Stella; June 25, 2019 vs. Cincinnati (1st inning off Tyler Mahle) INSIDE-THE-PARK HOME RUN vs. ANGELS - Edwin Encarnación; Apr. 2, 2018 vs. Cleveland (2nd inning off JC Ramírez) PINCH-HIT HOME RUN by ANGELS - Jared Walsh, Sept. 9, 2019 vs. Cleveland (8th inning off Carlos Carrasco) PINCH-HIT HOME RUN vs. ANGELS – Jason Castro, Sept. 23, 2021 vs Houston (9th Inning off Raisel Iglesias) GRAND SLAM by ANGELS - Jack Mayfield, August 30, 2021 vs New York (A.L.) (4th Inning off Cory Kluber) GRAND SLAM vs. ANGELS - Charlie Blackmon - Sept. 11, 2020 at Colorado (8th inning off Jose Quijada) WALK-OFF HR by ANGELS - Tommy La Stella, August 17,2020 vs. Baltimore (9th inning, two-run HR off Trevor Gott) WALK-OFF HR vs. ANGELS - Charlie Blackmon — Sept. 11, 2020 at Colorado (8th inning off Jose Quijada) PINCH-HIT GRAND SLAM by ANGELS - Alberto Callaspo, May 26, 2012 at Seattle (6th inning off Felix Hernandez) PINCH-HIT GRAND SLAM vs. ANGELS - Ben Broussard, Apr. 21, 2007 vs. Seattle (8th inning off Scot Shields) TWO-HOME RUN GAME by ANGELS - Jo Adell, Sept. 5, 2021 vs. Texas (8th Angels two-HR game of 2021) TWO-HOME RUN GAME vs. ANGELS - DJ Peters, Sept. 5, 2021 vs. Texas (7th two-HR game vs. Angels in 2021) MULTIPLE ANGELS W/TWO-HR-OR-MORE IN ONE GAME - Mike Trout (2) & Luis Valbuena (2), Aug. 19, 2017 at Baltimore THREE-HOME RUN GAME by ANGELS - Torii Hunter, June 13, 2009 vs. San Diego (previous: Garret Anderson, June 4, 2003 at Montreal in Puerto Rico) THREE-HOME RUN GAME vs. ANGELS - George Springer, Sept. 22, 2019 at Houston (previous: Mookie Betts, Apr. 17, 2018 vs. Boston) BACK-TO-BACK HOME RUNS by ANGELS -Jo Adell & Kurt Suzuki, August 17, 2021 at Detroit (9th inning) BACK-TO-BACK HOME RUNS vs. ANGELS - Daulton Varsho & Carson Kelly, Sept. 15, 2020 vs. Arizona (2nd inning) BACK-TO-BACK-TO-BACK HOME RUNS by ANGELS - Tommy La Stella, Mike Trout & Shohei Ohtani, June 8, 2019 vs. Seattle (4th inning) BACK-TO-BACK-TO-BACK HOME RUNS vs. ANGELS - Adrián Beltré, Mike Napoli & Nelson Cruz, Sept. 27, 2011 vs. Texas (5th inning) THREE HOME RUNS, ONE INNING, by ANGELS - Shohei Ohtani & Justin Upton & Anthony Bembbom, Sept. 23, 2020 at San Diego (2nd inning) THREE HOME RUNS, ONE INNING, vs. ANGELS - Miguel Sano, Max Kepler & Jonathan Schoop, May 23, 2019 (7th inning) FIVE-HIT GAME by ANGELS - Mike Trout (5-for-5), Sept. 8, 2018 at Chicago (A.L.) FIVE-HIT GAME vs. ANGELS - Yermin Mercedes, April 2, 2021 vs. Chicago (A.L.) (5-for-5) FIVE-RBI GAME or more by ANGELS - Brandon Marsh (5 RBI), August 25, 2021 at Baltimore FIVE-RBI GAME or more vs. ANGELS - Pedro Severino (6 RBI), August 26, 2021 at Baltimore THREE STEALS, INDIVIDUAL, by ANGELS – Cameron Maybin (4 SB), June 9, 2017 at Houston THREE STEALS, INDIVIDUAL, vs. ANGELS - Starling Marte (3 SBs), August 1, 2021 vs Oakland BATTING FOR THE CYCLE by ANGELS - Shohei Ohtani, June 13, 2019 at Tampa Bay (7th Angel player/8th time in club history) BATTING FOR THE CYCLE vs. ANGELS – Carlos Gomez, Apr. 29, 2017 at Texas STRAIGHT STEAL OF HOME by ANGELS - Collin Cowgill, Sept. 21, 2013 vs. Seattle STRAIGHT STEAL OF HOME vs. ANGELS - B.J. Upton, Sept. 17, 2007 vs. Tampa Bay TWO HITS SAME INNING, INDIVIDUAL, by ANGELS - Phillip Gosselin, September 25, 2021 vs. Seattle (3rd inning) TWO HITS SAME INNING, INDIVIDUAL, vs. ANGELS - Adam Frazier, Sept. 8, 2021 vs San Diego (2nd inning) WALK-OFF WIN, by ANGELS - Juan Lagares, double two RBI; July 4, 2021 vs. Houston (9th inning)

CLUB HISTORY ANGEL STADIUM





The 2022 season marks the Halos' 57th season playing home games at Angel Stadium. After spending their first five years of existence playing at Wrigley Field (1961) and Chavez Ravine (1962-65), the Angels landed in their new home in Orange County in 1966. Since opening the doors for its first exhibition game Apr. 9, 1966, Angel Stadium has played host to some of the Club's memorable events including seven A.L. West Division clinching games (1979, 1982, 1986, 2007, 2008, 2009 and 2014), three All-Star Games (1967, 1989 and 2010) and the 2002 World Series, including the Angels Game 7 victory over the San Francisco Giants to clinch the franchise's first championship. Angel Stadium has also seen several individual Halos leave their indelible marks on the game of baseball. Whether it be the six Angels no-hitters, Rod Carew's 3,000th hit, Reggie Jackson's 500th home run, Don Sutton's 300th win or Albert Pujols' 600th home run, Angel Stadium has housed some of Major League Baseball's most prestigious accomplishments.

Presently, Angel Stadium sits as baseball's fourth-oldest ballpark, trailing only Boston's Fenway Park, Chicago's Wrigley Field and Los Angeles' Dodger Stadium. Affectionately known as "The Big A", Angel Stadium has seen over 120 million fans pass through its gates since 1966, including a stretch of 17 consecutive full seasons drawing over three million fans, a streak only the Angels and Yankees achieved from 2003-19.

STADIUM QUICK FACTS

Location Site: 2000 Gene Autry Way. Anaheim. CA (off State College Blvd., between Orangewood Blvd. & Katella

Ave., west of 57 freeway) Design: Three-level structure Seating Capacity: 45,517

Parking Capacity: Approximately 15,000 automobiles

Stadium Area: 140 acres Foul Lines: 330 feet Left Field: 347 feet

Left Field Power Alley: 389 feet Center Field: 396 feet Right Field Power Alley: 365 feet*

Right Field: 348 feet* Outfield Fence Height: 8 feet

*Right Field and Right Field Power Alley fence raised from 8'

to 18' in 1998 and lowered back to 8' in 2018

Construction: Started Aug. 31, 1964. Completed Apr. 8, 1966 Renovations: Started Oct. 1, 1996. Completed Mar. 27, 1998 First Game: California Angels vs. San Francisco Giants, April 9, 1966

First Regular Season Game: California Angels vs. Chicago White Sox, Apr. 19, 1966

Total Regular Season Games Played (entering 2019): 4,241 Total Postseason Season Games Played (entering 2019): 34 First Regular Season NFL Game: Los Angeles Rams vs. Detroit Lions, Sept. 7, 1980

Last Regular Season NFL Game: Los Angeles Rams vs.

Washington Redskins, Dec. 24, 1994















After an Aug. 31, 1964 groundbreaking ceremony, Anaheim Stadium, as it was originally known, was completed in 1966 at a cost of \$24 million. The facility's centerpiece was a giant A-frame scoreboard standing 230 feet high and was the source of the stadium's nickname.

With a seating capacity of 43,250, Anaheim Stadium was built with "Convenience, Comfort and Courtesy" in mind. Narrow foul territory areas and quickly rising decks gave fans an up-close view of the action. Gradually-inclined ramps, escalators, wide aisles and helpful ushers as well as three surrounding freeways, 26 entrance lanes and 28 exit lanes added to the Big A's accessibility.

Anaheim Stadium underwent construction to enclose the stadium in 1979 for additional seating to accommodate the Rams' football games. Seating capacity was increased to 64,593 for baseball and more than 70,000 for football. A total of 108 executive style boxes were added to surround the rear of the Club Level. In addition to the Stadium Club, there were two other private dining areas designed for groups — the Stadium Pavilion and the Football Press Box.

Apr. 10, 1964 — Anaheim City Council accepts letter of intent in special joint session of Council of Orange County Board of Supervisors, but Supervisors decline to join Anaheim in financing and constructing stadium. City Council unanimously votes to "Go it Alone." Contractor Del Webb pledges to complete stadium before April 1966 and proceeds with plans, at his own risk, pending final decision of Council. Council authorizes City Manager and City Attorney to draw up lease agreement with Angels and contract for construction of stadium.

Aug. 8, 1964 — Anaheim and Angels sign 35-year lease for stadium.

Aug. 25, 1964 — Purchase of 150 acres completed. By resolution, City Council officially names stadium "Anaheim Stadium."

Aug. 26, 1964 — Anaheim and Del Webb Construction sign contract for construction of stadium to seat about 50,000 at maximum cost of \$16 million.

Aug. 31, 1964 — Groundbreaking for construction of stadium. Angels owner Gene Autry, Del Webb and Anaheim Mayor Odra Chandler shoveled soil in a clearing surrounded by orange groves and corn fields.

Aug. 26, 1965 — Structural steel construction of stadium completed.

Sept. 2, 1965 — Decision made to open with 43,204 seating capacity.

Oct. 1, 1965 — Stadium grass planted.

Oct. 15, 1965 — Last concrete poured.

Nov. 15, 1965 — Installation of seats begins.

Nov. 23, 1965 — Compaction and grading of parking lot begins.

Dec. 8, 1965 — Model of scoreboard is unveiled; Standard Oil Company to finance \$1 million, 230-foot, A-frame scoreboard structure in left field.

Dec. 29, 1965 — Placement of light towers; work on scoreboard begins.

Apr. 9, 1966 — Anaheim Stadium opens in Angels exhibition vs. San Francisco Giants.

CLUB HISTORY ANGEL STADIUM





At that time, the Big A board was preserved and moved to the edge of the parking lot adjacent to the Orange Freeway behind the right field area.

When the Rams left for St. Louis, Anaheim Stadium's primary tenant remained the Angels, who originally signed a 35-year contract (through 2001). Renovations began Oct. 1, 1996, to revert the 30-year old structure back to a baseball only facility and the ballpark was renamed Edison International Field. The total cost for the stadium renovation was estimated at \$100 million and the project was completed in time for the Angels' Opening Day, Apr. 1, 1998. New enhancements were added all around the ballpark but perhaps the most noticeable is the center field waterfalls and rock formation that come together to form an "A". Settled inside the waterfall's rapids are water geysers that originally shot water into the air whenever an Angels player hit a home run.

Other features of the renovations included terraced bullpens in the outfield, widened concourses, new restroom and concession areas, family-oriented seating sections, state-of-the-art club-level and dugout-level suites, a youth-oriented interactive game area and landscaped courtyards (with statues in remembrance of Gene Autry and Michelle Carew).

In addition, Angel Stadium includes two full-service restaurants: The St. Archer Brewing Co. Club (a sports bar located at the club level down the right field line) and The Lexus Diamond Club (an upscale restaurant with outdoor seating on the field level behind home plate). In 2014, the newest luxury seating area was added to the ballpark with the opening of HALO, now known as the Don Julio Club.

During the 2016 and 2017 offseasons, Angel Stadium underwent several major upgrades. The first round of improvements began immediately following the 2016 season when a new state of the art LED stadium light system was installed. The following offseason, Angel Stadium received one of it's largest technological enhancements to date. In Oct., 2017, the Angels partnered with Daktronics to bring 14 LED displays, including two new video boards in both left and right field to Angel Stadium. At the time it was installed, the right field display was the third largest in Major League Baseball at 9,500 square feet and features 7.7 million LEDs. Eight ribbon displays totaling 1,168 feet in length were also installed along the seating fascia to provide additional statistics and graphics. The largest of these included the entire fascia length along the first and third baselines. Finally, a new out-of-town scoreboard replaced the existing board on the right field wall. All total, the Club added more than 23,000 square feet of new LED displays to their home venue.

Also installed prior to the 2018 season was a new state-of-the art sound system. The main seating bowl now has 300 speakers plus more than 50 subwoofers and is powered by 200,000 watts.

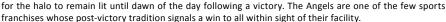
With the enhancements made throughout the course of the past several years, Angel Stadium proudly maintains the title of the fourth-oldest ballpark in the Majors while offering its guests access to some of the latest technological amenities. As a result, Angel Stadium continues to be one of Southern California's most unique sports venues.

In October 2020, an agreement was finalized between the Anaheim City Council and SRB Management, LLC, to keep the Angels in Anaheim through 2050. As part of the agreement, SRB Management, LLC, of which Angels owner Arte Moreno is a partner, will purchase the 153-acre land that includes Angel Stadium and the surrounding stadium land from the City.

ANGELS.COM

Nestled in the corner of the Angel Stadium parking lot is one of the ballpark's most recognizable features, "The Big A" message board. With the completion of Anaheim Stadium in 1966, the facility's centerpiece was a giant A-frame scoreboard standing 230 feet high. At the time, it was the largest scoreboard ever constructed and became the source of the stadium's nickname. The Big A's original home was just beyond the left field wall where it served as the facility's main scoreboard for over a decade. When the stadium underwent construction to accommodate the Los Angeles Rams in 1979, The Big A was preserved and moved to its current location in the southeastern corner of the parking lot, adjacent to the 57 freeway. Contractors used a 125-ton crane and two large dollies to move the structure

of the club's victories. After every Angel win, both home and road, the 70-foot wide halo atop the Big A is illuminated for



Since its construction in 1966, The Big A has undergone several modifications and facelifts. The scoreboard's original color palette was all white with a gold halo before becoming green, gold and beige when the stadium was renamed Edison Field. In February, 2002, with the club switching their uniform scheme back to red as the primary color, the Big A was painted red and beige. The landmark

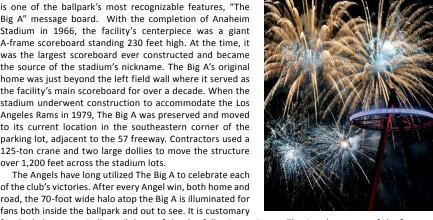


then underwent additional changes after the 2009 season when the structure was painted all red. A new full-color display was added to the front facade, replacing the former dot-matrix board and a new halo was placed at the top. A third extensive renovation took place prior to the 2018 season as part of Angel Stadium's overall enhancements. The Big A received a new LED marquee, illuminated Angel Stadium sign and a new modernized LED Halo adorned the top of the famed structure.

As it currently sits, the Club has the ability to display full pictures, texts and graphics as well as turn the halo nearly any color it desires. The most commonly displayed colors on the structure's crown are red, white, blue, green and orange.

BIG A QUICK FACTS

Height	230 feet
Width at base (overall)	103 feet, 6 inches
Base of each leg	25 feet x 3 feet
Halo diameter	70 feet
Halo height	3 feet, 2 inches
Halo elevation	202 feet
Number of pixels on current Halo	53,600
Message board face	40.7 feet x 34.1 feet
Original message board elevation from the top	82 feet, 9 inches
Number of lights on the original A-frame	
Number of lights on the original Halo	140 lamps



CLUB HISTORY ANGEL STADIUM FIRSTS



Regular Season Game:

Pitcher: Batter:

Angels Batter: Winning Pitcher:

Losing Pitcher: Time of Game: Attendance:

Angels Win:

Angels Run: Double: Triple: Home Run: **Grand Slam:**

Angels Grand Slam:

RBI:

Angels Winning Pitcher:

Save:

Save by an Angels Pitcher:

Strikeout: Complete Game: Shutout: No-Hitter: Perfect Game:

Exhibition Game: Postseason Game: Interleague Game: Rainout:

Apr. 19, 1966 (Chicago White Sox 1, Angels 3) Marcelino Lopez, Angels vs. White Sox, Apr. 19, 1966

Tommie Agee, White Sox at Angels, Apr. 19, 1966 (ground out to SS)

Jose Cardenal, Apr. 19, 1966 (pop out to 2B) Tommy John (7 IP, 3 H, 1 R, 1 ER, 3 BB, 4 SO), White Sox, Apr. 19, 1966 Marcelino Lopez (7.2 IP, 5 H, 3 R, 2 ER, 1 BB, 8 SO), Angels, Apr. 19, 1966

2 hours, 38 minutes

31,660

Apr. 20, 1966 (Chicago White Sox 3, Angels 4) Jim Fregosi, Apr. 19, 1966 (double in the 1st inning) Rick Reichardt, Angels, Apr. 19, 1966 vs. White Sox Jim Fregosi, Angels, Apr. 19, 1966 vs. White Sox (1st inning) Paul Schaal, Angels, Apr. 20, 1966 vs. White Sox (2nd inning) Rick Reichardt, Angels, Apr. 19, 1966 vs. White Sox (solo home run)

Curt Blefary, Baltimore, June 6, 1967 (9th inning) Bill Voss, Apr. 18, 1970 vs. Kansas City (5th inning)

Rick Reichardt, Angels, Apr. 19, 1966 vs. White Sox (solo home run)

Ed Sukla (1.2 IP, 0 H, 0 R, 2 BB, SO), Apr. 20, 1966 vs. White Sox Eddie Fisher (2 IP, 1 H, 0 R, 1 BB, 0 SO), White Sox, Apr. 19, 1966 Bob Lee (2 IP, 3 H, 1 R, 1 ER, 0 BB, 0 SO), Apr. 22, 1966 vs. Twins

Marcelino Lopez, Angels vs. White Sox, Apr. 19, 1966 (struck out Pete Ward) Dean Chance (9 IP, 6 H, 2 R, 1 ER, 2 BB, 5 SO), May 4, 1966 vs. Oakland George Brunet (9 IP, 2 H, 0 R, 6 BB, 8 SO), Angels, June 8, 1966 vs. White Sox Clyde Wright (9 IP, 0 H, 0 R, 3 BB, 1 SO), Angels, July 3, 1970 vs. Oakland

Apr. 9, 1966 (San Francisco 9, Angels 2) Oct. 5, 1979 (Baltimore 3, Angels 4) June 12, 1997 (San Diego 4, Angels 8) Apr. 8, 1975 vs. Kansas City

OPENING DAY LINEUPS 1966

Chicago White Sox

Tommie Agee, CF Don Buford, 3B Floyd Robinson, RF John Romano, C Pete Ward, LF Bill Skowron, 1B

Ron Hansen, SS Al Weis, 2B

California Angels

Jose Cardenal, CF Bobby Knoop, 2B Jim Fregosi, SS Joe Adcock, 1B Jackie Warner, RF Rick Reichardt, LF Paul Schaal, 3B Buck Rodgers, C

Marcelino Lopez, P







^{*} All info is for regular season games only unless otherwise noted



In 2021, the Angels welcomed fans back to Angel Stadium at full capacity in June, after starting the year with limited seating capacity. The 2020 season was played without fans in attendance due to health and safety protocols related to the COVID-19 pandemic.

On May 19, 2016 a record-setting 45,007 fans came through the gates to watch the club square off against the Dodgers, setting the mark for the largest crowd at Angel Stadium of Anaheim during a regular season game.

The Angels established their single-game home attendance figure when 64,406 witnessed Game 1 of the 1982 ALCS against Milwaukee, Oct. 5 at Anaheim Stadium. During the ensuing 1983 campaign, the top two regular season crowds in club history were set when 63,132 watched the Angels host Kansas City, July 4, and 63,073 viewed the Apr. 23 game against Baltimore.

YEAR	HOME	AWAY	TOTAL	YEAR	HOME	AWAY	TOTAL
(Wrigley	Field; 1961)			1992	2,065,444	2,117,538	4,182,982
1961	603,510	712,510	1,316,020	1993	2,057,460	2,286,553	4,344,013
(Chavez F	Ravine; 1962-65)			1994	1,512,622	1,577,606	3,090,228
1962	1,144,063	861,699	2,005,762	1995	1,748,680	1,871,338	3,620,018
1963	821,015	657,245	1,478,260	1996	1,820,333	2,105,769	3,926,102
1964	760,439	719,631	1,480,070	1997	1,767,324	1,820,521	3,587,845
1965	566,727	756,000	1,322,727	(Edison Inte	ernational Field	d; 1998-2003)	
(Anahein	n Stadium; 1966-9	97)			1998	2,519,063	2,234,389
1966	1,400,321	884,181	2,284,502	4,753,452	1999	2,253,123	2,203,406
1967	1,317,713	971,836	2,289,549	4,464,004	2000	2,066,977	2,272,015
1968	1,025,956	912,803	1,938,759	4,338,992			
1969	758,388	805,415	1,563,803	2001	2,000,917	2,499,385	4,500,304
1970	1,077,741	976,786	2,054,527	2002	2,305,557	2,143,937	4,449,494
1971	926,373	851,525	1,777,898	2003	3,061,094	2,177,087	5,238,181
1972	744,190	814,630	1,558,820	(Angel Stac	lium of Anahei	m; 2004 - curre	ent)
1973	1,058,206	964,831	2,023,037	2004	##3,375,677	2,391,458	5,767,135
1974	917,269	860,552	1,777,821	2005	3,404,686	2,462,630	5,867,078
1975	1,058,163	975,645	2,033,808	2006	3,406,790	2,242,532	5,649,322
1976	1,006,774	1,094,333	2,101,107	2007	3,365,632	2,527,958	5,893,590
1977	1,432,633	1,345,027	2,777,660	2008	3,336,747	2,399,332	5,736,079
1978	1,755,366	1,366,915	3,122,281	2009	3,240,374	2,124,179	5,364,553
1979	2,523,575	1,728,537	4,252,112	2010	3,250,814	2,450,870	5,701,684
1980	2,297,327	1,399,754	3,697,081	2011	3,166,321	2,116,193	5,282,514
1981	1,441,545	831,550	2,273,095	2012	3,061,770	2,497,339	5,559,109
1982	2,807,360	1,897,660	4,705,020	2013	3,019,505	2,234,632	5,254,137
1983	2,555,016	1,882,234	4,437,250	2014	3,095,935	2,253,991	5,349,926
1984	2,402,997	1,723,251	4,126,248	2015	3,012,765	2,345,619	5,358,384
1985	2,567,427	1,793,715	4,361,142	2016	3,016,142	2,322,769	5,338,911
1986	2,655,892	1,685,439	4,341,331	2017	3,019,585	2,240,721	5,260,306
1987	2,696,299	1,877,624	4,573,923	2018	3,020,216	2,270,826	5,291,042
1988	2,340,925	1,894,314	4,235,239	2019	3,019,012	2,174,808	5,193,820
1989	2,647,291	1,970,796	4,618,087	2020	_	_	_
1990	2,555,688	2,042,315	4,598,003	2021	1,515,689	1,541,449	3,057,138
1991	2,416,236	2,336,106	4,752,342	Bold - club se	eason records		

TOP 10 REGULAR SEASON SELLOUT CROWDS AT ANGEL STADIUM (SINCE RENOVATION)

##Club record 45 home sellouts in 2004

	ATTENDANCE	OPP. / SCORE	4/8/2018	44,742	A's/6-1 win
19★	45,477	Dodgers/5-3 win	4/28/2018	44,649	Yankees/1-11 loss
19	45,404	Dodgers/5-3 win	6/2/2018	44,603	Rangers/2-3 loss
16	45,007	Dodgers/7-4 win	4/29/2018	44,593	Yankees/1-2 loss
18	44,822	Red Sox/10-1 loss	8/7/2014	44,561	Dodgers/0-7 loss
17	44 807	Dodgers/2-6 loss			

[★] Largest crowd at Angel Stadium of Anaheim during regular season

ANGEL STADIUM GROUND RULES

DUGOUT AND PHOTOGRAPHERS' AREAS

- Ball striking any forward facing green padded dugout or photographer well railing and rebounding onto playing field: In Play.
- Ball striking or resting on padded flat area at the home plate end of the Angels' dugout is considered in the
 dugout: Out of Play. (Fielder is permitted to lean on or over this area in an attempt to field the ball.)

OUTFIELD AREA

- Ball hitting yellow square at top of outfield wall on right side of bullpen gate: In Play (However, ball hitting fence support above yellow square is considered to have gone over fence (i.e. home run, ground-rule double, etc.)).
- Ball striking right field wall above yellow line: Home Run.

CLUB HISTORY ATTENDANCE



OPPONENT RECORDS, GAME AT ANGEL STADIUM					
CLUB	ATTENDANCE	DATE	CLUB	ATTENDANCE	DATE
Arizona	42,483	June 16, 2012	Minnesota	44,064	Aug. 11, 2007
Atlanta	43,919	June 13, 2008	New York (A.L.)	44,649	April 28, 2018
Baltimore	44,027	Aug. 5, 2008	New York (N.L.)	43,721	June 15, 2003
Boston	44,822	April 17, 2018	Oakland	44,742	April 8, 2018
Chicago (A.L.)	44,135	Apr. 30, 2006	Philadelphia	38,802	Aug. 13, 2014
Chicago (N.L.)	44,020	Apr. 4, 2016	Pittsburgh	44,010	June 23, 2007
Cincinnati	37,260	June 25, 2019	San Diego	44,159	June 18, 2006
Cleveland	44,020	July 18, 2006	San Francisco	44,544	April 22, 2018
Colorado	43,781	June 26, 2006	Seattle	44,644	July 1, 2017
Detroit	44,311	May 12, 2017	St. Louis	42,707	July 4, 2013
Houston	44,264	July 21, 2018	Tampa Bay	44,125	July 15, 2006
Kansas City	44,489	Apr. 10, 2015	Texas	44,603	June 2, 2018
Los Angeles (N.L.)	45,477	June 10, 2019	Toronto	44,021	July 4, 2008
Miami	43,883	June 18, 2005	Washington	43,874	June 14, 2005
Milwaukee	41,423	Aug. 13, 2004	-		

Season:	Total	5,893,590 (2007)
	Anaheim Stadium	2,807,360 (1982)
	Angel Stadium	3,406,790 (2006)
	Road	2,527,958 (2007)
Single Game:	Wrigley Field	19,930 (Aug. 22, 1961, New York-N)
	Dodger Stadium	53,591 (July 13, 1962, New York-N)
	Anaheim Stadium	63,132 (July 4,1983, Kansas City-D)
	Angel Stadium	45,477 (June 10, 2019, Los Angeles-N)
	Road	60,108 (June 3, 1973, New York-D)
Night Game:	Wrigley Field	19,930 (Aug. 22, 1961, New York)
	Dodger Stadium	53,591, (July 13, 1962, New York)
	Anaheim Stadium	63,073 (Apr. 23, 1983, Baltimore)
	Angel Stadium	45,477 (June 10, 2019, Los Angeles)
	Road	57,762 (Apr. 6, 1977, Seattle)
Day Game:	Wrigley Field	19,722 (May 7, 1961, New York)
	Dodger Stadium	44,912 (June 3, 1962, New York)
	Anaheim Stadium	63,132 (July 4, 1983, Kansas City)
	Angel Stadium	44,742 (April 8, 2018, Oakland)
	Road	60,108 (June 3, 1973, New York)
Doubleheader:	Wrigley Field	16,297 (Apr. 30, 1961, Kansas City)
	Dodger Stadium	18,902 (May 19, 1965, Minnesota)
	Anaheim Stadium	43,461 (Aug. 5, 1988, Chicago)
	Angel Stadium	43,044 (Sept. 6, 2003, Kansas City)
	Road	58,556 (June 9, 1968, New York)
Season Opener:	Wrigley Field	11,931 (Apr. 27, 1961, Minnesota-D)
	Dodger Stadium	21,864 (Apr. 9, 1963, Boston-N)
	Anaheim Stadium	51,145 (Apr. 26, 1995, Detroit-N)
	Angel Stadium Road	44,489 (Apr. 10, 2015, Kansas City)
Three-Game Series:	Wrigley Field	57,762 (Apr. 6, 1977, Seattle-N) 59,522 (Aug. 22-24, 1961, New York)
Inree-Game Series:	Dodger Stadium	146,623 (June 1-3, 1962, New York)
	Anaheim Stadium	175,058 (Aug. 11-13, 1989, Oakland)
	Angel Stadium Road	133,035 (June 22-24, 2012, Los Angeles) 168,000 (June 15-17, 2007, Los Angeles)
Four-Game Series:	Wrigley Field	15,247 (Aug. 28-30, 1961, Baltimore)
Tour-dame series:	Dodger Stadium	36,792 (Aug. 30-Sept. 2, 1965, New York)
	Anaheim Stadium	173,347 (July 1-4, 1983, Kansas City)
	Angel Stadium	176,219 (July 21-24, 2005, New York-AL)
	Pood	215 776 (July 21 Aug. 2 2009, New York AL)

POSTSEASON ATTENDANCE AT ANGEL

2002 ALDS	2005 ALCS
2002 ALCS (Oct. 11, 2002-N)	44,712 (Oct. 16, 2005-N)
44,830 (Oct.12, 2002-N)	2007 ALDS (Oct. 7, 2007-N)
44,835 (Oct.13, 2002-D)	2008 ALDS (Oct. 1, 2008-N)
2002 World Series 44,603 (Oct. 19, 2002-N)	45,354 (Oct. 3, 2008-N)
44,584 (Oct. 20, 2002-N)	2009 ALDS (Oct. 8, 2009-N)
44,506 (Oct. 26, 2002-N)	45,223(Oct. 9, 2009-N)
44,598 (Oct. 27, 2002-N)	2009 ALCS (Oct. 19, 2009-D)
2004 ALDS	45,160 (Oct. 20,2009-N)
45,118 (Oct. 6, 2004-N)	45,113 (Oct. 22, 2009-N)
2005 ALDS (Oct. 4, 2005-N)	2014 ALDS (Oct. 2, 2014-N)
45,150(Oct. 5, 2005-N)	45,361(Oct. 3, 2014-N)
45,133 (Oct. 10, 2005-N)	





38TH ANNUAL ALL-STAR GAME July 11, 1967 ★ Anaheim Stadium

NATIONAL LEAGUE 2, AMERICAN LEAGUE 1 (15 INNINGS)



Major League Baseball's Midsummer Classic made its first appearance at what was then known as Anaheim Stadium on July 11, 1967, with 20 eventual Hall of Famers participating in a game for the ages.

Cincinnati's Tony Perez clubbed a solo home run in the top of the

15th inning to give the National League a 2-1 win, capping what remains one of the longest All-Star Games in history (the 2008 All-Star Game at Yankee Stadium also lasted 15 innings). Perez's home run earned him MVP honors in what was the 38th Annual All-Star Game.

Dean Chance of Minnesota and Juan Marichal of San Francisco started a contest that was dominated by pitching. National and American League hurlers combined to set an All-Star Game record for combined strikeouts (30) that would not be broken until 2008.

For the first time in All-Star Game history, the long ball accounted for all the scoring, with Philadelphia's Dick Allen giving the National League an early 1-0 by sending an offering from Chance over the left field boards in the second inning. The American League answered when Baltimore's Brooks Robinson took the Cubs' Ferguson Jenkins deep to even up the score at 1-1 in the bottom of the sixth inning.

A crowd of 46,309 watched as all 12 pitchers that entered the game recorded at least one strikeout. The game remained deadlocked at 1-1 until the 15th inning, when Perez deposited a pitch from Oakland's Jim "Catfish" Hunter over the left field wall to give the N.L. a 2-1 lead. Rookie Tom Seaver of the Mets came in and closed the door on the American League in the bottom of the 15th inning. The Dodgers' Don Drysdale earned the win, while Hunter was saddled with the loss.

The Angels were represented by shortstop Jim Fregosi, who went 1-for-4, and first baseman Don Mincher, who was 1-for-1.

ALL-STAR ROSTERS


NATIONAL LEAGUE

Mike Cuellar Don Drysdale **Bob Gibson** Ferguson Jenkins **Denny Lemaster** Juan Marichal **Claude Osteen Tom Seaver Chris Short** Tom Haller Tim McCarver Joe Torre **Ernie Banks** Orlando Cepeda Tommy Helms Bill Mazeroski Dick Allen **Tony Pérez Gene Alley** Hank Aaron Lou Brock **Roberto Clemente** Willie Mays **Pete Rose** Rusty Staub

Jimmy Wynn

AMERICAN LEAGUE

Dean Chance Al Downing Steve Hargan Joe Horlen **Catfish Hunter** Jim Lonborg Jim McGlothlin **Gary Peters** Paul Casanova Andy Etchebarren Bill Freehan Harmon Killebrew **Mickey Mantle** Don Mincher **Rod Carew Max Alvis Brooks Robinson** Jim Fregosi Dick McAuliffe Rico Petrocelli **Tommie Agee** Ken Berry **Tony Conigliaro** Al Kaline **Tony Oliva** Frank Robinson Carl Yastrzemski







CLUB HISTORY ALL-STAR GAME



60™ ANNUAL ALL-STAR GAME JULY 11, 1989 ★ ANAHEIM STADIUM

AMERICAN LEAGUE 5, NATIONAL LEAGUE 3



The Midsummer Classic returned to Anaheim Stadium on July 1, 1989, and Bo Jackson stole the show. The Royals outfielder led the American League to a 5-3 win and earned MVP honors in the game's 60th renewal.

A sellout crowd of 64,036 had barely settled into their seats when

Jackson led off the bottom of the first inning with a tape measure home run off 40-year-old National League starter Rick Reuschel. When the ball finally came down, it landed on the batter's eye in centerfield, an estimated 448 feet from home plate. The next batter, Boston's Wade Boggs, stepped to the plate and promptly homered off Reuschel, giving the American League an early 2-0 lead.

42-year-old Nolan Ryan of Texas returned to Anaheim Stadium, where he spent eight years with the Angels, to start for the American League and went on to earn the win. Bobby Bonilla and Kevin Mitchell of the National League and the American League's Ruben Sierra all had two hits.

But the evening belonged to Jackson. He had two hits, stole a base, scored the winning run and made a running catch of Pedro Guerrero's blooper with two men in scoring position in the first inning to snuff out a National League threat. Jackson became the second man - following Willie Mays - to hit a home run and steal a base in the same game.

Chuck Finley represented the Angels in the contest but did not play. Current Angel manager Mike Scioscia appeared as a catcher for the National League, going hitless in one at-bat.

Legendary Angel coach Jimmie Reese threw out the ceremonial first pitch.





ALL-STAR ROSTERS

NATIONAL LEAGUE

Bobby Bonilla Tim Burke Will Clark Vince Coleman **Eric Davis** Glenn Davis **Mark Davis** Andre Dawson John Franco Pedro Guerrero Tony Gwynn Von Hayes **Orel Hershiser** Jay Howell Howard Johnson **Barry Larkin Kevin Mitchell Tony Pena** Willie Randolph **Ryne Sandberg** Benito Santiago Mike Schmidt Mike Scioscia Mike Scott **Ozzie Smith** John Smoltz Darryl Strawberry Rick Sutcliffe **Tim Wallach** Mitch Williams

AMERICAN LEAGUE **Harold Baines**

Wade Boggs Jose Canseco **Tony Fernandez Chuck Finley** Julio Franco **Gary Gaetti** Mike Greenwell **Kelly Gruber** Mark Gubicza Mike Henneman **Bo Jackson Doug Jones Jeffrey Leonard Don Mattingly Mark McGwire** Mike Moore **Dan Plesac Kirby Puckett** Cal Ripken Jeff Russell **Nolan Ryan** Steve Sax **Ruben Sierra** Terry Steinbach Dave Stewart **Greg Swindell Mickey Tettleton Devon White**







81st annual all-star game July 13, 2010 ★ Angel Stadium

NATIONAL LEAGUE 3, AMERICAN LEAGUE 1



The Angels were hosts to the 81st edition of the Midsummer Classic on July 13, 2010. It marked the third time the All-Star Game was played at Angel Stadium and the 11th time the contest was featured in California.

The 2010 game featured the National League ending its 13-game winless streak with a 3-1 triumph in front of 45,408 fans. The N.L. won its first All-Star Game since 1996 at Philadelphia.

Atlanta catcher Brian McCann was selected as the Ted Williams All-Star Game MVP as his three-run double in the 7th inning propelled the N.L. to victory. McCann became the fifth catcher (sixth time) to win the award, joining Gary Carter (1981, 1984), Terry Steinbach (1988), Mike Piazza (1996) and Sandy Alomar, Jr. (1997).

There were a total of 58 players used in the contest, 30 by the A.L. and 28 by the N.L. There was a total of 33 first time All-Stars on the rosters. The Halos were represented by Mike Scioscia, Torii Hunter and Jered Weaver.

Boston's David Ortiz outlasted Florida's Hanley Ramirez to win the State Farm Home Run Derby while Angel prospect Hank Conger took home MVP honors in the XM Futures Game.





ALL-STAR ROSTERS

NATIONAL LEAGUE **Heath Bell** Michael Bourn Ryan Braun Jonathan Broxton Marlon Byrd **Matt Capps Chris Carpenter** Andre Ethier Rafael Furcal Yovani Gallardo Adrian Gonzalez **Roy Halladay Corey Hart** Jason Heyward **Matt Holliday** Ryan Howard Tim Hudson **Omar Infante** Ubaldo Jimenez Josh Johnson Hong-Chih Kuo Tim Lincecum **Brian McCann Evan Meek** Yadier Molina Brandon Phillips **Martin Prado Albert Pujols Hanley Ramirez Jose Reyes Arthur Rhodes** Scott Rolen Troy Tulowitzki **Chase Utley Joey Votto Billy Wagner Adam Wainwright** Brian Wilson **David Wright**

LEAGUE Elvis Andrus **Andrew Bailey** Jose Bautista **Adrian Beltre** Clay Buchholz John Buck **Miguel Cabrera** Trevor Cahill **Robinson Cano** Fausto Carmona **Carl Crawford** Neftali Feliz Vladimir Guerrero Josh Hamilton **Phil Hughes** Torii Hunter **Derek Jeter Ian Kinsler Paul Konerko Cliff Lee** Jon Lester **Evan Longoria Victor Martinez** Joe Mauer **Justin Morneau David Ortiz Dustin Pedroia Andy Pettitte** David Price Mariano Rivera **Alex Rodriguez** CC Sabathia Joakim Soria **Rafael Soriano** Ichiro Suzuki **Nick Swisher Matt Thornton** Jose Valverde Justin Verlander Jered Weaver **David Wells**

Ty Wigginton

AMERICAN



Chris Young



CLUB HISTORY

Gene Autry, Bobby Grich, Jim Fregosi, Don Baylor, Rod Carew, Nolan Ryan, Jimmie Reese, Brian Downing, Chuck Finley, Bobby Knoop, Dean Chance, Mike Witt, Tim Salmon, Garret Anderson, Vladimir Guerrero and the 2002 World Champions are the 16 members in the Angels Hall of Fame.

Gene Autry, the man responsible for bringing an expansion franchise to the American League and Southern California region in December 1960, was inducted into the Angels Hall of Fame on July 19, 2011. His wife Jackie accepted the honor on his behalf, accompanied by Angels Owner Arte Moreno, and Angels Hall of Fame members Rod Carew, Chuck Finley, Bobby Grich and Brian Downing during pregame ceremonies.

The "Singing Cowboy," who passed away Oct. 2, 1998 at the age of 91, was one of the most popular owners in Major League history. His love for baseball and the respect and admiration he had for those who played, coached and managed the game has been well documented.



The native of Tioga, TX was raised in Texas and Oklahoma. Originally discovered by Will Rogers in 1929, Autry gained popularity following a recording contract with Columbia records that same year. He first appeared on screen in 1934 and eventually starred in 93 films throughout his career. In 1940, theater exhibitors of America voted him the fourth biggest box office attraction, behind Mickey Rooney, Clark Gable and Spencer Tracy.

During his music career, Autry totaled 640 recordings, including more than 300 songs written or co-written by him. His records sold more than 100 million copies and he received more than a dozen gold and platinum records, including the first record ever certified gold. His Christmas and children's records "Here Comes Santa Claus (Right Down Santa Claus Lane)" and "Peter Cottontail" are among his platinum recordings. "Rudolph the Red-Nosed Reindeer," the second all-time best selling Christmas single, boasts in excess of 30 million in sales.

From 1940 to 1956 the public listened to him on *Gene Autry's Melody Ranch* radio show that was heard weekly over the CBS Radio Network. In addition, Autry's popularity was apparent during his personal appearance tours. The first performer to sell out Madison Square Garden, his concert and rodeo appearances throughout the United States and Europe are legendary and served as a model for other performers. Autry did two shows a day, seven days a week, for 65 to 85 days at a stretch.

Entertainer Gene Autry joined the Army Air Corps in 1942 and became Sgt. Gene Autry. During the war, he ferried fuel, ammunition and arms in the China-India-Burma theater of war and flew over the Himalayas, the hazardous air route known as "The Hump." When the war ended Autry was reassigned to Special Services, where he toured with a USO troupe in the South Pacific before resuming his movie career in 1946.

Autry's long-cherished dream came true with the opening of the Gene Autry Western Heritage Museum in November 1988, since acclaimed as one of the finest museums in the West. In January 2004 the museum merged with the Southwest Museum and the Autry National Center was created, consisting of three entities: the Southwest Museum of the American Indian, the Museum of the American West, and the Institute for the Study of the American West. Today thousands of visitors, children and adults alike, learn the fascinating history of America's West through world-class collections of art





Autry is the only entertainer to have all five stars on the Hollywood Walk of Fame, one each for Radio, Recording, Motion Pictures, Television, and Live Theatre/performance. He was a 33rd Degree Mason and Honorary Inspector General and was given the prestigious award of the Grand Cross of the Court of Honor. Among the many hundreds of honors and awards Autry received were induction into the Country Music Hall of Fame; the American Academy of Achievement Award; the Los Angeles Area Governor's Emmy from The Academy of Television Arts & Sciences; and the Board of Directors Lifetime Achievement Award from the International Achievement in Arts Foundation. Gene Autry was also inducted into the Nashville Songwriters Hall of Fame, The National Cowboy Hall of Fame, the National Association of Broadcasters Hall of Fame, and he received The Songwriters Guild Life Achievement Award. He was also honored by his songwriting peers with a lifetime achievement award from ASCAP.

Perhaps his greatest honor was the retirement of uniform No. 26, symbolic of the 26th player on the Angels roster, a gesture initiated by members of the 1982 team.

Bobby Grich, who retired following the American League Championship Series against Boston in 1986, was inducted Feb. 3, 1988. He is one of only two Angels



(Brian Downing) to participate in each of the Club's first three Western Division titles.

Grich officially became an Angel Nov. 24, 1976. The native of Muskegon, MI concluded his Angels career with a .269 average in 1,222 games including 154 home runs and 557 RBI. During his career, Grich compiled the following overall numbers: .266 average, 2,008 games, 6,890 at-bats, 1,033 runs, 1,833 hits, 224 home runs and 864 RBI.

One of California's most popular players, Grich became only the second player in Club history to play 1,000 gamesor-more (1,098) at one position, joining Fregosi who totaled 1,367 appearances at shortstop. Grich's .997 fielding percentage in 1985 established a Major League record for second basemen.

On the date of his induction, Grich ranked among the top three on several Angels all-time lists, including games (3rd), at-bats (3rd, 4,100), runs (3rd, 601), home runs (2nd), runs batted in (2nd), extra-base hits (3rd, 357), hits (3rd, 1,103), doubles (3rd, 183) and total bases (3rd, 1,788).

In 1981, Grich recorded a career-high .304 average and tied Dwight Evans, Tony Armas and Eddie Murray in the A.L. home run race (22 each). He became the first second baseman to lead the league in home runs since Nap Lajoie of Philadelphia totaled 14 in 1901. He also became the first A.L. second baseman to lead in slugging since George Stirnweiss with the Yankees in 1945 (.476).

In 1980, Grich was co-winner of the Owner's Trophy, symbolic of the club's Most Valuable Player as selected by the players.



Jim Fregosi, a six-time Angels All-Star, was inducted May 17, 1989. He appeared with the Halos from 1961-71 as a player and then managed the Club from June 1, 1978 through May 28, 1981. Fregosi guided the Angels to an 87-75 finish in 1978 and a second place tie prior to the memorable 1979 season when the Club captured their first-ever Western Division title. For his efforts, Fregosi was runner-up in balloting by the Associated Press for A.L. Manager of the Year. He finished with a 237-248 record managing the Angels.

As a player, Fregosi's career spanned 18 seasons during which he registered a .265 lifetime average. He was originally acquired by the Angels Dec. 14, 1960 in the expansion draft from the Boston Red Sox.

Fregosi was voted the winner of the Angels Owner's Trophy three times and was a Gold Glove® recipient in 1967.

At the time of his induction, Fregosi led on the Angels all-time lists in the following categories: games (1,429), at-bats (5,244), hits (1,408) and triples (70). In addition, he ranked second in runs (691), doubles (219), extra-base hits (404) and total bases (2,112).

Don Baylor, the first Angel to win the American League Most Valuable Player Award in 1979, was inducted on May 26, 1990. He appeared with the Angels from 1977-82. He was a member of the Angels first two Western Division Championships in 1979 and 1982. During his MVP season, Baylor compiled a .296 average with 36 home runs and a league-leading 139 RBI. He also led the league in games played (162) and runs scored (120). His marks in games played, runs scored, RBI and total bases set Club singleseason records. In the 1982 American League Championship Series, he hit .294 with a grand slam and series-high 10 RBI.

Baylor's career spanned 19 Major League seasons during which he registered a .260 average and 338 home runs. He was originally acquired by the Angels Nov. 16, 1976 as a free agent. With the Halos, he averaged 23 home runs and 87 RBI, while batting .262 in six seasons.

Baylor was voted the winner of the Owner's Trophy twice (1978 & 1979) and earned All-Star recognition as an outfielder in 1979.

Upon his induction, Baylor ranked on Angels all-time list in the following categories: third in home runs (141), fourth in at-bats (3,105), runs (481), RBI (523) and total bases (1,390). In addition, he also ranked fifth in extra base hits (288), hits (813), doubles (140, tied with Carew) and stolen bases (89).





Rod Carew was the 16th player in Major League history to collect 3,000 hits (Aug. 4, 1985 vs. Minnesota). He was inducted into the Angels Hall of Fame, Aug. 6, 1991 and the Baseball Hall of Fame in Cooperstown, NY, July 21. 1991.

Carew appeared with the Angels from 1979-85 and was a key member of the Club's first two Western Division titles in 1979 and 1982. His finest came in 1983, when he established a then club record for batting average at .339.

Carew's career spanned 19 Major League seasons, the first 12 with Minnesota. He won seven batting titles (1969, 1972-75, 1977-78) and the American League Most Valuable Player Award in 1977 when he hit .388 with 239 hits and 128 runs scored.

Carew was named "Rookie of the Year" by the BBWAA in 1967 and selected to the A.L. All-Star team 18 times (1967-84). He became the first Angel to start in five Midsummer Classics.

Originally acquired by the Angels from Minnesota, Feb. 3, 1979, Carew ranked 38th on

baseball's all-time lists in average (.328), tied for 35th in games (2,469), 31st in at-bats (9,315), 13th in hits (3,053) and sixth in singles (2,404) at the time of his induction. On the Angels' All-Time lists, he still ranks second in career average (.314).

Nolan Ryan, who became the 20th pitcher in Major League history to win 300 games (July 31, 1990 at Milwaukee) and owns a Major League record seven no-hitters and 5.714 strikeouts, was inducted and had his uniform No. 30 retired, June 16, 1992.

Ryan appeared with the Angels from 1972-79, compiling a 138-121 record and 3.06 ERA in 291 games. Ryan tossed four of his no-hitters with the Halos and holds or shares several Club records, including complete games (156), shutouts (40) and strikeouts (2,416). In 1977, he was selected "A.L. Pitcher of the Year" by The Sporting News and named to its All-Star team. In 1973, Ryan established a Major League record for strikeouts in a single season with 383. He was originally acquired by the Angels from the

> New York Mets, Dec. 10, 1971, along with pitcher Don Rose, outfielder Leroy Stanton and catcher Francisco

Estrada in exchange for Jim Fregosi. Ryan's career spanned 27

appeared in 291 career games plete game efforts.





Did You Know? Nolan Ryan

Ryan was named to eight All-Star teams (five with Angels) and appeared in five games, including as starting pitcher for the American League in 1979 in Seattle. He pitched two scoreless relief innings to win the 1989 game in Anaheim, becoming the oldest pitcher to win an All-Star Game. Ryan was inducted into the Baseball Hall of Fame, July 25, 1999.

Jimmie Reese, whose 23 years in an Angels uniform is second longest in Club history (Bobby Knoop - 24), was inducted on Aug. 2, 1995.

A former roommate of Babe Ruth, Reese began his career as a batboy for the Los Angeles Angels of the Pacific Coast League in 1917. He broke into baseball seven years later as a second baseman for the minor league Oakland Oaks.

ANGELS HOF



Reese played one more year in the majors (1932 with St. Louis) before returning to the Pacific Coast League in 1933. In three Major League seasons, he hit .278, including a .345 mark in a reserve role for the Yankees in 1930.

Reese played 12 seasons in the PCL (Oakland, 1924-29; Los Angeles, 1933-36 and San Diego, 1937-38) and was honored as all-time second baseman of the league. He set a career fielding record for total chances with 9,890 and led the PCL in fielding three times (1927, 1929 & 1934).

On Mar. 30, 1972, Reese joined the Angels coaching staff. During his 23 years, he built a reputation for being the most prolific fungo hitter in baseball. In 1989, Reese was selected by the late Commissioner Bart Giamatti to throw out the ceremonial first pitch for the 60th All-Star Game at Anaheim Stadium. In 1992, he was named honorary captain of the American League All-Stars at the contest in San Diego. Jimmie Reese passed away on July 13, 1994 at the age of 92.

Brian Downing, who served 13 years in an Angel uniform, left the club as the all-time leader in almost every major offensive category. He is one of only two Angels (Bobby Grich being the other) to participate in each of the club's first three Western Division titles. He was inducted into the Angels Hall of Fame on Aug. 27, 2009.

Downing was originally acquired by California, Dec. 5, 1977, along with Dave Frost and Chris Knapp from the White Sox in exchange for Bobby Bonds, Thad Bosley and Richard Dotson. The Anaheim, CA native helped lead the Angels to their first Western Division title in 1979 batting a career-high .326 with 12 home runs and 75 RBI. His stellar performance earned him an All-Star selection.

During his 20-year career, Downing registered a .267 average in 2,344 games with 2,099 hits, 1,188 runs, 275 home runs and 1,073 RBI.

After 13 seasons, Downing topped many Angels' all-time lists with 1,661 games, 5,854 at-bats, 889 runs, 1,588 hits, 2,580 total bases, 282 doubles, 222 home runs, 846 runs batted in and 866 walks.

In 1984, Downing was co-winner of the Owner's Trophy, symbolic of the Club's Most Valuable Player as voted by the players.



Chuck Finley, the Angels' all-time leader in wins with 165, was inducted into the Club's Hall of Fame on Aug. 27, 2009.

The four-time All-Star was originally drafted by the Halos in the first round (fourth overall pick) in the 1985 draft. He saw his first big league action the following season, joining the club for their memorable 1986 Western Division title run.

The West Monroe, LA native's career spanned 17 seasons in which he compiled a 200-173 record and a 3.85 ERA in 524 games.

On the date of his induction, he topped the Angels all-time list with 165 wins, 379 starts and 2,675 innings pitched while finishing second behind Nolan Ryan with 2,151 strikeouts and fourth with 57 complete games.

In a dominating three-year period from 1989-91, Finley posted a 52-27 record with a 2.93 ERA in 95 starts. In 1990, he enjoyed a career-year in which he took home the Owner's Trophy, going 18-9 with a 2.40 ERA, the third-lowest single season ERA in club history.

When he retired in 2002, Finley was one of only 25 pitchers in Major League history to record over 2,500 strikeouts.

Bobby Knoop, one of the original Angel stars during the team's first decade of existence, was inducted on Sept. 5, 2013. The infielder was a four-time recipient of the Owner's Trophy (1964-66 & 1968), presented annually to the Club's MVP. He is one of just three Halos to win the award at least four times (Garret Anderson & Mike Trout).

The second baseman played six seasons with the Halos (1964-69) and combined with Jim Fregosi to form one of the most formidable double-play tandems in all of MLB. The duo claimed Rawlings Gold Gloves® in 1967, the second of three such honors for Knoop.

Knoop's best offensive season came in 1966 when he posted career-highs in home runs (17), RBI (72) runs (54) and triples (11). His 11 triples led the A.L. and he was named as an All-Star Game starter that season.

Originally signed by the Milwaukee Braves as an amateur free agent before the 1956 season, he was a Rule 5 Draft pick by the Angels from the Braves on Dec. 2, 1963. In his first season with the Angels in 1964, he played in all 162 games.








Dean Chance, one of the initial aces in team history, was inducted into the Angels Hall of Fame in 2015. Sadly, Chance passed away on Oct. 11, 2015 - just a few months after his induction.

In 1964, he became the Halos' first 20-game winner and Cy Young Award® recipient. At the time, he was the youngest recipient of the hardware.

During the 1964 campaign, Chance led the A.L. in wins (20), ERA (1.65) & innings pitched (278.1) while tossing 11 shutouts, including six by a 1-0 score. He also notched 207 punchouts, and allowed just a 1.01 WHIP. His 1.65 ERA stands as the Halos' single-season record by a starting pitcher.

Additionally in 1964, Chance threw four complete games (3 SHO) against the New York Yankees. Not only did Chance post a 4-0 mark vs. Yankees, he allowed just one run in 50 IP (0.18 ERA), a home run to Mickey Mantle. The feat easily ranks among the top dominant season pitching performances over one team in baseball history.

Over the course of six years with the Club, Chance posted a 74-66 record, 2.86 ERA (1131 IP – 360 ER) and 857 strikeouts. His career ERA remains the best all-time in Club history.





extra base hits (662) and RBI (1,016).

Mike Witt, a decade-long (1981-90) Angels mainstay and local product (Servite HS) stands tall as one of the most dominant pitchers in Club history.

At time of his Angels Hall of Fame induction (2015), the two-time All-Star ranked fourth on the Club's all-time list in wins (109), starts (272) & strikeouts (1,283) and third in complete games (70) & innings pitched (1,965.1).

During his tenure, Witt was a member of two Western Division Champion teams (1982 & 1986). In 1986, he shouldered the Angels to the American League Championship Series with the best season of his career, posting a record of 18-10 with a 2.84 ERA.

Witt's most impressive accomplishment came on the last game of the 1984 season (Sept. 30 at Texas) when he became one of only 13 pitchers in history to throw a perfect game, striking out 10 en route to a 1-0 victory.


Tim Salmon, affectionately tabbed as "Mr. Angel" and "The Kingfish," spent his entire 15-year career in a Halo uniform. In 2002, he helped guide the Angels to their first World Championship. Salmon finished with a .282 career average and was inducted into

the Club's Hall of Fame in 2015 as the career leader in home runs (299) & walks (970). He ranked second in team history in games (1,672), at-bats (5,934), runs (986), hits (1,674),

Salmon, originally selected in the third round of the 1989 MLB draft, made his Major League debut in 1992. That season, he was named by *Baseball America* as the Minor League Player of the Year. The following campaign, the slugger earned the nod as the A.L. Rookie of the Year batting .283 with an Angels' rookie-record 31 home runs and 95 RBI. Salmon's best season came in 1995 when he posted a slash line of .330/.429/.524 and captured a Silver Slugger Award*. From 1993 to 2000, he had just two OPS lines below .900 and never finished under .860 in that soan.

The Kingfish was an integral part of the Halos' World Series crown in 2002, guiding the Club to the playoffs for the first time since 1986. Salmon hit two key home runs in Game 2 of the Fall Classic against San Francisco and batted .346 with a 1.067 OPS in the Series overall. That season, he was also tabbed as *The Sporting News* Comeback Player of the Year as he posted a .286 clip with 48 extra-base hits and 88 RBI.

Salmon played his final game on Oct. 1, 2006, against the Oakland Athletics and exited to a standing ovation from the Halo faithful.



ANGELS HOF



The 2002 World Champion Angels were inducted into the Angels Hall of Fame on Aug. 18, 2012.

En route to capturing the franchise's first World Series title, the 2002 Angels finished with a 99-63 record during the regular season to claim the American League Wild Card and advance to the postseason for the first time since 1986. The Angels sat at 6-14 after 20 games (worst start in club history) but finished the season going 93-49 (.650) over their last 142 games. 43 of the 99 wins came in comeback fashion. The Club finished first in the A.L. with a franchise record .282 average and second with a 3.69 ERA. The Halos also ranked first in the junior circuit with a 2.98 relief ERA.

The offense was paced by team MVP Garret Anderson (.306, 56 2B, 29 HR, 123 RBI), A.L. Comeback Player of the Year Tim Salmon (.286, 22 HR, 88 RBI), Troy Glaus (30 HR, 111 RBI), Darin Erstad (.283, 99 runs, 23 SB) and



leadoff man David Eckstein (.293, 107 runs. 21 SB).

On the mound, the starting staff featured Jarrod Washburn (18 wins). Kevin Appier (14 wins). Ramon Ortiz (15 wins) and rookie John Lackey (9 wins). The bullpen was guided by the likes of Troy Percival (40 saves), Brendan Donnelly (2.17 ERA), Ben Weber (2.54 ERA) and late season call-up Francisco Rodriguez. The pitching staff was guided by Gold Glove® catcher Bengie Molina.

In their first post season appearance in 16 years, the Angels defeated the New York Yankees in the Division Series (three games to one) to claim the first playoff series victory in club history. In the League Championship Series, the Halos defeated the Minnesota Twins (four games to one) to claim their first ever A.L. Pennant and earn a spot in the Fall Classic. Second baseman Adam Kennedy was named Most Valuable Player of the series, the second Angel to be named ALCS MVP (also Fred Lynn in 1982 ALCS). Kennedy became the third player in MLB history to hit three home runs in an LCS contest in Game 5.

The All-California World Series matched the Angels with the San Francisco Giants in the 99th edition of the Fall Classic. After the Giants took a 3-2 series lead, the stage was set for one of the more remarkable comebacks in playoff history. In Game 6, the Halos trailed 5-0 with seven outs left in their season until Spiezio's three-run home run brought the Club back into the game. An inning later, the Halos rallied for three more runs, keyed by Glaus' two-run double. The Angels' 6-5 comeback win was the biggest ever by a team facing series elimination.

42 years of waiting for a World Series crown came to a climactic close for Angels' fans on Sunday, Oct. 27, 2002. The Game 7 win was highlighted by Anderson's clutch bases clearing, three-run double in the third inning. Lackey received the win, becoming just the second rookie pitcher to win Game 7 of the World Series. Glaus was named MVP of the 2002 Fall Classic after hitting .385 (10/26) with seven runs, three doubles, three home runs and eight RBI.



The 2002 Angels' season was not ultimately defined by specific numbers or stats. but rather a group of individuals that comprised the true definition of a team.

2002 ANGELS ROSTER

Anderson, Garret (of) Appier, Kevin (rhp) Bellinger, Clay (inf) Callaway, Mickey (rhp) Cook, Dennis (lhp) DaVanon, Jeff (of) Donnelly, Brendan (rhp) Eckstein, David (inf) Erstad, Darin (of) Fabregas, Jorge (c)

Fasano, Sal (c) Figgins, Chone (inf) Fullmer, Brad (inf) Gil, Benji (inf) Glaus, Troy (inf) Kennedy, Adam (inf) Lackey, John (rhp) Levine, Al (rhp) Lukasiewicz, Mark (rhp) Molina, Bengie (c)

Molina. Jose (c) Nieves, Jose (inf) Ochoa, Alex (of) Ortiz, Ramon (rhp) Palmeiro, Orlando (of) Percival, Troy (rhp) Pote, Lou (rhp) Ramirez, Julio (of) Rodriguez, Francisco (rhp) Wooten, Shawn (inf) Salmon, Tim (of)

Schoeneweis, Scott (Ihp) Sele, Aaron (rhp) Shields, Scot (rhp) Spiezio, Scott (inf) Wall, Donne (rhp) Washburn, Jarrod (lhp) Weber, Ben (rhp) Wise, Matt (rhp)

Manager - Mike Scioscia Coaches - Joe Maddon (Bench), Bud Black (Pitching), Mickey Hatcher (Hitting), Ron Roenicke (Third Base), Alfredo Griffin (First Base), Bobby Ramos (Bullpen) and Orlando Mercado (Bullpen)



^{*} Players that appeared in at least one game with the club



Garret Anderson, one of the most productive offensive players in franchise history, spent 15 of his 17 professional seasons playing for the Angels. He was inducted into the Club's Hall of Fame on Aug. 20, 2016.

A two-time Silver Slugger recipient, three-time All-Star and four-time Angels Team MVP, Anderson remains atop the franchise all-time list in several key offensive categories including games (2,013), at-bats (7,989), runs (1,024), hits (2,368), total bases (3,743), extra-base hits (796), doubles (489) and RBI (1,292). He also ranks second in home runs with 272, trailing only fellow Angels Hall of Famer, Tim Salmon (299).

Following his selection in the fourth round of the 1990 June draft out of Kennedy High School in Granada Hills, CA, Anderson made his Major League debut July 27, 1994 vs. Oakland at the age of 22. He would go on to hit .321 with 19 doubles, 16 home runs and 69 RBI that season and finish second in the American League Rookie of the Year voting.

A key piece in the Club's 2002 title run, Angels' fans will long remember his bases-clearing, three-run double in Game Seven of the 2002 World Series. Anderson completed the 2002 postseason batting a combined .300 with four doubles, two home runs and 13 RBI.



After finishing fourth in A.L. MVP voting in 2002, he returned a year later with another solid All-Star season. During the All-Star game in Chicago, he became the first player since Cal Ripken, Jr. in 1991 to become both the Home Run Derby Champion and MVP of the All-Star Game.



Vladimir Guerrero became the 15th individual inducted into the Angels Hall of Fame on Aug. 26, 2017. No player in Club history had more of an immediate impact than 'Vladdy' in his initial campaign with the Angels in 2004. In that season, Guerrero captured American League MVP honors as he lifted the Halos to their first A.L. West crown since 1986. Vlad became just the second player in Angels' history to garner MVP honors, joining Don Baylor in 1979.

During the 2014 season, Guerrero tied a Club record and led the A.L. with 366 total bases while also pacing the junior circuit with 124 runs. His .337 average remains the highest single-season mark by a right-hander in team annals.

Most impressive during the 2014 campaign were Guerrero's numbers down the stretch. He was named A.L. Player of the Month for September batting .371 with 24 runs, 17 extrabase hits (10 HR) and 23 RBI.

Guerrero remains among the Angels' all-time leaders in several key offensive categories including average (1st, .319), runs (10th, 544), hits (10th, 1,034), total bases (7th, 1,767), extra-base hits (7th, 377), doubles (8th, 194), home runs (6th, 173), RBI (6th, 616), on-base percentage (4th, .381) and slugging percentage (2nd, .526). Guerrero was inducted into the Baseball Hall of Fame, July 29, 2018.







NATIONAL BASEBALL HALL OF FAME AND MUSEUM

25 Main Street, Cooperstown, New York 13326 **Phone:** (607) 547-7200

Public Relations: (607) 547-0215
E-mail address: info@baseballhall.org
Website: baseballhall.org

Summer Hours: Memorial Day Weekend - Labor Day Weekend: 9 a.m. to 9 p.m.

Regular Hours: 9 a.m. to 5 p.m.

Holiday Closings: Thanksgiving Day, Christmas Day, and New Year's Day.

DIRECTORY: Jane Forbes Clark (Chairman), Josh Rawitch (President), Jeff Jones (Senior Vice President of Finance and Administration), Sean Gahagan (Vice President, Retail Merchandising & Licensing), Erik Strohl (Vice President, Exhibitions and Collections), Ken Meifert (Vice President, Sponsorship & Development)
PR CONTACTS: Jon Shestakofsky (Vice President, Communications & Education) and Craig Muder (Comm.

HALL OF FAME INDUCTION 2022: Sunday, July 24

Class of 2022: Bud Fowler, Gil Hodges, Jim Kaat, Minnie Miñoso, Tony Oliva, Buck O'Neil, David Ortiz

ANGELS IN THE HALL OF FAME

Director)

Fourteen members of the National Baseball Hall of Fame have worn an Angels uniform, including 2019 electee Lee Smith. The other 13 are Bert Blyleven, Rod Carew, Vladimir Guerrero, Rickey Henderson, Whitey Herzog, Reggie Jackson, Eddie Murray, Frank Robinson, Nolan Ryan, Don Sutton, Hoyt Wilhelm, Dick Williams and Dave Winfield. For more information on Los Angeles/California/Anaheim/Los Angeles Angels of Anaheim in the Hall of Fame, visit the "Hall of Famers" team pages at www.baseballhall.org.

NOTABLE ANGELS ARTIFACTS IN COOPERSTOWN

- Bat used by Shohei Ohtani on April 4, 2021, when he started the game on the mound and hit the first pitch he saw as a batter for a home run.
- The caps worn by Taylor Cole and Felix Peña during their combined no-hitter on July 12, 2019.
- Cap worn by 2018 American League Rookie of the Year Shohei Ohtani in his big league pitching debut on April 1, 2018.
- Jersey worn by Albert Pujols on June 3, 2017, when he hit his 600th home run.
- Bat used by Mike Trout in the 2015 All-Star Game, in which he hit a HR and became the first player in history to win the game's MVP Award in back-to-back years.
- Cap worn by Mike Trout when he won the 2014 All-Star Game MVP Award.
 Spikes worn by Albert Pujols when he hit his 500th home run on April 22, 2014.
- Spikes worn by Mike Trout when he became the youngest AL player to hit for the cycle on May 21, 2013.
- Cap and spikes worn by Mike Trout during his 2012 American League Rookie of the Year season.
- Jersey worn by Ervin Santana during his no-hitter on July 27, 2011 ball from the game and jersey worn by his catcher that day, Bobby Wilson.
- Balls from Francisco Rodriguez's 50th, 57th and record 58th save along with a jersey which set the new single season saves mark, on Sept. 13, 2008.
- Cap worn by John Lackey to win Game 7 of the 2002 Series.
- Bat used by Adam Kennedy to hit three home runs in the clinching Game 5 of the 2002 ALCS.
- . Entire uniform worn by Rod Carew on Aug. 4, 1985, when he achieved his 3,000th career hit.

A LOOK AHEAD TO 2023

Ballots for the 2023 Hall of Fame/BBWAA election will be distributed following the 2022 season with results from the voting scheduled to be announced in January 2023. A partial list of first-year candidates for election includes Carlos Beltrán, John Lackey, Francisco Rodríguez and Jayson Werth. Historical information on past BBWAA elections and the election process can be accessed at www.baseballhall.org or by contacting the Hall of Fame Communications department.

CONNECT TO COOPERSTOWN

- For up-to-the-minute news from Cooperstown, visit at www.baseballhall.org. Stay up-to-date on all the activity at the Hall of Fame's official site, on Twitter @baseballhall and through social networking on Facebook, Instagram and YouTube.
- If you would like to receive interesting stories and timely news items direct from the Hall of Fame and get the inside
 track on the latest happenings in Cooperstown, sign up for *Inside Pitch*. There's no cost to receive our weekly
 electronic newsletter in your e-mail box at home or work and it's easy to enroll: Just log on to
 www.baseballhall.org/media/museum-facts.
- If you have an interest in receiving Around The Horn, the Hall's monthly media newsletter, please send an e-mail
 to Info@baseballhall.org. Be sure to include your name, name of organization and e-mail address. Or visit
 www.baseballhall.org/media-info.

RESEARCH ASSISTANCE

The Hall of Fame is pleased to provide assistance in baseball research and members of the media are encouraged to utilize this valuable baseball resource whenever necessary by calling the Public Relations department at (607) 547-0215, or the Library Reference desk at (607) 547-0330.



Cap worn by 2018 Rookie of the Year Shohei Ohtani on April 1, 2018.

MLB **BALTIMORE ORIOLES**





Field Manager Brandon Hyde Named: ...Dec. 14, 2018 replacing Buck Showalter Home Clubhouse Manager..... Fred Tyler Visiting Clubhouse Manager Andrew Guinart



BALTIMORE ORIOLES

Oriole Park at Camden Yards 333 West Camden Street Baltimore, MD 21201 (410) 685-9800 Seating Capacity: 45,474 2021 Record: 52-110 - 5th in A.L. East

CLUB DIRECTORY

Chairman & CEO John Angelos
Executive Vice President & General ManagerMike Elias
SVP, Community Development & Communications Jennifer Grondahl
Director, Public Relations Katie Krause
Manager, Team TravelSpenser Clark

ALL-TIME SERIES RESULTS

(Angels Listed First)

Year	Home	Road	Totals	Year	Home	Road	Totals	Year	Home	Road	Totals	Year	Home	Road	Totals
1961	4-6	6-2	10-8	1977	5-0	1-5	6-5	1993	3-3	2-4	5-7	2009	3-1	5-1	8-2
1962	7-2	3-6	10-8	1978	3-2	3-2	6-4	1994	1-5	3-3	4-8	2010	0-3	0-3	0-6
1963	6-3	3-6	9-9	1979	2-4	1-5	3-9	1995	2-5	2-4	4-9	2011	3-0	3-3	6-3
1964	4-5	3-6	7-11	1980	0-6	2-4	2-10	1996	3-3	3-3	6-6	2012	5-2	2-0	7-2
1965	3-5	2-8	5-13	1981	3-3	3-3	6-6	1997	3-2	1-5	4-7	2013	1-3	1-2	2-5
1966	3-6	3-6	6-12	1982	2-4	3-3	5-7	1998	3-3	2-3	5-6	2014	1-2	1-2	2-4
1967	7-4	4-2	11-6	1983	3-3	2-4	5-7	1999	1-5	2-4	3-9	2015	2-1	2-1	4-2
1968	4-5	4-5	8-10	1984	3-3	1-5	4-8	2000	3-3	4-2	7-5	2016	1-2	1-2	2-4
1969	3-3	3-3	6-6	1985	3-3	2-4	5-7	2001	1-2	3-3	4-5	2017	2-1	2-1	4-2
1970	3-3	2-4	5-7	1986	4-2	2-4	6-6	2002	4-2	3-0	7-2	2018	3-0	2-1	5-1
1971	3-3	2-4	5-7	1987	1-5	2-4	3-9	2003	1-2	0-6	1-8	2019	1-3	2-1	3-4
1972	4-2	2-4	6-6	1988	4-2	3-3	7-5	2004	4-2	2-1	6-3	2020	0-0	0-0	0-0
1973	3-3	3-3	6-6	1989	4-2	2-4	6-6	2005	2-1	2-1	4-2	2021	3-0	1-2	4-2
1974	3-3	2-4	5-7	1990	3-3	2-4	5-7	2006	5-1	1-3	6-4	TOTALS	174-170	140-194	314-364

WON-LOST RECORDS AT STADIUMS

2007

2008

ANGELS.COM

3-1

6-6

Wrigley Field	4-6	.400
Dodger Stadium	20-15	.571
Anaheim Stadium	94-107	.468
Angel Stadium	56-42	.571

6-6

1991 3-3

> Memorial Stadium Camden Yards

60-68

4-2

7-3

.469

Most Runs, Game

1975

1976

2-4 4-2

> By Angels - 18 (18-6, Sept. 12, 2007 at Camden Yards) By Baltimore — 17 (17-3, Aug. 26, 1985 at Anaheim Stadium)

3-3

Widest Margin Victory

By Angels - 13 Runs (13-0, Aug. 25, 1996 at Camden Yards) By Baltimore - 14 Runs (17-3, Aug. 26, 1985 at Anaheim Stadium)

Longest Winning Streak

By Angels - 7 (Aug. 30, 2002 - May 20, 2003) By Baltimore — 12 (July 19, 1979 ★ - Aug. 28, 1980) ★Second game of twi-night doubleheader

Attendance High

At Angel Stadium: 44,027, Aug. 5, 2008 At Anaheim Stadium: 63,073, Apr. 23, 1983 At Camden Yards: 48,544, July 24, 1999



Wrigley Field





Field Manager.....Alex Cora
Named:Nov. 6, 2020, replacing Ron Roenicke
Clubhouse ManagerTom McLaughlin
Visiting Clubhouse ManagerPookie Jackson



BOSTON RED SOX

Fenway Park
4 Jersey Street
Boston, MA 02215
(617) 226-6000
Seating Capacity: 37,755
2021 Record:
92-70 – T2nd in A.L. East

CLUB DIRECTORY

Chairman		Tom Werner
President & CEO		Sam Kennedy
Chief Baseball Officer		Chaim Bloom
General Manager		Brian O'Halloran
Senior VP, Corporte Comm./Chie	Communications Of	fficerZineb Curran
Directors, Baseball Comm. & Me	dia Relations A	bby Murphy/Justin Long
Director, Team Travel		Mark Cacciatore

ALL-TIME SERIES RESULTS

(Angels Listed First)

Year	Home	Road	Totals	Year	Home	Road	Totals	Year	Home	Road	Totals	Year	Home	Road	Totals
1961	5-4	2-7-1	7-11-1	1977	1-4	2-3	3-7	1993	5-1	0-6	5-7	2009	4-2	1-2	5-4
1962	4-5	8-1	12-6	1978	2-4	0-5	2-9	1994	3-3	2-4	5-7	2010	0-3	1-6	1-9
1963	5-4	3-5	8-9	1979	4-2	3-3	7-5	1995	1-6	2-5	3-11	2011	2-2	0-4	2-6
1964	7-2	2-7	9-9	1980	0-6	3-3	3-9	1996	2-4	2-4	4-8	2012	3-0	3-0	6-0
1965	8-1	5-4	13-5	1981	3-0	1-2	4-2	1997	3-2	3-3	6-5	2013	2-1	1-2	3-3
1966	5-4	4-5	9-9	1982	2-4	3-3	5-7	1998	3-3	3-2	6-5	2014	1-2	4-0	5-2
1967	7-2	1-8	8-10	1983	2-4	4-2	6-6	1999	1-3	0-6	1-9	2015	4-0	1-2	5-2
1968	5-4	4-5	9-9	1984	1-5	2-4	3-9	2000	4-2	1-2	5-4	2016	2-2	1-2	3-4
1969	2-4	2-4	4-8	1985	5-1	2-4	7-5	2001	1-3	3-0	4-3	2017	2-1	2-1	4-2
1970	4-2	3-3	7-5	1986	4-2	3-3	7-5	2002	1-2	2-2	3-4	2018	0-3	0-3	0-6
1971	3-3	3-3	6-6	1987	5-1	3-3	8-4	2003	1-2	2-4	3-6	2019	1-2	2-2	3-4
1972	3-3	1-5	4-8	1988	2-4	2-4	4-8	2004	4-2	0-3	4-5	2020	0-0	0-0	0-0
1973	3-3	2-4	5-7	1989	5-1	3-3	8-4	2005	2-2	2-4	4-6	2021	2-1	1-2	3-3
1974	3-3	5-1	8-4	1990	2-4	3-3	5-7	2006	1-2	2-1	3-3	TOTALS	173-156	139-197-1	312-353-1
1975	3-3	3-3	6-6	1991	6-0	2-4	8-4	2007	2-1	2-5	4-6				

WON-LOST RECORDS AT STADIUMS

139-197-1

.414

Fenway Park

1-5

.556

At Fenway Park: 40,025, Apr. 23, 2011

Dodger Stadium	24-12	.667
Anaheim Stadium	100-97	.508
Angel Stadium	44-43	.506
Most Runs, Game	By Angels — 21	L (21-2, July 2, 2016 at Fenway Park)
	By Boston — 17	7, twice (17-8, May 3, 2010 at Fenway Park & 17-6, May 15, 1996 at Fenway Park)
Widest Margin Victory	By Angels — 19	9 Runs (21-2, July 2, 2016 at Fenway Park)
	By Boston — 12	2 Runs (16-4, July 21, 1984 at Anaheim Stadium)
Longest Winning Streak	By Angels — 9,	twice (Apr. 23, 2008-Apr. 10, 2009 & May 4, 2011-June 8, 2013)
	By Boston — 10	0 (July 19, 1993-July 4, 1994)
Attendance High	At Angel Stadiu	ım: 44,822, Apr. 17, 2018
	At Anaheim Sta	idium: 64,223, Oct. 11 & 12, 1986 (ALCS games 4 & 5)

MLB CHICAGO WHITE SOX





Field Manager Tony La Russa

Named:Oct. 29, 2020 replacing Rick Renteria

Clubhouse Manager Rob Warren

Visiting Clubhouse Manager Jason Gilliam



CHICAGO WHITE SOX

Guaranteed Rate Field 333 W. 35th Street Chicago, IL 60616 (312) 674-1000 Seating Capacity: 40,615 2021 Record: 93-69 – 1st in A.L. Central

1976

6-3

Longest Winning Streak

Attendance High

11-7

CLUB DIRECTORY

Chairman	Jerry Reinsdorf
Senior Executive Vice President	Howard Pizer
Executive Vice President	Ken Williams
Senior Vice President/General Manager	Rick Hahn
Senior Vice President, Communications	Scott Reifert
Director, Team Travel	Ed Cassin

ALL-TIME SERIES RESULTS

	(Angels Listed First)														
Year	Home	Road	Totals	Year	Home	Road	Totals	Year	Home	Road	Totals	Year	Home	Road	Totals
1961	6-3	2-7	8-10	1977	5-3	3-4	8-7	1993	3-4	4-2	7-6	2009	3-3	1-2	4-5
1962	3-6	5-4	8-10	1978	5-2	3-5	8-7	1994	2-4	3-1	5-5	2010	0-3	2-4	2-7
1963	4-5	4-5	8-10	1979	6-1	3-3	9-4	1995	5-1	5-1	10-2	2011	3-2	3-0	6-2
1964	4-5	4-5	8-10	1980	0-6	3-4	3-10	1996	5-1	1-5	6-6	2012	4-1	1-2	5-3
1965	6-3	0-9	6-12	1981	3-4	3-3	6-7	1997	5-1	1-4	6-5	2013	2-2	2-1	4-3
1966	3-6	5-4	8-10	1982	3-3	5-2	8-5	1998	3-3	2-3	5-6	2014	3-0	2-1	5-1
1967	5-4	2-7	7-11	1983	2-5	1-5	3-10	1999	4-2	1-3	5-5	2015	3-1	0-3	3-4
1968	2-7	6-3	8-10	1984	5-1	3-4	8-5	2000	2-2	2-4	4-6	2016	3-0	2-2	5-2
1969	5-4	4-5	9-9	1985	3-4	5-1	8-5	2001	5-1	1-2	6-3	2017	3-0	1-3	4-3
1970	7-2	5-4	12-6	1986	3-3	4-3	7-6	2002	3-0	3-3	6-3	2018	2-2	3-0	5-2
1971	3-6	5-4	8-10	1987	5-2	3-3	8-5	2003	3-1	0-3	3-4	2019	3-1	2-1	5-2
1972	5-4	2-7	7-11	1988	4-2	5-2	9-4	2004	2-1	3-3	5-4	2020	0-0	0-0	0-0
1973	6-3	2-7	8-10	1989	4-3	4-2	8-5	2005	2-2	4-2	6-4	2021	3-1	2-1	5-2
1974	5-4	5-4-4	10-8-1	1990	1-5	4-3	5-8	2006	1-5	2-1	3-6	TOTALS	207-171	176-196-1	383-367-1
1975	4-5	5-4	9-9	1991	4-3	4-2	8-5	2007	1-2	3-3	4-5				

WON-LOST RECORDS AT STADIUMS

3-10

Wrigley Field	6-3	.667	Old Comiskey Park	110-125-1	.468	
Dodger Stadium	17-19	.472	★County Stadium	1-1	.500	
Anaheim Stadium	124-112	.252	Guaranteed Rate Field	65-70	.481	
Angel Stadium	60-37	.619				

2-5

★Angels defeated White Sox, 4-2, May 15, 1968 and lost, 7-1, Apr. 23, 1969

5-5

Most Runs, Game By Angels — 19 (19-0, May 10, 2002 at Angel Stadium)

By Chicago — 17, twice (17-2, May 31, 1978 at Comiskey Park & 17-3, May 25, 2009 at Angel Stadium)

Widest Margin Victory

By Angels — 19 Runs (19-0, May 10, 2002 at Angel Stadium)

By Chicago — 15 Runs (17-2, May 31, 1978 at Comiskey Park)

By Angels — 8 (May 19-Aug. 15, 1995)

By Chicago — 10, twice (Sept. 26, 1980-May 30, 1981 & June 15, 1983-June 4, 1984)

At Angel Stadium: 44,135, Apr. 30, 2006 At Anaheim Stadium: 49,567, June 20, 1982 At New Comiskey Park: 42,535, Aug. 7, 1993 At Old Comiskey Park: 50,892, June 13, 1982 At Guaranteed Rate Field: 38,685, May 30, 2005

2022 ANGELS MEDIA GUIDE





CLEVELAND GUARDIANS



Field Manager Terry Francona Named: .. Oct. 8, 2012, replacing Sandy Alomar Jr. Clubhouse Manager Tony Amato Visiting Clubhouse ManagerWillie Jenks



CLEVELAND GUARDIANS

Progressive Field 2401 Ontario Street Cleveland, OH 44115 (216) 420-4200 Seating Capacity: 34,830 2021 Record: 80-82 - 2nd in A.L. Central

CLUB DIRECTORY

Chairman & CEO General Manager Mike Chernoff Vice President, Communications......Curtis Danburg Director, Baseball Information & Player Relations..... Bart Swain Director, Communications & Player Relations Court Berry-Tripp Director of Team Travel Mike Seghi

ALL-TIME SERIES RESULTS

(Ange	ls I i	sted	First)

									•						
Year	Home	Road	Totals	Year	Home	Road	Totals	Year	Home	Road	Totals	Year	Home	Road	Totals
1961	5-4	3-6	8-10	1977	3-2	3-2	6-4	1993	4-2	1-5	5-7	2009	2-1	2-1	4-2
1962	4-5	5-4	9-9	1978	4-1	2-3	6-4	1994	0-3	0-2	0-5	2010	3-3	1-2	4-5
1963	4-5	4-5	8-10	1979	2-4	4-2	6-6	1995	2-1	1-1	3-2	2011	4-2	2-1	6-3
1964	5-4	4-5	9-9	1980	3-3	1-3	4-6	1996	3-3	1-6	4-9	2012	2-1	2-4	4-5
1965	6-3	3-6	9-9	1981	5-1	2-4	7-5	1997	2-3	5-1	7-4	2013	0-3	2-1	2-4
1966	6-3	4-5	10-8	1982	5-4	3-3	8-4	1998	2-4	2-3	4-7	2014	3-0	2-2	5-2
1967	7-2	7-2	14-4	1983	3-3	5-1	8-4	1999	1-5	0-4	1-9	2015	2-1	0-3	2-4
1968	2-7	5-4	7-11	1984	3-3	5-1	8-4	2000	2-1	1-5	3-6	2016	1-2	0-4	1-6
1969	5-1	3-3	8-4	1985	5-1	3-3	8-4	2001	1-2	4-2	5-4	2017	0-3	0-3	0-6
1970	4-2	2-4	6-6	1986	3-4	3-2	6-6	2002	3-3	3-0	6-3	2018	2-1	1-2	3-3
1971	4-2	4-2	8-4	1987	4-2	3-3	7-5	2003	3-0	3-3	6-3	2019	0-3	0-3	0-6
1972	4-2	4-2	8-4	1988	3-3	5-1	8-4	2004	1-5	3-0	4-5	2020	0-0	0-0	0-0
1973	2-4	3-3	5-7	1989	4-2	1-5	5-7	2005	3-2	2-1	5-3	2021	1-2	0-3	1-5
1974	0-6	3-3	3-9	1990	3-3	4-2	7-5	2006	2-1	3-3	5-4	TOTALS	175-159	154-169	329-328
1975	0-6	3-3	3-9	1991	2-4	5-1	7-5	2007	4-3	1-2	5-4				
1976	5-1	2-4	7-5	1992	3-3	3-3	6-6	2008	4-2	1-2	5-4				

WON-LOST RECORDS AT STADIUMS

Wrigley Field Dodger Stadium Anaheim Stadium Angel Stadium	5-4 19-17 105-88 46-50	.556 .528 .544 .479	Cleveland Stadium Progressive Field ★Miller Park ★★Historic Bowman Field	112-105 41-61 1-2 0-1	.516 .402 .333 .000 (★★ Little League Classic)							
			★ Series on Apr. 10-12, 200	7 moved to Mi	lwaukee due to snow in Cleveland							
Most Runs, Game		By Angels — 21 (21-2, Apr. 30, 2002 at Jacobs Field) By Cleveland — 15 (15-3, Apr. 11, 1997 at Jacobs Field)										
Widest Margin Victory			pr. 30, 2002 at Jacobs Field) 1, Aug. 29, 1970 at Cleveland	Stadium)								
Longest Winning Streak		By Angels — 7, 3 times (June 9-21,1964, Aug. 16, 1969-June 6, 1970 & Aug. 18, 2002-Aug. 8, 2003) By Cleveland — 12 (June 12, 2016 - Apr. 2, 2018)										
Attendance High	At Angel Stadium: 44,020, July 18, 2006 At Anaheim Stadium: 52,329, July 4, 1993 At Progressive Field: 43,399, Sept. 1, 1999											

MLB **DETROIT TIGERS**





Named . Oct. 30, 2020, replacing Lloyd McClendon Clubhouse Manager Jim Schmakel Asst. Manager, Visiting Clubhouse Dan Ross



DETROIT TIGERS

Comerica Park 2100 Woodward Avenue Detroit, MI 48201 (313) 962-4000 Seating Capacity: 41,083 2021 Record: 77-85 - 3rd in A.L. Central

CLUB DIRECTORY

President & CEO	Christopher Ilitch
Executive Vice President, Baseba	ll Ops & General Manager Al Avila
Vice President, Communications	Ron Colangelo
Director, Communications	Chad Crunk
Director, Team Travel	Brian Britten
Director, Team Travel	Brian Britten

ALL-TIME SERIES RESULTS

(Angels Listed First)

Year	Home	Road	Totals	Year	Home	Road	Totals	Year	Home	Road	Totals	Year	Home	Road	Totals
1961	3-6	1-8	4-14	1977	1-4	3-2	4-6	1993	2-4	2-4	4-8	2009	3-3	1-2	4-5
1962	4-5	3-6	7-11	1978	1-4	3-3	4-7	1994	1-3	2-1	3-4	2010	2-2	2-4	4-6
1963	3-6	3-6	6-12	1979	2-4	2-4	4-8	1995	2-2	4-0	6-2	2011	2-1	2-2	4-3
1964	5-4	3-6	8-10	1980	1-5	4-2	5-7	1996	5-1	1-5	6-6	2012	3-0	2-5	5-5
1965	5-4	3-6	8-10	1981	2-1	1-2	3-3	1997	4-1	1-5	5-6	2013	3-0	3-0	6-0
1966	3-6	6-3	9-9	1982	2-4	3-3	5-7	1998	4-1	4-2	8-3	2014	3-1	1-2	4-3
1967	5-4	3-6	8-10	1983	2-4	2-4	4-8	1999	2-2	3-3	5-5	2015	4-0	2-1	6-1
1968	3-6	2-7	5-13	1984	1-5	3-3	4-8	2000	3-3	2-2	5-5	2016	2-1	2-1	4-2
1969	4-2	1-5	5-7	1985	4-2	4-2	8-4	2001	2-1	3-3	5-4	2017	2-2	2-1	4-3
1970	2-4	4-2	6-6	1986	4-2	3-3	7-5	2002	5-1	3-0	8-1	2018	3-0	1-3	4-3
1971	4-2	2-4	6-6	1987	2-4	1-5	3-9	2003	3-0	3-1	6-1	2019	1-2	2-1	3-3
1972	3-3	2-4	5-7	1988	3-3	2-4	5-7	2004	5-1	2-1	7-2	2020	0-0	0-0	0-0
1973	4-2	3-3	7-5	1989	6-0	5-1	11-1	2005	4-3	2-1	6-4	2021	3-1	3-0	6-1
1974	4-2	1-5	5-7	1990	3-3	2-4	5-7	2006	2-1	3-2	5-3	TOTALS	181-150	148-182	329-332
1975	3-3	3-2	6-5	1991	3-3	2-4	5-7	2007	4-1	1-2	5-3				

WON-LOST RECORDS AT STADIUMS

2008

7-5

Wrigley Field	3-6	.333	Tiger Stadium	102-146	.411
Dodger Stadium	17-19	.472	Comerica Park	46-36	.561
Anaheim Stadium	94-97	.492			

67-28 Angel Stadium .705

2-4 6-6

1976 4-2

Most Runs, Game By Angels - 15 (15-1, May 9, 1981 at Anaheim Stadium)

1992

By Detroit — 15, three times (15-3, June 28, 1966 at Anaheim Stadium, 15-6, July 31, 1980 at Tiger Stadium, & 15-2, May 12, 1987 at Tiger Stadium)

By Angels — 14 Runs (15-1, May 9, 1981 at Anaheim Stadium) Widest Margin Victory By Detroit - 13 Runs (15-2, May 12, 1987 at Tiger Stadium)

Longest Winning Streak By Angels — 14 (May 8, 2002-Aug. 23, 2003) By Detroit - 11 (June 17, 1979-May 30, 1980)

Attendance High At Angel Stadium: 44,311, May 12, 2017

At Anaheim Stadium: 59,502, June 8, 1991 At Tiger Stadium: 52,682, June 14, 1970 At Comerica Park: 42,068, Apr. 26, 2008



6-3







HOUSTON ASTROS

Minute Maid Park 501 Crawford Street Houston, TX 77002 (713) 259-8000 Seating Capacity: 41,168 2021 Record: 95-67 – 1st in A.L. West

AMERICAN LEAGUE CHAMPIONS

CLUB DIRECTORY

Owner & Chairman	Jim Crane
General Manager	James Click
Vice President, Communication	ns Gene Dias
Director, Team Operations .	Derek Vigoa

ALL-TIME SERIES RESULTS

(Angels Listed First)

Year	Home	Road	Totals
2004	0-0	1-2	1-2
2007	2-1	0-0	2-1
2013	3-7	6-3	9-10
2014	8-2	4-5	12-7
2015	6-4	3-6	9-10
2016	3-6	3-7	6-13
2017	3-6	4-6	7-12
2018	2-7	4-6	6-13
2019	3-7	2-7	5-14
2020	5-2	1-2	6-4
2021	3-6	3-7	6-13
TOTALS	38-48	31-51	69-99

10 11 12 33 13 32 33 33

WON-LOST RECORDS AT STADIUMS

Angel Stadium 38-48 ★Estadio de Béisbol Monterrey 0-2 .442 .000 Minute Maid Park

31-51

.378

★ MLB Mexico Series (May 4-5, 2019)

Most Runs, Game

By Angels - 14 (14-5, July 22, 2018 at Angel Stadium) By Houston - 16 (Apr. 24, 2021 at Minute Maid Park)

Widest Margin Victory

By Angels — 10 Runs (11-1, Apr. 4, 2014 at Minute Maid Park) By Houston — 14 Runs (16-2, Apr. 24, 2021 at Minute Maid Park)

Longest Winning Streak

By Angels — 6 (Aug. 25-Apr. 5, 2021) By Houston — 11 (May 28-July 24, 2016)

Attendance High

At Angel Stadium: 44,264, July 21, 2018 At Minute Maid Park: 43, 264, Sept. 21, 2019

MLB KANSAS CITY ROYALS





KANSAS CITY ROYALS

Kauffman Stadium One Royal Way Kansas City, MO 64129 (816) 921-8000 Seating Capacity: 37,903 2021 Record: 74-88 - 4th in A.L. Central Field Manager Mike Matheny Named: Oct. 31, 2019, replacing Ned Yost Manager, Equipment Patrick Gorman Sr. Director, Clubhouse Operations . . Chuck Hawke



CLUB DIRECTORY

Chairman & CEO.	John Sherman
President of Baseball Operations	Dayton Moore
Vice President, Communications	Sam Mellinger
Senior Director of Team Travel/Clubhouse Operations	. Jeff Davenport

ALL-TIME SERIES RESULTS

(Angels L				
Year Home Road Totals Year Home	Road Totals	Year Home	Road	Totals
1969 5-4 4-5 9-9 1988 1-6	4-2 5-8	2007 0-3	2-2	2-5
1970 5-4 5-4 10-8 1989 3-3	1-6 4-9	2008 1-1	2-1	3-2
1971 2-7 6-3 8-10 1990 3-4	4-2 7-6	2009 3-0	6-1	9-1
1972 5-4 4-2 9-6 1991 5-1	4-3 9-4	2010 4-2	3-1	7-3
1973 5-4 5-4 10-8 1992 5-2	3-3 8-5	2011 1-2	2-5	3-7
1974 3-6 5-4 8-10 1993 3-3	3-4 6-7	2012 3-3	2-1	5-4
1975 1-8 3-6 4-14 1994 5-2	1-2 6-4	2013 1-2	4-0	5-2
1976 4-5 4-5 8-10 1995 1-5	4-2 5-7	2014 2-1	1-2	3-3
1977 1-6 5-3 6-9 1996 1-6	3-2 4-8	2015 0-3	1-3	1-6
1978 6-2 3-4 9-6 1997 3-3	3-2 6-5	2016 3-0	2-1	5-1
1979 2-4 5-2 7-6 1998 2-3	4-2 6-5	2017 1-3	0-3	1-6
1980 3-4 2-4 5-8 1999 3-3	4-2 7-5	2018 3-0	3-1	6-1
1981 0-3 0-3 0-6 2000 4-2	2-4 6-6	2019 2-1	2-1	4-2
1982 6-1 1-5 7-6 2001 5-1	0-3 5-4	2020 0-0	0-0	0-0
1983 2-4 4-3 6-7 2002 3-0	3-3 6-3	2021 3-0	1-2	4-2
1984 3-4 3-3 6-7 2003 4-3	2-0 6-3	TOTALS 149-152	155-139	304-291

4-0

3-0

4-2

7-0

7-2

7-3

3-0

3-1

Anaheim Stadium	91-116	.450	Municipal Stadium	19-14	.576
Angel Stadium	58-36	.617	Kauffman Stadium	136-125	.521

2004

2005

Most Runs, Game By Angels - 21 (21-6, Aug. 25, 2004 at Angel Stadium) By Kansas City - 18 (18-3, Aug. 10, 1996 at Anaheim Stadium)

Widest Margin Victory By Angels — 15 Runs, twice (18-3, Sept. 18, 1986 at Anaheim Stadium & 21-6, Aug. 25, 2004 at Angel Stadium)

ANGELS.COM

By Kansas City — 15 Runs (18-3, Aug. 10, 1996 at Anaheim Stadium)

Longest Winning Streak By Angels — 9, twice (Oct. 4, 1991-Aug. 4, 1992; 1st game & May 8-Sept. 6, 2009)

By Kansas City - 12 (May 1-Sept. 12, 1975; 2nd Game)

Attendance High At Angel Stadium: 44,489, Apr. 10, 2015 At Anaheim Stadium: 63.132, July 4, 1983

At Kauffman Stadium: 41,451, June 30, 1979



2-5

3-3

4-3

1985

1986

1987

2-4

5-2

4-9

8-5

1976

5-4 8-10



MINNESOTA TWINS

Target Field
1 Twins Way
Minneapolis, MN 55403
(612) 659-3400
Seating Capacity: 38,544
2021 Record:
73-89 – 5th in A.L. Central



CLUB DIRECTORY

President & CEO
Senior Vice President, General Manager Thad Levine
Vice President, Communications & Content Dustin Morse
Senior Director, Team Travel Mike Herman

ALL-TIME SERIES RESULTS

							(Angels Li	sted First	:)						
Year	Home	Road	Totals	Year	Home	Road	Totals	Year	Home	Road	Totals	Year	Home	Road	Totals
1961	5-4	3-5	8-9	1977	5-2	2-6	7-8	1993	3-3	1-6	4-9	2009	3-1	3-3	6-4
1962	3-6	6-3	9-9	1978	6-2	6-1	12-3	1994	1-2	2-1	3-3	2010	1-3	1-2	2-5
1963	4-5	5-4	9-9	1979	4-2	5-2	9-4	1995	4-2	4-3	8-5	2011	4-2	2-1	6-3
1964	5-4	7-2	12-6	1980	5-2	2-4	7-6	1996	3-3	1-5	4-8	2012	3-0	3-3	6-3
1965	5-4	4-5	9-9	1981	1-1	2-2	3-3	1997	2-3	2-4	4-7	2013	1-2	0-3	1-5
1966	6-3	5-4	11-7	1982	4-3	3-3	7-6	1998	2-3	4-2	6-5	2014	3-0	4-0	7-0
1967	3-6	4-5	7-11	1983	1-5	5-2	6-7	1999	3-3	3-1	6-4	2015	2-1	3-1	5-2
1968	3-6	4-5	7-11	1984	2-5	2-4	4-9	2000	2-2	5-1	7-3	2016	2-1	0-3	2-4
1969	4-5	3-6	7-11	1985	4-2	5-2	9-4	2001	2-4	1-2	3-6	2017	1-3	1-2	2-5
1970	3-6	5-4	8-10	1986	4-3	3-3	7-6	2002	1-2	3-3	4-5	2018	2-2	2-1	4-3
1971	4-5	8-1	12-6	1987	4-2	4-3	8-5	2003	4-2	1-2	5-4	2019	0-3	1-2	1-5
1972	5-4	2-4	7-8	1988	2-5	2-4	4-9	2004	2-1	3-3	5-4	2020	0-0	0-0	0-0
1973	5-4	5-4	10-8	1989	5-1	6-1	11-2	2005	2-1	4-3	6-4	2021	2-1	3-1	5-2
1974	6-3	2-7	8-10	1990	6-1	3-3	9-4	2006	2-1	2-1	4-2	TOTALS	189-175	191-177	380-352
1975	4-5	4-5	8-10	1991	3-3	5-2	8-5	2007	5-1	1-2	6-3				

WON-LOST RECORDS AT STADIUMS

2008 2-2

1-5 2-11

	VV.	DIA-FO9	I KECOKDO AL OL	ADIOIAI)			
Wrigley Field	5-4	.556	Metropolitan Stadium	93-86	.520			
Dodger Stadium	17-19	.472	The Metrodome	78-72	.520			
Anaheim Stadium	116-111	.511	Target Field	20-19	.513			
Angel Stadium	51-41	.554						
Most Runs, Game	, ,	By Angels — 17 (17-0, Apr. 23, 1980 at Metropolitan Stadium) By Minnesota — 16 (16-7, May 23, 2019; at Angel Stadium)						
Widest Margin Victory	, ,	By Angels — 17 Runs (17-0, Apr. 23, 1980 at Metropolitan Stadium) By Minnesota — 12 Runs (13-1, Apr. 20, 1990 at The Metrodome)						
Longest Winning Streak	By Angels -	- 9 (June 24-	July 22, 2015)					
	, ,	By Minnesota — 9 (Aug. 10, 1966-May 21, 1967)						
Attendance High	At Anaheim At The Met	Stadium: 61 rodome: 52,6	4, Aug. 11, 2007 ,640, Apr. 17, 1982 525, Oct. 1, 1988 Aug. 21, 2010					

MLB **NEW YORK YANKEES**





Named: Dec. 1, 2017, replacing Joe Girardi Equipment Manager Rob Cucuzza Clubhouse Manager Lou Cucuzza Jr.



NEW YORK YANKEES

Yankee Stadium One East 161st Street Bronx, NY 10451 (718) 293-6000 Seating Capacity: 46,537 2021 Record: 92-70 - T2nd in A.L. East

1976

1-5 4-2

Widest Margin Victory

CLUB DIRECTORY

Managing General Partner/Co-Chairperson Hal Steinbrenner
Senior Vice President, General ManagerBrian Cashman
Vice President, Communications & Media RelationsJason Zillo
Director, Team Travel & Player ServicesBen Tuliebitz

ALL-TIME SERIES RESULTS

(Angels Listed First)

						,	0		•						
Year	Home	Road	Totals	Year	Home	Road	Totals	Year	Home	Road	Totals	Year	Home	Road	Totals
1961	6-3	0-9	6-12	1977	3-3	1-4	4-7	1993	4-2	2-4	6-6	2009	4-2	1-3	5-5
1962	4-5	4-5	8-10	1978	3-2	2-3	5-5	1994	1-5	3-3	4-8	2010	2-1	2-3	4-4
1963	3-6	2-7	5-13	1979	5-1	2-4	7-5	1995	5-1	2-4	7-5	2011	3-3	1-2	4-5
1964	4-5	3-6	7-11	1980	2-4	0-6	2-10	1996	4-3	3-3	7-6	2012	2-1	2-4	4-5
1965	4-5	2-7	6-12	1981	2-2	0-0	2-2	1997	2-5	2-2	4-7	2013	2-1	1-3	3-4
1966	5-4	6-3	11-7	1982	4-2	3-3	7-5	1998	3-2	3-3	6-5	2014	1-2	1-2	2-4
1967	6-3	3-6	9-9	1983	4-2	1-5	5-7	1999	2-2	4-2	6-4	2015	2-1	0-3	2-4
1968	3-6	3-6	6-12	1984	4-2	4-2	8-4	2000	3-3	2-2	5-5	2016	1-2	0-4	1-6
1969	3-3	0-6	3-9	1985	2-4	1-5	3-9	2001	2-1	2-2	4-3	2017	2-1	2-1	4-2
1970	2-4	3-3	5-7	1986	4-2	3-3	7-5	2002	2-2	1-2	3-4	2018	0-3	1-2	1-5
1971	4-2	2-4	6-6	1987	1-5	2-4	3-9	2003	1-5	2-1	3-6	2019	1-3	1-2	2-5
1972	2-4	2-4	4-8	1988	3-3	3-3	6-6	2004	1-2	4-2	5-4	2020	0-0	0-0	0-0
1973	4-2	2-4	6-6	1989	5-1	1-5	6-6	2005	3-1	3-3	6-4	2021	2-1	2-2	4-3
1974	2-4	1-5	3-9	1990	3-3	3-3	6-6	2006	4-2	2-2	6-4	TOTALS	175-163	127-206	302-369
1975	4-2	3-3	7-5	1991	2-4	4-2	6-6	2007	2-1	4-2	6-3				

WON-LOST RECORDS AT STADIUMS

2008

Modeles - Etalal	C 2	cc=	\(\(- \) - Ct- \(\) (1022 72)	22.70	244
Wrigley Field	6-3	.667	Yankee Stadium (1923-73)	32-70	.314
Dodger Stadium	15-21	.417	Shea Stadium	4-9	.308
Anaheim Stadium	104-96	.520	Yankee Stadium (1976-2008)	77-96	.445
Angel Stadium	50-43	.538	Yankee Stadium (2009-present)	14-31	.311

By Angels - 18 (18-9, Aug. 21, 2007 at Angel Stadium) Most Runs, Game By New York - 17 (17-6, Aug. 20, 1996 at Yankee Stadium)

By Angels - 13 Runs (15-2, May 25, 1995 at Anaheim Stadium)

By New York — 12 Runs, twice (15-3, Aug. 14, 1977 at Yankee Stadium & 12-0, July 8, 2007 at Yankee Stadium)

ANGELS.COM

Longest Winning Streak By Angels — 5, four times (Aug. 4-31, 1966, May 18-29, 1984, May 23-June 3, 1995 & Apr. 27-July 23, 2005) By New York — 7, twice (Aug. 23, 1980-May 4, 1981 & July 1, 2015-Aug. 20, 2016)

Attendance High At Angel Stadium: 44,649, Apr. 28, 2018

At Anaheim Stadium: 61,066, May 17, 1985 At Yankee Stadium: 60.108, June 3, 1973 At New Yankee Stadium: 49,970, May 2, 2009





MLB OAKLAND ATHLETICS



OAKLAND ATHLETICS

Oakland Coliseum 7000 Coliseum Way Oakland, CA 94621 (510) 638-4900 Seating Capacity: 48,592 2021 Record: 86-76 – 3rd in A.L. West Field Manager Mark Kotsay
Named: Dec. 21, 2021, replacing Bob Melvin
Equipment Manager Steve Vucinich
Visiting Clubhouse Manager Mike Thalblum



CLUB DIRECTORY

Owner & Managing Partner	John Fisher
President	Dave Kaval
Executive Vice President, Baseball Operations. .	Billy Beane
General Manager	David Forst
Vice President, Marketing & Communications	Catherine Aker
Director, Baseball Communications	Mark Ling
Director of Team Travel	Mickey Morabito

ALL-TIME SERIES RESULTS

(Angels Listed First)

Year	Home	Road	Totals	Year	Home	Road	Totals	Year	Home	Road	Totals	Year	Home	Road	Totals
1961★	6-3	3-6	9-9	1976	3-6	3-6	6-12	1992	3-3	2-5	5-8	2008	5-5	5-4	10-9
1962★	6-3	6-3	12-6	1977	4-4	1-6	5-10	1993	4-3	2-4	6-7	2009	4-6	8-1	12-7
1963★	4-5	4-5	8-10	1978	4-3	5-3	9-6	1994	3-3	0-3	3-6	2010	7-2	4-6	11-8
1964★	5-4	7-2	12-6	1979	5-2	5-1	10-3	1995	5-2	1-5	6-7	2011	5-5	3-6	8-11
1965★	6-3	7-2	13-5	1980	2-4	1-6	3-10	1996	2-4	4-3	6-7	2012	3-7	6-3	9-10
1966★	6-3	3-6	9-9	1981	0-4	2-4	2-8	1997	5-1	6-0	11-1	2013	4-5	4-6	8-11
1967★	9-0	5-4	14-4	1982	5-1	4-3	9-4	1998	3-3	2-4	5-7	2014	7-3	3-6	10-9
KC Total	42-21	35-28	77-49	1983	3-4	2-4	5-8	1999	5-1	3-3	8-4	2015	6-4	5-4	11-8
1968	3-6	2-7	5-13	1984	2-4	5-2	7-6	2000	3-3	2-5	5-8	2016	6-4	6-3	12-7
1969	4-5	2-7	6-12	1985	4-3	2-4	6-7	2001	3-7	3-7	6-14	2017	7-2	5-5	12-7
1970	4-5	4-5	8-10	1986	5-1	5-2	10-3	2002	6-4	3-7	10-10	2018	5-4	5-5	10-9
1971	2-7	5-4	7-11	1987	2-5	4-2	6-7	2003	5-5	3-7	8-12	2019	3-6	3-7	6-13
1972	4-5	4-5	8-10	1988	3-3	1-6	4-9	2004	5-5	5-4	10-9	2020	2-1	2-5	4-6
1973	2-7	4-5	6-12	1989	3-4	2-4	5-8	2005	5-4	5-5	10-9	2021	2-8	2-7	4-15
1974	4-5	2-7	6-12	1990	1-5	3-4	4-9	2006	4-5	7-3	11-8	OAK Total	206-224	184-247	390-471
1975	4-5	3-6	7-11	1991	1-6	0-6	1-12	2007	5-5	4-5	9-10	TOTALS	248-245	219-275	467-520

★ Kansas City Athletics

WON-LOST RECORDS AT STADIUMS

Wrigley Field Dodger Stadium Anaheim Stadium	6-3 .667 21-15 .583 111-123 .474		Municipal Stadium (K.C.) Oakland Coliseum	35-28 184-247	.556 .427					
Angel Stadium	110-104	.514								
Most Runs, Game	By Angels $-$ 18 (18-2, July 25, 1964 at Municipal Stadium) By Oakland $-$ 21 (21-3, Sept. 20, 2018 at Oakland Coliseum)									
Widest Margin Victory	By Angels $-$ 16 Runs (18-2, July 25, 1964 at Municipal Stadium) By Oakland $-$ 18 Runs (21-3, Sept. 20, 2018 at Oakland Coliseum)									
Longest Winning Streak	By Angels — 12 (Sept. 18, 1996-Sept. 17, 1997) By Oakland — 10, twice (May 26-Sept. 3, 1974 & Apr. 26, 1991-Apr. 20, 1992)									
Attendance High	At Angel Stadium: 44,252, July 25, 2007 At Anaheim Stadium: 61,696, Aug. 11, 1989									
	At Municipal Stadium: 25,869, June 16, 1961									
	At Oakland Col	iseum: 55,601,	July 5, 2003							

MLB SEATTLE MARINERS





SEATTLE MARINERS

T-Mobile Park 1250 First Ave. S. Seattle, WA 98134 (206) 346-4000 Seating Capacity: 47,480 2021 Record: 90-72 - 2nd in A.L. West

Field Manager Scott Servais Named: . Oct. 26, 2015, replacing Lloyd McClendon Home Clubhouse Attendants Chris DeWitt/Joe Van Vleck Visitors Clubhouse ManagerJeff Bopp



CLUB DIRECTORY

Chairman & Managing Partner	John Stanton
President, Business Operations	Catie Griggs
President, Baseball Operations	Jerry Dipoto
Vice President & Assistant GM, Baseball Ops	Justin Hollander
Director, Major League Operations	Jack Mosimann
Senior Vice President, Marketing & Communicat	ionsKevin Martinez
Vice President, Communications	Tim Hevly

ALL-TIME SERIES RESULTS

(Angels Listed First)

Year	Home	Road	Totals	Year	Home	Road	Totals	Year
1977	3-4	6-2	9-6	1994	1-5	1-2	2-7	2011
1978	5-3	4-3	9-6	1995	4-2	3-4	7-6	2012
1979	3-3	4-3	7-6	1996	4-3	1-5	5-8	2013
1980	6-1	5-1	11-2	1997	4-2	2-4	6-6	2014
1981	2-1	4-3	6-4	1998	5-1	4-2	9-3	2015
1982	6-1	4-2	10-3	1999	3-3	3-3	6-6	2016
1983	4-2	2-5	6-7	2000	3-4	2-4	5-8	2017
1984	5-2	4-2	9-4	2001	1-8	3-7	4-15	2018
1985	3-1	6-3	9-4	2002	5-5	4-5	9-10	2019
1986	6-1	2-4	8-5	2003	4-5	4-6	8-11	2020
1987	4-2	3-4	7-6	2004	6-4	7-3	13-7	2021
1988	2-5	4-2	6-7	2005	3-6	6-3	9-9	TOTALS
1989	3-3	4-3	7-6	2006	5-5	5-4	10-9	
1990	4-3	1-5	5-8	2007	7-3	6-3	13-6	
1991	1-5	5-2	6-7	2008	7-2	7-3	14-5	
1992	3-4	4-2	7-6	2009	5-4	5-5	10-9	
1993	3-3	3-4	6-7	2010	8-2	7-2	15-4	

Year	Home	Road	Totals
2011	8-2	4-5	12-7
2012	4-5	7-3	11-8
2013	7-2	4-6	11-8
2014	4-6	3-6	7-12
2015	7-2	5-5	12-7
2016	3-7	5-4	8-11
2017	6-3	6-4	12-7
2018	5-5	3-6	8-11
2019	5-5	5-4	10-9
2020	3-4	2-1	5-5
2021	4-6	4-5	8-11

S 194-155 183-164 377-319

WON-LOST RECORDS AT STADIUMS

76-56 78-68 Anaheim Stadium .576 The Kingdome 534 T-Mobile Park .522 Angel Stadium 118-102 .537

Most Runs, Game By Angels - 18 (18-3, May 21, 1997 at Anaheim Stadium) By Seattle - 21 (21-9, Sept. 30, 2000 at Angel Stadium)

Widest Margin Victory By Angels - 15 Runs (18-3, May 21, 1997 at Anaheim Stadium) By Seattle - 14 Runs (14-0, Aug. 7, 1987 at The Kingdome)

By Angels — 8, twice (May 4, 1980-Apr. 9, 1981 & May 29-July 17, 2010) Longest Winning Streak

By Seattle - 8 (Oct. 2, 2001-Apr. 23, 2002)

Attendance High At Angel Stadium: 44,644, July 1, 2017

At Anaheim Stadium: 59,860, Apr. 21, 1985 At The Kingdome: 57,762, Apr. 6, 1977 At Safeco Field: 46,142, Apr. 6, 2004









TAMPA BAY RAYS

Tropicana Field One Tropicana Drive St. Petersburg, FL, 33705 (727) 825-3242 Seating Capacity: 25,025 2021 Record 100-62 - 1st in A.L. East Named: Dec. 5, 2014, Replacing Joe Maddon Home Clubhouse & Equipment Manager... Tyler Wall Visiting Clubhouse Manager Brandon Richesin



CLUB DIRECTORY

Principal Owner	Stuart Sternberg
President	Brian Auld
President	Matt Silverman
Senior Vice President, Baseball Ops & GM	Erik Neander
Director, Team Travel & Logistics	. Chris Westmoreland

ALL-TIME SERIES RESULTS

(Angels Listed First)

Year	Home	Road	Totals	Year	Home	Road	Totals
1998	2-4	4-1	6-5	2011	0-3	4-1	4-4
2000	4-2	3-3	7-5	2012	1-6	0-3	1-9
2000	4-2	2-4	6-6	2013	2-2	2-1	4-3
2001	2-1	5-1	7-2	2014	3-1	2-1	5-2
2002	5-1	3-0	8-1	2015	1-2	2-1	3-3
2003	2-1	4-2	6-3	2016	0-3	3-1	3-4
2004	4-0	2-1	6-1	2017	1-2	2-2	3-4
2005	4-2	0-3	4-5	2018	1-3	0-3	1-6
2006	3-0	4-2	7-2	2019	1-2	2-2	3-4
2007	5-0	1-2	6-2	2020	0-0	0-0	0-0
2008	2-1	1-5	3-6	2021	0-4	1-2	1-6
2009	3-0	1-2	4-2	TOTALS	52-46	50-44	102-90
2010	2-4	2-1	45				

WON-LOST RECORDS AT STADIUMS

Angel Stadium Tropicana Field .532

Most Runs, Game By Angels - 15 (15-6, July 26, 2006 at Tropicana Field) By Tampa Bay - 13 (13-4, June 9, 2008 at Angel Stadium)

Widest Margin Victory By Angels — 10 Runs (12-2, June 6, 2006 at Tropicana Field)

By Tampa Bay — 10 Runs, twice (11-1, June 11, 2009 at Tropicana Field & 13-3, June 26, 2021 at Tropicana Field)

Longest Winning Streak By Angels - 6 (June 6-July 24, 2006)

By Tampa Bay — 6, three times (June 6, 2011-Apr. 26, 2012, July 28-Aug. 19, 2012 & May 3-June 26, 2021)

Attendance High At Angel Stadium: 44,125, July 15, 2006

At Tropicana Field: 33,395, Apr. 25, 1998

MLB Texas rangers







TEXAS RANGERS

Globe Life Field 734 Stadium Drive Arlington, TX 76011 (817) 273-5222 Seating Capacity: 40,518 2021 Record: 60-102 – 5th in A.L. West

CLUB DIRECTORY

Managing Partner & Majority Owner	Ray Davis
President, Baseball Operations	Jon Daniels
Executive Vice President & General Manager	Chris Young
Vice President, Media Relations	Rich Rice
Director, Travel	Josh Shelton

ALL-TIME SERIES RESULTS

				WFF. I IIAII	LOLI	ILO IV	LOULI)				
				()	Angels Lis	ted First)						
Year	Home	Road	Totals	Year	Home	Road	Totals	Year	Home	Road	Totals	
1972	6-2	4-5	10-7	1989	4-3	2-4	6-7	2006	6-4	5-4	11-8	
1973	7-2	4-5	11-7	1990	4-2	4-3	8-5	2007	6-3	4-6	10-9	
1974	5-4	4-5	9-9	1991	3-4	2-4	5-8	2008	5-5	7-2	12-7	
1975	5-4	4-5	9-9	1992	4-2	5-2	9-4	2009	5-5	3-6	8-11	
1976	6-3	6-3	12-6	1993	4-3	2-4	6-7	2010	6-3	3-7	9-10	
1977	4-4	1-6	5-10	1994	2-1	4-3	6-4	2011	3-7	4-5	7-12	
1978	4-3	1-7	5-10	1995	4-3	2-4	6-7	2012	5-4	5-5	10-9	
1979	4-3	1-5	5-8	1996	2-4	2-5	4-9	2013	3-6	1-9	4-15	
1980	5-1	6-1	11-2	1997	3-3	5-1	8-4	2014	5-4	9-1	14-5	
1981	1-2	1-2	2-4	1998	2-4	3-3	5-7	2015	5-4	7-3	12-7	
1982	5-1	3-4	8-5	1999	3-3	3-3	6-6	2016	6-4	3-6	9-10	
1983	3-4	3-3	6-7	2000	3-3	4-2	7-5	2017	4-6	4-5	8-11	
1984	1-5	4-3	5-8	2001	5-5	2-7	7-12	2018	7-2	6-4	13-6	
1985	5-2	4-2	9-4	2002	7-2	5-5	12-7	2019	6-3	3-7	9-10	
1986	4-2	4-3	8-5	2003	6-4	3-6	9-10	2020	3-1	1-5	4-6	
1987	2-5	3-3	5-8	2004	4-5	5-5	9-10	2021	5-4	6-4	11-8	
1988	4-2	4-3	8-5	2005	8-1	7-3	15-4	TOTALS	219-166	188-208	407-374	

★ Angels went 87-93 vs. Rangers franchise when they played as Washington Senators from 1961-71.

WON-LOST RECORDS AT STADIUMS

Anaheim Stadium 101-74 .577 Angel Stadium 111-90 .552	Arlington Stadium Globe Life Park Globe Life Field	72-82 103-113 7-9	.468 .477 .438
--	--	-------------------------	----------------------

Most Runs, Game By Angels — 20 (20-4, June 29, 1995 at The Ballpark in Arlington)

By Texas — 18, three times (18-2, June 17, 1993 at Anaheim Stadium, 18-4, June 30, 1999 at Angel

Stadium & 18-5, June 30, 2005 at Rangers Ballpark)

Widest Margin Victory By Angels — 16 Runs (20-4, June 29, 1995 at The Ballpark in Arlington)

By Texas — 16 Runs (18-2, June 17, 1993 at Anaheim Stadium)

Longest Winning Streak By Angels — 9, twice (Oct. 5, 1985-Sept. 26, 1986 & June 20-Aug. 16, 2014)

By Texas — 7, twice (Sept. 11, 1987-June 6, 1988 & Apr. 24-Aug. 7, 2013)

Attendance High At Angel Stadium: 44,603, June 2, 2018

At Anaheim Stadium: 62,390, July 4, 1989 At Globe Life Park: 50,370, Apr. 9, 2004 At Globe Life Field: 27,360, Aug. 4, 2021





Anaheim Stadium

68-52





TORONTO BLUE JAYS

Rogers Centre 1 Blue Jays Way Toronto, Ontario, Canada M5V 1J1 (416) 341-1000 Seating Capacity: 49,286

> 2021 Record: 91-71 – 4th in A.L. East

CLUB DIRECTORY

.507

ALL-TIME SERIES RESULTS

(Angels Listed First)

Year	Home	Road	Totals	Yea	r Home	Road	Totals	Year	Home	Road	Totals
1977	2-3	4-1	6-4	199	3 3-3	1-5	4-8	2009	1-1	3-3	4-4
1978	4-1	3-2	7-3	199	4 2-2	1-2	3-4	2010	3-3	3-0	6-3
1979	4-2	3-3	7-5	199	5 3-1	5-1	8-2	2011	2-1	3-4	5-5
1980	1-5	2-4	3-9	199	6 5-1	2-4	7-5	2012	2-2	2-2	4-4
1981	3-3	3-3	6-6	199	7 4-2	2-3	6-5	2013	3-1	3-0	6-1
1982	5-1	3-3	8-4	199	8 2-3	2-4	4-7	2014	2-1	3-1	5-2
1983	2-4	2-4	4-8	199	9 3-3	0-6	3-9	2015	0-3	2-2	2-5
1984	3-3	4-2	7-5	200	0 3-3	2-4	5-7	2016	2-2	2-1	4-3
1985	4-2	1-5	5-7	200	1 4-2	1-2	5-4	2017	2-2	2-1	4-3
1986	2-4	4-2	6-6	200	2 3-0	4-2	7-2	2018	2-2	2-1	4-3
1987	4-2	1-5	5-7	200	3 2-4	0-3	2-7	2019	3-0	3-1	6-1
1988	2-4	4-2	6-6	200	4 1-2	3-3	4-5	2020	0-0	0-0	0-0
1989	3-3	4-2	7-5	200	5 1-2	0-3	1-5	2021	2-2	2-1	4-3
1990	5-1	2-4	7-5	200	6 3-3	1-3	4-6	TOTALS	120-98	101-115	221-213
1991	3-3	3-3	6-6	200	7 2-2	1-2	3-4				
1992	4-2	1-5	5-7	200	8 4-2	2-1	6-3				

WON-LOST RECORDS AT STADIUMS 567 Exhibition Stadium 37-36

Angel Stadium	52-46	.531	Rogers Centre	62-78	.443	
			TD Ballpark	2-1	.667	
Most Runs, Game	By Angels -	- 24 (24-2, Aug	. 25, 1979 at Exhibition Stad	ium)		
	By Toronto	- 15, twice (15	5-7, Aug. 22, 2015 at Angel S	tadium & 15-1,	Apr. 10, 2021 at TD Ballpark)	
Widest Margin Victory	By Angels -	- 22 Runs (24-2	, Aug. 25, 1979 at Exhibition	Stadium)		
	By Toronto	— 14 Runs (15-	1, April 10, 2021 at TD Ballpa	rk)		
Longest Winning Streak	By Angels -	- 7, twice (July	13, 1978-June 5, 1979 & July	y 20, 1988-May	6, 1989)	
	By Toronto	- 7 (Sept. 8, 19	997-Aug. 13, 1998)			
Attendance High	At Angel Sta	adium: 44,021,	July 4, 2008			
· ·	At Anaheim	Stadium: 61,2	92, July 4, 1995			

At Rogers Centre: 50,529, Sept. 11, 1993 & May 29, 1994

482

MLB LOS ANGELES DODGERS





Field Manager Dave Roberts Named: ... Nov. 23, 2015, replacing Don Mattingly Director, Clubhouse Operations Alex Torres Visiting Clubhouse ManagerMitch Poole



LOS ANGELES DODGERS

Dodger Stadium 1000 Vin Scully Avenue Los Angeles, CA 90012 (323) 224-1301 Seating Capacity: 56,000 2021 Record: 106-56 - 2nd in N.L. West

CLUB DIRECTORY

Owner & Chairman	Mark Walter
President & CEO	Stan Kasten
President of Baseball Operations A	ndrew Friedman
Senior Vice President, Baseball Operations	Josh Byrnes
Senior Director, Public Relations	Joe Jareck
Senior Director, Team Travel	Scott Akasaki

ALL-TIME SERIES RESULTS

(Angels Listed First)

Year	Home	Road	Totals	Year	Home	Road	Totals
1997	0-2	0-2	0-4	2011	2-1	2-1	4-2
1998	2-0	1-1	3-1	2012	2-1	2-1	4-2
1999	1-2	1-2	2-4	2013	2-0	0-2	2-2
2000	2-1	2-1	4-2	2014	0-2	1-1	1-3
2001	2-1	2-1	4-2	2015	1-2	0-3	1-5
2002	2-1	1-2	3-3	2016	2-0	1-1	3-1
2003	3-0	1-2	4-2	2017	1-1	1-1	2-2
2004	1-2	2-1	3-3	2018	2-1	1-2	3-3
2005	3-0	2-1	5-1	2019	2-0	2-0	4-0
2006	2-1	0-3	2-4	2020	0-3	0-3	0-6
2007	3-0	2-1	5-1	2021	2-1	1-2	3-3
2008	2-1	1-2	3-3	TOTALS	42-26	31-37	73-63
2009	1-2	2-1	3-3				
2010	2-1	3-0	5-1				

WON-LOST RECORDS AT STADIUMS

Anaheim Stadium 0-2 .000 Dodger Stadium 31-37 456 Angel Stadium 42-24 .636

Most Runs, Game By Angels — 13 (13-0, June 25, 2004 at Dodger Stadium) By Los Angeles - 16 (16-3, May 19, 2006 at Dodger Stadium)

By Angels - 13 Runs (13-0, June 25, 2004 at Dodger Stadium)

By Los Angeles - 13 Runs (16-3, May 19, 2006 at Dodger Stadium)

Longest Winning Streak By Angels - 6 (June 22, 2003-June 26, 2004) By Los Angeles - 8 (Aug. 5, 2014-Sept. 8, 2015)

> At Angel Stadium: 45,477, June 10, 2019 At Anaheim Stadium: 35,295, July 3, 1997 At Dodger Stadium: 56,000, June 15, 16 & 17, 2007





Widest Margin Victory

Attendance High

ATLANTA BRAVES / MIAMI MARLINS



ATLANTA BRAVES Truist Park

755 Battery Ave.
Atlanta, GA 30339
(404) 522-7630
Seating Capacity: 41,000
2021 Record:
88-73 – 1st in N.L. East
WORLD SERIES CHAMPIONS

Field Manager Brian Snitker
Named: . . . May 17, 2016, replacing Fredi Gonzalez
Director, Equipment/Clubhouse Services . . Calvin Minasian
Visiting Clubhouse Manager Fred Stone



CLUB DIRECTORY

Chairman	Terry McGuirk
President and CEO	Derek Schiller
President, Baseball Ops and General Manager	Alex Anthopoulos
Vice President, Communications	Beth Marshall
Director, Team Travel	Jim Lovell

ALL-TIME SERIES RESULTS

(Angels Listed First)

Year	Home	Road	Totals
2005	0-0	2-1	2-1
2008	1-2	0-0	1-2
2011	2-1	0-0	2-1
2014	0-0	1-2	1-2
2017	2-1	0-0	2-1
TOTALS	5-4	3-3	8-7



MIAMI MARLINS

loanDepot park 501 Marlins Way Miami, FL 33125 (305) 480-1300 Seating Capacity: 37,442 2021 Record: 67-95 – 4th in N.L. East 

CLUB DIRECTORY

Chairman & Principal Owner	Bruce Sherman
Chief Executive Officer	Derek Jeter
General Manager	Kim Ng
Senior VP, Communications & Outreach	Jason Latimer
Director, Team Travel	Max Thomas

ALL-TIME SERIES RESULTS

(Angels Listed First)

Year	Home	Road	Totals
2003	0-0	2-1	2-1
2005	2-1	0-0	2-1
2011	0-0	2-1	2-1
2014	2-1	0-0	2-1
2017	0-0	1-2	1-2
TOTALS	4-2	5-4	9-6

MLB **NEW YORK METS**





NEW YORK METS

Citi Field 41 Seaver Way Flushing, NY 11368 (718) 507-6387 Seating Capacity: 41,800 2021 Record: 77-85 - 3rd in N.L. East

Field Manager	Buck Showalter
Named: Dec. 20,	2021, replacing Luis Rojas
Equipment Manager	Kevin Kierst
Visiting Clubhouse Manag	gerDave Berni



CLUB DIRECTORY

Owner, Chairman and CEO	Steve Cohen
President	
General Manager	Billy Eppler
Vice President, Communications	Harold Kaufman
Director, Team Travel	Brian Small

ALL-TIME SERIES RESULTS

(Angels Listed First)

•	0		,
Year	Home	Road	Totals
2003	1-2	0-0	1-2
2005	0-0	2-1	2-1
2008	1-2	0-0	1-2
2011	0-0	2-1	2-1
2014	2-1	0-0	2-1
2017	0-0	1-2	1-2
TOTALS	4-5	5-4	9-9

MICHELLE CAREW COMMUNITY COURTYARD

Dedicated Sept. 17, 1999

The Michelle Carew Community Courtyard features a bronze statue bust of Michelle with the family's Rottweiler dog Hunter. The statue is placed in the Angel Stadium perimeter plaza, located just inside Gate 3.

Michelle Carew passed away April 17, 1996 at the age of 18 after a courageous battle with leukemia. Michelle, daughter of former Angel and Hall of Famer Rod Carew, became ill Sept. 10, 1995 and was diagnosed with acute non-lymphocytic leukemia (ANLL), Sept. 18. In the months that followed, the Carew family went on a nationwide publicity campaign that generated more than 70,000 phone calls to the National Bone Marrow Program. As a result, phone calls from minorities more than doubled weekly, and overall donor registration increased by 33 percent.

INSCRIPTION: This courtyard was dedicated September 17th 1999 in loving memory of Michelle Carew. Her spirited battle against leukemia raised awareness of the National Marrow Donor Program throughout this country. In the process, her legacy has saved countless lives. "When she went to sleep, she woke up the world."







PHILADELPHIA PHILLIES

Citizens Bank Park
One Citizens Bank Way
Philadelphia, PA 19148
(215) 463-6000
Seating Capacity: 43,651
2021 Record:
82-80 – 2nd in N.L. East



CLUB DIRECTORY

Managing Partner	John Middleton
President	Andy MacPhail
President, Baseball Operations	Dave Dombrowski
Vice President, General Manager .	Sam Fuld
Vice President, Baseball Communic	ations Kevin Gregg
Manager, Team Travel	Jameson Hall

ALL-TIME SERIES RESULTS

(Angels Listed First)

Year	Home	Road	Totals
2003	2-1	0-0	2-1
2008	0-0	3-0	3-0
2014	2-0	2-0	4-0
2017	3-0	0-0	3-0
ΤΟΤΔΙ S	7-1	5-0	12-1





WASHINGTON NATIONALS

Nationals Park 1500 South Capitol St., SE Washington, DC 20003 (202) 640-7000 Seating Capacity: 41,546 2021 Record: 65-97 – 5th in N.L. East

CLUB DIRECTORY

ALL-TIME SERIES RESULTS

(Angels Listed First)

Year	Home	Road	Totals	Year	Home	Road	Totals
2003*	0-0	2-1	2-1	2014	0-0	2-1	2-1
2005	1-2	0-0	1-2	2017	1-1	1-1	2-2
2008	0-0	2-1	2-1	WSH TOTALS	5-3	5-3	10-6
2011	3-0	0-0	3-0	TOTALS	5-3	7-4	12-7

*2003 ROAD SERIES VS. MONTREAL - PLAYED AT HIRAM BITHORN STADIUM IN SAN JUAN, PUERTO RICO



MLB World Series Champions



TOTALD OFFICE
1903—Boston (A.L.)
1904—No Series Played
1905—New York (N.L.)
1905 — New York (N.L.) 1906 — Chicago (A.L.) 1907 — Chicago (N.L.) 1908 — Chicago (N.L.)
1907—Chicago (N.L.)
1908—Chicago (N.L.)
1909—Pittsburgh (N.L.) 1910—Philadelphia (A.L.)
1910—Philadelphia (A.L.)
1911—Philadelphia (A.L.)
1912—Boston (A.L.) 1913—Philadelphia (A.L.) 1914—Boston (N.L.) 1915—Boston (A.L.)
1913—Philadelphia (A.L.)
1914—Boston (N.L.)
1915—Boston (A.L.)
1916—Boston (A.L.) 1917—Chicago (A.L.)
1917—Chicago (A.L.)
1918—Boston (A.L.)
1919—Cincinnati (N.L.)
1920—Cleveland (A.L.) 1921—New York (N.L.) 1922—New York (N.L.)
1921—New York (N.L.)
1922—New York (N.L.)
1923—New York (A.L.) 1924—Washington (A.L.)
1924—Washington (A.L.)
1925—Pittsburgh (N.L.)
1926—St. Louis (N.L.) 1927—New York (A.L.) 1928—New York (A.L.) 1929—Philadelphia (A.L.)
1927—New York (A.L.)
1928—New York (A.L.)
1929—Philadelphia (A.L.)
1930—Philadelphia (A.L.) 1931—St. Louis (N.L.)
1931—St. Louis (N.L.)
1932—New York (A.L.) 1933—New York (N.L.)
1933—New York (N.L.)
1934—St. Louis (N.L.)
1935—Detroit (A.L.)
1936—New York (A.L.)
1935 — Detroit (A.L.) 1936 — New York (A.L.) 1937 — New York (A.L.) 1938 — New York (A.L.)
1938—New York (A.L.)
1939—New York (A.L.) 1940—Cincinnati (N.L.)
1941—New York (A.L.)
1942—St. Louis (N.L.)
1943—New York (A.L.)
1942—St. Louis (N.L.) 1943—New York (A.L.) 1944—St. Louis (N.L.) 1945—Detroit (A.L.)
1945—Detroit (A.L.)
1946—St. Louis (N.L.) 1947—New York (A.L.)
1947—New York (A.L.)
1948—Cleveland (A.L.)
1949—New York (A.L.)
1950—New York (A.L.) 1951—New York (A.L.) 1952—New York (A.L.)
1951—New York (A.L.)
1952—New York (A.L.)
1953—New York (A.L.)
1954—New York (N.L.) 1955—Brooklyn (N.L.)
1955—Brooklyn (N.L.)
1956—New York (A.L.)
1957—Milwaukee (N.L.)
1958—New York (A.L.)
1959—Los Angeles (N.L.)
1960—Pittsburgh (N.L.)
1960—Pittsburgh (N.L.) 1961—New York (A.L.)
1067 - Now York (A I)

1963-	-Los Angeles (N.L.)
1964-	-St. Louis (N.L.)
1965-	-Los Angeles (N.L.)
	-Baltimore (A.L.)
1967-	-St. Louis (N.L.)
1968-	-Detroit (A.L.)
1969-	-New York (N.I.)
1970-	–New York (N.L.) –Baltimore (A.L.)
1971-	-Dittshurgh (N.L.)
1972-	–Pittsburgh (N.L.) –Oakland (A.L.)
	Oakland (A.L.)
1974-	-Oakland (A.L.)
	-Cincinnati (N.L.)
1976-	-Cincinnati (N.L.)
1977-	–Cincinnati (N.L.) –New York (A.L.)
1978-	-New York (A.L.)
1979-	-New York (A.L.) -Pittsburgh (N.L.)
	-Philadelphia (N.L.)
1981-	-Los Angeles (N.L.)
1982-	-St. Louis (N.L.)
1983-	-Baltimore (A.L.)
1984-	–Detroit (A.L.)
1985-	-Kansas City (A.L.)
1986-	-Kansas City (A.L.) -New York (N.L.)
1987-	-Minnesota (A.L.)
1988-	-Los Angeles (N.L.)
1989-	-Oakland (A.L.)
1990-	-Cincinnati (N.L.)
1991-	–Minnesota (A.L.)
1992-	-Toronto (A.L.)
1993-	-Toronto (A.L.) -Toronto (A.L.)
1994-	-No Series Played
1995-	–Atlanta (N.L.)
1996-	–New York (A.L.)
	-Florida (N.L.)
1998-	-New York (A.L.)
1999-	-New York (A.L.) -New York (A.L.)
2000-	-New York (A.L.)
2001-	–Arizona (N.L.) – ANGELS (A.L.)
2002-	-ANGELS (A.L.)
2003-	-Florida (N.L.)
2004-	-Boston (A.L.) -Chicago (A.L.)
2003-	-Chicago (A.L.)
2000-	–St. Louis (N.L.) –Boston (A.L.)
2007	-Philadelphia (N I)
2009-	-Philadelphia (N.L.) -New York (A.L.)
2010-	-San Francisco (N.L.
2011-	–St. Louis (N.L.)
2012_	-San Francisco (N.I.
2013-	–Boston (A.L.) –San Francisco (N.L.)
2014-	-San Francisco (N.L.
2015-	-Kansas City (A.L.) -Chicago (N.L.)
2016-	-Chicago (N.L.)
2017-	-Houston (A.L.)
2018-	-Boston (A.L.)
2019-	-Washington (N.L.)
2020-	-Los Angeles (N.L.)
2021-	-Atlanta (N.L.)





1962-New York (A.L.)

MLB Most valuable player

AMERICAN LEAGUE

1931-Lefty Grove, Phi. 1932-Jimmie Foxx, Phi. 1933-Jimmie Foxx, Phi. 1934-Mickey Cochrane, Det. 1935-Hank Greenberg, Det. 1936-Lou Gehrig, N.Y. 1937—Charley Gehringer, Det. 1938-Jimmie Foxx, Bos. 1939-Joe DiMaggio, N.Y. 1940-Hank Greenberg, Det. 1941-Joe DiMaggio, N.Y. 1942-Joe Gordon, N.Y. 1943-Spud Chandler, N.Y. 1944-Hal Newhouser, Det. 1945—Hal Newhouser, Det. 1946-Ted Williams, Bos. 1947-Joe DiMaggio, N.Y. 1948-Lou Boudreau, Cle. 1949-Ted Williams, Bos. 1950-Phil Rizzuto, N.Y. 1951—Yogi Berra, N.Y. 1952-Bobby Shantz, Phi. 1953-Al Rosen, Cle. 1954-Yogi Berra, N.Y. 1955-Yogi Berra, N.Y. 1956-Mickey Mantle, N.Y. 1957-Mickey Mantle, N.Y. 1958-Jackie Jensen, Bos. 1959-Nellie Fox, Chi. 1960-Roger Maris, N.Y. 1961—Roger Maris, N.Y. 1962-Mickey Mantle, N.Y. 1963-Elston Howard, N.Y. 1964-Brooks Robinson, Bal. 1965-Zoilo Versalles. Min. 1966-Frank Robinson, Bal. 1967—Carl Yastrzemski, Bos. 1968-Denny McLain, Det. 1969-Harmon Killebrew, Min. 1970-Boog Powell, Bal. 1971-Vida Blue, Oak. 1972-Dick Allen, Chi. 1973—Reggie Jackson, Oak. 1974-Jeff Burroughs, Tex. 1975-Fred Lynn, Bos. 1976-Thurman Munson, N.Y. 1977-Rod Carew, Min. 1978-Jim Rice, Bos. 1979-Don Baylor, Cal. 1980-George Brett, K.C. 1981-Rollie Fingers, Mil.

1982-Robin Yount, Mil.

1983-Cal Ripken, Jr., Bal.

1985-Don Mattingly, N.Y.

1987—George Bell, Tor. 1988—Jose Canseco, Oak.

1989-Robin Yount, Mil.

1990-Rickey Henderson, Oak.

1986-Roger Clemens, Bos.

1984-Willie Hernandez, Det.

1991-Cal Ripken, Jr., Bal. 1992-Dennis Eckersley, Oak. 1993-Frank Thomas, Chi. 1994-Frank Thomas, Chi. 1995-Mo Vaughn, Bos. 1996—Juan Gonzalez, Tex. 1997-Ken Griffey Jr., Sea. 1998-Juan Gonzalez, Tex. 1999—Ivan Rodriguez, Tex. 2000-Jason Giambi, Oak. 2001—Ichiro Suzuki, Sea. 2002-Miguel Tejada, Oak. 2003-Alex Rodriguez, Tex. 2004-Vladimir Guerrero, Ana. 2005-Alex Rodriguez, N.Y. 2006-Justin Morneau, Min. 2007—Alex Rodriguez, N.Y. 2008—Dustin Pedroia, Bos. 2009-Joe Mauer, Minn. 2010-Josh Hamilton, Tex. 2011-Justin Verlander, Det. 2012-Miguel Cabrera, Det. 2013-Miguel Cabrera, Det. 2014-Mike Trout, LAA 2015-Josh Donaldson, Tor. 2016-Mike Trout, LAA 2017-Jose Altuve, Hou. 2018-Mookie Betts, Bos. 2019-Mike Trout, LAA 2020-José Abreu, Chi. 2021—Shohei Ohtani, LAA

NATIONAL LEAGUE

1931-Frank Frisch, StL. 1932-Chuck Klein, Phi. 1933-Carl Hubbell, N.Y. 1934-Dizzy Dean, StL. 1935-Gabby Hartnett, Chi. 1936-Carl Hubbell, N.Y. 1937-Joe Medwick, StL. 1938-Ernie Lombardi, Cin. 1939-Bucky Walters, Cin. 1940-Frank McCormick, Cin. 1941-Dolf Camilli, Bkn. 1942-Mort Cooper, StL. 1943-Stan Musial, StL. 1944-Marty Marion, StL. 1945-Phil Cavarretta, Chi. 1946-Stan Musial, StL. 1947-Bob Elliott, Bos. 1948-Stan Musial, StL. 1949-Jackie Robinson, Bkn. 1950-Jim Konstanty, Phi. 1951-Roy Campanella, Bkn. 1952-Hank Sauer, Bkn. 1953—Roy Campanella, Bkn. 1954-Willie Mays. N.Y. 1955-Roy Campanella, Bkn. 1956-Don Newcombe, Bkn. 1957-Hank Aaron, Mil. 1958-Ernie Banks, Chi. 1959-Ernie Banks, Chi. 1960-Dick Groat, Pit. 1961-Frank Robinson, Cin. 1962-Maury Wills, L.A. 1963—Sandy Koufax, L.A. 1964-Ken Boyer, StL. 1965-Willie Mays, S.F. 1966-Robeto Clemente, Pit. 1967—Orlando Cepeda, StL. 1968-Bob Gibson, StL. 1969-Willie McCovey, S.F. 1970-Johnny Bench, Cin. 1971-Joe Torre, Cin. 1972-Johnny Bench, Cin. 1973-Pete Rose, Cin. 1974-Steve Garvey, L.A. 1975-Joe Morgan, Cin. 1976-Joe Morgan, Cin. 1977-George Foster, Cin. 1978-Dave Parker, Pit. 1979-Keith Hernandez, StL. & Willie Stargell, Pit. 1980-Mike Schmidt, Phi. 1981-Mike Schmidt, Phi. 1982-Dale Murphy, Atl. 1983-Dale Murphy, Atl.

1984—Ryne Sandberg, Chi.

1985—Willie McGee, StL. 1986—Mike Schmidt, Phi.

1987-Andre Dawson, Chi.

1989-Kevin Mitchell, S.F.

1988-Kirk Gibson, L.A.

1990-Barry Bonds, Pit. 1991-Terry Pendleton, Atl. 1992-Barry Bonds, Pit. 1993-Barry Bonds, S.F. 1994-Jeff Bagwell, Hou. 1995—Barry Larkin, Cin. 1996-Ken Caminiti, S.D. 1997-Larry Walker, Col. 1998-Sammy Sosa, Chi. 1999—Chipper Jones, Atl. 2000-Jeff Kent, S.F. 2001-Barry Bonds, S.F. 2002-Barry Bonds, S.F. 2003-Barry Bonds, S.F. 2004-Barry Bonds, S.F. 2005-Albert Pujols, StL. 2006—Ryan Howard, Phi. 2007-Jimmy Rollins, Phi. 2008-Albert Pujols, StL. 2009-Albert Pujols, StL. 2010-Joev Votto, Cin. 2011-Ryan Braun, Mil. 2012-Buster Posev, S.F. 2013-Andrew McCutchen, Pit. 2014-Clayton Kershaw, L.A. 2015-Bryce Harper, Was. 2016-Kris Bryant, Chi. 2017-Giancarlo Stanton, Mia. 2018-Christian Yelich, Mil. 2019-Cody Bellinger, L.A. 2020-Freddie Freeman, Atl. 2021-Bryce Harper, Phi.



MLB CY YOUNG MEMORIAL AWARD



AMERICAN

1958—Bob Turley, N.Y.
1959—Early Wynn, Chi.★
1961—Whitey Ford, N.Y.★
1964—Dean Chance, L.A.★
1967—Jim Lonborg, Bos.
1968—Denny McLain, Det.
1969—Mike Cuellar, Bal.
& Denny McLain, Det.
1970-Jim Perry, Min.
1971—Vida Blue, Oak.
1972—Gaylord Perry, Cle.
1973—Jim Palmer, Bal.
1974—Jim Hunter, Oak.
1975—Jim Palmer, Bal.
1976—Jim Palmer, Bal.
1977—Sparky Lyle, N.Y.
1978—Ron Guidry, N.Y.
1979—Mike Flanagan, Bal.
1980—Steve Stone, Bal.
1981—Rollie Fingers, Mil.
1982—Pete Vuckovich, Mil.
1983—LaMarr Hoyt, Chi.
1984-Willie Hernandez, Det.
1985—Bret Saberhagen, K.C.
1986—Roger Clemens, Bos.
1987—Roger Clemens, Bos.
1988—Frank Viola, Min.
1989—Bret Saberhagen, K.C.
1990—Bob Welch, Oak.
1991—Roger Clemens, Bos.
1992—Dennis Eckersley, Oak.
1993—Jack McDowell, Chi.
1994—David Cone, K.C.
1995—Randy Johnson, Sea.

NATIONAL LEAGUE

1956-Don Newcombe,
Bkn.★
1957—Warren Spahn, Mil.★
1960—Vernon Law, Pit.★
1962—Don Drysdale, L.A.★
1963—Sandy Koufax, L.A.★
1965—Sandy Koufax, L.A.★
1966—Sandy Koufax, L.A.★
1967-Mike McCormick, S.F.
1968—Bob Gibson, StL.
1969—Tom Seaver, N.Y.
1970—Bob Gibson, StL.
1971—Fergie Jenkins, Chi.
1972—Steve Carlton, Phi.
1973—Tom Seaver, N.Y.
1974—Mike Marshall, L.A.
1975—Tom Seaver, N.Y.
1976—Randy Jones, S.D.
1977—Steve Carlton, Phi.
1978—Gaylord Perry, S.D.
1979—Bruce Sutter, Chi.
1980—Steve Carlton, Phi.
1981—Fernando Valenzuela, L.A
1982—Steve Carlton, Phi.
1983—John Denny, Phi.
1984—Rick Sutcliffe, Chi.
1985—Dwight Gooden, N.Y.
1986—Mike Scott, Hou.
1987—Steve Bedrosian, Phi.
1988—Orel Hershiser, L.A.
1989—Mark Davis, S.D.
1990—Doug Drabek, Pit.
1991—Tom Glavine, Atl.
1992—Greg Maddux, Chi.

1993—Greg Maddux, Atl. 1994—Greg Maddux, Atl. 1995—Greg Maddux, Atl. 1995—Greg Maddux, Atl. 1996—John Smoltz, Atl. 1997—Pedro Martinez, Mon. 1998—Tom Glavine, Atl. 1999—Randy Johnson, Ari. 2001—Randy Johnson, Ari. 2002—Randy Johnson, Ari. 2003—Eric Gagne, L.A. 2004—Roger Clemens, Hou. 2005—Chris Carpenter, Stl. 2006—Brandon Webb, Ari. 2007—Jake Peavy, S.D. 2008—Tim Lincecum, S.F. 2009—Tim Lincecum, S.F. 2010—Roy Halladay, Phi. 2011—Clayton Kershaw, L.A. 2012—R.A. Dickey, N.Y. 2013—Clayton Kershaw, L.A. 2014—Clayton Kershaw, L.A. 2015—Jake Arrieta, Chi. 2016—Max Scherzer, Was. 2017—Max Scherzer, Was. 2017—Max Scherzer, Was. 2019—Jacob deGrom, N.Y. 2020—Trevor Bauer, Cin. 2021—Corbin Burnes, Mil.	
2017—Max Scherzer, Was. 2018—Jacob deGrom, N.Y. 2019—Jacob deGrom, N.Y. 2020—Trevor Bauer, Cin.	1994—Greg Maddux, Atl. 1995—Greg Maddux, Atl. 1996—John Smoltz, Atl. 1997—Pedro Martinez, Mon. 1998—Tom Glavine, Atl. 1999—Randy Johnson, Ari. 2001—Randy Johnson, Ari. 2001—Randy Johnson, Ari. 2002—Randy Johnson, Ari. 2003—Eric Gagne, L.A. 2004—Roger Clemens, Hou. 2005—Chris Carpenter, Stl. 2006—Brandon Webb, Ari. 2007—Jake Peavy, S.D. 2008—Tim Lincecum, S.F. 2010—Roy Halladay, Phi. 2011—Clayton Kershaw, L.A. 2014—Clayton Kershaw, L.A. 2014—Clayton Kershaw, L.A.
2017—Max Scherzer, Was. 2018—Jacob deGrom, N.Y. 2019—Jacob deGrom, N.Y. 2020—Trevor Bauer, Cin.	2012—R.A. Dickey, N.Y. 2013—Clayton Kershaw, L.A. 2014—Clayton Kershaw, L.A.
	2017—Max Scherzer, Was. 2018—Jacob deGrom, N.Y. 2019—Jacob deGrom, N.Y. 2020—Trevor Bauer, Cin.

★Combined Selection

ANGELS WALK-OFF HOME RUNS (LAST 20 SEASONS)

Date	Opp.	Inn.	Player	Date	Opp.	Inn.	Player
04/28/2002	TOR	14	David Eckstein (Grand Slam)	07/06/2013	BOS	11	Josh Hamilton
05/08/2002	DET	9	Troy Glaus	08/17/2013	HOU	10	Josh Hamilton
05/25/2002	MIN	13	Tim Salmon	04/16/2014	OAK	12	Chris lannetta
06/05/2002	TEX	10	Troy Glaus	05/15/2014	TB	9	Mike Trout
09/16/2003	OAK	9	Scott Spiezio	06/10/2014	OAK	14	Collin Cowgill
09/23/2003	SEA	11	Tim Salmon	07/04/2014	HOU	9	Mike Trout
07/31/2004	SEA	11	Jose Guillen	08/09/2014	BOS	19	Albert Pujols
08/29/2004	MIN	9	Adam Kennedy	05/05/2015	SEA	9	Carlos Perez
04/21/2005	CLE	10	Orlando Cabrera	07/17/2015	BOS	9	Mike Trout
05/27/2005	KC	10	Dallas McPherson	09/26/2015	SEA	9	David Freese
06/18/2005	FLA	10	Vladimir Guerrero	05/31/2016	DET	9	C.J. Cron
09/05/2006	BAL	10	Adam Kennedy	08/03/2016	OAK	9	Albert Pujols
06/03/2007	BAL	9	Vladimir Guerrero	04/04/2018	CLE	13	Zack Cozart
04/07/2008	CLE	9	Torii Hunter (Grand Slam)	07/27/2018	SEA	10	Kole Calhoun
09/12/2008	SEA	9	Mike Napoli	09/24/2018	TEX	11	Jose Briceño
05/29/2010	SEA	10	Kendrys Morales (Grand Slam)	09/30/2018	OAK	9	Taylor Ward
05/30/2010	SEA	9	Howie Kendrick	07/28/2019	BAL	9	Matt Thaiss
08/11/2010	KC	10	Bobby Abreu	08/17/2020	SF	9	Tommy La Stella
09/10/2010	SEA	14	Bobby Abreu	04/04/2021	CWS	9	Jared Walsh
07/08/2011	SEA	9	Mark Trumbo				
08/18/2011	TEX	9	Mark Trumbo				
05/28/2012	NYY	9	Mark Trumbo				
04/21/2013	DET	13	Mark Trumbo				
04/23/2013	TEX	11	Howie Kendrick				







MLB Rookie of the year

AMERICAN LEAGUE

1949-Roy Sievers, StL. 1950-Walt Dropo, Bos. 1951-Gil McDougald, N.Y. 1952-Harry Byrd, Phi. 1953-Harvey Kuenn, Det. 1954-Bob Grim, N.Y. 1955-Herb Score, Cle. 1956-Luis Aparicio, Chi. 1957-Tony Kubek, N.Y. 1958-Albie Pearson, Was. 1959-Bob Allison, Was. 1960-Ron Hansen, Bal. 1961-Don Schwall, Bos. 1962-Tom Tresh, N.Y. 1963-Gary Peters, Chi. 1964-Tony Oliva, Min. 1965-Curt Blefary, Bal. 1966-Tommie Agee, Chi. 1967-Rod Carew, Min. 1968-Stan Bahnsen, N.Y. 1969-Lou Piniella, K.C. 1970-Thurman Munson, N.Y. 1971-Chris Chambliss, Cle. 1972-Carlton Fisk, Bos. 1973-Al Bumbry, Bal. 1974-Mike Hargrove, Tex. 1975-Fred Lynn, Bos. 1976-Mark Fidrych, Det. 1977-Eddie Murray, Bal. 1978-Lou Whitaker, Det.

1979-John Castino, Min. Alfredo Griffin, Tor. 1980-Joe Charboneau, Cle. 1981-Dave Righetti, N.Y. 1982-Cal Ripken, Jr., Bal. 1983-Ron Kittle, Chi. 1984-Alvin Davis, Sea. 1985-Ozzie Guillen, Chi. 1986-Jose Canseco, Oak. 1987-Mark McGwire, Oak. 1988-Walt Weiss, Oak. 1989-Gregg Olson, Bal. 1990-Sandy Alomar, Jr., Cle. 1991—Chuck Knoblauch, Min. 1992-Pat Listach, Mil. 1993-Tim Salmon, Cal. 1994-Bob Hamelin, K.C. 1995-Marty Cordova, Min. 1996-Derek Jeter, N.Y. 1997-Nomar Garciaparra, Bos. 1998-Ben Grieve, Oak. 1999-Carlos Beltran, K.C. 2000-Kazuhiro Sasaki, Sea. 2001-Ichiro Suzuki, Sea. 2002-Eric Hinske, Tor. 2003-Angel Berroa, K.C. 2004-Bobby Crosby, Oak. 2005-Huston Street, Oak.

2008—Evan Longoria, T.B.
2009—Andrew Bailey, Oak.
2010—Nefftali Feliz, Tex.
2011—Jeremy Hellickson, T.B.
2013—Wilk Trout, LAA
2013—Wil Myers, T.B.
2014—Jose Abreu, Chi.
2015—Carlos Correa, Hou.
2016—Michael Fulmer, Det.
2017—Aaron Judge, N.Y.
2018—Shohei Ohtani, LAA
2019—Yordan Alvarez, Hou.
2020—Kyle Lewis, Sea.
2021—Randy Arozarena, T.B.

NATIONAL LEAGUE

2006-Justin Verlander, Det.

2007-Dustin Pedroia, Bos.

1978-Bob Horner, Atl.

1979-Rick Sutcliffe, L.A.

1980-Steve Howe, L.A.

1948-Alvin Dark, Bos.★ 1949-Don Newcombe, Bkn. 1950-Sam Jethroe, Bos. 1951-Willie Mays, N.Y. 1952-Joe Black, Bkn. 1953-Jim Gilliam, Bkn. 1954-Wally Moon, StL. 1955-Bill Virdon, StL. 1956-Frank Robinson, Cin. 1957—Jack Sanford, Phi. 1958-Orlando Cepeda, S.F. 1959-Willie McCovey, S.F. 1960-Frank Howard, L.A. 1961-Billy Williams, Chi. 1962-Ken Hubbs, Chi. 1963-Pete Rose, Cin. 1964-Dick Allen, Phi. 1965-Jim Lefebvre, L.A. 1966-Tommy Helms, Cin. 1967-Tom Seaver, N.Y. 1968-Johnny Bench, Cin. 1969-Ted Sizemore, L.A. 1970-Carl Morton, Mon. 1971-Earl Williams, Atl. 1972-Jon Matlack, N.Y. 1973-Gary Matthews, S.F. 1974-Bake McBride, StL. 1975-John Montefusco, S.F.

1976-Butch Metzger, S.D.

Pat Zachry, Cin.

1977-Andre Dawson, Mon.

1947—Jackie Robinson, Bkn.★

1981-Fernando Valenzuela, L.A. 1982-Steve Sax, L.A. 1983-Darryl Strawberry, N.Y. 1984-Dwight Gooden, N.Y. 1985-Vince Coleman, StL. 1986-Todd Worrell, StL. 1987-Benito Santiago, S.D. 1988-Chris Sabo, Cin. 1989-Jerome Walton, Chi. 1990-Dave Justice, Atl. 1991-Jeff Bagwell, Hou. 1992—Eric Karros, L.A. 1993-Mike Piazza, L.A. 1994-Raul Mondesi, L.A. 1995-Hideo Nomo, L.A. 1996-Todd Hollandsworth, L.A. 1997-Scott Rolen, Phi. 1998-Kerry Wood, Chi. 1999-Scott Williamson, Cin. 2000-Rafael Furcal, Atl. 2001-Albert Pujols, StL. 2002-Jason Jennings, Col. 2003-Dontrelle Willis, Fla.

2004—Jason Bay, Pit.

2005-Ryan Howard, Phi.

2007-Ryan Braun, Mil.

2008-Geovany Soto, Chi.

2009-Chris Coghlan, Fla.

2006-Hanley Ramirez, Fla.

2011—Craig Kimbrel, Atl. 2012—Bryce Harper, Was. 2013—Jose Fernandez, Mia. 2014—Jacob deGrom, N.Y. 2015—Kris Bryant, Chi. 2016—Corey Seager, L.A. 2017—Cody Bellinger, L.A. 2018—Ronald Acuña Jr., Atl. 2019—Pete Alonso, N.Y. 2020—Devin Williams, Mil. 2021—Jonathan India, Cin.

2010-Buster Posey, S.F.

★Combined Selection

SPRING TRAINING



LAAA

SPRING TRAINING TEMPE DIABLO STADIUM





The Angels will hold Spring Training for the 30th consecutive season (since 1993) in Tempe, AZ, where the Club plays home games at Tempe Diablo Stadium.

Tempe Diablo Stadium is now the oldest active ballpark in the Cactus League after Oakland moved out of Phoenix Municipal Stadium (1964) following the 2014 season.

The Halos initially signed a 25-year lease (including two five-year options) with the city of Tempe on July 25, 1991, making Tempe Diablo Stadium their Spring Training facility until 2017. On November 8, 2004, the Angels and the city agreed to an extended lease through

the year 2025. As part of that agreement, the complex was expanded and renovated to include the Club's minor league spring operations, a project that was completed in time for the 2006 Spring Training. Additional improvements completed in the renovation included: practice fields expanded and constructed to create four additional lighted ball fields; refurbished clubhouses and expanded dugouts; new state-of-the-art seating and a new sound system.

Tempe Diablo Stadium, which is owned and operated by the City of Tempe Parks and Recreation Department, previously housed the Seattle Pilots/Milwaukee Brewers (1969-71) and Seattle Mariners (1977-92).

In 1992, the stadium was completely rebuilt and renovated with the combined efforts of HOK Sports Facilities Group and the Angels. Groundbreaking for the stadium took place, Apr. 22, 1992 with an estimated cost of \$5.8 million to complete. Two-thirds of the funding was provided by Maricopa County and one-third by the city of Tempe. All revenues from food and beverage concessions, parking, souvenirs and in-stadium advertising are shared equally by the City of Tempe and the Angels, while the city receives 20% of revenues from ticket sales.

Dedication ceremonies for Tempe Diablo Stadium took place Feb. 27, 1993, with the Angels playing their first spring home game, Mar. 7, 1993 against Oakland.

The current Tempe Diablo Stadium complex includes six-and-a-half practice fields in addition to the main stadium, which was dedicated as Gene Autry Field in 1999 in honor of the former Angels owner who passed away after the 1998 season.

TEMPE DIABLO FACTS & FIGURES

Address (MLB): 2200 W. Alameda, Tempe, AZ 85282 Address (Minors): 2225 W. Westcourt Way, Tempe, AZ 85282

Owners: City of Tempe Parks and Recreation Department

Tenant: Los Angeles Angels

Architect: DLR Group (2006 renovation)/HOK Sports (1992)
Builder: Moline Construction (2006)/Weitz Company (1992)

Cost: 20 million (2006 est.)/5.8 million (1992 est.) Groundbreaking Dates: Apr. 13, 2005/Apr. 22, 1992

Stadium Area: 75 acres

Parking Facilities: East and West parking lots with nearly 1,350 paved parking spaces; one disabled accessible entry ramp, field and service access.

Seating Capacity:9,708

3,110: Field Box Seats 503: Grandstand seats 3,013: Field MVP Seats 2,600: Lawn seats (estimate) 291: Home Plate MVP 150: Bud Patio Pavilion

41: Suites

FAN ACCOMMODATIONS

(ALL WITH DISABLED ACCESS)

3 WOMEN'S RESTROOMS 1 GUEST SERVICES OFFICE
3 MEN'S RESTROOMS 1 FIRST AID STATION
1 FAMILY RESTROOM 1 BOX OFFICE
5 CONCESSION STANDS 8 TICKET WINDOWS
1 WALK-IN TEAM STORE 2 PICNIC AREAS

DIMENSIONS

LEFT FIELD LINE 340'
RIGHT FIELD LINE 360'
POWER ALLEYS 400'
CENTER 420'
FENCE HEIGHT IS EIGHT FEET

PLAYING TURF IS BERMUDA

SPRING TRAINING TEMPE DIABLO STADIUM







ANGELS SPRING TRAINING SITES

Beginning in 1961, the Angels played their Spring Training contests at Angels Stadium in Palm Springs (Coachella Valley). The facility was formerly called the Polo Grounds until switching its name in 1964.

On Dec. 19, 1965, the Angels signed an agreement to also hold Spring Training in Holtville, CA, located approximately 10 miles east of El Centro. The Club annually spent 10 days to two weeks at the four-diamond complex from 1966 through 1979, before returning on a full-time basis to Palm Springs in 1980.

In 1982 and 1983, the Angels divided spring headquarters between Casa Grande, AZ and Palm Springs.

On Apr. 1, 1992, the Halos defeated San Diego, 3-1 at Palm Springs Angels Stadium in the final exhibition game of Spring Training. The contest was historic in that it marked the final Spring Training game for the Angels in Palm Springs, CA, their Cactus League home for 32 years.

1961-65 Palm Springs, CA 1966-79 Holtville, CA/ Palm Springs, CA 1980-81 Palm Springs, CA

1982-83 Casa Grande, AZ/Palm Springs, CA 1984-92 Mesa, AZ/Palm Springs, CA

1993-Present Tempe, AZ





Hall-of-Famers Don Drysdale and Dick Enberg broadcasting the game from atop the press box in Palm Springs



Nolan Ryan at Spring Training in Palm Springs





SPRING TRAINING ANGELS INFORMATION

Tempe Diablo Stadium

2200 West Alameda Drive Tempe, AZ 85282 (480) 350-5205 (Main Info. Line) (480) 350-5265 (Stadium Manager) (480) 858-7558 (480) 858-7573 (Press Box) @diablostadium

MAJOR LEAGUE CAMP


Tempe Diablo Minor League Complex 8045 W Camelback Road 2225 W. Westcourt Way Tempe, AZ 85282

MINOR LEAGUE CAMP

Scottsdale, AZ 85251

TEMPE DIABLO STADIUM AND MINOR LEAGUE COMPLEX STAFF

Jerry Hall	Tempe Diablo Stadium Manager
Mike Clark	
Louie Raya	Minor League Equipment Manager
Janelle Wakefield	Spring Training Receptionist



FRED HANEY MEMORIAL AWARD

Awarded to the outstanding Angels rookie(s) during Spring Training.

- 1980 Alfredo Martinez
- 1981 Mike Witt 1982 Angel Moreno 1983 Mike Brown
- 1984 Ron Romanick 1985 Pat Clements, Jack Howell, Wally Joyner
- 1986 Wally Joyner
- 1987 Devon White
- 1988 Frank DiMichele 1989 Dante Bichette
- **1990** John Orton
- 1991 Bobby Rose
- 1992 Chad Curtis 1993 Darryl Scott
- **1994** Jim Edmonds
- 1995 No recipient due to strike 1996 George Arias
- 1997 Jason Dickson
- 1998 Troy Glaus 1999 Mike Fyhrie & Keith Luuloa
- 2000 Bengie Molina

- 2001 David Eckstein
- **2002** Gary Johnson
- 2003 Dusty Bergman
- 2004 -Brian Specht
- 2005 Maicer Izturis
- 2006 Kendrys Morales
- 2007 Nick Gorneault
- 2008 Darren O'Day
- 2009 Matt Brown
- 2010 Michael Kohn
- 2011 -Mark Trumbo
- **2012** Kole Calhoun
- 2013 Luis Jimenez
- 2014 Matt Long 2015 — Drew Rucinski
- 2016 Rafael Ortega 2017 Nolan Fontana
- 2018 David Fletcher
- 2019 Matt Thaiss 2020 No recipient due to COVID-19
- **2021** Jose Rojas

SPRING TRAINING 2022 SCHEDULE



DAY	DATE	OPPONENT	LOCATION	TIME
3/18	Fri.	Oakland	Mesa	1:05 PM
3/19	Sat.	Arizona	Tempe Diablo Stadium	1:10 PM
3/20	Sun.	Seattle	Peoria	1:10 PM
3/21	Mon.	Kansas City	Tempe Diablo Stadium	1:10 PM
3/22	Tues.	Colorado	Tempe Diablo Stadium	1:10 PM
3/23	Wed.	San Diego	Peoria	1:10 PM
3/24	Thurs.	Chicago (N.L.)	Tempe Diablo Stadium	1:10 PM
3/25	Fri.	Arizona	Scottsdale	1:10 PM
3/26	Sat.	Chicago (A.L.)	Glendale	1:05 PM
3/27	Sun.	San Francisco	Tempe Diablo Stadium	1:10 PM
3/28	Mon.	Oakland	Tempe Diablo Stadium	1:10 PM
3/29	Tues.	Colorado	Scottsdale	1:10 PM
3/30	Wed.	OFF DAY		
3/31	Thurs.	Milwaukee	Maryvale	1:10 PM
4/1	Fri.	Cincinnati	Tempe Diablo Stadium	1:10 PM
4/2	Sat.	Chicago (N.L.)	Mesa	12:05 PM
4/3	Sun.	Los Angeles (N.L.)	Angel Stadium	6:05 PM
4/4	Mon.	Los Angeles (N.L.)	Dodger Stadium	6:10 PM
4/5	Tues.	Los Angeles (N.L.)	Dodger Stadium	6:10 PM

All Times are Pacific Time **Red** Indicates Home Game Game Times Subject to Change





SPRING TRAINING 2021 STATS

Lamberg J. M. A. R. 1966 197 197 197 197 197 197 197 197 197 197	Player	Team	В	AVG		G .	AB	R	н	тв	2B	3B	HR	RBI	BB I	DD	so	SB C	s ов		LG	OPS	DΛ	SAC	CE.	нвр	GII
Selection J. L. A. R. 250 6. 10. 20 6. 5. 6. 12. 1. 0. 2. 0. 0. 0. 0. 0. 0. 0. 0. 0. 0. 0. 0. 0.													1		1												Git
Sementanger Mart	Adell, J		R						5	12			2	6	6	0					00				0	0	
Marting Mart	Barreto, F	LAA	R	.350		14	20	3	7	13	3	0	1	2	1	0	8	1	2 .40	9 .6	550	1.059	22	0	0	1	
Tamerise Mente 1 An 1 1 200 1 1 0 0 0 0 0 0 0 0 0 0 0 0 0 0	Bemboom, A				,					-	-	-	-			-	-								-	-	
Simple Marker Ma	Buttrey, T		L			2																					
Sembler May 1 A. 1	Claudio, A																										
Sementy May 8 23 1 27 28 36 4 8 6 16 1 9 2 9 2 9 2 9 0 0 0 0 0 0 0 0 0 0 0 0 0	Fletcher, D																										
Sement S											4																
Signams, J. Ala, R. 200 1 1 0, 0 0, 0 0, 0 0, 0 0, 0 0, 0 0					- 2				-		1	-	-	-	_	-		-						-	-	-	
Selentinininininininininininininininininini											1																
glesias, R. A. R. D.O. 2 P. O. D.	Guerra, J						-	-	-	-	0	-	-	-	0	-	-	-					-	-	-	0	
Inscription J. Alan R. 1900 12 11 1 1 0 0 0 0 0 0 1 1 1 0 0 5 0 1 1 1 0 0 5 0 1 1 1 0 0 5 0 1 1 1 0 0 1 0 1	lglesias, J				- 2																						
My J MA L Def 18 33 5 2 7 0 1 3 3 0 1 0 0 1 0 0 1 35 21 34 75 0 0 0 0 0 0 0 0 0	glesias, R					-	0	0			0		0	0	0	0									0	0	
Triggers 1 MA 8 1 267 11 15 1 1 2 1 3 1 3 1 3 1 3 1 3 1 3 1 3 1 3 1	Jackson, J	LAA	R	.000		12	11	1	0	0	0	0	0	1	1	0	5	0	1 .14	3 .0	000	.143	14	0	1	1	
	Jay, J	LAA	L	.061	•	18	33	5	2	7	0	1	1	3	1	0	11	0	0 .13	5 .2	12	.347	37	0	1	2	
Lanke, B. Lanke, L. 1548 12 13 0 2 4 0 1 0 1 0 0 1 0 0 0	Kruger, J	LAA	R	.267			15	1		4	0		0	0	0	0	5		1 .26	7 .2	267	.534	15	0	0	0	
Meryles, M. LA, A. R. 2006 12 14 20 3 4 8 0.0 2 0 1 2 0 1 2 0 0 0 0 0 0 0 0 0	agares, J	LAA	R	.366	- 2	20	41	9	15	23	2	0	2	8	2	0	7	3	0 .40	9 .5	61	.970	44	0	0	1	
Hybers, M. LAA R	und, B	LAA	L	.154		12	13	0	2	4	0	1	0	1	0	0	7	0	0 .15	4 .3	808	.462	13	0	0	0	
Mysymidely al, Ala, R. 1934 9, 31 14 17 1, 15 5, 7, 2 0 0 1, 1 0, 0 0, 0 0, 0 0, 0 0, 10, 10 0 0 0	Marsh, B	LAA	L	.286		12	14	2	4	8	0	2	0	1	2	0	8	0	2 .41	2 .5	71	.983	17	0	0	1	
Mishime, A. LAA R. 125 9 8 8 2 2 1 1 1 1 0 0 0 0 1 1 0 4 0 0 300 125 425 0 3 0 0 0 1 1 1 0 0 1 1 0 1 1 0 0 0 0 1 1 1 0 0 0 0 1 1 1 0 0 0 0 1 1 1 0 0 0 0 1 1 1 0 0 0 0 1 1 1 0 0 0 0 0 1 1 1 0 0 0 0 0 1 1 1 0	Mayers, M	LAA	R	.000		2	0	0	0	0	0	0	0	0	0	0	0	0	.00	0. 0	000		0	0	0	0	
Definenting N. Hamma R. LAM R. 333 3. 33 1. 1 17 27 28 0 0 1. 0 1 0 1 0 1 0 1 1 1 1 1 1 1 1 1	Mayfield, J	LAA	R	.294		14	17	1	5	7	2	0	0	1	0	0	4	0	0 .29	4 .4	112	.706	17	0	0	0	
Michick	Mulrine, A	LAA	R	.125		9	8	2	1	1	0	0	0	1	1	0	4	0	0 .30	0 .1	25	.425	10	0	0	1	
Name	Ohtani, S	LAA		.548		13	31		17	32	0		5	8	3	0	4									0	
New Heathor	Piña, K	LAA	R	.333		3	3	1	1	1	0	0	0	0	0	0	0	0	0 .33	3 .3	333	.666	3	0	0	0	
Newbook LAA R 237 17 38 4 9 19 19 4 0 2 3 9 0 5 0 0 306 500 806 48 07 0 1 2 2 2 2 2 2 2 2 2	Pujols, A	LAA	R	.313		19	48	5	15	23	5	0	1	6	3	0	5	0	0 .36	5 .4	179	.844	52	0	0	1	
Resembon, R. LAA R. 237 17 38 4 9 19 19 40 0 2 3 3 9 0 5 5 0 0 30 500 500 836 48 0 0 1 1 2 Permenting. L. LAA R. 250 20 28 4 9 7 11 10 21 20 10 1 7 6 6 10 1 2 1 2 10 1 1 1 2 1 2 1 1 1 1 1 1 1	Reed, J	LAA	R	.000		1	0	0	0	0	0	0	0	0	0	0	0	0	00.00	0. 0	000	.000	0	0	0	0	
Nederlyane, J. L. A.R. 1900 9 2 0 9 0 0 0 0 0 0 0 0 0 0 0 0 0 0	Rendon, A	LAA	R			17	38	4	9	19	4	0	2	3	9	0	5	0	0 .39	6 .5	00	.896	48	0	0	1	
No.	Rengifo, L	LAA	s	.250	1	20	28	4	7	11	1	0	1	7	6	0	7	2	0 .40	5 .3	393	.798	37	0	1	2	
No.	Rodriguez, C	LAA	R	.000		2	0	0	0	0	0	0	0	0	0	0	0	0	0 .00	0.0	000	.000	0	0	0	0	
Scheelingers. A. A. R. 200 23 31 6 9 9 20 2 0 1 0 0 0 0 0 0 0 0 0 0 0 0 0 0 0			L		1	26	39	10	11	21	2	1	2	6	10	0	7	0	1 .42			.958	50	0	1	0	
Segert LAA R	Schebler, S	LAA	L	.290	:	23	31	6	9	20	2	0	3	10	2	0	11		1 .34	3 .6	645	.988	35	0	1	1	
Signate, M. A. R. 240 0, 12 10 25 26 0, 0 0 0, 0 0 0, 0 0, 0 0 0, 0 0, 0	Slegers, A	LAA	R	.000		1	0	0	0	0	0	0	0	0	0	0	0	0	00. 0	o .c	000	.000	0	0	0	0	
Sianski, K. A.A. R. 264 10, 25 2, 6 13, 4 0, 1 1, 25 2, 0 1, 20, 0 2, 30, 20, 30, 30, 30, 30, 30, 30, 30, 30, 30, 3		LAA	L	.000		12	10	2	0	0	0	0	0	0	3	0	6	0	0 .23	1 .0	000	.231	13	0	0	0	
Nizuki, K. AAA R. 261 12 23 3 6 6 0 0 0 0 4 2 0 0 393 261 564 28 0 0 0 0 0 1 Nixiki, A. AAA R. 364 1 2 21 9 1 0 0 1 0 0 0 1 Nixiki, A. AAA R. 364 1 2 19 1 0 0 0 1 0 0 0 1 Nixiki, A. AAA R. 364 1 2 19 1 0 0 0 1 0 0 0 1 Nixiki, A. AAA R. 364 1 0 0 0 0 0 0 0 0 0		LAA	R	.240		10	25	2	6	13	4	0	1	2	2	0	12	0	0 .29	6 .5	520	.816	27	0	0	0	
Thingstown M. Candal M. R. 300 1 100 1 2 19 9 1 2 2 3 1 0 0 0 0 1 0 9 0 0 0 190 0.150 0.150 0.150 0.150 0.0 1 1 0.0 1 1 0.0 1 0 1 0.0 1 1 0.0 1 0 1		LAA		.261		12	23	3			0		0	4	2	0	2	0	0 .39	3 .2	261		28	0	0		
Trout, M. IAA R 3.30 19 40 6 12 17 2 0 1 8 8 8 0 14 0 0 40 10 0 20 32 58 84 90 0 0 1 1 1 1 1 1 1 1 1 1 1 1 1 1 1 1													0	0	1		9										
		IAA	R	300		19	40	6	12	17	2		1	8	8		14		0 42	9 4	125		49			1	
Wash J. LAA R. 400 17 99 46 8 10 10 12 11 1 1 0 0 0 4 5 5 0 14 1 1 0 283 239 522 53 0 2 0 Newson H LAA R. 400 17 25 10 10 10 122 19 1 1 1 3 0 10 10 12 10 1 3 0 10 10 10 10 10 10 10 10 10 10 10 10 1													4														
Markerson, H LAA R .400 17 25 10 10 22 11 1 3 3 8 5 0 0 5 1 1 0 484 .880 1.364 .31 0 1 1 0 1 0 1 0 1 0 1 0 1 1 0 1 0 1 1 0 1 0 1 1 0 1 0 1 1 0 1	Walsh, J																										
Nember LAA R. 2. 2.00 31 2.00 31 2.00 3.																											
Nong, K																											
Player Team W L RA .259 29 879 142 228 396 44 8 36 131 86 0 238 13 9 .334 .451 .785 997 1 12 19 19 19 19 19 19 19 19 19 19 19 19 19																-											
Bardia, J. LAA. 0 0 40.50 2 0 0 0 0 0 0 0 0	. 5,					9 87	79	142	228	396	44	8	36	131	86	0 :	238	13 9	.334				997	1	12	19	1
Bardia, J. LAA. 0 0 40.50 2 0 0 0 0 0 0 0 0																											
Barria, J. LAA					-																			•••			Т
Transport December 1					0																						
Sundy, D. LAA 0 0 0 3.12 4 4 0 0 0 0 0 0 0 0 0 0 0 0 0 0 0 0 0					1	7.45				0 0	0		0				8	2 4	1 0	2				0		0	
Buthrey T LAA 1 0 3.86 7 0 0 0 0 1 2. Carning G LAA 1 0 3.86 7 0 0 0 0 0 1 0 0 0 1 0		LAA																			0	4	182				
Carning, G. LAA 2 1 1 6.75 5 4 0 0 0 0 0 0 0 0 0 0 0 0 14.54 5 0 0 0 0 0 0 0 0 0 0 14.54 5 0 0 0 0 0 0 0 0 0 0 0 0 0 0 0 0 0 0				0										3.2	2			1 1	1	3					0		
Chaver, J. LAA. 0 0 0 14,54 5 0 0 0 0 14,54 5 0 0 0 0 14 1 0 0 0 4,1 9 7 7 1 0 0 3 0 2 429 0 0 0 0 0 1 0 1 1 1 1 0 0 0 1 1 1 1 0 0 0 0 1 1 1 0 0 0 0 1 1 1 1 0 0 0 0 1 1 1 1 0 0 0 0 1 1 1 1 0 0 0 0 1 1 1 1 0 0 0 0 1 1 1 1 0 0 0 0 1 1 1 1 0 0 0 0 1 1 1 1 0 0 0 0 1 1 1 1 0 0 0 0 1 1 1 1 0 0 0 0 1 1 1 1 0 0 0 0 1 1 1 1 1 0 0 0 0 1 1 1 1 1 1 0 1				0	0	3.12	4	4	0	0 0		0		3.2 17.1	13		7	1 :	1 2 0	3 2	0		.213	1	0	2	
Eishek, S HOU 0 0 0 3.52 7 0 0 0 0 1 4 0 0 0 0 7.2 7 3 3 3 3 0 0 2 0 12 241 0 0 0 0 1 1 1 1 1 1 1 1 1 1 1 1 1 1 1		LAA		0 0 1	0	3.12 3.86	4 7	4	0	0 0	0	0	0	3.2 17.1 7.0	13 9		7 5	1 6 2	1 1 2 0	3 2 4	0	7	.213 .290	1	0	2 1	
Cishek, S	Buttrey, T	LAA LAA		0 0 1 2	0	3.12 3.86 6.75	4 7 5	4 0 4	0 0	0 0	0	0	0 1 0	3.2 17.1 7.0 14.2	13 9 17	1	7 5 1 1	1 6 2 3 0 1 3	1 1 2 0 1 1 3 0	3 2 4 10	0 0	7 17	.213 .290 .288	1 0 1	0 0 0	2 1 1	
Lishek, S 2 Teams 0 0 0 3.12 8 0 0 0 1 4 0 0 0 1 4 0 0 0 8 2 8 3 3 3 0 0 2 0 12 250 0 0 0 1 1 1 0 1 0 1 1 0 1 0 1 1 0 1 0	Buttrey, T Canning, G	LAA LAA LAA		0 0 1 2	0	3.12 3.86 6.75 14.54	4 7 5 5	4 0 4 0	0 0 0	0 0 0 0 0 0	0 1 0	0 0 0	0 1 0	3.2 17.1 7.0 14.2 4.1	13 9 17 9	1	7 5 1 1 7	1 6 2 6 3 6 6 1 3 7 6 7	1 1 2 0 1 3 0 1 0	3 2 4 10 3	0 0 0	7 17 2	.213 .290 .288 .429	1 0 1 0	0 0 0	2 1 1 0	
Claudio, A. LAA. 0 0 0 6.14 7 0 0 0 0 0 1 0 0 0 0 7.1 8 5 5 0 0 0 3 0 4 286 3 1 0 0 0 0 0 0 0 0 0 0 0 0 0 0 0 0 0 0	Buttrey, T Canning, G Chavez, J Cishek, S	LAA LAA LAA HOU		0 0 1 2 0	0 0 1 0 0	3.12 3.86 6.75 14.54 3.52	4 7 5 5 7	4 0 4 0	0 0 0 0	0 0 0 0 0 0 0 1 0 1	0 1 0 1 4	0 0 0 0	0 1 0 0	3.2 17.1 7.0 14.2 4.1 7.2	2 13 9 17 9 7	1	7 5 1 1 7	1 6 2 3 0 1 3 7 7 3 3 3	1 1 2 0 0 1 1 8 0 0 1 0 0 8 0	3 2 4 10 3 2	0 0 0 0	7 17 2 12	.213 .290 .288 .429 .241	1 0 1 0	0 0 0 0 0	1 1 0 0	
Cabb, A. LAA	Buttrey, T Canning, G Chavez, J Cishek, S Cishek, S	LAA LAA LAA HOU LAA		0 0 1 2 0 0	0 0 1 0 0 0	3.12 3.86 6.75 14.54 3.52 0.00	4 7 5 5 7 1	4 0 4 0 0	0 0 0 0 0 0	0 0 0 0 0 0 0 1 0 1	0 1 0 1 4	0 0 0 0 0	0 1 0 0 0	3.2 17.1 7.0 14.2 4.1 7.2 1.0	2 13 9 17 9 7	1	7 5 1 1 7 3	1 6 2 3 0 1 3 7 6 3 3 0 0 0	1 1 2 0 0 1 1 8 0 0 0 0 0 0	3 2 4 10 3 2 0	0 0 0 0 0 0	7 17 2 12 0	.213 .290 .288 .429 .241 .333	1 0 1 0 0	0 0 0 0 0	2 1 1 0 0	
Determers, R. LAA. 0 0 4.50 2 0 0 0 0 0 0 0 0 0 0 0 0 0 0 0 0 0 0	Buttrey, T Canning, G Chavez, J Cishek, S Cishek, S Cishek, S	LAA LAA HOU LAA 2 Teams	ıs	0 0 1 2 0 0 0	0 0 1 0 0 0 0	3.12 3.86 6.75 14.54 3.52 0.00 3.12	4 7 5 5 7 1 8	4 0 4 0 0 0	0 0 0 0 0 0 0	0 0 0 0 0 0 0 1 0 1 0 0	0 1 0 1 4 0 4	0 0 0 0 0 0	0 1 0 0 0 0 0 0	3.2 17.1 7.0 14.2 4.1 7.2 1.0 8.2	2 13 9 17 9 7 1	1 1	7 5 1 1 7 3 0	1 6 2 3 1 3 7 7 7 3 3 3 3 3 3 3 3 3 3 3 3 3 3	1 1 2 0 0 1 1 3 0 0 0 0 0 0 0 0 0 0 0 0 0 0 0	3 2 4 10 3 2 0 2	0 0 0 0 0 0	7 17 2 12 0 12	.213 .290 .288 .429 .241 .333 .250	1 0 1 0 0 0 0	0 0 0 0 0 0	2 1 1 0 0 1 1	
Detmers, R. LAA 0 0 0 4.50 2 0 0 0 0 1.51 0 0 0 2.09 8 0 0 0 0 1 1 0 0 0 2.09 8 0 0 0 0 0 0 0 0 0 0 0 0 0 0 0 0 0 0	Buttrey, T Canning, G Chavez, J Cishek, S Cishek, S Cishek, S Claudio, A	LAA LAA HOU LAA 2 Teams	ıs	0 0 1 2 0 0 0 0	0 0 1 0 0 0 0 0	3.12 3.86 6.75 14.54 3.52 0.00 3.12 6.14	4 7 5 5 7 1 8 7	4 0 4 0 0 0 0	0 0 0 0 0 0 0 0	0 0 0 0 0 0 0 1 0 1 0 0 0 1	0 1 0 1 4 0 4	0 0 0 0 0 0 0	0 1 0 0 0 0 0 0 0	3.2 17.1 7.0 14.2 4.1 7.2 1.0 8.2 7.1	2 13 9 17 9 7 1 8	1 1	7 5 1 1 7 3 0 3 5	1 6 2 3 4 4 5 5 6 6 5 6 6 6 6 6 6 6 6 6 6 6 6 6	1 1 2 0 0 1 1 3 0 0 1 0 0 3 0 0 0 0 0	3 2 4 10 3 2 0 2 3	0 0 0 0 0 0 0	7 17 2 12 0 12 4	.213 .290 .288 .429 .241 .333 .250	1 0 1 0 0 0 0	0 0 0 0 0 0 0	2 1 1 0 0 1 1	
aria, J LAA 0 0 2 284 8 0 0 0 0 3 3 3 1 1 9 9.0 5 3 3 1 1 1 9.1 5 3 3 3 1 1 1 6 0 8 8.156 0 0 0 0 1 1 1 1 1 1 1 1 1 1 1 1 1 1 1	Juttrey, T Canning, G Chavez, J Cishek, S Cishek, S Cishek, S Claudio, A Cobb, A	LAA LAA HOU LAA 2 Team: LAA LAA	ıs	0 0 1 2 0 0 0 0 0	0 0 1 0 0 0 0 0 0	3.12 3.86 6.75 14.54 3.52 0.00 3.12 6.14 2.35	4 7 5 7 1 8 7 3	4 0 4 0 0 0 0 0	0 0 0 0 0 0 0 0 0 0 0 0	0 0 0 0 0 0 0 1 0 0 0 0 0 0 0 0 0 0 0 0	0 1 0 1 4 0 4	0 0 0 0 0 0 0	0 1 0 0 0 0 0 0 0	3.2 17.1 7.0 14.2 4.1 7.2 1.0 8.2 7.1 7.2	2 13 9 17 9 7 1 8 8	1	7 5 1 1 7 3 0 3 5	1 6 2 3 1 3 3 3 3 3 3 3 5 6 6 2 6 6 2	1 1 2 0 0 1 3 0 0 0 0 3 0 0 0 1 1	3 2 4 10 3 2 0 2 3 4	0 0 0 0 0 0 0 0	7 17 2 12 0 12 4 8	.213 .290 .288 .429 .241 .333 .250 .286	1 0 1 0 0 0 0 3	0 0 0 0 0 0 0	2 1 1 0 0 1 1 0	
iseria, J. LAA 0 1 9.00 5 0 0 0 0 0 0 0 0 0 7.0 8 7 7 2 0 0 4 0 7 226 0 0 0 0 0 1 elaney, A LAA 0 1 7.41 5 5 0 0 0 0 0 0 0 17.0 19 14 4 4 1 1 0 1 2 0 2 1 292 0 0 0 0 2 elaney, A LAA 2 1 3.12 10 0 0 0 1 1 1 0 1 8.2 9 4 3 0 2 0 2 0 2 1 3.25 0 0 0 0 0 eller, K LAA 2 1 5.40 10 0 0 0 0 4 1 1 0 1 8.2 9 4 3 0 0 2 0 2 0 1 3 250 0 0 0 0 eller, K LAA 2 1 5.40 10 0 0 0 0 0 4 1 1 0 1 8.2 9 4 3 0 0 0 1 1 1 1 0 1 0 1 8.2 9 0 0 0 1 1 1 1 0 1 0 1 8.2 9 1 1 1 1 0 1 0 1 1 0 1 0 0 0 0 0 0 0 0	Juttrey, T Canning, G Chavez, J Cishek, S Cishek, S Cishek, S Claudio, A Cobb, A	LAA LAA HOU LAA 2 Team: LAA LAA	ıs	0 0 1 2 0 0 0 0 0	0 0 1 0 0 0 0 0 0 0	3.12 3.86 6.75 14.54 3.52 0.00 3.12 6.14 2.35 4.50	4 7 5 7 1 8 7 3 2	4 0 4 0 0 0 0 0 0 3	0 0 0 0 0 0 0 0 0 0 0 0 0	0 0 0 0 0 0 0 1 0 0 0 0 0 0 0 0 0 0 0 0	0 1 0 1 4 0 4 1	0 0 0 0 0 0 0	0 1 0 0 0 0 0 0 0	3.2 17.1 7.0 14.2 4.1 7.2 1.0 8.2 7.1 7.2 2.0	2 13 9 17 9 7 1 8 8	1	7 5 1 1 7 3 0 3 5 2	1 6 2 3 1 3 3 3 3 3 3 3 5 6 6 2 6 6 2	1 1 2 0 0 1 3 0 0 0 0 3 0 0 0 1 1	3 2 4 10 3 2 0 2 3 4	0 0 0 0 0 0 0 0	7 17 2 12 0 12 4 8	.213 .290 .288 .429 .241 .333 .250 .286	1 0 1 0 0 0 0 3 0	0 0 0 0 0 0 0	2 1 1 0 0 1 1 0 0	
Heanley, A LAA 0 1 7,41 5 5 0 0 0 1 0, 10 1 0,	Buttrey, T Canning, G Chavez, J Cishek, S Cishek, S Cishek, S Claudio, A Cobb, A Daniel, D	LAA LAA HOU LAA 2 Team: LAA LAA	ıs	0 0 1 2 0 0 0 0 0 0	0 0 1 0 0 0 0 0 0 0	3.12 3.86 6.75 14.54 3.52 0.00 3.12 6.14 2.35 4.50	4 7 5 7 1 8 7 3 2	4 0 4 0 0 0 0 0 0 0 3	0 0 0 0 0 0 0 0 0 0 0 0 0 0 0 0	0 0 0 0 0 0 0 0 1 0 0 0 0 0 0 0 0 0	0 1 0 1 4 0 4 1 0	0 0 0 0 0 0 0 0	0 1 0 0 0 0 0	3.2 17.1 7.0 14.2 4.1 7.2 1.0 8.2 7.1 7.2 2.0	2 13 9 17 9 7 1 8 8 4 2	1	7 5 1 1 7 3 0 3 5 2 1	1 6 2 3 1 1 3 3 3 3 3 3 3 5 0 0 1 1 1 1 1 1 1 1 1 1 1 1 1 1 1 1 1	1 1 2 0 0 1 3 0 0 0 0 1 0 0 0 0 1 0 0 0 0 0 0	3 2 4 10 3 2 0 2 3 4 0	0 0 0 0 0 0 0 0 0	7 17 2 12 0 12 4 8 2	.213 .290 .288 .429 .241 .333 .250 .286 .154	1 0 1 0 0 0 0 0 3 0 0	0 0 0 0 0 0 0 0	2 1 1 0 0 1 1 0 0 0	
glesias, R LAA 2 1 3.12 10 0 0 0 1 1 1 0 1 8.2 9 4 3 2 0 2 0 13 250 0 0 0 0 0 0 0 0 0 0 0 0 0 0 0 0 0 0	Buttrey, T Canning, G Chavez, J Cishek, S Cishek, S Cishek, S Claudio, A Cobb, A Daniel, D	LAA LAA HOU LAA 2 Team: LAA LAA LAA	ıs	0 0 1 2 0 0 0 0 0 0 0	0 0 1 0 0 0 0 0 0 0 0	3.12 3.86 6.75 14.54 3.52 0.00 3.12 6.14 2.35 4.50 4.50 2.89	4 7 5 7 1 8 7 3 2	4 0 4 0 0 0 0 0 0 0 0 0	0 0 0 0 0 0 0 0 0 0 0 0 0 0 0 0 0 0 0 0	0 0 0 0 0 0 0 0 1 0 0 0 0 0 0 0 0 0 0 0	0 1 0 1 4 0 4 1 0 1 1 3	0 0 0 0 0 0 0 0 1	0 1 0 0 0 0 0 0 0	3.2 17.1 7.0 14.2 4.1 7.2 1.0 8.2 7.1 7.2 2.0 9.1	2 13 9 17 9 7 1 8 8 4 2 1 5	1	7 5 1 7 3 0 3 5 2 1 1 1 3	1 6 2 3 1 1 3 3 3 3 3 3 3 3 3 3 3 3 3 3 3 3	1 1 2 0 0 1 1 3 0 0 0 1 1 0 0 1 1 1 1 1 1 1 1	3 2 4 10 3 2 0 2 3 4 0	0 0 0 0 0 0 0 0 0	7 17 2 12 0 12 4 8 2 2	.213 .290 .288 .429 .241 .333 .250 .286 .154 .250 .143 .156	1 0 1 0 0 0 0 0 3 0 0 0	0 0 0 0 0 0 0 0 0	2 1 1 0 0 1 1 0 0 0 0 0 0 0 0 0 0 0 0 0	
Celler, K. LAA 0 1 6.14 6 0 0 0 0 4 51 1 1 2 7.1 7 5 5 5 1 0 0 3 0 9 250 0 0 0 0 Mayers, M. LAA 0 1 5.40 10 0 0 0 0 3 3 2 0 0 1 Mayers, M. LAA 0 1 4.050 1 0 0 0 0 3 3 2 0 0 1 Mayers, M. LAA 0 1 4.050 1 0 0 0 0 3 3 2 0 0 1 1 0.2 3 3 3 3 3 0 1 1 0 0 4 .273 0 0 0 0 1 Mayers, M. LAA 0 1 1 4.050 1 0 0 0 0 0 0 0 0 0 1 1 0.2 3 3 3 3 3 0 1 1 1 0 0 4 .273 0 0 0 0 0 1 Mayers, M. LAA 0 1 1 4.050 1 0 0 0 0 0 0 0 0 0 1 1 0.2 3 3 3 3 3 0 1 1 1 0 0 4 .273 0 0 0 0 0 0 1 Mayers, M. LAA 0 0 1 1 2.00 1 0 0 0 0 0 0 0 0 1 1 1 5 14 1 4 4 0 1 1 0 0 1 0 17 .326 1 1 0 0 1 0 1 1 0 1 0 1 1 0 1 1 0 1 0	Buttrey, T Canning, G Chavez, J Cishek, S Cishek, S Cishek, S Claudio, A Cobb, A Daniel, D Detmers, R Faria, J	LAA LAA HOU LAA 2 Team: LAA LAA LAA LAA	es	0 0 1 2 0 0 0 0 0 0 0	0 0 0 0 0 0 0 0 0 0	3.12 3.86 6.75 14.54 3.52 0.00 3.12 6.14 2.35 4.50 4.50 2.89	4 7 5 7 1 8 7 3 2 2 8	4 0 4 0 0 0 0 0 0 0 0 0	0 0 0 0 0 0 0 0 0 0 0 0 0 0 0 0 0 0 0 0	0 0 0 0 0 0 0 0 1 0 0 0 0 0 0 0 0 0 0 0	0 1 0 1 4 0 4 1 0 1 1 3	0 0 0 0 0 0 0 0 1	0 1 0 0 0 0 0 0 0	3.2 17.1 7.0 14.2 4.1 7.2 1.0 8.2 7.1 7.2 2.0 9.1	2 13 9 17 9 7 1 8 8 4 2 1 5	1	7 5 1 7 3 0 3 5 2 1 1 1 3	1 6 2 3 1 1 3 3 3 3 3 3 3 3 3 3 3 3 3 3 3 3	1 1 2 0 0 1 1 3 0 0 0 1 1 0 0 1 1 1 1 1 1 1 1	3 2 4 10 3 2 0 2 3 4 0 1 6	0 0 0 0 0 0 0 0 0	7 17 2 12 0 12 4 8 2 2 8 7	.213 .290 .288 .429 .241 .333 .250 .286 .154 .250 .143 .156	1 0 1 0 0 0 0 0 3 0 0 0	0 0 0 0 0 0 0 0 0	2 1 1 0 0 1 1 0 0 0 0 0 0 0 0 0 0 0 0 0	
Celler, K. LAA 0 1 6.14 6 0 0 0 0 4 51 1 1 2 7.1 7 5 5 5 1 0 0 3 0 9 250 0 0 0 0 Mayers, M. LAA 0 1 5.40 10 0 0 0 0 3 3 2 0 0 1 Mayers, M. LAA 0 1 4.050 1 0 0 0 0 3 3 2 0 0 1 Mayers, M. LAA 0 1 4.050 1 0 0 0 0 3 3 2 0 0 1 1 0.2 3 3 3 3 3 0 1 1 0 0 4 .273 0 0 0 0 1 Mayers, M. LAA 0 1 1 4.050 1 0 0 0 0 0 0 0 0 0 1 1 0.2 3 3 3 3 3 0 1 1 1 0 0 4 .273 0 0 0 0 0 1 Mayers, M. LAA 0 1 1 4.050 1 0 0 0 0 0 0 0 0 0 1 1 0.2 3 3 3 3 3 0 1 1 1 0 0 4 .273 0 0 0 0 0 0 1 Mayers, M. LAA 0 0 1 1 2.00 1 0 0 0 0 0 0 0 0 1 1 1 5 14 1 4 4 0 1 1 0 0 1 0 17 .326 1 1 0 0 1 0 1 1 0 1 0 1 1 0 1 1 0 1 0	Buttrey, T Canning, G Chavez, J Cishek, S Cishek, S Cishek, S Claudio, A Cobb, A Daniel, D Dettmers, R Faria, J Guerra, J Heaney, A	LAA LAA HOU LAA 2 Team: LAA LAA LAA LAA LAA	as a	0 0 1 2 0 0 0 0 0 0 1 0 0 0	0 0 0 0 0 0 0 0 0 1	3.12 3.86 6.75 14.54 3.52 0.00 3.12 6.14 2.35 4.50 4.50 2.89 9.00 7.41	4 7 5 7 1 8 7 3 2 2 8 5 5	4 0 4 0 0 0 0 0 0 0 0 0 0 0 0 0 0 0 0 0	0 0 0 0 0 0 0 0 0 0 0 0 0 0 0 0 0 0 0 0	0 0 0 0 0 0 0 0 0 1 0 0 0 0 0 0 0 0 0 0	0 1 0 1 4 0 4 1 0 1 1 3 0	0 0 0 0 0 0 0 0 0 0 0 0 0 0 0 0 0 0 0 0	0 1 0 0 0 0 0 0 0	3.2 17.1 7.0 14.2 4.1 7.2 1.0 8.2 7.1 7.2 2.0 9.1 7.0	2 13 9 17 9 7 1 8 8 4 2 1 5 8	1	7 5 1 1 7 3 0 3 5 2 1 1 1 3 7 4 1	1 6 2 3 0 1 3 3 3 3 3 3 3 5 0 0 1 1 1 1 1 1 1 1 1 1 1 1 1 1 1 1 1	1 1 2 0 1 3 0 0 0 3 0 0 0 1 1 0 0 0 1 1 1 2 0 0 1 1 1 1 2 0 0 1 1 1 1	3 2 4 10 3 2 0 2 3 4 0 1 6 4 9	0 0 0 0 0 0 0 0 0	7 17 2 12 0 12 4 8 2 2 8 7	.213 .290 .288 .429 .241 .333 .250 .286 .154 .250 .143 .156 .276	1 0 1 0 0 0 0 0 3 0 0 0 0 0	0 0 0 0 0 0 0 0 0 0 0 0 0	2 1 1 0 0 1 1 0 0 0 0 0 0 0 0 0	
Accurry, B LAA 0 1 40.50 1 0 0 0 0 0 0 0 1 1 0.2 3 3 3 3 0 1 1 1 0 0 0 .600 0 0 0 0 1 0 1 1 1 1 1 1 1 0 0 .600 0 0 0 0 0 1 0 1 1 1 1 1 1 1 1 1 1 1	Buttrey, T Canning, G Chavez, J Cishek, S Cishek, S Cishek, S Claudio, A Cobb, A Daniel, D Dettmers, R Faria, J Guerra, J Heaney, A	LAA LAA HOU LAA 2 Team: LAA LAA LAA LAA LAA	as	0 0 1 2 0 0 0 0 0 0 1 0 0 0	0 0 0 0 0 0 0 0 0 1	3.12 3.86 6.75 14.54 3.52 0.00 3.12 6.14 2.35 4.50 4.50 2.89 9.00 7.41	4 7 5 7 1 8 7 3 2 2 8 5 5	4 0 4 0 0 0 0 0 0 0 0 0 0 0 0 0 0 0 0 0	0 0 0 0 0 0 0 0 0 0 0 0 0 0 0 0 0 0 0 0	0 0 0 0 0 0 0 0 0 1 0 0 0 0 0 0 0 0 0 0	0 1 0 1 4 0 4 1 0 1 1 3 0	0 0 0 0 0 0 0 0 0 0 0 0 0 0 0 0 0 0 0 0	0 1 0 0 0 0 0 0 0 0	3.2 17.1 7.0 14.2 4.1 7.2 1.0 8.2 7.1 7.2 2.0 9.1 7.0	2 13 9 17 9 7 1 8 8 4 2 1 5 8	1	7 5 1 1 7 3 0 3 5 2 1 1 1 3 7 4 1	1 6 2 3 0 1 3 3 3 3 3 3 3 5 0 0 1 1 1 1 1 1 1 1 1 1 1 1 1 1 1 1 1	1 1 2 0 1 3 0 0 0 3 0 0 0 1 1 0 0 0 1 1 1 2 0 0 1 1 1 1 2 0 0 1 1 1 1	3 2 4 10 3 2 0 2 3 4 0 1 6 4 9	0 0 0 0 0 0 0 0 0	7 17 2 12 0 12 4 8 2 2 8 7	.213 .290 .288 .429 .241 .333 .250 .286 .154 .250 .143 .156 .276	1 0 1 0 0 0 0 0 3 0 0 0 0 0	0 0 0 0 0 0 0 0 0 0 0 0 0	2 1 1 0 0 1 1 0 0 0 0 0 0 0 0 0	
Ottani, S. LAA 0 3 12.19 4 4 0 0 0 0 0 0 0 0 0 0 10 1 15 14 14 4 0 0 10 0 1	Buttrey, T Canning, G Chavez, J Cishek, S Cishek, S Cishek, S Cishek, S Claudio, A Cobb, A Daniel, D Detmers, R Faria, J Guerra, J Heaney, A glesias, R	LAA LAA HOU LAA 2 Team: LAA LAA LAA LAA LAA LAA LAA LAA LAA LA	es	0 0 1 2 0 0 0 0 0 0 0 0 0 0 0 0 0 0 0 0	0 0 1 0 0 0 0 0 0 0 1 1 1 1	3.12 3.86 6.75 14.54 3.52 0.00 3.12 6.14 2.35 4.50 4.50 2.89 9.00 7.41 3.12 6.14	4 77 5 5 7 1 8 7 3 2 2 2 8 5 5 5 7 1 0 6 6 6 7 6 7 6 7 6 7 6 7 6 7 6 7 6 7 6	4 0 4 0 0 0 0 0 0 0 0 0 0 0 0 0 0 0 0 0	0 0 0 0 0 0 0 0 0 0 0 0 0 0 0 0 0 0 0 0	0 0 0 0 0 0 0 1 0 0 0 0 0 0 0 0 0 0 0 0	0 1 0 1 1 4 0 4 1 1 0 1 1 1 3 0 0 0 1 1 1 1 1 1 1 1 1 1	0 0 0 0 0 0 0 0 0 0 0 0 0 0 0 0 1 0 0 0 1	0 1 0 0 0 0 0 0 0 0 0	3.2 17.1 7.0 14.2 4.1 7.2 1.0 8.2 7.1 7.2 2.0 9.1 7.0 17.0 8.2 7.1	2 13 9 17 9 7 1 1 8 8 4 4 2 2 1 1 5 8 8 19 9 9 9 9 9 9 9 19 19 19 19 19 19 19 1	1	7 5 1 7 3 0 3 5 2 1 1 1 3 7 4 4 1 5	1	1 1 2 0 0 1 3 0 0 0 0 0 0 0 0 0 0 0 0 0 0 0 0	3 2 4 10 3 2 0 2 3 4 0 1 6 4 9 2 3	0 0 0 0 0 0 0 0 0 0	7 17 2 12 0 12 4 8 2 2 8 7 21 13	.213 .290 .288 .429 .241 .333 .250 .286 .154 .250 .143 .156 .276 .292 .250	1 0 0 0 0 0 0 0 0 0 0 0 0 0 0 0 0 0 0 0	0 0 0 0 0 0 0 0 0 0 0 0 0 0 0 0 0 0 0	2 1 1 0 0 1 1 1 0 0 0 0 0 0 0 0 0 0 0 0	
Paramore, T. LAA 0 0 1 1200 4 0 0 0 2 2 2 3 3.0 3 4 4 1 1 0 4 0 2 273 0 0 1 Paramore, T. LAA 0 0 0 1,000 4 0 0 0 0 1 1 0 0 0 0 1 Paramore, T. LAA 0 0 0 9,82 4 0 0 0 0 1 1 1 1 1 1 1 1 1 1 3.2 6 4 4 3 0 0 1 0 4 3.35 0 0 0 0 Paramore, T. LAA 0 0 0 1,000 4 0 0 0 0 1 1 2 0 0 0 1 1 2 0 0 0 1 1 0 0 0 1 0 0 0 0	Buttrey, T Canning, G Chavez, J Cishek, S Cishek, S Cishek, S Cilaudio, A Cobb, A Daniel, D Detmers, R Faria, J Guerra, J Guerney, A Geller, K	LAA LAA HOU LAA 2 Team LAA LAA LAA LAA LAA LAA LAA LAA LAA LA	es	0 0 1 2 0 0 0 0 0 0 0 0 0 0 0 0 0 0 0 0	0 0 1 0 0 0 0 0 0 0 1 1 1 1 1 1	3.12 3.86 6.75 14.54 3.52 0.00 3.12 6.14 2.35 4.50 4.50 2.89 9.00 7.41 3.12 6.14 5.40	4 77 5 5 7 1 8 7 3 2 2 2 8 5 5 5 7 1 6 6 6 7 7 6 7 6 7 6 7 6 7 6 7 6 7 6	4 0 4 0 0 0 0 0 0 0 0 0 0 0 0 0 0 0 0 0		0 0 0 0 0 0 0 1 0 0 0 0 0 0 0 0 0 0 0 0	0 1 0 1 4 0 4 1 1 0 1 1 3 0 0 1 1 1 2 1 1 1 1 1 1 1 1 1 1 1 1 1 1	0 0 0 0 0 0 0 0 0 0 0 0 0 0 0 0 0 0 0 0	0 1 0 0 0 0 0 0 0 0 0 0 0 0 0 1 1 0 0 1 0	3.2 17.1 7.0 14.2 4.1 7.2 1.0 8.2 7.1 7.2 2.0 9.1 7.0 17.0 8.2 7.1 8.2	2 13 9 17 9 7 1 1 8 8 4 4 2 2 1 1 5 8 8 9 9 9 9 9 9 9 9 9 9 9 9 9 9 9 9 9	1 1 1 1 1 1 1 1 1 1 1 1 1 1 1 1 1 1 1 1	7 5 1 7 3 0 3 5 2 1 1 1 3 7 4 4 5 5	1 66 33 00 33 33 33 35 55 00 37 37 37 38 38 38 38 38 38 38 38 38 38 38 38 38	1 1 2 0 1 1 3 0 0 1 1 1 1 2 0 0 1 1 1 1 1 2 0 0 1 1 1 1	3 2 4 10 3 2 0 2 3 4 0 1 6 4 9 2 3	0 0 0 0 0 0 0 0 0 0 0	7 17 2 12 0 12 4 8 2 2 8 7 21 13 9	.213 .290 .288 .429 .241 .333 .250 .286 .154 .250 .143 .156 .276 .292 .250 .250	1 0 0 0 0 0 0 0 0 0 0 0 0 0 0 0 0 0 0 0	0 0 0 0 0 0 0 0 0 0 0 0 0 0 0 0 0 0 0	2 1 1 0 0 1 1 1 0 0 0 0 0 0 0 0 0 0 0 0	
Peffe, F. LAA 0 0 9.82 4 0 0 0 0 1 1 1 1 1 3.2 6 4 4 3 0 1 0 0 2 3.33 0 0 0 0 Peters, D. LAA 0 1 0 1.93 4 0.00 0 1 1 1 1 1 1 1 2.2 6 4 4 4 3 0 0 1 0 2 0 6 2.55 1 0 0 Peters, D. LAA 2 1 3.32 6 6 0 0 0 1 0 0 1 0 1 4 8 7 5 1 1 0 0 22 200 6 2.50 1 0 0 Peters, D. LAA 2 1 1 3.32 6 6 0 0 0 0 0 0 1 1 0 1 0 1 0 22 200 2 0 1 1 0 Peters, D. LAA 0 1 1 4 15 6 0 0 0 0 2 0 1 1 3 4 1 5 2 2 2 0 0 0 1 1 0 4 2.24 0 0 0 0 Peters, D. LAA 0 0 1 4 4 15 6 0 0 0 0 0 0 0 0 1 0 0 0 0 1 0 0 0 0 0	Buttrey, T Janning, G Chavez, J Jishek, S Cishek, S Cishek, S Cishek, S Cishek, S Cobb, A Daniel, D Detmers, R Grain, J Heaney, A Jelesias, R Celler, K Mayers, M McCurry, B	LAA	es	0 0 1 2 0 0 0 0 0 0 0 0 0 0 0 0 0 0 0 0	0 0 1 0 0 0 0 0 0 0 1 1 1 1 1 1 1	3.12 3.86 6.75 14.54 3.52 0.00 3.12 6.14 2.35 4.50 4.50 2.89 9.00 7.41 3.12 6.14 5.40 40.50	4 4 7 7 5 5 5 7 1 8 7 3 2 2 8 5 5 5 10 6 6 10 1	4 0 0 0 0 0 0 0 0 0 0 0 0 0 0 0 0 0 0 0		0 0 0 0 0 0 0 0 0 0 0 0 0 0 0 0 0 0 0	0 1 0 1 4 0 4 1 0 1 1 1 3 0 0 0 1 1 1 2 0 0 1 1 1 1 1 2 0 0 0 1 1 1 1	0 0 0 0 0 0 0 0 0 0 0 0 0 0 0 0 0 0 0 0	0 1 0 0 0 0 0 0 0 0 0 0 0 0 0 1 0 0 1 0 1 0 1	3.2 17.1 7.0 14.2 4.1 7.2 1.0 8.2 7.1 7.2 2.0 9.1 7.0 17.0 8.2 9.1 7.0	2 13 9 17 9 7 1 1 8 8 4 4 2 2 1 1 5 8 8 9 9 9 9 9 9 9 9 9 9 9 9 9 9 9 9 9		7 5 1 1 1 7 3 0 3 5 5 2 1 1 1 3 7 4 4 4 5 5 5 3	1 6 3 3 3 3 3 3 3 3 3 3 3 3 3 3 3 3 3 3	1 1 2 0 1 1 3 0 0 1 1 0 0 1 1 0 1 1 0 1 1 1 0 1 1	3 2 4 10 3 2 0 2 3 4 0 1 6 4 9 2 3 1		7 17 2 12 0 12 4 8 2 2 8 7 21 13 9 14	.213 .290 .288 .429 .241 .333 .250 .286 .154 .250 .143 .156 .276 .292 .250 .250 .250	1 0 0 0 0 0 0 0 0 0 0 0 0 0 0 0 0 0 0 0	0 0 0 0 0 0 0 0 0 0 0 0 0 0 0 0 0 0 0	2 1 1 0 0 1 1 1 0 0 0 0 0 0 0 0 0 0 0 0	
Peña, F. LAA 0 0 9.82 4 0 0 0 1 1 1 1 1 3.2 6 4 4 3 0 1 0 0 2 4 353 0 0 0 0 Peters, D. LAA 0 1 0 1.93 4 353 0 0 0 0 Peters, D. LAA 2 1 3.32 6 1 4 0 0 0 1 1 1 1 1 1 3.2 6 1 1 1 0 0 0 2 0 6 250 1 0 0 Peters, D. LAA 2 1 3.32 6 1 1 0 0 2 2 200 2 0 1 0 Peters, D. LAA 2 1 3.32 6 1 0 0 0 0 0 0 0 0 0 0 0 0 0 0 0 0 0 0	Buttrey, T Janning, G Chavez, J Lishek, S Cishek, S Cishek, S Cishek, S Claudio, A Cobb, A Daniel, D Detmers, R Faria, J Seurra, J Heaney, A glesias, R Keller, K Mayers, M McCurry, B Dohtani, S	LAA LAA HOU LAA 2 Team LAA LAA LAA LAA LAA LAA LAA LAA LAA LA	es	0 0 1 2 0 0 0 0 0 0 0 0 0 0 0 0 0 0 0 0	0 0 1 0 0 0 0 0 0 0 1 1 1 1 1 1 1 3	3.12 3.86 6.75 14.54 3.52 0.00 3.12 6.14 2.35 4.50 4.50 2.89 9.00 7.41 3.12 6.14 5.40 40.50 12.19	4 7 7 5 5 7 1 8 7 3 2 2 8 5 5 5 10 6 6 10 1 4	4 0 0 0 0 0 0 0 0 0 0 0 0 0 0 0 0 0 0 0		0 0 0 0 0 0 0 0 0 0 0 0 0 0 0 0 0 0 0	0 1 0 1 4 0 4 1 1 0 1 1 1 3 0 0 0 1 1 1 2 0 0 0 0 0 0 0 0 0 0 0 0 0	0 0 0 0 0 0 0 0 0 0 0 0 0 0 0 0 0 0 0 0	0 1 0 0 0 0 0 0 0 0 0 0 0 0 0 1 0 0 1 0 1 0 1	3.2 17.1 7.0 14.2 4.1 7.2 1.0 8.2 7.1 7.2 2.0 2.0 9.1 7.0 17.0 8.2 7.1 8.2 7.1	2 133 99 177 99 178 88 44 22 11 55 88 199 99 33 155	: : : : : : : : : : : : : : : : : : :	7 5 1 1 1 7 7 3 0 0 3 5 5 2 1 1 1 3 7 7 4 4 4 5 5 5 3 3 4 1 1	1 1 6 2 3 1 1 3 3 3 3 3 3 3 3 3 3 3 3 3 3 3 3	1 1 2 0 1 1 3 0 0 1 1 0 0 1 1 0 1 1 0 1 1 1 0 1 1	3 2 4 10 3 2 0 2 3 4 0 1 6 4 9 2 3 1		7 17 2 12 0 12 4 8 2 2 8 7 21 13 9 14 0	.213 .290 .288 .429 .241 .333 .250 .286 .154 .250 .143 .156 .276 .292 .250 .250 .273 .600 .326	1 0 0 0 0 0 0 0 0 0 0 0 0 0 0 0 0 0 0 0	0 0 0 0 0 0 0 0 0 0 0 0 0 0 0 0 0 0 0	2 1 1 0 0 1 1 1 0 0 0 0 0 0 0 0 0 0 0 0	
Duintana, J LAA 2 1 3.32 6 6 0 0 0 0 0 0 1 9.0 14 8 7 5 1 10 0 22 .200 2 0 1 1 1 1 1 1 1 1 1 1 1 1 1 1 1 1	Buttrey, T Janning, G Chavez, J Jishek, S Cishek, S Cishek, S Cishek, S Claudio, A Cobb, A Daniel, D Detmers, R Faria, J Seuerra, J Seuerra, J Seuerra, J Geller, K Adayers, M AcCcurry, B Dohtani, S	LAA LAA HOU LAA 2 Team LAA LAA LAA LAA LAA LAA LAA LAA LAA LA	es	0 0 1 2 0 0 0 0 0 0 0 0 0 0 0 0 0 0 0 0	0 0 1 0 0 0 0 0 0 0 1 1 1 1 1 1 1 3	3.12 3.86 6.75 14.54 3.52 0.00 3.12 6.14 2.35 4.50 4.50 2.89 9.00 7.41 3.12 6.14 5.40 40.50 12.19	4 7 7 5 5 7 1 8 7 3 2 2 8 5 5 5 10 6 6 10 1 4	4 0 0 0 0 0 0 0 0 0 0 0 0 0 0 0 0 0 0 0		0 0 0 0 0 0 0 0 0 0 0 0 0 0 0 0 0 0 0	0 1 0 1 4 0 4 1 1 0 1 1 1 3 0 0 0 1 1 1 2 0 0 0 0 0 0 0 0 0 0 0 0 0	0 0 0 0 0 0 0 0 0 0 0 0 0 0 0 0 0 0 0 0	0 1 0 0 0 0 0 0 0 0 0 0 0 0 0 0 1 1 0 0 1 0 1 0 1 0 1 0 1 0 1	3.2 17.1 7.0 14.2 4.1 7.2 1.0 8.2 7.1 7.2 2.0 2.0 9.1 7.0 17.0 8.2 7.1 8.2 7.1	2 133 99 177 99 178 88 44 22 11 55 88 199 99 33 155	: : : : : : : : : : : : : : : : : : :	7 5 1 1 1 7 7 3 0 0 3 5 5 2 1 1 1 3 7 7 4 4 4 5 5 5 3 3 4 1 1	1 1 6 2 3 1 1 3 3 3 3 3 3 3 3 3 3 3 3 3 3 3 3	1 1 2 0 1 1 3 0 0 1 1 0 0 1 1 0 1 1 1 0 1 1 1 1	3 2 4 10 3 2 0 2 3 4 0 1 6 4 9 2 3 1 1 1 1 1 1 1 1 1 1 1 1 1 1 1 1 1 1		7 17 2 12 0 12 4 8 2 2 8 7 21 13 9 14 0	.213 .290 .288 .429 .241 .333 .250 .286 .154 .250 .143 .156 .276 .292 .250 .250 .273 .600 .326	1 0 0 0 0 0 0 0 0 0 0 0 0 0 0 0 0 0 0 0	0 0 0 0 0 0 0 0 0 0 0 0 0 0 0 0 0 0 0	2 1 1 0 0 1 1 0 0 0 0 0 0 0 0 0 0 0 0 0	
Duintana, J LAA 2 1 3.32 6 6 0 0 0 0 0 0 1 9.0 14 8 7 5 1 10 0 22 .200 2 0 1 1 1 1 1 1 1 1 1 1 1 1 1 1 1 1	Buttrey, T Janning, G J J J J J J J J J J J J J J J J J J J	LAA	es	0 0 1 2 0 0 0 0 0 0 0 0 0 0 0 0 0 0 0 0	0 0 1 0 0 0 0 0 0 0 1 1 1 1 1 1 3 0	3.12 3.86 6.75 14.54 3.52 0.00 3.12 6.14 2.35 4.50 4.50 2.89 9.00 3.12 6.14 5.40 4.50 12.19 12.00	4 4 7 7 5 5 7 1 8 7 3 2 2 8 5 5 10 6 6 10 1 4 4 4	4 0 0 4 0 0 0 0 0 0 0 0 0 0 0 0 0 0 0 0		0 0 0 0 0 0 0 0 0 0 0 0 0 0 0 0 0 0 0	0 1 0 1 4 4 0 1 1 1 3 0 0 0 1 1 1 2 0 0 0 0 0 0 0 0 0 0 0 0 0	0 0 0 0 0 0 0 0 0 0 0 0 0 0 0 0 0 1 0	0 1 0 0 0 0 0 0 0 0 0 0 0 0 1 1 0 0 1	3.2 17.1 7.0 14.2 4.1 7.2 1.0 8.2 7.1 7.2 2.0 2.0 9.1 7.0 8.2 7.1 8.2 7.1 8.1 0.2	2 133 99 177 99 18 8 8 4 4 4 2 2 1 1 5 8 8 19 9 7 7 9 3 3 15 3 3	1 1 1 1 1 1 1 1 1 1 1 1 1 1 1 1 1 1 1 1	7 5 1 1 7 7 3 0 3 5 5 2 1 1 3 3 7 4 4 5 5 5 3 4 4 1	1	1 1 2 0 0 1 3 0 0 0 0 1 1 0 0 0 1 1 1 2 0 0 1 1 0 1 1 1 1	3 2 4 10 3 2 0 2 3 4 0 1 6 4 9 2 3 1 1 1 1 1 1 1 1 1 1 1 1 1 1 1 1 1 1		7 17 2 12 0 12 4 8 2 2 8 7 21 13 9 14 0 17 2	.213 .290 .288 .429 .241 .333 .250 .286 .154 .250 .143 .156 .276 .292 .250 .250 .273 .600 .326 .273	1 0 0 0 0 0 0 0 0 0 0 0 0 0 0 0 0 0 0 0	0 0 0 0 0 0 0 0 0 0 0 0 0 0 0 0 0 0 0	2 1 1 0 0 1 1 0 0 0 0 0 0 0 0 0 0 0 1 0 0 0 1 0	
Reyes, G. LAA 0 0 54 00 1 0 0 0 0 1 0 0 667 1 0	Buttrey, T Canning, G Chavez, J Cishek, S Cishek, S Cishek, S Cishek, S Ciaudio, A Cobb, A Doniel, D Detmers, R Faria, J Guerra, J Geller, K Mayers, M McCurry, B Dhtani, S Pannone, T	LAA	as	0 0 1 2 0 0 0 0 0 0 0 0 0 0 0 0 0 0 0 0	0 0 1 0 0 0 0 0 0 0 1 1 1 1 1 1 3 0 0	3.12 3.86 6.75 14.54 3.52 0.00 3.12 6.14 4.50 4.50 4.50 7.41 3.12 6.14 4.50 4.50 7.41 3.12 6.14 4.50 9.00 7.41 3.12 6.14 9.00 7.41 9.00 9.00 9.00 9.00 9.00 9.00 9.00 9.0	4 7 7 5 5 5 7 7 1 8 8 7 7 3 2 2 8 8 5 5 100 6 6 10 1 4 4 4 4 4	4 0 4 0 0 0 0 0 0 0 0 0 0 0 0 0 0 0 0 0		0 0 0 0 0 0 0 0 0 0 0 0 0 0 0 0 0 0 0	0 1 1 0 1 4 4 1 1 0 0 0 1 1 1 2 0 0 0 0 0 0 0 0 0 0 0	0 0 0 0 0 0 0 0 0 0 0 0 0 0 1 0 0 0 1 0	0 1 0 0 0 0 0 0 0 0 0 0 0 0 1 1 0 0 1	3.2 17.1 7.0 14.2 4.1 7.2 1.0 8.2 7.1 7.2 2.0 9.1 7.0 17.0 8.2 7.1 8.1 0.2 10.1 8.2	2 133 9 177 9 177 11 8 8 8 4 4 4 2 2 1 1 5 5 8 8 1 9 9 9 3 3 1 5 5 3 6 6	1 1 1 1 1 1 1 1 1 1 1 1 1 1 1 1 1 1 1 1	7 5 1 1 7 7 3 0 0 3 5 2 2 1 1 3 3 7 4 4 4 5 5 5 3 4 4 4 4 4	1 6 3 3 6 6 3 3 3 3 3 3 3 3 3 3 3 3 3 3	1 1 2 0 0 1 1 3 0 0 0 0 1 1 0 0 0 0 1 1 1 1 2 0 0 1 1 1 1	3 2 4 10 3 2 0 2 3 4 0 1 6 4 9 9 2 3 1 1 1 1 1 1 1 1 1 1 1 1 1 1 1 1 1 1		7 17 2 12 0 12 4 8 2 2 8 7 21 13 9 14 0 17 2	.213 .290 .288 .429 .241 .333 .250 .286 .250 .143 .156 .276 .250 .250 .250 .250 .250 .273 .353	1 0 0 0 0 0 0 0 0 0 0 0 0 0 0 0 0 0 0 0	0 0 0 0 0 0 0 0 0 0 0 0 0 0 0 0 0 0 0	2 1 1 0 0 0 1 1 1 0 0 0 0 0 0 0 0 0 0 1 1 0 0 0 0 0 1 0	
Reyes, G. LAA 0 0 54 00 1 0 0 0 0 1 0 0 667 1 0	Buttrey, T Canning, G Chawez, J Cishek, S Cishek, S Cishek, S Claudio, A Cobb, A Daniel, D Dettmers, R Faria, J Guerra, J Heaney, A McCurry, B Ohtani, S Pannone, T Pereña, F Peters, D	LAA	as	0 0 1 2 0 0 0 0 0 0 0 0 0 0 0 0 0 0 0 0	0 0 1 0 0 0 0 0 0 0 1 1 1 1 1 1 3 0 0 0	3.12 3.86 6.75 14.54 3.52 0.00 3.12 6.14 2.35 2.89 9.00 7.41 3.12 6.14 4.50 4.50 2.89 9.00 7.41 3.12 6.14 4.50 9.00 7.41 3.12 6.14 4.50 9.00 7.41 9.00 9.00 9.00 9.00 9.00 9.00 9.00 9.0	4 7 7 5 5 5 7 7 1 8 8 7 3 3 2 2 8 8 5 5 100 6 6 100 1 4 4 4 4 4 4 4 4	4 0 4 0 0 0 0 0 0 0 0 0 0 0 0 0 0 0 0 0		0 0 0 0 0 0 0 0 0 0 1 1 0 0 0 0 0 0 0 0	0 1 0 1 4 0 4 1 1 1 3 0 0 1 1 1 2 0 0 0 1 1 1 2 0 0 0 0 0 0 0	0 0 0 0 0 0 0 0 0 0 0 0 0 0 0 0 0 1 0	0 1 0 0 0 0 0 0 0 0 0 0 0 0 0 0 1 1 0 0 1 1 1 0 0 1 1 1 0 0 0 1 1 1 0 0 0 1 1 0	3.2 17.1 7.0 14.2 4.1 7.2 1.0 8.2 7.1 7.2 2.0 2.0 9.1 7.0 17.0 8.2 7.1 18.1 0.2 10.1 3.2 4.2	2 133 9 177 9 178 188 8 4 4 4 2 2 1 1 5 5 8 8 1 9 9 7 7 9 3 3 1 5 5 3 6 6 5 5	: : : : : : : : : : : : : : : : : : :	7 5 1 7 3 0 3 5 2 1 1 3 7 4 4 1 1 1 1 1 1 1 1 1 1 1 1 1 1 1 1 1	1 6 3 0 0 0 0 0 0 0 0 0 0 0 0 0 0 0 0 0 0	1 1 2 0 0 1 1 3 0 0 0 1 1 0 0 1 1 1 1 0 1 1 1 1	3 2 4 10 3 2 0 2 3 4 0 1 6 4 9 9 2 3 1 1 1 1 1 1 1 1 1 1 1 1 1 1 1 1 1 1		7 17 2 12 0 12 4 8 2 2 8 7 21 13 9 14 0 17 2	.213 .290 .288 .429 .241 .333 .250 .286 .250 .154 .250 .276 .250 .250 .250 .273 .353 .250	1 0 0 0 0 0 0 0 0 0 0 0 0 0 0 0 0 0 0 0	0 0 0 0 0 0 0 0 0 0 0 0 0 0 0 0 0 0 0	2 1 1 0 0 0 1 1 1 0 0 0 0 0 0 0 0 0 0 1 1 0	
Riveria, J. LAA 0 0 0 0.000 1 0 0 0 0 0 0 0 0 0 0 0 0 0	Buttrey, T Canning, G Chavez, J Cishek, S Cishek, S Cishek, S Cishek, S Claudio, A Cobb, A Daniel, D Detmers, R Faria, J Guerra, J Heaney, A glesias, R Keller, K Mayers, M McCurry, B Dhtani, S Pannone, T Peña, F Peters, D Quintana, J	LAA	es e	0 0 1 2 0 0 0 0 0 0 0 0 0 0 0 0 0 0 0 0	0 0 1 0 0 0 0 0 0 0 1 1 1 1 1 1 3 0 0 0	3.12 3.86 6.75 14.54 3.52 0.00 4.50 2.89 9.741 3.12 6.14 5.40 40.50 12.19 12.00 9.82 1.93 3.32	44 75 55 71 18 73 32 22 88 55 100 66 101 144 44 44 46	4 0 0 0 0 0 0 0 0 0 0 0 0 0 0 0 0 0 0 0		0 0 0 0 0 0 0 0 0 0 0 0 0 0 0 0 0 0 0	0 1 0 1 4 0 4 1 1 3 0 0 1 1 1 2 0 0 0 1 1 2 0 0 0 0 0 0 0 0	0 0 0 0 0 0 0 0 0 0 0 0 0 0 0 0 0 0 0 0	0 1 0 0 0 0 0 0 0 0 0 0 0 0 0 0 1 1 0 0 1 1 1 0 0 0 0 0 0 0 0 0 0 0 0 0 0 0 0	3.2 17.1 7.0 14.2 4.1 7.2 1.0 8.2 2.0 9.1 7.0 17.0 8.2 7.1 18.1 3.0 3.2 10.1 3.0 3.2 19.0	2 133 9 177 9 177 11 8 8 8 4 4 2 2 1 1 5 8 8 19 9 9 7 7 9 3 3 15 5 3 6 6 5 5 14	: : : : : : : : : : : : : : : : : : :	7 5 1 7 3 0 3 5 2 1 1 3 7 4 4 5 5 3 3 4 4 4 4 1 8	1 6 3 3 3 3 3 3 3 3 3 3 3 3 3 3 3 3 3 3	1 1 1 2 0 0 0 1 1 0 0 0 1 1 0 0 0 1 1 0 0 1	3 2 4 10 3 2 0 2 3 4 0 1 6 4 9 2 3 3 1 1 1 1 1 1 1 1 1 1 1 1 1 1 1 1 1		7 17 2 12 0 12 4 8 2 2 8 7 21 13 9 14 0 17 2	.213 .290 .288 .429 .241 .333 .250 .286 .154 .250 .273 .600 .326 .273 .600 .326 .273 .250 .273	1 0 1 0 0 0 0 0 0 0 0 0 0 0 0 0 0 0 0 0	0 0 0 0 0 0 0 0 0 0 0 0 0 0 0 0 0 0 0	2 1 1 0 0 0 1 1 1 0 0 0 0 0 0 0 0 0 0 1 1 0 0 0 1 0 0 0 1 0 0 0 1 0 0 0 1 0 0 0 0 1 0 0 0 0 0 1 0 0 0 0 0 1 0	
Notinguez, C LAA 0 0 0 4.50 8 0 0 0 1 2 0 1 8.0 9 4 4 2 0 1 1 0 10 265 1 0 0 0 0 0 0 0 1 1 2 0 1 8.0 9 4 4 2 0 0 1 0 10 265 1 0 0 0 0 0 0 0 0 0 0 0 0 0 0 0 0 0 0	Buttrey, T Canning, G Chanvez, J Cishek, S Cishek, S Cishek, S Claudio, A Cobb, A Daniel, D Detmers, R Faria, J Feaney, A Geller, K Mayers, M McCurry, B Dhtani, S Pannone, T Peña, F Peters, D Quintana, J Reed, J	LAA LAA HOU LAA 2 Team LAA LAA LAA LAA LAA LAA LAA LAA LAA LA	is .	0 0 1 2 0 0 0 0 0 0 0 0 0 0 0 0 0 0 0 0	0 0 1 0 0 0 0 0 0 0 0 1 1 1 1 1 3 0 0 0 1 1	3.12 3.86 6.75 14.54 3.52 6.14 2.35 4.50 2.89 9.00 7.41 3.12 6.14 4.50 9.00 7.41 5.40 9.82 1.20 9.82 1.20 9.82 1.20 9.82 1.20 9.82 1.20 9.82 1.20 9.82 1.20 9.82 1.20 9.82 1.20 9.82 1.20 9.82 9.82 9.82 9.82 9.82 9.82 9.82 9.82	4 4 7 7 5 5 5 7 7 1 8 8 7 7 3 2 2 2 8 5 5 100 6 6 10 4 4 4 4 4 6 6 6 6	4 0 0 0 0 0 0 0 0 0 0 0 0 0 0 0 0 0 0 0		0 0 0 0 0 0 0 0 0 0 0 0 0 0 0 0 0 0 0	0 1 0 1 4 0 4 1 1 0 0 0 1 1 1 2 0 0 0 1 1 2 0 0 0 0 0	0 0 0 0 0 0 0 0 0 0 0 0 0 0 0 0 0 0 0	0 1 0 0 0 0 0 0 0 0 0 0 0 0 0 0 0 0 1 1 0 0 1 1 1 0	3.2 17.1 7.0 14.2 4.1 1.0 8.2 7.1 7.0 9.1 7.0 9.1 17.0 8.2 7.1 8.1 0.2 10.0 13.0 4.1 4.1 4.1 4.1 4.1 4.1 4.1 4.1 4.1 4.1	2 133 9 177 9 9 177 1 1 8 8 8 4 4 2 2 1 1 5 5 8 19 9 9 3 3 6 6 5 5 1 4 4 5 5		7 5 1 1 1 1 7 3 0 3 3 5 2 1 1 1 3 7 7 4 4 4 5 5 5 3 4 4 4 4 4 1 1 8 2	1	1 1 2 0 0 1 0 1 1 0 0 1 1 0 0 1 1 0 0 1 1 0 0 1 1 0 0 1 1 1 0 0 1 1 1 1 0 0 1 1 1 1 1 1 1 0 0 1	3 2 4 10 3 2 0 0 2 3 4 0 0 1 6 4 9 9 2 3 1 1 1 0 4 1 1 1 0 4 1 1 1 1 1 1 1 1 1 1		7 17 2 12 0 0 12 4 8 2 2 2 8 7 21 13 9 14 0 0 17 2 2 4 4 6 6 7 17 17 17 18 18 18 18 18 18 18 18 18 18 18 18 18	.213 .290 .288 .429 .241 .333 .250 .286 .154 .250 .276 .292 .250 .250 .326 .273 .353 .353 .250 .200 .294	1 0 1 0 0 0 0 0 0 0 0 0 0 0 0 0 0 0 0 0	0 0 0 0 0 0 0 0 0 0 0 0 0 0 0 0 0 0 0	2 1 1 0 0 0 1 1 1 0 0 0 0 0 0 0 0 0 0 1 1 0 0 0 1 0 0 0 1 0 0 0 0 1 0 0 0 0 0 1 0	
Rowen, B. LAA 0 0 3.38 7 0 0 0 2 1 1 1 5.1 4 2 2 0 1 1 1 0 5 211 0 0 0 Candoval, P. LAA 2 0 3.86 7 0 0 0 0 3 3 0 1 14.0 11 7 6 2 0 9 0 18 216 4 0 1 Slegers, A. LAA 0 0 0.00 5 0 0 0 0 2 0 0 6.0 3 0 0 0 0 0 1 0 5 .143 0 0 0 clare, P. LAA 0 0 2.84 5 0 0 0 4 0 2 2 6.1 4 2 2 0 0 4 1 0 10 .174 1 0 0 Can, H. LAA 0 0 0 2.70 1 0 0 0 0 0 0 0 0 0 0 0 0 0 0 1 0 0 .800 0 0 0 1	Buttrey, T Canning, G Chavez, J Lishek, S Lishek, S Lishek, S Lishek, S Liaudio, A Cobb, A Daniel, D Detmers, R Faria, J Heaney, A glesias, R Keller, K Mayers, M McCurry, B Dhtani, S Penanone, T Penanone, T Pen	LAA	as	0 0 1 2 0 0 0 0 0 0 0 0 0 0 0 0 0 0 0 0	0 0 1 0 0 0 0 0 0 0 0 1 1 1 1 1 3 0 0 0 1 1 0	3.12 3.86 6.75 14.54 3.52 6.14 2.35 4.50 4.50 7.41 3.12 6.14 4.50 12.19 12.00 9.82 1.93 4.50 4.50 4.50 4.50 4.50 4.50 4.50 4.50	4 7 7 5 5 7 7 1 8 8 7 3 2 2 2 8 8 5 5 100 6 10 1 4 4 4 4 4 6 6 6 6 1 1	4 0 0 0 0 0 0 0 0 0 0 0 0 0 0 0 0 0 0 0		0 0 0 0 0 0 0 0 0 0 1 1 0 0 0 0 0 0 0 0	0 1 0 1 4 0 4 1 1 0 0 0 1 1 1 2 0 0 0 0 1 1 1 2 0 0 0 0	0 0 0 0 0 0 0 0 0 0 0 0 0 0 0 0 0 0 0 0	0 1 0 0 0 0 0 0 0 0 0 0 0 0 0 0 0 1 1 1 0 0 1 1 1 0	3.2 17.1 14.2 4.1 1.0 8.2 7.1 1.0 2.0 9.1 17.0 8.2 7.1 1.0 1.0 1.0 1.0 1.0 1.0 1.0 1.0 1.0 1	2 13 9 17 9 17 18 8 8 4 4 2 2 1 1 5 5 8 8 19 9 9 3 3 6 6 5 5 14 4 5 5 2 2		7 5 1 1 1 1 7 3 0 3 5 5 2 1 1 1 3 7 4 4 4 5 5 5 3 4 4 1 1 8 2 2 2	1 6 2 3 1 1 3 1 7 7 3 3 3 3 5 5 6 6 7 8 8 8 8 8 8 8 8 8 8 8 8 8 8 8 8 8	1 1 1 2 0 0 1 3 3 0 0 0 1 1 0 0 0 1 1 1 1 1 0 0 1 1 1 1	3 2 4 10 3 2 0 2 3 4 0 1 6 4 9 2 3 1 1 1 1 0 4 1 1 1 1 1 1 1 1 1 1 1 1 1 1		7 17 2 12 0 12 4 8 2 2 2 8 7 21 13 9 14 0 0 17 2 14 17 2 18 18 18 18 18 18 18 18 18 18 18 18 18	.213 .290 .288 .429 .241 .333 .250 .286 .154 .250 .276 .292 .250 .253 .360 .326 .273 .353 .250 .250 .250 .250 .250 .250 .250 .250	1 0 0 0 0 0 0 0 0 0 0 0 0 0 0 0 1 0 0 0 0 1 2 0 0 1 1	0 0 0 0 0 0 0 0 0 0 0 0 0 0 0 0 0 0 0	2 1 1 0 0 1 1 1 0 0 0 0 0 0 0 0 0 1 1 0 0 0 1 0 0 0 1 0	
Sandoval, P LAA 2 0 3.86 7 0 0 0 0 0 3 0 1 14.0 11 7 6 2 0 9 0 18 216 4 0 1 slegers, A LAA 0 0 0.000 5 0 0 0 0 2 2 0 0 6.0 3 0 0 0 0 0 0 0 1 0 5 143 0 0 0 0 0 0 0 0 0 0 0 0 0 0 0 0 0 0 0	Buttrey, T Canning, G Chavez, J Cishek, S Cishek, S Cishek, S Claudio, A Cobb, A Daniel, D Detmers, R Faria, J Heaney, A Iglesias, R Keller, K Mayers, M McCurry, B Dhtani, S Pannone, T Peters, D Junitana, J Peters, D Junitana, J Peters, D Junitana, J Peters, D Jenaney, G Revera, J	LAA LAA HOU LAA LAA LAA LAA LAA LAA LAA LAA LAA LA	es e	0 0 1 2 0 0 0 0 0 0 0 0 0 0 0 0 0 0 0 0	0 0 1 0 0 0 0 0 0 0 0 1 1 1 1 1 1 3 0 0 0 1 1 0 0	3.12 3.86 6.75 14.54 0.00 3.12 6.14 2.35 4.50 4.50 2.89 9.00 7.41 5.40 40.50 9.82 1.93 3.32 1.93 3.32 5.40 0.00	4 7 7 5 5 7 1 1 8 8 7 7 3 2 2 8 8 5 5 100 6 10 4 4 4 4 4 6 6 6 6 1 1 1	4 0 0 0 0 0 0 0 0 0 0 0 0 0 0 0 0 0 0 0		0 0 0 0 0 0 0 0 0 0 0 0 0 0 0 0 0 0 0	0 1 0 1 4 0 4 1 1 1 3 0 0 1 1 1 2 0 0 0 1 1 1 2 0 0 0 0 0 0 0	0 0 0 0 0 0 0 0 0 0 0 0 0 0 0 0 0 0 0	0 1 0 0 0 0 0 0 0 0 0 0 0 0 0 0 0 1 1 1 0 0 1 1 1 0	3.2 17.1 7.0 14.2 4.1 17.2 2.0 9.1 7.0 8.2 7.1 8.1 8.2 10.1 3.0 3.2 19.0 4.1 1.0	2 13 9 17 9 17 18 8 8 4 4 4 2 2 1 1 5 8 8 19 9 9 3 3 15 5 14 4 5 2 2 0 0		7 5 1 1 1 7 3 0 0 3 5 5 2 1 1 1 3 3 7 4 4 4 4 5 5 5 3 4 4 4 4 4 1 1 8 2 2 2 0	1 6 3 3 6 3 3 3 3 3 3 3 3 3 3 3 3 3 3 3	1 1 1 2 0 0 1 1 1 1 1 1 1 1 1 1 1 1 1 1	3 2 4 10 3 2 0 2 3 4 0 1 1 6 4 9 2 3 1 1 1 1 1 1 1 1 1 1 1 1 1 1 1 1 1 1		7 17 2 12 0 12 4 8 8 7 21 13 9 14 0 0 17 2 4 6 2 2 4 4 0 0 1 1 1 1 2 4 1 1 1 1 1 1 1 1 1 1 1 1 1 1	.213 .290 .288 .429 .241 .333 .250 .286 .154 .276 .276 .292 .250 .250 .250 .250 .253 .250 .253 .250 .250 .250 .250 .250 .250 .250 .250	1 0 0 0 0 0 0 0 0 0 0 0 0 0 0 0 0 1 0 0 0 0 1 2 0 0 1 0 0 0 0	0 0 0 0 0 0 0 0 0 0 0 0 0 0 0 0 0 0 0	2 1 1 0 0 1 1 1 0 0 0 0 0 0 0 0 0 1 1 0 0 0 0 1 0	
Negers, J LAA 0 0 0.000 5 0 0 0 0 2 2 0 0 6.0 3 0 0 0 0 1 0 5 143 0 0 0 0 0 0 0 0 0 0 0 0 0 0 0 0 0 0 0	Buttrey, T Canning, G Chavez, J Cishek, S Cishek, S Cishek, S Cishek, S Cishek, S Cishek, S Cishek, S Candid, A Daniel, D Detmers, R Faria, J Guerra, J Heaney, A McCurry, B Ohtani, S Penane, T Penane, T Penane, T Penane, D Duintana, J Reed, Reed, Ree	LAA	es	0 0 1 2 0 0 0 0 0 0 0 0 0 0 0 0 0 0 0 0	0 0 1 0 0 0 0 0 0 0 0 1 1 1 1 1 1 3 0 0 0 1 1 0 0 0	3.12 3.86 6.75 14.54 3.00 3.12 6.14 2.35 4.50 2.89 9.00 7.41 5.40 40.50 12.19 12.90 3.32 4.15 3.32 4.15	4 7 7 5 5 7 1 1 8 8 7 7 3 2 2 8 8 5 5 100 6 10 4 4 4 4 6 6 6 6 1 1 8	4 0 0 0 0 0 0 0 0 0 0 0 0 0 0 0 0 0 0 0		0 0 0 0 0 0 0 0 0 0 0 0 0 0 0 0 0 0 0	0 1 0 1 4 0 4 1 1 0 0 0 1 1 1 2 0 0 0 0 1 1 1 2 0 0 0 0	0 0 0 0 0 0 0 0 0 0 0 0 0 0 0 0 0 0 0 0	0 1 0 0 0 0 0 0 0 0 0 0 0 0 0 0 0 1 1 0 0 1 1 0	3.2 17.1 14.2 4.1 1.0 8.2 2.0 2.0 9.1 17.0 17.0 8.2 2.0 9.1 18.1 0.2 10.1 3.0 4.1 0.1 0.1 0.1 0.1 0.1 0.1 0.1 0.1 0.1 0	2 13 9 9 17 7 9 9 7 7 1 8 8 8 4 4 2 2 1 1 5 5 8 8 1 9 9 7 7 9 3 3 6 6 5 5 1 4 4 5 5 2 2 0 0 9 9		7 5 1 1 1 7 3 0 3 5 5 2 1 1 3 3 7 4 4 4 5 5 3 3 4 4 4 4 1 1 8 2 2 0 0 4	1 6 3 3 6 3 3 3 3 3 3 3 3 3 3 3 3 3 3 3	1 1 2 0 0 1 3 3 0 0 0 1 1 0 0 1 1 1 1 2 2 0 0 1 1 1 0 1 1 1 1	3 2 4 10 3 2 0 2 3 4 0 1 6 4 9 2 3 1 1 1 1 0 4 1 1 1 1 1 1 1 1 1 1 1 1 1 1		7 17 2 12 0 12 4 8 2 2 8 7 7 21 13 9 14 0 0 17 2 4 6 6 17 17 2 4 18 18 18 18 18 18 18 18 18 18 18 18 18	.213 .290 .288 .429 .241 .333 .250 .286 .154 .276 .292 .250 .273 .600 .326 .273 .325 .273 .250 .200 .294 .600 .294 .200 .294	1 0 0 0 0 0 0 0 0 0 0 0 0 0 0 0 0 0 0 0	0 0 0 0 0 0 0 0 0 0 0 0 0 0 0 0 0 0 0	2 1 1 0 0 0 1 1 1 0 0 0 0 0 0 0 0 0 1 1 0 0 0 1 0	
Susrez, J LAA 0 0 2.84 5 0 0 0 4 0 2 2 6.1 4 2 2 0 0 4 0 10 .174 1 0 0 (an, H LAA 0 0 2.700 1 0 0 0 0 0 0 0 0 0 0 2.4 2 2 1 0 1 0 0 0 .800 0 0 1	Buttrey, T Canning, G Canning, G Cishek, S Cishek, S Courra, J Courra, J Pennone, T Peters, D Quintana, J Reed, J Reyes, G Rivera, J Rodriguez, C Rowen, B	LAA	ess	0 0 1 2 0 0 0 0 0 0 0 0 0 0 0 0 0 0 0 0	0 0 1 0 0 0 0 0 0 0 0 1 1 1 1 1 3 0 0 0 1 1 0 0 0 0	3.12 3.86 6.75 14.54 3.52 0.00 3.12 6.14 4.50 4.50 4.50 7.41 3.12 6.14 40.50 12.19 12.00 9.82 4.15 54.00 0.00 0.00 3.12 4.50 12.19 9.82 4.50 12.19 9.82 4.50 12.19 9.82 4.50 13.32 4.50 13.50	4 7 7 5 5 7 1 8 8 5 5 5 100 6 10 1 4 4 4 4 6 6 6 1 1 8 7	4 0 0 0 0 0 0 0 0 0 0 0 0 0 0 0 0 0 0 0		0 0 0 0 0 0 0 0 0 0 1 1 0 0 0 0 0 0 0 0	0 1 0 1 4 0 4 4 1 1 0 0 0 0 1 1 2 0 0 0 0 1 1 1 2 0 0 0 0	0 0 0 0 0 0 0 0 0 0 0 0 0 0 0 0 0 0 0	0 1 0 0 0 0 0 0 0 0 0 0 0 0 0 0 0 1 1 0 0 1 1 0	3.2 17.1 17.1 14.2 4.1 1.0 8.2 2.0 2.0 9.1 7.0 17.0 17.0 19.0 11.3 19.0 4.1 1.0 1.0 1.0 1.0 1.0 1.0 1.0 1.0 1.0 1	2 13 9 17 7 7 1 1 8 8 8 4 4 2 2 1 1 5 8 8 8 1 9 9 7 7 9 9 3 3 6 6 5 5 1 5 1 5 1 5 1 5 1 5 1 5 1 5 1 5		7 5 1 1 1 7 3 0 3 5 5 2 1 1 1 3 7 4 4 5 5 5 3 4 4 1 1 8 2 2 0 0 4 2	1 6 3 3 3 3 3 3 3 3 3 3 3 3 3 3 3 3 3 3	1 1 2 0 0 1 1 3 3 0 0 0 1 1 0 0 1 1 0 1 1 1 1	3 2 4 10 3 2 0 2 3 4 0 1 6 4 9 2 3 1 1 1 1 0 4 1 1 0 1 1 0 1 1 1 1 0 1 1 1 1		7 17 2 0 12 4 8 2 2 2 8 7 21 13 9 9 14 0 0 17 2 4 6 6 6 6 1 1 1 2 4 0 0 1 1 1 1 1 1 1 1 1 1 1 1 1 1 1 1 1	.213 .290 .288 .429 .241 .333 .250 .154 .250 .143 .156 .276 .292 .250 .273 .353 .250 .326 .273 .353 .250 .200 .294 .667 .006 .006 .206 .206 .206 .206 .206 .206	1 0 0 0 0 0 0 0 0 0 0 0 0 0 0 0 1 1 2 0 0 1 1 0 0 0 0 1 1 0 0 0 1 1 0 0 0 0 1 1 0 0 0 0 1 1 0 0 0 0 1 1 0 0 0 0 1 1 0 0 0 0 1 1 0 0 0 0 1 1 0 0 0 0 1 1 0		2 1 1 0 0 0 0 0 0 0 0 0 0 0 0 0 0 1 1 0	
An, H LAA 0 0 27.00 1 0 0 0 0 0 0 0 0.2 4 2 2 1 0 1 0 0 .800 0 0 1	Buttrey, T Canning, G Chavez, J Cishek, S Cishek, S Cish	LAA	as	0 0 1 1 2 0 0 0 0 0 0 0 0 0 0 0 0 0 0 0	0 0 1 0 0 0 0 0 0 0 0 1 1 1 1 1 1 3 0 0 0 1 1 0 0 0 0	3.12 3.86 6.75 0.00 3.12 0.00 3.12 4.50 4.50 7.41 3.12 2.89 9.00 7.41 3.12 5.40 40.50 12.19 9.82 1.93 3.32 4.50 0.00 4.50 0.00 4.50 0.00 0.00 0.00	4 7 7 5 5 7 1 8 8 5 5 5 100 6 6 6 6 6 6 1 1 8 8 7 7	4 0 0 0 0 0 0 0 0 0 0 0 0 0 0 0 0 0 0 0		0 0 0 0 0 0 0 0 0 1 1 0 0 0 0 0 0 0 0 0	0 1 0 1 4 4 1 0 0 1 1 1 2 0 0 0 0 1 1 2 0 0 0 0 0 0	0 0 0 0 0 0 0 0 0 0 0 0 0 0 0 0 0 0 0	0 1 0 0 0 0 0 0 0 0 0 0 0 0 0 0 1 1 0	3.2 17.1 14.2 4.1 1.0 8.2 2.0 2.0 17.0 17.0 8.2 2.0 17.0 17.0 8.2 2.0 11.0 12.0 13.0 14.1 13.0 14.1 15.0 16.0 16.0 16.0 16.0 16.0 16.0 16.0 16	2 133 9 177 1 1 8 8 8 4 4 2 2 1 1 5 5 8 8 1 9 9 7 7 7 7 7 9 9 9 9 9 9 9 9 1 9 1 9		7 5 1 1 1 7 3 0 3 5 2 1 1 1 3 7 4 4 4 5 5 5 3 4 4 4 4 1 8 2 2 0 0 4 2 7	1 6 3 3 (1 1 1 1 1 1 1 1 1 1 1 1 1 1 1 1 1	1 1 1 2 0 0 1 1 0 1 1 1 0 1 1 1 1 1 1 1	3 2 4 10 3 2 0 2 3 4 0 1 6 4 9 2 3 3 1 1 1 0 4 1 1 1 0 1 1 1 1 1 1 1 1 1 1 1		7 17 2 0 12 4 8 2 2 2 8 7 21 13 9 14 0 0 17 2 4 6 6 2 2 4 4 0 0 1 1 1 1 1 1 1 1 1 1 1 1 1 1 1 1	.213 .290 .288 .429 .241 .333 .250 .154 .256 .276 .292 .250 .273 .326 .200 .200 .200 .200 .200 .200 .200 .2	1 0 0 0 0 0 0 0 0 0 0 0 0 0 1 1 0 0 0 0 1 1 0 0 0 0 1 1 0 0 0 0 1 1 0 0 0 0 1 1 0		2 1 1 0 0 0 0 0 0 0 0 0 0 0 0 0 0 0 0 0	
	Buttrey, T Canning, G Chavez, J Cishek, S Cishek, S Guerra, J Heaney, A McCurry, B Ohtani, S Pannone, T Peña, F Peters, D Quintana, J Reyes, G Rivera, J Reyes, G Rivera, J Sandoval, P Ssandoval, P Slegers, A	LAA LAA HOU LAA LAA LAA LAA LAA LAA LAA LAA LAA LA	es	0 0 1 1 2 0 0 0 0 0 0 0 0 0 0 0 0 0 0 0	0 0 1 0 0 0 0 0 0 0 0 1 1 1 1 1 1 3 0 0 0 1 1 0 0 0 0	3.12 3.86 6.75 0.00 3.12 2.35 4.50 4.50 2.89 9.90 9.00 7.41 3.12 4.15 12.19 12.00 12.19 3.32 4.15 5.4.00 0.00 4.50 3.32 4.50	4 7 7 5 5 5 7 7 1 1 8 8 7 7 3 2 2 2 8 8 5 5 100 6 6 10 4 4 4 4 6 6 6 1 1 1 8 7 7 7 5 5	4 0 0 0 0 0 0 0 0 0 0 0 0 0 0 0 0 0 0 0		00 0 0 0 0 0 0 0 0 0 0 0 0 0 0 0 0 0 0	0 1 0 1 4 4 1 0 0 1 1 1 1 2 0 0 0 1 1 2 0 0 0 1 1 0 0 0 0	0 0 0 0 0 0 0 0 0 0 0 0 0 0 0 0 0 0 0 0	0 1 0 0 0 0 0 0 0 0 0 0 0 0 0 0 0 1 1 1 0	3.2 17:1 14.2 4.1 1.0 8.2 2.0 9.1 7.0 17:0 8.2 2.0 17:0 18:0 19:0 19:0 19:0 19:0 19:0 19:0 19:0 19	2 133 9 177 1 1 8 8 8 4 4 2 2 1 1 5 5 8 8 1 9 9 7 7 7 7 7 9 9 9 9 9 9 9 1 1 5 1 5 1 1 5 1 2 0 0 0 0 9 1 0 0 0 9 1 0 0 0 9 1 0 0 0 0		7 5 1 1 1 7 3 0 3 5 5 2 1 1 3 7 4 4 4 5 5 5 3 4 4 4 4 1 8 2 2 0 4 2 7 0	1 6 6 3 3 6 6 6 7 3 3 3 3 5 5 5 6 6 7 5 7 5 7 5 7 5 7 5 7 5 7 5 7	1 1 1 2 0 0 1 1 0 0 0 0 1 1 0 0 0 0 0 0	3 2 4 100 3 2 00 2 3 3 4 00 11 66 4 9 9 2 3 1 1 100 1 1 1 1 0 0 1 1 1 1 1 1 1 1 1		7 17 2 0 12 4 8 2 2 2 8 7 21 13 9 14 0 0 17 2 4 4 0 0 13 13 9 14 15 16 17 17 17 18 18 18 18 18 18 18 18 18 18 18 18 18	.213 .290 .288 .429 .241 .333 .250 .154 .250 .276 .292 .250 .326 .273 .600 .326 .273 .250 .200 .294 .200 .294 .250 .200 .294 .250 .200 .294 .295 .295 .295 .295 .295 .295 .295 .295	1 0 0 0 0 0 0 0 0 0 0 0 0 0 0 1 0 0 0 1 0 0 0 1 0 0 0 1 0		2 1 1 0 0 0 1 1 1 0 0 0 0 0 0 0 0 0 0 0	
LAA 13 13 5.69 29 29 0 0 29 25 9 18 223.0 227 147 141 41 9 106 0 249 .261 16 1 13 9	Buttrey, T Canning, G Chavez, J Cishek, S Cishek, S Channon, T Peters, D Quintana, S Reed, J Reyes, G Rivera, J Rodriguez, C Rowen, B Sandoval, P Slegers, A Suarez, J	LAA LAA HOU LAA LAA LAA LAA LAA LAA LAA LAA LAA LA	es	0 0 1 1 2 0 0 0 0 0 0 0 0 0 0 0 0 0 0 0	0 0 1 0 0 0 0 0 0 0 0 1 1 1 1 1 1 3 0 0 0 0	3.12 3.86 4.50 4.50 4.50 4.50 4.50 4.50 7.41 5.40 40.50 1.20 9.82 1.93 4.15 54.00 0.00 0.00 3.38 3.38 3.86 0.284	4 7 7 5 5 7 7 1 1 8 8 7 7 3 2 2 2 8 8 5 5 100 6 6 10 1 4 4 4 4 6 6 6 6 1 1 8 7 7 7 5 5 5	4 0 0 0 0 0 0 0 0 0 0 0 0 0 0 0 0 0 0 0		00 0 0 0 0 0 0 0 0 0 0 0 0 0 0 0 0 0 0	0 1 0 1 4 4 1 0 0 1 1 1 2 0 0 0 1 1 2 0 0 0 1 1 0 0 0 0	0 0 0 0 0 0 0 0 0 0 0 0 0 0 0 0 0 0 0	0 1 0 0 0 0 0 0 0 0 0 0 0 0 0 0 0 0 1 1 0	3.2 17.1 14.2 4.1 1.0 8.2 2.0 9.1 17.0 17.0 17.0 8.2 19.0 19.0 19.0 19.0 19.0 19.0 19.0 19.0	2 133 9 9 7 7 1 1 8 8 8 4 4 2 2 1 1 1 5 8 8 1 9 9 3 3 1 5 5 2 2 0 9 9 4 4 1 1 1 3 3 4 4		7 5 1 7 3 0 0 3 5 2 1 1 1 3 7 4 4 4 5 5 5 3 4 4 4 4 1 8 2 2 0 4 2 7 7 0 2	1 6 6 6 6 6 6 6 6 6 6 6 6 6 6 6 6 6 6 6	1 1 2 0 0 1 1 3 3 0 0 0 0 1 1 1 1 2 0 0 1 1 1 1 1 1 1 1 1	3 2 4 10 3 2 0 0 2 3 4 0 0 1 6 4 9 9 2 3 1 1 10 0 1 1 1 9 1 4 1 4 1 1 1 1 1 1 1 1 1 1 1 1		7 17 2 12 0 12 4 8 8 2 2 8 7 7 11 3 9 14 0 0 17 2 4 6 6 2 2 4 6 6 1 1 0 1 0 1 1 1 1 1 1 1 1 1 1 1 1 1	.213 .290 .288 .429 .241 .333 .250 .154 .256 .276 .273 .353 .250 .273 .353 .250 .294 .667 .000 .294 .667 .294 .667 .294 .294 .294 .294 .294 .294 .294 .294	1 0 0 0 0 0 0 0 0 0 0 0 0 0 1 0 0 0 1 1 0 0 0 0 1 1 0 0 0 0 1 1 0 0 0 0 1 1 0 0 0 0 1 1 0 0 0 0 1 1 0		2 1 1 0 0 0 1 1 1 0 0 0 0 0 0 0 0 1 1 0	
	Buttrey, T Canning, G Chavez, J Cishek, S Cishek, S Guerra, J Heaney, A McCurry, B Ohtani, S Pannone, T Peña, F Peters, D Quintana, J Reyes, G Rivera, J Reyes, G Rivera, J Sandoval, P Ssandoval, P Slegers, A	LAA LAA HOU LAA HOU LAA LAA LAA LAA LAA LAA LAA LAA LAA LA		0 0 1 1 2 0 0 0 0 0 0 0 0 0 0 0 0 0 0 0	0 0 1 0 0 0 0 0 0 0 0 1 1 1 1 1 1 3 0 0 0 1 1 0 0 0 0	3.12 3.86 6.15 1.4.54 3.52 0.00 3.12 4.50 4.50 9.00 7.41 5.40 40.50 11.20 9.82 1.93 4.15 54.00 0.00 3.38 3.38 3.38 3.38 3.38 3.38 4.50 4.50 0.00 2.84 4.50	4 7 7 5 5 5 7 1 1 8 8 7 7 3 3 2 2 8 8 5 5 10 6 6 6 10 1 4 4 4 4 6 6 6 6 1 1 1 8 8 7 7 7 5 5 5 1 1	4 0 0 0 0 0 0 0 0 0 0 0 0 0 0 0 0 0 0 0		0 0 0 0 0 0 0 0 0 0 0 0 0 0 0 0 0 0 0	0 1 0 0 1 1 1 2 0 0 0 1 1 2 2 0 0 0 1 3 2 2 0 0 0 0 0 0 0 0 0 0 0 0 0 0 0 0 0	0 0 0 0 0 0 0 0 0 0 0 0 0 0 0 0 0 0 0	0 1 0 0 0 0 0 0 0 0 0 0 0 0 0 0 0 0 0 0	3.2 17.1 17.1 14.2 1.0 8.2 2.0 9.1 17.0 17.0 17.0 8.2 7.1 1.0 1.0 1.0 1.0 1.0 1.0 1.0 1.0 1.0 1	2 13 9 17 1 1 8 8 8 4 4 2 2 1 1 1 5 8 8 1 9 9 3 3 1 5 2 2 0 0 0 9 1 9 1 1 1 0 0 0 0 9 0 9 0 9 0 9		7 5 1 7 3 0 0 3 5 2 2 1 1 1 3 7 7 4 4 4 5 5 3 4 4 4 4 4 1 8 8 2 2 0 4 2 7 0 2 2 2	1 6 6 7 3 3 3 3 3 3 3 3 3 3 3 3 3 3 3 3 3	1 1 2 0 0 1 1 3 0 0 0 0 1 1 1 1 1 2 0 0 1 1 1 1 1 1 1 1	3 2 4 10 3 2 0 2 3 4 0 1 6 4 9 2 3 3 1 1 10 4 10 10 10 10 10 10 10 10 10 10 10 10 10		7 17 2 12 0 12 4 8 2 2 8 7 7 21 13 9 14 0 0 17 2 4 6 6 2 2 4 1 1 1 1 1 1 1 1 1 1 1 1 1 1 1 1 1	.213 .290 .288 .429 .241 .333 .250 .154 .256 .276 .292 .273 .360 .273 .353 .250 .294 .667 .294 .667 .294 .294 .313 .313 .313 .313 .313 .313 .313 .31	1 0 0 1 0 0 0 0 0 0 0 0 0 0 0 1 0 0 0 1 0 0 0 1 0 0 0 1 0 0 0 1 0		2 1 1 0 0 0 1 1 0 0 0 0 0 0 0 0 1 0	

SPRING TRAINING RECORDS & ATTENDANCE



Attendance 40.432 22.841 5.057 8,538 10,197

				(VER	SUS MAJOR LEAG	UE COMPETIT	TION ONLY)
Year	Won	Lost	Ties^	Pct.	Home Attendance	GAMES IN	N ANAHEIM ONLY
1961	7	10	-	.412	20,850	1966 —	Giants 9, Angels 5
1962	16	13	-	.552	22,546		Angels 6, Giants 5
1963 1964	18 14	10 13	-	.643 .519	25,808 27,343	1968 —	Mets 4, Angels 2 Angels 4, Giants 1
1965	9	14	-	.391	26,880	1969 —	Dodgers 4, Angels 2
1966	15	13	-	.536	27,307		A's 8, Angels 6
1967	11	14	-	.440	25,725	1970 —	Dodgers 4, Angels 2
1968	13	12	-	.520	28,462	4074	Dodgers 10, Angels 4
1969 1970	13 10	14 16	-	.481 .385	23,289 22,378	1971 — 1973 —	Angels 4, Dodgers 3 Angels 5, Dodgers 4
1971	9	15	-	.375	28,290	1973 —	Dodgers 5, Angels 1
1972	7	13	-	.350	23,956	1974 —	Angels 7, Dodgers 5
1973	9	13	-	.409	23,656	1975 —	Dodgers 9, Angels 2
1974	11	10	-	.524	24,388	4075	Dodgers 2, Angels 0
1975 1976	15 8	9	-	.625 .727	28,187 10,456	1976 — 1977 —	Angels 3, Dodgers 3 (rain Dodgers 5, Angels 0
1977	14	13	-	.519	29,485	13// —	Dodgers 10, Angels 3
1978	15	11	-	.577	32,946	1978 —	Angels 10, Dodgers 1
1979	14	11	-	.560	34,660	1979 —	Angels 7, Dodgers 4
1980	6	22	-	.214	35,875	1981 —	Dodgers 4, Angels 1
1981 1982	16 12	9 12	-	.640 .500	41,140 45,099	1982 —	Angels 6, Dodgers 5
1983	15	9	1	.625	50,421	1982 —	Dodgers 5, Angels 4 Angels 7, Dodgers 4
1984	13	12	Ō	.520	43,463	1303	Dodgers 4, Angels 2
1985	15	11	0	.577	48,102	1984 —	Dodgers 7, Angels 0
1986	15	14	0	.517	53,158	1985 —	Dodgers 1, Angels 0
1987 1988	15	15 14	0	.500	57,527	1986 —	Dodgers 9, Angels 7
1988	15 14	15	0	.517 .483	58,847 56,034	1986 —	Angels 10, Dodgers 8 Angels 1, Dodgers 0
1990	6	10	0	.375	14,324	1507	Angels 2, Dodgers 1
1991	13	15	0	.464	57,399	1988 —	Angels 6, Dodgers 1
1992	16	13	0	.552	55,983	1989 —	Dodgers 3, Angels 1
1993	14	16	0	.467	94,103	4000	Angels 8, Dodgers 7
1994 1995*	10 13	19 12	1	.345 .520	90,800 27,687	1990 — 1991 —	Dodgers 5, Angels 4 Dodgers 3, Angels 1
1995#	7	4	1	.636	9,782	1551	Angels 6, Dodgers 4
1996	21	10	1	.677	68,270	1992 —	Angels 1, Dodgers 0
1997	9	21	0	.300	50,544	1993 —	Angels 5, Dodgers 3
1998	16	15	1	.516	59,810	1004	Padres 6, Angels 4
1999 2000	13 14	15 16	0	.464 .467	62,610 59,291	1994 —	Angels 5, Dodgers 2 Angels 5, Dodgers 4
2001	15	19	0	.441	84,882	1995 —	*Angels 4, Dodgers 1
2002	17	15	1	.531	82,658		#Angels 7, Padres 7
2003	9	20	3	.310	96,114		#Angels 12, Padres 4
2004	19	13	1	.594	106,351	1996 —	Dodgers 6, Angels 2
2005 2006	21 18	11 11	1 2	.656 .621	106,690 94,739	1997 —	Angels 5, Dodgers 1 Angels 2, Dodgers 0
2007	19	14	0	.576	100,304	1998 —	Dodgers 8, Angels 1
2008	18	9	3	.667	118,191	1999 —	Dodgers 8, Angels 1
2009	24	7	1	.774	101,530	2000 —	Angels 6, Padres 4
2010	10	14	4	.417	106,553	2001 —	Angels 6, D-Backs 5
2011 2012	18 19	13 12	1 2	.581 .613	88,893 ★130,126	2002 —	Angels 4, Rockies 2
2012	10	20	4	.333	122,587	2003 —	Angels 8, Rockies 3 Dodgers 5, Angels 3
2014	19	11	2	.633	108,956	2003	Dodgers 6, Angels 5
2015	15	14	2	.517	111,672	2004 —	Angels 10, Dodgers 4
2016	19	8	6	.704	112,826		Angels 13, Dodgers 5
2017	19	13	-	.594	114,780	2005 —	Angels 8, Dodgers 3
2018 2019	13 15	20 16	4	.394 .484	105,781 111,857	2006 —	Angels 0, Dodgers 0 Angels 4, Dodgers 2
2020+	7	11	3	.389	50,366	2007 —	Angels 4, Dodgers 2
2021	13	13	3	.500	26,063	2008 —	Angels 2, Dodgers 2
							Angels 11, Padres 3
	pring Traini			ing Training		2009 —	Angels 5, Padres 4
	es snortene e Diablo Spi				mer Camp games	2010 — 2011 —	Angels 4, Dodgers 3 Angels 9, Padres 2
	did not begi					2011 -	Angels 5, Padres 2 Angels 5, Dodgers 1

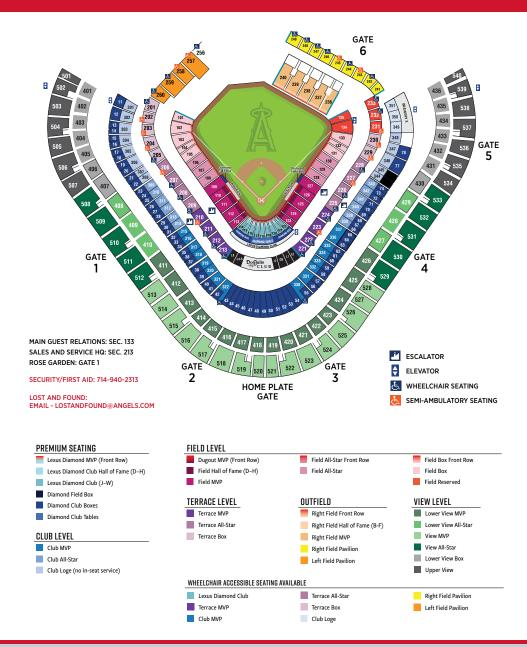
Single-Game Attendance Record, Tempe Diablo Stadium 9.765 Mar. 24, 2002, Angels 13, Giants 3





^{1,741} 18,600 15.620 21.857 16,308 19,137 24,634 25,589 18,265 n) 22.639 29.678 36,732 40,591 41,674 48.331 58.353 61.026 57,408 62,877 62,921 **★**62,968 37.888 61 538 42,273 61,272 41,511 45,795 58,874 47.555 59,090 43,011 55,983 46,768 15.534 47,735 21.221 22,452 1,770 1,294 42,038 31.897 18 647 39,541 28,405 16,281 14,872 12,765 12,201 30,501 37,082 43,281 39,368 43,619 43,481 43.267 43,777 38,863 40,468 30,609 40.368 28,017 27,779 Angels 12, Dodgers 3 2012 — 2013 — 33,111 Angels 2, Dodgers 1 **★**★44,717 2014 — Angels 6, Dodgers 2 43,553 2015 — Angels 3, Dodgers 2 34,932 Angels 6, Dodgers 0 Angels 8, Dodgers 1 39.143 2016 — 42.643 Angels 6, Cubs 4 32.056 2017 — Angels 3, Dodgers 2 31,465 Dodgers 3, Angels 1 35,141 2018 -Dodgers 4, Angels 2 36,149 2019 -Angels 8, Dodgers 4 38.031 Dodgers 8, Angels 7 +Padres 5, Angels 4 Angels 6, Dodgers 5 32,029 2020 -2021-* 1995 Spring Training I # 1995 Spring Training II + 2020 Summer Camp ★ Anaheim Stadium Freeway Series Attendance Record ** Angel Stadium Freeway Series Attendance Record

WELCOME TO ANGEL STADIUM



2022 GIVEAWAYS & EVENTS











LIVE LOOK-INS AND ANALYSIS









GO TO FINDMLBNETWORK.COM FOR CHANNEL NUMBER

© 2022 MLB. Major League Baseball trademarks and copyrights are used with permission of Major League Baseball. Visit MLB.com. Any other marks used herein are trademarks of their respective owners.

SEASON SCHEDULE



APRIL										
S	M	Ī	W	TH	F	SA				
					1	5				
LAD	4 LAD	5 LAD	6	7 minimiser	8	9				
6:05РМ	6:10PM	6:10рм		HOU 6:38pm	HOU 6:38pm	HOU 6:07PM				
10	11	12	13	14	15	16				
HOU 1:07pm	MIA 6:38pm	MIA 4:07pm		TEX 5:05PM	TEX 5:05pm	TEX 4:05pm				
17	18	19	50	21	55	23				
TEX 11:35AM	HOU 5:10PM	HOU 5:10PM	HOU 3:40pm		BAL 6:38pm	BAL 6:07PM				
24	25	26	27 /	28	29	30				
BAL 1:07pm	CLE 6:38pm	CLE 6:38pm	CLE 6:38pm	CLE 1:07pm	CWS 4:10pm	CWS 1:05PM				

			MAY			
S	M	T	W	TH	F	SA
1	5	3	4	5	6	7
CWS 11:10AM	CWS 11:10AM	BOS 4:10PM	BOS 4:10pm	BOS 10:35AM	WSH 6:38PM	WSH 6:07PM
8	9	10	11	12	13	14
WSH 1:07PM	TB 6:38pm	TB 6:38pm	TB 4:07pm		OAK 6:40pm	OAK DOUBLE HEADER
15	16	17	18	19	20 /	21
OAK 1:07pm	TEX 5:05PM	TEX 5:05PM	TEX 5:05PM		OAK 6:38pm	OAK 6:07pm
55	23	24	25	26	27	28
OAK 1:07PM		TEX 6:38PM	TEX 6:38pm	TOR 6:38pm	TOR 6:38pm	TOR 7:07PM
29	30	31				
TOR 1:07PM		NYY 4:08pm				

JUNE									
S	M	T	W	TH	F	SA			
			1	5	3	4			
			NYY	NYY	PHI	PHI			
5	6	7	4:05PM	4:05PM	4:05PM	4:15PM			
			_	_	_				
PHI 10:35AM	BOS 6:38pm	BOS 6:38pm	BOS 6:38pm	BOS 6:38PM	NYM 6:38pm	NYM 7:07PM			
12 /	13	14	15	16	17	18			
NYM		LAD	LAD	SEA	SEA	SEA			
1:07PM		7:10PM	7:10PM	7:10PM	7:10PM	DOUBLE HEADER			
19	50 \	21	55	23	24	25			
SEA	KC	KC	KC		SEA	SEA			
1:10PM	6:38PM	6:38PM	6:49pm	30	6:38PM	7:07рм			
SEA	cws	cws	cws						
1:07PM	6:38PM	6:38PM	6:38PM						

			JULY			
S	M	T	W	TH	F	SA
					1	5
					HOU 5:10pm	HOU 1:10pm
3	4	5	6	7	8	9
HOU 11:10AM		MIA 3:40pm	MIA 3:40pm	BAL 4:05pm	BAL 4:05pm	BAL 1:05pm
10 11:10AM	11	12 / STATE	13	14	15	16 /
BAL 10:35AM		HOU 6:38pm	HOU 6:38pm	HOU 5:07PM	LAD 6:38PM	LAD 7:07pm
17	18	19	20	21	55	23
	ALL	-STAR BI	REAK		ATL 4:20pm	ATL 4:20pm
24 ATL	25	26	27	28	29	30 /
10:35AM TEX 1:07PM 3	KC 5:10pm	KC 5:10pm	KC 11:10AM	TEX 6:38pm	TEX 6:38pm	TEX 6:07PM

AUGUST									
S	M	Ī	W	TH	F	SA			
	1	5	3	4	5	6			
		OAK 6:38pm	OAK 6:38PM	OAK 1:07PM	SEA 7:10PM	SEA DOUBLE HEADER			
7	8	9	10	11	12	13			
SEA 1:10pm	OAK 6:40pm	OAK 6:40pm	OAK 12:37pm		MIN 6:38pm	MIN 6:07pm			
14	15	16	17	18	19	50			
MIN 1:07pm	SEA 6:38pm	SEA 6:38pm	SEA 1:07PM		DET 4:10pm	DET 10:10AM			
21	55	23	24	25	56	27			
DET 10:40AM	ТВ 4:10рм	TB 4:10pm	TB 4:10pm	TB 10:10AM	TOR 4:07PM	TOR 12:07PM			
28	29	30	31						
TOR 10:37AM	NYY 6:38PM	NYY 6:38pm	NYY 6:38PM						

SEPTEMBER / OCTOBER										
S	M	T	W	TH	F	SA				
				1	2	3				
					HOU 6:38pm	HOU 6:07PM				
4	5	6	1	8	9	10				
HOU 1:07PM	DET 6:38pm	DET 6:38pm	DET 1:07PM		HOU 5:10pm	HOU 4:15pm				
1:07PM	12	13	14	15	16	17 /				
HOU 11:10AM	CLE 3:10PM	CLE 3:10pm	CLE 10:10AM		SEA 6:38PM	SEA 6:07PM				
18	19	20	21	22	23	24				
SEA 1:07PM	SEA 1:07PM	TEX 5:05pm	TEX 5:05PM	TEX 11:05AM	MIN 5:10pm	MIN 4:10pm				
25	26	27	28	29	30 /					
IVIIN 11:10am		OAK 6:38pm	OAK 6:38pm	OAK 6:38pm	TEX 6:38pm	TEX 6:07PM				
5	3	4	5							
TEX 1:07PM	OAK	OAK	OAK							

HOME **AWAY**

*ALL GAMES AND TIMES ARE SUBJECT TO CHANGE





angels.com

LISTEN AND WATCH



Sally SPORTS WEST

HOME OF ANGELS BASEBALL