

GAME NOTES

NORTHWEST ARKANSAS NATURALS

3000 GENE GEORGE BLVD • SPRINGDALE, AR 72762 • PH: 479.927.4900 • FAX: 479.756.8088

WWW.NWANATURALS.COM f /NATURALS O NWANATURALS @NWANATURALS

NORTHWEST ARKANSAS NATURALS (31-33) vs. SPRINGFIELD CARDINALS (27-38)



Thursday, June 23rd, 2022 • 7:05 PM (CT) First Pitch • Arvest Ballpark • Springdale, Arkansas

Game 65 of 138 • Home Game 32 of 68 • Home Record: 12-19 • Night Game Record: 23-27 • North Division Record: 18-22

Streak: L2 • Last 5: 2-3 • Last 10: 6-4 • Road Record: 19-14 • Day Game Record: 8-6 • South Division Record: 13-11

Listen: www.milb.com/northwest-arkansas/fans/audio-listen-live • Watch: MiLB.tv



UPCOMING GAMES & PITCHING PROBABLES

Friday, June 24, 2022	SPRINGFIELD	7:05 p.m. CT	LHP Angel Zerpa (1-4, 4.34 ERA) vs. RHP Michael McGreevy (2-2, 4.78 ERA)
Saturday, June 25, 2022	SPRINGFIELD	6:05 p.m. CT	LHP Anthony Veneziano (4-4, 5.46 ERA) vs. RHP Gordon Graceffo (2-1, 2.73 ERA)
Sunday, June 26, 2022	SPRINGFIELD	2:05 p.m. CT	RHP Noah Murdock (0-1, 6.23 ERA) vs. RHP Kyle Leahy (3-6, 6.65 ERA)

BY THE NUMBERS (Underline Indicates MILB Leader) (Bold Indicates Double-A Leader) (Italics Indicates Double-A Worst)									
N				- 25	N				~
.262 (5th)	<	AVG		.241 (9th)	5.29 (6th)	<	ERA		5.38 (7th)
382 (2nd)	<	R		348 (6th)	1.53 (7th)		WHIP	>	1.48 (6th)
575 (4th)	<	Н		521 (7th)	.256 (7th)	<	AVG		.271 (8th)
70 (8th)		HR	>	79 (5th)	564.1 (6th)		IP	>	572.0 (1st)
273 (5th)		BB	>	316 (2nd)	554 (7th)	<	Н		605 (8th)
587 (^T 5th)	<	K		616 (9th)	361 (6th)	<	R		386 (7th)
90 (2nd)	<	SB		53 (8th)	76 (T7th)	<	HR		80 (9th)
.350 (6th)	<	OBP		.347 (7th)	310 (9th)		BB	>	243 (2nd)
.424 (5th)	<	SLG		.402 (9th)	589 (6th)	<	K		572 (8th)
.774 (6th)	<	OPS		.749 (9th)	5 (T1st)	<	SHO		3 (T6th)

SERIES HISTORY

NWA ALL-TIME vs. Cardinals	219-198 (.525)
NWA ALL-TIME in Springdale	127-77 (.623)
NWA ALL-TIME in Springfield	92-121 (.432)

2022 vs. Cardinals	. 5-6 (.455)
2022 in Springdale	
2022 in Springfield	. 5-4 (.556)

DATE	H/R	SCORE	WIN	LOSS	SAVE
4/8/22	R	W, 11-8	Á. Sotillet	G. Black	-
4/9/22	R	L,14-11	J. Quezada	A. Veneziano	F. Pacheco
4/10/22	R	L,10-5	M. Brettell	Á. Zerpa	-
5/3/22	R	L,12-5	D. Roach	A. Veneziano	-
5/4/22	R	W, 13-3	M. Martinez	K. Leahy	-
5/5/22	R	W, 9-6	Y. Del Rosario	G. Black	W. Pennington
5/6/22	R	L, 2-1	T. Pike	H. Capps	F. Pacheco
5/7/22	R	W, 9-6	D. Parrish	C. Lunn	-
5/8/22	R	W, 9-5	W. Pennington	F. Pacheco	-
6/21/22	Н	L, 5-3	G. Back	D. Biasi	R. Loutos
6/22/22	Н	L, 9-6	G. Williams	W. Klein	-
6/23/22	Н				
6/24/22	Н				
6/25/22	Н				
6/26/22	Н				
7/22/22	Н				
7/23/22	Н				
7/24/22	Н				
8/23/22	Н				
8/24/22	Н				
8/25/22	Н				
8/26/22	Н				
8/27/22	Н				
8/28/22	Н				

NATURALS PR DEPARTMENT • NATURALSPR@GMAIL.COM

Dustin Dethlefs — *Director, Marketing & PR* — <u>dustin@nwanaturals.com</u>
Nicholas Badders — *Broadcaster/Media Relations/Baseball Ops* — <u>nicholas@nwanaturals.com</u>
Adam Annaratone — *Creative Services Coordinator* — <u>adam@nwanaturals.com</u>
Kelsey Chanler — *Marketing and Creative Services Assistant* — <u>kelsey@nwanaturals.com</u>

YE	ST	ER	DA	Y'S	G	AN	۱E	

			,	7	,	U		0		n			LU
Springfield	1	0	0	0	1	5	1	1	0	9	11	2	11
NW Arkansas	0	0	3	1	1	0	0	0	1	6	11	2	9
Win: Garrett Williams (1-2)	Loss: Will Klein (1-1)					:	Save:	None					

SPRINGDALE, AR — For the second straight game, the Northwest Arkansas Naturals put the tying run on first and brought the winning run to the plate in the ninth inning, but could not close the gap, falling to the Springfield Cardinals 9-6.

- After falling behind in the first, the Naturals jumped ahead in the third inning, on an RBI single from Nick Loftin
 and two-run homer from Tyler Gentry, at the time pushing the score to 3-1.
- Seuly Matias homered to lead off the fourth, his team-best 11th of the season, then Logan Porter brought
 home Gentry on a fielder's choice in the fifth inning, taking back a run the Cardinals scored in the top of the fifth.
- Springfield took the lead for good in the sixth inning, tagging a pair of Naturals relievers for five runs, then adding
 insurance runs in the seventh and eighth.
- Northwest Arkansas made the game close in the ninth inning, loading the bases on three straight singles, then
 scoring a run on a hit batter, but could not push across any further runs, falling by three and leaving the tying run
 on first for the second straight game.
- Loftin led the way with a three-hit game, while Gentry, Robbie Glendinning and Tucker Bradley each
 contributed two-hit efforts.
- Walter Pennington made the first start of his professional career, pitching 3.0 innings with a career-high 58
 pitches ... after allowing a run in the first, he faced the minimum over the last two innings, striking out three.

Naturals Hitting Leaders

GAMES	Maikel Garcia (61)
AT-BATS	* Maikel Garcia (249)
RUNS	Maikel Garcia (46)
HITS	Maikel Garcia (73)
TOTAL BASES	Michael Massey (109)
DOUBLES	Maikel Garcia (18)
TRIPLES	Tucker Bradley (3)
HOME RUNS	Seuly Matias (11)
RUNS BATTED IN	Michael Massey (48)
WALKS	Maikel Garcia (36)
STRIKEOUTS	Robbie Glendinning (78)
	Maikel Garcia (22)
BATTING AVERAGE	Logan Porter (.331)
	Logan Porter (.469)
SLUGGING %	Logan Porter (.539)
OPS	Logan Porter (1.008)

NATURALS PITCHING LEADERS

WINS	Five Tied (4)
LOSSES	Alec Marsh (5)
ERA	Drew Parrish (2.13)
GAMES	Del Rosario & Dipoto (20)
STARTS	Marsh & Veneziano (12)
COMPLETE GAMES	Anthony Veneziano (1)
GAMES FINISHED	Jonah Dipoto (13)
	Three Tied (2)
INNINGS	Anthony Veneziano (56.0)
HITS	Alec Marsh (56)
	Alec Marsh (43)
EARNED RUNS	Alec Marsh (41)
HOME RUNS	Alec Marsh (12)
HIT BATTERS	Parrish & Phillips (5)
WALKS	Anthony Veneziano (32)
STRIKEOUTS	Alec Marsh (83)

*INDICATES LEAGUE LEADER // ^ INDICATES DOUBLE-A LEADER

THIS DAY IN NATURALS HISTORY

The Naturals are 3-8 all-time when playing on June 23

On <u>June 23, 2021</u>, the Northwest Arkansas Naturals used a late rally to beat the Arkansas Travelers, 5-2 at Arvest Ballpark. After the Travs scored runs in the second and third innings, starter **Drew Parrish** and relievers **Stephen Woods Jr.** and **Josh Dye** combined to hold Arkansas scoreless through the end of the game, with the bullpen allowing just one hit and one walk. Center fielder **Dairon Blanco** stole three bases in the game, singling and stealing second base in the fifth inning, then walking and stealing second and third in the eighth. First baseman **Nick Pratto co**ntributed a two-hit effort with a double and triple, while right fielder **Rudy Martin** went 2-for-3 with a two-run homer in the seventh, which at the time broke the 2-2 tie.

HOME/AWAY	
Home Games	12-19
Away Games	19-14
TIME OF DAY	
Night Games	23-27
Day Games	8-6

<u>MONTH</u>	
April	9-11
May	13-12

May	13-12
June	
July	
August	
Sentember	

OPPONENT

V3. AIIIaiiii	ر-ر.
vs. Arkansas	.5-7
vs. Corpus Christi	.2-4
vs. Frisco	.4-2
vs. Midland	.4-2
vs. San Antonio	
vs. Springfield	.5-6

vs. Wichita DAY OF THE WEEK

on Sunday ...

vs. Tulsa

UII WUIIUdy	
on Tuesday	4
on Wednesday	
on Thursday	
on Friday	
on Saturday	6

THIS HOMESTAND

Record	3-5
Feam Batting Average	(.231)
Home Runs	6
Runs/Runs Per Game	38/4.75
「eam ERA	6.13
Strikeouts	69
Saves/Opportunities	0/2

This Week In Naturals Baseball Monday

6/21 VS. SPRINGFIELD L, 5-3

TUESDAY

6/22 VS. SPRINGFIELD L, 9-6

WEDNESDAY

6/23 VS. SPRINGFIELD 7:05 PM

THURSDAY

6/24VS. SPRINGFIELD
7:05 PM

FRIDAY

6/25 VS. SPRINGFIELD 6:05 PM

SATURDAY

6/26 VS. SPRINGFIELD 2:05 PM

SUNDAY

FOLLOW THE LEADER

Manager Chris Widger enters his first season at the helm of the Naturals, after previous stops in Advanced Rookie Burlington (2019) and High-A Quad Cities (2021) managing Royals affiliates.

- 16 of the Naturals' 28 active players played for Widger with the Quad Cities River Bandits last season.
- 8 of the Naturals' 28 active players played under Widger with the Burlington Royals, then in Ouad Cities and now in Northwest Arkansas: **Dante Biasi**. Jonah Dipoto, Maikel Garcia, Jake Means, Noah Murdock, Zack Phillips, Logan Porter and John Rave.

EXTREME ENDS OF THE SPECTRUM

When looking at the Naturals' numbers one game to the next, it appears rather black and white with what leads to a win or loss.

- When scoring seven runs or more, the Naturals are 25-2, while when scoring six runs or less, just 6-31.
- The Naturals are 19-7 when recording 10 hits or more, but when they get nine hits or less, are just 12-26.
- The Naturals are 29-10 when out-hitting their opponent or hits are tied, but 2-23 when out-hit by their opponent.
- When the Naturals score first, they are 20-10, whereas 11-23 when the opponent scores first.

ONE RUN GOES A LONG WAY

The Naturals are 3-13 in one-run games this season, meaning 13 of their 33 losses this season have been decided by just one run.

- Nine of the Naturals' last 19 losses have been by just a run.
- The Naturals have had the winning run at the plate in eight losses this season (six one-run losses) and had the tying run at the plate or on base in 15 losses this season (including 10 of their one-run losses).

RIGHT WHERE THEY BELONG

The Northwest Arkansas Naturals have generally hovered around .500 for most of the season, with the loss yesterday bringing the team down to two games under .500 with a 31-33 record ... the Naturals have been at or within a game of .500 after 40 of 64 games this season (62.5%).

- The team has peaked at two games above .500, at a 15 13 record after the game May 10, but with a low-point of four games under .500 on two
- After 14 of 64 games this season, the Naturals have ended the day with an even .500 record.
- After 26 of 64 games this season, the Naturals have ended the day within a game of .500, either one game over or under.

Yo, You Wanna See Some Real Speed?

Through 64 games, the Naturals have stolen 90 bases in 106 attempts (average 1.51 steals/game, 84.91% success rate).

- 90 steals ranks second in the Texas League, fourth in Double-A and 22nd in the Minors.
- Maikel Garcia's 20 steals (in 22 attempts) ranks fourth in the Texas League and tied eighth in all of Double-A.
- The Naturals have pulled off a double steal 12 times, meaning 24 of 87 steals this year (27.6%) have come on a double-steal.
- The Naturals have stolen at least one base in 42 of 64 games this season, including 24 games with two or more steals, with three occasions where the team has stolen five bases, with perfect 5-for-5 steal efforts as a club on 5/13 vs. Wichita and 5/21 @ Arkansas.

GAR-SEE YA ON BASE

Shortstop Maikel Garcia has reached base in 54 of the 61 games he has played in this season, reaching base multiple times on 36 occasions, including a team-best 20 multi-hit games.

- In 289 plate appearances, the Venezuelan has reached base 107 times (73 hits + 36 walks), for a .380 on-base percentage.
- Garcia has walked 36 times and struck out 47 times, a 0.77 K/BB rate.
- The shortstop places among the Texas League leaders in several categories, ranking tied third in hits (73), and stolen bases (22), tied fourth in doubles (18) and tied eighth in runs scored (46) ... he ranks among the Double-A leaders in hits (tied fifth), steals (tied fifth), doubles (tied seventh) and runs scored (tied ninth).
- Maikel's 18 doubles lead all Royals Minor League hitters ... he is tied for the organization lead with 18 doubles and ranks 2nd in hits (73), runs scored (36) and steals (22).
- His 14-game hitting streak between April 27 and May 12 is the longest on the Naturals this year, tied for the 15th-longest in club history and tied for the second-longest in the Texas League this season ... in those 14 games, he hit .397 (23-for-58) with six doubles and a .970 OPS.

Pushin P(orter)

Catcher Logan Porter has quietly flown under the radar as one of the top hitters in the Royals system so far in 2022.

- Among full-season Minor League hitters, Porter ranks third in on-base percentage (.469) ... he places second among Double-A hitters in OBP, seventh in batting average (.331) and OPS (1.008) ... in the Texas League, he is second in OBP, fifth in OPS, seventh in batting average and 10th in slugging percentage (.539).
- Among qualified Royals minor league hitters, Porter has the highest batting average, on-base percentage and OPS and ranks third in slugging percentage behind Omaha's Vinnie Pasquantino (.581) ... his 35 walks are tied for second in the system, trailing teammate Maikel Garcia's 36.
- Porter has reached base in 43 of 46 games he's played this season, with hits in 31 of 46 and 17 multi-hit games, nine of which came in May.
- In the month of June, Porter is hitting .362 (17-for-447 with three home runs and 10 runs batted in, along with a 1.197 OPS. His batting average this month ranks seventh in the Texas League, while his OPS ranks as the third-highest.
- In the month of May, Porter hit .343 (24-for-70) with a team-best 1.017 OPS and he had drove in 13 runs with 11 walks.

Tyler, the Creator (Of Runs)

Since joining the Naturals at the start of last week from High-A Quad Cities, outfielder Tyler Gentry has not skipped a beat from his hot start with the

- Through his first five games with the Naturals, Gentry is hitting .276 (8for-29) with five extra base hits (two doubles, three home runs) and seven runs batted in ... his five RBI last week were tied for the team lead.
- Gentry ranks as one of best hitters in the Royals' system this season, ranking second among qualified hitters in the organization in batting average (.325), on-base percentage (.418), slugging percentage (.481) and OPS (.959), trailing teammate Logan Porter in every category except, slugging percentage, where he trails Vinnie Pasquantino and in front of Porter.
- While he played in just 10 games in April, the 2020 Draft Pick had a ridiculous start to the season, hitting .471 (16-for-34) with five extrabase hits and seven runs batted in for Quad Cities ... he had hits in his last seven games with the River Bandits before being promoted to Northwest Arkansas, each of his first seven games in the month of June.

	Numerical Quic	:k Ros	TER
#	PLAYER	POS	B/T
1	Rave, John	0F	L/L
2 3 4 7	Cropley, Tyler	C	R/R
3	Rivero, Sebastian	C	R/R
4	Grotjohn, Ryan	INF/OF	L/R
	Bewley, Brhet	INF/OF	R/R
8	Garcia, Maikel	INF	R/R
9	Means, Jake	INF	R/R
11	Porter, Logan	C	R/R
12	Bradley, Tucker	0F	L/L
13	Loftin, Nick	INF/OF	R/R
14	Capps, Holden	LHP	R/L
15	Marsh, Alec	RHP	R/R
16	Glendinning, Robbie	INF	R/R
17	Phillips, Zack	LHP	L/L
19	Gentry, Tyler	0F	R/R
21	Lacy, Asa (7-IL)	LHP	L/L
22	Woods Jr., Stephen	RHP	R/R
25	Matias, Seuly	0F	R/R
26	Martinez, Marcelo	LHP	L/L
27	Pennington, Walter	LHP	L/L
28	Brentz, Jake (ML REHAB)	LHP	L/L
29	Murdock, Noah	RHP	R/R
32	Veneziano, Anthony	LHP	L/L
33	Klein, Will	RHP	R/R
35	Webb, Nathan (7-IL)	RHP	R/R
38	Biasi, Daņte	LHP	L/L
39	Sotillet, Ándres	RHP	R/R
41	Haake, Zach (7-IL)	RHP	R/R
44	Stupienski, Gavin (DEV)	INF/C	L/R
45	Del Rosario, Yefri	RHP	R/R
51	Chamberlain, Christian	LHP	L/L
55	Dipoto, Jonah	RHP	R/R

ALPHABETICAL QUICK ROSTER

#	PLAYER	POS	B/T
7	Bewley, Brhet	INF/OF	R/R
38	Biasi, Dante	LHP	L/L
28	Brentz, Jake (ML REHAB)	LHP	L/L
12	Bradley, Tucker	0F	L/L
14	Capps, Holden	LHP	R/L
51	Chamberlain, Christian	LHP	L/L
2	Cropley, Tyler	C	R/R
45	Del Rosario, Yefri	RHP	R/R
55	Dipoto, Jonah	RHP	R/R
8	Garcia, Maikel	INF	R/R
19	Gentry, Tyler	0F	R/R
16	Glendinning, Robbie	INF	R/R
4	Grotjohn, Ryan	INF/OF	L/R
41	Haake, Zach (7-IL)	RHP	R/R
33	Klein, Will	RHP	R/R
21	Lacy, Asa (7-IL)	LHP	L/L
13	Loftin, Nick	INF/OF	R/R
15	Marsh, Alec	RHP	R/R
26	Martinez, Marcelo	LHP	L/L
25	Matias, Seuly	0F	R/R
9	Means, Jake	INF	R/R
29	Murdock, Noah	RHP	R/R
27	Pennington, Walter	LHP	L/L
17	Phillips, Zack	LHP	L/L
11	Porter, Logan	C	R/R
1	Rave, John	0F	L/L
3	Rivero, Sebastian	C	R/R
39	Sotillet, Ándres	RHP	R/R
44	Stupienski, Gavin (DEV)	INF/C	L/R
32	Veneziano, Anthony	LHP	L/L
35	Webb, Nathan (7-IĹ)	RHP	R/R
22	Woods Jr., Stephen	RHP	R/R

Batti	NG
LEFTIES	4
RIGHTIES	8
SWITCH	0
Рітсн	ING
PITCH	
	8

PRO-NUN-SEE-AY-SHUNS

4 RYAN GROTJOHN (GROET-john) 21 ASA LACY (AY-suh)

41 ZACH HAAKE (hockey)

7 BRHET BEWLEY (Brett Bew-lee)

8 MAIKEL GARCIA (my-KELL gar-SEE-uh)

32 ANTHONY VENEZIANO (va-neez-ee-ah-no) 38 DANTE BIASI (bee-AH-zee)

45 YEFRI DEL ROSARIO (Jeffry)

53 ÁNGEL ZERPA (AHN-hel SAIR-pah)

25 SEULY MATIAS (soo-lee mah-TEE-as)

39 ÁNDRES SOTILLET (ahn-DRACE soh-tee-YAY)

55 JONAH DIPOTO (dih-POH-to)

NATURALS HARDWARE SHELF

Players of the Month

⋆ TBD

Pitchers of the Month (1)

May: LHP Drew Parrish ... started five games and went 3-1 with a 0.59 ERA (2 ER in 30.2 IP) ... only allowed 15 chits and four walks, while striking out 29 opposing hitters ... among qualified Texas League pitchers, threw the most pinnings and had the lowest ERA and WHIP (0.62), while holding opponents to a .144 average.

Players of the Week (2)

- April 25 to May 1: 2B Michael Massey ... hit .417 (10-for-28) across six games with a league-best 19 total bases and nine runs batted in, while tied for the Texas League lead with 10 hits. His 1.221 OPS ranked third among players with at least 20 at-bats, while his .417 average tied for second among that same group.
- May 23 to May 29: 2B Michael Massey ... hit a league-best .481 (13-for-27) across six games in Midland, while tied for the league lead with 19 total bases. He drove in nine runs as well, doubling three times with one home run, a go-ahead grand slam on May 24 and collected multiple hits in each of the first five games of the series.

Pitchers of the Week (3)

- May 2 to May 8: LHP Drew Parrish ... threw 7.0 scoreless innings on May 7 @ Springfield ... held the Cardinals to just two hits and one walk while striking out four. He retired the first eight he faced and the final five, with five 1-2-3 frames.
- May 9 to May 15: LHP Drew Parrish ... threw 7.0 scoreless innings on May 13 vs. Wichita ... held the Wind Surge to just three hits and no walks while striking out nine. Between the second and sixth innings, he retired 13 straight batters, retiring the side 1-2-3 in the first inning, as well as the third through sixth.
- June 6 to June 12: LHP Anthony Veneziano ... threw 7.0 scoreless innings in a complete-game shutout on June 9 @ Tulsa ... held the Drillers to just three hits and one walk while striking out five, on 79 pitches. Retired the final eight hitters he faced and 11 of the last 12, only needing five pitches for a 1-2-3 seventh inning to end the night.

TOOLSY TEAM

Five Naturals players were listed in *Baseball America*'s 2022 Best Tools Survey of the Kansas City Royals' organization.

- CF Nick Loftin is rated as having the "Best Strike-Zone Discipline" in the system.
- SS **Maikel Garcia** is rated as having the <u>"Best Infield Arm"</u> in the syste2m.
- RF **Seuly Matias** is rated as having the <u>"Best Outfield Arm"</u> in the system.
- LHP Asa Lacy is rated as having the <u>"Best Slider"</u> in the system.
- C Sebastian Rivero is rated as being the <u>"Best Defensive Catcher"</u> in the system.
- LHP **Ángel Zerpa** is rated as having the <u>"Best Control"</u> in the system.

Quick Facts								
Founded	2008							
Colors	Navy Blue, Burgundy, Gold and White							
	Texas League (Since 2008)							
	Rich Entertainment Group							
General Manager	Justin Cole (9th Season)							
Home Ballpark (Capacity)	Arvest Ballpark (7,350, 6,500 seats)							
	LF- 327 LCF- 377 CF- 400 RCF- 378 RF- 325							
Wall Heights	LF-LCF: 9 feet CF: 11 feet RCF-RF: 9 feet							

Roster Breakdown										
Age 190	Native of Australia1									
Age 200	Native of Dominican Republic2									
Age 210	Native of Mexico1									
Age 225	Native of United States25									
Age 237	Native of Venezuela3									
Age 247	Acquired by Royals via Free Agency11									
	(International)									
Age 264	Acquired by Royals via Trade1									
Age 273	Acquired by Royals via First Year Player Draft17									
Age 281	(High School)									
	(2nd Year/College)0 (Rounds 6-10)5 (2019 Draft)8									
Average Age 24 Years 103 Days	(3rd Year/College) 12 (Rounds 11-20) (2020 Draft)									
	(4th+ Year/College)4 (Rounds 21-40)5 (2021 Draft)0									

ROYALS TOP-30 PROSPECTS (RANKING ACCORDING TO MLB PIPELINE)

		•	
#	PLAYERS (Position)	OVERALL RANKING	BASEBALL AMERICA RANKING
2	Asa Lacy (LHP) (IL)	66th Overall /4th LHP	Royals 5th / 9th LHP
4	Nick Loftin (OF)		Royals 12 th
9	Alec Marsh (RHP)		Royals 14 th
10	Ángel Zerpa (LHP)		Royals 24th
14	Anthony Veneziano (LHP)		Royals 30 th
16	Will Klein (RHP)		Royals 22 nd
18	Maikel Garcia (SS)		Royals 15 th
20	Noah Murdock (RHP)		Royals 26 th
24	Tyler Gentry (OF)		-
26	Nathan Webb (RHP) (IL)		-
27	Christian Chamberlain (LHP)		-
_	Yefri Del Rosario (RHP)		Royals 25 th



Naturals In-Season Birthdays

APRIL (3) 4/14 – Walter Pennington (24) 4/14 – Jake Means (26) 4/25 – Ryan Grotjohn (27) MAY (5) 5/6 – Tucker Bradley (24) 5/7 – Derrick Lewis (46) 5/14 – Alec Marsh (24) 5/14 – Christian Colón (33) 5/21 – Chris Widger (51) JUNE (2) 6/2 – Asa Lacy (23) 6/10 – Stephen Woods Jr. (27) **JULY (3)**7/11 — Zack Phillips (24)
7/12 — Logan Porter (27)
7/20 — Christian Chamberlain (23)

AUGUST (2) 8/20 – Noah Murdock (24) 8/20 – Nathan Webb (25) SEPTEMBER (6) 9/1 — Anthony Veneziano (25) 9/3 — Jonah Dipoto (26) 9/4 — Seuly Matias (24)

9/23 — Yefri Del Rosario (23) 9/25 — Nick Loftin (24)

9/27 - Ángel Zerpa (23)



2022 BREAKING ROSTER

Pitchers (16): LHP Dante Biasi, LHP Holden Capps, RHP Christian Cosby, RHP Yefri Del Rosario, RHP Jonah Dipoto, RHP Zach Haake, LHP Asa Lacy, RHP Alec Marsh, LHP Drew Parrish, LHP Zack Phillips, RHP Ándres Sotillet, LHP Anthony Veneziano, RHP Nathan Webb, RHP Zach Willeman, RHP Stephen Woods Jr. and LHP Ángel Zerpa.

Catchers (3): Tyler Cropley, Sebastian Rivero, Logan Porter

Infielders (7): Nathan Eaton, Maikel Garcia, Robbie Glendinning, Ryan Grotjohn, Michael Massey, Jake Means, Gavin Stupienski Outfielders (4): Tucker Bradley, Nick Loftin, Seuly Matias, John Rave

4/4	Kansas City Royals announce Breaking Roster
4/8	LHP Holden Capps placed on the development list
	INF Gavin Stupienski placed on the development list
4/12	RHP Nate Webb placed on the 7-day injured list
4/16	LHP Holden Capps activated from the development list
4/19	C Tyler Cropley placed on the 7-day injured list
	RHP Christian Cosby placed on the 7-day injured list
	INF Gavin Stupienski activated from the development list
4/21	LHP Walter Pennington transferred to Northwest Arkansas (AA) from Quad Cities (A+)
4/23	RHP Zach Haake placed on the 7-day injured list
4/23	
	RHP Patrick Halligan transferred to Northwest Arkansas (AA) from Columbia (A)
4/26	RHP Patrick Halligan transferred to Quad Cities (A+) from Northwest Arkansas (AA)
4/28	RHP Ándres Sotillet transferred to Omaha (AAA) from Northwest Arkansas (AA)
5/3	INF Ryan Grotjohn placed on the Development List
	INF Brhet Bewley activated from the Quad Cities Injured List and transferred to Northwest Arkansas (AA)
	LHP Patrick Smith transferred to Northwest Arkansas (AA) from Quad Cities (A+)
	LHP Marcelo Martinez transferred to Northwest Arkansas (AA) from Omaha (AAA)
F /O	
5/8	C Sebastian Rivero recalled by Kansas City (MLB) from Northwest Arkansas (AA)
5/9	C Sebastian Rivero optioned to Northwest Arkansas (AA)
	C Sebastian Rivero recalled by Kansas City (MLB) from Northwest Arkansas (AA)
5/10	LHP Asa Lacy placed on the 7-day injured list
	INF Ryan Grotjohn activated from the Development List
5/13	C Sebastian Rivero optioned to Northwest Arkansas (AA)
5/14	LHP Patrick Smith placed on the Development List
J/ 1 T	RHP Will Klein activated from the 7-day injured list
E /17	
5/17	C Sebastian Rivero recalled by Kansas City (MLB) from Northwest Arkansas (AA)
5/21	LHP Marcelo Martinez transferred to Omaha (AAA) from Northwest Arkansas (AA)
5/24	LHP Patrick Smith transferred to Quad Cities (A+) from Northwest Arkansas (AA)
	RHP Andres Sotillet transferred to Northwest Arkansas (AA) from Omaha (AAA)
5/26	OF John Rave transferred to Omaha (AAA) from Northwest Arkansas (AA)
	INF Nate Eaton transferred to Omaha (AAA) from Northwest Arkansas (AA)
5/28	C Sebastian Rivero optioned to Northwest Arkansas (AA)
5/31	RHP Christian Cosby activated from the 7-day injured list
3/31	
	LHP Christian Chamberlain transferred to Northwest Arkansas (AA) from Quad Cities (A+)
	RHP Zach Willeman transferred to Omaha (AAA) from Northwest Arkansas (AA)
6/1	OF Parker Bates transferred to Northwest Arkansas (AA) from Quad Cities (A+)
	RHP Ándres Sotillet transferred to Omaha (AAA) from Northwest Arkansas (AA)
6/3	LHP Drew Parrish transferred to Omaha (AAA) from Northwest Arkansas (AA)
	RHP Noah Murdock transferred to Northwest Arkansas (AA) from Quad Cities (A+)
6/4	OF John Rave transferred to Northwest Arkansas (AA) from Omaha (AAA)
6/7	OF Parker Bates transferred to Quad Cities (A+) from Northwest Arkansas (AA)
6/10	RHP Ándres Sotillet transferred to Northwest Arkansas (AA) from Omaha (AAA)
0/10	
- 110	LHP Ángel Zerpa recalled by Kansas City (MLB) from Northwest Arkansas (AA)
6/12	LHP Ángel Zerpa optioned to Northwest Arkansas (AA)
	OF Seuly Matias placed on the 7-day injured list
6/14	INF Michael Massey transferred to Omaha (AAA) from Northwest Arkansas (AA)
	OF Tyler Gentry transferred to Northwest Arkansas (AA) from Quad Cities (A+)
	C Tyler Cropley activated from the 7-day injured list
	LHP Gabe Speier transferred to Northwest Arkansas (AA) on Major League Rehab
6/17	RHP Matt Peacock transferred to Northwest Arkansas (AA) on Major League Rehab
6/17	LHP Gabe Speier returned from Rehab Assignment to Kansas City (MLB) from Northwest Arkansas (AA)
	RHP Matt Peacock returned from Rehab Assignment to Kansas City (MLB) from Northwest Arkansas (AA)
6/19	OF Seuly Matias activated from the on the 7-day injured list
	C Gavin Stupienski placed on the Development List
	THE TEN OF THE PARTY OF THE PAR

LHP Jake Brentz transferred to Northwest Arkansas (AA) on Major League Rehab RHP Christian Cosby transferred to Quad Cities (A+) from Northwest Arkansas (AA)

LHP Marcelo Martinez transferred to Northwest Arkansas (AA) from Omaha (AAA)

6/23



#36 CHRIS WIDGER • Manager

- Chris Widger will manage the Naturals after guiding the River Bandits to a High-A Central championship in their first season as a Kansas City affiliate in 2021. In doing so, he was named the Minor League Manager of the Year by *Baseball America* following the 2021 season.
- 2022 marks Widger's seventh year in the Royals' organization, as he was slated to manage Advanced-A Wilmington in 2020 and led Burlington to the Appalachian League Championship Series in his first season as Manager in 2019. Prior to that, he was Wilmington's Bench Coach from 2016-18.
- Before joining the Royals organization, he managed the Independent League Camden Riversharks in 2015 and was their Pitching Coach from 2012-14.
- A third-round pick by Seattle in the 1992 Draft, Widger played in parts of 10 seasons in the Majors with the Mariners (1995-96, 2000), Expos (1997-2000), Yankees (2002), Cardinals (2003), White Sox (2005-06) and Orioles (2006), winning a World Series with Chicago in 2005.
- Widger and his wife, Whitney, reside in Pennsville, N.J., with their children: C.J., Ashlynn and Skylar.



MAS DERRICK LEWIS - PITCHING COACH

- Derrick Lewis is in his third season with the Royals' organization and second as pitching coach at Northwest Arkansas.
- He spent the previous 16 seasons in the Atlanta Braves' organization, the first 14 as a Minor League pitching coach and the last two as the Pitching Coordinator.
- Pitching coach timeline: 2004-07: GCL Braves (Gulf Coast League, RK)... 2008-10: Danville Braves (Appalachian League, RK)... 2011-13: Rome Braves (South Atlantic League, A)... 2014: Lynchburg Hillcats (Carolina League, A+)... 2015-2016: Carolina Mudcats (Carolina League, A+)... 2017: Mississippi Braves (Southern League, AA)
- He played seven seasons in the Braves' organization from 1997-2003, after being selected in the 20th round of the 1997 draft.
- Lewis and his wife, Roslyn, reside in Charlotte, North Carolina, with their daughter, Skye and Son, Lake.



#6 ABRAHAM NÚÑEZ • HITTING COACH

- Abraham Núñez enters his fourth season as Northwest Arkansas' hitting coach after serving in the same capacity with High-A Wilmington (2015-2018), Class-A Lexington (2014), Rookie Advanced Burlington (2013) and the Dominican Royals (2012).
- Núñez played for parts of 12 seasons in the Majors with the Pirates (1997-2004), Cardinals (2005), Phillies (2006-2007) and Mets (2008). A switch-hitter, he owns a career average of .242 as a utility infielder in the big leagues, primarily playing third base, but could play all four infield positions.
- His best season came in 2005 when he batted .285 in 139 games for the National League Champion St. Louis Cardinals.
- Lifetime .346 (9-for-28) hitter in the postseason, including the 2005 National League Championship Series with St. Louis when he hit .385, though did not play in the World Series.
- Born in Santo Domingo, Dominican Republic, he now resides in Hudson, Massachusetts.



#27 CHRISTIAN COLON - Assistant HITTING COACH

- Christian Colón returns to the organization as the Naturals Assistant Hitting Coach in 2022, following a 12-year professional career.
- He was the Royals first-round pick in the 2010 MLB Draft, scored the winning run in the 2014 AL Wild Card game and had the game-winning hit in the title-clinching Game 5 of the 2015 World Series.
- After being drafted in 2010, Colón ascended to Northwest Arkansas by 2011 and between 2011, 2012 and 2014, played 202 games for the Naturals ... in 2011, Colón led the Texas League in sacrifices (21), while leading the team in at-bats (491) and hits (126). His 21 sacrifices that season are the most a Naturals player has ever recorded in a single season, while 28 overall are tied for the club record.
- During his playing career, he made stops in Miami (2017) and Cincinnati (2019-20) ... spent 2021 with the Rich Baseball-owned Buffalo Bisons (Triple-A, Toronto) before announcing his retirement.
- He also played in parts of four seasons in the Puerto Rican Winter League.
- · Christian lives in Cave Springs, Ark. (15 minutes North of Arvest Ballpark) with his wife, Kayla, and three daughters, Marley, Mia and Lucy.



#23 MIKE JIRSCHELE • BENCH COACH

- Mike Jirschele enters his first season as the Bench Coach for Northwest Arkansas after spending last season in the same role for Manager Chris Widger in Quad Cities.
- He served as a Special Assistant to the General Manager in 2020 and was on the Royals coaching staff as the Third Base Coach from 2014-19 and won the World Series in 2015.
- Jirschele previously managed the Triple-A Omaha franchise for 11 seasons (2003–13), leading the team to four division titles, three-straight trips to the Pacific Coast League championship round (2011–13), two PCL titles (2011, 2013) and a Triple-A Championship in 2013.
- He earned the 2011 Mike Coolbaugh Award for outstanding baseball work ethic, knowledge of the game and skill in mentoring young players on the field.
- Prior to his 11-year stint with Omaha, he served as the Royals Minor League Infield Coordinator for four years (1998-2002), while he held managerial positions with Omaha (1995-97), Wilmington (1994), Rockford (1993) and the Gulf Coast Royals (1992).
- Jirschele was originally selected by the Texas Rangers in the fifth round of the 1977 MLB Draft and played in 999 minor league games over 13-plus seasons in the Rangers and Royals systems.



DANNY ACCOLA • CERTIFIED ATHLETIC TRAINER

- Danny Accola is entering his seventh season with the Royals organization and first as the certified athletic trainer with the Naturals, after serving in the same role with the Quad Cities in 2021.
- He was slated to serve in that role with Wilmington in 2020 and previously filled those roles with Lexington in 2019, Burlington from 2017-18 and with Surprise in 2016
- Accola graduated from the University of Central Missouri in 2014 and previously held an athletic training internship with the Denver Broncos in 2013.



C.J. MIKKELSEN • STRENGTH & CONDITIONING COACH

- C.J. Mikkelsen will serve as the Northwest Arkansas Strength & Conditioning Coach for the second consecutive season, after being slated to fill that same role at Idaho Falls in 2020.
- He graduated in December 2019 with a master's degree in sports physiology from Texas A&M University, where he also worked as a Sports Performance Graduate Intern
- Mikkelsen earned his bachelor's degree in exercise and wellness from Arizona State University in 2016. He resides in Desert Hills, Arizona.





.269

12



Split	Toom	144			ED#	c	CC	CC				-	Stat Spl			-		IPP	60	WILLIE	AVC	AD)A/D	Pν	CIDD	TPF	ND C
Split	Team	W			ERA	G	GS	CG	SHO	sv	IP	Н	R	ER	HR	НВ	BB	IBB	SO	WHIP	AVG	AB	WP	BK	GIDP	TBF	NP-S
Home Games	NWA	0	2		7.82	6	6	0	0	0	25.1	30	24	22	10	1	16	0	42	1.82	.286	105	2	0	1	122	483 - 310
Away Games	NWA	1	3		6.66	6	6	0	0	0	25.2	26	19	19	2	3	9	0	41	1.36	.252	103	1	0	1	115	475 - 299
Day Games	NWA	0	1	l	9.00	2	2	0	0	0	5.0	6	6	5	2	0	5	0	7	2.20	.286	21	0	0	0	26	114 - 68
Night Games	NWA	1	4	ŀ	7.04	10	10	0	0	0	46.0	50	37	36	10	4	20	0	76	1.52	.267	187	3	0	2	211	844 - 541
On Grass	NWA	1	5	5	7.24	12	12	0	0	0	51.0	56	43	41	12	4	25	0	83	1.59	.269	208	3	0	2	237	958 - 609
April	NWA	0	1	l	6.89	4	4	0	0	0	15.2	15	12	12	5	0	7	0	22	1.40	.246	61	2	0	1	68	275 - 180
May	NWA	1	1	l	4.94	5	5	0	0	0	23.2	20	14	13	2	4	11	0	45	1.31	.217	92	1	0	1	107	434 - 278
June	NWA	0	3	3	12.34	3	3	0	0	0	11.2	21	17	16	5	0	7	0	16	2.40	.382	55	0	0	0	62	249 - 151
On Tuesdays	NWA	0	1	ı	7.84	2	2	0	0	0	10.1	15	10	9	2	1	4	0	13	1.84	.341	44	1	0	2	49	172 - 116
On Wednesdays	NWA	1	()	3.72	2	2	0	0	0	9.2	6	4	4	1	2	3	0	19	0.93	.171	35	1	0	0	40	168 - 108
On Thursdays	NWA	0	1		5.40	2	2	0	0	0	8.1	5	5	5	0	1	7	0	18	1.44	.161	31	1	0	0	39	167 - 101
On Fridays	NWA	0	1		6.00	2	2	0	0	0	9.0	9	6	6	3	0	5	0	12	1.56	.250	36	0	0	0	41	165 - 102
On Saturdays	NWA	0	1		12.46	2	2	0	0	0	8.2	15	12	12	4	0	1	0	14	1.85	.366	41	0	0	0	42	172 - 114
•						2	2	0	0	0		6	6	5	2	0	5	0	7	2.20		21	0	0	0		
On Sundays	NWA	0	1		9.00						5.0										.286					26	114 - 68
In games following a win	NWA	1	2		7.24	7	7	0	0	0	27.1	29	23	22	7	2	11	0	48	1.46	.259	112	1	0	0	125	532 - 341
In games following a loss	NWA	0	3		7.23	5	5	0	0	0	23.2	27	20	19	5	2	14	0	35	1.73	.281	96	2	0	2	112	426 - 268
Starter	NWA	1	5	5	7.24	12	12	0	0	0	51.0	56	43	41	12	4	25	0	83	1.59	.269	208	3	0	2	237	958 - 609
									Alec Ma	rsh - C	Opposin	a Hitti	na - Sta	t Splits	- 202	2 - Reg	ular Sea	son									
Split	Team	1	AVG		G	AB	R			2B	3B	HR	RBI	ВІ		IBB	SO	SB	CS	OE	3P S	LG	OPS	НВР	SAC	S	F GIDP
vs Left	NWA		360		12	89	- '`			5	2	7	22	12		0	22			.4		697	1.144	2	0	0	
			202		12						0	5		13		0	61					378		2	0	0	
vs Right	NWA					119				6			15							.29			.669				
Team is ahead	NWA		303		7	66				4	1	4	11	9		0	27			.4		576	.986	3	0	0	_
Team is behind	NWA		263		9	76				4	0	4	15	10		0	30			.34		474	.823	0	0	0	
Score is tied	NWA		242		11	66				3	1	4	11	6		0	26					500	.815	1	0	0	
Batting First	NWA	-	407		12	27		1	1	0	0	3	5	4		0	9			.50	. 00	741	1.241	1	0	0	0
Batting Second	NWA		214		12	28		(6	2	0	0	3	3		0	11			.29	00	286	.576	0	0	0	0
Batting Third	NWA		174		12	23			4	0	0	2	3	4		0	9			.33	،. 21	435	.756	1	0	0	1
Batting Fourth	NWA		292		12	24			7	1	1	0	5	3		0	7			.3	70 .4	417	.787	0	0	0	0
Batting Fifth	NWA		333		12	24			В	2	0	3	6	2		0	6			.38	35 .	792	1.177	0	0	0	1
Batting Sixth	NWA		250		12	24			6	2	0	0	2	1		0	13			.28	30 .:	333	.613	0	0	0	0
Batting Seventh	NWA		190		12	21			4	3	0	1	5	1		0	8			.20	31 .	476	.737	1	0	0	0
Batting Eighth	NWA		300		12	20			6	1	0	1	4	2		0	9			.39		500	.891	1	0	0	
Batting Ninth	NWA		235		12	17				0	1	2	4	5		0	11			.40		706	1.115	0	0	0	
	NWA		289		12	45				1	0	4	4	8		0	19			.40		578	.985	1	0	0	
Leading Off							8			1		2		7		-		2	0					1	-	0	
First Inning	NWA		196		12	46			-	-	1		8			0	18	3	0			391	.706		0		
Second Inning	NWA		245		12	49	7			3	0	3	6	3		0	24	1	0			490	.792	1	0	0	
Third Inning	NWA		333		11	48	13			4	0	2	12	7		0	19	3	0	.4		542	.960	0	0	0	
Fourth Inning	NWA		282		10	39	7			3	0	4	7	2		0	14	2	0	.3	17 .	667	.984	0	0	0	-
Fifth Inning	NWA		333		7	21	7		7	0	1	0	3	6		0	6	1	0	.50	. 00	429	.929	1	0	0	1
Sixth Inning	NWA		000		1	3	0		0	0	0	0	0	0		0	2	0	0	.2	. 05	000	.250	1	0	0	0
Seventh Inning	NWA		500		1	2	1		1	0	0	1	1	0		0	0	0	0	.50	00 2.	.000	2.500	0	0	0	0
Bases Empty	NWA		279		12	111		3	31	6	0	7	7	14	4	0	46			.3	70 .	523	.893	2	0	0	0
Runner at 1st	NWA		310		11	29			9	1	1	2	6	4		0	7			.39	94 .	621	1.015	0	0	0	1
Runner at 2nd	NWA		192		11	26			5	2	0	1	6	1		0	12			.2	50 .:	385	.635	1	0	0	0
Runner at 3rd	NWA		231		7	13			3	0	0	2	7	2		0	7			.3		692	1.067	1	0	0	0
Runners at 1st & 2nd	NWA		286		7	14			-	0	1	0	4	2		0	3					429	.804	0	0	0	
	NWA		200		3	5			1	1	0	0	2	1		0	2					400	.733	0	0	0	
Runners at 1st & 3rd									0	0	0	-		- 1												0	
Runners at 2nd & 3rd	NWA		000		3	6					-	0	0	1		0	6			.14		000	.143	0	0		
Bases Loaded	NWA		750		4	4				1	0	0	5	0		0	0			.7		.000	1.750	0	0	0	
Runners On	NWA		258		12	97				5	2	5	30	11		0	37			.34		505	.850	2	0	0	
Scoring Position	NWA		235		12	68				4	1	3	24	7		0	30					456	.781	2	0	0	
No Outs	NWA		303		12	76				3	1	5	9	11		0	28					566	.964	1	0	0	
One Out	NWA		239		12	67		1	6	5	1	4	15	10)	0	30			.3	16 .	522	.868	1	0	0	2
Two Outs	NWA		262		12	65		1	7	3	0	3	13	4		0	25			.33	24 .4	446	.770	2	0	0	0
Late / Close	NWA		500		1	2			1	0	0	1	1	0		0	0			.50	00 2.	.000	2.500	0	0	0	0
Ahead in Count	NWA		182		12	88		1	6	2	1	2	12	0		0	49			.19	91 .:	295	.486	1	0	0	2
Behind in Count	NWA		296		12	54		1	6	5	0	4	10	25	5	0	14			.5	19 .	611	1.130	0	0	0	0
0-0 Count	NWA		579		9	19				1	0	2	5	0		0	0					947	1.583	3	0	0	
0-1 Count	NWA		273		8	11				2	0	1	4	0		0	0			.3		727	1.060	1	0	0	
0-2 Count	NWA		226		11	31				0	0	1	6	0		0	20					323	.549	0	0	0	
1-0 Count	NWA		385		6	13				2	0	0	1	0		0	0			.38		538	.923	0	0	0	
										1		2					0									0	
1-1 Count	NWA		385		7	13					1		6	0		0						.077	1.462	0	0		
1-2 Count	NWA		130		11	46				0	1	0	2	0		0	29			.13		174	.304	0	0	0	
2-0 Count	NWA		500		7	8				0	0	3	5	0		0	0			.50			2.125	0	0	0	
2-1 Count	NWA		500		7	8				1	0	1	2	0		0	0			.50			1.500	0	0	0	
2-2 Count	NWA		235		12	34				2	0	2	4	0		0	20					471	.706	0	0	0	
3-0 Count	NWA		000		3	0			0	0	0	0	0	4		0	0			1.0	. 00	000	1.000	0	0	0	0
3-1 Count	NWA		333		6	3			1	0	0	0	0	7		0	0			.80	00	333	1.133	0	0	0	0
			004		40						_	_	_														
3-2 Count	NWA		091		12	22			2	2	0	0	2	14	4	0	14			.4	14 .	182	.626	0	0	0	0

83

.873

0



#18 ALEC MARSH

Born: May 14, 1998 in Waukesha, Wisconsin (Age 24)

HEIGHT/WEIGHT: 6-3/220 lbs

Season with Naturals: 2nd Season

DRAFT: Round 2 (CBB) - 2019 (Kansas City, 70th Overall)

COLLEGE: Arizona State University (Tempe, Arizona)

HIGH SCHOOL: Ronald Reagan HS (Milwaukee, Wisconsin)

SCOUTING REPORT

Ranked by MLB Pipeline as the No. 9 Royals prospect
Ranked by Baseball America as the No. 14 Royals prospect
Apowerful arm that pitches aggressively, goes right after hitters with a clean & repeatable delivery that helps his control.
FASTBALL: Sits around 96 with his 4-seamer but touches 99 consistently, also has a two-seamer that sinks. **CURVEBALL**: Ranges from the high 70s to low 80s has good shape and depth, his best secondary pitch. **SLIDER:** Sits mid-80s and is a hard, tight pitch that sometimes resembles a cutter

CHANGEUP: Has natural depth and sink, he throws it with good arm speed

2022 SEASON

- 2nd in Texas League and tied 4th in Double-A with 83 strikeouts ... among Texas League pitchers who have thrown at least 35.0 innings, leads the league with 35.0% K%, 14.65 K/9 and 18.9% stringing strike % ... also leads in Double-A in SwStr% and 1st in K/9, ranks 3rd in K% (min. 35.0 IP).
 Struck out 9 across 4.2 innings on 4/13 vs. WCH, retired 9 of the final 10 batters he faced, including 5 on strikeouts
- ▶ Pitched 5.0 innings and struck out 10 batters in his last two starts in May ... on 5/19 @ ARK, struck out franchise-record EIGHT STRAIGHT between 2nd and 4th innings ... first Naturals pitcher to ever strike out more than six straight batters in one game, just 2nd to strike out 8 in a row.
- Set career high on 5/31 vs. CC with 6.1 innings, 29 batters faced and 98 pitches, struck out nine ... then on 6/5 vs. CC, five
- of six outs came via the strikeout 6/5 vs. CC, but could only pitch two innings, threw 64 pitches.

 LAST OUTING: Threw three scoreless innings, before allowing five runs in 4th inning, came back and threw scoreless 5th.
- 17 of 43 runs (39.5%) allowed this season scored on home runs.
- The BIG inning has hurt Marsh ... 27 of 43 runs (62.8%) allowed this season have come in one inning ... 30.38 ERA in his worst inning of each game, 3.35 ERA across the remainder of his innings

CAREER NOTES

2021

- As a non-Roster invitee to Big League Spring Training, appeared in 2 Cactus League games, pitching to a 0.00 ERA (0 ER in 2.0 IP) with 2 K
- Broke camp with Northwest Arkansas (AA) and made six starts for the Naturals, before missing the remainder of the
- season with an injury ... went 1-3 with a 4.97 ERA (14 ER in 25.1 IP) while striking out 42 hitters.

 His 14.92 K/9 (42 K in 25.1 IP) ranked second in the Royals' system among MiLB pitchers who threw at least 25 innings.

 Named the inaugural Double-A Central Pitcher of the Week after making his very first Double-A appearance ... threw
- Sol hitless and scoreless innings ... followed up his award-winning start with an 11-strikeut performance in his Arvest Ballpark debut on 5/14 against Tulsa ... began the season, his first 8.1 innings of Double-A Career with 8.1 hitless and scoreless innings, walking three with 16 strikeouts.

 • Earned his first professional win in his third start of the season on 5/21, allowing two runs across 5.0 innings while
- striking out seven at Hammons Field in Springfield against the Cardinals. • Struck out at least seven batters in each of his first four starts and led the Naturals pitching staff with 34 strikeouts in May.
- Exited his start on 6/15 in San Antonio after just 1.2 innings and did not appear in a game the rest of the season, shut down because of biceps soreness and arm fatigue.
- Made one appearance for the Surprise Saguaros in the Arizona Fall League, throwing 1.1 innings while striking out three on 11/6 against the Mesa Solar Sox, while surrendering two home runs and taking the loss.

- Spent part of the season at the Royals' Alternate Training Site in Kansas City, Kansas, then participated in the Royals' Postseason Instructional Camp at Kauffman Stadium in October.
- Pitched for the Eastern Reyes del Tigre (roughly translates to Eastern Tiger Kings) in the independent Constellation Energy League, which operated in Texas during July and August ... went 0-1 with a 4.50 ERA (2 ER in 4.0 IP), collecting six strikeouts ... his manager was former Royals pitching coach Dave Eiland (2011-2017).

- Made 13 starts for Idaho Falls (Rookie Advanced) in his first professional season, going 0-1 with a 4.05 ERA (15 ER in 33.1 IP) with 38 strikeouts (10.3 K/9) compared to just four walks.
- Did not walk a batter in his first five starts and surrendered his one free pass in his first eight outings (20.1 innings).
- Did not allow a run over his final three starts (9.0 IP), after allowing a six earned runs in a span of two outings (Aug. 9-15). Held left-handed batters to a .208 average (11-for-53) with one home run.

COLLEGE (2017-2019)

- Attended Arizona State University, where he was named to the Golden Spikes Award Mid-season Watch List and the Collegiate Baseball Hall of Fame Watch List of the National Pitcher of the Year as a junior in 2019, team won 21 straight to start the season
- Went 9-3 with a 3.17 ERA(34 ER in 96.2 IP) in 16 outings as a junior, with three double-digit strikeout efforts ... tossed a three-hit complete game with nine strikeouts in a 4-1 win vs. #3 Oregon State on April 12, 2019, when the Royals first took notice of them as they were at the game scouting OSU catcher and 2019 1st overall pick Adley Rutschman.
- Allowed three earned runs or fewer in 31 of his last 34 appearances dating back to his freshman season ... dating back to sophomore season, Marsh posted a quality start (6+ innings pitched with 3 or fewer earned runs allowed) in 16 of his 23 starts since assuming ASU's Friday Night starter role midway through the 2018 season.

Season / Career Highs										
SE	ASON		CARE	ER						
5/31/2022 vs. Corpus Christi	6.1	INNINGS PITCHED	6.1	5/31/2022 vs. Corpus Christi						
6/11/2022 @ Tulsa	10	HITS ALLOWED	10	6/11/2022 @ Tulsa						
6/11/2022 @ Tulsa	8	RUNS ALLOWED	8	6/11/2022 @ Tulsa						
6/11/2022 @ Tulsa	8	EARNED RUNS ALLOWED	8	6/11/2022 @ Tulsa						
Last: 6/17/2022 vs. Arkansas	3, 2x	HOME RUNS ALLOWED	3, 2x	Last: 6/17/2022 vs. Arkansas						
5/12/2022 vs. Wichita	5	WALKS ALLOWED	5	5/19/2022 vs. Wichita						
Last: 5/25/2022 @ Midland	10, 2x	STRIKEOUTS	11	<u>5/14/2021 vs. Tulsa</u>						
5/31/2022 vs. Corpus Christi	29	BATTERS FACED	29	5/31/2022 vs. Corpus Christi						
Last: 6/11/2022 @ Tulsa	98, 2x	NUMBER OF PITCHES	98, 2x	Last: 6/11/2022 @ Tulsa						
4/13/2022 to 4/19/2022	7.0 IP	SCORELESS STREAK	18.0 IP	8/15/2019 to 5/14/2021						

N	MARSH	120	22 F	ใบท	SUPP	ORT	(Stai	RTS C	NLY)		
RUNS SCORED	0	1	2	3	4	5	6	7	8	9	10+
Games	3	3	2		2		1	1			
PLAYER W-L	0-2	0-1	0-1		0-1		0-0	1-0			
Team W-L	0-3	1-2	1-1		0-2		0-1	1-0			

	2022	GAME	:-By-Game (N	Nor	RTH\	NE:	ST A	Ari	KAN	ISA	s, I	AΑ	()	
DATE	OPPONENT	RES	LEFT GAME	DEC	IP	Н	R	ER	HR	НВ	BB	SO	BF	NP-S
4/13	vs. Wichita	W, 8-5	Top 5th, tied 2-2	-	4.2	2	2	2	1	0	2	9	18	77 - 52
4/19	@ Frisco	L, 4-3	Bottom 5th, winning 2-1	L	4.0	6	4	4	0	0	3	4	20	74 - 46
4/24	@ Frisco	W, 4-3	End 3rd, losing 2-0	-	3.0	2	2	2	1	0	1	2	12	50 - 32
4/30	vs. Amarillo	L, 7-5	End 4th, winning 5-4	-	4.0	5	4	4	3	0	1	7	18	74 - 50
APRI	LTOTALS	6.89 ERA	/ 1.40 WHIP/.246 AVG	0-1	15.2	15	12	12	5	0	7	22	68	275-180
5/6	@ Springfield	L, 2-1	End 4th, tied 1-1	-	4.0	2	1	1	0	0	2	8	17	78 - 51
5/12	vs. Wichita	L, 10-4	Top 4th, losing 3-0	-	3.1	3	3	3	0	0	5	8	19	83 - 51
5/19	@ Arkansas	L, 5-0	End 5th, losing 2-0	L	5.0	2	2	2	0	1	2	10	20	84 - 50
5/25	@ Midland	W, 11-3	End 5th, winning 6-2	W	5.0	4	2	2	0	2	1	10	22	91 - 56
5/31	vs. Corpus Christi	L, 8-7	Top 7th, tied 6-6	-	6.1	9	6	5	2	1	1	9	29	98 - 70
MAY	TOTALS	4.94 ERA	/ 1.31 WHIP/.217 AVG	1-1	23.2	20	14	13	2	4	11	45	107	434-278
6/5	vs. Corpus Christi	L, 17-4	End 2nd, losing 4-0	L	2.0	4	4	3	1	0	4	5	14	64 - 36
6/11	@ Tulsa	L, 9-4	Bottom 5th, losing 7-4	L	4.2	10	8	8	1	0	0	7	24	98 - 64
6/17	vs. Arkansas	L, 13-2	End 5th, losing 5-1	L	5.0	7	5	5	3	0	3	4	24	87 - 51

		202	2 MA	RSH	BATTE	D B ALI	STAT	ISTICS		
BABIP	GB/FB	LD%	GB%	FB%	IFFB%	HR/FB	Pull%	Cent%	Oppo%	SwStr%
.389	1.20	21.8%	42.7%	35.5%	20.5%	27.3%	42.4%	27.2%	30.4%	18.9%

MARSH vs. Springfield in 2022 W L ERA G GS CG SHO GF HLD SV SVO IP H R ER HR HB BB IBB SO WHIP AVG 0 0 2.25 1 1 0 0 0 0 0 0 4.0 2

		MA	۱R	SH	ł۷	s.	SP	RIN	IGF	IELD H IT	TER!	S IN	2	02	22				
PLAYER	AVG	AB	Н	2B	3B	HR	RBI	BB	SO	PLAYER	AVG	AB	Н	2B	3B	HR	RBI	BB	SO
Davis, J	.000	1	0	0	0	0	0	0	1	Pages, P	.000	2	0	0	0	0	0	0	2
Dunn, N	.500	2	1	1	0	0	0	0	0	Pérez, D	.000	2	0	0	0	0	0	0	2
Gómez, M	.000	1	0	0	0	0	0	1	1	Redmond, C	.000	1	0	0	0	0	0	1	0
Koperniak, M	.500	2	1	0	0	0	1	0	0	Walker, J	.000	2	0	0	0	0	0	0	1
Nunez, M	.000	2	0	0	0	0	0	0	1										

										Mı	NOR	LE/	AGU	E C	ARE	ER											
SEASON	TEAM	W	L	ERA	G	GS	CG	SHO	SV	SV	IP	Н	R	ER	HR	НВ	BB	IBB	S0	WHIP	AVG	AB	WP	BK	GIDP	TBF	NP-S
2019	Idaho Falls (R)	0	1	4.05	13	13	0	0	0	0	33.1	30	16	15	5	0	4	0	38	1.02	.238	126	3	0	1	132	464-319
2020											Dia	not pla	ıy (no m	ninor led	ique sec	ason)											
2021	NW Arkansas (AA)	1	3	4.97	6	6	0	0	0	0	25.1	20	14	14	4	1	13	0	42	1.30	.217	92	1	0	2	106	440 - 276
2022	NW Arkansas (AA)	1	5	7.24	12	12	0	0	0	0	51.0	56	43	41	12	4	25	0	83	1.59	.269	208	3	0	2	237	958 - 609
	TOTAL	2	9	5.74	31	31	0	0	0	0	109.2	106	73	70	21	5	42	0	163	1.35	.249	426	7	0	5	475	1862 - 1203

PLAYER

HOLDEN CAPPS

LHP • R/L • 6'1" • 194 lbs • 3/24/1995 (27) 2017 MLB Draft — Round 8 (U. of Central Oklahoma) Born/Resides: Lawton, Oklahoma

ZACK PHILLIPS

LHP • L/L • 6′1″ • 170 lbs • 7/11/1998 (23) 2019 MLB Draft — Round 27 (Ole Miss) Born: Sierra Vista, Arizona • Resides: Texarkana, Arkansas

8 MARSH

RHP • R/R • 6'3" • 220 lbs • 5/14/1998 (24) 2019 MLB Draft — Round 2, 70th Overall (Arizona State) Born: Waukesha, Wisc. • Resides: Milwaukee, Wisc.

22 STEPHEN WOODS JR.

RHP • R/R • 6'1" • 200 lbs • 6/10/1995 (27)
Traded from Tampa Bay – 7/21/2020
Born: New Hyde Park, N.Y • Resides: Huntington Station, N.Y.

MARCELO **MARTINEZ**

LHP • L/L • 6'2" • 190 lbs • 8/10/1996 (25) Signed 3/7/2018 as an International Free Agent Born/Resides: Reynosa, México

WALTER PENNINGTON

LHP • L/L • 6'2" • 205 lbs • 4/14/1998 (24) Signed 8/19/2020 as an Undrafted League Free Agent Born: Englewood, Colorado • Resides: Broomfield, Colorado

NOAH **MURDOCK**

RHP • R/R • 6'8" • 205 lbs • 8/20/1998 (23) 2019 MLB Draft —Round 7 (University of Virginia) Born: Richmond, VA. • Resides: Colonial Heights, VA

ANTHONY VENEZIANO

LHP • L/L • 6'6" • 200 lbs • 9/1/1997 (24) 2019 MLR Draft - Round 10 (Costal Carolina) Born/Resides: Hackettstown, New Jersey

33 KLEIN

RHP • R/R • 6'5" • 230 lbs • 11/28/1999 (22) 2020 MLB Draft - Round 5 (Eastern Illinois Born: Maryville, Tennessee • Resides: Bloomington, Indiana

LHP • L/L • 6′0″ • 200 lbs • 12/22/1996 (25) 2019 MLB Draft - Round 6 (Penn State) Born: Wilkes Barre, Penn. • Resides: Hazleton, Penn.

ÁNDRES **SOTILLET**

RHP • R/R • 6'1" • 215 • 3/2/1997 (25) Signed 7/4/2015 as an International Free Agent Born: Cumana, Venezuela • Resides: Sucre, Venezuela

YEFRI **DEL ROSARIO**

RHP • R/R • 6'2" • 180 lbs • 9/23/1999 (22) Signed 12/5/2017 as a Minor League Free Agent Born/Resides: Miches, Dominican Republic

CHRISTIAN CHAMBERLAIN

LHP • I /I • 5'10" • 173 lbs • 7/20/1999 (22) 2020 MLB Draft —Round 4 (Oregon State) Born: Grand Junction, Colorado. • Resides: Reno, Nevada

53 ÁNGEL ZERPA

LHP • L/L • 6'0" • 220 lbs • 9/27/1999 (22) Signed 6/26/2016 as an International Free Agent Born: Valle De La Pascua, Venz. • Resides: Anaco, Venz.

JONAH ĎĺPOTO

RHP • R/R • 6′1″ • 225 • 9/3/1996 (25) 2019 MLB Draft —Round 35 (University of Calif, San Diego) Born: Queens, New York • Resides: ,an Diego, California

QUICK NOTES

- 2022: 5 of 14 outings have been scoreless in 2022, including last two ... has not allowed a run in his last 4.0 innings, dating back to 6/5.
- 2021: Began the season on the Naturals' 60-Day IL and split the season between the Arizona Complex League, Quad Cities (A+) and NW Arkansas ... combined between three levels, went 4-2 across 22 games (three starts) with a 5.79 ERA (24 ER in 37.1 IP) and 36 strikeouts.
- 2019: Split the season between Wilmington (A+) and NW Arkansas (AA), pitching in 39 games out of the bullpen for the Blue Rocks and Naturals with a combined 2.61 ERA (15 ER in 51.2 IP) and 55 strikeouts.

2SFR. SL. CH CONSECUTIVE BATTERS RETIRED: 2 (6/21/2022)

SCORELESS STREAK: 0.0 IP

SCORELESS STREAK: 1.1 IP (6/17/2022)

- 2022: Not not allowed an earned run six outings (10.0 innings), from 5/18 to 6/4 before making his first pro start, 4.0 IP on 6/10 @ TUL.
 2021: Split the season between Columbia (A) and Quad Cities (A+), combining to pitch in 25 games out of the bullpen with an 0-4 record, but three saves and a 2.06 ERA (11 ER in 48.0 IP) while walking just 13 and striking out 51 ... 16 of his 25 total appearances were scoreless.
 2019: After being drafted, was assigned to Burlington (R) in the Appalachian League and pitched in 20 games out of the bullpen for the B-Royals, going 4-1 with two saves and a 2.15 ERA (9 ER in 37.2 IP), while striking out 29.

4SFB. 2SFB. CT. SL. CH | CONSECUTIVE BATTERS RETIRED: 1 (6/10/2022)

- SCORELESS STREAK: 0.1 IP (6/10/20/22)
- Ranked by MLB Pipeline as the No. 9 Royals prospect ... Ranked by Boseball America as the No. 14 Royals prospect
 2022: Struck out 8 or more in five straight starts, including 10 strikeouts in back-to-back starts May 19 @ ARK and May 24 @ MID.
 2021: Broke camp with NW Arkansas (AA) and made six starts for the Naturals, before missing the rest of the year with an injury ... went 1-3 with a 4.97 ERA (14 ER in 25.1 IP) with 42 strikeouts (14.92 K/9) ... over his first 8.1 Double-A innings: 8.1 hitless and scoreless innings, named first ever Double-A Central Pitcher of the Week.

4SFB, SL, CV, CH | CONSECUTIVE BATTERS RETIRED: 2 (6/17/2022)

- 2022: Threw 2.0 scoreless innings 6/10 @ TUL, his first extended scoreless outing of the seaso
- 2021: Spent the entire season with NW Arkansas (AA), beginning the season as a starting pitcher and finishing the year as a reliever ... in 22 games (7 starts, 15 relief appearances), went 5-7 with a 7.42 ERA (39 ER in 47.1 IP), while walking 45 and striking out 48.

 2018-19: Missed 2018 due to injury, went 9-3 in 2019 ... selected by Kansas City with the fourth overall pick in the Rule 5 Draft (12/12/2019).
- 2016-17: Played two seasons in the Giants organization, reaching Class-A, traded to Tampa Bay December 20 in the 3B Evan Longoria deal.

4SFB, CV, CH, CT | CONSECUTIVE BATTERS RETIRED: 1 (6/22/2022)

- SCORELESS STREAK: 0.2 IP (6/22/2022) 2022: Assigned to NWA on 5/3, after beginning the year in Omaha (AAA), made three starts for Naturals (5/4, 5/10 & 5/17), returned to Omaha 5/21 and
- back to NWA 6/23 ... in 11 Triple-A games this year (6 starts), 1-4 with a 7.93 ERA (32 ER in 36.1 IP), 40 strikeouts.

 2021: Began the season with NWA promoted to Omaha (AAA) on 6/15, where he pitched for the rest of the season ... combined to go 6-9 with a 5.11 ERA (64 ER in 112.2 IP),
- led all Royals minor league pitchers with 24 starts and 112.2 innings pitched ... ranked 4th with 117 strikeouts.

 2018-19: Burlington (R) Pitcher of the Year & Baseball America Rookie All-Star in 2018 ... split 2019 between Lexington (A) & Wilmington (A+).

SCORELESS STREAK: 5.0 IP (5/10/22 to 5/17/22) 4SFB. CV. CH CONSECUTIVE BATTERS RETIRED: 7 (5/10/2022)

- 2022: Assigned to NWA on 4/21 ... Pitched 5.2 scoreless innings with nine strikeouts for Quad Cities (A+) across three relief outings ... earned decisions in five of first six outings with Naturals, three wins, one loss and one save ... 5 of 13 outings have been scoreless.
 2021: Pitched 22 games for Columbia (A) , went 3-3 with a team-leading four saves and a 3.18 ERA (14 ER in 39.2 IP) and 37 strikeouts ... placed on the 7-day injured list on 8/14 ... assigned to the ACL Royals Blue (R) on 9/7 for rehab and finished his season with two games there.
 MISC: Graduated from the Colorado School of Mines with a mechanical engineering degree, threw 224.2 innings, but also hit .288 with a 1.142 OPS as an outfielder.

CONSECUTIVE BATTERS RETIRED: 5 (6/22/2022)

SCORELESS STREAK: 2.1 IP (6/22/2022)

- Ranked by MLB Pipeline as the No. 20 Royals prospect ... Ranked by Baseball America as the No. 26 Royals prospect
 2022: Assigned to NWA 6/3 after making team-best 10 starts for Quad Cities (A+), went 0-1 with a 5.36 ERA (24 in 40.1 IP) with 39 strikeouts ... struck out six across 5.0 innings in Double-A debut 6/7 @ TUL, 3 of 4 runs that scored came on home runs.
- across 3.0 infinings in Double-A Geodetic (# (#) (12) 3 of Arthus Lina Stored Carlie of Information (1) 19 and 19 strikeouts while holding opponents to a .181 batting average without allowing a home run before a season-ending injury ... in his last four starts, gave up just two earned runs in 15.0 innings.

2SFB, CB, SL, CH | CONSECUTIVE BATTERS RETIRED: 0

SCORELESS STREAK: 0.1 IP (6/12/2022)

- Ranked by MLB Pipeline as the No. 14 Royals prospect... Hanked by Baseball America as the No. 30 Royals prospect
 2022: 10 of 11 outings have been starts... pitched 5.0 scoreless on 5/8 @ SPR ... did not issue walk for first time on 5/14 vs. WCH, in 4.2 IP of relief ... pitched past 6.0 innings for first time in his career 6/9 @ TUL, with 7-inning CG shutout, allowed 3 H, 1 BB while striking out 5.
 2021: Named Quad Cities (A+) Pitcher of the Year ... across 22 starts, went 6.4 with a 3.75 ERA (39 ER in 93.2 IP), while striking out an organization-best 127 and walking just
- 37 ... named the High-A Central Pitcher of the Year and All-Star left-handed starting pitcher.

4SFB, SL, CH CONSECUTIVE BATTERS RETIRED: 4 (6/19/2022)

SCORELESS STREAK: 6.0 IP (6/19/2022)

- Ranked by MLD Pipeline as the No. 17 Royals prospect Ranked by Baseball America as the No. 22 Royals prospect
 2022: Started the season on Injured List with shin splints, assigned to NWA on 5/14 ... began the season with three short starts, moved to bullpen 6/2 ... first scoreless outing on 6/7 @ Tulsa, struck out side in 7th inning, added 4th strikeout in 8th inning.
 2021: Named an Mill.B. com Organization All-Star and Mlb Pipeline's Royals Pitching Prospect of the Year... pitched in 36 games out of the bullpen for Quad Cities, went 7-1 with four saves and a 3.58 ERA, with 121 strikeouts in 70.11 P. ... among minor league pitchers who threw 70.0 innings, ranked 1st with 15.48 K/9 and 40.9% strikeout %.

4SFB, CB, CH CONSECUTIVE BATTERS RETIRED: 1 (6/22/2022)

SCORELESS STREAK: 0.1 IP (6/22/2022)

- 2022: First two games came in relief, piggybacking Asa Lacy ... made spot start on 4/23 @ FRI, threw 4.0 scoreless vs. Jack Leiter, then made two more starts before transitioning back to bullpen ... returned to rotation 6/2 vs. CC, threw 5.0 scoreless innings with just one hit.
 2021: Spent the entire season with Quad Cities (A+), going 5-2 with two saves across 24 games (sixstarts) with a 3.77 ERA (30 ER in 71.2 IP) and 84 strikeouts ... first 16 appearances of the year all came in relief, six of his last eight were starts, including four straight to end they year.
 COLLEGE: Across 28 games (27 starts) at Penn State, went 6-12 with a 3.76 ERA (57 ER in 136.1 IP) while striking out 153 and walking just 69.

4SFB, SL, CH, 2SFB | CONSECUTIVE BATTERS RETIRED: 3 (6/21/2022)

SCORELESS STREAK: 1.2 IP (6/21/2022)

- His 64 career games pitched for Northwest Arkansas are the most among active Naturals pitchers, 16th all-time in NWA history.
 2022: Began the season 5 games with NWA, assigned to Omaha (AAA) on 4/28, back to NWA 5/24, to OWA 6/10 ... nine AAA games, 3.48 ERA 2021: Began the season with Omaha (AAA) and split the season between the Storm Chasers and NW Arkansas (AA), pitching in 34 games (1 start) with a 5.52 ERA (28 ER in 45.2 IP) ... pitched for Venezuela in the WBSC Baseball Americas Olympic Qualifying event May 31 to June 5.
 2019: Spent the entire year with NW Arkansas (AA), going 6-1 across 34 games (four starts) with a 3.35 ERA (28 ER in 75.1 IP)

CONSECUTIVE BATTERS RETIRED: 4 (6/22/22)

SCORELESS STREAK: 1.1 IP (6/22/2022)

- Ranked by Baseball America as the No. 25 Royals prospect
 2022: Did not allow a run across first four games and 11.1 IP of season ... 12 of 19 appearances have been scoreless.
 2021: Spent the entire season with Northwest Arkansas, pitching in 26 games (11 starts) and going 2-4 with a 5.99 ERA (47 ER in 70.2 IP ... ranked third on the Naturals pitching staff in strikeouts (78) and innings pitched (70.2), and fifth in both games pitched and games started.
 2019: Did not pitch due to injury ... had a nerve issue in his right bicep, only treatment was rest.

4SFB, 2SFB, SL, CH | **CONSECUTIVE BATTERS RETIRED:** 3 (6/17/22 to 6/19/22) | **SCORELESS STREAK:** 1.1 |P (6/17/22 to 6/19/22)

- Ranked by MLB Pipeline at the No. 27 Royals prospect
 2022: Assigned to NWA 5/31 after pitching 13 games (4 starts) for Quad Cities, went 0-1 with a 4.29 ERA (10 ER in 21.0 IP) with 39 strikeouts ... among Royals minor league pitchers with at least 20.0 innings pitched, his 38.4% K% and 15.80 K/9 rank first, while his .186 opponents' average is tied third.
 2021: Assigned to Quad Cities (A+) on May 23 and pitched two games in relief for the River Bandits, going 1-0 with a 491 ERA (2 ER in 3.2 IP) with one walk and six strikeouts, and the strike of the strike outs are striked to the strike of the strike outs and the strike outs are striked to the strike outs.
- before being placed on the Injured List on June 14, and missed rest of the season with a nagging shoulder injury ... first 3.2 innings were scoreless before allowing two runs. SCORELESS STREAK: 0.0 IP

CONSECUTIVE BATTERS RETIRED: 0

- Ranked by MLB Pipeline as the No. 10 Royals prospect ... Ranked by Baseball America as the No. 24 Royals prospect ... rated as having the "Best Control" among Royals' pitching. spects in the 2022 Best Tools survey from BA.
 12: Two scoreless starts: 4/16 & 4/22, 9.0 IP total ... after 2.0 inning start on April 10, last EIGHT starts have been at least 4.0 innings.
- 2021: Began the season in Quad Cities (A+) and after stops with NW Arkansas (AA) and Omaha (AAA), made his Major League debut on Sept. 30 vs. Cleveland, pitching 5.0 innings and allowing two runs with four strikeouts ... 108 strikeouts between the three MiLB levels ranked 8th among Royals minor pitchers, as did 88.1 innings pitched. SCORELESS STREAK: 7.0 IP (6/4/22 to 6/18/22)

4SFB. 2SFB. SL. CH | CONSECUTIVE BATTERS RETIRED: 6 (6/18/2022)

- 2022: Pitched a scoreless Cactus League inning with a strikeout on 3/29 against his dad's Seattle Mariners ... his .185 opponents' batting average is 2nd-lowest along Royals minor league pitchers with at least 20.0 IP ... 14.73 K/9 and 36.2% K% rank third and fourth behind Alec Marsh and Christian Chamberlain. 2021: Pitched 22 games for Quad Cities, went 1-0 with eight saves (in 10 chances) and a 3.19 ERA (11 ER in 31.0 IP) and 39 strikeouts ... eight saves ranked tied second in the Royals' system ... 15 of his 22 outings were scoreless, only allowing more than one run three times.
- MÍSC: Fúll name is Jonah Seaver Dípoto, after Tom Seavér ... father Jerry Dipoto is currently the President of Baseball Operations for the Seattle Mariners, formerly their GM

SI, 4SFB, SL, CH CONSECUTIVE BATTERS RETIRED: 7 (6/21/2022)

CAREER HIGHS

- IP 5.0 (5x) Last: 9/3/17 vs. Orem

 K 7 (2y) Last: 7/1/10
- 7 (2x) Last: 7/1/18 vs. Asheville 5 5/27/22 @ Midland BB Н 8 (3x) Last: 9/3/17 vs. Orem 9/9/17 @ Ogden
- NP 95 (8/28/17@Ogden IP 4.0 (4x) Last: 6/10/22 @ Tulsa
- 6 7/13/21 @ Myrtle Beach 4 4/9/22 @ Springfield
- 6 (2x) Last: 9/18/21 vs. South Bend
- 8 4/9/22 @ Springfield
- 73 6/10/22@Tulsa
- P 6.1 5/31/22 vs. Corpus Christi
 K 11 5/14/21 vs. Tulsa
 BB 5 5/14/21 vs. Wichita
 H 10 6/11/22@Tulsa
- R 8 6/11/22@Tulsa NP 98 6/11/22@Tulsa
- | IP | 7.0 | (2x) Last: 6/18/17 vs. Asheville | K | 10 | 5/21/17 @ Charleston | BB | 5 | (6x) Last: 6/30/21 @ Springfield
- 10 6/18/21 @ San Antonio 7 6/18/21 @ San Antonio 96 6/12/17 vs. Greenville
- | IP | 6.2 | (9/9/21 @ St. Paul) | K | 12 | (2x) Last: 8/1/18 @ Pulaski | BB | 6 | 5/10/22 vs. Wichita |
- 10 7/13/21@Indianapolis
- R 8 (2x) Last: 8/11/21 vs. lowa NP 104 7/30/19 vs Favetteville
- IP 3.1 (2x) Last: 5/7/22 @ Arkansas (2x) Last: 4/15/22 vs. Cedar Rapids
- (2x) Last: 6/5/22 vs. Corpus Christi
- (3x) Last: 6/5/22 vs. Corpus Christi 51 6/24/21 vs. Myrtle Beach
- 5.2 7/16/21@Beloit
- 5/20/22 @ Dayton (2x) Last: 6/12/22 @ Tulsa BB 5 8 4/27/22 vs. South Ben 5 5/26/22 @ Fort Wayne 4/27/22 vs. South Bend
- NP 89 5/14/22 vs. Wisconsin
- IP 7.0 6/9/22 @ Tulsa K 10 (2x) Last: 6/3/22 vs. Corpus Christi
- 5 4/9/22@Springfield Н
- 12 7/29/19 vs. Missoula 9 7/29/19 vs. Missoula NP 93 6/14/22 vs. Arkansas
- IP 3.0 (5x) Last: 8/12/21 vs. Beloit
- IP 5.0 (4x) Last: 6/21/22 vs. Springfield
 K 7 (5x) Last: 5/21/22 @ Arkansas (5x) Last: 5/21/22 @ Arkansas
- BB (2x) Last: 6/15/22 vs. Arkansas
- R 5 (2x) Last: 5/30/21 @ Dayton NP 97 6/21/22 vs. Springfield
- **IP 9.0** 7/7/18 vs. Greensboro
- NP 113 7/7/18 vs. Greensboro | P | 7.0 | 8/30/18 vs. Augusta | K | 9 | 8/30/18 vs. Augusta | BB | 5 | (2x) Last: 8/1/21 vs. Wichita
- 8 6/22/18 vs. Charleston 8 6/22/18 vs. Charleston
- NP 95 6/22/18 vs. Asheville | P | 95 | 0/2Z/18 Vx, ASREVIIIE |
 | P | 27 | (2x) Last: 5/14/22 vx. Wisconsin | |
 | K | 6 | 5/3/22 @ Cedar Rapids |
 | BB | 4 | 4/8/22 @ South Bend |
 | H | 4 | 4/20/22 @ Wisconsin |
 | R | 6 | 6/17/22 vx, Arkansas |
 | NP | 48 | 4/8/22 @ South Bend |
 | 10 | 50 | 6/22/23 @ Mistland |
 | 11 | 12 | 13 | 14 |
 | 12 | 13 | 14 |
 | 13 | 14 |
 | 14 | 15 | 16 |
 | 15 | 16 | 17 |
 | 16 | 17 |
 | 17 | 18 |
 | 18 | 18 |
 | 18 | 18 |
 | 19 | 19 |
 | 19 | 19 |
 | 10 | 19 |
 | 10 | 19 |
 | 10 | 19 |
 | 11 | 19 |
 | 11 | 19 |
 | 12 | 19 |
 | 12 | 19 |
 | 13 | 19 |
 | 14 | 19 |
 | 15 | 19 |
 | 15 | 19 |
 | 16 | 19 |
 | 17 | 19 |
 | 18 | 19 |
 | 19 | 19 |
 | 10 | 19 |
 | 10 | 19 |
 | 10 | 19 |
 | 10 | 19 |
 | 10 | 19 |
 | 10 | 19 |
 | 10 | 19 |
 | 10 | 19 |
 | 10 | 19 |
 | 10 | 19 |
 | 10 | 19 |
 | 10 | 19 |
 | 10 | 19 |
 | 10 | 19 |
 | 10 | 19 |
 | 10 | 19 |
 | 10 | 19 |
 | 10 | 19 |
 | 10 | 19 |
 | 10 | 19 |
 | 10 | 19 |
 | 10 | 19 |
 | 10 | 19 |
 | 10 | 19 |
 | 10 | 19 |
 | 10 | 19 |
 | 10 | 19 |
 | 10 | 19 |
 | 10 | 19 |
 | 10 | 19 |
 | 10 | 19 |
 | 10 | 19 |
 | 10 | 19 |
 | 10 | 19 |
 | 10 | 19 |
 | 10 | 19 |
 | 10 | 19 |
 | 10 | 19 |
 | 10 | 19 |
 | 10 | 19 |
 | 10 | 19 |
 | 10 | 19 |
 | 10 | 19 |
 | 10 | 19 |
 | 10 | 19 |
 | 10 | 19 |
 | 10 | 19 |
 | 10 | 19 |
 | 10 | 19 |
 | 10 | 19 |
 | 10 | 19 |
 | 10 | 19 |
 | 10 | 19 |
 | 10 | 19 |
 | 10 | 19 |
 | 10 | 19 |
 | 10 | 19 |
 | 10 | 19 |
 | 10 | 19 |
 | 10 | 19 |
 | 10 | 19 |
 | 10 | 19 |
 | 10 | 19 |
 | 10 | 19 |
 | 10 | 19 |
 | 10 | 19 |
 | 10 | 19 |
 | 10 | 19 |
 | 10 | 19 |
 | 10 | 19 |
 | 10 | 19 |
 | 10 | 19 |
 | 10 | 19 |
 | 10 | 19 |
 | 10 | 19 |
 | 10 | 19 |
 | 10 | 19 |
 | 10 | 19 |
 | 10 | 19 |
 | 10 | 19 |
 | 10 | 19 |
 | 10 | 19 |
 | 10 | 19 |
 | 10 | 19 |
 | 10 | 19 |
 | 10 | 19 |
 | 10 | 19 |
 | 10 | 19 |
 | 10 | 19 |
 | 10 | 19 |
 | 10 | 19 |
 | 10 | 19 |
 | 10 | 19 |
 | 10 | 19 |
 | 10 | 19 |
 | 10 | 19 |
 | 10 | 19 |
 | 10 | 19 |
 | 10 | 19 |
 | 10 | 19 |
 | 10 | 19 |
 | 10 | 19 |
 | 10 | 19 |
 | 10 | 19 |
 | 10 | 19 |
 | 10 | 19 |
 | 10 | 19 |
 | 10 | 19 |
 | 10 | 19 |
 | 10 | 19 |
 | 10 | 19 |
 | 10 | 19 |
 | 10 | 19 |
 | 10 | 19 |
 | 10 | 19 |
 | 10 | 19 |
 | 10 | 19 |
 | 10 | 19 |
 | 10 | 19 |
 |

- 6.2 5/29/22 @ Midland 10 (2x) Last: 6/4/22 vs. Corpus Christi 4 (2x) Last: 8/18/18 @ AZL Mariners
- 11 (2x) Last: 7/26/19 @ Princeton
- 9 7/26/19 @ Princeton 94 (2x) Last: 6/4/22 vs. Corpus Christi IP 3.0 (4x) Last: 5/16/21 vs. Cedar Rapids
- 5/16/21 vs. Cedar Rapids
- | Sylvaste 1/8/22 @ Springfield | H | 4 | (3x) Last: 4/8/22 w. Springfield | H | 4 | (3x) Last: 6/15/22 vs. Arkansas | R | 3 | (4x) Last: 7/30/21 vs. South Bend | NP | 46 | 6/4/22 vs. Corpus Christi





BULLPEN BRIEFS

	NATURAL:	S RELIEVERS	ENTRA	NCE SIT	UATION	I	NNI	NG	EΝ	TER	ING	T	HE (GAI	ME	INHER	ITED R U	NNERS	1-2	2-3 I NI	NINGS
PIT	CHER	LAST APPEARANCE (NWA)	LEAD	TRAIL	TIED	1	2	3	4	5	6	7	8	9	10+	BR INHER.	BR SCORE	% SCORE	TOTAL	POSSIBL	E % 1-2-
38	Biasi, Dante	FRI 5/27 @ Midland (2.0 IP)	3	3	-		2			1	2	-	-	-	-	3	0	0.0%	5	17	29.4%
28	Brentz, Jake	WED 6/22 vs. Springfield (0.0 IP)	2	-	-	-	-	-	-	-	1	1	-	-	-	-	-	-	1	1	100.0%
14	Capps, Holden	TUE 6/21 vs. Springfield (1.2 IP)	6	7	2	-	-	1	1	3	5	2	1	2	-	7	1	14.3%	4	19	21.1%
51	Chamberlain, Christian	WED 6/22 vs. Springfield (1.1 IP)	2	3	1	-	-	-	2	-	1	2	1	-	-	1	0	0.0%	1	6	16.7%
	Cosby, Christian	THU 6/16 vs. Arkansas (1.0 IP)	1	4	1	-	1	-	1	2	2	-	-	-	-	5	4	80.0%	1	8	12.5%
45	Del Rosario, Yefri	SUN 6/19 vs. Arkansas (1.0 IP)	8	9	2	-	-	1	2	1	5	3	5	3	-	13	3	23.1%	10	36	27.8%
55	Dipoto, Jonah	TUE 6/21 vs. Springfield (2.1 IP)	7	11	1	-	-	-	-	-	3	7	8	2	-	18	4	22.2%	9	24	37.5%
	Haake, Zach	TUE 4/19 @ Frisco (2.2 IP)	1	2	-	-	-	1	-	1	1	-	-	-	-	3	3	100.0%	2	7	28.6%
33	Klein, Will	WED 6/22 vs. Springfield (2.0 IP)	4	2	-	-	-	-	-	1	2	2	1	-	-	1	1	100.0%	6	10	60.0%
	Peacock, Matt	WED 6/15 vs. Arkansas (1.0 IP)	1	-	-	-	-	-	-	-	-	1	-	-	-	-	-	-	0	1	0.0%
27	Pennington, Walter	THU 6/16 vs. Arkansas (2.2 IP)	6	4	5	-	-	-	2	3	1	4	3	1	1	11	1	9.1%	9	23	39.1%
17	Phillips, Zack	SAT 6/4 vs. Corpus Christi (2.2 IP)	2	10	1	1	1	1	-	3	2	1	2	1	1	9	0	0.0%	6	23	26.1%
	Smith, Patrick	THU 5/12 vs. Wichita (0.1 IP)	1	1	1	-	-	-	-	-	2	1	-	-	-	-	-	-	-	-	-
39	Sotillet, Andres	WED 6/22 vs. Springfield (2.0 IP)	7	2	1	-	-	-	1	1	-	1	6	2	-	7	0	0.0%	5	17	29.4%
	Speier, Gabe	WED 6/15 vs. Arkansas (1.0 IP)	1	-	-	-	-	-	-	-	1	-	-	-	-	-	-	-	0	1	0.0%
32	Veneziano, Anthony	SAT 5/14 vs. Wichita (4.2 IP)	-	1	-	-	1	-	-	-	-	-	-	-	-	3	1	33.3%	1	4	25.0%
	Willeman, Zach	THU 5/26 @ Midland (2.0 IP)	9	5	2	-	-	-	-	-	-	1	8	6	1	5	3	60.0%	8	20	40.0%
22	Woods Jr., Stephen	WED 6/22 vs. Springfield (0.2 IP)	11	6	1	-	-	1	1	1	2	10	1	2	-	7	1	14.3%	4	21	19.0%
			72	70	18	1	5	5	10	17	30	36	36	19	3	93	22	23.7%	72	238	30.3%
			/2	70	10				10	17	30	30	30	17		73		23.77	72	230	

STAR	ΓIN	G PI	TCHE	R SPL	ITS	1st F	PITCH S	TRIKES	1-2	2-3 I nni	NGS
PITCHER	GS	W-L	TEAM W-L	R SUPPORT	SUPPORT/START	FPS	TBF	% FPS	TOTAL	POSSIBLE	% 1-2-3
18 Marsh, Alec	12	1-5	3-9	28	2.33	141	237	59.5%	14	50	28.0%
32 Veneziano, Anthony	12	4-4	7-5	47	3.92	106	235	45.1%	13	49	26.5%
29 Parrish, Drew	10	4-3	5-5	27	2.70	134	215	62.3%	28	54	51.9%
53 Zerpa, Ángel	10	1-4	4-6	31	3.10	114	192	59.4%	9	54	16.7%
38 Biasi, Dante	7	1-2	5-2	26	3.71	61	133	45.9%	5	29	17.2%
33 Klein, Will	3	0-0	2-1	7	2.33	15	30	50.0%	0	3	0.0%
39 Martinez, Marcelo	3	1-1	2-1	15	5.00	39	55	70.9%	7	14	50.0%
21 Lacy, Asa	2	0-1	1-1	9	4.50	23	43	53.5%	3	9	33.3%
29 Murdock, Noah	2	0-1	1-1	4	2.00	20	41	48.8%	2	8	25.0%
17 Phillips, Zack	2	0-1	1-1	4	2.00	21	32	65.6%	1	5	20.0%
27 Pennington, Walter	1	0-0	0-1	3	3.00	8	13	61.5%	1	3	33.3%
	64			201	3.14	691	1,226	56.4%	83	278	29.9%

Naturals	STARTERS VS	. RELIEVERS
STARTER	S	RELIEVERS
12-20	W-L	19-13
5.06	ERA	5.49
277.2	INNINGS	286.2
264 (44)	HITS (HR)	290 (32)
166 (156)	R (ER)	195 (175)
138	BB	172
307	K	282
1.45	WHIP	1.61
.247	AVG	.264

	STARTING PITCHER/CATCHER MATCHUPS																														
	L	OGAN	PORT	ER			SE	BASTI	AN RI	VER	0			GA	VIN S	TUPIE	NSK	(1			T	YLER	CRO	PLE	Υ			T	OTALS		
PITCHER	GS W-L	ERA	IP	ER	BB SO	GS	W-L	ERA	IP	ER	BB	SO	GS V	V - L	ERA	IP	ER	BB	SO	GS	W - L	ERA	IP	ER	BB	SO	GS W-L	ERA	IP	ER	BB SO
18 Marsh, Alec	6 1-2	7.24	27.1	30	10 46	4	0 - 1	5.94	16.2	15	8	28	1	0 - 1	13.50	2.0	4	4	5	1	0 - 1	9.00	5.0	7	3	4	12 1-5	7.24	51.0	41	25 83
32 Veneziano, Anthony	4 0-1	6.62	17.2	19	12 21	3	1-2	12.27	7.1	10	10	4	2	1-0	1.59	11.1	8	4	8	3	2 - 1	4.20	15.0	13	6	15	12 4-4	5.61	51.1	32	32 48
28 Parrish, Drew	3 2-1	3.16	17.1	14	4 11	4	1-1	3.32	19.0	10	7	16	3	1-1	0.00	18.2	7	3	21	-	-	-	-	-	-	-	10 4-3	2.13	55.0	13	14 48
53 Zerpa, Ángel	4 0-2	4.82	18.2	22	6 24	4	1-0	0.98	18.1	17	5	18	1	0 - 1	4.05	6.2	8	1	9	1	0 - 1	31.50	2.0	6	2	0	10 1-4	4.34	45.2	22	14 51
38 Biasi, Dante	4 0-0	6.06	16.1	20	10 15	2	0 - 1	3.00	9.0	7	7	7	1	1 - 0	0.00	5.0	1	3	4	-	-	-	-	-	-		7 1-1	4.15	30.1	14	20 26
33 Klein, Will	2 0-0	16.88	2.2	6	7 1	1	0 - 0	20.25	1.1	2	5	1	-	-	-	-	-		-	-	-			-	-	-	3 0-0	18.00	5.0	10	17 4
39 Martinez, Marcelo	2 0-0	3.38	8.0	5	6 10	1	1-0	1.50	6.0	2	1	7	-	-	-	-	-	-	-	-	-	-	-	-	-	-	3 1-0	2.57	14.0	4	7 17
21 Lacy, Asa		-	-	-		1	0 - 0	6.75	4.0	1	3	6	-	-	-	-	-	-	-	1	0 - 1	3.18	5.2	5	2	7	2 0-1	4.66	9.2	5	5 13
29 Murdock, Noah	1 0-1	7.20	5.0	7	0 6	-	-	-	-	-	-	-	1	0 - 0	4.91	3.2	4	5	4	-	-	-	-	-	-	-	2 0-1	6.23	8.2	6	5 10
17 Phillips, Zack	1 0-0	9.00	4.0	6	2 5	1	0 - 1	54.00	1.0	5	2	1	-	-	-	-			-	-	-		-			-	2 0-1	18.00	5.0	10	4 6
27 Pennington, Walter		-	-			-	-	-	-	-	-		-	-	-	-	-	-	-	1	0 - 0	3.00	3.0	4	0	3	1 0-	0 3.00	3.0	1	0 3
Relievers	12 - 5	4.51	119.2	115	64 129	-	5-6	6.56	104.1	116	63	101		2 - 1	4.72	34.1	31	28	36		0 - 1	6.35	28.31	27	17	16	19 - 1.	3 5.49	286.2	175	172 282
TOTALS	27 15 - 12	5.25	236.2	138	121 268	21	9 - 12	5.87	187.0	122	111	189		5 - 4	3.09	81.2	28	48	87	7	2 - 5	6.41	59.0	42	30	45	64 31 3	3 5.28	564.1	331	310 589
	CS/ATT	8/2	28	PCT	28.6%	cs	/ATT	4/	30	PCT	13.3	%	CS/A	ATT	0,	/7	PCT	0.0	%	CS	/ATT	1/	12	PCT	8.3	%	CS/ATT	1.	3/77	PCT	16.9%

									CAT	ГСН	ER I	PIT	CHI	NG	ST/	ATS									
	CATCHERS	W	L	ERA	GS	SV	IP	Н	R	ER	HR	НВ	BB	IBB	SO	WHIP	AVG	WP	GDP	TBF	SB	CS	ATT	%CS	PB
11	Logan Porter	15	12	5.25	27	6	236.2	244	148	138	35	14	121	3	268	1.54	.266	13	16	1,059	20	8	28	28.6%	1
3	Sebastian Rivero	9	12	5.87	21	1	187.0	185	133	122	22	12	111	2	189	1.58	.258	14	20	853	26	4	30	13.3%	3
44	Gavin Stupienski	5	4	3.09	9	1	81.2	63	36	28	5	4	48	0	87	1.36	.179	4	8	352	7	0	7	0.0%	0
2	Tyler Cropley	2	5	6.41	7	0	59.0	62	44	42	14	4	30	0	45	1.56	.231	2	5	268	11	1	12	8.3%	0

	N	ATURAL	s Pitcher P	ICKOFF LOG	(4)	
	DATE	INNING	PITCHER	RUNNER	BASE	OUT#
1	4/16 vs. Wichita	A 3	Ángel Zerpa (1)	Kevin Merrell	1st	1
2	4/28 vs. Amarillo	▲ 3	Ángel Zerpa (2)	Blaze Alexander	2nd	1
3	5/18 @ Arkansas	▼ 6	Zack Phillips (1)	Patrick Frick	1st	2
4	5/21 @ Arkansas	▼ 3	Dante Biasi (1)	Cade Marlowe	2nd	3

Auton	MATIC	Balls Calli	ed on N atur	ALS PITCH	iers (10)
DATE	INNING	Umpire	PITCHER (# IN '22)	COUNT AT CALL	BATTER RESULT (COUNT)
4/19/2022 @ Frisco	▼ 2	Jake Bruner	Alec Marsh (1)	0-0	Strikeout (1-2)
4/19/2022 @ Frisco	▼ 8	Jake Bruner	Stephen Woods Jr. (1)	3-1	Walk (3-1)
4/21/2022 @ Frisco	▼ 3	Benjamin Engstrand	Anthony Veneziano (1)	1-2	Walk (3-2)
4/26/2022 vs. Amarillo	▲ 3	Tanner Dobson	Drew Parrish (1)	0-0	Popout (1-2)
4/30/2022 vs. Amarillo	▲ 3	Harrison Silverman	Alec Marsh (2)	1-1	Strikeout (3-2)
5/1/2022 vs. Amarillo	▲ 1	Willie Traynor	Drew Parrish (2)	0-2	Popout (1-2)
5/21/2022 @ Arkansas	▼ 1	Chris Presley-Murphey	Will Klein (1)	0-0	Walk (3-2)
5/26/2022 @ Midland	▼ 8	Benjamin Engstrand	Zach Willeman (1)	0-0	Bunt Single (1-0)
6/14/2022 vs. Arkansas	▲ 7	Tanner Dobson	Holden Capps (1)	2-2	Double Play (3-2)
6/16/2022 vs. Arkansas	▲ 4	Willie Traynor	Stephen Woods Jr. (2)	3-2	Walk (3-2)
6/18/2022 vs Arkansas	A 2	Harrison Silverman	Ángel Zerna (1)	3-1	Walk (3-1)

PLAYER

JOHN **RAVE**

OUTFIELDER • L/L • 6'0" • 185 • 12/30/1997 (24) 2019 MLB Draft — Round 5 (Illinois State)
Born: Canton, Illinois • Resides: Bloomington, Illinois

TYLER **CROPLEY**

CATCHER • R/R • 5'11" • 185 • 12/10/1995 (26) Signed 10/8/2020 as a Minor League Free Agent Born: Sioux City, Iowa • Resides: Cedar Rapids, Iowa

SEBASTIAN RIVERO

CATCHER • R/R • 6'1" • 215 • 12/10/1995 (27) Signed 7/12/2015 as an International Free Agent Born: Maracay, Venezuela • Resides: Mariara, Venezuela

RYAN GROTJOHN

INF/OF • L/R • 6'2" • 175 • 4/25/1995 (27) Signed 1/27/2022 as a Minor League Free Agent Born: Bakersfield, California • Resides: Scottsdale, Arizona

BRHET BEWLEY

INF/OF • R/R • 5'11" • 182 lbs • 1/30/1997 (25) 2018 MLB Draft — Round 32 (University of San Diego)
Born: Temecula, California Resides: Winchester, California

MAIKEL **GARCIA**

INFIELDER • R/R • 6'0" • 145 • 3/3/2000 (22) Signed 7/27/2016 as an International Free Agent Born/Resides: La Sabana, Venezuela

JAKE **MEANS**

INFIELDER • R/R • 6'2" • 215 • 4/14/1996 (26) 2019 MLB Draft —Round 22 (Indiana State) Born/Resides: Gardner, Kansas

LOGAN **PORTER**

CATCHER • R/R • 6'0" • 200 • 7/12/1995 (26) Signed 6/21/2018 as a Non-Drafted Free Agent Born: Phoenix, Arizona • Resides: Surprise, Arizona

TUCKER 2 **BRADLEY**

OUTFIELDER • L/L • 6'0" • 206 • 5/6/1998 (24) Signed 6/23/2020 as a Non-Drafted Free Agent Born/Resides: Chickamauga, Georgia

NICK LOFTIN

INF/OF • R/R • 6'1" • 180 • 9/25/1998 (23) 2020 MLB Draft - CBA Round (32nd Overall) Born/Resides: Corpus Christi, Texas

ROBBIE GLENDINNING

INFIELDER • R/R • 6'2" • 198 • 10/6/1995 (26) Signed 2/22/2022 as a Minor League Free Agent Born: Perth, Western Australia • Resides: Kansas City, MO

TYLER **GENTRY**

OUTFIELDER • R/R • 6'2" • 200 • 2/1/1999 (23) 2020 MLB Draft —Round 3 (Alabama) Born: Memphis, Tennessee • Resides: Arlington, Tennessee

SEULY IMATIAS

OUTFIELDER • R/R • 6'3" • 225 • 9/4/1998 (23) Sianed 7/4/2015 as an International Free Agent Born/Resides: La Isabela, Dominican Republic

QUICK NOTES

- 2022: Began the season with NWA, assigned to Omaha (AAA) on May 25 and went 3-for-16 across five games, assigned back to NWA June 4.
 2021: Named an Mil.B.com Organization All-Star in the outfield for Kansas City.... spent the season with Quad Cities (A+), playing in 77 games and hit .252/.352/.453 (70-for-278) ...hit 14 homers and stole 13 bases, making him one of five 13-13 players in the system in 2021.
- 2019: Assigned to Burlington (R) after being drafted and played 15 games in the Appalachian League before being promoted to Lexington (A) on 7/7, where he finished the season ... combined to slash .234/.326/.320 (54-for-231) across the two levels with 13 XBH and 16 RBI.

ON-BASE BASE STREAK:

- 2022: Began the season with NWA, went 1-for-8 across four games, placed on IL 4/19 ... rehabbed 5 games with ACL Royals and Columbia (A) from 6/6 to 6/12, went 4-for-16 with a double and walk, returned to Naturals on 6/14 and singled in his first at-bat back.
- 2021: Spent the entire season with Northwest Arkansas (AA) ... across 26 games (19 starts), slashed .194/.325/.313 (13-for-67) with two home runs and six runs batted in... 6 of his 13 hits came in the month of July, where he hit .261 (6-for-23) in 10 games, with a double and three walks ... caught 5 of 12 would-be base stealers (42.0% CS).
- 2019: Limited to 41 games with the Hagerstown Suns (A) and spent time on the injured list, hit .187 /.294/.276 (23-for-123).
- COLLEGE: Played 2015 and 2016 at lowa Western CC before transferring to the University of lowa for 2017 and 2018. ON-BASE BASE STREAK:

- 2022: Assigned to NW Arkansas to begin the season, recalled by Kansas City May 8-13 and May 17-28 ... in three Major League games (5/12, 5/19, 5/22), went 0-for-7 with one walk & four strikeouts ... had first 2-homer game of his career on 4/27 vs. Amarillo ... returned to action for NWA on 6/15.
- 2021: Split the season between Omaha (AAA) and Kansas City, appearing in 17 games (9 starts) for the Royals in his first Major League season and slashed .175/.250/.225 (7-for-40) ... made his Major League debut on 5/8 against the White Sox as the starting catcher ... appeared in 42 games with the Storm Chasers and slashed .260/.319/.380 (39-for-150) and threw out 10 of 34 would-be base stealers (29%).

HIT STREAK: ON-BASE BASE STREAK:

- 2022: Started season 0-for-11, first hit of season was 2nd inning home run on 4/30 vs. Amarillo.
- 2021: Released by Arizona on 1/8, spent the season in the American Association with the Kansas City Monarchs and was named the American Association All-Star at 2B, slashing .329/.436/.523 (109-for-339) with 10 HR and 60 RBI for the league champions ... led the team in OBP and ranked second on the team in AVG, BB (55) and SB (12)
- 2017-2019: Spent three seasons in the Diamondbacks' system originally Arizona's 10th-round pick in 2017 ... reached as high as Double-A Jackson in 2018 and 2019 ... won league championships with Jackson and Visalia (A+) in 2019.

HIT STREAK: ON-BASE BASE STREAK: 6 Games (6/10 to 6/19) .286 (4-for-14), 2 BB, 1 HBP

- 2022: Began the season on Injured List, activated by NW Arkansas on 5/3 ... went 2-for-5 in his first game of the season on 5/5 @ SPR, with a solo home
- run in the sixth inning, his second hit of the day ... went 3-for-3 with a double & two runs off the bench, 5/25 @ MID, tied single-game career high in hits.

 2021: Spent most of the season with NW Arkansas (AA), slashing .230/.284/.363 (47-for-204) across 56 games ... out of action for a month, on the Injured List between 8/10 ... appeared at 2nd base, (23 games), 3rd base (23 games), left field (5 games) and DH (5 games), also pitched one inning (7/25 @ Tulsa).
- 2019: Spent the entire season with Lexington (A), playing in 60 games, while slashing .252/.356/.307 (51-for-202) with one HR and 17 RBI.

ON-BASE BASE STREAK: 2 Games (6/12 to 6/19) 1.000 (4-for-4), 3 BB HIT STREAK: 2 Games (6/12 to 6/19) 1.000 (4-for-4), 12B

- Ranked by MLB Pipeline as the No. 18 Royals prospect ... Ranked by Baseball America as the No. 28 Royals prospect ... rated as having the "Best Infield Arm" among Royals"
- Natine Us with Cippenies as use to 10 roysus prospects. In additional by discount interface as the two 20 roysus prospects in Baseball America's 2022 Best Tools survey.
 2022: Has reached base in 53 of 60 games, reaching base multiple times on 36 occasions... team-best 20 multi-hit games and 12 multi-run games... 14-game hitting streak from 4/27 to 5/12: hit; 397 with .970 oPS ... hit his first home run of the season 6/10 @ TUL, three-run shot cap 8-run 7th inning.
 2021: Split season between 47 (A), and Quad Cities (A+), dashed .291/.380/.405 (120-for-480) between the two levels... ranked third in the RoyalS minor league system in average (.291) among qualified hitters and sixth in BABIP (.341) ... fifth in the system in hits (120), tied fourth in steals (35) ... added to KC 40-man roster on 11/19/21.

HIT STREAK: 3 Games (6/19 to 6/22) .250 (3-for-12) ON-BASE STREAK: 3 Games (6/19 to 6/22) .250 (3-for-12), 2 BB

- 2022: Reached base 4 times in back-to-back games, 5/27 and 5/28 @ Midland ... doubled 6 times in 8-game stretch, 5/24 to 6/1. • 2021: Spent the first month and a half of the season with Columbia (A) before a promotion to Quad Cities (A+) on 6/15, where he finished out the season ... combined to slash .222/.343/.429 (76-for-343) over 97 games, with 16 home runs and 52 runs batted in ... assigned to the Surprise Saguaros of the Arizona Fall League after the MiLB season ...
- across 19 games, slashed .171/.244/.271 (12-for-70) with four doubles • MISC: Younger brother of Baltimore starting pitcher John Means ... attended Gardner Edgerton HS, same high school as Bubba Starling ... college teammates with Clay Dungan

HIT STREAK: ON-BASE BASE STREAK:

- 2022: Has reached in 42 of 45 games ... Royals system leader in batting average (.331), on-base percentage (.469) and OPS (1.008), 3rd in SLG (.539) ... ranks 2nd in both Texas League and Double-A, 3rd among ALL qualified full-season MilB hitters with his .469 OBP ... in Texas League, 5th in OPS, 7th in AVG, 10th in SLG.
 2021: Spent the season with Quad Oties (A+) and slashed .241/.368/.451 (62-for-257) in 77 games ... named a High-A Central post-season All-Star at catcher ... hit a walk-off
- homer in Game 4 of the High-A Central Championship Series on 9/25 to win 2-1 and force Game 5.
- MISC: Grew up down the street from Surprise Stadium, was a clubbie for the AZL Royals the summer of 2011 while in high school, also caught bullpens for the team.

HIT STREAK: ON-BASE BASE STREAK: 16 Games (5/31 to 6/22) .340 (17-for-50), 14 BB, 4 HBP

- 2022: Two of five home runs this season have been GRAND SLAMS, 4/23 @ Frisco and 5/12 vs. Wichita, both in 5th inning, first two of his pro career.
- 2021: Began his professional career splitting the year between Columbia (A) and Quad Cities (A+) and combined to slash .285/.380/.427 (94-for-330) with 30 extra-base hits and 45 runs batted in ... his .380 OBP ranked fourth among qualified Royals Minor Leaguers, while a .285 average and .807 OPS ranked eighth.
- 2017-2020: Played collegiately at the University of Georgia, where he slashed .317/.384/.412 (143-for-451) in 125 games with 14 doubles, nine home runs and 62 RBI ... lists his favorite college memory as playing at Baum-Walker Stadium his freshman season.

HIT STREAK: 2 Games (6/19 to 6/22) .500 (4-for-8), 12B

- ON-BASE BASE STREAK: 3 Games (6/18 to 6/22) .364 (4-for-11), 1 BB, 1 HBP
- Ranked by MLB Pipeline as the No. 4 Royals prospect... Ranked by Baseball America as the No. 12 Royals prospect... rated as having the "Best Strike-Zone Discipline" among. Royals' prospects in Baseball America's 2021 AND 2022 Best Tools surveys.

 2022: Tied first on team with 20 multi-hit games and second with 10 multi-run games ... has reached in 44 of 53 games, hits in 37 of 53 games ... did not
- start for five game stretch, June 1-5 nursing left shoulder soreness, after exiting May 31 game early, returned to action June 7 @ Tulsa.

 2021: Spent his first pro season with Quad Cities (A+) and slashed .289/.374/.464 (103-for-356) across 90 games, named an Mil.B.com Organization All-Star at third base ...
- won the High-A East Central batting title with a .289 average ...hit for the cycle on 8/1, going 5-for-6 at the plate with a walk-off homer in the ninth to complete the cycle. HIT STREAK: 3 Games (6/19 to 6/22) .500 (6-for-12), 2 2B ON-BASE BASE STREAK: 3 Games (6/19 to 6/22) .500 (6-for-12), 2 BB
- 2022: Has reached base in 49 of 54 games this season ... has reached base multiple times in 24 games ... 38 RBI rank 4th among Royals minor leaguers ... reached base in first 15 games of the season, April 8-29, also reached base in 17 games from May 21 to June 10, two longest streaks on team this season.
- 2021: Did not play, missing the entire year after undergoing Tommy John surgery ... tore his UCL while playing catch in February 2021.
 2017-2019: Drafted by Pittsburgh in the 21st Round in 2017 and spent three seasons in the Pirates organization, slashing .274/.361/.417 (174-for-636) across 189 games, reaching as high as Double-A Altoona in 2019 ... named a Florida State League Mid-season All-Star in 2019.

HIT STREAK: 2 Games (6/21 to 6/22) .429 (3-for-7)

- ON-BASE BASE STREAK: 7 Games (6/12 to 6/22) .250 (6-for-24), 5 BB Ranked by MLB Pipeline as the No. 24 Royals prospect
- 2022: Began season in Quad Cities (A+), assigned to NWA on 6/14 ...in 38 games with River Bandits, hit .336 (43-for-128), with 12 XBH, 23 RBI & .950 OPS.
- 2021: Spent his first pro season in Quad Cities (A+), slashing .259/.395/.449 (38-for-147) in 44 games with the River Bandits ... played everyday for the first two months of the season ... placed on the 7-Day injured list on 7/14 and then the 60-Day IL 8/2 ... recorded hits in 30 of 43 games with at least one plate appearance, reached in 38 of 43 games. • COLLEGE: Began his career at Walter State Community College in 2018 before transferring to the University of Alabama for the 2019 and 2020 seasons ... finished his career

with the Crimson Tide slashing .335/.420/.594 (89-for-266) in 73 games with 18 doubles, 17 homers and 63 RBI

- HIT STREAK: ON-BASE BASE STREAK: 3 Games (6/18 to 6/22) .308 (4-for-13), 1 BB, 1 HBP Ranked by Baseball America as the preseason No. 31 Royals prospect ... rated as having the "Best Outfield" among Royals' prospects in Baseball America's Best Tools surveys for five straight years, 2018 to 2022.
- 2022: Hit 14th walk-off HR in Naturals history, 6/4 vs. CC, two-run homer in 10th, his team-leading 9th HR of the season ... hit in the head by a pitch Friday
- 6/10 @ TUL, exited game and went on IL, activated 6/19 ... has reached in 11 of 12 games in June, 3 of 6 hits this month are home runs.

 2021: Split the season between Quad Cities (A+) and Northwest Arkansas (AA), with a rehab appearance for the ACL Royals, playing in 64 total games with a .213/.309/.511 (50-for-235) slash line ... after the MiLB season, assigned to Surprise of the Arizona Fall League, tied for the team lead both with six home runs and 20 runs batted in

HIT STREAK: ON-BASE BASE STREAK: 11 Games (6/2 to 6/22) .182 (6-for-33), 8 BB, 3 HBP

CAREER HIGHS

- H 4 (2x) Last: 8/1/21 vs. South Bend
- R 4 8/1/21 vs. South Bend 2 8/5/21 @ Cedar Rapids HR
- RRI (2x) Last: 8/3/21 @ Cedar Rapids
- BB 3 (2x) Last: 5/17/22 @ Arkansas
- SB 3 8/22/21 @ South Bend
- H 2 (11x) Last: 7/16/21 vs. Arkansas
- (5x) Last: 7/16/21 vs. Arkansas R
- HR (4x) Last: 8/7/21 @ Arkansas
- **RBI** (2x) Last: 5/23/21 @ Springfield
- BB (5x) Last: 5/16/21 vs. Tulsa SB 1 (2x) Last: 5/3/19 @ Augusta
- н 6/10/21@St Paul
- R 7/2/18 vs. Asheville
- 2 4/27/22 vs. Amarillo HR RBI
- (3x) Last: 6/10/21 @ St. Paul 2 (8x) Last: 5/4/22 @ Springfield BB
- **SB** (4x) Last: 8/17/21 vs. Columbus
- **H** 4 (2x) Last: 8/21/18 vs. Peoria
- R 6/26/18 @ Peoria
- HR (14x) Last: 6/5/22 vs. Corpus Christi
- RBI 7/27/18 vs. Beloit
- BB (2x) Last: 5/14/19 @ Mobile
- ςR 1 (13x) Last; 8/31/19 vs. Jacksonville
- H 3 (5x) Last: 5/25/22 @ Midland
- R 8/25/19 @ Augusta HR (9x) Last: 9/17/21 vs. Springfield
- RRI 7/20/21@Tulsa
- BB 3 (3x) Last: 9/1/19 @ Hickory
- 2 (2x) Last: 7/31/18 @ Pulaski SB
- (3x) Last: 5/1/22 vs. Amarillo
- (2x) Last: 4/8/22 @ Springfield R 4
- HR (7x) Last: 6/17/22 vs. Arkansas
- RBI 3 (4x) Last: 9/8/21 vs. Peoria
- BB 3 (5x) Last: 4/13/22 vs. Wichita
 - 3 6/20/19 @ Bristol
- 4 8/12/19 @ Greeneville н
- 4 R 7/9/21 @ Wisconsin
- HR (26x) Last: 6/14/22 vs. Arkansas RBI 4 (3x) Last: 6/14/22 vs. Arkansas
- BB (3x) Last: 7/9/21 @ Wisconsin
- (10x) Last: 6/18/22 vs. Arkansas SB
- H 4 8/6/19 @ Johnson City (4x) Last: 8/1/21 vs. South Bend
- R HR (5x) Last: 7/14/21 @ Beloit
- RBI (2x) Last: 8/10/21 vs. Beloit
- BB 3 (3x) Last: 4/9/22 @ Springfield
- SB 1 8/10/21 vs. Beloit 3 (11x) Last: 5/26/22 @ Midland Н
- R (3x) Last: 8/17/21 @ South Bend
- HR 2 8/10/21 vs. Beloit
- RBI 6/24/21 @ Beloit RR 8/27/21 vs Wisconsin
- SB (4x) Last: 5/21/22 @ Arkansas 8/1/21 vs. South Bend
- R 8/1/21 vs. South Bend HR
- (15x) Last: 6/9/22 @ Tulsa 1 **RBI** 5 4/22/22 @ Frisco
- BB (2x) Last: 9/5/21 @ Cedar Rapids
- SB 2 (2x) Last: 6/10/22 @ Tulsa н 4 5/3/19 vs. Lakeland
- (4x) Last: 5/27/22 @ Midland R HR (21x) Last: 5/24/22 @ Midland
- (3x) Last: 5/21/22 @ Arkansas RB
- BB (2x) Last: 6/17/19 vs. Harrisburg SB 2 6/3/19 @ Davtona
- H 3 (5x) Last: 6/15/22 vs. Tulsa R 3
- (2x) Last: 6/13/21 @ Peoria HR 6/2/21 vs. Beloit
- **RBI** 6 6/2/21 vs. Beloit BB 3 (3x) Last: 6/8/22 @ Peoria
- SB 1 (6x) Last: 5/11/22 vs. Wisconsin
- H 3 (15x) Last: 5/28/22 @ Midland R (4x) Last: 5/28/22 @ Midland
- HR (8x) Last: 9/18/21 vs. Springfield RBI 7/23/17 vs. Bristol
- BB 5/4/22 @ Springfield SB 1 (17x) Last: 8/28/21 vs. Springfield





HITTER HIGHLIGHTS

So Nice, They Did it	Μι	ILTI-	Нп	GA	MES	Μu	ILTI-	Run	GA	MES	Μu	ILTI-	RBI	GA	MES	M	ULTI-	-BB	Gar	ΛES	M	ULT	ı-K	Gan	1ES	M	JLTI-	SB	Gar	ИES
Twice (Or More)	2	3	4	5+	T	2	3	4	5+	T	2	3	4	5+	T	2	3	4	5+	T	2	3	4	5+	T	2	3	4	5+	T
Bates, Parker	-	-	-	-	-	-	-	-	-	-	-	-	-	-	-	-	-	-	-	-	1	-	-	-	1	1	-	-	-	1
7 Bewley, Brhet	4	1	-	-	5	1	-	-	-	1	-	-	-	-	-	1	-	-	-	1	2	2	-	-	4	-	-	-	-	-
12 Bradley, Tucker	12	2	-	-	14	9	-	-	-	9	2	1	2	-	5	2	-	-	-	2	2	-	-	-	2	2	-	-	-	2
2 Cropley, Tyler	-	-	-	-	-	1	-	-	-	1	-	-	-	-	-	-	-	-	-	-	1	-	-	-	1	-	-	-	-	-
Eaton, Nate	5	4	-	-	9	1	2	-	-	3	4	-	-	-	4	2	-	-	-	2	8	-	-	-	8	1	-	-	-	1
8 Garcia, Maikel	16	3	1	-	20	10	1	1	-	12	3	1	-	-	4	6	1	-	-	7	9	1	1	-	11	4	-	-	-	4
19 Gentry, Tyler	2	1	-	-	3	2	-	-	-	2	1	-	1	-	2	-	-	-	-	-	-	-	-	-	-	-	-	-	-	-
16 Glendinning, Robbie	14	-	-	-	14	3	3	-	-	6	8	3	1	-	12	6	-	-	-	6	16	7	-	-	23	-	-	-	-	-
4 Grotjohn, Ryan	1	-	-	-	1	-	-	-	-	-	3	-	-	-	3	1	-	-	-	1	4	4	-	-	8	-	-	-	-	-
13 Loftin, Nick	14	6	-	-	20	7	3	-	-	10	6	-	-	1	7	4	-	-	-	4	4	1	-	-	5	2	-	-	-	2
Massey, Michael	8	11	-	-	19	8	-	-	-	8	5	2	3	-	10	1	2	-	-	3	8	2	1	-	11	-	-	-	-	-
25 Matias, Seuly	6	4	-	-	10	2	2	-	-	4	7	4	-	-	11	3	1	-	-	4	14	7	1	-	22	-	-	-	-	-
9 Means, Jake	8	1	-	-	9	4	-	-	-	4	4	2	1	-	7	3	-	-	-	3	11	4	-	-	15	-	-	-	-	-
11 Porter, Logan	14	3	-	-	17	4	-	-	-	4	6	-	-	-	6	5	1	-	-	6	8	-	-	-	8	-	-	-	-	-
1 Rave, John	8	2	-	-	10	3	-	-	-	3	6	4	-	-	10	5	2	-	-	7	10	1	-	-	11	1	-	-	-	1
3 Rivero, Sebastian	4	1	-	-	5	1	1	-	-	2	2	1	-	-	3	3	-	-	-	3	4	1	-	-	5	-	-	-	-	-
44 Stupienski, Gavin	2	-	-	-	2	-	-	-	-	-	1	-	-	-	1		-	-	-	-	3	1	-	-	4	-	-	-	-	-
•	118	39	1	0	158	56	12	1	0	69	58	18	8	1	85	42	7	0	0	49	105	31	3	0	139	11	0	0	0	11

			Нітті	NG S	TREAKS								Dn-B	ASE	STF	REAKS					
PLAYER	CURRENT	LONGEST			DATES/F	RESUL	TS				CURRENT	LONGEST				DATES/RE	SULT	S			
	CORNENT	FOMOESI	START	END	AVG	2B	3B	HR	RBI	OPS	CORNEINI	FOMOLOI	START	END		AVG	2B	HR	BB	HBP	OBP
7 Bewley, Brhet	2	4	5/25	5/28	.368 (7 - 19)	2	0	0	1	.874	2	4 (2x)	6/1	6/5	.083	(1 - 12)	0	0	4	0	.313
12 Bradley, Tucker	2	6 (3x)	5/19	5/26	.526 (10 - 19)	1	1	1	6	1.451	3	8	5/19	5/28	.444	(12 - 27)	2	2	5	0	.531
2 Cropley, Tyler	-	4	4/17	6/19	.444 (4 - 9)	1	0	0	1	1.171	-	4	4/17	6/19	.444	(4 - 9)	1	0	0	4	.615
8 Garcia, Maikel	3	14	4/27	5/12	.397 (23 - 58)	6	0	0	6	.970	3	14	4/27	5/12	.397	(23 - 58)	6	0	8	0	.470
19 Gentry, Tyler	-	2	6/15	6/16	.444 (4 - 9)	1	0	1	1	1.333	3	3 (2x)	6/18	6/22	.308	(4 - 13)	1	2	1	1	.400
16 Glendinning, Robbie	2	6	4/22	4/29	.391 (9 - 23)	4	0	1	6	1.158	7	17	5/21	6/10	.258	(17 - 66)	3	1	8	3	.354
4 Grotjohn, Ryan	-	4	6/11	6/17	.364 (4 - 11)	2	0	0	2	.930	6	6	6/10	6/19	.286	(4 - 14)	2	0	2	1	.389
13 Loftin, Nick	3	6	5/4	5/10	.480 (12 - 24)	4	1	1	6	1.321	3	16	5/22	6/15	.279	(19 - 68)	4	2	8	1	.364
25 Matias, Seuly	-	5	5/25	5/31	.421 (8 - 19)	2	1	3	8	1.560	11	11	6/2	6/22	.182	(6 - 33)	0	3	8	3	.386
9 Means, Jake	-	5	5/27	6/1	.444 (8 - 18)	4	0	1	3	1.398	-	6	6/9	6/14	.364	(8 - 22)	2	1	2	0	.417
11 Porter, Logan	-	7	6/1	6/11	.435 (10 - 23)	2	0	3	6	1.465	16	16	5/31	6/22	.340	(17 - 50)	6	3	14	4	.507
1 Rave, John	-	5	5/3	5/8	.368 (7 - 19)	0	0	0	5	.797	-	8	4/16	4/26	.261	(6 - 23)	2	2	12	0	.514
3 Rivero, Sebastian	-	5	4/20	4/27	.333 (8 - 24)	3	0	2	6	1.028	-	9	4/20	5/4	.342	(13 - 38)	5	3	2	1	.381

BOLD indicates longest streak in 2022 among active players

Italics indicates longest personal streak is active

	Рітсне	s/PLAT	E APP	EARA	NCE & PL	ATE A	Арр	EARANCE D	EPTH
	PLAYER	AVG. P/PA	TOTAL PA	TOTAL P	LONGEST PA (#)	DATE	INN.	PITCHER	RESULT
	Bates, Parker	4.04	73	295	9 (2x)	June 4	▼ 3	Misael Tamarez (CC)	Walk
7	Bewley, Brhet	4.04	73	295	9	June 12	▲ 9	Guillermo Zuniga (TUL)	RBI Walk
12	Bradley, Tucker	3.75	207	776	9	June 15	▼ 6	Collin Kober (ARK)	Walk
2	Cropley, Tyler	3.38	24	81	7	June 14	▼ 5	Jake Haberer (ARK)	Strikeout Swinging
	Eaton, Nate	3.79	159	602	8 (2x)	May 22	▲ 6	Peyton Alford (ARK)	Strikeout Swinging
7	Garcia, Maikel	3.80	289	1,098	9 (3x)	June 19	▼ 8	Michael Stryffeler (ARK)	Strikeout Swinging
19	Gentry, Tyler	3.38	32	108	7	June 16	▼ 2	Emerson Hancock (ARK)	Home Run (Solo)
16	Glendinning, Robbie	4.35	235	1,023	11	May 18	▲ 5	Taylor Dollard (ARK)	Groundout (6-3)
4	Grotjohn, Ryan	4.18	65	272	9 (2x)	May 26	▲ 5	Jack Cushing (MID)	Walk
13	Loftin, Nick	3.52	253	891	9 (3x)	June 18	V 1	Connor Jones (ARK)	Walk
	Massey, Michael	3.75	248	930	10 (3x)	May 12	▼ 6	Louie Varland (WCH)	Home Run (Solo)
25	Matias, Seuly	3.95	207	817	12	June 2	▼ 5	Chandler Casey (CC)	Walk
9	Means, Jake	3.88	201	779	10	June 9	▲ 5	John Rooney (TUL)	Strikeout Swinging
11	Porter, Logan	4.06	196	795	9 (3x)	May 25	▲ 9	Wandisson Charles (MID)	Walk
1	Rave, John	4.30	217	933	8	April 16	▼ 7	Steven Cruz (WCH)	Walk
3	Rivero, Sebastian	3.75	97	364	11	April 22	▲ 9	Lucas Jacobsen (FRI)	Flyout (F9)
44	Stupienski, Gavin	3.64	39	142	7 (2x)	June 5	▼ 9	Jojanse Torres (CC)	Flyout (F7)
		3 00	2 5/12	0 006					

F	'INC	H HITTIN	IG LOG	
DATE	INNING	PINCH HITTER	HITTING FOR	RESULT
4/15/2022 vs. Wichita	▼ 9	John Rave	Tyler Cropley	Groundout (3-1)
4/16/2022 vs. Wichita	▼ 8	Maikel Garcia	Ryan Grotjohn	Lineout (L7)
4/17/2022 vs. Wichita	▼ 6	Sebastian Rivero	Tyler Cropley	Single
4/19/2022 @ Frisco	▲ 9	Tucker Bradley	Jake Means	Strikeout Looking
4/21/2022 @ Frisco	▲ 9	Ryan Grotjohn	Logan Porter	Strikeout Swinging
4/21/2022 @ Frisco	▲ 9	Gavin Stupienski	Jake Means	Flyout (F9)
4/22/2022 @ Frisco	▲ 9	Ryan Grotjohn	Micheal Massey	Strikeout Swinging
4/26/2022 vs. Amarillo	▼ 8	Tucker Bradley	Jake Means	Flyout (F8)
4/27/2022 vs. Amarillo	▼ 8	Gavin Stupienski	Logan Porter	Strikeout Swinging
4/30/2022 vs. Amarillo	▼ 9	Robbie Glendinning	Ryan Grotjohn	Strikeout Swinging
5/18/2022 @ Arkansas	▲ 9	Tucker Bradley	Jake Means	RBI Groundout (3U)
5/19/2022 @ Arkansas	▲ 9	Ryan Grotjohn	Logan Porter	Flyout (F7)
5/22/2022 @ Arkansas	▲ 8	Brhet Bewley	Maikel Garcia	Strikeout Swinging
5/29/2022 @ Midland	▲ 9	Logan Porter	Gavin Stupienski	Strikeout Swinging
6/3/2022 vs. Corpus Christi	▼ 7	Tucker Bradley	Micheal Massey	Strikeout Swinging
No	iturals	Pinch Hitters: 1-1	for-15, 8 K	

Naturals Pinch Hitters: 1-for-15, 8 K

Most-Used Pinch Hitter: Most Frequently Pinch-Hit For
Tucker Bradley (4x) Jake Means (4x)

NATURALS 10-PITCH AT-BAT LOG (9)

Date	Inning	PITCHES	BATTER	Pitcher	RESULT
April 10 @ Springfield	▲ 7	10	Michael Massey	Sean Kealey	Walk
April 16 vs. Wichita	▼ 7	12	John Rave	Steven Cruz	Walk
April 22 @ Frisco	▲ 9	11	Sebastian Rivero	Lucas Jacobsen	Flyout (F9)
April 22 @ Frisco	▲ 7	10	Michael Massey	Nick Staff	Walk
May 13 vs. Wichita	▼ 6	10	Michael Massey	Louie Varland	HOME RUN
May 17 @ Arkansas	▲ 5	10	John Rave	Peyton Alford	Walk
May 18 @ Arkansas	4 5	11	Robbie Glendinning	Taylor Dollard	Groundout (5-3)
June 2 vs. Corpus Christi	▼ 5	12	Seuly Matias	Chandler Casey	Walk
June 9 @ Tulsa (G1)	▲ 5	10	Jake Means	John Rooney	Strikeout Swng.

AUTOMATIC STRIKES CALLED ON NATURALS HITTERS (3)

Date	Inning	Umpire	HITTER	COUNT AT CALL	BATTER RESULT (COUNT)
4/15/2022 vs. Wichita	▼ 1	Isaias Barba	Maikel Garcia	0-0	Strikeout (2-2)
4/21/2022 @ Frisco	▲ 9	Benjamin Engstrand	Gavin Stupienski	1-0	Flyout, F9 (1-1)
6/20/2022 @ Tulsa	▲ 2	Tanner Dobson	Robbie Glendinning	0-1	Lineout, L4 (2-2)



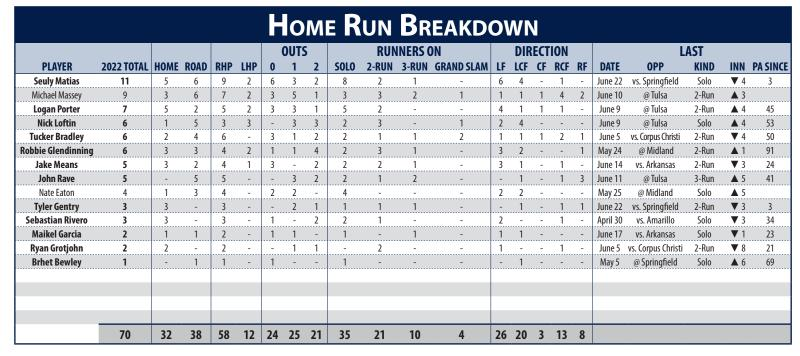




1 Jake Mears (1) 3 - 41/0/202 © Springfield RGF 1 2 2 1-1	P	PLAYER (SEASON NO.)	GM # – DATE	OPPONENT	DIRECTION	ON BASE	INNING	OUTS	COUNT	SCORE	FINAL
3 Robbie Glendming (1) 11 −4/20/2022			3 – 4/10/2022	@ Springfield	RCF	1	2	2	1-1	2-3	L, 10-5
Seby Matas (1)		John Rave (1)	10 - 4/19/2022		RF	1	3	1	2-2	2-0	L, 4-3
Seuly Matiss (1)						0		2		1-0	W, 7-2
6		,				1	•	1		3-1	W, 7-2
Seuly Matiss (2) 12 - 4/2/2022 Prisso LEF 0 4 0 0-2								1		5-2	W, 7-2
8 Michael Massey (1) 13 - 4/22/2022 @ Frisco LCF 1 1 1 1 -1 1-1 1 1 1 1 1 1 1 1 1 1 1 1						•	-	I		1-0	L, 12-2
9 Nick Loftin (1) 13 – 4/22/2022 @ Frisco LCF 3 5 5 1 2-1 11 Michael Massey (2) 14 – 4/23/2022 @ Frisco LCF 0 8 1 1 0-2 12 Nate Faton (1) 14 – 4/23/2022 @ Frisco LCF 0 9 9 0 3-2 13 Michael Massey (3) 15 – 4/24/2022 @ Frisco LCF 0 9 9 0 3-2 13 Michael Massey (3) 15 – 4/24/2022 @ Frisco LCF 0 9 9 0 3-2 13 Michael Massey (3) 15 – 4/24/2022 @ Frisco LCF 0 9 9 0 3-2 14 Robbies Glendmining (2) 16 – 4/26/2022 vs. Amarillo LCF 2 11 2 1-1 15 Seuly Matias (3) 17 – 4/27/2022 vs. Amarillo LCF 0 2 10 0-0 16 Sebastian Rivero (1) 17 – 4/27/2022 vs. Amarillo LF 0 2 0 0-0 16 Sebastian Rivero (1) 17 – 4/27/2022 vs. Amarillo LF 1 6 2 0-0 18 Jake Means (2) 18 – 4/28/2022 vs. Amarillo LF 0 3 0 0-1 18 Jake Means (2) 18 – 4/28/2022 vs. Amarillo LF 0 2 0 1-0 20 Sebastian Rivero (3) 20 – 4/30/2022 vs. Amarillo LF 0 2 0 1-0 21 Ryan Grotjohn (1) 20 – 4/30/2022 vs. Amarillo RCF 0 2 2 1-1 22 Michael Massey (4) 20 – 4/30/2022 vs. Amarillo RCF 1 2 2 2 3-2 23 Logan Potter (1) 21 – 5/1/2022 vs. Amarillo RCF 1 2 2 2 3-2 24 Michael Massey (4) 20 – 4/30/2022 vs. Amarillo RCF 1 3 1 1-2 24 Robbie Glendmining (3) 21 – 5/1/2022 vs. Amarillo LF 1 3 1 1-2 25 Michael Massey (4) 21 – 5/1/2022 vs. Amarillo LF 1 3 2 0-0 26 Robbie Glendmining (3) 21 – 5/1/2022 vs. Amarillo LF 1 3 3 1 1-2 26 Robbie Glendmining (3) 21 – 5/1/2022 vs. Amarillo LF 1 3 2 0-0 27 Seuly Matias (4) 23 – 5/4/2022 © Springfield LF 1 5 0 0 1-0 28 Birthet Bearley (1) 42 – 5/5/2022 © Springfield LF 1 5 0 0 1-0 29 Ukcer Bradley (2) 42 – 5/5/2022 © Springfield LF 0 5 0 1-0 31 Nate Eaton (3) 27 – 5/8/2022 © Springfield LF 0 5 0 1-0 32 Logan Potter (1) 24 – 5/5/2022 © Springfield LF 0 5 0 1-0 33 Seuly Matias (5) 28 – 5/10/2022 vs. Wichita LF 0 5 0 1-0 34 Robbie Glendmining (3) 31 – 5/13/2022 ws. Wichita LF 0 5 0 1-0 35 Logan Potter (3) 29 – 5/11/2022 vs. Wichita LF 0 5 0 1-0 36 Michael Massey (6) 31 – 5/13/2022 ws. Wichita LF 0 5 0 1-0 37 Tucker Bradley (3) 31 – 5/13/2022 ws. Wichita LF 0 5 0 1-0 38 Nick Loftin (4) 32 – 5/4/2022 ws. Midland LF 0 5 1 1-1 39 Logan Potter (6) 34 – 5/4/2022 ws. M					LCF	1	1	1		2-7 2-0	L, 12-2 W, 11-2
Tucker Bradley(1) 14 - 4/23/20/22 @ Frisco LCF S S 1 2-1		,				3	2	2		6-0	W, 11-2
Michael Massey (2) 14 - 4(23)2022 efrisco CF 0 8 1 0-2										9-0	W, 12-4
13						0	8	1		11-3	W, 12-4
Robbie Glendinning (2) 16 - 4/26/2022 vs. Amarillo LF 0 2 0 0-0						•	9	-		12-3	W, 12-4
15 Seuly Matais (3) 17 - 4/27/2022 vs. Amarillo LF 0 2 0 0-0										1-2	W, 4-3
16 Sebastían Rivero (1) 17 −4/27/2022 vs. Amarillo LF 1 6 2 0-0 17 Sebastían Rivero (2) 17 −4/27/2022 vs. Amarillo LF 1 6 2 0-0 18 Jake Means (2) 18 −4/28/2022 vs. Amarillo LF 0 3 0 0-1 19 Nate Eaton (2) 19 −4/29/2022 vs. Amarillo LF 0 2 0 1-0 20 Sebastían Rivero (3) 20 −4/30/2022 vs. Amarillo LF 0 2 0 1-0 21 Ryan Grotjohn (1) 20 −4/30/2022 vs. Amarillo LF 0 2 2 1-1 21 Ryan Grotjohn (1) 20 −4/30/2022 vs. Amarillo RCF 0 2 2 1-1 22 Michael Massey (4) 20 −4/30/2022 vs. Amarillo RCF 1 2 2 2 3-2 23 Logan Porter (1) 21 −5/1/2022 vs. Amarillo LF 1 3 1 1-2 24 Robbie Glendinning (3) 21 −5/1/2022 vs. Amarillo LF 1 3 2 1 0-1 25 Michael Massey (5) 21 −5/1/2022 vs. Amarillo LF 1 3 3 2 0-0 26 Robbie Glendinning (4) 23 −5/4/2022 vs. Amarillo LF 1 3 3 2 0-0 27 Seuly Matias (4) 24 −5/5/2022 vs. Springfield LF 1 5 0 1-0 28 Brite Bewley (1) 24 −5/5/2022 vs. Springfield LCF 0 5 1 1-1 29 Tucker Bradley (2) 24 −5/5/2022 vs. Springfield LCF 0 6 0 1-0 20 Nick Loftin (3) 24 −5/5/2022 vs. Springfield LCF 0 6 0 1-0 31 Nate Eaton (3) 27 −5/8/2022 vs. Springfield LCF 0 5 0 0 2-0 33 Seuly Matias (5) 28 −5/10/2022 vs. Springfield LCF 0 5 0 0 2-0 34 Robbie Glendinning (4) 27 −5/8/2022 vs. Wichita LCF 0 2 3 2 0 0 1-0 35 Logan Porter (2) 27 −5/8/2022 vs. Wichita LCF 0 5 0 2-0 36 Mick Loftin (3) 3 −5/13/2022 vs. Wichita LCF 0 5 0 2-0 37 Tucker Bradley (3) 31 −5/13/2022 vs. Wichita LCF 0 7 0 3-1 38 Robbie Glendinning (6) 30 −5/12/2022 vs. Wichita LCF 0 7 0 3-1 39 Logan Porter (3) 29 −5/11/2022 vs. Wichita LCF 0 7 0 3-1 40 Michael Massey (6) 30 −5/12/2022 vs. Wichita LCF 0 7 0 3-1 41 John Rave (3) 38 −5/23/2022 vs. Wichita LCF 0 7 0 3-1 42 Tucker Bradley (4) 31 −5/13/2022 vs. Wichita LCF 0 7 0 3-1 43 Robbie Glendinning (6) 39 −5/24/2022 ws. Wichita LCF 0 7 0 3-1 44 Michael Massey (6) 30 −5/12/2022 vs. Wichita LCF 0 7 0 3-1 45 Seuly Matias (9) 40 −6/4/2022 vs. Wichita LCF 0 7 0 3-2 46 Nathe Eaton (4) 40 −5/25/2022 ws. Wichita LCF 0 7 0 3-2 47 Tucker Bradley (3) 31 −5/13/2022 vs. Wichita LCF 0 7 0 3-2 48 Seuly Matias (9) 40 −6/4/2022 vs. Corpus Chr								_		5-6	L, 6-5
Sebastian Rivero (2)		Seuly Matias (3)								2-2	W, 12-6
18							•			3-3 12-5	W, 12-6 W, 12-6
Nate Eaton (2) 19 - 4/29/2022 vs. Amarillo LF 0 2 0 1-0		` '								1-0	L, 9-5
Sebastian Rivero (3) 20 - 4/30/2022 vs. Amarillo RCF 0 2 2 1-1						-	-	-		1-0	W, 8-7
21 Ryan Grotjohn (1) 20 –4/30/2022 vs. Amarillo RCF 1 2 2 3-2 22 Michael Massey (4) 20 –4/30/2022 vs. Amarillo RCF 1 3 3 1 1-2 23 Logan Porter (1) 21 –5/1/2022 vs. Amarillo LF 1 2 1 0-1 24 Robbie Glendinning (3) 21 –5/1/2022 vs. Amarillo LF 1 3 2 0-0 25 Michael Massey (5) 21 –5/1/2022 vs. Amarillo LF 1 3 2 0-0 26 Robbie Glendinning (4) 23 –5/4/2022 @ Springfield LF 1 5 0 1-0 27 Seuly Matias (4) 24 –5/5/2022 @ Springfield LF 1 5 0 1-0 28 Brhet Bewley (1) 24 –5/5/2022 @ Springfield LF 0 5 1 1-1 28 Brhet Bewley (1) 24 –5/5/2022 @ Springfield LF 0 6 0 0 1-0 29 Tucker Bradley (2) 24 –5/5/2022 @ Springfield RF 0 6 0 0 2-2 30 Nick Loftin (3) 24 –5/5/2022 @ Springfield LCF 1 7 7 1 1-1 31 Nate Eaton (3) 27 –5/8/2022 @ Springfield LCF 0 7 0 2 0 1-0 32 Logan Porter (2) 27 –5/8/2022 @ Springfield LCF 0 5 0 2-0 33 Seuly Matias (5) 28 –5/10/2022 ws. Wichita LCF 0 5 0 2-0 34 Robbie Glendinning (5) 28 –5/10/2022 vs. Wichita LCF 2 3 2 0-1 36 Michael Massey (6) 30 –5/11/2022 vs. Wichita LCF 0 7 0 3-1 37 Tucker Bradley (3) 31 –5/33/2022 vs. Wichita LCF 0 7 0 3-1 38 Nick Loftin (4) 31 –5/33/2022 vs. Wichita LCF 0 7 0 3-1 39 Logan Porter (4) 32 –5/14/2022 vs. Wichita LCF 0 7 0 3-1 40 Michael Massey (6) 30 –5/12/2022 vs. Wichita LCF 0 7 0 3-1 41 John Rave (3) 31 –5/33/2022 vs. Wichita RCF 3 5 0 0-0 40 Michael Massey (7) 37 –5/21/2022 vs. Wichita RCF 3 5 0 0-0 41 John Rave (3) 38 –5/22/2022 ws. Wichita RCF 0 2 2 2-2 40 Michael Massey (8) 39 –5/24/2022 ws. Wichita RCF 0 2 2 2-2 41 John Rave (3) 38 –5/22/2022 ws. Wichita RCF 0 2 2 2-2 42 Tucker Bradley (4) 38 –5/22/2022 ws. Wichita RCF 0 2 2 2-2 43 Robbie Glendinning (6) 39 –5/24/2022 ws. Wichita RCF 0 2 2 2-2 44 Michael Massey (8) 39 –5/24/2022 ws. Wichita RCF 0 2 2 2-2 45 Seuly Matias (6) 40 –5/25/2022 @ Midland RF 1 1 2 0-1 47 Nick Loftin (5) 42 –5/27/2022 @ Midland LF 0 5 1 2-2 48 Seuly Matias (6) 40 –5/25/2022 @ Midland LF 0 5 1 2-2 49 Midland LF 0 6 0 0 0-1 40 Tucker Bradley (4) 48 –6/3/2022 vs. Corpus Christi LF 0 7 0 3-2 53 Logan Porter (5) 48 –6/4/2022 vs. Corpus Christi LF 0		Sebastian Rivero (3)								1-2	L, 7-5
Logan Porter (1) 21 - 5/1/2022 vs. Amarillo LF 1 2 1 0-1				vs. Amarillo	RCF	1	2	2		3-2	L, 7-5
24 Robbie Glendinning (3) 21 – 5/1/2022 vs. Amarillo LF 1 3 2 0-0 25 Michael Massey (5) 21 – 5/1/2022 vs. Amarillo RF 2 7 0 1-2 26 Robbie Glendinning (4) 23 – 5/4/2022 @ Springfield LF 1 5 0 1-0 27 Seuly Matias (4) 24 – 5/5/2022 @ Springfield LF 0 5 1 1-1 28 Brhet Bewley (1) 24 – 5/5/2022 @ Springfield LCF 0 6 0 1-0 29 Tucker Bradley (2) 24 – 5/5/2022 @ Springfield LCF 0 6 0 2-2 30 Nick Loftin (3) 24 – 5/5/2022 @ Springfield RF 0 6 0 2-2 31 Nick Loftin (3) 27 – 5/8/2022 @ Springfield LCF 1 7 1 1-1 32 Logan Porter (2) 27 – 5/8/2022 @ Springfield LCF 0 2 0 1-0 32 Logan Porter (2) 27 – 5/8/2022 @ Springfield LCF 0 5 0 2-0 33 Seuly Matias (5) 28 – 5/10/2022 vs. Wichita LCF 0 5 0 2-0 33 Seuly Matias (5) 28 – 5/10/2022 vs. Wichita LCF 0 8 1 0-2 34 Robbie Glendinning (5) 28 – 5/11/2022 vs. Wichita LCF 0 7 0 3-1 35 Logan Porter (3) 29 – 5/11/2022 vs. Wichita LCF 0 7 0 3-1 36 Michael Massey (6) 30 – 5/12/2022 vs. Wichita LCF 0 7 0 3-1 37 Tucker Bradley (3) 31 – 5/13/2022 vs. Wichita LCF 0 7 0 3-1 39 Logan Porter (4) 31 – 5/13/2022 vs. Wichita LCF 0 7 0 3-1 39 Logan Porter (3) 32 – 5/14/2022 vs. Wichita LCF 1 7 2 3-1 40 Michael Massey (7) 37 – 5/21/2022 vs. Wichita LCF 1 7 2 3-1 41 John Rave (3) 38 – 5/21/2022 vs. Wichita RCF 3 5 0 0-0 41 John Rave (3) 38 – 5/21/2022 vs. Wichita RCF 0 2 2 2 2-2 40 Michael Massey (7) 37 – 5/21/2022 vs. Wichita RCF 0 2 2 1-1 41 John Rave (3) 38 – 5/22/2022 @ Arkansas RF 2 3 1 0-0 42 Tucker Bradley (4) 38 – 5/22/2022 @ Arkansas RF 2 3 2 1-1 43 Robbie Glendinning (6) 39 – 5/24/2022 @ Arkansas RF 2 3 1 0-0 44 Michael Massey (8) 39 – 5/24/2022 @ Midland RCF 3 7 2 1-2 45 Seuly Matias (6) 40 – 5/25/2022 @ Midland LCF 0 8 2 0-1 46 Nate Bands (4) 40 – 5/25/2022 @ Midland LCF 0 8 0 0-0 47 Nick Loftin (5) 42 – 5/27/2022 @ Midland LCF 0 8 0 0-0 48 Seuly Matias (6) 44 – 5/29/2022 ws. Corpus Christi LF 0 8 0 0-0 50 Jake Means (3) 44 – 5/29/2022 ws. Corpus Christi LF 0 8 1 0-0 51 Logan Porter (6) 49 – 6/4/2022 vs. Corpus Christi LF 1 10 2 1-1			20 - 4/30/2022			1	3	1		5-2	L, 7-5
Second S		Logan Porter (1)			LF	1				3-1	W, 9-5
26 Robbie Glendinning (4) 23 – 5/4/2022 @ Springfield LF 1 5 0 1-0 27 Seuly Matias (4) 24 – 5/5/2022 @ Springfield LCF 0 6 6 0 1-0 28 Brhet Bewley (1) 24 – 5/5/2022 @ Springfield LCF 0 6 6 0 1-0 29 Tucker Bradley (2) 24 – 5/5/2022 @ Springfield RF 0 6 6 0 2-2 30 Nick Loftin (3) 24 – 5/5/2022 @ Springfield LCF 1 7 1 1-1 31 Nate Eaton (3) 27 – 5/8/2022 @ Springfield LCF 0 2 0 1-0 32 Logan Porter (2) 27 – 5/8/2022 @ Springfield LF 0 5 0 2-0 33 Seuly Matias (5) 28 – 5/10/2022 w Springfield LF 0 5 0 2-0 33 Seuly Matias (5) 28 – 5/10/2022 w Springfield LF 0 8 1 0-2 35 Logan Porter (3) 29 – 5/11/2022 vs. Wichita LCF 2 3 2 2 0-1 36 Michael Massey (6) 30 – 5/12/2022 vs. Wichita LF 0 8 1 0-2 37 Tucker Bradley (3) 31 – 5/13/2022 vs. Wichita LF 0 6 0 3-2 37 Tucker Bradley (3) 31 – 5/13/2022 vs. Wichita LF 0 6 0 3-2 38 Nick Loftin (4) 31 – 5/13/2022 vs. Wichita RCF 3 5 0 0-0 38 Nick Loftin (4) 31 – 5/13/2022 vs. Wichita RCF 3 5 0 0-0 40 Michael Massey (7) 37 – 5/21/2022 vs. Wichita RCF 3 5 0 0-0 41 John Rave (3) 38 – 5/22/2022 @ Arkansas RF 2 3 1 0-0 41 John Rave (3) 38 – 5/22/2022 @ Arkansas RF 2 3 1 0-0 41 John Rave (3) 38 – 5/22/2022 @ Arkansas RF 2 3 1 0-0 43 Robbie Glendining (6) 39 – 5/24/2022 @ Midland RF 1 1 2 0-1 44 Michael Massey (8) 39 – 5/24/2022 @ Midland RF 1 1 2 0-1 44 Michael Massey (8) 39 – 5/24/2022 @ Midland RCF 3 7 2 1-2 45 Seuly Matias (6) 40 – 5/25/2022 @ Midland LF 0 5 1 2-2 46 Nate Eaton (4) 40 – 5/25/2022 @ Midland LF 0 5 1 2-2 47 Nick Loftin (5) 43 – 5/28/2022 @ Midland LF 0 5 1 2-2 48 Seuly Matias (7) 43 – 5/28/2022 @ Midland LF 0 5 1 2-2 49 Jake Means (3) 44 – 5/29/2022 @ Midland LF 0 5 1 2-2 50 Jake Means (3) 44 – 5/29/2022 ws. Corpus Christi LF 0 7 0 3-2 51 Jake Means (4) 48 – 6/3/2022 vs. Corpus Christi LF 0 7 0 3-2 52 Jake Means (4) 48 – 6/3/2022 vs. Corpus Christi LF 0 8 1 0-0 53 Logan Porter (5) 48 – 6/4/2022 vs. Corpus Christi LF 0 2 0 3-2 55 Seuly Matias (9) 49 – 6/4/2022 vs. Corpus Christi LF 0 2 0 3-2 55 Seuly Matias (9) 49 – 6/4/2022 vs. Corpus Christi LF 1 10 2 1-1			21 – 5/1/2022			1	-	_		5-2	W, 9-5
Seuly Matias (4) 24 - 5/5/2022 @ Springfield LCF 0 5 1 1-1			21 – 5/1/2022			2				8-2	W, 9-5
Brhet Bewley (1) 24 - 5/5/2022 @ Springfield LCF 0 6 0 1-0						1	-	•		7-1 2-4	W, 13-3 W, 9-6
Tucker Bradley (2) 24 - 5/5/2022 © Springfield RF 0 6 0 2-2										3-5	w, 9-6 W, 9-6
Nick Loftin (3) 24 - 5/5/2022 @ Springfield LCF 1 7 1 1-1						•	-	-		4-5	W, 9-6
Nate Eaton (3) 27 - 5/8/2022 @ Springfield LCF 0 2 0 1-0						1		1		9-5	W, 9-6
Seuly Matias (5) 28 - 5/10/2022 vs. Wichita LCF 2 3 2 0-1		Nate Eaton (3)	27 -5/8/2022		LCF	0	2	0		1-0	W, 9-5
Robbie Glendinning (5) 28 - 5/10/2022 vs. Wichita LF D S Dogan Porter (3) 29 - 5/11/2022 vs. Wichita LCF D T D D D D D D D D		Logan Porter (2)								2-0	W, 9-5
Logan Porter (3) 29 - 5/11/2022 vs. Wichita LCF 0 7 0 3-1										4-0	W, 7-4
36 Michael Massey (6) 30 - 5/12/2022 vs. Wichita LF 0 6 0 3-2										7-4	W, 7-4
37 Tucker Bradley (3) 31 – 5/13/2022 vs. Wichita RCF 3 5 0 0-0 38 Nick Loftin (4) 31 – 5/13/2022 vs. Wichita LF 1 7 2 3-1 39 Logan Porter (4) 32 – 5/14/2022 vs. Wichita RCF 0 2 2 2 2-2 40 Michael Massey (7) 37 – 5/21/2022 @ Arkansas RF 2 3 1 0-0 41 John Rave (3) 38 – 5/22/2022 @ Arkansas RF 2 3 2 1-1 42 Tucker Bradley (4) 38 – 5/22/2022 @ Arkansas RF 2 3 2 1-1 43 Robbie Glendinning (6) 39 – 5/24/2022 @ Midland RF 1 1 2 0-1 44 Michael Massey (8) 39 – 5/24/2022 @ Midland RF 1 1 2 0-1 45 Seuly Matias (6) 40 – 5/25/2022 @ Midland LF 0							•	-		1-3 4-4	L, 4-3 L, 10-4
38						-	-	ŭ		4-4	L, 10-4 W, 7-0
Logan Porter (4) 32 - 5/14/2022 vs. Wichita RCF 0 2 2 2 2-2					I F	1				7-0	W, 7-0
40 Michael Massey (7) 37 - 5/21/2022 @ Arkansas RF 2 3 1 0-0 41 John Rave (3) 38 - 5/22/2022 @ Arkansas RF 2 3 2 1-1 42 Tucker Bradley (4) 38 - 5/22/2022 @ Arkansas RCF 2 5 2 1-1 43 Robbie Glendinning (6) 39 - 5/24/2022 @ Midland RF 1 1 2 0-1 44 Michael Massey (8) 39 - 5/24/2022 @ Midland RF 1 1 2 0-1 44 Michael Massey (8) 39 - 5/24/2022 @ Midland LF 0 2 1 -2 0-1 45 Seuly Matias (6) 40 - 5/25/2022 @ Midland LF 0 2 1 2-2 2 46 Nate Eaton (4) 40 - 5/25/2022 @ Midland LF 0 5 1 2-0 47 Nick Loftin (5) 42 - 5/27/2022 @ Midland LF 0 3 2 1-0 48 Seuly Matias (7) 43 - 5/28/						0	2			1-4	L, 7-6
42 Tucker Bradley (4) 38 – 5/22/2022 @ Arkansas RCF 2 5 2 1-1 43 Robbie Glendinning (6) 39 – 5/24/2022 @ Midland RF 1 1 2 0-1 44 Michael Massey (8) 39 – 5/24/2022 @ Midland RCF 3 7 2 1-2 45 Seuly Matias (6) 40 – 5/25/2022 @ Midland LF 0 2 1 2-2 46 Nate Eaton (4) 40 – 5/25/2022 @ Midland LF 0 5 1 2-0 47 Nick Loftin (5) 42 – 5/27/2022 @ Midland LCF 0 3 2 1-0 48 Seuly Matias (7) 43 – 5/28/2022 @ Midland LF 0 6 0 0-1 49 Tucker Bradley (5) 43 – 5/28/2022 @ Midland CF 0 8 2 0-1 50 Jake Means (3) 44 – 5/29/2022 @ Midland LCF 0 8			37 - 5/21/2022	@ Arkansas	RF	2	3	1		4-4	W, 11-4
43 Robbie Glendinning (6) 39 –5/24/2022 @ Midland RF 1 1 2 0-1 44 Michael Massey (8) 39 –5/24/2022 @ Midland RCF 3 7 2 1-2 45 Seuly Matias (6) 40 – 5/25/2022 @ Midland LF 0 2 1 2-2 46 Nate Eaton (4) 40 – 5/25/2022 @ Midland LF 0 5 1 2-0 47 Nick Loftin (5) 42 – 5/27/2022 @ Midland LCF 0 3 2 1-0 48 Seuly Matias (7) 43 – 5/28/2022 @ Midland LF 0 6 0 0-1 49 Tucker Bradley (5) 43 – 5/28/2022 @ Midland CF 0 8 2 0-1 50 Jake Means (3) 44 – 5/29/2022 @ Midland LCF 0 8 0 0-0 51 Seuly Matias (8) 45 – 5/31/2022 vs. Corpus Christi LF 0 7 <				@ Arkansas						5-0	W, 10-5
44 Michael Massey (8) 39 -5/24/2022 @ Midland RCF 3 7 2 1-2 45 Seuly Matias (6) 40 - 5/25/2022 @ Midland LF 0 2 1 2-2 46 Nate Eaton (4) 40 - 5/25/2022 @ Midland LF 0 5 1 2-0 47 Nick Loftin (5) 42 - 5/27/2022 @ Midland LCF 0 3 2 1-0 48 Seuly Matias (7) 43 - 5/28/2022 @ Midland LF 0 6 0 0-1 49 Tucker Bradley (5) 43 - 5/28/2022 @ Midland CF 0 8 2 0-1 50 Jake Means (3) 44 - 5/29/2022 @ Midland LCF 0 8 0 0-0 51 Seuly Matias (8) 45 - 5/31/2022 vs. Corpus Christi LF 0 7 0 3-2 52 Jake Means (4) 48 - 6/3/2022 vs. Corpus Christi LF 2 2		Tucker Bradley (4)		-			-			10-1	W, 10-5
45				-						2-0	W, 8-5
46 Nate Eaton (4) 40 - 5/25/2022 @ Midland LF 0 5 1 2-0 47 Nick Loftin (5) 42 - 5/27/2022 @ Midland LCF 0 3 2 1-0 48 Seuly Matias (7) 43 - 5/28/2022 @ Midland LF 0 6 0 0-1 49 Tucker Bradley (5) 43 - 5/28/2022 @ Midland CF 0 8 2 0-1 50 Jake Means (3) 44 - 5/29/2022 @ Midland LCF 0 8 0 0-0 51 Seuly Matias (8) 45 - 5/31/2022 vs. Corpus Christi LF 0 7 0 3-2 52 Jake Means (4) 48 - 6/3/2022 vs. Corpus Christi LF 2 2 2 0-0 53 Logan Porter (5) 48 - 6/3/2022 vs. Corpus Christi LF 0 8 1 0-0 54 Logan Porter (6) 49 - 6/4/2022 vs. Corpus Christi LF 0 2						-		_		7-3 2-0	W, 8-5 W, 11-3
47 Nick Loftin (5) 42 – 5/27/2022 @ Midland LCF 0 3 2 1-0 48 Seuly Matias (7) 43 – 5/28/2022 @ Midland LF 0 6 0 0-1 49 Tucker Bradley (5) 43 – 5/28/2022 @ Midland CF 0 8 2 0-1 50 Jake Means (3) 44 – 5/29/2022 @ Midland LCF 0 8 0 0-0 51 Seuly Matias (8) 45 – 5/31/2022 vs. Corpus Christi LF 0 7 0 3-2 52 Jake Means (4) 48 – 6/3/2022 vs. Corpus Christi LF 2 2 2 0 0 53 Logan Porter (5) 48 – 6/3/2022 vs. Corpus Christi LF 0 8 1 0-0 54 Logan Porter (6) 49 – 6/4/2022 vs. Corpus Christi LF 0 2 0 3-2 55 Seuly Matias (9) 49 – 6/4/2022 vs. Corpus Christi LF 1 10 2 1-1						-				6-1	W, 11-3 W, 11-3
48 Seuly Matias (7) 43 – 5/28/2022 @ Midland LF 0 6 0 0-1 49 Tucker Bradley (5) 43 – 5/28/2022 @ Midland CF 0 8 2 0-1 50 Jake Means (3) 44 – 5/29/2022 @ Midland LCF 0 8 0 0-0 51 Seuly Matias (8) 45 – 5/31/2022 vs. Corpus Christi LF 0 7 0 3-2 52 Jake Means (4) 48 – 6/3/2022 vs. Corpus Christi LF 2 2 2 2 0-0 53 Logan Porter (5) 48 – 6/3/2022 vs. Corpus Christi LF 0 8 1 0-0 54 Logan Porter (6) 49 – 6/4/2022 vs. Corpus Christi CF 0 2 0 3-2 55 Seuly Matias (9) 49 – 6/4/2022 vs. Corpus Christi LF 1 10 2 1-1		Nick Loftin (5)				-	-	2		7-1	W, 11-5 W, 14-6
49 Tucker Bradley (5) 43 – 5/28/2022 @ Midland CF 0 8 2 0-1 50 Jake Means (3) 44 – 5/29/2022 @ Midland LCF 0 8 0 0-0 51 Seuly Matias (8) 45 – 5/31/2022 vs. Corpus Christi LF 0 7 0 3-2 52 Jake Means (4) 48 – 6/3/2022 vs. Corpus Christi LF 2 2 2 0-0 53 Logan Porter (5) 48 – 6/3/2022 vs. Corpus Christi LF 0 8 1 0-0 54 Logan Porter (6) 49 – 6/4/2022 vs. Corpus Christi CF 0 2 0 3-2 55 Seuly Matias (9) 49 – 6/4/2022 vs. Corpus Christi LF 1 10 2 1-1					LF					5-5	W, 9-7
50 Jake Means (3) 44 – 5/29/2022 @ Midland LCF 0 8 0 0-0 51 Seuly Matias (8) 45 – 5/31/2022 vs. Corpus Christi LF 0 7 0 3-2 52 Jake Means (4) 48 – 6/3/2022 vs. Corpus Christi LF 2 2 2 0-0 53 Logan Porter (5) 48 – 6/3/2022 vs. Corpus Christi LF 0 8 1 0-0 54 Logan Porter (6) 49 – 6/4/2022 vs. Corpus Christi CF 0 2 0 3-2 55 Seuly Matias (9) 49 – 6/4/2022 vs. Corpus Christi LF 1 10 2 1-1				@ Midland	CF		8		0-1	6-7	W, 9-7
52 Jake Means (4) 48 – 6/3/2022 vs. Corpus Christi LF 2 2 2 2 0-0 53 Logan Porter (5) 48 – 6/3/2022 vs. Corpus Christi LF 0 8 1 0-0 54 Logan Porter (6) 49 – 6/4/2022 vs. Corpus Christi CF 0 2 0 3-2 55 Seuly Matias (9) 49 – 6/4/2022 vs. Corpus Christi LF 1 10 2 1-1		Jake Means (3)	44 - 5/29/2022		LCF				0-0	1-3	L, 3-1
53 Logan Porter (5) 48 - 6/3/2022 vs. Corpus Christi LF 0 8 1 0-0 54 Logan Porter (6) 49 - 6/4/2022 vs. Corpus Christi CF 0 2 0 3-2 55 Seuly Matias (9) 49 - 6/4/2022 vs. Corpus Christi LF 1 10 2 1-1										7-8	L, 8-7
54 Logan Porter (6) 49 – 6/4/2022 vs. Corpus Christi CF 0 2 0 3-2 55 Seuly Matias (9) 49 – 6/4/2022 vs. Corpus Christi LF 1 10 2 1-1					LF			_		3-0	L, 5-4
55 Seuly Matias (9) 49 – 6/4/2022 vs. Corpus Christi LF 1 10 2 1-1									U-U	4-5 1-2	L, 5-4 W, 6-5
56 Tucker Bradley (6) 50 – 6/5/2022 vs. Corpus Christi IF 1 4 0 3-2										6-5	w, 6-5 W, 6-5
		Tucker Bradley (6)	50 - 6/5/2022	vs. Corpus Christi	LF	1	4	0	3-2	2-8	L, 17-4
57 Ryan Grotjohn (2) 50 – 6/5/2022 vs. Corpus Christi LF 1 8 1 1-0						1				4-15	L, 17-4
58 John Rave (4) 51 –6/7/2022 @ Tulsa RCF 0 9 2 1-1					RCF			2	1-1	2-5	L, 5-2
59 Nick Loftin (6) 52 – 6/9/2022 @ Tulsa LF 0 4 1 2-1		` '			LF	0		11		1-3	W, 5-3
60 Logan Porter (7) 52 – 6/9/2022 @ Tulsa LF 1 4 1 1-1						1		1		3-3	W, 5-3
61 Michael Massey (9) 54 – 6/10/2022 @ Tulsa RCF 1 3 1 0-1										3-1	W, 13-4
62 Seuly Matias (10) 54 – 6/10/2022 @ Tulsa										5-4	W, 13-4
63 Maikel Garcia (1) 54 – 6/10/2022 @ Tulsa LF 2 7 2 3-1 64 John Rave (5) 55 – 6/11/2022 @ Tulsa RF 2 5 1 1-2					LT DE				3-1 1. 2	13-4 4-7	W, 13-4 L, 9-4
65 Jake Means (5) 57 – 6/14/2022 vs. Arkansas LF 1 3 0 1-1								0		4-7 2-1	L, 9-4 W, 7-5
66 Tyler Gentry (1) 59 – 6/16/2022 vs. Arkansas RCF 0 2 1 3-2									3-2	1-6	L, 13-8
67 Maikel Garcia (2) 60 – 6/17/2022 vs. Arkansas LCF 0 1 0 2-0					LCF			0		1-0	L, 13-2
68 Tyler Gentry (2) 61 – 6/18/2022 vs. Arkansas LCF 2 2 2 0-2					LCF				0-2	7-0	W, 9-0
69 Tyler Gentry (3) 64 – 6/22/2022 vs. Springfield RF 1 3 1 2-0		Tyler Gentry (3)	64 - 6/22/2022		RF	1			2-0	3-1	L, 9-6
70 Seuly Matias (11) 64 – 6/22/2022 vs. Springfield RCF 0 4 0 2-1		Seuly Matias (11)	64 – 6/22/2022	vs. Springfield	RCF	0	4	0	2-1	4-1	L, 9-6







				Inni	IG D ISTRIE	BUTION				
1st Inning	2nd Inning	3rd Inning	4th Inning	5th Inning	6th Inning	7th Inning	8th Inning	9th Inning	10th Inning	11th Inning
3	16	12	7	9	6	7	6	2	1	1

		No	TABLE NATU	rals Home Ru	INS		
BACK-TO-BACK	(HOMERS (1)	2-HOMER G	AMES (1)	3-HOMER G	AMES (0)	GRAND S	LAMS (4)
PLAYERS	DATE/OPPONENT (INN.)	PLAYER (CAREER NO.)	DATE/OPPONENT	PLAYER (CAREER NO.)	DATE/OPPONENT	PLAYER (CAREER NO.)	DATE/OPPONENT (INN.)
Brhet Bewley & Tucker Bradley	5/5 @ Springfield (6th)	Sebastian Rivero (1st)	4/27 vs. Amarillo			Nick Loftin (2nd)	4/22 @ Frisco (2nd)
						Tucker Bradley (1st)	4/23 @ Frisco (5th)
						Tucker Bradley (2nd)	5/13 vs. Wichita (5th)
						Michael Massey (2nd)	5/24 @ Midland (7th)

LEADOFF HO	OMERS (1)	INSIDE-THE PA	RK HOMERS (0)	PINCH-HIT I	HOMERS (0)	WALK-OFF H	OMERS (1)
PLAYER (CAREER NO.)	DATE/OPPONENT	PLAYER (CAREER NO.)	DATE/OPPONENT (INN.)	PLAYER (CAREER NO.)	DATE/OPPONENT (INN.)	PLAYER (CAREER NO.)	DATE/OPPONENT
Maikel Garcia (2nd)	6/17 vs. Arkansas					Seuly Matias	6/4 vs. Corpus Christi

HOME RUN SITUATION	# OF	DATE OF LAST	BATTER ('22 HR#)	PITCHER	COUNT	RUNNERS ON	OUTS	INNING	SCORE @ HR	FINAL
GO-AHEAD HOME RUN	21	June 22 vs. Springfield	Tyler Gentry (3)	Connor Lunn	2-0	1	1	▼ 3	3-1	L, 9-6
GAME-TYING HOME RUN	6	June 9 @ Tulsa	Logan Porter (7)	John Roonev	1-1	1	1	A 4	3-3	W. 5-4 (7)

		No	TABLE O PPOS	ING HOME RU	NS		
BACK-TO-BACI	K HOMERS (2)	2-HOMER	GAMES (5)	3-HOMER G	AMES (0)	GRAND	SLAMS (1)
PLAYERS	DATE/OPPONENT (INN.)	PLAYER (CAREER NO.)	DATE/OPPONENT	PLAYER (CAREER NO.)	DATE/OPPONENT	PLAYER	DATE/OPPONENT (INN.)
Leandro Cedeño & Jorge Barrosa	5/1 vs. Amarillo (8th)	Dio Arias (1st)	4/21 @ Frisco			Justin Foscue	4/21 @ Frisco (3rd)
Alex Isola & Andrew Bechtold	5/10 vs. Wichita (4th)	Leandro Cedeño (4th)	4/30 vs. Amarillo				
		Andy Pages (8th)	6/7 @ Tulsa				
		Joe Rizzo (3rd)	6/14 vs. Arkansas				
		Cade Marlowe (3rd)	6/17 vs. Arkansas				
LEADOFF H	OMERS (1)	INSIDE-THE PA	RK HOMERS (0)	PINCH-HIT H	OMERS (0)	WALK-OF	F HOMERS (0)
PLAYER	DATE/OPPONENT	PLAYER	DATE/OPPONENT (INN.)	PLAYER	DATE/OPPONENT (INN.)	PLAYER	DATE/OPPONENT
Jonathan Ornelas	4/24@ Frisco						





GAMES SUMMARY

After-Inning Records								
	LEADING	TRAILING	TIED					
AFTER 1 INNING	10-6	6-15	13-13					
After 2 Innings	13-7	8-17	9-9					
AFTER 3 INNINGS	19-8	6-19	5-6					
AFTER 4 INNINGS	19-7	5-20	6-6					
After 5 Innings	23-7	5-23	2-3					
After 6 Innings	25-7	3-22	2-4					
After 7 Innings	25-2	1-27	2-4					
After 8 Innings	25-0	1-29	2-4					

	N ATURALS	BIG Innin	IGS
	DATE	INNING	RUNS
1.	6/10 @ Tulsa	7th Inning	8
	4/12 vs. Wichita	1st Inning	8
3.	6/18 vs. Arkansas	2nd Inning	7
	4/27 vs. Amarillo	4th Inning	7
5.	5/27 @ Midland	2nd Inning	6
	5/4 @ Springfield	9th Inning	6
7.	5/24 @ Midland	7th Inning	5
	5/5 @ Springfield	6th Inning	5
	5/4 @ Springfield	3rd Inning	5
	4/22 @ Frisco	3rd Inning	5
	4/9 @ Springfield	8th Inning	5

			Scor	re B	By In	NING	S					
	1	2	3	4	5	6	7	8	9	10	11+	TOTAL
Naturals	28	45	64	43	59	23	61	22	27	6	4	382
Opponents	41	41	61	26	39	43	50	37	12	6	5	361
Difference	-13	4	3	17	20	-20	11	-15	15	0	-1	21
Score by Innings v. Springfield	1	2	3	4	5	6	7	8	9	10	11+	TOTAL
Naturals	4	3	13	4	15	6	10	7	15	0	0	77
Cardinals	11	15	9	3	7	17	6	6	0	0	0	74
vs. Springfield Difference	-7	-12	4	1	8	-11	4	1	15	0	0	3
MULTI-RUN INNINGS	2	3	4		5	6	7	8	9	1	0+	TOTAL
Naturals	37	28	14		5	2	2	2	-		-	90
Opponents	59	16	7		5	3	3	-	-		-	93
RECORD BY RUNS SCORED/ALLOWED												
RUNS 0	1	2	3	4	5		6	7	8	9	10	11+
Scored 0-1	0-6	0-5	1-4	3-6	1-	6 1	-3	5-1	5-0	5-0	1-0	9-1

4/9 @ S	pringfield	8th Inning	5 3-	13 3-4	7-3 5-3	2-3 2-2	2-1 3-0	3-0	1-4
			2	022 WAL	(-OFF TRAC	CKER			
GAME#	DATE	OPPONENT	FINAL (INN.)	PLAYER	WINNING RUN	PITCHER	HOW	OUTS	COUNT
33	May 18	@ Arkansas	L, 7-5 (10)	Zach DeLoach	Jack Larsen	Walter Pennington	RBI single to right field	2	0-1
41	May 26	@ Midland	L, 2-1 (10)	Shane Selman	Logan Davidson	Zack Phillips	RBI single to right-center field	2	2-2
49	June 4	vs. Corpus Christi	W, 6-5 (10)	Seuly Matias	Seuly Matias	Devin Conn	2-run home run to left field	2	1-1

0-0

3 Runs

3-3

4 Runs

5-1

4-3

5 Runs

7-7

6 Runs

RECORD BY MARGIN OF VICTORY/DEFEAT

4-3

2-4

7 Runs

1-1

8 Runs

0-3

0-2

9 Runs 10+ Runs

0-6

5-0

2 Runs

ALLOWED

1 Run

Bold Indicates Naturals Walk-off

							20	22 I	NAT	'UR	ALS	EJE	CT	ION	IS (2	2)									
	DAT	ΓE		IN	INING			W	/H0					W	ΉΥ					UM	PIRE				
June	2 vs. Coi	rpus Ch	risti		▼ 7		Rob	bie Glei	ndinnin	g (1B)			Ar	guing B	alls/Str	ikes			Steven Rios Jr. (HP)						
June	3 vs. Co	rpus Ch	ıristi		▼ 5				Massey (Ar	guing B	alls/Str	ikes			Mike Carroll (HP)						
						2	022	NA	TUF	RAL	S M	ON.	ГΗΙ	BY I	MOI	NTH									
										H	HTTI	NG													
MONTH	AVG	G	AB	R	Н	TB	2B	3B	HR	RBI	BB	IBB	SO	SB	CS	OBP	SLG	OPS	SAC	SF	HBP	GIDP	LOB		
April	.261	20	690	126	180	291	37	4	22	112	97	1	183	32	5	.357	.422	.779	4	9	11	14	151		
May	.285	25	892	160	254	406	53	6	29	151	94	3	222	31	7	.353	.455	.808	8	15	9	18	190		
JUNE	.229	19	611	96	140	231	34	0	19	89	82	0	182	27	4	.336	.378	.714	4	6	19	9	136		
JULY																									
August																									
SEPTEMBER																									
TOTAL	.262	64	2193	382	575	929	124	10	70	352	273	4	587	90	16	.350	.424	.774	16	30	39	41	477		
										P	ITCH	ING													
MONTH	W	L	ERA	G	GS	CG	SHO	GF	HLD	SV	SVO	IP	Н	R	ER	HR	HB	BB	SO	WP	BK	WHIP	AVG		
APRIL	9	11	5.98	20	20	0	0	20	3	3	5	179.0	194	127	119	25	11	87	158	17	1	1.57	.276		
May	13	12	4.43	25	25	0	2	25	4	3	6	219.1	197	120	108	25	12	123	249	9	1	1.46	.239		
JUNE	9	10	5.64	19	19	1	3	18	2	2	4	166.0	163	114	104	26	11	100	182	7	4	1.58	.255		
JULY																									
August																									
SEPTEMBER																									
TOTAL	31	33	5.28	64	64	1	5	63	9	8	15	564.1	554	361	331	76	34	310	589	33	6	1.53	.256		

HOME/AWAY Away Games. 19-14 MONTH April ... June .9-10 July August.. September.. **OPPONENT** vs. Amarillo vs. Arkansas vs. Corpus Christi .. vs. Frisco.... vs. Midland. vs. San Antonio 5-6 vs. Springfield. vs. Tulsa... 4-2 vs. Wichita... **DAY OF THE WEEK** on Monday.. on Tuesday 4-7 on Wednesday. on Thursday... on Saturday on Sunday **PITCHING** vs. Left-Handed Starter vs. Right-Handed Starter.. 24-32 WITH Left-Handed Starter... .25-21 WITH Right-Handed Starter .. SCORING .3-13 1-Run Games 2-Run Games .. 3-4-Run Games. .12-6 5+ Run Games. 13-10 Extra Innings. .2-4 Shutouts... .5-1 . 2-0 (1 Sweep) Doubleheaders. Scoring 0-2 Runs.. .0-12 .5-16 3-5 Runs .. 10+ Runs. 10-1 Opponent 0-2 Runs. ...8-3 3-5 Runs. 16-11 6-9 Runs 7-11 10+ Runs. ..0-8 Scored in 1st Inning.. ..11-6 Opponent scored in 1st... .8-15 Scores first..... Opponent scores first... HITTING Naturals 0-5 hits .9-17 6-9 hits ... 10+ hits.. .19-7 Opponent 0-5 hits.. .9-2 6-9 hits ... 15-11 10+ hits. .7-20 Hit 0 home runs.. .8-15 1 home run. .7-13 10-4 2 home runs 3+ home runs... ...6-1 Opponent hit 0 home runs .. 13-6 1 home run 2 home runs. 3+ home runs. .2-5 .26-7 Out-hit opponent.. Out-hit by opponent .. 2-23 Hits are tied.. .3-3 Leave 0-5 runners on base... .7-6 .17-20 6-9 on base.... 10+ on base .. FIELDING Made 0 errors 23-13 ..5-9 1 error3-11 2+ errors .. Opponent made 0 errors.. .8-16 1 error..... 2+ errors ..9-8


TEAM HIGHS		
LONGEST WIN STREAK	4 Games	May 21-22, 24-25
LONGEST LOSING STREAK	5 Games (2x)	May 14, May 17-20
LONGEST HOME WINNING STREAK	2 Games (3x)	Last: June 18-19
LONGEST HOME LOSING STREAK	5 Games	April 14-17, 26
		Last: May 21-22, 24-25
LONGEST ROAD LOSING STREAK	4 Games	
LARGEST MARGIN OF VICTORY	10 Runs	May 4 @ Springfield, 13-3 W
LARGEST MARGIN OF DEFEAT	15 Runs	June 16 vs. Arkansas, 18-3 L
LONGEST GAME, INNINGS	11 Innings	April 26 vs. Amarillo, 6-5 L
LONGEST GAME, TIME	3:55	April 8 @ Springfield,11-8 W
LONGEST O INNING GAME, TIME (PRE-PITCH CLOCK)	3:55	
LUNGEST 9-INNING GAME, TIME (POST-PITCH CLOCK)	3: IZ	June 16 vs. Arkansas, 18-3 L
SHURTEST CAME TIME	I:>8	
JADCECT COMEDACY WIN	1:41	Game 2 — June 9 @ Tulsa, 3–0 W (7 Innings) Last: After the 3rd inning, May 28 @ Midland, 9–7 W (10)
LARGEST MARCIN OF LEAD SURRENDERED (LOSS)	5 Runs	After the top of the 5th inning, May 25 @ Midiand, 9-7 W (10)
MOST FRRORS TEAM	5	June 16 vs. Arkansas, 18-3 L
MOST ERRORS PI AVER	2 (2x)	
SMALLEST CROWD HOME	1 950	
LARGEST CROWD HOME	5 857	April 30 vs. Amarillo, 7-5 L
LARGEST CROWD, ROAD	7.977. ONEOK Field (Tulsa)	June 10 @ Tulsa. 13-4 W
WARMEST FIRST PITCH	98°	
COLDEST FIRST PITCH	42°	
		1 -1 3 -1
OFFENSIVE HIGHS		
MOST RUNS SCORED, GAME:	14	May 27 @ Midland, 14-6 W
MOST RUNS SCORED, INNING	8 (2x)	Last: 7th Inning, June 10 @ Tulsa, 13-4 W
MOST CONSECUTIVE INNINGS SCORED	7 (2x) *	Last: 1st through 7th Innings, May 25 @ Midland, 11-3 W
FEWEST HITS, GAME	2 (2x)	Last: April 21 @ Frisco, 12-2 L
MOST HITS, GAME	17 (3x)	May 27 @ Midland, 14-6 W
MOST DOUBLES, GAME	5 (3x)	Last: May 27 @ Midland, 14-6 W
MOST TRIPLES, GAME	1 (10x)	Last: May 28́ @ Midland, 9-7 W (10)
MOST HOME RUNS, GAME	4	May 5 @ Springfield, 9-6 W
MOST RBI, GAME	13 (2x)	Last: June 10 @ Tulsa, 13-4 W
MOST RUNNERS LOB, GAME	12 (2x)	Last: May 27 @ Midland, 14-6 W
MOST MALKS, GAME	32	May 5 @ Springfield, 9-6 W
MOST STRUCTURE CAME	9 (5x)	Last: June 18 vs. Arkansas, 9-0 W
MUST STRIKEUUTS, GAME	17	June 7 @ Tulsa, 5-2 L
FEWECT CTDIVEOUTC CAME	2	May 0 @ Caringfold 0 FW
FEWEST STRIKEOUTS, GAME	3	
FEWEST STRIKEOUTS, GAME MOST STOLEN BASES, GAME	5 (3x)	Last: June 10 @ Tulsa, 13-4 W
FEWEST STRIKEOUTS, GAME MOST STOLEN BASES, GAME	5 (3x)	
MOST HIT BY PITCHES	5 (3x)44	Last: June 10 @ Tulsa, 13-4 W
MOST STOLEN BASES, GAME	5 (3x)44	Last: June 10 @ Tulsa, 13-4 W June 19 vs. Arkansas, 4-0 W
MOST STRIKEOUTS, GAME MOST STOLEN BASES, GAME MOST HIT BY PITCHES. INDIVIDUAL OFFENSIVE HIE MOST RUNS, GAME	5 (3x)4 GHS 4. Maikel Garcia ^	Last: June 10 @ Tulsa, 13-4 WJune 19 vs. Arkansas, 4-0 WApril 8 @ Springfield.11-8 W
FEWEST STRIKEOUTS, GAME MOST STOLEN BASES, GAME MOST HIT BY PITCHES. INDIVIDUAL OFFENSIVE HIT MOST RUNS, GAME. MOST HITS, GAME.	5 (3x)	
FEWEST STRIKEOUTS, GAME	5 (3x)	
FEWEST STRIKEOUTS, GAME		
FEWEST STRIKEOUTS, GAME MOST STOLEN BASES, GAME MOST HIT BY PITCHES. INDIVIDUAL OFFENSIVE HIE MOST RUNS, GAME MOST HITS, GAME MOST DOUBLES, GAME MOST TRIPLES, GAME MOST TRIPLES, GAME MOST TRIPLES, GAME MOST TOME RUNS, GAME MOST RBI, GAME		
FEWEST STRIKEOUTS, GAME MOST STOLEN BASES, GAME MOST HIT BY PITCHES		
FEWEST STRIKEOUTS, GAME MOST STOLEN BASES, GAME MOST HIT BY PITCHES		
FEWEST STRIKEOUTS, GAME MOST STOLEN BASES, GAME MOST HIT BY PITCHES. INDIVIDUAL OFFENSIVE HIM MOST RUNS, GAME MOST HITS, GAME MOST DOUBLES, GAME MOST TRIPLES, GAME MOST HOME RUNS, GAME MOST RBI, GAME MOST STRIKEOUTS, GAME MOST STRIKEOUTS, GAME MOST STRIKEOUTS, GAME MOST STOLEN BASES. GAME		Last: June 10 @ Tulsa, 13-4 W June 19 vs. Arkansas, 4-0 W April 8 @ Springfield,11-8 W May 1 vs. Amarillo, 9-5 W May 4 @ Springfield, 13-3 W Last: Seuly Matias, May 28 @ Midland, 9-7 W (10) April 27 vs. Amarillo, 12-6 W April 22 @ Frisco, 11-2 W Last: Michael Massey, June 10 @ Tulsa, 13-4 W Last: Michael Massey, June 7 @ Tulsa, 5-2 L Last: Maikel Garcia, June 22 vs. Springfield, 9-6 L
FEWEST STRIKEOUTS, GAME MOST STOLEN BASES, GAME MOST HIT BY PITCHES. INDIVIDUAL OFFENSIVE HIM MOST RUNS, GAME MOST HITS, GAME MOST DOUBLES, GAME MOST TRIPLES, GAME MOST HOME RUNS, GAME MOST RBI, GAME MOST STRIKEOUTS, GAME MOST STRIKEOUTS, GAME MOST STRIKEOUTS, GAME MOST STOLEN BASES. GAME		
FEWEST STRIKEOUTS, GAME MOST STOLEN BASES, GAME MOST HIT BY PITCHES. INDIVIDUAL OFFENSIVE HID MOST RUNS, GAME MOST HITS, GAME MOST DOUBLES, GAME MOST TRIPLES, GAME MOST TRIPLES, GAME MOST RUNS, GAME MOST WALKS, GAME MOST STRIKEOUTS, GAME MOST STOLEN BASES, GAME MOST STOLEN BASES, GAME MOST HIT BY PITCHES, GAME		Last: June 10 @ Tulsa, 13-4 W June 19 vs. Arkansas, 4-0 W April 8 @ Springfield,11-8 W May 1 vs. Amarillo, 9-5 W May 4 @ Springfield, 13-3 W Last: Seuly Matias, May 28 @ Midland, 9-7 W (10) April 27 vs. Amarillo, 12-6 W April 22 @ Frisco, 11-2 W Last: Michael Massey, June 10 @ Tulsa, 13-4 W Last: Michael Massey, June 7 @ Tulsa, 5-2 L Last: Maikel Garcia, June 22 vs. Springfield, 9-6 L
FEWEST STRIKEOUTS, GAME MOST STOLEN BASES, GAME MOST HIT BY PITCHES. INDIVIDUAL OFFENSIVE HID MOST RUNS, GAME MOST HITS, GAME MOST DOUBLES, GAME MOST TRIPLES, GAME MOST TRIPLES, GAME MOST TRIPLES, GAME MOST RBI, GAME MOST WALKS, GAME MOST STRIKEOUTS, GAME MOST STOLEN BASES, GAME MOST HIT BY PITCHES, GAME MOST HIT BY PITCHES, GAME PITCHING HIGHS		Last: June 10 @ Tulsa, 13-4 W June 19 vs. Arkansas, 4-0 W April 8 @ Springfield, 11-8 W May 1 vs. Amarillo, 9-5 W May 4 @ Springfield, 13-3 W Last: Seuly Matias, May 28 @ Midland, 9-7 W (10) April 27 vs. Amarillo, 12-6 W April 22 @ Frisco, 11-2 W Last: Michael Massey, June 10 @ Tulsa, 13-4 W Last: Michael Massey, June 7 @ Tulsa, 5-2 L Last: Maikel Garcia, June 22 vs. Springfield, 9-6 L June 19 vs. Arkansas, 4-0 W
FEWEST STRIKEOUTS, GAME MOST STOLEN BASES, GAME MOST HIT BY PITCHES. INDIVIDUAL OFFENSIVE HID MOST RUNS, GAME. MOST HITS, GAME. MOST DOUBLES, GAME. MOST TRIPLES, GAME. MOST TRIPLES, GAME. MOST TRIBL, GAME. MOST WALKS, GAME. MOST STRIKEOUTS, GAME. MOST STRIKEOUTS, GAME. MOST STOLEN BASES, GAME. MOST HIT BY PITCHES, GAME. PITCHING HIGHS MOST RUNS ALLOWED. GAME.		Last: June 10 @ Tulsa, 13-4 W June 19 vs. Arkansas, 4-0 W April 8 @ Springfield, 11-8 W May 1 vs. Amarillo, 9-5 W May 4 @ Springfield, 13-3 W Last: Seuly Matias, May 28 @ Midland, 9-7 W (10) April 27 vs. Amarillo, 12-6 W April 22 @ Frisco, 11-2 W Last: Michael Massey, June 10 @ Tulsa, 13-4 W Last: Michael Massey, June 7 @ Tulsa, 5-2 L Last: Maikel Garcia, June 22 vs. Springfield, 9-6 L June 19 vs. Arkansas, 4-0 W
FEWEST STRIKEOUTS, GAME MOST STOLEN BASES, GAME MOST HIT BY PITCHES		Last: June 10 @ Tulsa, 13-4 W June 19 vs. Arkansas, 4-0 W April 8 @ Springfield, 11-8 W May 1 vs. Amarillo, 9-5 W May 4 @ Springfield, 13-3 W Last: Seuly Matias, May 28 @ Midland, 9-7 W (10) April 27 vs. Amarillo, 12-6 W April 22 @ Frisco, 11-2 W Last: Michael Massey, June 10 @ Tulsa, 13-4 W Last: Michael Massey, June 7 @ Tulsa, 5-2 L Last: Maikel Garcia, June 22 vs. Springfield, 9-6 L June 19 vs. Arkansas, 4-0 W June 16 vs. Arkansas, 18-3 L Last: 3rd Inning, June 16 vs. Arkansas, 18-3 L
FEWEST STRIKEOUTS, GAME MOST STOLEN BASES, GAME MOST HIT BY PITCHES		Last: June 10 @ Tulsa, 13-4 W June 19 vs. Arkansas, 4-0 W April 8 @ Springfield, 11-8 W May 1 vs. Amarillo, 9-5 W May 4 @ Springfield, 13-3 W Last: Seuly Matias, May 28 @ Midland, 9-7 W (10) April 27 vs. Amarillo, 12-6 W April 22 @ Frisco, 11-2 W Last: Michael Massey, June 10 @ Tulsa, 13-4 W Last: Michael Massey, June 7 @ Tulsa, 5-2 L Last: Maikel Garcia, June 22 vs. Springfield, 9-6 L June 19 vs. Arkansas, 4-0 W June 16 vs. Arkansas, 18-3 L Last: 3rd Inning, June 16 vs. Arkansas, 18-3 L Last: 3rd Inning, June 16 vs. Arkansas, 18-3 L
FEWEST STRIKEOUTS, GAME MOST STOLEN BASES, GAME MOST HIT BY PITCHES INDIVIDUAL OFFENSIVE HIM MOST RUNS, GAME MOST HITS, GAME MOST DOUBLES, GAME MOST TRIPLES, GAME MOST RUNS, GAME MOST RUNS, GAME MOST WALKS, GAME MOST STRIKEOUTS, GAME MOST STRIKEOUTS, GAME MOST STRIKEOUTS, GAME MOST HIT BY PITCHES, GAME MOST RUNS ALLOWED, GAME MOST HITS ALLOWED, GAME MOST HITS ALLOWED, GAME		Last: June 10 @ Tulsa, 13-4 W June 19 vs. Arkansas, 4-0 W April 8 @ Springfield, 11-8 W May 1 vs. Amarillo, 9-5 W May 4 @ Springfield, 13-3 W Last: Seuly Matias, May 28 @ Midland, 9-7 W (10) April 27 vs. Amarillo, 12-6 W April 22 @ Frisco, 11-2 W Last: Michael Massey, June 7 @ Tulsa, 13-4 W Last: Michael Massey, June 7 @ Tulsa, 5-2 L Last: Maikel Garcia, June 22 vs. Springfield, 9-6 L June 19 vs. Arkansas, 4-0 W June 16 vs. Arkansas, 18-3 L Last: 3rd Inning, June 16 vs. Arkansas, 18-3 L Last: June 2 vs. Corpus Christi, 8-2 W Last: June 5 vs. Corpus Christi, 17-4 L
FEWEST STRIKEOUTS, GAME MOST STOLEN BASES, GAME MOST HIT BY PITCHES. INDIVIDUAL OFFENSIVE HID MOST RUNS, GAME		Last: June 10 @ Tulsa, 13-4 W June 19 vs. Arkansas, 4-0 W April 8 @ Springfield, 11-8 W May 1 vs. Amarillo, 9-5 W May 4 @ Springfield, 13-3 W Last: Seuly Matias, May 28 @ Midland, 9-7 W (10) April 27 vs. Amarillo, 12-6 W April 27 vs. Amarillo, 12-6 W April 22 @ Frisco, 11-2 W Last: Michael Massey, June 10 @ Tulsa, 13-4 W Last: Michael Massey, June 7 @ Tulsa, 5-2 L Last: Maikel Garcia, June 22 vs. Springfield, 9-6 L June 19 vs. Arkansas, 18-3 L Last: 3rd Inning, June 16 vs. Arkansas, 18-3 L Last: June 5 vs. Corpus Christi, 8-2 W Last: June 5 vs. Corpus Christi, 17-4 L April 10 @ Springfield, 10-5 L
FEWEST STRIKEOUTS, GAME MOST STOLEN BASES, GAME MOST HIT BY PITCHES. INDIVIDUAL OFFENSIVE HID MOST RUNS, GAME MOST HITS, GAME MOST HITS, GAME MOST TRIPLES, GAME MOST TRIPLES, GAME MOST TRIPLES, GAME MOST TRIPLES, GAME MOST STOLEN BASES, GAME MOST STOLEN BASES, GAME MOST STOLEN BASES, GAME MOST HIT BY PITCHES, GAME MOST RUNS ALLOWED, GAME MOST HITS ALLOWED, GAME MOST STRIKEOUTS, GAME MOST STRIKEOUTS, GAME MOST STRIKEOUTS, GAME		Last: June 10 @ Tulsa, 13-4 W June 19 vs. Arkansas, 4-0 W April 8 @ Springfield, 11-8 W May 1 vs. Amarillo, 9-5 W May 4 @ Springfield, 13-3 W Last: Seuly Matias, May 28 @ Midland, 9-7 W (10) April 27 vs. Amarillo, 12-6 W April 22 @ Frisco, 11-2 W Last: Michael Massey, June 10 @ Tulsa, 13-4 W Last: Michael Massey, June 7 @ Tulsa, 5-2 L Last: Maikel Garcia, June 22 vs. Springfield, 9-6 L June 19 vs. Arkansas, 4-0 W June 16 vs. Arkansas, 18-3 L Last: 3rd Inning, June 16 vs. Arkansas, 18-3 L June 2 vs. Corpus Christi, 8-2 W Last: June 5 vs. Corpus Christi, 8-2 W April 10 @ Springfield, 10-5 L June 4 vs. Orpus Christi, 6-5 W (10) June 4 vs. Orpus Christi, 6-5 W (10)
FEWEST STRIKEOUTS, GAME MOST STOLEN BASES, GAME MOST HIT BY PITCHES. INDIVIDUAL OFFENSIVE HID MOST RUNS, GAME MOST HITS, GAME MOST DOUBLES, GAME MOST TRIPLES, GAME MOST HOME RUNS, GAME MOST HOME RUNS, GAME MOST STRIKEOUTS, GAME MOST STRIKEOUTS, GAME MOST STOLEN BASES, GAME MOST STOLEN BASES, GAME MOST STOLEN BASES, GAME MOST STOLEN BASES, GAME MOST HIT BY PITCHES, GAME MOST RUNS ALLOWED, GAME MOST RUNS ALLOWED, GAME MOST RUNS ALLOWED, GAME MOST HITS ALLOWED, GAME MOST STRIKEOUTS, GAME FEWEST STRIKEOUTS, GAME FEWEST STRIKEOUTS, GAME FEWEST STRIKEOUTS, GAME FEWEST WALKS ALLOWED, GAME		Last: June 10 @ Tulsa, 13-4 W June 19 vs. Arkansas, 4-0 W April 8 @ Springfield, 11-8 W May 1 vs. Amarillo, 9-5 W May 4 @ Springfield, 13-3 W Last: Seuly Matias, May 28 @ Midland, 9-7 W (10) April 27 vs. Amarillo, 12-6 W April 22 @ Frisco, 11-2 W Last: Michael Massey, June 10 @ Tulsa, 13-4 W Last: Michael Massey, June 7 @ Tulsa, 5-2 L Last: Maikel Garcia, June 22 vs. Springfield, 9-6 L June 19 vs. Arkansas, 4-0 W June 19 vs. Arkansas, 18-3 L Last: 3rd Inning, June 16 vs. Arkansas, 18-3 L June 2 vs. Corpus Christi, 8-2 W Last: June 5 vs. Corpus Christi, 17-4 L April 10 @ Springfield, 10-5 L June 4 vs. Corpus Christi, 6-5 W (10) Last: June 11 @ Tulsa, 9-4 L
FEWEST STRIKEOUTS, GAME MOST STOLEN BASES, GAME MOST HIT BY PITCHES. INDIVIDUAL OFFENSIVE HID MOST RUNS, GAME MOST HITS, GAME MOST DOUBLES, GAME MOST TRIPLES, GAME MOST TRINES, GAME MOST TRINES, GAME MOST STRIKEOUTS, GAME MOST STRIKEOUTS, GAME MOST STOLEN BASES, GAME MOST HIT BY PITCHES, GAME MOST RUNS ALLOWED, GAME MOST RUNS ALLOWED, GAME MOST RUNS ALLOWED, GAME MOST STRIKEOUTS, GAME MOST STRIKEOUTS, GAME FEWEST STRIKEOUTS, GAME FEWEST STRIKEOUTS, GAME MOST STRIKEOUTS, GAME FEWEST WALKS ALLOWED, GAME MOST WALKS ALLOWED, GAME MOST WALKS ALLOWED, GAME MOST WALKS ALLOWED, GAME MOST WALKS ALLOWED, GAME		Last: June 10 @ Tulsa, 13-4 W June 19 vs. Arkansas, 4-0 W April 8 @ Springfield, 11-8 W May 1 vs. Amarillo, 9-5 W May 4 @ Springfield, 13-3 W Last: Seuly Matias, May 28 @ Midland, 9-7 W (10) April 27 vs. Amarillo, 12-6 W April 22 @ Frisco, 11-2 W Last: Michael Massey, June 10 @ Tulsa, 13-4 W Last: Michael Massey, June 7 @ Tulsa, 5-2 L Last: Maikel Garcia, June 22 vs. Springfield, 9-6 L June 19 vs. Arkansas, 4-0 W June 19 vs. Arkansas, 18-3 L Last: 3rd Inning, June 16 vs. Arkansas, 18-3 L June 2 vs. Corpus Christi, 8-2 W Last: June 5 vs. Corpus Christi, 17-4 L April 10 @ Springfield, 19-5 L June 4 vs. Corpus Christi, 6-5 W (10) Last: June 11 @ Tulsa, 9-4 L June 5 vs. Corpus Christi, 17-4 L
FEWEST STRIKEOUTS, GAME MOST STOLEN BASES, GAME MOST HIT BY PITCHES. INDIVIDUAL OFFENSIVE HID MOST RUNS, GAME MOST HITS, GAME MOST HITS, GAME MOST TRIPLES, GAME MOST TRINES, GAME MOST TRINES, GAME MOST STRIKEOUTS, GAME MOST STRIKEOUTS, GAME MOST STOLEN BASES, GAME MOST STOLEN BASES, GAME MOST STOLEN BASES, GAME MOST RUNS ALLOWED, GAME MOST RUNS ALLOWED, GAME MOST RUNS ALLOWED, GAME MOST RUNS ALLOWED, GAME MOST STRIKEOUTS, GAME MOST STRIKEOUTS, GAME MOST STRIKEOUTS, GAME FEWEST STRIKEOUTS, GAME FEWEST STRIKEOUTS, GAME MOST STRIKEOUTS, GAME FEWEST WALKS ALLOWED, GAME MOST STRIKEOUTS, GAME FEWEST WALKS ALLOWED, GAME MOST WALKS ALLOWED, GAME MOST WALKS ALLOWED, GAME MOST WALKS ALLOWED, GAME		Last: June 10 @ Tulsa, 13-4 W June 19 vs. Arkansas, 4-0 W April 8 @ Springfield, 11-8 W May 1 vs. Amarillo, 9-5 W May 4 @ Springfield, 13-3 W Last: Seuly Matias, May 28 @ Midland, 9-7 W (10) April 27 vs. Amarillo, 12-6 W April 22 @ Frisco, 11-2 W Last: Michael Massey, June 10 @ Tulsa, 13-4 W Last: Michael Massey, June 7 @ Tulsa, 5-2 L Last: Maikel Garcia, June 22 vs. Springfield, 9-6 L June 19 vs. Arkansas, 4-0 W June 19 vs. Arkansas, 18-3 L Last: 3rd Inning, June 16 vs. Arkansas, 18-3 L June 2 vs. Corpus Christi, 8-2 W Last: June 5 vs. Corpus Christi, 17-4 L April 10 @ Springfield, 10-5 L June 4 vs. Corpus Christi, 6-5 W (10) Last: June 11 @ Tulsa, 9-4 L
FEWEST STRIKEOUTS, GAME MOST STOLEN BASES, GAME MOST HIT BY PITCHES. INDIVIDUAL OFFENSIVE HID MOST RUNS, GAME MOST HITS, GAME MOST HITS, GAME MOST TRIPLES, GAME MOST TRIPLES, GAME MOST RUNS, GAME MOST RUNS, GAME MOST STRIPLES, GAME MOST STRIKEOUTS, GAME MOST STRIKEOUTS, GAME MOST STOLEN BASES, GAME MOST STOLEN BASES, GAME MOST RUNS ALLOWED, GAME MOST RUNS ALLOWED, INNING FEWEST HITS ALLOWED, GAME MOST STRIKEOUTS, GAME FEWEST STRIKEOUTS, GAME MOST STRIKEOUTS, GAME FEWEST STRIKEOUTS, GAME FEWEST STRIKEOUTS, GAME FEWEST WALKS ALLOWED, GAME MOST HOME RUNS ALLOWED, GAME		Last: June 10 @ Tulsa, 13-4 W June 19 vs. Arkansas, 4-0 W April 8 @ Springfield, 11-8 W May 1 vs. Amarillo, 9-5 W May 4 @ Springfield, 13-3 W Last: Seuly Matias, May 28 @ Midland, 9-7 W (10) April 27 vs. Amarillo, 12-6 W April 22 @ Frisco, 11-2 W Last: Michael Massey, June 10 @ Tulsa, 13-4 W Last: Michael Massey, June 7 @ Tulsa, 5-2 L Last: Maikel Garcia, June 22 vs. Springfield, 9-6 L June 19 vs. Arkansas, 4-0 W June 19 vs. Arkansas, 18-3 L Last: 3rd Inning, June 16 vs. Arkansas, 18-3 L June 2 vs. Corpus Christi, 8-2 W Last: June 5 vs. Corpus Christi, 17-4 L April 10 @ Springfield, 19-5 L June 4 vs. Corpus Christi, 6-5 W (10) Last: June 11 @ Tulsa, 9-4 L June 5 vs. Corpus Christi, 17-4 L
FEWEST STRIKEOUTS, GAME MOST STOLEN BASES, GAME MOST HIT BY PITCHES. INDIVIDUAL OFFENSIVE HID MOST RUNS, GAME MOST HITS, GAME MOST HITS, GAME MOST HOWER RUNS, GAME MOST RIPLES, GAME MOST ROBERS, GAME MOST STRIKEOUTS, GAME MOST STRIKEOUTS, GAME MOST STRIKEOUTS, GAME MOST STOLEN BASES, GAME MOST STOLEN BASES, GAME MOST HIT BY PITCHES, GAME MOST RUNS ALLOWED, GAME MOST RUNS ALLOWED, GAME MOST RUNS ALLOWED, GAME MOST STRIKEOUTS, GAME MOST STRIKEOUTS, GAME MOST STRIKEOUTS, GAME FEWEST HITS ALLOWED, GAME MOST STRIKEOUTS, GAME FEWEST STRIKEOUTS, GAME FEWEST STRIKEOUTS, GAME MOST WALKS ALLOWED, GAME MOST WALKS ALLOWED, GAME MOST HOME RUNS ALLOWED, GAME		Last: June 10 @ Tulsa, 13-4 W June 19 vs. Arkansas, 4-0 W April 8 @ Springfield, 11-8 W May 1 vs. Amarillo, 9-5 W May 4 @ Springfield, 13-3 W Last: Seuly Matias, May 28 @ Midland, 9-7 W (10) April 27 vs. Amarillo, 12-6 W April 22 @ Frisco, 11-2 W Last: Michael Massey, June 10 @ Tulsa, 13-4 W Last: Michael Massey, June 7 @ Tulsa, 5-2 L Last: Maikel Garcia, June 22 vs. Springfield, 9-6 L June 19 vs. Arkansas, 18-3 L Last: 3rd Inning, June 16 vs. Arkansas, 18-3 L Last: June 2 vs. Corpus Christi, 8-2 W Last: June 5 vs. Corpus Christi, 17-4 L April 10 @ Springfield, 10-5 L June 4 vs. Corpus Christi, 6-5 W (10) Last: June 11 @ Tulsa, 9-4 L June 5 vs. Corpus Christi, 17-4 L June 5 vs. Corpus Christi, 17-4 L June 5 vs. Corpus Christi, 17-4 L June 17 vs. Arkansas, 13-2 L
FEWEST STRIKEOUTS, GAME MOST STOLEN BASES, GAME MOST HIT BY PITCHES. INDIVIDUAL OFFENSIVE HID MOST RUNS, GAME MOST HITS, GAME MOST HITS, GAME MOST TRIPLES, GAME MOST TRIPLES, GAME MOST TRIPLES, GAME MOST TRIKEOUTS, GAME MOST STRIKEOUTS, GAME MOST STOLEN BASES, GAME MOST STOLEN BASES, GAME MOST STOLEN BASES, GAME MOST HIT BY PITCHES, GAME MOST RUNS ALLOWED, GAME MOST RUNS ALLOWED, GAME MOST RUNS ALLOWED, GAME MOST STRIKEOUTS, GAME MOST STRIKEOUTS, GAME MOST STRIKEOUTS, GAME MOST STRIKEOUTS, GAME FEWEST STRIKEOUTS, GAME FEWEST WALKS ALLOWED, GAME MOST WALKS ALLOWED, GAME MOST WALKS ALLOWED, GAME MOST HOME RUNS ALLOWED, GAME		Last: June 10 @ Tulsa, 13-4 W June 19 vs. Arkansas, 4-0 W April 8 @ Springfield, 11-8 W May 1 vs. Amarillo, 9-5 W May 4 @ Springfield, 13-3 W Last: Seuly Matias, May 28 @ Midland, 9-7 W (10) April 27 vs. Amarillo, 12-6 W April 22 @ Frisco, 11-2 W Last: Michael Massey, June 10 @ Tulsa, 13-4 W Last: Michael Massey, June 7 @ Tulsa, 5-2 L Last: Maikel Garcia, June 22 vs. Springfield, 9-6 L June 19 vs. Arkansas, 18-3 L June 19 vs. Arkansas, 18-3 L Last: 3rd Inning, June 16 vs. Arkansas, 18-3 L June 2 vs. Corpus Christi, 8-2 W Last: June 5 vs. Corpus Christi, 8-2 W Last: June 4 vs. Corpus Christi, 6-5 W (10) Last: June 11 @ Tulsa, 9-4 L June 5 vs. Corpus Christi, 17-4 L June 17 vs. Arkansas, 13-2 L
FEWEST STRIKEOUTS, GAME MOST STOLEN BASES, GAME MOST HIT BY PITCHES. INDIVIDUAL OFFENSIVE HID MOST RUNS, GAME MOST HITS, GAME MOST HITS, GAME MOST TRIPLES, GAME MOST TRIPLES, GAME MOST TRIPLES, GAME MOST STOME RUNS, GAME MOST STRIKEOUTS, GAME MOST STRIKEOUTS, GAME MOST STOLEN BASES, GAME MOST STOLEN BASES, GAME MOST STOLEN BASES, GAME MOST HIT BY PITCHES, GAME MOST RUNS ALLOWED, GAME MOST RUNS ALLOWED, GAME MOST RUNS ALLOWED, GAME FEWEST HITS ALLOWED, GAME FEWEST STRIKEOUTS, GAME FEWEST STRIKEOUTS, GAME FEWEST WALKS ALLOWED, GAME MOST HOME RUNS ALLOWED, GAME MOST RUNS ALLOWED, GAME		Last: June 10 @ Tulsa, 13-4 W June 19 vs. Arkansas, 4-0 W April 8 @ Springfield, 11-8 W May 1 vs. Amarillo, 9-5 W May 4 @ Springfield, 13-3 W Last: Seuly Matias, May 28 @ Midland, 9-7 W (10) April 27 vs. Amarillo, 12-6 W April 22 @ Frisco, 11-2 W Last: Michael Massey, June 10 @ Tulsa, 13-4 W Last: Michael Massey, June 7 @ Tulsa, 5-2 L Last: Maikel Garcia, June 22 vs. Springfield, 9-6 L June 19 vs. Arkansas, 4-0 W June 19 vs. Arkansas, 18-3 L Last: 3rd Inning, June 16 vs. Arkansas, 18-3 L Last: June 2 vs. Corpus Christi, 8-2 W Last: June 5 vs. Corpus Christi, 17-4 L April 10 @ Springfield, 10-5 L June 4 vs. Corpus Christi, 6-5 W (10) Last: June 11 @ Tulsa, 9-4 L June 5 vs. Corpus Christi, 17-4 L June 17 vs. Arkansas, 13-2 L Last: Alec Marsh, June 11 @ Tulsa, 9-4 L Last: Alec Marsh, June 11 @ Tulsa, 9-4 L
FEWEST STRIKEOUTS, GAME MOST STOLEN BASES, GAME MOST HIT BY PITCHES. INDIVIDUAL OFFENSIVE HID MOST RUNS, GAME MOST HITS, GAME MOST HITS, GAME MOST BUSES, GAME MOST TRIPLES, GAME MOST HOME RUNS, GAME MOST HOME RUNS, GAME MOST STRIKEOUTS, GAME MOST STRIKEOUTS, GAME MOST STRIKEOUTS, GAME MOST STOLEN BASES, GAME MOST STOLEN BASES, GAME MOST HIT BY PITCHES, GAME MOST RUNS ALLOWED, GAME MOST RUNS ALLOWED, GAME MOST RUNS ALLOWED, GAME MOST HITS ALLOWED, GAME FEWEST HITS ALLOWED, GAME MOST HITS ALLOWED, GAME MOST HITS ALLOWED, GAME MOST HOME RUNS ALLOWED, GAME MOST RUNS ALLOWED, GAME FEWEST HITS ALLOWED, GAME FEWEST HITS ALLOWED, GAME MOST EARNED RUNS ALLOWED, GAME FEWEST HITS ALLOWED, GAME		Last: June 10 @ Tulsa, 13-4 W June 19 vs. Arkansas, 4-0 W April 8 @ Springfield, 11-8 W May 1 vs. Amarillo, 9-5 W May 4 @ Springfield, 13-3 W Last: Seuly Matias, May 28 @ Midland, 9-7 W (10) April 22 @ Frisco, 11-2 W April 22 @ Frisco, 11-2 W Last: Michael Massey, June 10 @ Tulsa, 13-4 W Last: Michael Massey, June 7 @ Tulsa, 5-2 L Last: Maikel Garcia, June 22 vs. Springfield, 9-6 L June 19 vs. Arkansas, 4-0 W June 19 vs. Arkansas, 18-3 L Last: 3rd Inning, June 16 vs. Arkansas, 18-3 L June 2 vs. Corpus Christi, 8-2 W Last: June 5 vs. Corpus Christi, 17-4 L April 10 @ Springfield, 10-5 L June 4 vs. Corpus Christi, 6-5 W (10) Last: June 11 @ Tulsa, 9-4 L June 17 vs. Arkansas, 13-2 L Last: Alec Marsh, June 11 @ Tulsa, 9-4 L Last, Alec Marsh, June 11 @ Tulsa, 9-4 L Last, Alec Marsh, June 11 @ Tulsa, 9-4 L Last, Alec Marsh, June 11 @ Tulsa, 9-4 L Last, Alec Marsh, June 11 @ Tulsa, 9-4 L
FEWEST STRIKEOUTS, GAME MOST STOLEN BASES, GAME MOST HIT BY PITCHES INDIVIDUAL OFFENSIVE HIM MOST RUNS, GAME MOST HITS, GAME MOST HITS, GAME MOST DOUBLES, GAME MOST TRIPLES, GAME MOST TRIPLES, GAME MOST RUNS, GAME MOST WALKS, GAME MOST STRIKEOUTS, GAME MOST RUNS ALLOWED, GAME MOST RUNS ALLOWED, GAME MOST RUNS ALLOWED, GAME FEWEST HITS ALLOWED, GAME FEWEST STRIKEOUTS, GAME MOST STRIKEOUTS, GAME MOST STRIKEOUTS, GAME FOWEST WALKS ALLOWED, GAME FOWEST WALKS ALLOWED, GAME MOST HOME RUNS ALLOWED, GAME MOST HOME RUNS ALLOWED, GAME MOST RUNS ALLOWED, GAME		Last: June 10 @ Tulsa, 13-4 W June 19 vs. Arkansas, 4-0 W April 8 @ Springfield, 11-8 W May 1 vs. Amarillo, 9-5 W May 4 @ Springfield, 13-3 W Last: Seuly Matias, May 28 @ Midland, 9-7 W (10) April 27 vs. Amarillo, 12-6 W April 22 @ Frisco, 11-2 W April 22 @ Frisco, 11-2 W Last: Michael Massey, June 10 @ Tulsa, 13-4 W Last: Michael Massey, June 7 @ Tulsa, 5-2 L Last: Maikel Garcia, June 22 vs. Springfield, 9-6 L June 19 vs. Arkansas, 18-3 L Last: 3rd Inning, June 16 vs. Arkansas, 18-3 L Last: June 2 vs. Corpus Christi, 8-2 W Last: June 5 vs. Corpus Christi, 17-4 L June 4 vs. Corpus Christi, 17-4 L June 5 vs. Corpus Christi, 17-4 L June 11 @ Tulsa, 9-4 L Last: Alec Marsh, June 11 @ Tulsa, 9-4 L Last, Alec Marsh, June 11 @ Tulsa, 9-4 L Last, Alec Marsh, June 11 @ Tulsa, 9-4 L Last, Alec Marsh, June 11 @ Tulsa, 9-4 L Last, Alec Marsh, June 11 @ Tulsa, 9-4 L Last, Alec Marsh, June 11 @ Tulsa, 9-4 L Last, Alec Marsh, June 11 @ Tulsa, 9-4 L Last, Alec Marsh, June 11 @ Tulsa, 9-4 L Last, Alec Marsh, June 11 @ Tulsa, 9-4 L
FEWEST STRIKEOUTS, GAME MOST STOLEN BASES, GAME MOST HIT BY PITCHES. INDIVIDUAL OFFENSIVE HID MOST RUNS, GAME		Last: June 10 @ Tulsa, 13-4 W June 19 vs. Arkansas, 4-0 W April 8 @ Springfield, 11-8 W May 1 vs. Amarillo, 9-5 W May 4 @ Springfield, 13-3 W Last: Seuly Matias, May 28 @ Midland, 9-7 W (10) April 27 vs. Amarillo, 12-6 W April 27 vs. Armarillo, 12-6 W April 22 @ Frisco, 11-2 W Last: Michael Massey, June 10 @ Tulsa, 13-4 W Last: Michael Massey, June 7 @ Tulsa, 5-2 L Last: Maikel Garcia, June 22 vs. Springfield, 9-6 L June 19 vs. Arkansas, 18-3 L Last: June 2 vs. Corpus Christi, 8-2 W Last: June 5 vs. Corpus Christi, 17-4 L April 10 @ Springfield, 10-5 L June 4 vs. Corpus Christi, 6-5 W (10) Last: June 11 @ Tulsa, 9-4 L June 5 vs. Corpus Christi, 17-4 L June 17 vs. Arkansas, 13-2 L Last: Alec Marsh, June 11 @ Tulsa, 9-4 L Last, Alec Marsh, June 11 @ Tulsa, 9-4 L June 11 @ Tulsa, 9-4 L Last: Alec Marsh, June 17 vs. Arkansas, 13-2 L
FEWEST STRIKEOUTS, GAME MOST STOLEN BASES, GAME MOST HIT BY PITCHES. INDIVIDUAL OFFENSIVE HID MOST RUNS, GAME MOST HITS, GAME MOST HITS, GAME MOST TRIPLES, GAME MOST TRIPLES, GAME MOST RUNS, GAME MOST RUNS, GAME MOST STRIKEOUTS, GAME MOST STRIKEOUTS, GAME MOST STRIKEOUTS, GAME MOST STOLEN BASES, GAME MOST STOLEN BASES, GAME MOST HIT BY PITCHES, GAME MOST RUNS ALLOWED, GAME MOST RUNS ALLOWED, INNING FEWEST HITS ALLOWED, GAME MOST STRIKEOUTS, GAME MOST STRIKEOUTS, GAME FEWEST STRIKEOUTS, GAME MOST STRIKEOUTS, GAME FEWEST WALKS ALLOWED, GAME MOST HOME RUNS ALLOWED, GAME MOST HOME RUNS ALLOWED, GAME FEWEST HITS ALLOWED, GAME MOST FARNED RUNS ALLOWED, GAME MOST FARNED RUNS ALLOWED, GAME FEWEST HITS ALLOWED, GAME FOR THE STRIKEOUTS MOST HOME RUNS ALLOWED, GAME FOR THE STRIKEOUTS MOST HOME RUNS ALLOWED, GAME MOST STRIKEOUTS		Last: June 10 @ Tulsa, 13-4 W June 19 vs. Arkansas, 4-0 W April 8 @ Springfield, 11-8 W May 1 vs. Amarillo, 9-5 W May 4 @ Springfield, 13-3 W Last: Seuly Matias, May 28 @ Midland, 9-7 W (10) April 27 vs. Amarillo, 12-6 W April 22 @ Frisco, 11-2 W Last: Michael Massey, June 10 @ Tulsa, 13-4 W Last: Michael Massey, June 7 @ Tulsa, 5-2 L Last: Maikel Garcia, June 22 vs. Springfield, 9-6 L June 19 vs. Arkansas, 18-3 L June 2 vs. Corpus Christi, 8-2 W Last: June 5 vs. Corpus Christi, 8-2 W Last: June 5 vs. Corpus Christi, 17-4 L April 10 @ Springfield, 10-5 L June 4 vs. Corpus Christi, 6-5 W (10) Last: June 11 @ Tulsa, 9-4 L June 5 vs. Corpus Christi, 17-4 L June 17 vs. Arkansas, 13-2 L Last: Alec Marsh, June 11 @ Tulsa, 9-4 L April 9 @ Springfield, 14-11 L June 11 @ Tulsa, 9-4 L April 9 @ Springfield, 14-11 L June 11 @ Tulsa, 9-4 L April 9 @ Springfield, 14-11 L June 11 @ Tulsa, 9-4 L April 9 @ Springfield, 14-11 L June 11 @ Tulsa, 9-4 L April 9 @ Springfield, 14-11 L June 11 @ Tulsa, 9-4 L April 9 @ Springfield, 14-11 L June 11 @ Tulsa, 9-4 L April 9 @ Springfield, 14-11 L June 11 @ Tulsa, 9-4 L April 9 @ Springfield, 14-11 L June 11 @ Tulsa, 9-4 L April 9 @ Springfield, 14-11 L
FEWEST STRIKEOUTS, GAME MOST STOLEN BASES, GAME MOST HIT BY PITCHES. INDIVIDUAL OFFENSIVE HID MOST RUNS, GAME MOST HITS, GAME MOST HITS, GAME MOST HOUBLES, GAME MOST TRIPLES, GAME MOST ROUBLES, GAME MOST ROUBLES, GAME MOST TRIPLES, GAME MOST WALKS, GAME MOST STRIKEOUTS, GAME MOST STRIKEOUTS, GAME MOST STOLEN BASES, GAME MOST HIT BY PITCHES, GAME MOST RUNS ALLOWED, GAME MOST RUNS ALLOWED, INNING FEWEST HITS ALLOWED, GAME MOST STRIKEOUTS, GAME MOST STRIKEOUTS, GAME MOST STRIKEOUTS, GAME MOST STRIKEOUTS, GAME FEWEST WALKS ALLOWED, GAME MOST HOME RUNS ALLOWED, GAME MOST RUNS ALLOWED, GAME MOST RUNS ALLOWED, GAME MOST RUNS ALLOWED, GAME MOST HOME RUNS ALLOWED, GAME MOST STRIKEOUTS MOST HITS ALLOWED, GAME MOST STRIKEOUTS MOST HOME RUNS ALLOWED, GAME MOST STRIKEOUTS MOST TONSECUTIVE STRIKEOUTS MOST CONSECUTIVE STRIKEOUTS		Last: June 10 @ Tulsa, 13-4 W June 19 vs. Arkansas, 4-0 W April 8 @ Springfield, 11-8 W May 1 vs. Amarillo, 9-5 W May 4 @ Springfield, 13-3 W Last: Seuly Matias, May 28 @ Midland, 9-7 W (10) April 27 vs. Amarillo, 12-6 W April 22 @ Frisco, 11-2 W Last: Michael Massey, June 10 @ Tulsa, 13-4 W Last: Michael Massey, June 7 @ Tulsa, 5-2 L Last: Maikel Garcia, June 22 vs. Springfield, 9-6 L June 19 vs. Arkansas, 18-3 L June 2 vs. Corpus Christi, 8-2 W Last: June 5 vs. Corpus Christi, 8-2 W Last: June 10 @ Springfield, 10-5 L June 4 vs. Corpus Christi, 17-4 L April 10 @ Springfield, 10-5 L June 4 vs. Corpus Christi, 7-4 L June 17 vs. Arkansas, 13-2 L Last: Alec Marsh, June 11 @ Tulsa, 9-4 L April 9 @ Springfield, 14-11 L June 11 @ Tulsa, 9-4 L April 9 @ Springfield, 14-11 L Last: Alec Marsh, June 11 @ Tulsa, 9-4 L April 9 @ Springfield, 14-11 L Last: Alec Marsh, June 11 @ Tulsa, 9-4 L April 9 @ Springfield, 14-11 L Last: Alec Marsh, June 11 @ Tulsa, 9-4 L April 9 @ Springfield, 14-11 L Last: Alec Marsh, June 11 @ Tulsa, 9-4 L April 9 @ Springfield, 14-11 L Last: Alec Marsh, June 11 @ Tulsa, 9-4 L April 9 @ Springfield, 14-11 L Last: Alec Marsh, June 11 @ Tulsa, 9-4 L April 9 @ Springfield, 14-11 L
FEWEST STRIKEOUTS, GAME MOST STOLEN BASES, GAME MOST HIT BY PITCHES. INDIVIDUAL OFFENSIVE HID MOST RUNS, GAME MOST HITS, GAME MOST HITS, GAME MOST HOME RUNS, GAME MOST TRIPLES, GAME MOST TRIPLES, GAME MOST STRIKEOUTS, GAME MOST STRIKEOUTS, GAME MOST STRIKEOUTS, GAME MOST STOLEN BASES, GAME MOST STOLEN BASES, GAME MOST RUNS ALLOWED, GAME MOST HITS ALLOWED, GAME FEWEST STRIKEOUTS, GAME FEWEST WALKS ALLOWED, GAME MOST HOME RUNS ALLOWED, GAME FEWEST HITS ALLOWED, GAME MOST HOME RUNS ALLOWED, GAME FEWEST HITS ALLOWED, GAME MOST HOME RUNS ALLOWED, GAME MOST HOME RUNS ALLOWED, GAME MOST HOME RUNS ALLOWED, GAME MOST STRIKEOUTS MOST CONSECUTIVE STRIKEOUTS MOST WALKS ALLOWED, GAME MOST STRIKEOUTS MOST WALKS ALLOWED, GAME MOST STRIKEOUTS MOST CONSECUTIVE STRIKEOUTS MOST WALKS ALLOWED, GAME		Last: June 10 @ Tulsa, 13-4 W June 19 vs. Arkansas, 4-0 W April 8 @ Springfield, 11-8 W May 1 vs. Amarillo, 9-5 W May 4 @ Springfield, 13-3 W Last: Seuly Matias, May 28 @ Midland, 9-7 W (10) April 27 vs. Amarillo, 12-6 W April 22 @ Frisco, 11-2 W Last: Michael Massey, June 10 @ Tulsa, 13-4 W Last: Michael Massey, June 7 @ Tulsa, 5-2 L Last: Maikel Garcia, June 22 vs. Springfield, 9-6 L June 19 vs. Arkansas, 18-3 L June 2 vs. Corpus Christi, 8-2 W Last: June 5 vs. Corpus Christi, 8-2 W Last: June 5 vs. Corpus Christi, 17-4 L April 10 @ Springfield, 10-5 L June 4 vs. Corpus Christi, 6-5 W (10) Last: June 11 @ Tulsa, 9-4 L June 5 vs. Corpus Christi, 17-4 L June 17 vs. Arkansas, 13-2 L Last: Alec Marsh, June 11 @ Tulsa, 9-4 L April 9 @ Springfield, 14-11 L June 11 @ Tulsa, 9-4 L April 9 @ Springfield, 14-11 L June 11 @ Tulsa, 9-4 L April 9 @ Springfield, 14-11 L June 11 @ Tulsa, 9-4 L April 9 @ Springfield, 14-11 L June 11 @ Tulsa, 9-4 L April 9 @ Springfield, 14-11 L June 11 @ Tulsa, 9-4 L April 9 @ Springfield, 14-11 L June 11 @ Tulsa, 9-4 L April 9 @ Springfield, 14-11 L June 11 @ Tulsa, 9-4 L April 9 @ Springfield, 14-11 L June 11 @ Tulsa, 9-4 L April 9 @ Springfield, 14-11 L
FEWEST STRIKEOUTS, GAME MOST STOLEN BASES, GAME MOST HIT BY PITCHES. INDIVIDUAL OFFENSIVE HIM MOST RUNS, GAME MOST HITS, GAME MOST HITS, GAME MOST HOST BOUBLES, GAME MOST TRIPLES, GAME MOST TRIPLES, GAME MOST RUNS, GAME MOST WALKS, GAME MOST STRIKEOUTS, GAME MOST STRIKEOUTS, GAME MOST STRIKEOUTS, GAME MOST STOLEN BASES, GAME MOST RUNS ALLOWED, GAME MOST RUNS ALLOWED, GAME MOST RUNS ALLOWED, GAME FEWEST HITS ALLOWED, GAME FEWEST STRIKEOUTS, GAME FEWEST STRIKEOUTS, GAME FEWEST WALKS ALLOWED, GAME FEWEST WALKS ALLOWED, GAME MOST HOME RUNS ALLOWED, GAME MOST STRIKEOUTS MOST HOME RUNS ALLOWED, GAME MOST STRIKEOUTS MOST WALKS ALLOWED, GAME MOST STRIKEOUTS MOST UNINGS PITCHED, STARTER MOST INNINGS PITCHED, STARTER MOST PITCHES THROWN, STARTER		Last: June 10 @ Tulsa, 13-4 W June 19 vs. Arkansas, 4-0 W April 8 @ Springfield, 11-8 W May 1 vs. Amarillo, 9-5 W May 4 @ Springfield, 13-3 W Last: Seuly Matias, May 28 @ Midland, 9-7 W (10) April 27 vs. Amarillo, 12-6 W April 27 vs. Amarillo, 12-6 W April 22 @ Frisco, 11-2 W Last: Michael Massey, June 10 @ Tulsa, 13-4 W Last: Michael Massey, June 7 @ Tulsa, 5-2 L Last: Maikel Garcia, June 22 vs. Springfield, 9-6 L June 19 vs. Arkansas, 18-3 L Last: June 19 vs. Arkansas, 18-3 L Last: June 5 vs. Corpus Christi, 17-4 L May 10 @ Springfield, 10-5 L June 4 vs. Corpus Christi, 6-5 W (10) Last: June 11 @ Tulsa, 9-4 L June 5 vs. Corpus Christi, 17-4 L June 17 vs. Arkansas, 13-2 L Last: Alec Marsh, June 11 @ Tulsa, 9-4 L Last: Alec Marsh, June 11 @ Tulsa, 9-4 L Last: Alec Marsh, June 17 vs. Arkansas, 13-2 L Last: Alec Marsh, June 17 vs. Arkansas, 13-2 L Last: Alec Marsh, June 17 vs. Arkansas, 13-2 L Last: Alec Marsh, June 17 vs. Arkansas, 13-2 L Last: Alec Marsh, June 17 vs. Arkansas, 13-2 L Last: Alec Marsh, June 17 vs. Arkansas, 13-2 L Last: Alec Marsh, June 17 vs. Arkansas, 13-2 L Last: Alec Marsh, June 17 vs. Arkansas, 13-2 L Last: Alec Marsh, June 17 vs. Arkansas, 13-2 L Last: Alec Marsh, June 17 vs. Arkansas, 13-2 L Last: Alec Marsh, June 17 vs. Arkansas, 13-2 L Last: Alec Marsh, June 19 @ Springfield, 14-11 L May 10 vs. Wichita, 7-4 W Last: Anthony Veneziano, Game 2 – June 9 @ Tulsa, 3-0 W (7) May 20 @ Arkansas, 2-1 L
FEWEST STRIKEOUTS, GAME MOST STOLEN BASES, GAME MOST HIT BY PITCHES. INDIVIDUAL OFFENSIVE HID MOST RUNS, GAME MOST HITS, GAME MOST HITS, GAME MOST HITS, GAME MOST TRIPLES, GAME MOST TRIPLES, GAME MOST RUNS, GAME MOST RUNS, GAME MOST STRIKEOUTS, GAME MOST STRIKEOUTS, GAME MOST STRIKEOUTS, GAME MOST STRIKEOUTS, GAME MOST RUNS ALLOWED, GAME MOST RUNS ALLOWED, INNING FEWEST HITS ALLOWED, INNING FEWEST HITS ALLOWED, GAME MOST STRIKEOUTS, GAME MOST STRIKEOUTS, GAME FEWEST WALKS ALLOWED, GAME FEWEST WALKS ALLOWED, GAME MOST HOME RUNS ALLOWED, GAME MOST FARNED RUNS ALLOWED, GAME MOST HOME RUNS ALLOWED, GAME MOST STRIKEOUTS MOST STRIKEOUTS MOST WALKS ALLOWED, GAME MOST INNINGS PITCHED, STARTER MOST INNINGS PITCHED, STARTER MOST INNINGS PITCHED, RELIEVER		Last: June 10 @ Tulsa, 13-4 W June 19 vs. Arkansas, 4-0 W April 8 @ Springfield, 11-8 W May 1 vs. Amarillo, 9-5 W May 4 @ Springfield, 13-3 W Last: Seuly Matias, May 28 @ Midland, 9-7 W (10) April 22 @ Frisco, 11-2 W Last: Michael Massey, June 10 @ Tulsa, 13-4 W Last: Michael Massey, June 7 @ Tulsa, 5-2 L Last: Maikel Garcia, June 22 vs. Springfield, 9-6 L June 19 vs. Arkansas, 18-3 L Last: Alest: 3rd Inning, June 16 vs. Arkansas, 18-3 L Last: June 2 vs. Corpus Christi, 8-2 W Last: June 5 vs. Corpus Christi, 17-4 L April 10 @ Springfield, 10-5 L June 4 vs. Corpus Christi, 6-5 W (10) Last: June 11 @ Tulsa, 9-4 L June 17 vs. Arkansas, 13-2 L Last: Alec Marsh, June 11 @ Tulsa, 9-4 L Last: Alec Marsh, June 11 @ Tulsa, 9-4 L Last: Alec Marsh, June 17 vs. Arkansas, 13-2 L Last: Alec Marsh, June 17 vs. Arkansas, 13-2 L Last: Alec Marsh, June 17 vs. Arkansas, 13-2 L Last: Alec Marsh, June 17 vs. Arkansas, 13-2 L Last: Alec Marsh, June 17 vs. Arkansas, 13-2 L Last: Alec Marsh, June 17 vs. Arkansas, 13-2 L Last: Alec Marsh, June 17 vs. Arkansas, 13-2 L Last: Alec Marsh, June 17 vs. Arkansas, 13-2 L Last: Alec Marsh, June 17 vs. Arkansas, 13-2 L Last: Alec Marsh, June 19 @ Arkansas, 5-0 L May 10 vs. Wichita, 7-4 W Last: Anthony Veneziano, Game 2 – June 9 @ Tulsa, 3-0 W (7)





GAME-BY-GAME STARTERS

NATURALS VS. CARDINALS | JUNE 23, 2022 VS









Nick Loftin Nick Loftin

John Rave Nick Loftin Nick Loftin Nick Loftin Nick Loftin John Rave

John Rave Nick Loftin

Nick Loftin Nick Loftin Nick Loftin Nick Loftin

John Rave Nick Loftin

Nick Loftin Nick Loftin Nick Loftin Nick Loftin Nick Loftin Nate Eaton Nick Loftin

Nick Loftin Nick Loftin

Nick Loftin Nick Loftin

John Rave Nick Loftin

Nick Loftin Nick Loftin

Nick Loftin Nick Loftin Nate Eaton Nick Loftin Nick Loftin

Nick Loftin Nick Loftin

Nick Loftin
Nick Loftin
Nick Loftin
Nick Loftin
Brhet Bewley
Nick Loftin
Nick Loftin
Brhet Bewley
Maikel Garcia

Brhet Bewley Tucker Bradley

Nick Loftin

Nick Loftin Nick Loftin Nick Loftin Nick Loftin Nick Loftin Nick Loftin Nick Loftin

Nick Loftin Tucker Bradley Nick Loftin Nick Loftin

Michael Massey Michael Massey

Michael Massey Michael Massey Michael Massey John Rave Michael Massey Michael Massey

Michael Massey Michael Massey

Michael Massey Michael Massey Michael Massey Michael Massey

Michael Massey Michael Massey

Michael Massey Michael Massey Michael Massey Michael Massey Michael Massey Michael Massey Michael Massey

Michael Massey Michael Massey Michael Massey Michael Massey

Michael Massey Michael Massey

Michael Massey Michael Massey

Michael Massey Michael Massey Michael Massey Michael Massey Michael Massey

Michael Massey Michael Massey

Michael Massey Michael Massey Michael Massey Michael Massey Michael Massey Michael Massey Michael Massey Michael Massey Michael Massey

Michael Massey Michael Massey Michael Massey Michael Massey

Michael Massey

Michael Massey Michael Massey Michael Massey Michael Massey John Rave John Rave

John Rave Tyler Gentry

Tyler Gentry Logan Porter Tyler Gentry Tyler Gentry

Maikel Garcia Maikel Garcia

Maikel Garcia Maikel Garcia Maikel Garcia Maikel Garcia Maikel Garcia Nick Loftin

Maikel Garcia Maikel Garcia Maikel Garcia Maikel Garcia

Nick Loftin Maikel Garcia Maikel Garcia Maikel Garcia

Maikel Garcia Maikel Garcia Maikel Garcia Maikel Garcia

Maikel Garcia Maikel Garcia

Maikel Garcia Maikel Garcia

Maikel Garcia Maikel Garcia

Maikel Garcia Maikel Garcia Maikel Garcia Nick Loftin Maikel Garcia Maikel Garcia Tucker Bradley Maikel Garcia

Maikel Garcia Maikel Garcia Maikel Garcia Maikel Garcia

Maikel Garcia

Maikel Garcia Maikel Garcia

Maikel Garcia Maikel Garcia Tucker Bradley Maikel Garcia Maikel Garcia Maikel Garcia

Maikel Garcia Maikel Garcia Maikel Garcia Maikel Garcia Maikel Garcia

GAME-BY-GAME STARTERS

Sebastian Rivero Sebastian Rivero

Nate Eaton Sebastian Rivero Sebastian Rivero Sebastian Rivero Nate Eaton Sebastian Rivero

Nate Eaton Sebastian Rivero

Sebastian Rivero John Rave Nate Eaton John Rave

Robbie Glendinning Sebastian Rivero

ebastian Rive John Rave Nate Eaton Nate Eaton Nate Eaton John Rave Nate Eaton

Nate Eaton Nate Eaton

Nate Eaton Nate Eaton John Rave John Rave John Rave Nate Eaton Nate Eaton John Rave Robbie Glendinning

Seuly Matias Seuly Matias

Seuly Matias Seuly Matias Seuly Matias Jake Means Seuly Matias Jake Means

Seuly Matias Seuly Matias

Seuly Matias Seuly Matias Seuly Matias Seuly Matias Seuly Matias Robbie Glendinning Seuly Matias Seuly Matias Seuly Matias Robbie Glendinning John Rave Seuly Matias Seuly Matias Seuly Matias

Seuly Matias Seuly Matias Seuly Matias Robbie Glendinning Seuly Matias Seuly Matias Seuly Matias

Seuly Matias Seuly Matias

Seuly Matias Seuly Matias Seuly Matias Seuly Matias Logan Porter

Robbie Glendinning Robbie Glendinning

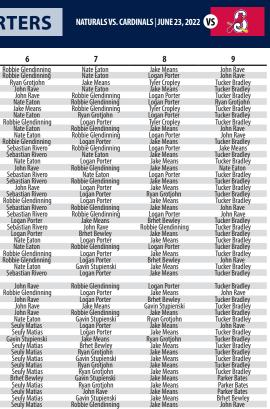
Robbie Glendinning Robbie Glendinning Robbie Glendinning Robbie Glendinning Robbie Glendinning Robbie Glendinning

Robbie Glendinning Robbie Glendinning

Robbie Glendinning Logan Porter Robbie Glendinning Logan Porter

Logan Porter

John Rave
Logan Porter
Logan Porter
Robbie Glendinning
Logan Porter
Logan Porter
Logan Porter
Logan Porter
Logan Porter



Nobble dielidilili	ilg Sebastiali rivelo
Note Foton	Inha Davis
Nate Eaton	John Rave
Nate Eaton	Robbie Glendinning
Robbie Glendinni	ng John Rave
Nate Eaton	John Rave
Nate Eaton	John Rave
John Rave	Nate Eaton
Nate Eaton	Seuly Matias
Nate Eaton	Seuly Matias
Brhet Bewley	Gavin Stupienski
Logan Porter	Seuly Matias
Logan Porter Logan Porter	Gavin Stupienski Seuly Matias Seuly Matias
Krhet Kewley	Seuly Matias
Logan Porter	Seulý Matias Seuly Matias
Logan Porter	Seuly Matias
Logan Porter Logan Porter Seuly Matias	Brhet Bewley
Logán Porter Robbie Glendinni	ng Seuly Matias Seuly Matias
Robbie Glendinni	ng Seulý Matias
John Rave	Seuly Matias
Nick Loftin	Seulý Matias
	,
Robbie Glendinn	ing Seuly Matias
Tucker Bradley	Seulý Matias
John Rave 1	Seuly Matias
John Rave	Seuly Matias Seuly Matias Robbie Glendinning
John Rave	lake Means

Robbie Glendinning Sebastian Rivero Sebastian Rivero Robbie Glendinning Tyler Gentry Tyler Gentry Tyler Gentry John Rave John Rave John Rave John Rave John Rave Robbie Glendinning Jake Means Seuly Matias Seuly Matias

John Rave John Rave
Jake Means
Tucker Bradley
Tucker Bradley
Tucker Bradley
Gavin Stupienski
Tyler Cropley
Robbie Glendinning
Ryan Grotjohn
Sebastian Kivero
Tyler Cropley
Sebastian Rivero
Robbie Glendinning

Jake Means Jake Means Gavin Stupienski Robbie Glendinning Jake Means Brhet Bewley Jake Means Jake Means Jake Means Tyler Cropley Jake Means Tyler Cropley Gendinning Robbie Glendinning Tyler Cropley

Jake Means Jake Means

Brhet Bewley Ryan Grotjohn
Jake Means
Brhet Bewley
Ryan Grotjohn
Tucker Bradley
Tucker Bradley
Tucker Bradley
Tucker Bradley Tucker Bradley Ryan Grotjohn Jake Means Tucker Bradley

	NOR'	THWES1 RALS
	. NATU	RALS
DATE	OPPONENT	RESULT
4/8 4/9	@ Springfield @ Springfield	W, 11-8 L, 14-11
4/10 4/12 4/13 4/14 4/15 4/16	@ Springfield WICHITA WICHITA WICHITA WICHITA WICHITA	L, 10-5 W, 8-6
4/13 4/14	WICHITA WICHITA	W, 8-5 L, 7-1
4/16 4/17	WICHITA WICHITA	L, 6-5 (10)
4/17 4/19 4/20 4/21 4/22 4/23 4/24 4/26	@ Frisco	W.86 W.86 W.86 L.43 L.6-5 (10) L.4-3 W.7-2 L.12-2 W.11-2 W.12-4 W.4-3 L.6-5 (11) W.12-6 L.9-5 W.8-7 L.7-5 W.9-5 L.12-5 W.3-3 W.3-3 W.3-4 W.3-4 W.3-4 W.3-4 W.3-4 W.3-4 W.3-4 W.3-4 W.3-4 W.3-4 W.4-4 W.4-4 W.7-4
4/21 4/22	@ Frisco @ Frisco @ Frisco	L, 12-2 W, 11-2
4/23 4/24	@ Frisco @ Frisco AMARILLO	W, 12-4 W, 4-3
4/26 4/27 4/28	AMARILLO AMARILLO AMARILLO	L, 6-5 (11) W, 12-6
4/29 4/30	AMARILLO AMARILLO	W, 8-7
4/29 4/30 5/1 5/3	AMARILLO AMARILLO @ Springfield	W, 9-5 L, 12-5
5/5	@ Springfield	W, 13-3 W, 9-6
5/6 5/7	@ Springfield @ Springfield @ Springfield @ Springfield WICHITA	L, 2-1 W, 4-0
5/8 5/10 5/11 5/12	@ Springileid WICHITA	W, 7-4 W, 7-4
5/12 5/13	WICHITA WICHITA WICHITA WICHITA WICHITA	L, 10-4 W 7-0
5/12 5/13 5/14 5/15 5/17 5/18	WICHITA WICHITA	L, 7-6 Cancelled/Rain
5/17 5/18	@ Arkansas @ Arkansas	L, 7-6 (10) L, 5-4
	@ Arkansas @ Arkansas @ Arkansas	L, 5-0 L, 2-1
5/20 5/21 5/22 5/24	@ Arkansas @ Arkansas @ Midland	W, 11-4 (8) W, 10-5
5/25 5/26	@ Midland @ Midland	W, 11-3 L 2-1 (10)
5/25 5/25 5/26 5/27 5/28	@ Midland	W, 14-6 W. 9-7
5/29 5/31	@ Midland CORPUS CHRISTI	L, 3-1 L, 8-7
5/29 5/31 6/1 6/2 6/3 6/4	@ Midland @ Midland CORPUS CHRISTI	W, 2-3 L 40-3 L W, 7-6 L 7-6 Gencelled/Rain L, 7-6 (10) L, 5-0 L, 2-1 W, 11-4 (8) W, 10-5 W, 8-5 W, 11-3 L, 2-1 (10) W, 14-6 W, 9-7 L, 3-1 L, 8-7 L,
6/3 6/4	CORPUS CHRISTI CORPUS CHRISTI CORPUS CHRISTI	L, 5-4 W, 6-5 (10)
6/5 6/7 6/8	@ Tulsa @ Tulsa	L, 5-2 Postnoned/Rain
6/0 G1	@ Tulsa @ Tulsa	W, 5-3 (7) W. 3-0 (7)
6/9 G2 6/10 6/11 6/12	@ Tulsa @ Tulsa @ Tulsa	L, 17-4 L, 5-2 Postponed/Rain W, 5-3 (7) W, 3-0 (7) W, 13-4 L, 9-4 W, 7-5 L, 5-4 L, 18-3 L, 13-2 W, 9-0 U, 5-3 L, 5-3 L, 9-6
6/12 6/14 6/15 6/16	@ Tulsa ARKANSAS	W, 7-3 W, 7-5
6/16	ARKANSAS ARKANSAS ARKANSAS	L, 3-4 L, 18-3
6/16 6/17 6/18 6/19 6/21 6/22	ARKANSAS ARKANSAS ARKANSAS ARKANSAS SPRINGFIELD SPRINGFIELD SPRINGFIELD SPRINGFIELD SPRINGFIELD SPRINGFIELD SPRINGFIELD MAMARIAN	W, 9-0 W 4-0
6/21 6/22	SPRINGFIELD SPRINGFIELD	L, 5-3 L, 9-6
6/24	SPRINGFIELD SPRINGFIELD	
6/25 6/26 6/28 6/29	SPRINGFIELD SPRINGFIELD	
6/29 6/30	@ Amarillo	
6/30 7/1 7/2 7/3 7/4 7/6	@ Amarillo @ Amarillo @ Amarillo	
7/3 7/4	@ Amarillo @ Amarillo TULSA TULSA TULSA TULSA	
7/6 7/7 7/8	TULSA	
7/9 7/10	TULSA TULSA	
7/12 7/13	@ Cornuc Christi	
7/12 7/13 7/14 7/15	@ Corpus Christi @ Corpus Christi @ Corpus Christi @ Corpus Christi	
7/16 7/17 7/22 7/23 7/24 7/26 7/27 7/28	@ Corpus Christi @ Corpus Christi SPRINGFIELD SPRINGFIELD SPRINGFIELD SPRINGFIELD	
7/22 7/23	SPRINGFIELD SPRINGFIELD	
7/26 7/27	@ Wichita @ Wichita	
7/28 7/29	@ Wichita @ Wichita	
7/29 7/30 7/31	@ Wichita	
7/31 8/2 8/3 8/4	TULSA TULSA TULSA TULSA TULSA TULSA	
8/4 8/5 8/6	TULSA	
8//	TULSA TULSA @ Arkansas	
8/10 8/11 8/12 8/13	@ Arkansas @ Arkansas	
8/12 8/13	@ Arkansas	
8/14 8/16 8/17 8/18 8/19 8/20	@ Arkansas SAN ANTONIO SAN ANTONIO SAN ANTONIO	
8/1/ 8/18	SAN ANTONIO SAN ANTONIO	
8/20 8/21	SAN ANTONIO	
8/21 8/23 8/24	SAN ANTONIO SPRINGFIELD SPRINGFIELD	
8/24 8/25 8/26 8/27	SPRINGFIELD SPRINGFIELD SPRINGFIELD SPRINGFIELD	
8/27 8/28	SPRINGFIELD SPRINGFIELD	
8/30 8/31	@ Tulsa @ Tulsa	
8/2/ 8/28 8/30 8/31 9/1 9/2 9/3	@ Tulsa @ Tulsa	
9/6	@ Tulsa @ Tulsa @ Wichita	
9/7	@ Wichita @ Wichita	
9/9 9/10 9/11	@ Wichita @ Wichita	
9/13	@ Wichita FRISCO	
9/14	FRISCO FRISCO	
9/16 9/17 9/18	FRISCO FRISCO FRISCO	
7/10	i NIOCO	





LF

Tucker Bradley, 36 (18-18) John Rave, 18 (9-9) Ryan Grotjohn, 4 (1-3) Nate Eaton, 3 (2-1) Nick Loftin, 2 (2-0)

Tyler Gentry, 1 (0-1)

CF

Nick Loftin, 39 (18-21) John Rave, 21 (11-10) Parker Bates, 2 (1-1) Ryan Grotjohn, 1 (1-0) Tucker Bradley, 1 (0-1)

RF

Seuly Matias, 37 (18-19) John Rave, 8 (2-6) Nate Eaton, 7 (3-4) Tyler Gentry, 5 (2-3) Tucker Bradley, 4 (3-1) Ryan Grotjohn, 2 (2-0) Parker Bates, 1 (0-1)

SS

Maikel Garcia, 60 (28-32) Jake Means, 2 (2-0) Nate Eaton, 1 (1-0) Ryan Grotjohn, 1 (0-1)

2B

Michael Massey, 46 (25-21) Brhet Bewley, 8 (4-4) Nick Loftin, 6 (2-4) Ryan Grotjohn, 4 (0-4)

3B

Jake Means, 28 (12-16) Nate Eaton, 23 (10-13) Robbie Glendinning, 6 (3-3) Brhet Bewley, 4 (4-0) Logan Porter, 2 (1-1) Ryan Grotjohn, 1 (1-0)

SP

Alec Marsh, 12 (3-9)
Anthony Veneziano, 12 (7-5)
Drew Parrish, 10 (5-5)
Ángel Zerpa, 10 (4-6)
Dante Biasi, 7 (5-2)
Will Klein, 3 (2-1)
Marcelo Martinez, 3 (2-1)
Asa Lacy, 2 (1-1)
Noah Murdock, 2 (1-1)
Zack Phillips, 2 (1-1)
Walter Pennington, 1 (0-1)

1B

Robbie Glendinning, 40 (19-21) Jake Means, 17 (9-8) Logan Porter, 7 (3-4)

(

Logan Porter, 27 (15-12) Sebastian Rivero, 21 (9-12) Gavin Stupienski, 9 (5-4) Tyler Cropley, 7 (2-5)

DH

Seuly Matias, 11 (5-6)
Logan Porter, 9 (4-5)
Michael Massey, 8 (2-6)
Tucker Bradley, 7 (4-3)
Robbie Glendinning, 7 (3-4)
Nick Loftin, 6 (5-1)
John Rave, 4 (3-1)
Brhet Bewley, 4 (0-4)
Nate Eaton, 2 (2-0)
Jake Means, 2 (2-0)
Ryan Grotjohn, 2 (1-1)
Tyler Gentry, 1 (0-1)

Sebastian Rivero, 1 (0-1)

1	2	3	4	5	6	7	8	9
Maikel Garcia, 59 (27-32)	Nick Loftin, 49 (25-24)	Michael Massey, 54 (27-27)	Seuly Matias, 31 (14-17)	John Rave, 18 (12-6)	Seuly Matias, 16 (8-8)	Robbie Glendinning, 16 (6-10)	Jake Means, 36 (19-17)	Tucker Bradley, 40 (19-21)
Nick Loftin, 3 (2-1)	John Rave, 5 (1-4)	Tyler Gentry, 4 (1-3)	Robbie Glendinning, 16 (10-6)	Nate Eaton, 18 (6-12)	Robbie Glendinning, 12 (4-8)	Logan Porter, 14 (6-8)	Logan Porter, 10 (6-4)	John Rave, 10 (4-6)
Tucker Bradley, 2 (2-0)	Tucker Bradley, 4 (2-2)	John Rave, 4 (1-3)	Logan Porter, 13 (6-7)	Sebastian Rivero, 10 (5-5)	Sebastian Rivero, 11 (5-6)	Ryan Grotjohn, 7 (1-6)	Brhet Bewley, 5 (3-2)	Ryan Grotjohn, 4 (3-1)
	Brhet Bewley, 3 (1-2)	Robbie Glendinning, 1 (1-0)	John Rave, 2 (1-1)	Robbie Glendinning, 5 (3-2)	Nate Eaton, 9 (6-3)	Gavin Stupienski, 6 (4-2)	Tyler Cropley, 5 (0-5)	Parker Bates, 3 (2-1)
	Nate Eaton, 2 (1-1)	Logan Porter, 1 (1-0)	Nate Eaton, 1 (0-1)	Logan Porter, 5 (2-3)	John Rave, 8 (4-4)	Nate Eaton, 5 (4-1)	Robbie Glendinning, 3 (1-2)	Jake Means, 3 (2-1)
	Maikel Garcia, 1 (1-0)		Jake Means, 1 (0-1)	Tyler Gentry, 3 (1-2)	Jake Means, 3 (2-1)	Jake Means, 5 (2-3)	Ryan Grotjohn, 3 (1-2)	Brhet Bewley, 3 (1-2)
				Brhet Bewley, 2 (0-2)	Logan Porter, 2 (2-0)	Brhet Bewley, 3 (2-1)	Gavin Stupienski, 2 (1-1)	Nate Eaton, 1 (0-1)
				Tucker Bradley, 1 (1-0)	Brhet Bewley, 1 (1-0)	John Rave, 3 (2-1)		
				Seuly Matias, 1 (1-0)	Ryan Grotjohn, 1 (0-1)	Tyler Cropley, 2 (2-0)		
				Nick Loftin, 1 (0-1)	Gavin Stupienski, 1 (0-1)	Sebastian Rivero, 2 (1-1)		
						Tucker Bradley, 1 (1-0)		

STARTER SUMMARY

					P	OSI	TIC	N					E	BAT	TIN	IG	OR	DE	R	
PLAYER	GS	C	1B	2B	3B	SS	LF	CF	RF	0F	DH	1 st	2 _{ND}	3RD	4 тн	5тн	6 тн	7 TH	8 тн	9 TH
Maikel Garcia	60					60						59	1							
Michael Massey	54			46							8			54						
Robbie Glendinning	53		40		6						7			1	16	5	12	16	3	
Nick Loftin	53			6			2	39		41	6	3	49			1				
John Rave	50						18	21	7	46	4		5	4	2	18	8	3		10
Jake Means	49		17		28	2					2				2		3	5	36	3
Tucker Bradley	49						36	1	5	42	7	2	4			1		2		40
Seuly Matias	48								37	37	11				31	1	16			
Logan Porter	45	27	7		2						9			1	13	5	2	14	10	
Nate Eaton	36				23	1	3		7	10	2		2			19	9	5		1
Sebastian Rivero	22	21									1					9	11	2		
Brhet Bewley	16			8	4						4		3			2	1	2	5	3
Ryan Grotjohn	15			4	1	1	4	1	2	7	2						1	7	3	4
Gavin Stupienski	9	9															1	6	2	
Tyler Cropley	7	7																2	5	
Tyler Gentry	7						1		5	6	1			4		3				
Parker Bates	3							2	1	3										3

OUTFIELD ASSI	STS	(15)
TUCKER BRADLEY	LF	2
IUCKER BRADLET	RF	1
NATE EATON	LF	1
NAIE EAIUN	RF	3
TYLER GENTRY	RF	1
NICK LOFTIN	CF	3
SEULY MATIAS	RF	3
JOHN RAVE	CF	1

OF LINEUP COMBOS

64 games, 64 unique lineup combinations used

MOST USED LINEUP	(TBD)
PLAYER	Pos.
1	
2	
3	
4	
5	
6	
7	
8	
9	

	Naturals Position Production																
	AVG	AB	Н	TB	2B	3B	HR	RBI	BB	SO	OBP	SLG	OPS	SAC	SF	HBP	GIDP
C	.278	227	63	106	16	0	9	37	30	61	.385	.467	.852	0	2	11	4
1B	.253	229	58	88	15	0	5	39	33	83	.352	.384	.736	0	4	4	5
2B	.294	255	75	122	20	0	9	51	28	66	.360	.478	.838	2	5	1	2
3B	.213	239	51	84	17	2	4	35	28	73	.304	.351	.655	1	2	4	9
SS	.308	266	82	113	20	1	3	29	38	52	.392	.425	.817	2	2	0	6
LF	.274	230	63	96	8	2	7	33	30	51	.357	.417	.774	3	4	2	4
CF	.243	255	62	95	11	2	6	36	28	51	.325	.373	.698	5	4	5	7
RF	.258	240	62	126	9	2	17	50	26	74	.342	.525	.867	2	5	7	4
DH	.245	237	58	98	8	1	10	41	32	68	.344	.414	.758	1	2	5	0

	Naturals Lineup Production																
	AVG	AB	Н	TB	2B	3B	HR	RBI	BB	S0	OBP	SLG	OPS	SAC	SF	HBP	GIDP
1st	.285	270	77	106	18	1	3	27	38	51	.371	.393	.764	2	2	0	6
2nd	.276	261	72	108	13	1	7	39	28	44	.349	.414	.763	6	5	4	6
3rd	.284	264	75	125	17	0	11	56	25	65	.343	.473	.816	0	6	2	3
4th	.246	240	59	96	11	1	8	45	32	88	.346	.400	.746	0	6	8	5
5th	.215	247	53	92	16	1	7	35	26	55	.301	.372	.673	0	3	6	2
6th	.248	230	57	106	12	2	11	35	36	80	.358	.461	.819	2	3	5	4
7th	.293	232	68	111	11	1	10	44	29	75	.382	.478	.860	1	4	7	2
8th	.237	228	54	88	16	0	6	34	31	72	.341	.386	.727	1	0	5	8
9th	.271	221	60	97	10	3	7	37	28	57	.357	.439	.796	4	1	2	5





GAME-BY-GAME RESULTS

NATURALS VS. CARDINALS | JUNE 23, 2022 VS



18 18 18 18 18 18 18 18			_														IRALS			OPPON	
2														HOME ATT.							E L0 4 10
1. 1. 1. 1. 1. 1. 1. 1.																					2 10
1					1-2		M. Brettell (1-0)		- '		1:38 PM				5			6	10		1 6
6 64 19 19 19 19 19 19 19 1									Á. Sotillet (1)												2 9
1							• • • •		-												2 4 0 7
1									- A Schulfer (1)									- 1		-	1 9
1																					4 11
1.																					0 5
1	10	4/19	@ Frisco	L, 4-3	3 - 7		S. Nordlin (2-1)		C. Lee (3)	70°	6:37 PM		2,162		3	2			4	9	1 10
1.								, ,	-												0 6
1									-									- 1			1 3
15 426							•	, ,													1 10 2 8
1.							•	• •	Á. Sotillet (2)									-	-		1 6
18								•	. ,					22,336				8			1 9
19 429 MARRILLO M, F.7 9-18 334-34 M. Penningenic P.1 M. Coppe P.1 1 M. Coppe P.1 1 M. Coppe P.1 1 M. Coppe P.1 1 M. Coppe P.1 M. Coppe P	17	4/27	AMARILLO	W, 12-6	8 - 9	4th/-3.0	A. Veneziano (1-3)	S. Cecconi (0-1)	-	68°	7:05 PM	2:28	3,073	25,409	12	15	0	9	6	11	2 7
Mary									-										_		1 4
Coling Market M									•									-			0 11
March March Property Prop	20	4/30																4		10	0 5
1			AI	KIL HILLING KES	ouits201)	/.55//. 4 22 (10	0-101-030), 37 20, 22 1111, 1	20 N, 97 DD, 32 3D 77 AF NIL 1	ricining Results. 9-11	, J.70 LIV	1 (119 EN III 17	7.0 II <i>]</i> , 3/3 3	V, 12411, 2	J III, 07 DD,	1 JO IV,					OPPON	ENT
25 35 Septempfield 1,12-5 1,12-1 1,1	GM#			Score					Save							Н	E				E LO
24 556 Septingfield Wi, 133 11-12 Tarkel 3,0 Wi, 15-16 Wi,									-					44,604	_			_			0 7
24 57 Septempfield W., 2-6 12-12 3rd-1/2-5 V. Delinosario (1-7) H. Cappin (1-7) H. Cappin (1-7) H. Cappin (1-7) C. Lamin									-												2 10
Section Sect								• • • • • • • • • • • • • • • • • • • •	W Donnington (1)												1 4
26 577 e-Springfielder W., 4-0 13-13 3eld-40 D. Parrish (1-1) F. Packers (1-1) T. Column (1-2) T.									•						1						0 10
27 58 68 59 59 69 69 69 69 69 69							' '		-						4						1 4
19 11 11 12 13 14 15 15 16 15 15 16 15 15	27	5/8	@ Springfield	W, 9-5	14 - 13	3rd/-2.5	W. Pennington (3-1)	F. Pacheco (0-1)		77°	6:07 PM	2:40			9	13	1	8	5	6	1 7
10 15 15 15 15 15 15 15									, ,										4		0 11
13 S/173									A. Schulfer (5)									- 1			2 8
Michiel Mich									-												1 9 0 5
Miles Mile																					2 8
55 51 8	52				.0 .0	314, 313	21 01033 (2 0)	··· capps (o s)	711 Seriaires (0)	٠.	0.0	2.52	3,330	00,550	Ů		·				
S S P A A A A A A A A A	33	5/17	@ Arkansas	L, 7-6 (10)	16 - 17	3rd/-4.5	T. Kuhn (1-1)	W. Pennington (3-2)	-	81°	6:37 PM	2:53	3,374		6	12	0	10	7	10	1 6
36 57.00 @Adamass L,21 16 -20 4th/-6.6 Liberet (1-2) D. Partish (4-2) C. Kinde (1-3) C. Partish (4-2) C. Kinde (1-3) C. Partish (4-2) C. Richin (3) S9" 7.09 FM 2-14 6.00 C. Partish (4-2) C. Richin (3) S9" 7.09 FM 2-14 6.00 C. Partish (4-2) C. Richin									M. Stryffeler (6)												1 6
38 5/21 @ Arkansas W, 11-4 (8) 17-20 4th/6-60 D. Biasi (3-0) S. Kolek (1-3) - 75" 7-06 PM 2-54 (3-0) 3,869 11 12 0 10 4 5									- T (/ b . /2)												3 8
Section Sect									1. KUNN (3)												0 7 1 6
39 5/24 SAMIdland W, 85 19 - 20 3rd/-5.5 V. Del Rosario (3-40) D. Leal (0-1) Z. Willeman (1) 68° 11-92 AM 2.25° 4,066 8 10 0 5 5 12 2 40 5/25 SAMID W, 13 20 - 20 3rd/-5.5 G. Acton (1-2) Z. Phillipp (1-1) - 90° 70.2 PM 2-48 3,450 - 1 8 0 11 2 3 42 5/27 SAMID W, 14 21 - 21 3rd/-5.0 A. Stofflier (2-0) T. Damron (1-3) - 90° 70.2 PM 2-41 3,450 - 1 8 0 11 2 3 42 5/27 SAMID W, 14 21 - 21 3rd/-5.0 A. Stofflier (2-0) T. Damron (1-3) - 90° 70.2 PM 2-41 3,450 - 14 7 12 2 6 7 14 4 5/29 SAMID W, 14 21 - 21 3rd/-5.0 A. Stofflier (2-0) T. Damron (1-3) - 90° 70.2 PM 2-50 3,425 - 9 15 0 11 7 10 4 5/29 SAMID W, 14 - 1 2 - 22 3rd/-5.0 M. Milbum (3-3) A. Zepa (1-4) A. Epaga (1-4) M. Rupperhal (1) E2° 70.4 PM 2-52 2.2 Ard 6.7 12 2 9 8 11 2 2 2 2 2 2 2 2									-												2 8
41 5/2/6 @Midland L,2-1 (10) 20-21 3rd/s-5.0 6. Acontile (2-0) T. Damron (1-3)							• • • •		Z. Willeman (1)						8		0	5	5	12	1 11
43 5/27 @ Midland W, 14-6 21-21 3rd/5-0 M. Scottle (2-0) T. Damron (1-3)	40	5/25	@ Midland	W, 11-3			A. Marsh (1-2)	R. Cusick (1-5)	-			2:48	3,012		11	16	0	9	3	10	2 13
43 5/28 @ Midland W, 9-7 (10) 22 - 21 3rd/-5.0 W. Del Rosario (4-0) C. Cohen (2-3) - 98" 7.00 PM 2-50 3.425 - 1 6 0 7 7 3 11									-						1						1 4
44 5/29 @ Midland L, 3-1 22 - 22 3rd/s-50 D. West (1-0) V. Del Rosario (1-4) M. Ruppenthal (1) 82" 7.04 PM 2.52 2.247 68,785 7 12 2 9 8 11							` '	, ,	•												2 11
ASSISTION CORPUS CHRISTI Corporation									A Briggs (2)												1 8 0 6
MAY HITTING Results: 1285/353/455 (254-for-892), 53 28, 29 HR, 160 R, 94 R8; 31 S8 / APRIL PItching Results: 13-12, 443 ERA (108 ER in 219; 11P), 3/65 V, 197 H, 25 HR, 123 R8, 29 HR, 29 NR, 29 MG														68,785							0 7
Mart June Operation Score Recoil Post/G+/- Wine Loss Sure Italia Table					l ts: .285/.3		for-892), 53 2B, 29 HR, 160	R, 94 BB, 31 SB // APRIL Pi	tching Results: 13-12,	4.43 ERA	(108 ER in 21	9.1 IP), 3/6 S\	, 197 H, 25		249 K,	.239 A	VG				
46 6/1 CORPUS CHRISTI L, 6-2 22-24 4th/-5.5 J. Endersby (2-1) D. Parrish (4-3) - 80° 7.04 PM 2.32 2,183 70,968 2 7 7 0 8 6 11 47 6/2 CORPUS CHRISTI W, 8-2 23-24 4th/-5.5 D. Biasi (4-0) J. Melendez (0-5) - 84° 4.04 PM 3.01 5,408 76,376 8 9 0 6 2 2 4 4 6 6 7 7 7 5 9 9 6 7 705 PM 2.34 5,659 82,035 4 7 0 7 5 9 9 6 6 7 7 5 9 9 9 1 1 1 1 1 0 9 1 1 1 1 1 1 1 1 1 1																NATU	IRALS			OPPON	
6/2 CORPUS CHRISTI W, 8-2 23 - 24 4th/-5.5 D. Biasi (4-0) J. Melendez (0-5) -																					E LO
48 6/3 CORPUS CHRISTI U, 5-4 23-25 4th/-5.5 A. Chaidez (2-0) Y. Del Rosario (2-4) - 75° 7:05 PM 2:34 5,659 82,035 4 7 0 7 5 5 9 4 49 6/4 CORPUS CHRISTI W, 6-5 (10) 24-25 4th/-5.5 J. Dipoto (1-0) D. Conn (4-2) - 79° 6:05 PM 3:03 3,928 85,963 6 4 7 0 8 5 7 50 6/5 CORPUS CHRISTI U, 1-7-4 24-26 4th/-6.5 J. Bravo (2-1) A. Marsh (1-3) - 78° 2:04 PM 3:04 2,735 88,98 4 7 0 8 8 5 7 51 6/7 @Iulsa L, 5-2 24-27 4th/-6.5 G. Stone (2-1) N. Murdock (0-1) - 84° 7:06 PM 2:12 4,036 52 6/9 @Iulsa W, 5-3 (7) 25-27 4th/-5.5 M. Veneziano (2-4) L. Knack (1-4) - 81° 7:06 PM 1:54 53 6/9 @Iulsa W, 3-0 (7) 26-27 4th/-5.5 M. Veneziano (2-4) L. Knack (1-4) - 88° 7:06 PM 1:41 4,706 55 6/11 @Iulsa W, 3-0 (7) 26-27 4th/-5.5 M. Veneziano (2-4) J. Hernandez (0-2) - 87° 7:06 PM 2:25 7:382 56 6/12 @Iulsa W, 7-3 28-28 4th/-5.5 A. Gambao (5-0) A. Marsh (1-4) - 88° 7:06 PM 2:25 7:382 57 6/14 ARKANSAS W, 7-5 29-28 4th/-3.5 A. Veneziano (3-4) S. Kolek (4-4) - 88° 7:06 PM 2:24 4,447 58 6/15 ARKANSAS W, 7-5 29-28 4th/-3.5 A. Veneziano (3-4) S. Kolek (4-4) - 88° 7:06 PM 2:37 2,099 33,250 4 11 1 1 1 0 5 14 59 6/16 ARKANSAS L, 1-3-3 29-31 4th/-5.5 U. Dolard (5-2) D. A. Marsh (1-5) - 88° 7:05 PM 2:37 2,099 33,250 4 11 1 1 1 0 5 14 59 6/16 ARKANSAS L, 1-3-3 29-30 4th/-4.5 E. Hancock (1-2) Z. Phillips (1-2) - 88° 7:05 PM 2:38 3,080 106,969 4 8 0 11 0 4 60 6/17 ARKANSAS W, 9-0 30-31 4th/-5.5 W. Klein (1-0) C. Lones (4-4) - 88° 7:05 PM 2:38 3,080 106,969 4 8 0 11 0 4 61 6/18 ARKANSAS W, 9-0 31-31 4th/-5.5 A. Veneziano (4-4) S. Kolek (4-5) - 86° 12:06 PM 2:42 2,429 109,338 3 7 2 11 5 6 62 6/23 SPRINGFIELD L, 1-9-6 31-33 4th/-6.5 G. Black (3-3) D. Biasi (4-1) R. Loutos (2) 90° 7:05 PM 2:42 2,429 109,338 3 7 2 11 5 5 6 62 6/25 SPRINGFIELD L, 1-9-6 31-33 4th/-6.5 G. Black (3-3) D. Biasi (4-1) R. Loutos (2) 90° 7:05 PM 2:42 2,429 109,338 3 7 2 11 5 5 6 62 5 SPRINGFIELD L, 1-9-6 31-33 4th/-6.5 G. Black (3-3) D. Biasi (4-1) R. Loutos (2) 90° 7:05 PM 2:42 2,429 109,338 3 7 2 11 5 5 6 62 6/25 SPRINGFIELD L, 1-9-6 31-33 4																					0 8 1 9
49 6/4 CORPUS CHRISTI W, 6-5 (10) 24-25 4th/-6.5 J. Dipoto (1-0) D. Conn (4-2) - 79° 6:05 PM 3:03 3,928 85,963 6 4 0 8 5 7									-												0 8
50 6/5 CORPUS CHRISTI L, 17-4 24-26 4th/-6.5 J. Bravo (2-1) A. Marsh (1-3) - 78° 2.04 PM 3.04 2,735 88,698 4 7 3 4 17 16 16 16 6/18 ARKANSAS U, 7-5 29-28 4th/-4.5 A. Veneziano (3-4) S. Kolek (4-4) S. Kolek (4-4) S. Kolek (4-4) S. Kolek (4-6) S. RAKANSAS U, 7-5 29-28 4th/-4.5 E. Hancock (1-0) M. Peacock (0-1) M. Stryffeld (1-1) M. Stryffeld (1-1) S. Rakansas W, 9-0 30-31 4th/-5.5 W. Klein (1-0) C. Jones (4-4) S. Kolek (4-5) S. Rakansas W, 9-0 30-31 4th/-5.5 W. Klein (1-0) C. Jones (4-4) S. Kolek (4-5) S. Rakansas W, 9-0 30-31 4th/-5.5 W. Klein (1-0) C. Jones (4-4) S. Kolek (4-5) S. Rakansas W, 9-0 31-31 4th/-5.5 W. Klein (1-1) C. Jones (4-4) S. Kolek (4-5) S. Rakansas W, 9-0 31-31 31 4th/-5.5 S. Rakansas W, 9-0 31-31 31 4th/-5.5 W. Klein (1-1) S. Rakansas W, 9-0 31-31 31 31-3 4th/-6.5 G. Black (3-3) D. Biasi (4-1) R. Louse (4-4) S. Kolek (4-5) S. Rakansas W, 9-0 31-31 31-31 4th/-5.5 W. Klein (1-1) S. Kolek (4-5) S. Rakansas W, 7-6 S. Rakansas W, 9-0 31-31 31-31 4th/-5.5 W. Klein (1-1) S. Kolek (4-5) S. Rakansas W, 9-0 31-31 31-31 4th/-5.5 W. Klein (1-1) S. Kolek (4-5) S. Rakansas W, 9-0 31-31 31-31 4th/-5.5 W. Klein (1-1) S. Kolek (4-5) S. Rakansas W, 9-0 31-31 31-31 4th/-5.5 W. Klein (1-1) S. Kolek (4-5) S. Rakansas W, 9-0 31-31 31-31 4th/-5.5 W. Klein (1-1) S. Kolek (4-5) S. Rakansas W, 9-0 31-31 31-31 4th/-5.5 W. Klein (1-1) S. Kolek (4-5) S. Rakansas W, 9-0 31-31 31-31 4th/-5.5 W. Klein (1-1) S. Kolek (4-5) S. Rakansas W, 9-0 31-31 31-31 4th/-5.5 W. Klein (1-1) S. Kolek (4-5) S. Rakansas W, 9-0 31-31 31-31 4th/-5.5 W. Klein (1-1) S. Kolek (4-5) S. Rakansas W, 9-0 31-31 31-31 4th/-5.5 W. Klein (1-1) S. Kolek (4-5) S. Rakansas W, 9-0 31-31 4th/-5.5 W. Klein (1-1) S. Rakansas W, 9-0 31-31 4th/-5.5 S. Rakansas W									-												1 9
Fig.	50		CORPUS CHRISTI	L, 17-4	24 - 26	4th/-6.5	J. Bravo (2-1)		-						-		3	4		16	0 14
52 6/9 @Tulsa W, 5-3 (7) 25 - 27 4th/-6.0 C. Chamberlain (1-0) J. Adames (0-1) J. Dipoto (2) 84° 5:04 PM 1:54	51						G. Stone (2-1)	N. Murdock (0-1)	-	84°	7:06 PM	2:12	4,036		2	6	0	8	5	9	0 5
53 6/9 @Tulsa W, 3-0 (7) 26 - 27 4th/-5.5 A. Veneziano (2-4)	52						(Chambarlein (4.0)	I Adamas (0.4)	I Dinata (2)	0.40	E-04 DM	1.54			r		•	,	,	F	0 7
54 6/10 @ Tulsa W, 13-4 27-27 4th/-5.5 W. Pennington (4-2) J. Hernandez (0-2) - 87° 7:06 PM 2:50 7,977 4 6 55 6/11 @ Tulsa L, 9-3 27-28 4th/-5.5 A. Gamboa (5-0) A. Marsh (1-4) - 89° 7:06 PM 2:28 7,382 4 8 1 10 9 15 56 6/12 @ Tulsa W, 7-3 28-28 4th/-4.5 Á. Sotillet (3-0) G. Stone (2-2) Y. Del Rosario (2) 96° 1:06 PM 2:44 4,447 7 11 1 9 3 7 56 6/12 ARKANSAS L, 5-4 29-29 4th/-4.0 C. Kober (2-0) M. Peacock (0-1) M. Stryffeler (11) 87° 7:06 PM 2:17 2,453 91,151 7 7 2 4 5 7 58 6/15 ARKANSAS L, 5-4 29-29 4th/-4.5 E. Hancock (1-2) Z. Phillips (1-2) - 89°<									J. υιροτο (2)				4 706								0 7 1 5
55 6/11 @Tulsa L, 9-3 27 - 28 4th/-5.5 A. Gamboa (5-0) A. Marsh (1-4) - 89° 7.06 PM 2:28 7,382							, ,	, ,											_		1 5
56 6/12 @ Tulsa W, 7-3 28 - 28 4th/-4.5 Á. Sotillet (3-0) G. Stone (2-2) Y. Del Rosario (2) 96° 1:06 PM 2:44 4,447 7 11 1 9 3 7 57 6/14 ARKANSAS W, 7-5 29 - 28 4th/-3.5 A. Veneziano (3-4) S. Kolek (4-4) - 88° 7:06 PM 2:19 2,453 91,151 7 7 2 4 5 7 58 6/15 ARKANSAS L, 5-4 29 - 29 4th/-4.5 C. Kober (2-0) M. Peacock (0-1) M. Stryffeler (11) 87° 7:06 PM 2:37 2,099 93,250 4 11 1 10 5 14 59 6/16 ARKANSAS L,18-3 29 - 30 4th/-4.5 E. Hancock (1-2) Z. Phillips (1-2) - 89° 7:05 PM 2:38 4,048 100,547 2 4 0 5 18 13 40 4 4 4 4 4 4							• • •		-												2 6
58 6/15 ARKANSAS L, 5-4 29-29 4th/-4.0 C. Kober (2-0) M. Peacock (0-1) M. Stryffeler (11) 87° 7:06 PM 2:37 2,099 93,250 4 11 1 1 10 5 14 59 6/16 ARKANSAS L, 18-3 29-30 4th/-4.5 E. Hancock (1-2) Z. Phillips (1-2) - 89° 7:05 PM 3:12 3,249 96,499 3 7 5 7 18 13 60 6/17 ARKANSAS L, 13-3 29-31 4th/-5.5 T. Dollard (5-2) A. Marsh (1-5) - 90° 7:05 PM 2:38 4,048 100,547 2 4 0 5 13 14 61 6/18 ARKANSAS W, 9-0 30-31 4th/-5.5 W. Klein (1-0) C. Jones (4-4) - 85° 7:31 PM 2:36 (1:26) 3,342 103,889 9 4 0 6 0 4 62 6/19 ARKANSAS W, 9-0 31-31 4th/-5.5 A. Veneziano (4-4) S. Kolek (4-5) - 86° 2:05 PM 2:28 3,080 106,969 4 8 0 11 0 4 6 6/22 SPRINGFIELD L, 5-3 31-32 4th/-6.5 G. Black (3-3) D. Biasi (4-1) R. Loutos (2) 90° 7:05 PM 2:42 2,429 109,398 3 7 2 11 5 6 6 6/24 SPRINGFIELD L, 9-6 31-33 4th/-6.5 G. Williams (1-2) W. Klein (1-1) - 86° 12:06 PM 3:02 2,532 111,930 6 11 2 9 9 9 11 6 66 6/24 SPRINGFIELD C SPRI							. ,		Y. Del Rosario (2)											7	1 10
59 6/16 ARKANSAS L,18-3 29-30 4th/-4.5 E.Hancock (1-2) Z. Phillips (1-2) - 89° 7.05 PM 3:12 3,249 96,499 3 7 5 7 18 13 14 60 6/17 ARKANSAS L,13-3 29-31 4th/-5.5 T. Dollard (5-2) A. Marsh (1-5) - 90° 7:05 PM 2:38 4,048 100,547 2 4 0 5 13 14 61 6/18 ARKANSAS W, 9-0 30-31 4th/-5.5 W. Klein (1-0) C. Jones (4-4) - 85° 7:31 PM 2:36 (1:26) 3,342 103,889 9 4 0 6 0 4 6 0 4 6 6 6/19 ARKANSAS W, 4-0 31-31 4th/-5.5 A. Veneziano (4-4) S. Kolek (4-5) - 86° 2:05 PM 2:28 3,080 106,969 4 8 0 111 0 4 6 6/22 SPRINGFIELD L, 5-3 31-32 4th/-6.5 G. Black (3-3) D. Biasi (4-1) R. Loutos (2) 90° 7:05 PM 2:42 2,429 109,398 3 7 2 11 5 6 6 6/24 SPRINGFIELD L, 9-6 31-33 4th/-6.5 G. Williams (1-2) W. Klein (1-1) - 86° 12:06 PM 3:02 2,532 111,930 6 11 2 9 9 11 6 66 6/24 SPRINGFIELD C SPRINGFIE									-												2 6
60 6/17 ARKANSAS L,13-3 29-31 4th/-5.5 T. Dollard (5-2) A. Marsh (1-5) - 90° 7.05 PM 2:38 4,048 100,547 2 4 0 5 13 14 61 6/18 ARKANSAS W, 9-0 30-31 4th/-5.5 W. Klein (1-0) C. Jones (4-4) - 85° 7:31 PM 2:36 (1:26) 3,342 103,889 9 4 0 6 0 4 62 6/19 ARKANSAS W, 4-0 31-31 4th/-5.5 A. Veneziano (4-4) S. Kolek (4-5) - 86° 2:05 PM 2:28 3,080 106,969 4 8 0 11 0 4 6 6 6/24 SPRINGFIELD L, 5-3 31-32 4th/-6.5 G. Black (3-3) D. Biasi (4-1) R. Loutos (2) 90° 7:05 PM 2:42 2,429 109,398 3 7 2 111 5 6 6 6/24 SPRINGFIELD L, 9-6 31-33 4th/-6.5 G. Williams (1-2) W. Klein (1-1) - 86° 12:06 PM 3:02 2,532 111,930 6 11 2 9 9 11 6 66 6/24 SPRINGFIELD 66 6/24 SPRINGFIELD 67 6/25 SPRINGFIELD 68 6/26 SPRINGFIELD 68 6/26 SPRINGFIELD 69 6/26 SPRI									M. Stryffeler (11)												0 10
61 6/18 ARKANSAS W, 9-0 30 - 31 4th/-5.5 W. Klein (1-0) C. Jones (4-4) - 85° 7:31 PM 2:36 (1:26) 3,342 103,889 9 4 0 6 0 4 6 0 4 6 6 0 4 6 6 0 6 1 0 4 6 6 0 4 8 0 11 0 4 6 0 4 8 0 11 0 4 6 0 4 8 0 11 0 4 6 0 4 8 0 11 0 4 8 0 1 1 0 1 1 0 4 1 1 1 0 4 1 1 1 1 1 1 1									-												1 11 0 6
62 6/19 ARKANSAS W, 4-0 31-31 4th/-5.5 A. Veneziano (4-4) S. Kolek (4-5) - 86° 2:05 PM 2:28 3,080 106,969 4 8 0 11 0 4 4 6 6 3 6/21 SPRINGFIELD L, 5-3 31-32 4th/-6.5 G. Black (3-3) D. Biasi (4-1) R. Loutos (2) 90° 7:05 PM 2:42 2,429 109,398 3 7 2 11 5 6 6 6 6/24 SPRINGFIELD L, 9-6 31-33 4th/-6.5 G. Williams (1-2) W. Klein (1-1) - 86° 12:06 PM 3:02 2,532 111,930 6 11 2 9 9 11 6 6 6/24 SPRINGFIELD 6 6 6/24 SPRINGFIELD 6 6/25 SPRINGFIELD 6 6/25 SPRINGFIELD 6 6/26 SPRI									-												0 7
63 6/21 SPRINGFIELD L, 5-3 31-32 4th/-6.5 G. Black (3-3) D. Biasi (4-1) R. Loutos (2) 90° 7.05 PM 2:42 2,429 109,398 3 7 2 11 5 6 64 6/22 SPRINGFIELD L, 9-6 31-33 4th/-6.5 G. Williams (1-2) W. Klein (1-1) - 86° 12:06 PM 3:02 2,532 111,930 6 11 2 9 9 11 65 6/23 SPRINGFIELD 66 6/24 SPRINGFIELD 67 6/25 SPRINGFIELD 68 6/26 SPRINGFIELD									-												0 5
65 6/23 SPRINGFIELD 66 6/24 SPRINGFIELD 67 6/25 SPRINGFIELD 68 6/26 SPRINGFIELD								D. Biasi (4-1)	R. Loutos (2)			2:42									0 6
66 6/24 SPRINGFIELD 67 6/25 SPRINGFIELD 68 6/26 SPRINGFIELD				L, 9-6	31 - 33	4th/-6.5	G. Williams (1-2)	W. Klein (1-1)	-	86°	12:06 PM	3:02	2,532	111,930	6	11	2	9	9	11	2 11
67 6/25 SPRINGFIELD 68 6/26 SPRINGFIELD																					
68 6/26 SPRINGFIELD																					
PERMANENTAL PERMAN	00	0/ 20	JI MINUI ILLU				1ST.H/	ALF Hitting Results: TRD //	1ST HALF Pitching Re	sults: TR	D										





GAME-BY-GAME RESULTS



	1,00	11/11/01/12															
														NATURALS			PPONENT
GM#	JUNE	O PPONENT	Score	RECORD	Pos./G+/-	Win	Loss	Save	TEMP.	1st Pitch	TIME	ATT. HOME A	π. R	H E	LO	R H	H E
69	6/28	@ Amarillo															
70 71	6/29 6/30	@ Amarillo @ Amarillo															
71	0/30	@ Amamo				JUNI	E Hitting Results: TBD //	/ JUNE Pitching Resu	ults: TBD								
														NATURALS		OP	PPONENT
GM#	JULY	O PPONENT	Score	RECORD	Pos./G+/-	Win	Loss	Save	Темр.	1sт Р ітсн	TIME	Тт. Н оме А	п. R	H E	LO	R F	H E
72	7/1	@ Amarillo															
73	7/2	@ Amarillo															
74 75	7/3 7/4	@ Amarillo TULSA															
75 76	7/4	TULSA													ı		
77	7/7	TULSA													ı		
78	7/8	TULSA															
79	7/9	TULSA											ı		i		
80	7/10	TULSA													ı		
81	7/12	@ Corpus Christi															
82	7/13	@ Corpus Christi															
83	7/14	@ Corpus Christi															
84	7/15	@ Corpus Christi															
85	7/16	@ Corpus Christi															
86	7/17	@ Corpus Christi															
87 88	7/22 7/23	SPRINGFIELD SPRINGFIELD															
89	7/23 7/24	SPRINGFIELD															
90	7/24	@ Wichita															
91	7/27	@ Wichita															
92	7/28	@ Wichita															
93	7/29	@ Wichita															
94	7/30	@ Wichita															
95	7/31	@ Wichita						/									
						JULY	/ Hitting Results: TBD //	/ JULY Pitching Resu	its: IBD					NATURALS		0.0	PPONENT
GM#	AUGUST	O PPONENT	Score	RECORD	Pos./G+/-	Win	Loss	Save	TEMP.	1sт Р ітсн	TIME	Атт. Номе А	т. R		LO		H E
96	8/2	TULSA															
97	8/3	TULSA													- 1		
98	8/4	TULSA															
99	8/5	TULSA															
100	8/6	TULSA															
101	8/7 8/9	TULSA @ Arkansas															
102 103	8/10	@ Arkansas															
103	8/11	@ Arkansas															
105	8/12	@ Arkansas															
106	8/13	@ Arkansas													- 1		
107	8/14	@ Arkansas															
108	8/16	SAN ANTONIO															
109	8/17	SAN ANTONIO															
110	8/18	SAN ANTONIO															
111	8/19	SAN ANTONIO															
112	8/20 8/21	SAN ANTONIO SAN ANTONIO													ł		
113 114	8/23	SPRINGFIELD															
115	8/24	SPRINGFIELD															
116	8/25	SPRINGFIELD															
117	8/26	SPRINGFIELD															
118	8/27	SPRINGFIELD															
119	8/28	SPRINGFIELD															
120	8/30	@ Tulsa															
121	8/31	@ Tulsa				MIGUG	Luitting Posults, TRD. /	/ AUGUST Disching D	oculto TPD								
						AUGUS	T Hitting Results: TBD //	- AUGUST PITCHING K	esunts: TBD					NATURALS		OF	PPONENT
GM#S	EPTEMBER	O PPONENT	Score	Record	Pos./G+/-	Win	Loss	Save	TEMP.	1 ст Рітсн	TIME	Атт. Номе А	π. R		LO		H E
122	9/1	@ Tulsa															
123	9/2	@ Tulsa															
124	9/3	@ Tulsa															
125	9/4 9/6	@ Tulsa															
	4/h	@ Wichita															
126																	
126 127	9/7	@ Wichita															
126 127 128	9/7 9/8	@ Wichita															
126 127 128 129	9/7 9/8 9/9	@ Wichita @ Wichita															
126 127 128	9/7 9/8 9/9 9/10	@ Wichita @ Wichita @ Wichita															
126 127 128 129 130	9/7 9/8 9/9	@ Wichita @ Wichita															
126 127 128 129 130 131	9/7 9/8 9/9 9/10 9/11	@ Wichita @ Wichita @ Wichita @ Wichita															
126 127 128 129 130 131	9/7 9/8 9/9 9/10 9/11 9/13 9/14 9/15	@ Wichita @ Wichita @ Wichita @ Wichita FRISCO FRISCO FRISCO															
126 127 128 129 130 131 132 133 134 135	9/7 9/8 9/9 9/10 9/11 9/13 9/14 9/15 9/16	@ Wichita @ Wichita @ Wichita @ Wichita FRISCO FRISCO FRISCO FRISCO FRISCO															
126 127 128 129 130 131 132 133 134 135 136	9/7 9/8 9/9 9/10 9/11 9/13 9/14 9/15 9/16 9/17	@ Wichita @ Wichita @ Wichita @ Wichita FRISCO FRISCO FRISCO FRISCO FRISCO FRISCO															
126 127 128 129 130 131 132 133 134 135	9/7 9/8 9/9 9/10 9/11 9/13 9/14 9/15 9/16	@ Wichita @ Wichita @ Wichita @ Wichita FRISCO FRISCO FRISCO FRISCO FRISCO					R Hitting Results: TBD //										



6/26 SPRINGFIELD



GAME-BY-GAME PITCHING

NATURALS VS. CARDINALS | JUNE 23, 2022 VS



	/ I IVI	UKALS																			
DATE	OPPONENT	RESULT	IP	Н	R	ER	ВВ	SO	2B	3B	HR	AVG	WHIP	WP	ВК	НВ	GIDP	IBB	TBF	sv	ERA (SEASON)
4/8	@ Springfield	W, 11-8	9.0	8	8	8	9	6	3	0	2	(.229)	(1.89)	2	0	1	0	0	45	0	8.00
4/9	@ Springfield	L, 14-11	8.0	13	14	12	12	5	2	0	1	(.361)	(3.13)	1	0	0	2	0	48	0	10.59
4/10	@ Springfield	L, 10-5	8.0	12	10	10	3	0	3	0	3	(.333)	(1.88)	2	0	1	0	0	40	0	10.80
4/12	WICHITA	W, 8-6	9.0	6	6	6	5	13	0	0	0	(.171)	(1.22)	2	0	2	0	0	42	1	9.53
4/13	WICHITA	W, 8-5	9.0	7	5	5	3	15	2	0	2	(.212)	(1.11)	1	0	0	1	0	36	0	8.58
4/14	WICHITA	L, 7-1	9.0	7	7	7	5	9	3	1	1	(.206)	(1.33)	0	0	2	0	0	41	0	8.31
4/15	WICHITA	L, 4-2	9.0	9	4	4	6	4	1	1	1	(.265)	(1.67)	0	0	0	1	0	40	0	7.67
4/16	WICHITA	L, 6-5 (10)	10.0	16	6	4	2	9	0	0	0	(.372)	(1.80)	0	0	0	2	0	46	0	7.10
4/17	WICHITA	L, 5-1	9.0	7	5	4	3	8	1	0	2	(.206)	(1.11)	0	0	0	0	0	37	0	6.75
4/19		L, 4-3	8.0	9	4	4	6	7	1	0	0	(.300)	(1.88)	1	0	0	1	0	38	0	6.55
4/20	@ Frisco	W, 7-2	9.0	4	2	1	4	6	1	0	1	(.133)	(0.89)	1	0	1	2	0	35	0	6.03
4/21 4/22	@ Frisco @ Frisco	L, 12-2 W, 11-2	8.0 9.0	13 8	12	12	2	6 9	0	0	3	(.382)	(1.88)	0 1	0	0	0	0	39 39	0	6.60 6.24
4/22	@ Frisco	W, 11-2 W, 12-4	9.0	10	2	3	3	9 7			1 2	(.235) (.286)	(1.44)	0	0	0		0	39	0	6.00
4/24	@ Frisco	W, 4-3	9.0	6	3	3 3	3	<u>'</u>	3	0	<u>2</u>	(.194)	(1.00)	0	0	1	0 1	0	36	1	5.80
4/26	AMARILLO	L, 6-5 (11)	11.0	10	6	5	3	12	1	0	0	(.244)	(1.18)	2	0	0	1	1	45	0	5.66
4/27	AMARILLO	W, 12-6	9.0	11	6	6	2	6	2	0	1	(.297)	(1.44)	2	0	0	0	0	40	0	5.68
4/28		L, 9-5	9.0	13	9	9	4	5	3	1	1	(.361)	(1.89)	0	1	0	2	1	40	0	5.87
4/29	AMARILLO	W, 8-7	9.0	15	7	7	6	11	2	0	0	(.395)	(2.33)	2	0	0	2	0	45	1	5.93
4/30	AMARILLO	L, 7-5	9.0	10	7	7	2	11	2	0	3	(.278)	(1.33)	0	0	1	1	0	39	0	5.98
5/1	AMARILLO	W, 9-5	9.0	11	5	5	2	8	3	0	2	(.324)	(1.44)	0	0	1	0	0	39	0	5.94
5/3	@ Springfield	L, 12-5	8.0	10	12	12	13	8	4	0	1	(.323)	(2.88)	0	0	2	3	0	46	0	6.24
5/4	@ Springfield	W, 13-3	9.0	6	3	3	2	9	0	0	1	(.188)	(0.89)	1	0	0	1	0	34	0	6.10
5/5	@ Springfield	W, 9-6	9.0	8	6	6	4	12	4	0	2	(.242)	(1.33)	0	0	0	1	0	37	1	6.10
5/6	@ Springfield	L, 2-1	8.0	7	2	2	5	16	2	0	0	(.226)	(1.50)	0	0	0	0	0	36	0	5.96
5/7	@ Springfield	W, 4-0	9.0	3	0	0	2	8	0	0	0	(.103)	(0.56)	1	0	0	0	0	31	0	5.73
5/8	@ Springfield	W, 9-5	9.0	6	5	3	7	5	1	0	1	(.188)	(1.44)	1	0	0	1	0	39	0	5.63
5/10	WICHITA	W, 7-4	9.0	7	4	4	9	9	2	0	2	(.212)	(1.78)	0	0	0	0	0	42	1	5.57
5/11		L, 4-3	9.0	8	4	4	6	9	2	1	1	(.242)	(1.56)	0	0	0	1	0	39	0	5.51
5/12	WICHITA	L, 10-4	9.0	11	10 0	10 0	8	16	3	0	2	(.297)	(2.11)	0	0	!	0	0	46	0	5.66
5/13 5/14	WICHITA WICHITA	W, 7-0 L, 7-6	9.0 9.0	5 10	7	6	0 6	12 11	1 2	0	2	(.161) (.278)	(0.56) (1.78)	0	0	0	0	0	32 42	0	5.48 5.49
5/15	WICHITA	Cancelled/Rai		10				!!!	Z		Z	(.2/0)	(1.70)			U		0	42	0	3.47
5/17	@ Arkansas	L, 7-6 (10)	9.2	10	7	7	5	9	3	0	1	(.278)	(1.55)	2	0	0	3	2	41	0	5.53
5/18	@ Arkansas	L, 5-4	8.0	7	5	3	4	8	1	0	2	(.226)	(1.38)	0	1	0	0	0	35	0	5.47
5/19	@ Arkansas	L, 5-0	8.0	8	5	5	4	13	0	2	1	(.250)	(1.50)	0	0	1	0	0	37	0	5.48
5/20	@ Arkansas	L, 2-1	8.0	4	2	0	4	10	0	0	0	(.143)	(1.00)	0	0	1	0	0	33	0	5.34
5/21	@ Arkansas	W, 11-4 (8)	7.0	5	4	4	7	8	2	0	0	(.208)	(1.71)	0	0	0	0	0	31	0	5.33
5/22	@ Arkansas	W, 10-5	9.0	8	5	4	5	7	1	0	1	(.229)	(1.44)	0	0	0	0	0	40	0	5.30
5/24	@ Midland	W, 8-5	9.0	12	5	5	3	10	7	0	0	(.308)	(1.67)	0	0	1	0	0	43	1	5.29
5/25	@ Midland	W, 11-3	9.0	10	3	3	4	14	4	1	0	(.270)	(1.56)	1	0	2	0	0	43	0	5.23
5/26	@ Midland	L, 2-1 (10)	9.2	3	2	1	3	7	0	0	0	(.097)	(0.62)	1	0	0	1	0	34	0	5.12
5/27	@ Midland	W, 14-6	9.0	7	6	4	11	7	2	0	0	(.219)	(2.00)	0	0	0	1	0	44	0	5.08
5/28	@ Midland	W, 9-7 (10)	10.0	10	7	7	5	9	3	0	3	(.256)	(1.50)	0	0	0	1	0	44	0	5.12
5/29		L, 3-1	8.0	11	3	3	1	9	2	1	1	(.344)	(1.50)	0	0	0	2	0	33	0	5.09
5/31	CORPUS CHRISTI		9.0	11	8	/	3	15	3	1	2	(.297)	(1.56)	0	0	2	1	0	42	0	5.13
6/1	CORPUS CHRISTI		9.0	11	6	6	5	6	2	1	2	(.306)	(1.78)	0	0	0	2	0	41	0	5.15
6/2 6/3	CORPUS CHRISTI CORPUS CHRISTI		9.0 9.0	2 9	2	2 5	10 4	10 12	0 4	0	0 1	(.071) (.250)	(1.33) (1.44)	1 1	<u>'</u>	0	1	0	38 40	0	5.08 5.08
6/4	CORPUS CHRISTI		10.0	7	5 5	4	. 6	18	1	0	0	(.200)	(1.30)	1	0	1	0 1	<u>V</u>	43	0	5.04
6/5	CORPUS CHRISTI		9.0	 16	17	16	16	11	1	0	2	(.390)	(3.56)	<u>'</u>	0	0	<u>:</u>	0	58	0	5.27
6/7	@ Tulsa	L, 5-2	8.0	9	5	5	<u>i</u>	10	<u>:</u>	1	.	(.273)	(1.25)	0	0	0	0	0	34	0	5.27
6/8	@ Tulsa	Postponed/Ra																			
6/9 G1	@ Tulsa	W, 5-3 (7)	7.0	5	3	3	4	8	1	0	1	(.192)	(1.29)	0	0	1	0	0	31	1	5.25
6/9 G2	@ Tulsa	W, 3-0 (7)	7.0	3	0	0	1	5	0	0	0	(.130)	(0.57)	0	0	2	1	0	26	0	5.17
6/10	@ Tulsa	W, 13-4	9.0	6	4	4	3	11	2	0	2	(.182)	(1.00)	2	0	0	0	0	36	0	5.15
6/11	@ Tulsa	L, 9-4	8.0	15	9	9	0	12	1	0	1	(.385)	(1.88)	0	0	0	0	0	39	0	5.23
6/12	@ Tulsa	W, 7-3	9.0	7	3	2	7	10	1	0	1	(.212)	(1.56)	1	0	0	2	0	40	1	5.17
6/14	ARKANSAS	W, 7-5	9.0	7	5	5	2	11	0	0	3	(.200)	(1.00)	0	0	1	1	0	38	0	5.17
6/15	ARKANSAS	L, 5-4	9.0	14	5	4	3	5	1	1	2	(.378)	(1.89)	0	0	1	0	0	42	0	5.15
6/16		L, 18-3	9.0	13	18	15	11	12	3	1	1	(.325)	(2.67)	0	0	3	1	0	56	0	5.32
6/17	ARKANSAS	L, 13-2	9.0	14	13	13	6	6	1	1	5	(.350)	(2.22)	0	0	0	0	0	46	0	5.45
6/18	ARKANSAS	W, 9-0	9.0	4	0	0	4	12	0	0	0	(.133)	(0.89)	0	1	0	1	0	34	0	5.36
6/19	ARKANSAS	W, 4-0	9.0	4	0	0	2	9	1	0	0	(.133)	(0.67)	0	0	0	1	0	32	0	5.27
6/21		L, 5-3	9.0	6	5	3	6	6	1	0	1	(.207)	(1.33)	0	0	0	2	0	38	0	5.23
6/22	SPRINGFIELD	L, 9-6	9.0	11	9	8	9	8	2	0	1	(.314)	(2.22)	0	1	2	2	0	47	0	5.28
6/23	SPRINGFIELD																				
6/24	SPRINGFIELD																				
6/25	SPRINGFIELD																				



SPRINGFIELD

SPRINGFIELD

6/26



GAME-BY-GAME HITTING

NATURALS VS. CARDINALS | JUNE 23, 2022 VS

	1	IUIIALJ																			
DATE	OPPONENT	RESULT	AB	R	Н	RBI	2B	3B	HR	TB	BB	SO.	IBB	SB	CS	HBP	SAC	SF	GIDP	LOB	AVG (SEASON)
4/8	@ Springfield	W, 11-8	40	11	12	9	2	0	0	14	8	8	0	3	0	0	0	0	2	10	.300
4/9	@ Springfield	L, 14-11	39	11	15	9	2	0	0	17	7	8	0	0	1	0	0	2	1	10	.342
4/10		L, 10-5	30	5	7	5	2	0	1	12	5	8	0	0	0	1	0	2	3	6	.312
4/12	WICHITA	W, 8-6	34	8	8	- 6	2	1	0	12	4	7	0	3	0	0	0	0	I	6	.294
4/13	WICHITA WICHITA	W, 8-5	32	8	12	7	3	0	0	17	5	8	0	0	0	0 1	1		0	7 7	.309
4/14 4/15	WICHITA	L, 7-1 L, 4-2	32 32	1 2	5	<u>!</u>	<u>!</u>	1	0	6 8	3	15 5	0	0	0 1	0	0	0	0	<i>'</i>	.285
4/16	WICHITA	L, 6-5 (10)	35	<u>2</u> 5	5 6	<u>'</u> 5	0	0	0	6	9	12	1	2	0	<u>V</u> 1	0	<u>V</u>	0	12	.255
4/17	WICHITA	L, 5-1	35	<u>7</u> 1	10	<u>5</u> 1	0	0	0	10	2	9	0	4	0	0	0	0	1	9	.259
4/19	@ Frisco	L, 4-3	29	3	2	3	0	0	1	5	6	6	0	2	0	<u></u> 1	1	0	0	7	.243
4/20		W, 7-2	35	7	10	7	1	0	3	20	6	11	0	1	0	0	0	0	1	7	.247
4/21	@ Frisco	L, 12-2	27	2	2	2	0	0	2	8	9	12	0	4	0	0	0	0	2	7	.235
4/22	@ Frisco	W, 11-2	35	11	8	10	3	0	2	17	6	9	0	0	0	1	0	0	0	4	.234
4/23	@ Frisco	W, 12-4	41	12	12	11	4	0	3	25	5	11	0	2	0	0	0	0	0	7	.239
4/24	@ Frisco	W, 4-3	36	4	9	2	1	0	1	13	4	9	0	3	1	0	0	0	0	9	.240
4/26	AMARILLO	L, 6-5 (11)	39	5	9	5	3	0	1	15	3	9	0	0	0	1	1	1	0	9	.240
4/27	AMARILLO	W, 12-6	37	12	15	11	3	0	3	27	3	9	0	1	0	3	0	2	0	9	.250
4/28	AMARILLO	L, 9-5	31	5	8	4	1	0	1	12	5	9	0	4	1	1	1	0	1	6	.250
4/29	AMARILLO	W, 8-7	36	8	17	8	5	1	1	27	4	8	0	1	1	1	0	0	2	9	.263
4/30	AMARILLO	L, 7-5	35	5	8	5	3	0	3	20	1	10	0	1	0	0	0	0	0	4	.261
5/1	AMARILLO	W, 9-5	34	9	12	8	2	0	3	23	3	9	0	2	0	1	1	1	0	7	.265
5/3	@ Springfield	L, 12-5	36	5	8	5	2	1	0	12	2	9	0	0	0	0	0	1	0	7	.263
5/4	@ Springfield	W, 13-3	40	13	15	13	5	0	1	23	9	11	0	0	1	1	0	0	1	1	.269
5/5	@ Springfield	W, 9-6	43	9	17	9	<u>l</u>	<u>l</u>	4	32	3	7	0	2	0	0	<u>l</u>	<u> </u>	0	12	.275
5/6	@ Springfield	L, 2-1	28	1	4	1	0	0	0	4	1	10	0	0	2	0	0	1	0	2 5	.271
5/7	@ Springfield	W, 4-0	33	9	9	4 8	! 2	0	0	12	3	8	1	0	0	0	0 1	0	1	3 8	.271
5/8 5/10	@ Springfield WICHITA	W, 9-5 W, 7-4	37	9 7	13	0 7		0	2	21	4	3	0	1	1	1	1	2			.274
5/10	WICHITA	L, 4-3	30 36	<i>'</i> 3	11 8	<u>′</u> 3	0	0	2	19 11	3	7 10	0	! 2	0	<u>'</u>	0	0	1	5 9	.277 .275
5/12	WICHITA	L, 10-4	35	4	8	4	3	0	<u>'</u> 1	14	0	10	0	0	0	0	0	0	0	4	.274
5/13	WICHITA	W, 7-0	32	7	8	7	<u>7</u> 1	0	2	15	2	9	0	5	0	0	0	0	0	3	.273
5/14	WICHITA	L, 7-6	39	6	11	<i>:</i> 5	4	0	<u>-</u>	18	4	13	0	1	0	0	0	0	0	10	.273
5/15	WICHITA	Cancelled/Rair										:									
5/17	@ Arkansas	L, 7-6 (10)	40	6	12	6	4	0	0	16	5	8	0	0	1	0	0	0	2	10	.274
5/18	@ Arkansas	L, 5-4	32	4	5	2	1	0	0	6	3	10	0	2	0	0	1	0	0	5	.271
5/19	@ Arkansas	L, 5-0	31	0	3	0	0	0	0	3	1	10	0	1	0	2	0	0	3	7	.266
5/20	@ Arkansas	L, 2-1	30	1	4	1	0	0	0	4	3	9	0	1	0	0	0	1	0	6	.263
5/21	@ Arkansas	W, 11-4 (8)	33	11	12	11	1	0	1	16	6	5	0	5	0	2	1	2	0	10	.266
5/22	@ Arkansas	W, 10-5	37	10	11	10	2	1	2	21	4	10	0	1	0	1	1	0	2	6	.267
5/24	@ Midland	W, 8-5	36	8	10	8	2	0	2	18	4	9	0	1	0	0	0	0	1	5	.267
5/25	@ Midland	W, 11-3	40	11	16	10	3	1	2	27	5	6	0	1	0	0	0	2	2	9	.271
5/26	@ Midland	L, 2-1 (10)	36	1	8	1	2	0	0	10	3	11	1	0	0	1	0	1	1	11	.269
5/27	@ Midland	W, 14-6	45	14	17	12	5	0	1	25	8	5	0	2	0	0	0	0	1	12	.272
5/28	@ Midland	W, 9-7 (10)	43	9	15	8	5	1	2	28	. 5	12	1	0	0	0	1	0	0	11	.274
5/29		L, 3-1	31	1	6	1	2	0	1	11	4	7	0	1	0	0	0	0	1	7	.273
5/31	CORPUS CHRISTI		35	/	12	<u>/</u>	3	0	<u>l</u>	18	6	14	0	!	!	0	0	2	0	9	.274
6/1 6/2	CORPUS CHRISTI CORPUS CHRISTI		32 31	2 8	7 9	<u>2</u> 6	4	0	0	11 10	4 7	8 11	0	4	0	0	0	0	1	8 6	.273 .274
6/3	CORPUS CHRISTI		34	4	7	4	<u>'</u> 1	0	2	14	<u>'</u>	!! 15	0	0	0	<u>V</u>	0	0	0	<u>0</u>	.272
6/4	CORPUS CHRISTI		33	6	4	1	0	0	2	10	7	13	0	1	0	1	1	0	0	<u>/</u>	.269
6/5	CORPUS CHRISTI		33	4	7	4	<u>*</u> 1	0	2	14	<i>:</i> 2	14	0	0	0	0	0	0	0	4	.268
6/7		L, 5-2	33	2	6	2	1	0	1	10	3	17	0	0	0	1	0	0	0	8	.267
6/8	@ Tulsa	Postponed/Rai																			
6/9 G1	@ Tulsa	W, 5-3 (7)	26	5	6	4	1	0	2	13	1	7	0	4	1	1	0	0	0	2	.267
6/9 G2	@ Tulsa	W, 3-0 (7)	26	3	5	2	2	0	0	7	4	10	0	1	0	0	0	0	0	6	.266
6/10	@ Tulsa	W, 13-4	34	13	11	13	0	0	3	20	9	8	0	5	2	3	0	1	1	7	.267
6/11	@ Tulsa	L, 9-4	36	4	8	4	1	0	1	12	3	9	0	0	0	0	0	0	1	8	.266
6/12	@ Tulsa	W, 7-3	38	7	11	7	3	0	0	14	4	13	0	1	0	0	0	1	0	9	.266
6/14	ARKANSAS	W, 7-5	30	7	7	6	1	0	1	11	4	6	0	3	0	1	0	0	0	4	.266
6/15	ARKANSAS	L, 5-4	36	4	11	4	5	0	0	16	2	8	0	0	0	1	0	2	0	10	.266
6/16	ARKANSAS	L, 18-3	34	3	7	3	2	0	1	12 10	3	6	0	0	0	0	0	0	0	7	.265
6/17	ARKANSAS	L, 13-2	31	3 2	4	2	3	0	1	10	3	6	0	0	0	0	0	0	0	5	.263
6/18	ARKANSAS	W, 9-0	26	9	4	9	1	0	1	8	9	8	0	2	0	3	0	1	1	6	.262
6/19	ARKANSAS	W, 4-0	29	4	8	4	2	0	0	10	5	4	0	3	1	4	1	0	1	11	.262
6/21		L, 5-3	33	3	7	3	3	0	0	10	8	12	0	0	0	0	0	0	1	11	.261
6/22	SPRINGFIELD	L, 9-6	36	6	11	5	2	0	2	19	1	7	0	3	0	3	2	0	0	9	.262
6/23	SPRINGFIELD																				
6/24	SPRINGFIELD																				





THE LAST TIME IT HAPPENED NATURALS VS. CARDINALS | JUNE 23, 2022 VS



	IME THE NATURALS		NATURALS HITTER
THREW A PERFECT GAME. THREW A NO-HITTER. THREW A 9-INNING NO-HITTER. THREW A COMBINED NO-HITTER.		HAD 4 HITS IN ONE GAME	Ed Lucas,7/21/2008 @ Springfield Dairon Blanco, 7/13/2021 vs. Arkansas Maikel Garcia, 5/1/2022 vs. AmarilloNick Loftin, 6/22/2022 vs. Springfield
	N/A Jonathan Heasley & Robert Garcia, 5/28/2021 vs. San Antonio (Game 2) Dante Biasi, Will Klein, Walter Pennington & Stephen Woods Jr., 6/2/2022 vs. Corpus Christi Nolan Watson, Yefri Del Rosario & Robert Garcia, 8/27/2021 vs. Springfield (Game 1)	HIT 2 TRIPLES IN ONE GAMEHIT 3 DOUBLES IN ONE GAME	Bobby Witt Jr., 5/30/2021 vs. San Antonio Sebastian Rivero, 4/27/202 vs. Amarillo Taylor Fetherston, 4/18/2019 vs. Springfield Nikk Loftin, 5/4/22 @ Springfield Logan Porter, 6/21/2022 vs. Springfield
GOT 2-HIT.	5/17/2016 vs. Arkansas, 6-0 N/A 8/31/2019 vs. Frisco 4/21/2022 @ Frisco	HIT A GRAND SLAM HIT AN INSIDE-THE PARK HOME RUN LED OFF A HOME GAME WITH A HOME RUN LED OFF A ROAD GAME WITH A HOME RUN.	
GOT SHUT OUT (9 INNINGS)GOT SHUT OUT IN BACK-TO-BACK GAMES		HIT A WALK-OFF HOME RUN HIT FOR THE CYCLE	Frank Schwindel, 8/21/2015 @ Corpus Christi Seuly Matias, 6/4/2022 vs. Corpus Christi Micky Lope, 6/21/2018 @ Tulsa Taylor Featherston, 7/20/2019 @ Amarillo
GOT SHUT OUT (LESS THAN 9 INNINGS)		HAD 6 RBI IN ONE GAME HAD 5 RBI IN ONE GAME HAD 4 RBI IN ONE GAME	Nick Pratto, 5/21/2021 @ Springfield Nick Loftin, 4/22/2022 @ Frisco Tyler Gentry, 6/18/2022 vs. Arkansas
WON 6 GAMES IN A ROW			Maikel Garcia, 4/8/2022 @ Springfield
LOST 9 GAMES IN A ROW LOST 8 GAMES IN A ROW LOST 7 GAMES IN A ROW	April 8 - April 16, 2019 July 2 - July 9, 2012 July 12 - July 18, 2018	STOLE 4 BASES IN ONE GAME	Travis Jones, 4/29/2021 @ Springfield
LOST 6 GAMES IN A ROW	July 15 - July 20, 2017	STOLE 3 BASES IN ONE GAMESTOLE 2 BASES IN ONE GAME	Brewer Hicklen, 8/12/2021 vs. Frisco Maikel Garcia, 6/22/2022 vs. Springfield
STRUCK OUT 15+ OPPOSING HITTERSSTRUCK OUT 10+ OPPOSING HITTERS		STRUCK OUT 4 TIMES IN ONE GAME STRUCK OUT 3 TIMES IN ONE GAME	
SCORED 10+ RUNS IN ONE GAMEALLOWED 25+ RUNS IN ONE GAME			Travis Jones, 6/29/2021 @ Springfield
ALLOWED 15+ RUNS IN ONE GAME	7/2Š/2021 @ Tulsa (23) 6/16/2022 vs. Arkansas (18) 6/17/2022 vs. Arkansas (13)		Johnny Giavotella, 7/22/2010 @ Arkansas Nate Eaton, 4/23/2022 @ Frisco Tyler Cropley, 6/19/2022 vs. Arkansas
HAD 15+ HITS IN ONE GAME			
ALLOWED 25+ HITS IN ONE GAMEALLOWED 20+ HITS IN ONE GAMEALLOWED 15+ HITS IN ONE GAME		SAW 15 PITCHES IN A SINGLE PLATE APPEARANCE SAW 14 PITCHES IN A SINGLE PLATE APPEARANCE SAW 10+ PITCHES IN A SINGLE PLATE APPEARANCE	
WALKED 14+ TIMES IN ONE GAME. WALKED 10+ TIMES IN ONE GAME. WALKED 8+ TIMES IN ONE GAME. ALLOWED 13+ WALKS IN ONE GAME. ALLOWED 10+ WALKS IN ONE GAME.		HIT HOME RUNS IN 4 STRAIGHT GAMES HIT HOME RUNS IN 5 STRAIGHT GAMES	Jimmy Govern, 8/14/2021 vs. Frisco Logan Porter, 6/3 and 6/4 vs. Corpus Christi Michael Massey, 4/21 to 4/24/2022 @Frisco Wil Myers, 5/5 to 5/8/2012 vs. Tulsa Clint Robinson, 8/7 to 8/12/2010 vs. Arkansas, @ Frisco
HIT 7+ HOME RUNS IN A GAMEHIT 5+ HOME RUNS IN A GAME		HAD 2+ HITS IN 7 STRAIGHT GAMES HAD 2+ HITS IN 6 STRAIGHT GAMES	Kurt Mertins, May 25 to June 6, 2009 Jeff Bianchi, July 20 to July 27, 2009 Anderson Miller, May 14 to May 19, 2019 Michael Massey, May 23 to May 28, 2022
ALLOWED 7+ HOME RUNS IN A GAME. ALLOWED 5+ HOME RUNS IN A GAME. ALLOWED 3+ HOME RUNS IN A GAME.		HAD A 16+ GAME HITTING STREAKHAD A 14+ GAME HITTING STREAK	Clint Robinson, 21 Games: June 15 - July 12, 2010 Jordan Parraz, 19 Games: May 27 - June 15, 2009 Jecksson Flores, 17 Games: June 15 - July 6, 2018 Maikel Garcia, 14 Games: April 27 - May 12, 2022 Maikel Garcia, 14 Games: April 27 - May 12, 2022
SCORED 10+ RUNS IN AN INNING	Hunter Dozier & Bubba Starling, 4/10/2016 vs. Midland Brhet Bewley & Tucker Bradley, 6th Inning, 5/5/2022 @ Springfield Bobby Witt Jr., Nick Pratto & MJ Melendez, 5/30/2021 vs. San Antonio 2nd Inning, 9/9/2021 @ Wichita (10) 2nd Inning, 6/18/2022 vs. Arkarsas (7)		Jecksson Flores, 34 Games: May 29 - July 7, 2018 Vinnie Pasquantino, 25 Games: August 5 - September 3, 2021
SCORED 5+ RUNS IN AN INNING SCORED 5+ RUNS IN AN EXTRA INNING ALLOWED 10+ RUNS IN AN INNING ALLOWED 7+ RUNS IN AN INNING ALLOWED 5+ RUNS IN AN INNING		THREW A 1-HITTER (9 Innings)	NATURALS PITCHER
WON A GAME BY 15+ RUNS		THREW A 2-HITTER (9 Innings) THREW A 2-HITTER (7 Innings) THREW A 9-INNING COMPLETE GAME SHUTOUT	
LOST A GAME BY 15+ RUNS LOST A GAME BY 10+ RUNS	18-3, 6/16/2022 vs. Arkansas 13-2, 6/17/2022 vs. Arkansas 18-3 & 13-2, 6/16 & 6/17/2022 vs. Arkansas	THREW A 7-INNING COMPLETE GAME SHUTOUT	Anthony Veneziano, 6/9/2022 @ Tulsa (Game 2) Danny Duffy, 9/2/2010 vs. Arkansas
SCORED 10+ RUNS IN CONSECUTIVE GAMESSCORED A RUN WITHOUT AN RBISCORED MILITIPLE RUNS WITHOUT AN RBI		THREW AN 8-INNING COMPLETE GAMETHREW A 7-INNING COMPLETE GAME	Scott Blewett, 87.0/2018 vs. Frisco Offeidy Gomez, 8/2/2019 @ Tulsa Anthony Veneziano, 6/9/2022 @ Tulsa (Game 2) Sugar Ray Marimon, 5/26/2013 @ San Antonio
SCORED MORE RUNS THAT RECORDED HITS TURNED 5 DOUBLE PLAYS IN ONE GAME TURNED 3 + DOUBLE PLAYS IN ONE GAME		STRUCK OUT 12 IN A GAMESTRUCK OUT 11 IN A GAME	
HIT INTO A TRIPLE PLAY COMMITTED 6 ERRORS COMMITTED 5 ERRORS		WALKED 8 IN A GAME	Noel Arguelles, 5/12/2013 @ Springfield Jason Adam/7/5/2013 @ Midland Marcelo Martinez, 5/17/0/2022 vs. Wichita Christian Cosby, 6/16/2022 vs. Arkansas
EVERY NATURAL IN THE STARTING LINEUP HAD A HITEVERY NATURAL IN THE STARTING LINEUP SCORED A RUN		ALLOWED 3 HOME RUNS IN A GAME	Franco Terrero, 4/22/2018 @ Tulsa Alec Marsh, 6/17/2022 vs. Arkansas Anthony Veneziano, 6/14/2022 vs. Arkansas
LINEUP BATTED AROUND TWICE IN ONE GAME		THREW 95+ PITCHES IN A GAME	Andy Ferguson, 8/9/2014 vs. San Antonio (116) — Drew Parrish, 5/20/2022 @ Arkanasa (100) — Dante Biasi, 6/21/2022 vs. Springfield (97) — Dante Biasi, 6/21/2022 vs. Springfield (97)
PLAYED BACK-TO-BACK EXTRA-INNING GAMES	September 2nd & 3rd, 2021 vs. Corpus Christi	WON HIS NATURALS DEBUT	