
V

(O)



A

# BOWIE BAYSOX (35-45) VS. RICHMOND FLYING SQUIRRELS (41-39)

RHP CONNOR GILLISPIE (2-3, 4.21 ERA) VS. RHP CARSON SEYMOUR (0-1, 3.54 ERA)

# JULY 9, 2023 • 1:35 P.M. • THE DIAMOND • RICHMOND, VA GAME #81 • ROAD GAME #39 • WNAV 1430AM • BAYSOX.COM/LISTEN • BALLY LIVE • MILB.TV

#### STANDINGS

_						Splits	
Sou	THWEST					571115	
Rk	Tm	W-L	GB	Stk	%		W-L
1	RIC	8-3	-	L2	.727	Home	16-26
2	AKR	6-5	2.0	W1	.545	Road	19-19
3	ERI	6-5	2.0	L2	.545	Vs. LH SP	7-11
4	ALT	5-6	3.0	W2	.455	Vs. RH SP	28-34
5	HBG	5-6	3.0	L1	.455	L10	4-6
6	BOW	4-7	4.0	W2	.364	Extras	4-4
Nor	THEAST					One Run	14-12
Rk	Tm	W-L	GB	Stk	%	vs. W Rec	22-25
			GD	_		Day	5-9
1	POR	9-2	-	W3	.818	Night	30-36
2	HFD	6-4	2.5	W1	.600	Night	00-00
3	REA	5-6	4.0	W3	.455		
4	SOM	5-6	4.0	L3	.455		
5	BNG	3-7	5.5	L3	.300		
6	NH	3-8	6.0	L1	.273		

**QUICK COMP.** 

#### LEAGUE BATTING LEADERS Stats BOW RIC Stat Rk Player # G 80 80 AVG 1 Prieto .364 AVG .246 OPS 1 1.036 .235 Mayo OPS .738 .707 OPS 4 Prieto .882 R HR 3 357 372 Mayo 17 HR Mayo 82 88 81 н 2B 145 119 H 4 Prieto 84 3B 15 11 2B Mavo 30 SO 741 740 BB 4 Mayo 51 BB 310 322 SB 72 86 LOB 575 546 LEAGUE PITCHING LEADERS ERA 4.32 3.65 Stat Rk Plaver WHIP 1.36 1.31 IP 696.1 693.0 ERA McDermott 5 3.56 K 775 797 W 2 Povich 6 BB 352 326 L Povich K/BB 2.20 2.44 Κ Povich 108 HR 101 66 K 5 McDermott 88 BB 1 McDermott 44 SV 18 16 30 Opp 24 BB 5 Tavera 40

HEAD-TO-HEAD RESULTS

#### Date Time Final H2H Rec Opp 4/25 11:05AM RIC L/4-2 0-1 L/9-3 4/26 6:35PM RIC 0-2 4/27 6:35PN RIC L/7-2 4/28 7:05PM RIC PPD W / 1-0 4/29 5:35PM RIC 1-3 L/6-4 1-4 4/29 5:40PM RIC 4/30 1:05PM RIC PPD W / 7-5 6/13 6:35PM RIC 2-4 2-5 6/14 5:35PM RIC L/5-1 6/14 5:40PM RIC L/2-0 2-6 W / 6-2 3-6 6:35PM 6/15 RIC 7:05PM W/3-2 4-6 6/16 RIC 6/176:35PM RIC W/4-3 5-6 1:05PM RIC L/10-6 5-7 6/18 7/1 6:35PM @ RIC 1 / 11-5 5-8 @ RIC 7/5 6:35PM L/6-2 5-9 6:35PM @ RIC L/4-0 5-10 7/6 7/7 6:35PM @ RIC W/4-1 6-10 7/8 6:05PM @ RIC W / 6-1 7-10 7/9 1:35PM @ RIC @ RIC 8/8 6:35PM 6:35PM @ RIC 8/9 8/10 6:35PM @ RIC 8/11 6:35PM @ RIC 6:05PM @ RIC 8/12 @ RIC 8/13 1:35PM

### UPCOMING SCHEDULE AND PROBABLE STARTERS

$17/15 \vee \Delta k R 6.35 DM TRAV$	
7/14 v AKR 7:05 PM TBA v 7/15 v AKR 6:35 PM TBA v	S. IBA

### LAST GAME

The Baysox cruised to a 6-1 victory over the Richmond Flying Squirrels on Saturday evening. It was another dominant start for left-hander Cade Povich against the Flying Squirrels, as the southpaw went five innings, allowing a run on two hits and two walks, while striking out nine. The only damage yielded by Povich was a Victor Bericoto solo home run in the fifth, but by then, Bowie had already built a 6-0 edge. The Baysox started early, as Joseph Rosa singled home Greg Cullen in the second, before Billy Cook later cleared the bases in the frame on a double to give the Baysox a 4-0 edge in what was a 42-pitch frame for Richmond starter Ryan Murphy. Greg Cullen padded the lead with a two-run single in the top half of the fifth, with right-handers Houston Roth (2 IP), Nolan Hoffman (1 IP), and Nick Richmond (1 IP) all contributed scoreless relief efforts for **Bowie** 

### TODAY'S OPPONENT

The Richmond Flying Squirrels enter the series with an overall record of 41-39. The Double-A affiliate of the San Francisco Giants, Richmond leads the way in the Southwest division second half standings with an 8-3 start out of the gates. The Flying Squirrels hold the best ERA as a staff in the Eastern League (3.65) and have made the fourth-fewest errors defensively (59), after making seven already this week. Richmond's roster includes nine of the Giants' top 30 prospects (viaMLB Pipeline) - INF Marco Luciano (No. 2 SF/No. 18 overall), OF Vaun Brown (No. 5 SF), LHP Carson Whisenhunt (No. 8 SF), RHP Mason Black(No. 10 SF), RHP Landen Roupp (No. 13 SF), RHP Carson Seymour (No. 17 SF), RHP Ryan Murphy (No. 26 SF), RHP Jose Cruz (No. 29 SF), and OF Wade Meckler (No. 30 SF).

# TODAY'S OPPOSING STARTER

Right-hander Carson Seymour is set to receive the ball for the series finale. Seymour also started the series opener for the Flying Squirrels on Tuesday, where he went 3.1 innings, allowing two earned runs on a two-run home run to Baysox catcher Tim Susnara. The right-hander walked three and struck out six in his outing, firing 71 pitches in the process. Seymour now owns a 4.35 ERA against Bowie this season (5 ER in 10.1 IP across three starts). He has allowed a home run in consecutive starts, after only allowing one all season prior, back in April. The No. 17 prospect in the Giants' system, per MLB Pipeline, Seymour is originally a 6th round pick of the Mets in 2021, but was traded over to the Giants this past August in the Darin Ruf deal. Seymour was drafted out of Kansas State University, where he pitched for two seasons after one season at Dartmouth. He only pitched 84.2 innings through his whole collegiate career due to transfer rules and the COVID-19 cancellation for the 2020 season. Seymour's fastball can climb as high as 99 mph, partnered with a turbo sinker in the mid-90s, along with a high-80s slider/cutter, high-80s changeup, and an inconsistent low-80s curveball.

## THE A-MAYO-ZING COBY

INF Coby Mayo has been a balanced mix of power, patience, and run production at the plate for the Baysox. Mayo's 49 extra-base hits on the season are the most in Minor League Baseball. The No. 8 Orioles'/ No. 78 overall prospect, per MLB Pipeline, also leads the Double-A level in doubles (30), OPS (1.036) and slugging (.609) on the campaign. Mayo has demolished Richmond pitching this season, posting an average of .333 with seven doubles, a triple, and three home runs against the Flying Squirrels. He has been held to a 3-for-15 week thus far, but also has four walks and a pair of stolen bases. Mayo was named Eastern League Player of the Month on Thursday, after hitting .340 with an 1.178 OPS, 10 doubles, and eight home runs.

# STAY HOT, SERVIDEO

Anthony Servideo is coming off one of his best stretches at the Double-A level thus far. Servideo went 6-for-18 this past week with two doubles and his first career Double-A home run. Servideo has gone 3-for-15 this week, but is still 14 for his last 40 (.350), in addition to 12 walks in his past 14 games after having just five in his first 32 games at the Double-A level. Servideo has also collected eight multi-hit games since the start of June, after having just six-career multi-hit games prior.

## WEEKEND TRAFFIC

In their past two wins, the Baysox have hit .231 (6-for-26) with runners in scoring position, after going just 2-for-25 (.080) and leaving 27 runners on-base through the first three games of the week. In total, Bowie is hitting .229 as a team with runners in scoring position - the third-lowest total in the Eastern League. However, Bowie has shown a peculiar trend to grow into its situational hitting as the series has gone on. This season, the Baysox hold a .213 average with runners in scoring position Monday - Wednesday (third-lowest in the league), while that average jumps to .236 in the later half of series (third-highest in the league).

## SUNDAY SCARIES

The Baysox have struggled when it comes to winning on Sundays. Bowie has lost six-straight Sunday contests and is 2-9 this season on Sundays the second-worst mark in Minor League Baseball. The Baysox staff posts a 5.99 ERA on Sundays - second-worst in the Eastern League and fourth-worst in Double-A. Sundays are the worst individual day for the Bowie pitching staff by over 1.5 runs per game. However, Bowie does hit .246 on Sundays, which is the third-best mark in the league.

# **TODAY'S STARTING PITCHER**

# **CONNOR GILLISPIE**

GAME LOGS *RELIEF APPEARANCE	R/R   5'11"   185 LBS   11/10/1997 DRAFT - 9TH ROUND 2019 (VCU)
Game         Dec         IP         H         R         ER         BB         K         HR         WP         Pit/Stk         BF         ERA         Res           4/7         @ HFD         3.0         3         0         0         2         4         0         61/37         15         0.00         W/53           4/13 v AK*         4.0         1         1         1         5         1         0         56/36         14         1.29         L/3-2           4/19 @ ALT*         W         4.0         3         1         1         2         0         0         57/36         16         1.64         W/9.3           4/26 VRIC         L         4.0         7         4         4         2         1         59/40         18         3.60         L/9-3           5/11 @ HBG*         Sv         3.2         4         0         2         2         0         67/39         18         2.38         W/11-2           5/212 @ AKR*         Sv         4.0         2         0         0         1         2.73         W/7-2         12         2.48         L/5-4           6/24 v HBG*         4.0         2 <th>Quck Hirs           1         Due to the reclassification of the minor leagues, he spent three consecutive seasons with the Aberdeen Ironbirds           2         Three-year starter at VCU, First-Team All-Conference as a senior.           3         Threw four, one-hit, shutout innings and picked up a save for Aberdeen in the South Atlantic League Division Series vs Brooklyn.</th>	Quck Hirs           1         Due to the reclassification of the minor leagues, he spent three consecutive seasons with the Aberdeen Ironbirds           2         Three-year starter at VCU, First-Team All-Conference as a senior.           3         Threw four, one-hit, shutout innings and picked up a save for Aberdeen in the South Atlantic League Division Series vs Brooklyn.
Yr         Tm         G/S         W-L         Sv/O         ERA         IP         H         R         ER         K         BB         HR         WHIP           2019         ABD         14/0         0-0         4/5         1.77         20.1         13         4         4         21         5         0         0.89           2021         ABD         21/12         4-8         2/3         4.97         79.2         70         46         44         78         29         16         1.24	Active Scoreless Streak Longest Scoreless Streak
2021         ABD         21/12         4-8         2/3         4.97         79.2         70         46         44         78         29         16         1.24           2022         ABD         25/14         8-5         0/1         3.79         97.1         72         47         41         113         48         18         1.23           2023         BOW         15/3         2-3         2/2         4.31         56.1         48         32         27         52         21         10         1.22           -CAREER         75/29         14-16         8/11         4.12         253.2         203         129         116         264         103         44         1.21	11.0 5/23-6/2 6H, 4BB, 12K
CAREER VS. THIS ORGANIZATION	Career Notes
Date         Gm         W-L         IP         H         R         ER         K         BB         HR           4/26/2023         BOW vs. RIC         L         4.0         7         4         4         2         0         1           6/14/2023         BOW vs. RIC*         3.2         2         3         3         5         3         2           7/4/2023         BOW @ RIC*         L         2.2         6         7         7         2         1         3 <b>Career vs. This Team</b> *           Player         H         AB         2B         3B         HR         RBI         K         BB         GIDP           Carter Aldrete         2         3         0         0         1         2         1         0         0	<ul> <li>Sixth-most strikeouts and innings across the Orioles' system in 2022, along with the third-most wins.</li> <li>Held opponents to a .183 average with runners in scoring position.</li> <li>Named South Atlantic League pitcher of the Week on May 15, after twirling six shutout innings with eight strikeouts against Hudson Valley. Part of a month where he pitched to a 1.64 ERA and held opponents to a .116 average.</li> </ul>
Vaun Brown         0         4         0         0         0         2         0         0           Hayden Cantrelle         2         5         1         0         0         1         0         0           Jimmy Glowenke         0         1         0         0         0         0         1         0         0           Marco Luciano         2         2         0         0         2         4         0         1         0           Brandon Martorano         1         0         0         0         1         1         0         0         1         0         0         1         0         0         1         0         0         1         0         0         1         0         0         1         0         0         1         0         0         1         0         0         1         0         0         1         0         0         1         0         0         1         0         0         1         0         0         1         0         1         0         0         1         0         0         1         0         0         0         0         0	<ul> <li>Spent all three seasons in Aberdeen, but due to the reclassification of minor league baseball, advanced to High-A from Single-A short season in between 2019 and 2021.</li> <li>Spent three seasons starting games for VCU. Was first-team all-conference as a senior, posting a 2.50 ERA through 20 starts and 86.1 innings. His 118 strikeouts in 2019 are fourth-most in program history.</li> </ul>
SPLIT STATISTICS	Notes by Start
Split         GP/S         Rec         ERA         IP         K         BBHRWHIP         Split         Split         BAA         WHIP         K         BBHRWHIP           Home Games         71         11         5.33         27.0         28         11         6.130         Scoring Position         250         1.9         14         4           Away Games         8/2         1-2         3.38         29.1         24         10         4         1.16         1.30         1.9         1.4         4           Away Games         3/0         1-0         0.77         11.2         8         5         0         1.20         Leading Off         240         1.46         10         1.23         vs Right         2.33         1.00         0	<ul> <li>4/7 Dealt with multiple runners on base in all three innings worked, including runners at third base in the second and third innings.</li> <li>4/26 Retired five straight batters, but allowed three-straight extra-base-hits with two outs in the second inning. Allowed three-straight singles in the third inning.</li> <li>6/21 Allowed a leadoff home run, but then retired every batter for the remainder, but Bowie lost 1-0. It was the first Complete Game One-Hitter for Bowie since 2009</li> </ul>
Statistics by Inning <sup>*</sup> Split         1         2         3         4         5         6         7         8         9	
R/ER         1/1         3/3         3/3         1/1         3/3         9/6         2/1         7/7         3/2           ERA         3.00         7.36         6.75         3.00         6.75         4.63         0.82         6.52         2.84           WHIP         1.00         1.64         1.50         0.67         1.50         1.37         0.91         1.45         0.95	
HR 1 1 1 1 1 1 0 0 4 1 Advanced Statistics (per fangraphs)	
BABIP         GB/FB         HR/FB         LD%         Pull%         Cent%         Oppo%         SwStr%         Pitches/IP           .239         0.84         0.17         16.4%         38.7%         26.3%         35.0%         13.7%         16.7	
SEASON HIGHS CAREER HIGHS	
Stat         Game         Dec/Res         Stat         Game         Dec/Res           IP         6.0         6/21 @ ALT         L/L         6.0         6/21/23 @ ALT         L/L           H         7         4/26 V RIC         L/L         8         7/2/21 V BRK         L/L           R         7         7/4 @ RIC         L/L         7         7/4/23 @ RIC         L/L           HR         3         7/4 @ RIC         L/L         7         7/4/23 @ RIC         L/L           HR         3         7/4 @ RIC         L/L         7         7/4/23 @ RIC         L/L           HR         3         7/4 @ RIC         L/L         4         6/29/22 v WS         L/L           K         7         6/2 v HBG         ND / W         8         5/19/22 v ROM         ND / W           BB         3         6/14 v RIC         ND / L         9         7/4/22 @ BRK         W / W           Vitches         84         6/29 v SOM         ND / L         98         6/29/23 v SOM         ND / L           Strikes         58         6/29 v SOM         ND / L         58         6/29/23 v SOM         ND / L	Pitcher         1st Batter Faced/Retired (HR/K/BB)         Sv         SVO         Sv%         IR         IRS         %           Tyler Burch         19/12 (1/3/3)         0         0         11         3         27%           Ignacio Feliz         2/1 (1/0/0)         0         0         1         0         0%           Keagan Gillies         4/3 (0/0/1)         0         0         0         0         0           Connor Gillispie         15/8 (1/2/2)         2         2         100%         4         2         50%           Offreidy Gomez         7/4 (0/2/2)         4         4         100%         5         0%
Active Rotation <sup>*</sup>	Nolan Hoffman         18/10 (0 / 4 / 0)         2         2         100%         9         5         56%           Conner Loeprich         19/14 (0 / 4 / 4)         0         2         0%         9         3         33%
Chayce McDermott         5         6         3.56         1.26         16         14         68.1         27         29         88         44         6         175         5         1         4         1           Jean Pinto         1         1         2.57         4         2         14.0         4         8         13         5         1         288         1         0         1         1           Cade Povich         6         7         4.92         1.35         16         16         71.1         39         41         108         33         11         .235         4         4         4         3           Carlos Tavera         2         5         5.43         1.58         15         10         53.0         32         39         57         40         11         .220         1         2         11         1           Peter Van Loon         2         4         5.67         1.41         13         8         39.2         2         2         0         9         .243         2         2         2         0	Xavier Moore         16/9 (b/6/4)'         0         1         0%         8         6         75%           Alex Pham         3/3 (b/1/0)         1         1         100%         0         0           Nick Richmond         3/1 (b/1/0)         0         0         1         0%         0%           Houston Roth         14/6 (1/3/3)         2         2         100%         0         0           Kade Strowd         20/13 (3/4/2)         1         1         100%         12         6         50%
Qualified Pitching Leaders	SPLITS
Player         W         Player         L         Player         SV           Cade Povich         6         Cade Povich         7         Ofreidy Gomez         4           Chayce McDermott         5         Chayce McDermott         6         Wandisson Charles         3           Kade Strowd         4         Carlos Tavera         5         Connor Gillispie         2           Justin Armbruester         3         Peter Van Loon         4         Nolan Hoffman         2           Garrett Stallings         3         Connor Gillispie         3         Houston Roth         2           Player         WHIP         Player         K         Player         BB           Chayce McDermott         1.26         Cade Povich         108         Charlos Tavera         40           Carlos Tavera         57         Cade Povich         33         Houston Roth         28           Garrett Stallings         53         Houston Roth         53         Houston Roth         28           Garrett Stallings         53         Xavier Moore         24	Player         ERA         Player         IP           Chayce McDermott         3.56         Cade Povich         71.1           Cade Povich         4.92         Chayce McDermott         68.1           Justin Armbruester         62.0         385         ERA         4.92           Connor Gillispie         56.1         Justin Armbruester         62.0         383         K         392           Player         HR         Player         53.1         162         BB         190           Garrett Stallings         53.1         162         BB         190         345.2           Cade Povich         12         Cade Povich         63         162         BB         190           Cade Povich         12         Cade Povich         63         162         BB         190           Cade Povich         11         Justin Armbruester         52         610         Strk%         610           Carlos Tavera         11         Connor Gillispie         48         6.69         GO/AO         1.06           Peter Van Loon         9         Houston Roth         47         6.88         H/9         8.51
STATISTICS WITH BOWIE ONLY	

# **PITCHING INFORMATION**

# TYLER BURCH

	La	st Five Ga	ames	(^GS / *	GF)					Splits ()	With BO	V)
Date	Dec	IP(Pit)	R/ER	` H/H	R (	K/BB	IR/	S	Split	BAÀ		K/BB
6-18 v RIC	ND	2.1(36)	1/1	2/0		1/2	2/1		Hom		3	1.7
6-21 @ ALT	ND*	3.1(35)	0/0	1/0		0/0	2/0	)	Away	.205	1	1.7
6-28 v SOM	ND	2.1(49)	0/0	2/0		5/1	3/0	)	VLHÉ	.255	4	2.6
7-2 v SOM	L*	1.0(24)	3/2	4/0		0/0	0/0	)	VRH	D.207	0	1.3
7-5 @ RIC	ND*	2.0(35)	0/0	1/0		1/1	0/0	)	RISF	P.167	0	2.7
					Caree	r Stat	s					
Yr	W-L	Sv/O/H	ERA	GP/S	/F	IP	K/B	В	R/EF	R H/HR	WHIP	HBP/WP
2019	4-1	1/1/1	1.51	12/4/	2	35.2	34/	6	8/6	29/2	0.98	1/1
2021	5-3	7/9/7	4.12	35/0/2	23	43.2	64/1	14	26/20	) 37/8	1.17	2/6
2022	0-5	2/4/1	5.40	33/0/	12	45.0	45/1	17	33/27	7 45/10	1.38	3/4
2023	0-2	0/0/3	2.83	19/0/	8	28.2	26/1	15	10/9	25/4	1.40	2/2
Career	9-11	10/14/12	3.65	99/4/4	45	153.0	169/	52	77/62	2 136/2	4 1.23	8/13
					Hig	ghs						
	IP	н		R	ER	0	HR	1	K	BB	Pit	Stk
Season	3.1(1	x) 4(1)	()	3(1x)	2(3x	) 2	2(1x)	5(	1x)	2(3x)	49(1x)	31(1x)
Season	6-2	1´ 7-2	2´	<b>7-</b> 2′	7-2	´ 4	1-25	6-	28	6-18	6-28	6-28
Caraar	5.0(1	x) 5(1)	()	4(2x)	4(1x	) 2	2(2x)	6(	2x)	2(9x)	65(1x)	43(1x)
Career	8-2À-	19 5-26-	Ź2 6	-2-22	6-2-2	2 4-	25-23	8-2	9-19	6-18-23	7-31-19	7-31-19
		Scoreles	ss Stre	eaks						Adv.	Stats	
Active									Str%	GB/FB	LD%	HR/FB
Longest	12.	0 4	1/20-6	3	8H,	8BB,	11K	9.	6%	1.0	23.7%	0.1
					Quic	k Hit:						

R/R | 6'2" | 190 LBS | 9/2/1997

TRADE - 2021 (PHI)

Quick Hit: Opponents hit. 388 against him with RISP in 2022. Finished final two months of the season with a 2.75 ERA in 16.11P but missed the last series of the 2022 season due to injury. Walked off in his first series against the Phillies' organization after being traded - Allowed a one-out two-RBI single in the 11th inning on 513, and a leadoff solo home run by Logan O'Hoope in the seventh inning on 5/15 @ Reading, // In 2021, appeared for four different Minor League teams between two organizations. He made nine appearances with Neoretaences with Aberdeen, eight appearances with Jersey Shore, (High-A, PHI) and 15 appearances with Clearwater (Low-A, PHI) // Traded to Baltimore on July 30, 2021, in exchange for SS Freddy Galvis, // In 2019, was the final pitcher for a combined no-hitter with the GCL Phillies West, throwing a perfect ninth inning to complete the 5-0 win against the GCL Phillies East, his own tearmmates. // Initially signed by the Phillies as a Non-Drafted Free Agent in 2019 out of Lewis-Clark State College in his home state of Idaho.

IGNAC	<b>:10</b>	FEL	Z									10/23/1999 - 2020 (SD)
	La	st Five G	ames	(^GS / '	GF)					Splits ()	Nith BOV	N)
Date	Dec	IP(Pit)	R/ER	H/H	R	K/BB	IR/	S	Spli	t 'BAÀ	HR	K/BB
6-11 v ASH	ND	1.0(9)	0/0	0/0	)	2/0	0/0	)	Hom	e .455	2	2
6-14 v BRK	ND	1.0(7)	0/0	0/0	)	1/0	0/0	)	Awa	y .200	0	2
6-18 v BRK	L	1.0(37)	3/3	1/0	)	2/3	0/0	)	VLH	<sup>5</sup> .400	0	2 2 2
6-25 @ ALT	ND	1.1(24)	0/0	1/0	)	2/1	1/0	)	vRH	P .364	2	2
7-1 v SOM	L	2.0(32)	5/4	5/2	2	2/1	0/0	)	RISE	O00.	0	00
					Caree	r Stat	S					
Yr	W-L	Sv/O/H	ERA	GP/S		IP	K/B	В	R/EF	R H/HR	WHIP	HBP/WP
2017	2-4	0/0/0	4.39	13/13	3/0	55.1	42/4	11	36/2	7 47/4	1.59	4/5
2018	5-3	0/0/0	3.00	10/10	0/0	45.0	54/1	14	22/1	5 34/0	1.07	5/6
2019	2-4	0/0/0	4.40	13/12	2/0	57.1	55/2	27	38/2	8 57/7	1.47	4/4
2021	4-3	2/4/2	3.52	21/8		61.1	68/3		30/2		1.37	6/7
2022	5-2	1/1/2	4.18	26/11		92.2	135/		47/4		1.27	11/8
2023	1-6	0/1/1	9.49	17/0		24.2	34/1		28/2		1.62	4/5
Career	19-22	3/6/5	4.36	100/54		336.1				63 275/3		34/35
						ghs						
	IP	Н		R	ER		HR		К	BB	Pit	Stk
	2.1(1	x) 5(1)	x) (	5(2x)	4(3x		2(1x)		(1x)	3(1x)	45(1x)	29(1x)
Season	4-29			7-1	7-1	,	7-1	4	-19	6-18	6-7	6-7
	6.0(3		x) (	B(1x)	8(1x	) :	2(3x)		(3x)	6(1x)	86(1x)	57(1x)
Career	7-14-			14-22	4-14-2		-1-23			7-16-19	6-27-19	
		Scorele						<u> </u>		Adv.		
Active								Sw	Str%	GB/FB	LD%	HR/FB
Longest									.8%	1.2	29.3%	0.2
					Quic	k Hit:						

Began 2023 with High-A Aberdeen, where he only walked 10 batters compared to 30 strikeouts across 21.1 innings but held a staff-high 9.28 ERA. // Eighth-highest inning total across the Orioles' system in 2022. Pitched to a 3.10 ERA and held opponents to a 156 BA at home versus a 5.40 ERA and 228 BAA on the road. Bounced back from a tough month of April where he posted a 9.28 ERA, to manage an ERA under 3.00 three out of the final five months of the season. // Began the 2021 season in Single-A Delmara, where he pitched to a 1.05 ERA and held opponents to a 152 average across 43 innings, before being called up to High-A Aberdeen on July 20, where he struggled, allowing 19 earned runs in 14.1 innings to close the season. // Added by the Orioles via the Rule 5 draft on Docember 10, 2020, from the Padres organization. Joined San Diego organization in November 2018 after two seasons with the Cleveland organization, where he was originally signed as an international free agent from the Dominican Republic in 2016.

KEAG	4N	GILI	LIE	S							1/27/1998 21 (TULANE)
	La	st Five G	ames	(^GS / 3	GF)				Splits (	With BO	N)
Date	Dec	IP(Pit)	R/ER	` H/H	R′K/E	3B IR/	S	Spli	t BAÀ	. HR	K/BB
6-17 v BRK	ND	1.0(20)	2/0	1/0	) 1/	1 0/	0	Hom	e .000	0	2.5
6-22 @ ALT	Н	1.1(18)	0/0	0/0	) 2/	1 0/	0	Awa	v .000	0	3
6-28 v SOM	ND*	1.0(29)	0/0	0/0	) 3/	2 0/	0	VLH	P .000	0	2
7-1 v SOM	ND*	1.0(16)	0/0	0/0	) 2/	0 0/	0	VRH	P .000	0	3
7-6 @ RIC	ND*	1.0(9)	0/0	0/0				RIS			00
					Career S		-			-	
Yr	W-L	Sv/O/H	ERA	GP/S			BB	R/EI	R H/HF	WHIP	HBP/WP
2021	0-0	0/0/0	0.00	1/1/	0 1.	0 1/	0	0/0		0.00	0/0
2022	1-2	0/0/1	4.87	9/5/				12/1			0/0
2023	3-0	2/2/1	0.43	19/0/			17	3/1	2/1	0.43	0/1
Career	4-2	2/2/2	2.55	29/6/				15/1	2 24/4		0/1
					Highs						
	IP	Н		R	ER	HR		К	BB	Pit	Stk
	2.0(2	2x) 1(2	x)	2(1x)	1(1x)	1(1x)	4	(1x)	2(1x)	29(1x)	17(1x)
Season	4-1			6-17	5-31	5-31		-16	6-28	6-28	4-16
	3.0(2			4(1x)	3(3x)	2(1x)		(1x)	2(3x)	46(1x)	28(3x)
Career	9-10-			-10-22	9-10-22	9-10-22		0-22	6-28-23	5-10-22	
		Scorele				<u> </u>	T I			Stats	5 . 5 EE
Active	4.1		6/22-		0H. 3F	3B, 8K	Sw	/Str%	GB/FB	LD%	HR/FB
Longest	4.1		6/22-			3B, 8K		).7%	0.4	7.1%	0.1
Arsen			4 Sea			ange		Cu			ider

Began 2023 with High-A Aberdeen, only allowing two hits and a single earned run across 16.2 innings, striking out 27 and walking four. // Began 2022 with Single-A Delmarva. Threw just four innings before being put on the 60-day injured list until 8/5, where he completed a rehab stint with the FCL Orioles, before rejoining the Shorebirds on 8/16. Limited to just 15.1 innings for the Shorebirds, allowing opponents to hit. 303 against him, including 20 hits and three home runs. // Pitched just a single inning for the FCL Orioles in 2021 – his inaugural professional season. // Pitched five seasons at Tulane University, where he was two-year tearmates with former Baysox OF Hudson Haskin (2019, 2020). Posted 3.36 ERA through 80.1 innings as a starter in 2018. Broke out as a relief pitcher, with a 0.96 ERA with 5 saves in 28 innings in 2021.

# NOLAN HOFFMAN

R/R | 6'4" | 190 LBS | 8/9/1997 MILB Rule 5 Draft - 1st Round 2021 (SEA)

	La	ist Five G	ames				Splits (	With BO	N)			
Date	Dec	IP(Pit)	R/ER	H/H		K/BB	IR/		Split			K/BB
6-18 v RIC	ND*	2.0(36)	1/1	2/0		2/0	0/0	)	Home	e .233	1	2.5
6-23 @ ALT	ND	2.1(31)	1/1	3/0		1/0	1/0	)	Away	.417		6
6-28 v SOM	ND	2.0(31)	0/0	1/0		3/1	0/0	)	vLHĚ	o.364	1	6 3 3
7-3 v SOM	ND	1.2(41)	0/0	1/0		1/3	0/0	)	VRHF	P .250	0	3
7-8 @ RIC	ND	1.0(11)	0/0	0/0		1/0	0/0	)	RISF	.375	1	4
_						er Stats						
Yr	W-L	Sv/O/H	ERA	GP/S		IP	K/B		R/EF			
2018	2-3	4/5/3	2.16	21/0/		25.0	23/		10/6			4/5
2019	0-1	4/4/0	1.08	9/0/		8.1	7/4		2/1	4/0	0.96	0/0
2021	1-2	6/7/2	3.53	37/2/		51.0	55/1		21/20			2/2
2022	2-2	0/2/1	3.62	20/0		27.1	25/		15/11			3/1
2023	0-1	2/2/2	4.63	18/0		23.1	21/		14/12			2/3
Career	5-9	16/20/8	3.33	105/2		135.0	131/	<u>42</u>	62/50	) 121/4	1 1.21	11/11
						ghs						
	IP			R	ER		HR		K	BB	Pit	Stk
Season	2.1(1			3(1x)	3(1x		(1x)		(1x)	3(1x)	41(1x)	24(1x)
Ocason	6-2			4-21	4-21		-16		-19	7-3	7-3	6-23
Career	3.0(1		x) (	6(1x)	5(1x	() 1	(4x)	_5	(2x)	3(1x)	41(2x)	29(1x)
	9-15-			-7-22	9-8-2	21 4-1	<u>`6-23</u>	5-1	9-23	7-3-23	7-3-23	8-17-21
		Scorele									Stats	
	Active 4.2 6/28-			2H	, 4BB, 1	5K		Str%	GB/FB	LD%	HR/FB	
	Longest 4.2 6/28-				2H, 4BB, 5				.0%	2.0	18.1%	0.1
Arsen	8-90	Cha	inge/86	-88		Slider/7	75-77	Cutte	r/83-85			

Arsenai: 4 Seam/85-90 Change/86-88 Slider//5-/1 Cutter/83-85 Assisted in the fifth nine-iming no-hiter in team history on 5/19. Fired a perfect 6th and 7th innings, while striking out five batters. // Has missed 191 games between two seasons of injury. // Pitched for Scottsdale in the 2022 Arizona Fail League, Allowed 5 ER in 12.1 IP, with 17 strikeouts compared to just 2 walks. // Missed 71 games on the Injured List stint that began on May 31st. Activated on 8/23, finishing the season with scoreless performances in 5 of his final 6 outings, despite allowing 6 runs (4 ER) in an inning to Richmond on 9/7. Julio the throw more than 10 innings in a month (May) all season. // Selected as the first overall jokk in the Mior League portion of the Rule 5 draft in December 2021. // In 2021, appeared in 13 games for High-A Everett, and 24 games for Low-A Modesto. // His 37 appearances were the sixth-most in the Seattle organization, while his 25 games finished were the most in the system. // Only made nine appearances in 2019 before being shut down at the end of April and requiring Tommy John surgery. // Initially drafted by Seattle in the 5th round of the 2018 draft out of Texas A&M University. // Played two seasons at Hutchison Valley CC prior to transferring to Texas A&M.

CONN	ED	INE		R/	к   6.3		9/13/1997					
COMM	ER	LUE	ГЛ	СП							TRADE -	2020 (PIT)
	La	st Five G	ames	(^GS / '	*GF)					Splits (	With BO	N)
Date	Dec	IP(Pit)	R/ER			/BB	IR/S		Split			K/BB
6-20 @ ALT	W	2.2(20)	0/0	2/0		0/0	2/0		Home			3
6-23 @ ALT	W*	2.0(24)	0/0	1/0		2/0	0/0		Away			1.3
6-29 v SOM	ND*	0.2(19)	1/1	2/0		1/0	0/0		VLHÉ			1.5
7-2 v SOM	ND	2.0(27)	0/0	1/0		2/0	0/0		vRHF			2.5
7-6 @ RIC	ND	2.0(44)	3/3	4/0		1/2	0/0		RISF	.256	5 1	3.3
					Career			_	-			
Yr	W-L	Sv/O/H	ERA	GP/S		IP	K/B		R/EF			HBP/WP
2018	1-4	7/7/1	2.83	22/0/		8.2	31/1		12/9			1/2
2019	5-4	1/2/6	3.94	33/8		6.0	95/2		51/42			5/10
2021	2-5	0/0/0	5.63	14/12		6.0	57/1		35/35			1/9
2022	3-1	6/6/4	4.50	32/3/		2.0	77/2		36/36			0/10
2023	2-1	0/2/0	4.28	19/0		7.1	29/1		18/13			3/4
Career	13-15	14/17/11	4.34	120/23		30.0	289/	96	152/1	35 290/3	1.38	10/35
	10			-	High				K	DD	Dit	044
	IP			R	ER		HR		K	BB	Pit	Stk
Season	2.2(1	x) 4(2		4(1x) 6-3	4(1x)		(2x) 5-3		(2x)	2(4x) 7-6	44(1x) 7-6	30(1x)
	6-2				6-3		(1x)		-20			6-3
Career	6.0(3 8-27-			7(1x) -16-21	7(1x) 7-16-21	اد 1_1 ا	2-22		)(1x) 5-19	4(1x) 8-28-21	91(1x) 9-15-21	62(1x) 8-27-19
	0-21-	Scorele			7-10-2		2-22	1-	0-10		Stats	0-27-13
Active		0001010	33 011	Jana				SIM	Str%	GB/FB	LD%	HR/FB
Longest	6.1	6	/18-6/	23	3H, 2	BB. 4	4K		.0%	0.8	22.7%	0.1
4 Seam/			ange/8						Slider/8			r/87-90

4 Seam/92-95 Change/85-87 Curve/80 Silder/80-83 Cutter/87-90 Led the Baysox in saves last season while ranking 5th in the Orioles' system. Also had the 4th-most strikeouts and innings in Bowie. // Second pitch thrown in his Double-A career was a solo HR. Loeprich would go on to allow a career-high three home runs to the Rumble Ponies in a 9-4 Bowie loss on 4/12. Pitched four, one-hit, shutout innings to pick up he save against Harrisburg on 6/7. After pitching to a 10.0 Pit LRA in Aportage. The Aportage and May, rebounded with a 1.71 ERA through the month of August. Pitched to a 0.90 ERA in 2019 during day games, as opposed to a 5.88 ERA in 52 IP during high games. If in 2021, made 11 appearances for High-A bordeen, and three for FCL Droles. // Made six appearances (four starts) with the Mesa Solar Sox in the Arzona Fall League in 2021, 2-11 8.38 ERA i 15 K/ 18 BS / 19.11P / Traded to Baitmore on September 20, 2020 from Pitsburgh in exchange for cash and International bonus pool capacity. // Torn meniscus in his left knee kept him from making his start in 2021 international to High-A after recovering from his torn meniscus was tough, allowed T7 earned runs over eight linnings, including five home runs. Allowed only 18 earned runs over his following 38 innings to complete the season. // After initially being drafted as a reliever, began the transition into more starting roles in May 2019. Made 33 appearances of Saint Mary's College of California // Part-time starter is Asint Mary's. made 11 starts in 38 career appearances. Played with 2021 NL Cy Young Award Winner Cohin Burnes during his frestnas season at Saint Mary's.

R/R | 6'2" | 175 LBS | 1/7/1999 XAVIER MOORE TRADE - 2019 (TEX) Splits (With BOW) Last Five Games (^GS / \*GF) IP(Pit) 1.0(30) 0.2(18) 2.1(57) Dec ND BAA .238 Date R/ER H/HR K/BB IR/S Split HR K/BB 6-11 @ ERI 6-17 v RIC 0/0 0/0 0/3 0/0 Home 0.8 1.6 Away vLHP vRHP RISP ND 2/2 1/0 1/1 0/0 125 6-23 @ ALT 6-30 v SOM 7-4 @ RIC 0/0 0/0 2/2 ND 0/0 4/6 143 0 H 1.0(20) 0/0 0/0 2/1 1/1 258 0.9 261 1/0 1/0 Career Stats K/BB 17/8 21/10 GP/S/F W/\_I SV/O/H ERA IP R/FR H/HR WHIP HRP/M/F 3.60 5.30 5.59 0-0 0-1 2/2/0 0/1/0 12/0/6 13/0/6 8/6 12/11 13/12 1.53 1.61 2017 15.0 15/0 2/3 1/4 1/4 2018 18.2 20/2 2019 2-1 0/0/0 9/4/0 19.1 16/11 18/11.502013 2021 2022 2023 2-4 2-4 0-0 0/0/3 10/10/1 0/1/1 5.97 1.36 5.79 21/3/7 30/0/26 16/0/7 37.2 33.0 18.2 50/25 58/15 32/24 29/25 11/5 14/12 1.38 1.00 2.04 4/5 2/8 1/4 27/7 18/1 14/2 Caree 6-10 12/14/5 4.49 101/7/52 142.1 194/93 87/71 112/13 1.44 11/28 Highs IP Н R HR BB Stk ER Pit 
 IP
 H
 R

 2.1(1x)
 5(1x)
 4(1x)

 6-23
 4-11
 4-18

 4.0(4x)
 6(1x)
 5(3x)

 5-20-21
 7-15-19
 7-20-21

 Scoreless Streaks
 1(2x) 6-17 3(1x) 7-20-21 4(1x) 4-18 4(1x)6(1x) 6-23 57(1x) 6-23 26(1x) Season 4(1x) 6-23 7(1x) 5-14-21 1-11 6(1x) 66(1x) 39(2x) 5(2x) Career 7-20-21 6-23-23 5-26-21 Adv. Stats 5-26-2 Active SwStr% 15.6% GB/FB LD% 16.7% HR/FB 5/2-5/10 1H, 5BB, 7K 5.1 Longest 0.9 0.1 Arsenal: 4 Seam/93-95 Change/80-83 Slider/80-83

 Arsenal:
 4 Seam/93-95
 Change/80-83
 Slider/80-83

 ERA and BAA was lowest, and 15.82 K/9 was highest through Orioles' system. among players with at least 30 innings in 2022, Had the second-most saves across the Orioles' system. // Was a part of a combined no-hitter with Daniel Lloyd and Peter Van Loon on 6/18/2022 where he contributed a scoreless ninth inning. Did not allow an earned run in 6 of final 17 appearances (18.1 innings) in 2022, Alfer recording two shutout innings and a save in postseason action for first-half champion High-A Aberdeen. Named SAL 2022 Postseason All-Star. // Began 2021 with Single-A Delmarva, posting a 2.89 ERA through 18.2 innings, before promotion to Aberdeen on 6/25/2021. Allowed 19 earned runs in as many innings for the IronBirds. // Pitched to a 5.59 ERA through 19.1 innings in 2019 for the GCL Orioles. Never appeared for Twins organization but pitched in 25 games in the Texas Rangers organization across the Arizona Complex League and Single-A short season Spokane after being selected by Texas in the 16th round in the 2017 draft.

# PITCHING INFORMATION

# **ALEX PHAM**

<b>AIEV</b>	DL.	A A A												
ALEX I	ΓΠ/	4/7				DRAF	т - 9т	9TH ROUND 2021 (UNIV. OF SAN FRANCISCO)						
	La	st Five G	ames	(^GS / '	GF)				Splits (	With BO	N)			
Date	Dec	IP(Pit)	R/ER	` H/H	R′K/	BB	IR/S	Spl	it <sup>'</sup> BAÀ	. HR	΄ Κ/BB			
6-10 v ASH	W^	5.0(70)	0/0	0/0	1	1/2	0/0	Hom	ne .188	1	2			
6-17 v BRK	L^	6.0(81)	1/1	1/1		/2	0/0	Awa			3			
6-25 @ ALT	ND^	5.0(69)	0/0	2/0		5/1	0/0	VLH			3 2 3			
7-2 v SOM	ND^	5.0(63)	2/2	3/1		/2	0/0	VRH	IP .235	1	3			
7-7 @ RIC	Sv*	3.0(47)	0/0	2/0	5	5/1	0/0							
					Career									
Yr	W-L	Sv/O/H	ERA	GP/S			K/BB				HBP/WP			
2021	3-1	0/0/0	4.63	8/0/		1.2	12/3				0/3			
2022	5-2	2/4/0	4.09	18/0			46/18				0/5			
2023	3-3	1/1/0	2.24	15/12			88/29				1/5			
Career	11-6	3/5/0	3.06	41/12	/11 10	9.0 1	46/50	0 42/3	77/8	1.17	1/13			
					High									
	IP	Н		R	ER	HR		K	BB	Pit	Stk			
Season	6.0(1		x) (	7(1x)	4(3x)	2(1)	<)	11(2x)	3(5x)	81(1x)	53(1x)			
Season	6-1			4-11	6-4	4-1		6-10	5-24	6-17	6-17			
Career	6.0(1			7(1x)	4(5x)	2(1)		11(2x)	3(6x)	81(1x)	53(1x)			
Caleel	6-17-			-11-23	6-4-23	4-11-	<u>23 6</u>	5-10-23	5-24-23	6-17-23	6-17-23			
		Scorele		eaks						Stats				
Active	3.0		7/7-			BB, 5K		SwStr%	GB/FB	LD%	HR/FB			
Longest	9.0		6/25-7	2	3H, 1	BB, 7K		16.7%	0.8	18.6%	0.1			
					Quick	Hit:								

Quick Hit: Started Double-A career with nine scoreless innings over two starts. // Began the season with High-A Aberdeen, going 3-3 with a 2.45 ERA in 12 outings. // Won South Atlantic League Pitcher of the Month award in May, posting a 1.54 ERA and 34 K in 23.1 IP. // .163 opposing average was the lowest in the South Atlantic League at the time of his promotion. // Five of 10 starts with Aberdeen were 5+ IP with one run or fewer allowed. // Spent the first portion of 2022 on the injured list, being activated by Single-A Delmarva on April 26. Pitchen the first portion of 2022 and the injured list, being activated by Single-A Delmarva on April 26. Pitchen May 24. Only allowed a single run through his first three appearances for Aberdeen (8 IP) before allowing six runs across four innings in back-to-back rough outings, soon finding himself on the injured list for the second time in the season in late June. Spent a brief rehab sint with the FCL Orioles after being activated August 5, before finishing the season with Aberdeen. In total, pitched to a 5.66 ERA with the IronBirds across 20.2 innings in the regular season. // Allowed one run in 2.1 innings of postseason action for Aberdeen. // Pitched 6.2 innings in the FCL Orioles in 2021, surrendering six runs before throwing five scoreless innings across three appearances in Delmarva to end the season. // Pitched for four seasons at the University of San Francisco, finishing seventh in program history with 215 stnikeouts and fourth with 11 saves.

NICK I	RIC	HM	ON	D				R/			4/2/1998 gent - 2022
	La	st Five G	ames	(^GS /	*GF)				Splits (V	Vith BO	N)
Date	Dec	IP(Pit)	R/ER	`н/н		3B IR	/S	Split	BAÀ	HR	K/BB
5-23 v JS	ND	0.1(8)	1/1	3/0	) 0/	0 2/	2	Home	.462	0	6
5-25 v JS	ND	1.2(34)	0/0	1/0	) 2/	2 2/	2	Away	.250	0	0.5
5-31 v HBG	ND	1.2(39)	2/2	3/0	) 3/	'1 1/	0	VLHÝ	.400	0	3
7-1 v SOM	ND	1.0(18)	1/1	3/0	) 3/	0 0/	0	VRHF	.429	0	2
7-8 @ RIC	ND*	1.0(27)	0/0	1/0	) 1/	2 0/	0	RISP	.200	0	2.5
					Career S	Stats					
Yr	W-L	Sv/O/H	ERA	GP/S	S/F II	⊃ K/E	BB	R/ER	H/HR	WHIP	HBP/WP
2019	0-0	1/2/1	2.70	5/0/	/1 6.	2 8/	1	3/2	8/1	1.35	0/0
2021	2-1	0/0/1	8.86	16/0	/2 21	.1 15/	19	30/21	26/4	2.11	6/10
2022	0-1	2/2/2	3.60	19/0/	/10 25	.0 26/	11	12/10	17/0	1.12	4/2
2023	1-0	1/1/1	2.25	14/0	/5 16	.0 18	/8	4/4	15/0	1.44	0/0
Career	3-2	4/5/5	4.83	54/0/	/18 69	.0 67/	39	49/37	66/5	1.52	10/12
					High	5					
	IP	Н		R	ER	HR		K	BB	Pit	Stk
Season	2.1(1	x) 3(3	x) 2	2(1x)	2(1x)	0(14x)	4	(1x)	2(2x)	39(1x)	26(1x)
Season	5-9	)´ 7-	1΄	5 <b>`</b> 31	5-31 <sup>´</sup>	7-8 ´	1	<u>Ś-9</u> ′	<b>7-</b> 8′	5-31	5-31
Career	2.2(1	x) 4(4		6(2x)	5(1x)	1(5x)	4	(1x)	3(1x)	53(1x)	34(1x)
Caleel	7-19-	21 7-29	-22 9	-3-21	8-31-21	9-15-21	5-	9-23	8-6-21	9-3-21	9-3-21
		Scorele	ss Stre	aks					Adv. S	Stats	
Active	1.0	) 7/8	3-	1	H, 2BB, 1	K			GB/FB	LD%	HR/FB
Longest							12	2.4%	3.4	14.6%	0.0

Began 2023 season with High-A Aberdeen, where he only surrendered a single earned run in 11 appearances, while also picking up a save and a hold. // Acquired by the Orioles as a free agent on 5/25/2022 after being released by the Tigers in December. // Assigned to Single-A Delmarva on 6/6, where he allowed two earned runs in three appearances across 4.2 innings, before promotion to High-A Aberdeen on 6/21. Pitched in 16 games the remainder of the season for the IronBirds, posting a 3.5 eEA across 20.1 innings, picking up a pair of saves. Threw 2.1 scoreless innings across the postseason for Aberdeen. Only allowed two earned runs through his last 11 appearances (13.2 IP) of the season. // Pitched for Scottade in Arizona Fail League following the season. //Pitched exclusively for the GCL Tigers while with Detroit from 2019-2021, registering a collective 7.39 ERA. // Was originally signed as an undrafted free agent by Detroit on 7/1/2019 out of Pfeiffer University, where he had a 1.82 ERA in his final season as a junior.

Quick Hit:

			~~~						R	⟨R   6'3″	220 LBS	3/9/1998
HOUS	ΙΟ	ΝΚ	) r	1				Dr				Mississippi)
	La	st Five G	ames (	'^GS / *	*GF)					Splits (	With BO	N)
Date	Dec	IP(Pit)	R/ER`	H/H	R ′ K/	BΒ	IR/S	S	Split	BAÀ	A HR	K/BB
6-7 @ ERI	W	3.0(63)	4/4	5/3		3/1	0/0		Hom			1.7
6-13 v RIC	W	3.0(66)	1/1	3/0		8/4	0/0		Awa			2.0
6-18 v RIC	ND	4.0(80)	4/4	6/0		/2	0/0		VLH			1.6
6-24 @ ALT	Sv*	4.0(77)	0/0	3/0		/2	0/0		vRHI			2.1
7-8 @ RIC	ND	2.0(34)	0/0	0/0		/1	0/0	)	RISF	<u>.130</u>	) 3	1.7
					Career \$			_				
Yr	W-L	Sv/O/H	ERA	GP/S		IP	K/B		R/EF			
2019	4-0	0/0/1	1.42	10/4		1.2	39/1		5/5	19/1		0/0
2021	8-4	2/2/0	4.54	23/10		1.1	77/3		48/4			4/7
2022	10-5	0/0/0	4.49	26/16		0.1	108/4		53/50			4/5
2023	2-2	2/2/1	5.62	14/4		9.2	53/2		31/3			3/4
Career	24-11	4/4/2	4.35	73/34		63.0	277/1	14	137/12	27 228/3	31 1.30	11/16
					High							
	IP	Н		R	ER		HR		K	BB	Pit	Stk
Season	4.0(9			4(4x)	4(4x)		(1x)		(1x)	4(1x)	81(1x)	47(1x)
Occoon	6-24			6-18	6-18		6-7		-26	6-13	6-1	6-1
Career	5.2(1			6(4x)	6(4x)		(1x)		(1x)	4(3x)	86(1x)	54(1x)
Oaroor	5-11-3			21-22	6-21-22	6-	7-23	6-1	5-22	<u>6-13-23</u>	5-17-22	5-17-22
		Scorele									Stats	
Active	2.0	) 7/8	i-	01	H, 1BB, 4	4K			Str%	GB/FB	LD%	HR/FB
Longest								_	.0%	1.0	12.9%	0.2
4 Seam/s	90-93	Cha	ange/78	8-81	Curve	e/70-	73		Slider/	30-82	Cutte	r/83-86

A searing of the search of the

## **KADE STROWD**

R/R | 5'11" | 165 LBS | 10/10/1999

R/R | 6'2" | 200 LBS | 9/17/1997 DRAFT - 12TH RD 2019 (WEST VIRGINIA)

								-				
	La	st Five G		Splits (	With BO							
Date	Dec	IP(Pit)	R/ER	H/H		BB	IR/		Spli			´K/BB
6-22 @ ALT	Sv*	2.0(32)	2/0	2/0	) 3	/0	0/0		Hom	e .305		1.5
6-25 @ ALT	ND	0.2(28)	3/3	2/*		/1	0/0		Awa			1.3
6-30 v SOM	Н	1.2(31)	0/0	1/0	) 2	/1	3/3	3	VLH	Ř.276	4	1.2
7-3 v SOM	W*	1.1(22)	1/1	2/0	) 3	/0	2/0	) (	vRH	P .246	1	1.7
7-5 @ RIC	ND	2.0(40)	2/2	2/*	1 3	/1	0/0	D	RISI	P .255	2	2.1
					Career	Stats						
Yr	W-L	Sv/O/H	ERA	GP/S	S/F I	Р	K/B	B	R/E	R H/HF	WHIP	HBP/WP
2019	2-0	3/3/1	0.00	13/1	/11 13	7.0	19/	7	1/0	11/0	1.06	0/3
2021	0-3	1/3/4	8.05	21/1	/4 38	3.0	45/1	15	34/3	4 47/6	1.63	2/6
2022	2-1	1/1/2	1.06	13/1	/7 1	7.0	24/	6	6/2	10/2	0.94	1/1
2023	4-1	1/1/3	6.98	20/0	)/6 29	9.2	32/2	22	31/2	3 31/5	1.79	3/2
Career	8-5	6/8/10	5.22	67/3	/28 10	1.2	120/	50	72/5	9 99/13	3 1.47	6/12
					High	IS						
	IP	Н		R	ER	H	IR		K	BB	Pit	Stk
Casaan	3.0(1	x) 5(1	x) {	5(2x)	5(2x)	1(	5x)	4	(2x)	2(5x)	42(1x)	25(1x)
Season	4-1			5-18	5-18		'-5´		-13	6-13	5 <b>-</b> 6 ′	5-25
Caraar	3.0(3	3x) 8(1	x) (	6(1x)	6(1x)	2(	1x)	5	(1x)	3(3x)	57(1x)	41(1x)
Career	4-18-	23 7-16	-21 7-	16-21	7-16-21	5-1	8-21	7-1	`6-21	4-15-22	7-16-21	7-16-21
	Scoreless Streaks									Adv.	Stats	
Active						Sw	Str%	GB/FB	LD%	HR/FB		
Longest	7	3H, 3BB, 6K			10.8% 1.8		1.8	19.0%	0.2			
Arsen	Ch	ange			Cu	ve	SI	ider				

Arserial. A search of the sear in school history

# PETER VAN LOON

R/R | 6'5" | 210 LBS | 2/18/1999 DRAFT - 16TH ROUND 2021 (UC IRVINE)

	La	st Five G	ames	(^GS / *0	F)				Splits (V	Vith BO	N)
Date	Dec	IP(Pit)	R/ER		Ý K/E	B	IR/S	Spli		HR	K/BB
5-30 v HBG	ND^	3.1(74)	2/2	3/0	3/-	4	0/0	Hom		3	2.0
6-4 v HBG	L	0.2(35)	5/5	3/2	2/	2	0/0	Awa		2	3.1
6-10 @ ERI	ND^	3.2(73)	2/1	3/1	5/	)	0/0	VLH		4	2.8
6-16 v RIC	W*	4.0(52)	0/0	1/0	7/	1	0/0	VRH	P .263	1	2.2
6-22 @ ALT	W^	5.0(66)	1/1	4/0	5/	1	0/0	RIS	P .258	2	5
				C	areer S	tats					
Yr	W-L	Sv/O/H	ERA	GP/S/			K/BB	R/EI	R H/HR	WHIP	HBP/WP
2021	0-1	0/1/1	3.46	6/2/0	13	0	16/0	5/5	11/1	0.85	0/1
2022	11-4	0/0/0	3.25	24/14/	3 88	2 9	97/32	37/3	2 80/7	1.26	7/2
2023	2-3	1/2/0	5.28	11/6/2	30	2 4	42/17	19/1	8 29/5	1.50	2/1
Career	13-8	1/3/1	3.74	41/22/	5 132	.1 1	55/49	9 61/5	5 120/13	3 1.28	9/4
					Highs						
	IP	Н		R	ER	HR	2	K	BB	Pit	Stk
Connen	5.0(1	x) 6(1	X)	5(1x)	5(1x)	2(1)	<)	7(1x)	4(1x)	74(1x)	45(2x)
Season	6-2	2´ 5 <b>-</b> 1		6-4´	6-4´	6-4	ŧ´	6-16	5-30	5-30´	6-22
Corres	6.0(1	x) 6(3	X)	5(2x)	5(1x)	2(3)	<)	8(1x)	4(2x)	87(1x)	55(1x)
Career	6-3Ò-	22 5-18	-23 G	6-4-23	6- <b>4-2</b> ′3	6-4-2	2 <sup>′</sup> 3 5	5-19-22	5-30-23	9-1-22	6-30-22
		Scorele	ss Str	eaks					Adv. S	Stats	
Active							S	SwStr%	GB/FB	LD%	HR/FB
Longest								15.7%	0.6	19.4%	0.2
Arsen	al:	4 S	eam/9	93-97	Splitter	/84-87	7	Slider/	78-80	Cutte	r/86-88

Arsenal: 4 Searn/93-9/ Splitter/94-8/ Slitter/74-80 Cutter/786-88 Struck by a line drive on his right forearm in his second inning of relief during his Double-A debut on 4/8. Did not pitch for three weeks, but never hit the L. // Most wins and tenth most innings across Orioles' system in 2022. // Pitched to a 0.96 ERA in the month of June, allowing just three runs across 28 innings, while striking out 32 compared to just 10 walks. Also held opponents to .188 average in the month of June. Was a part of a combined no-hitter with Daniel Loyd and Xavier Moore on June 18, where he started and contributed five scoreless frames. Went four or more scoreless innings, seven times on the season. Started two postseason contests for the IronBirds, allowing a single run over nine innings, including going four scoreless frames in the South Atlantic League Championship Series. // Pitched two seasons at UC Irvine, where he posted a 4.03 career ERA in 19 appearances (18 starts) across 96 innings. // Transferred to UC Irvine in 2020 after spending two seasons at Ohnone College, pitching 26 games (22 starts) with an ERA of 2.19, striking out 133 batters and walking just 33 in 119 innings. // Pitched spaningly at California High School in San Ramon and entered college with a mid-80s fastball before truly developing his game at Ohlone. // Oldest of six siblings.

# **BATTING INFORMATION**

### QUALIFIED BATTING LEADERS

Player	AVG	Player	HR	Player	RBI	Player	SB	Player	OPS
Cesar Prieto	.364	Coby Mayo	17	Coby Mayo	44	Billy Čook	17	Coby Mayo	1.036
Coby Mayo	.310	Heston Kjerstad	11	Billy Cook	39	Zach Watson	10	Cesar Prieto	.882
Billy Cook	.256	Billy Cook	8	John Rhodes	33	Donta' Williams	10	Billy Cook	.751
John Rhodes	.243	Zach Watson	8	Zach Watson	31	John Rhodes	6	John Rhodes	.748
Donta' Williams	.190	TT Bowens	6	Cesar Prieto	29	Cesar Prieto	5	Donta' Williams	.628
Player	2B	Player	3B	Player	XBH	Player	Κ	Player	BB
Coby Mayo	30	Heston Kjerstad	3	Coby Mayo	49	Coby Mayo	84	Coby Mayo	51
John Rhodes	16	John Rhodes	3	Billy Cook	24	John Rhodes	76	Donta' Williams	31
Billy Cook	15	Coby Mayo	2	Heston Kjerstad	24	Anthony Servideo	72	John Rhodes	30
Cesar Prieto	12	Billy Cook	1	John Rhodes	24	Donta' Williams	68	Billy Cook	27
Heston Kjerstad	10	Jud Fabian	1	Zach Watson	18	Billy Cook	67	TT Bowens	21

BATTERS THIS SI	ERIE	s				Last	Series if (	Opener
Player	GP	H-AB	HR	RBI	R	K/BB	SB-CS	LOB
TT Bowens	4	4-14	1	1	2	4/2	0-0	9
Billy Cook	4	4-15	0	6	1	4/3	1-0	10
Greg Cullen	3	1-9	0	0	1	3/4	0-0	5
Jud Fabian	4	2-16	0	0	2	6/2	1-0	8
Michael Mantecon	1	0-3	0	0	0	2/0	0-0	2
Coby Mayo	4	3-15	0	0	2	6/4	2-0	8
Connor Pavolony	1	0-3	0	0	0	1/1	0-0	2
John Rhodes	4	2-16	0	0	2	5/2	0-0	15
Joseph Rosa	5	4-18	0	3	2	8/1	1-0	11
Anthony Servideo	5	3-15	0	0	1	7/6	2-0	7
Tim Śusnara	4	2-11	2	4	2	6/1	0-0	10
Zach Watson	4	3-16	0	1	2	6/0	3-0	8
Donta' Williams	4	1-13	0	0	0	7/1	0-0	7

### GAMES BY LINEUP POSITION (OPS)

### MULTI-HIT G MULTI-RBI G HOME RUN TRACKER

Player	1st	2nd	3rd	4th	5th	6th	7th	8th	9th	2	3	4+ Tot	2	3	4+	Tot	Solo	2R	3R	GS	Tot	GA	Tie	Last
Isaac Bellony						2 (.661)	1 (1.000)			2		2				0					0			
TT Bowens			1 (.000)	5 (.583)	8 (.502)	10 (.577)	15 (1.064)	2 (.900)	1 (.000)	7	2	9	2	2		4	4	1	1		6	1		7/5 @ RIC
Billy Cook	8 (.627)			10 (.824)	10 (.743)	16 (.860)	15 (.704)	6 (.890)	4 (.321)	14	2	16	6	5		11	1	6	1		8	3	1 6	6/22 @ ALT
Greg Cullen			1 (1.000)	3 (.273)	4 (.494)					2		2				0					0			
Jud Fabian	10 (.710)	2 (.833)	4 (.813)							1	1	2	1			1	4				4			7/2 v SOM
Randy Florentino					1 (.000)	1 (1.000)	2 (.167)	6 (.581)	14 (.205)		1	1				0					0			
Shayne Fontana			2 (.500)	5 (1.017)	11 (.714)		2 (.873)	2 (1.167)		7		7		3		3	1	1			2	1	e	6/10 @ ERI
Maverick Handley						2 (.425)	1 (1.666)		1 (1.250)	1		1	1			1		1			1	1		6/6 @ ERI
Hudson Haskin			3 (.398)	2 (1.223)						1	1	2	1			1					0			
Heston Kjerstad	22 (.853)	17 (1.116)	7 (.922)							12	4	16	3	1		4	11				11	4	1	6/2 v HBG
Mark Kolozsvary			1 (.750)	1 (.500)	3 (.705)							0	1			1		1			1		1	5/16 v ALT
Gilbert Lara					1 (1.750)	1 (.000)	4 (.867)	2 (.250)	8 (.452)	4	1	5	2	1		3			1		1	1		5/7 v ERI
Michael Mantecon									1 (.000)			0				0					0			
Coby Mayo	2 (.543)	60 (1.086)	14 (.952)	1 (.200)						19	9	28	9	3	1	13	11	6			17	8	1	7/2 v SOM
James McCann			2 (.000)									0				0					0			
Connor Pavolony								5 (.255)	1 (.000)			0				0					0			
Erison Placencia								1 (.500)	1 (.333)			0				0					0			
Cesar Prieto	16 (.781)	2 (.429)	28 (.952)	11 (.899)				1 (1.000)		12	9	2 23	2	2	2	6	2	1		1	4	2		5/18 v ALT
John Rhodes			13 (.819)	24 (.850)	19 (.574)	5 (.713)				11	4	15	6	2		8	2	3			5	2	1 6	6/30 v SOM
Ramon Rodriguez			1 (2.083)	1 (2.333)	3 (.091)		4 (.393)	7 (.850)	5 (.930)	2	1	3		1		1	1		1		2		1 6	6/29 v SOM
Noelberth Romero				1 (.000)			3 (.350)	2 (.286)	14 (.439)	1		1				0	1				1		5	5/13 @ HBG
Joseph Rosa	15 (.602)		2 (.700)	3 (.297)	2 (1.700)	1 (.000)	4 (1.000)		1 (2.000)	5	1	6	2	1		3	2	1			3	1	f	6/23 @ ALT
Anthony Servideo						1 (.000)	5 (.348)	19 (.910)	20 (.397)	8	2	10	2		1	3	1				1		e	6/29 v SOM
Tim Susnara			1 (.000)		1 (.250)		1 (.000)	12 (.773)	12 (.734)	4		4	1	1		2	2	1			3	1	1	7/5 @ RIC
Jacob Teter				1 (1.000)		3 (.666)	9 (.268)	9 (.531)	1 (.500)	3		3				0					0			
Zach Watson	6 (.676)		1 (.250)	12 (.726)	8 (.764)	12 (.486)	6 (.754)	3 (.250)	2 (.875)	8	1	9	3	3	2	8	3	4		1	8	2	e	6/25 @ ALT
Donta' Williams	1 (.000)		1 (.000)	3 (1.042)	10 (.647)	27 (.617)	9 (.794)	6 (.499)	1 (.000)	4	2	6	2	3	1	6	2	1	1		4	1	16	6/29 v SOM
Team Totals										128	41	2 171	44	28	7	79	48	27	5	2	82	28	8	

### FIELDING STATISTICS

	LF										CF										RF				
Name	G	GS	Α	Е	Fld%				Name		G	SS A	E	Fld%						Name	G	GS	Α	Е	Fld%
John Rhodes	30	30	4	2	.961			Do	nta' Willi	ams	34 3	33 0	2	.975						Billy Cook	27	27	4	3	.943
Donta' Williams	15	14	0	1	.963			Z	ach Wats	son	23 2	22 1	1	.984						John Rhodes	22	21	0	0	1.00
Zach Watson	10	9	0	0	1.000				Billy Coo	ok		12 1	0	1.000						Heston Kjerstad	17	17	0	0	1.00
Billy Cook	10	9	1	0	1.000				Jud Fabia	an	10 1	10 1	0	1.000						Zach Watson	10	10	0	0	1.00
Shayne Fontana	7	7	1	1	.933				ayne Fon		2	2 0	0	1.000						Hudson Haskin	2	2	0	0	1.00
Jud Fabian	3	3	0	0	1.000			Hu	dson Ha	Iskin	1	1 0	0	1.000						Donta' Williams	1	1	0	0	.000
Heston Kjerstad	3	3	0	1	.857															Shayne Fontana	1	1	0	0	1.00
Isaac Bellony	2	2	1	0	1.000															TT Bowens	1	1	0	0	1.00
Noelberth Romero	1	1	0	0	.000																				
TT Bowens	1	1	0	0	1.000																				
Hudson Haskin	1	1	0	0	1.000																				
						SS									2B	3									
					Name	(	G	S DP E	E Fld%					Name	(	G G	S D	ΡE	Fl	d%					
					Anthony Servid	eo 3	1 3	1 14 !	5.947				Ces	ar Prieto	2	3 2	3 1	03	.9	973					
					Cesar Prieto	1	8 1	83	.950			N	loelbe	erth Romer		8 1		6 6		909					
					Gilbert Lara		6 1	694	.938				Bi	lly Cook	1	6 1				940					
					Joseph Rosa		5 1	55	.977			A		ny Servide		4 1		01		981					
					Noelberth Rom	ero '	1 C	) 0 (	.000					eph Rosa	1	0 1				944					
										_			Gre	eg Cullen		1 1	1 (	) ()	1.0	000					
	3B																				1B				

-	-				
Name	G	GS	DP	E	Fld%
Coby Mayo	62	61	9	12	.914
Cesar Prieto	13	12	1	0	1.000
Greg Cullen	5	5	0	0	1.000
Noelberth Romero	1	1	0	0	1.000
Joseph Rosa	1	1	1	0	1.000

				C						
Name	G	GS	SB	CS	SB%	PB	E	Fld%	ERA	CI
Tim Susnara	28	25	24	1	.960	4	1	.996	4.10	0
Randy Florentino	23	20	32	3	.914	3	4	.982	5.68	0
Ramon Rodriguez	20	19	22	3	.880	1	1	.995	4.38	0
Connor Pavolony	6	6	3	3	.500	1	0	1.000	2.25	0
Mark Kolozsvary	4	4	4	1	.800	0	0	1.000	2.78	0
Maverick Handley	3	3	0	2	.000	0	0	1.000	3.60	0
James McCann	2	2	4	1	.800	0	1	.955	5.21	0
Michael Mantecon	1	1	2	0	1.000	0	0	1.000	5.40	0

	1B				
Name	G	GS	DP	Е	Fld%
TT Bowens	31	30	14	2	.989
Jacob Teter	20	19	13	1	.993
Heston Kjerstad	16	15	12	4	.965
Coby Mayo	9	9	3	0	1.000
Shayne Fontana	7	6	5	0	1.000
Grea Cullen	1	1	0	0	1.000

# BATTING INFORMATION

#### R/R | 6'4" | 235 LBS | 5/27/1998 **TT BOWENS** NDFA 2020 (CENTRAL CONNECTICUT STATE) Last Five Games Splits (With BOW) RBI 0 Split Date -3 v SOM H-AB HR AVG .225 K/BB RR SB HR 2 0 0 0 Home 3.2 7-4 @ RIC 7-5 @ RIC 7-6 @ RIC 7-7 @ RIC 2-3 2-4 0 0 0 0 Away .239 4 1.5 3.6 0 0 2 VRHP 1.7 4.5 0-4 253 143 Caree State RBI 55 45 G AV/G HR OPS 2B BB SB Yr R K 18 7 .781 .768 202′ 93 106 17 20 .244 .248 34 66 43 2022 o6 o5 21 295 121 Adv. Stats Pull% 44 126 51 2023 47 224 727 9 25 0 Caree 242 246 46 137 Highs HR 44.8% RBI BB SB 3(2x) 5-23 4(2x) 3(3x) 6-22 4(1x) 2(3x) 7-4 3(3x) Oppo% SwStr% GB/FB 27.6% 17.3% 1.2 1(7x) 7-5 3(5x) 0(47x) Season 1(32x) 4(3x) 2(1x) Career 4-8-2 7-5-23 5-19-22 7-24-8-4-2 Pit/PA 3.8 Streaks Active Hitting On-B 7/6-5/16-5/23 7/6-5/16-5/25 0-7 0-7 11-21 12-28 +6 +8 Longest 6/28-7/2 0-14 6/20-6/21 0-7-4 Quick Hit:

Began the season on the Bowie Injured List, and made his season debut with High-AAberdeen on a rehab assignment, going 3-for-16 at the plate with a home run and three RBI. // Entered 2023 with a career. 325 average against left-handed pitching. // Had the third-most triples and fourth-most strikeouts across the Orioles system in 2022. // Went 4-for-8 with a home run and four runs batted in last postseason after winning the first-half tille with High-AAberdeen. // Began 2021 season in Single-A Delmarva, where he slashed 237i.320 /466 in 64 games, with 13 home runs and 46 runs batted in. Made debut for Aberdeen on August 7, before returning to Delmarva for a week, then joining Aberdeen for the remainder of the season on August 7, before returning to Delmarva for a week, then joining Aberdeen for the remainder of the season on August 7, before returning to Delmarva for a week, then joining Aberdeen for the remainder of the season on August 7, before returning to Delmarva for a week, then joining Aberdeen for the remainder of the season on August 7, before returning to Delmarva for a week, then joining Aberdeen for the remainder of the season on August 7, before returning to Delmarva for a week of the shortened draft in 2020. // Worked out with current Orioles hitting coach and former minor league hitting coach Ryan Fuller in months leading up to his draft selection. //Played collegiately at Central Connecticut State, where he was part of two conference championship teams, coming back from ACL tears in both leags // Named top por prospect in the New England Collegiate Baseball League in 2019, where he set a league record with 53 runs batted in, and led the league with 16 home runs.

BILLY	rnn	V					R/R	6'1"   200	LBS	1/7/1999
DILLI							DRAFT - 10	тн Rd 20	21 (PEP	PERDINE)
		Last Five C	Games				Sp	lits (With	n BOW	()
Date	H-A	B RBI	HR	K	BB	SB	Split	AÙG	HR	K/BB
7-3 v SON			0	1	1	0	Home	.248	6	2.2
7-4 @ RIC	; 1-4		0	1	1	0	Away	.264	2	2.7
7-5 @ RIC		3 1	0	1	0	0	VLHP	.213	2	2
7-7 @ RIC			0	1	1	0	VRHP	.270	6	2.7
7-8 @ RIC	; 2-4	4 3	0	1	1	1	RISP	.291	5	2.7
					r Stats					
Yr	G	AVG	HR	RBI	OPS		R	K	BB	SB
2021	29		6	29	.819	8	20	41	9	10
2022	11:	2 .221	15	65	.720		49	139	34	25
2023	70		8	39	.751	15	35	67	27	17
Career	21	1.239	29	133	.746	44	104	247	70	52
			Highs						dv. Sta	ts
	н	RBI	HR		K	BB	SB	Pull%	, 3	6.8%
Season	3(2x)	3(4x)	1(8x)	3	(4x)	2(2x)	2(2x)	Oppo?	6 3	31.9%
Season	6-25	7-8´	6-22		-11´	7-2	7-2	SwStr		1.8%
Career	4(1x)	9(1x)	3(1x)		(6x)	2(8x)	2(7x)	GB/FE	3	0.6
Galeel	9-4-21	9-4-21	9-4-21	5-2	21-22	7-2-23	7-2-23	Pit/PA	۸	3.8
Streaks	Hitting On-Base									
Active	+2	7/7-		3-8		+17	6/17-		21-65	
Longest	+9 6/17-6/28			5-37		+17	6/17-		21-65	
Longest	-5	4/15-4/20	0	)-16		-3	4/23-4/25		0-12	
				Quic	k Hit:					

Quick Hit: Finished with the second-most triples, fourth-most stolen bases, and sixth most strikeouts across the Orioles' system in 2022. Also finished with the seventh-most extra-base hits, eighth-most home runs and RBI, and ninth-most doubles, all with the seventh-most games played across the system. // Had best month of the season in August, where he hit. 305 with five home runs, 21 RBI, seven stolen bases, and a 977 OPS. // Hit. 233 (5-for-19) with a double, four RBI and three stolen bases in postseason action with High-A Aberdeen. // Began 2021 season with seven games in the Florida Complex League before being promoted to Single-A Delmarva on August 17. Batted .258 for the Shorebirds across 22 games with six home runs, 25 RBI and seven steals. Had a historic three home run, nine RBI performance, which included two grand slams, for the Shorebirds on September 4, 2021, against the Carolina Mudcats. // Regular starter all four years at Pepperdine, where he finished ninth in program history with 26 home runs, including a conference-leading 17 as a senior in 2021. Had a three-home run performance on May 22 against BYU.

GREG	CULI	.EN					L/R   5'10	TRA	DE - 20	20 (ATL)
		Last Five (	Sames				Sp	lits (With	BOW	)
Date	H-AI	B RBI	HR	K	BB	SB	Split	AÙG	HR	K/BB
7-2 v SON			0	3	0	0	Home	.211	0	7
7-3 v SON			0	1	0	0	Away	.111	0	0.7
7-6 @ RIC		0	0	0	3	0	VLHP	.200	0	2
7-7 @ RIC			0	1	0	0	VRHP	.174	0	2
7-8 @ RIC	; 0-4	0	0	2	1	0	RISP	.143	0	1.5
_					r Stats					
Yr	G	AVG	HR	RBI	OPS	2B	R	K	BB	SB
2018	55	.280	2	33	.769	12	30	29	29	0
2019	130	.270	9	58	.794	23	80	100	71	2
2021	38	.259	3	10	.827		19	30	31	0
2022	74	.272	7	25	.824		37	52	42	1
2023	27	.225	1	5	.680	3	8	19	18	2
Career	324	.268	22	131	.791	51	174	230	191	5
			Highs					A	dv. Sta	ts
	Н	RBI	HR		K	BB	SB	Pull%	5	64.2%
Season	2(4x)	2(1x)	1(1x)	30	(1x)	3(1x)	1(2x)	Oppo <sup>9</sup>	6 2	2.0%
Season	6-29	4-15	4-9		7-2	7-6	4-22	SwStr		7.9%
Career	4(4x)	4(1x)	2(1x)	4(	(1x)	3(5x)	1(5x)	GB/FE	3	3.9
Galeel	8-23-19	7-14-18	7-31-22	6-2	2-19	7-6-23	4-22-23	Pit/PA	۱	3.9
Streaks		Hitt						-Base		
Active	-4	7/1-		-11		+2	7/6-		0-5	
Longest	+2	6/28-6/30	4	1-8		+2	6/28-6/30		4-8	
Longest						-2	7/1-7/3		0-6	
				Ouio	L L Die					

Quick Hit:

Quick Hit: Began season with Triple-A Norfolk, going 6-for-29 with a home run and two stolen bases in 10 games before hitting the injured list on 4/24. Rehabbed four games with the FCL Orioles and five games with Single-A Delmarva prior to joining Bowie. // Began 2022 season on injured list, seeing his first action of the season on 4/19 with Single-A Delmarva. Bounced between Bowie and Norfolk for most of 2022 season on hitting. 236 with five home runs and 15 RBI in 36 Double-A contests, while hitting. 317 with two home runs and seven RBI in 28 Triple-A contests. // Missed significant time in 2021 due to injury, including all of May and, later, all of August. // Played 15 games in the Arizona Fall League with the Mesa Solar Sox, hitting. 279 with three home runs and 14 RBI, as well as a. 335 OPS. // In total, played just 24 games with Bowie, 10 with Delmarva, and four games on a rehab trip to the Complex League. // Was named one of the two PTBNL from the Atlanta Braves in November of 2020 in exchange for LHP Tommy Milone. Full trade: Atlanta eraves Organization All-Star by MiLB.com, in 2018 and 2019. // Initially drafted by Atlanta in the 15th round of the 2018 draft out of Niagara, where he led the nation in hitting and on-base percentage as a junior in 2018.

#### R/L | 6'1" | 195 LBS | 9/27/2000 JUD FABIAN DRAFT - CB-B RD - 2022 (FLORIDA) Last Five Games Splits (With BOW) RBI 0 Split Date v SOM H-AB AVG .208 K/BB HR BB SE HR 0 0-3 1.8 Home 7-4 @ RIC 7-5 @ RIC 7-6 @ RIC 7-8 @ RIC 3.7 2.5 2.6 3.5 0 2 0 Away vLHP 186 0-4 0 0 0 154 0 VRHP 204 Career Stats RBI 16 G AVG HR OPS 2B R 19 44 BB SB Yr K 2022 2023 1.070 .333 .259 22 72 3 13 9 16 21 87 19 47 1 23 .848 Caree 94 276 16 900 63 108 66 24 Highs HR Adv. Pull% Sta 52.0% RB BB SB 4(1x)1(13x) 7-2 5(2x) 4(1x)4(1x) 6-13 4(1x) 5-19 Oppo% SwStr% 25.1% Season 6-1 6-11 6-28 14.8% 4(2x) 5(2x) 1(16x) 4(1x) 4(1x) 4(1x) 5-19-23 GB/FB Career 4.1 Pit/PA 6-11-23 6-11-2 7-2-23 6-28-23 6-13-2 Hitting Streaks On-Base Active +2 7/6 6/23 +1311-51 +6 6/23-6/30 8-24 6/23-11-51 +13 Longest 0-11 -3 7/3-7/5 6/22 0-6 Quick Hit:

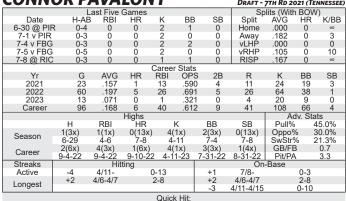
Quick Hit: Outick Hit: No. 15 Orioles prospect at the time of his promotion, per MLB Pipeline. // 19 stolen bases are second-most in Orioles' system, but six caught attempts are third-most in the system. South Atlantic League Player of the Week (6/6-6/11) when he went (11-for-19) (5/79) with three home nums and 11 RBI in a series against Asheville. 43 RBI with Aberdeen were fourth-most in the System cauge. // Progressed through system quickly in 2022, beginning with four games for HcL Orioles, before being called up to Single-A Definarva just two weeks later on 8/16. Featured in 10 games for the Stonebrids, hitting 366, where 12 of his 17 hits went for extra bases (seven doubles, two triples, three home runs), before promotion to High-A Aberdeen on 8/30. Finished season featuring in 14 games for the IronBirds, including six postseason contests, where he went 7-for-21 with two home runs and a double. // Played four seasons for the University of Florida, where he finished his career with the Boston Red Sox in 2021 but returned to Florida for his final season after failing to agree with the club on a signing borus. Only All-American in 2021. // Was a switch-hitter until his sophomore year of high school.

COBY	ΜΑΥ	<b>′</b> 0		DrA	FT - 41	тн Rp 2020	R/R   6'	5″   215 LE Stonema		
		Last Five (	Games				Sp	lits (With	BOW	)
Date	H-A	B RBI	HR	K	BB	SB	Split	AÙG	HR	K/BB
7-3 v SON	1 2-4	0	0	2	1	0	Home	.311	7	2.1
7-4 @ RIC	; 2-3	8 0	0	1	2	1	Away	.308	10	1.3
7-5 @ RIC	; 0-4	0	0	1	0	0	VLHÝ	.234	3	2.7
7-7 @ RIC	; 1-5	5 0	0	2	0	0	VRHP	.338	14	1.3
7-8 @ RIC	; 0-3	8 0	0	2	2	1	RISP	.339	2	1.4
			(	Caree	r Stats	\$	÷			
Yr	G	AVG	HR	RBI	OP	S 2B	R	K	BB	SB
2021	53	.319	9	41	.98	1 14	46	40	29	11
2022	104	1.247	19	69	.78	2 20	72	114	40	5
2023	77	.310	17	44	1.03	6 30	48	84	51	4
Career	234	.283	45	154	.910	0 64	166	238	120	20
			Highs					Ad	v. Sta	ts
	Н	RBI	HR		K	BB	SB	Pull%	4	7.7%
Season	3(5x)	4(1x)	1(17x)	3(	5x)	2(12x)	1(4x)	Oppo%	5 2	6.1%
Season	7-2´	5-24	`7-2 ´	é	6-8´	`7-8	7-8´	SwStr%	ί 1	0.2%
Career	3(13x)	6(1x)	2(3x)	4(	2x)	3(2x)	2(2x)	GB/FB		0.9
Galeel	7-2-23	9-15-22	5-19-22	9-8	3-22	9-11-22	8-6-21	Pit/PA		4.2
Streaks		Hitt					On	-Base		
Active	-1	7/8		0-3		+2	7/7-		1-8	
Longest	+9	6/11-6/20		3-31		+33	5/13-6/20		0-123	
Longest	-3	4/11-4/13	0-1	4, 3K		-2	4/11-4/12	0	<u>-9, 2K</u>	
				Quic	k Hit:					

Quick Hit: 5 for 18 with 3 doubles for the Orioles in 2023 Spring Training, including multiple balls with an exit velo above 109 mph – one of only two Orioles to do so on record this spring. // Enters 2023 season as the 10th overall Orioles prospect and the Np. 4 bird base prospect in batchal, ptM Most RB are, // Finishth-most 4 Web at the hit of the spring of the spring. // Enters 2023 season as the 10th overall Orioles prospect and the Np. 4 bird base prospect in batchal, ptM Most RB are, // Finishth-most 4 Web at the hit most in the SG games. Also had the system's eighth-best slugging percentage last season. 17 errors were fifth-most in the Orioles' system. His 7 errors for Bowie were third-most on the Baysox. // Promoted to Bowie on 6/28, but only featured in three games before being put on the IL on 7/11 through 8/0 due to back spasms. Had a career-high 6 RBI against Akron on 9/15 – had two hits on the night, including a grand slam. // Began the season with High-A Aberdeen, slashing .250/.326/.479 in 63 games with 3 home runs and 42 RBI. Half of his hits (32 of 64) were for extra bases. // Split time in 2021 between the FCL Orioles and Single-A Delmarva. Earned promotion to the Shorebirds on 8/17 after hitting .329 in 26 games between the FCC Orioles guads. Played 27 games in Delmarva, finding his power swing with 14 XBH and 26 RBI off a .311 average. // Attended Majory Stoneman Douglas HS in Florida, the same school that three-time All-Star Anthony Rizzo attended, in addition to Marins starting pitcher Jesus Luzardo. Mayo was originally committed to play at the University of Florida before signing.

CONNOR PAVALONY

R/R | 6'1" | 195 LBS | 10/25/1999 DRAFT - 7TH RD 2021 (TENNESSEE)



Quick Hit: Appeared in five game with Bowie to start the season, going 1-for-11 with nine strikeouts and an RBI before injuring his hand in the middle of a plate appearance and having to be removed. Rejoined Bowie Roster on 7/7 // Missed a large portion of last season, after being placed on the injured list on April 7 through July 31. Struggled through most of the season but ended the regular season going 5-for-15 with two home runs in the month of September. However, was only 1-for-19 with a walk and 10 strikeouts across five postseason contests for the IronBirds. Four passed balls in 503 innings through last season. // In 2021, wert 2-for-15 in five games with the FCL Onioles before promotion to Single-A Delimarva, where he hit. 164 across 18 contests, adding 13 RBI and two stolen bases. // Started at actore for three seasons for Tennessee, where he hit. 260 his final season in 2021 while dealing with a hand injury and appeared in the College World Series.

# **BATTING INFORMATION**

# **JOSEPH ROSA**

										,
		Last Five C						lits (Wit	h BOW	')
Date	H-AI		HR	K	BB		Split	AÙG	HR	K/BB
7-4 @ RIC	0-5		0	3	0	0	Home	.189	0	3
7-5 @ RIC	: 1-2		0	1	1	0	Away	.273	3	2.6
7-6 @ RIC	0-4		0	2	0	0	VLHP	.152	0	5
7-7 @ RIC	2-3	2	0	1	0	1	VRHP	.286	3	2.3
7-8 @ RIC	: 1-4	1	0	1	0	0	RISP	.273	0	1
					r Stats					
Yr	G	AVG	HR	RBI	OPS		R	K	BB	SB
2015	69	.310	0	20	.789		63	36	29	21
2016	47	.305	2	24	.789		19	31	9	12
2017	54	.276	6	28	.83		35	49	27	7
2018	114		6	22	.584		61	117	46	20
2019	118		4	47	.752		60	98	50	7
2021	90	.253	9	43	.770		51	86	38	22
2023	40	.277	3	18	.744		22	48	15	3
Career	532		30	202	.73	5 94	311	465	214	92
			Highs						dv. Sta	
	Н	RBI	HR		K	BB	SB	Pull%		3.5%
Season	3(2x)	3(1x)	2(1x)		(4x)	2(3x)	1(3x)	Oppo		0.8%
ocason	6-8	6-8	6-8		-4	6-24	7-7´	SwStr		9.4%
Career	4(1x)	4(1x)	2(1x)		(1x)	3(5x)	4(1x)	GB/F		0.9
	7-15-16	8-13-16	6-8-23	6-1	5-18	7-11-21	7-4-15	Pit/P/	۹	4.2
Streaks		Hitt	ing				On	-Base		
Active	+2	7/7-		3-7		+2	7/7-		3-7	
Longest	+6	6/6-6/11		9-27		+10	6/23-7/5		10-36	
209001	-4	6/13-6/16		)-14		-3	6/14-6/16		0-10	
				Quic	k Hit:					

S/R | 5'10" | 165 LBS | 3/6/1997

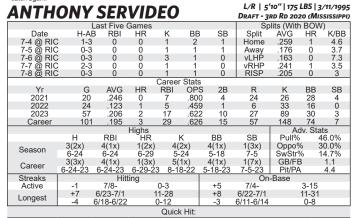
MILB FREE AGENT - 2023

 Quick Hit:

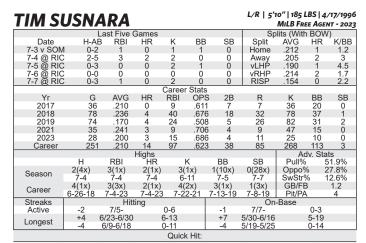
 Began 2023 season in Triple-A Norfolk, where he had six multi-hit games in his first 12 contests, including six doubles. If Signed by the Drioles on 5/24, after playing for two separate sides in the independent Mexican League (Olmecas de Tabasco and Mariachis de Guadalara) htrough April and Mary, Hit a combined 269 with a pair of home runs in 23 Mexican League contests. // Played for Leones del Escogido in 2022-23 Dominican Winter League, atongside current Delmarva Shorebirds skipper Felipe Rojas, // who was on the coaching staff. Hit. 1771 in this 30k in 123 Mexican 2021 Seasons and Seasons 21 home truns and 02 RBI. If Spent 2015-2021 seasons as a member of the Seattle Mariners organization. Spent majority of 2021 with High-A Everett, htting .254 in 88 games with 20 doubles and 22 stolen bases, before Inishing final five games of the season with Tiple-A Tacoma and electing free agency. // Spit 2019 seasons between Full-A West Virginia (.268 average in 80 games with 15 doubles) and Advanced-A Modesto (.277 average in 38 games). Whore Hore Nort A-Virgenia (.268 average in 80 games in 44 games), but also appeared at the Full-A. Double-A, and Triple-A Hevestl. // Hit .306 in 43 games for the A2L Mariners in 2016 with 12 stolen bases. // Hit .310 in 69 games for the Dominican Summer League Mariners in 2015. // Initially signed by Seattle in July of 2014 as an international free agency uto the Dominican Republic at age 16. // Was born in New York City but grew up in the Dominican Republic at the Grain Republic at a 2015.

-		-	5 1				R/R   6'	o"   200 LE	812	15 /2000
JOHN	RHO	DES						3RD RD 20		
					_					
		Last Five (						lits (With		
Date	H-A		HR	K	BB		Split	AVG	HR	K/BB
7-3 v SOM			0	2	0	0	Home	.268	2	2.8
7-4 @ RIC			0	2	0	0	Away	.219	3	2.2
7-6 @ RIC	: 0-4	0	0	0	0	0	VLHP	.262	2	2.4
7-7 @ RIC	; 0-3	0	0	2	1	0	VRHP	.236	3	2.5
7-8 @ RIC		0	0	1	1	0	RISP	.247	0	1.2
			(	Caree	r Stats					
Yr	G	AVG	HR	RBI	OPS	S 2B	R	К	BB	SB
2021	29	.259	2	23	.702	2 4	23	19	12	6
2022	83		5	44	.737		55	72	47	16
2023	61	.243	5	33	.748		37	76	30	6
Career	173	.243	12	100	.735	5 38	115	167	89	28
			Highs					Adv	/. Sta	ts
	Н	RBI	HR		K	BB	SB	Pull%	4	9.3%
0	3(4x)	3(2x)	1(5x)	4	(1x)	2(2x)	2(1x)	Oppo%	2	28.4%
Season	6-30	6-30	6-30		-21	5-26	6-11	SwStr%		3.2%
Corror	4(1x)	5(1x)	1(12x)	4	(1x)	3(1x)	2(6x)	GB/FB		1
Career	7-31-22	8-19-21	6-30-23	4-2	21-23	5-13-22	6-11-23	Pit/PA		4
Streaks		Hitt					On	-Base		
Active	+1	7/8-		1-4		+2	7/7-		1-7	
Longoot	+6	5/18-5/24	8	-23		+29	4/27-6/13	30	)-105	;
Longest	-4	4/19-4/23	0	-15		-3	4/20-	(	)-12	
				Quic	k Hit:					

Quick Hit: Hit the Injured List over the first half of May after falling a ball off of his thigh. // Ranked as the No. 21 overall prospect in the Orioles' system entering the 2023 season, per MLB Pipeline. // Went 17-for-90 (189) with 9 RBI tor the Baysox in 25 games to close last season. First Double-A hit was an RBI triple. // Promoted from High-A Aberdeen haed of August after slashing. 259/389/428 in 58 games, hitting five homer uns, 35 RBI, and going 16-for-16 in stolen base attempts. // Roommates with Colton Cowser at High-A Aberdeen, nevealed to Orioles reporters that Cowser was taking up the entire kitchen table while constructing a Lego Millenium Flacton from Star Wars. // Spent two seasons at the University of Kentucky, and slashed. 294/4177.548 in 69 games with 12 home runs and 55 RBI. // Was eligible for the draft after just two collegiate seasons when MLB moved the 2021 Draft from June to July, allowing his birthday to come before the 8/27 cutoff point. // National Co-Freshman of the Yeagain.



Began season in Single-A Delmarva. // Last season, was promoted to Delmarva on 6/21/22 but was placed on injured list after just nine Single-A games on 7/16 with a groin strain. Activated on 8/9 but spent remainder of season with FCL Croices. // Spent all of 2021 with Single-A Delmarva but was limited to 20 games after being placed on the 7-day injured list on 6/5 and transferred to the 60-day injured list on 7/28 after being placed on the 7-day injured list on 6/5 and transferred to the 60-day injured list on 7/28 after aving sports hernia surgery - ending his season. // Drafted by the Orioles out of 00e Miss, where he was two-year collegiate teammates with Baysox pitcher Houston Roth. 2020 Second Team AlI-American after ranking top-10 nationally with 24 walks (2nd) and a. 575 on-base percentage (9th). 2018 SEC AlI-Freshman Team selection. // Played on 2019 Hyannis Harbor Hawks in the Cape Cod Collegiate Summer League with fellow Orioles prospect Jordan Westburg. // Grandfather, Curt Blefary, had 8-year NLB career that included a 1965 AL Rookie of the Year award and 1966 World Series championship with the Baltimore Orioles.



First game caught in Orioles organization (and first game caught since 2021) was Bowie's 12th no-hitter, // Had not played in MiLB since a stint with the Cubs organization, when he was signed in June of 2021 as a minor league free agent and finished out the season at Double-A Tennessee. Committed three errors and allowed five passed balls in 30 games, while catching 11 of 42 attempted steals against him. // Prior to signing with Chicago, spent three seasons with the Diamondbacks organization from 2017-2019. // Split time between Advanced-A Visalia and Full-A Kane County in 2019, hitting, 172 with four home runs and 20 RBI in 61 Advanced-A contests. // Spent all of 2018 with Full-A Kane County and 2017 with Short-A Hillsboro. // Originally drafted by Arizona in the 8th round of the 2017 draft out of Oregon. // Started the majority of his three seasons for the Ducks with a \_248 career average with 25 doubles, seven home runs, and a \_346 on-base percentage. // Was drafted in the 34th round of the 2014 draft by the San Francisco Giants, but elected to attend Oregon.

# ZACH WATSON

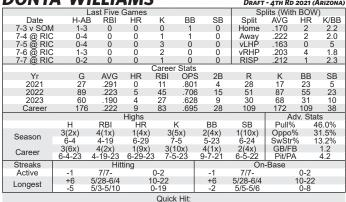
R/R | 6'0" | 160 LBS | 6/25/1997 DRAFT - 3RD RD 2019 (LSU)

		Last Five C	Games				Sp	lits (With	BOW	()
Date	H-A		HR	K	BB		Split	AVG	HR	K/BB
7-3 v SON			0	1	1	1	Home	.180	3	3.6
7-5 @ RIC	: 0-4		0	2	0	0	Away	.229	5	6.7
7-6 @ RIC	0-3		0	0	0	1	VLHP	.105	1	5
7-7 @ RIC	3-5	51	0	2	0	1	VRHP	.250	7	4.5
7-8 @ RIC	; 0-4	1 0	0	2	0	1	RISP	.190	2	4.3
					r Stats					
Yr	G		HR	RBI	OPS		R	K	BB	SB
2019	36		5	17	.726		26	30	10	5
2021	10		21	66	.762		63	122	22	24
2022	95		8	32	.577		40	123	20	5
2023	51		8	31	.654		24	56	12	10
Career	28	7.222	42	146	.679	9 47	153	331	64	44
			Highs						v. Sta	
	Н	RBI	ĞНR		K	BB	SB	Pull%		64.6%
Season	3(1x)	5(1x)	2(1x)		(5x)	1(12x)	1(10x)	Oppo%		2.3%
Ocason	7-7´	6-24	6-9		<sup>7</sup> -1	7-3	7-8	SwStr%		5.4%
Career	3(10x)	6(1x)	2(3x)		21x)	2(2x)	3(1x)	GB/FB		0.8
-	7-7-23	8-31-22	6-9-23	7-	<u>1-23</u>	5-21-22	7-7-21	Pit/PA		3.5
Streaks		Hitt						-Base		
Active	-1	7/8-		0-4		-1	7/8-		0-4	
Longest	+6	4/18-4/26		3, HR		+7	4/18-4/26		9-27	
209001	-4	5/13-5-17	(	)-11		-3	6/18-6/23		0-12	

Second-most strikeouts on the Baysox and the eighth-most across the Orioles' system in 2022. // Hit a seasonhigh .290 in the month of September to close the season and hit .269 with a .333 OBP against left-handed pitching, versus a .186 average and .235 OBP vs right-handers. // Had a brief IL stirnt in late Maylearly June and a brief developmental list stirnt from 8/17-8/30. Went on an 0-for-21 skif from 5/3 to 5/13, broke out of it on 5/13 when he began a stretch of five at bats where he hit for the cycle. Went 3-for-5 on 5/13 with the first three legs, including an RBI tripie in the tenth inning of a Bowie loss, and hit a solo home run of his first at bat of the following game on 5/15. // Listed as the best defensive outlied in the Orioles' organization entering 2022. // 21 home runs in 2021 ranked fourth in the Orioles system, behind only Kyle Stowers, Adley Rutschman, and Patrick Dorrian. Despite the high home run runnber, his .768 OPS was only good for 39th in the organization. // When combined with his 24 stolen bases. Watson was the only player in the system with a 20-20 season in 2021, the first since DJ Stewart in 2017. // First selected by Boston in the 40th round of the 2018 draft but elected not the first since DJ Stewart in 2017. // First selected by Boston in the 40th round of the 2018 draft but elected not wordhin // ABYA Go genome Teamwer, 65C APC before the Team EVI 30 gives II 20.1 Also vas, 20 mAber 2017 College World Series All-Tournament Team, as he went 9-for-26 (.346) with LSU losing in the Finals to Florida. // Played infield before arriving at LSU and was heralded as the fastest player in the state of Louisiana in high school.

DONTA' WILLIAMS

L/L | 5'10" | 185 LBS | 6/30/1999 DRAFT - 4TH RD 2021 (ARIZONA)



Fifth-most steals across the Orioles' system in 2022. // Promoted to Bowie on September 16 from High-A Aberdeen. Homered to right-center field on the very first pitch he saw in Double-A and drew a season-high three walks in the same game. Also doubled the final game of the regular season. Spent his first 86 games with High-A Aberdeen, slashing. 222/349/342 with four home runs and 42 RBI. Also stole 23 bases in 28 attempts. // Appeared in 21 games with Single-A Delmarva in his draft year, slashing. 286/434/364 // Three-year starter at the University of Arizona, named an ABCA First Team All-American in his final season after hitting. 342 in 62 games with eight home runs and 49 RBI, while also drawing 50 walks and striking out only 40 times. Two-time Pac-12 All-Defensive Team (2019, 2021).

# MISCELLANEOUS STATISTICS

#### SPLIT RECORDS

### SINGLE-GAME HIGHS - TEAM

		Ovr	Home	Away					Bov	vie						Op	opone	nt				Теа	ams C	ombir	ned		
	<3R Scored	2-24	2-10	0-14				at PG	S		Away			at	PGS				Away		at	PGS			Av	vay	
	3-9R Scored	29-19	13-14	16-5		Runs	12 (*	x 5-04	VERI)	15	(1x 6-24 v	ALT	)   1	4 (1x 6	6-04 vl	HBG)	)	11 (1x	7-04 vRI	C) 2	24 (2x 6	6-04 vHI	BG)	18	(1x 6-	-08 vE	ERI)
	>9R Scored	4-2	1-2	3-0		Hits	17 (1	x 6-04	vHBG)	15	(1x 5-11 v	HBG	) 1	16 (1x §	5-18 v	ALT)		11 (4x	6-20 vAL	T) (T	30 (1x 6	6-04 vHI	BG)	24	(2x 6-	-08 vE	ERI)
	<10 Hits	20-38	11-20	9-18		Fewest Hits	3 (1	x 6-14	vRIC)	2	(2x 7-06 vl	RIC)		0 (1x 5	-19 v/	ALT)		1 (1x	6-21 vAL	Г)	6 (2x 6	6-16 vRI	IC)	4 (	1x 6-2	21 vA	LT)
	≥10 Hits	15-7		10-1		Doubles	· ·		vHBG)		(2x 6-22 v/		_	5 (3x 6-				· ·	6-08 vEF	/	· ·	-04 vHE	/		(1x 6-		/
SE	W/o a HR		4-11			Triples		x 6-15	,	,	1x 5-11 vH			1 (5x 5·				,	7-06 vRI	/	,	6-15 vRI	/	,	1x 5-1		'
OFFENSE	With a HR		12-15			Home Runs			vSOM)		(1x 6-08 v		_	5 (2x 6-				· ·	7-04 vRI	'		-29 vSC	,		(1x 7-		'
E	<10 Strikeouts					GIDP	- (		vERI)		(5x 6-06 v	/		3 (1x 5		/		- ( -	5-13 vHB	- /	. ( .	5-07 vEF	/	,	1x 5-1		'
	≥10 Strikeouts					K, Batters	- (		vSOM)		(1x 7-07 v	- 1	· .	6 (3x 6			/	. (	7-08 vRI	- /	. ( .	-28 vS0	- /		(1x 5-		'
E	<5 Walks		10-19	-	F	ewest K, Batters		x 5-20	,	,	2x 5-25 v/		_	3 (2x 6				,	6-21 vAL	/	,	6-14 vR		,	2x 6-2		'
BOWIE	≥5 Walks	17-9		11-2		BB, Batters			vSOM)		(1x 4-19 v			10 (1x 6				· ·	6-23 vAL	/	· ·	6-13 vR			(1x 4-		/
B	W/o a SB		5-17		F	ewest BB, Batters			vRIC)		(1x 6-21 v)			0 (1x 6				,	6-21 vAL	/	,	6-14 vRI	/	,	1x 6-2		'
	With a SB	23-18		12-9		HBP			vSOM)		1x 4-06 vH		_	3 (1x 6-				•	6-10 vEF	'		-28 vSC	,		4x 6-2		
	W/o an E	17-16		9-8		Stolen Bases		x 6-15			(2x 7-08 vl			4 (2x 6-				,	6-23 vAL	/		-01 vSC		,	1x 6-2		'
	With an E	18-29		10-11		Caught Stealing			vRIC)	,	12x 6-25 v			1 (4x 7-				· ·	1-07 vHF	/		-17 vRI		(	4x 5-0		/
	<3R Scored 3-9R Scored	20-3		11-2		Errors	5 (1	x 4-27	VRIC)	4 (	(1x 6-22 v/	ALI)		3 (3x 6	-18 VI	RIC)		3 (1X	7-08 vRI	·)	5 (2X 4	-29 vRI	(C)	6 (	1x 6-2	22 VA	LI)
	>9R Scored		0-8	0-1	LONG	EST HIT STREAKS																					
44	<10 Hits		16-12	-	G	PLAYER	DATES		STATS																		
OFFENSE	≥10 Hits		0-14								RUNS B	y In	NING														
E	W/o a HR	14-10		8-7	12 11		5/11-5/25		9/2 HR/7 F		Inning		1st	2nd	3rc	4	4th	5th	6th	7th	8th	n 9t	'n	10th	11t	hlī	Total
E			10-23		10	Cesar Prieto Cesar Prieto	4/7-4/20 5/2-5/12		5/1 HR/7 F 0/2 HR/5 F		Opp		46	31	43		44	52		43	38			4	3		384
	<10 Strikeouts				9		6/11-6/20		0/2 HR/5 F /4 HR/10 I		Bowie		43	40	34		45	41		36	40			5	1		351
EN	≥10 Strikeouts				9		5/16-5/24		)/1 HR/5 R		Diff		-3	9	-9		1	-11	-12	-7	2	-3	3	1	-2		-33
<b>DPPONENT</b>	<5 Walks		11-15		'	Cesal Flielo	J/10-J/24	9-19	1 HR/J R	DI																	
PC	≥5 Walks		5-11																								
9	W/o a SB	19-16	7-11	12-5	Long	EST SCORELESS ST	REAKS				STATIST	ics	ву Мо	онтн													
-	With a SB	16-29	9-15	7-14	IP	PLAYER	DATE	s	STATS			C	AVG	OPS	R	HR	К	BB 3	SB Rec	Sv/O	EDA	WHIP	К	BB	HR	SB	BAA
	W/a an E	12-29	6-15	6-14				-		01/	Overall	80	.246							5 18/24		1.36			101	эв 91	.228
	With an E	23-16	10-11	13-5	14.0	Garrett Stallings			H, 2BB, 18		APR	19	.213	.637					19 6-13		3.43	1.25	171	73	20	18	.216
9		28-17		16-8	13.0	Chayce McDermo	tt 4/6-4/	8 4	H, 7BB, 17	7K	MAY	26	.255	.751	115	25	223	88	9 11-1	5 6/7	4.28	1.40		122	29	25	.229
N	Outhit by Opp			3-9	12.0	Tyler Burch	4/20-6	/9 8	H, 8BB, 1	1K	JUN	27	.277	.834					28 15-1		4.79	1.41			39	38	.231
1B	3R Games	3-4	1-2	2-2	11.0	Connor Gillispie	5/13-6	/2 61	H, 4BB, 1	2K	JUL	8 27	.180	.599	31		100		16 3-5	1/1	4.94	1.35	80	32	13	10	.244
COMBINED	2R Games	5-9	1-9	4-0							AUG/22 SEP/22		.265 .218	.790 .692			267 171	110 72	12 17-1 5 6-10		4.16 4.48	1.27 1.27	251 155	105 45	32 21	22 12	.226 .242
ŭ	1R Games	14-12	10-3	4-9	9.0	Justin Armbrueste	er 5/10-5/	10 4	4H, 1BB, 6	n	521722	10	.210	.002	10	10			5 10 10	0/0	4.40	1.27	100	40	21	12	.272

COMEBACK WINS IN LAST	Two Innings	SHUTOUTS				SINGLE-G	іаме Нідн	s - Individuals		
DATE OPP DOWN FINAL	HOW	DATE OPP W/L FINAL	PITCHERS (	WP BOLD)			Stat	Player	Date	Орр
6/2 HBG 2-1/M8 3-2	Kierstad GT HR in 8th	4/6 HFD W/1 8-0	Armbruester	McDermot	t	Hits	4 (2x)	Cesar Prieto	6/8	ERI
	,	4/29 RIC W/2 1-0 (7)	Povich, Giv	ens Elliott		2B	2 (11x)	John Rhodes	6/22	ALT
6/8 ERI 8-4/T8 10-8	Rhodes GT HR in 9th, 2R in 10th	( )		,		3B	1 (15x)	Jud Fabian	7/6	RIC
6/23 ALT 6-3/T8 7-6	Down 5-0, 3R 8th, 1st Lead in 10th	5/14 HBG L/1 8-0	Rutledge			HR	2 (3x)	Tim Susnara	7/4	RIC
7/3 SOM 3-0/M8 5-4	5 UER in 8th on E6, HBP, 1B, WP, PB	5/19 ALT W/3 4-0	McDermott, Ho	offman, Luc	as	BB	4 (1x)	Anthony Servideo	5/18	ALT
		5/24 AKR W/4 9-0	Stallings,	Van Loon		К	4 (5x)	Jud Fabian	6/28	SOM
		6/14 RIC L/2 2-0 (7)	Teng,	Cruz		SB	2 (3x)	Billy Cook	7/2	SOM
		( )	-		_	R	3 (8x)	Coby Mayo	6/24	ALT
		6/21 ALT L/3 1-0 (7)	Dombkowski,	,		RBI	5 (2x)	Zach Watson	6/24	ALT
		7/6 RIC L/4 4-0	Bivens, Burgos,	Myrick, Riv	era	TB	9 (2x)	Joseph Rosa	6/8	ERI
BLOWN GAMES IN LAST TV	NO INNINGS	WALK-OFF PLAYS					Stat	Player	Date	Орр
				<b>D</b> :: 1		IP	7.0 (2x)	Cade Povich	6/15	RIC
DATE OPP LED FINAL	HOW	DATE OPP W/L FINAL	Batter/Run	Pitcher	Play	BB	6 (2x)	Xavier Moore	6/23	ALT
4/8 HFD 5-3/M8 6-5/10	2 UER in 8th, Walk-Off Loss in 10	4/8 HFD L/1 6-5/10	Palma/Goodman	Elliott	1B	K	13 (1x)	Cade Povich	6/15	RIC
7/4 RIC 5-4/M8 11-5	Gillispie allows 3HR in 8th	4/23 ALT L/2 5-4	Sanchez/Macias	Strowd	SF8	HR Pitches	3 (5x) 94 (1x)	Connor Gillispie Chayce McDermott	7/4 6/6	RIC ERI
		5/13 HBG L/3 3-2	Antuna/Cluff	Charles	E5	Strikes	64 (1x)	Chayce McDermott	6/15	RIC
		5/16 ALT W/1 4-3	Rhodes/Prieto	Minaya	WP		Stat	Opp Date	0,10	1.10
		6/2 HBG W/2 3-2	Romero/Cook	Sinclair	1B	Largest C		@ RIC 7/4		
		6/16 RIC W/3 3-2	Мауо	Rivera	HR	Longest G		@ ALT 6/23		
		6/17 RIC W/4 4-3	Rosa/Cook	Cruz	PH1B					
THE LAST TIME IT HAP	PENED									

Baysox Complete Game (9 innings)	Michael Baumann vs. RIC, 8/14/19	Opponent's Three Home Run Game	Tyler Hardman, SOM, 7/1/23
Opponent's Complete Game (9 innings)	Sean Brady (ALT), 8/23/19	Baysox Back-to-Back Home Runs	Anthony Servideo (Solo) and Ramon Rodiguez vs. SOM 6/29/23
Baysox CG Shutout	Michael Baumann vs. RIC, 8/14/19	Opponent's Back-to-Back Home Runs	Marco Luciano (Solo) and Shane Matheny, RIC, 7/4/23
Opponent's CG Shutout	Chance Kirby (ERI), 5/27/22 (5 Innings)	Baysox Back-to-Back-to-Back Home Runs	Hudson Haskin (GS), Shayne Fontana, and Dylan Harris vs. AKR, 4/19/22
Both teams score 10+, Game	6/4/23 vs HBG (L, 14-10)	Baysox Walk-Off Home Run	Coby Mayo vs. RIC, 6/16/23
Baysox No-Hitter	Michael Baumann vs. Harrisburg, 7/16/19	Opponent's Walk-Off Home Run	Logan O'Hoppe @ REA, 5/15/22
Opponent's No-Hitter	Jimmy Journell (New Haven), 9/2/01 - G1	Baysox Leadoff Home Run	Joseph Rosa @ ERI, 6/8/23
Baysox No-Hitter, Combined	Chayce McDermott, Nolan Hoffman, Easton Lucas vs. ALT 5/19/23	Opponent's Leadoff Home Run	Liover Peguero, ALT, 6/21/23
Opponent's No-Hitter, Combined	L. Severino, S. Semple, R. Marinaccio @ SOM, 8/8/21	Baysox Pinch Hit Home Run	Malquin Canelo @ RIC, 7/30/21
Baysox CG One-Hitter	Connor Gillispie @ ALT, 6/20/23 G1	Opponent's Pinch Hit Home Run	Kevin Mahar (REA), 6/24/10
Opponent's CG One-Hitter	Mitch Keller (ALT), 9/7/17	Baysox Five-Hit Game	Cedric Mullins @ HBG, 9/7/19 (WDCS Game 4)
Baysox CG Two-Hitter	Terry Doyle @ AKR, 7/3/15	Opponent's Five-Hit Game	Joey Terdoslavich (BNG), 7/25/18
Opponent's CG Two-Hitter	Chance Kirby (ERI), 5/27/22 (5 Innings)	Baysox Triple Play	vs. HBG, 6/29/00 (7th)
Baysox Hit for the Cycle	Cedric Mullins @ HBG, 9/7/19 (WDCS Game 4)	Opponent's Triple Play	AKR, 7/3/09 (4th)
Opponent's Hit for the Cycle	Josh Satin (BNG), 6/24/11	Six-Game Sweep, Home	vs. REA, 5/11 - 5/16/21
Baysox Two Home Run Game	Tim Susnara @ RIC, 7/5/23	Six-Game Sweep, Road	@ HBG 8/2 - 8/7/22
Opponent's Two Home Run Game	Tyler Hardman, SOM, 6/28/23	Opponent Six-Game Sweep, Home	None
Baysox Three Home Run Game	Hudson Haskin vs. RIC 4/10/22	Opponent Six-Game Sweep, Road	None

## **BOWIE BAYSOX GAME NOTES**

# **TEAM INFORMATION**

TRANSACTIONS		161 IN 2022
# Date First Half Transactions	# Date Second Half Transactions	
#         Dete         First Half Transactions           1         4/16         Add C Randy Florentin from Single A Delmarva           3         4/16         Remove C Connor Pavokony (Injured List)           4         4.40 INF Noebent Romero from High-A Abardeen           5         4/18         Remove DF Stayne Fortiana to Triple-A Norfak           6         4/19         Remove RHF Vie Bradis (Remain Returned to Batimore Orioles)           7         4/24         Remove RHF Vie Vie Bradis (Remain Returned to Batimore Orioles)           7         4/24         Remove RHF Vie Vie Bradis (Remain Returned to Batimore Orioles)           7         4/26         Add RHP Vierkieson Charles from the Development List           1         4/27         Add RHP Orion Tate (Major League Retuah Assignment)           2         4/27         Add RHP Orion Tate (Major League Retuah Assignment)           3         4/4 Add INF Gibert Lara ton Triple-A Norfok           1         5/27         Add INF Cibert Dara to Triple-A Norfok           4         Final Add INF Cibert Dara to Triple-A Norfok           5/10         Remove INF Cibert Lara to Triple-A Norfok           5/11         Marc Nether Romero Tom Triple-A Norfok           5/12         5/13         Add INF Cibert Dara to Triple-A Norfok           5/13         A	#         Date         Second Half Transactions           74         628         Remove OF Shayne Fantana (Triple-A Norfolk)         66           76         629         Add CR Ramon Rodriguez from Triple-A Norfolk)         76           77         629         Remove C Randy Florentino (Single-A Delmarva)         78           78         630         Remove C Randy Florentino (Single-A Delmarva)         78           79         630         Remove C Ramon Rodriguez (Batimore Taxi Squad)         80           80         630         Add C Michael Mantecon from Single-A Delmarva         81           71         Add RPH Nick Richmond from Injured List         82         711         Add C James McCann on a Major League Rehab Assignment           81         73         Remove C Ramon Rodriguez (Triple-A Norfolk)         83         73           82         71         Add C James MicCann on a Major League Rehab Assignment         83         73           83         73         Remove C Jamon Rodriguez (Triple-A Norfolk)         84         73           84         73         Remove C James MicCann (Rehab Returned to Batimore Iaxi Squad)         84           74         Remove C James MicCann (Rehab Returned to Batimore)         85         74           87         Remove C James MicCann (Rehab Returned	<u>161 IN 2022</u>
bit     bit     bit       bit     bit		
72 6/24 Remove RHP Garrett Stallings (Triple-A Norfolk)     73 6/24 Add RHP Ignacio Feliz from High-A Aberdeen		
Award Winners	Ejections	
PLAYER AWARD DATE STATS	DATE PERSONNEL UMPIRE REASO	)N

PLAYER	AWARD	DATE	STATS	DATE	PERSONNEL	UMPIRE	REASON
Cade Povich	EL Pitcher OTW	4/24	5.0 IP / 1 H / 0 R / 2 BB / 10 K	4/21	Zach Watson	Willie Traynor	Arguing Called Strike Three
Heston Kjerstad	BAL MiLB Player OTM	April	.284/.392/.612	4/21	Zach Watson	wille frayion	Arguing Galled Strike Three
Cade Povich	EL Pitcher OTW	5/8	5.0 IP / 3 H / 0 R / 1 BB / 10 K	4/21	Kyle Moore	Willie Traynor	Arguing Watson Ejection
Carlos Tavera	EL Pitcher OTW	5/22	5.0 IP / 0 H / 0 R / 2 BB / 5 K	4/23	Kyle Moore	Willie Traynor	Arguing Out Call at First Base
Cade Povich	EL Pitcher OTW	6/12	7.0 IP / 1 H / 0 R / 0 BB / 13 K	E 17	0.1. 14.	1.10.1.1.	
Coby Mayo	EL Player OTW	6/12	10-24 / 3 HR / 8 RBI	5/7	Coby Mayo	Justin Juska	Arguing Balls and Strikes
Coby Mayo	EL Player OTW	6/19	12-26 / 3 HR / 5 RBI				
Coby Mayo	EL Player OTM	June	.340 AVG / 1.178 OPS / 8 HR / 18 RBI				

### COACHING STAFF

Manager -	Kyle	Moore

2023 will be Kyle Moore's second season as the manager of the Baysox, and his 14th within the Orioles' organization. After leading Bowie to a division-best 41-28 through the back half of last season, Moore continues to display consistency at the helm of recent successful teams throughout the Orioles system. Moore led Class-A Delmarva to a minor leaguebest 90 wins as manager in 2019. The Shorebirds were named MiLB.com's Team of the Year and Moore won South Atlantic Manager of the Year honors. Moore's career managerial record sits at 254-216 (540) entering the 2023 season. Prior to his managerial career, Moore also spent three seasons as a player/coach in the Orioles system (2013 Frederick Keys, 2014 Bowie Baysox, 2015 Delmarva Shorebirds). He then took a position as the Shorebirds hitting coach in 2016, before joining the Keys in the same role in 2017. Moore played collegiately at Alabama, before signing with Baltimore as an undrafted free agent in 2010. He currently resides in Sarasota alongside his wife Whitney, and his two daughters, Madilyn and Cameron. Hitting Coach - Sherman Johnson

Sherman Johnson makes his coaching debut, as he joins the Baysox staff as the hitting coach in 2023. Johnson had a brief stint in the major leagues with the Los Angeles Angels back in 2018 and spent parts of nine minor league seasons across the Angels, Reds and Minnesota Twins organizations. Johnson's playing career most recently landed him in independent ball this past season with the Kane County Cougars. Johnson also played two seasons collegiately at Florida State.

#### Pitching Coach - Forrest Herrmann

Forrest Hermann joins the Bowie Baysox coaching staff in his second season with the Orioles organization. He served as the pitching coach of the Aberdeen Iron-Birds during the 2022 season, helping Aberdeen clinch a first-half division title and make it all the way to game three of the South Atlantic League Championship Series. Hermann guided one of the best staffs in the SAL last season, which led the league in strikeouts. Prior to joining the Orioles organization, Hermann spent two seasons as a pitching coach within the Cincinnati Reds organization. Hermann also served as a pitching strategist in 2019 for the Seattle Mariners organization at their facility in Peoria. Hermann also worked with current Orioles' left-hander John Means at P3 Premier Pitching Performance center in Missouri. He pitched for three seasons at the University of Evansville prior to his coaching career. Fundamentals Coach - Tim DeJohn

Tim DeJohn returns to the Baysox in 2023 for a second season as Fundamentals coach. However, DeJohn also received a promotion this season and will also serve as the Minor League Infield Coordinator at all levels. DeJohn has been a part of the Orioles' staff since November 2019. Prior to joining the organization, DeJohn had an extensive background in the college ranks. He served as an assistant coach at the University of Martford the two seasons prior. DeJohn played at Western Connecticut State from 2003-2008.

#### Development Coach - Ryan Goll

Ryan Goll, much like pitching coach Forrest Herrmann, is making a jump from High-A in 2023. Goll serves as the Baysox development coach for his first season in Bowie, after filling the same role for Aberdeen last season. Goll has also been promoted to Offseason Camp Coordinator entering 2023. Goll first served as a Player Development Intern for the Orioles organization in 2020, before joining the minor league staff full-time in 2021. Goll attended the University of Minnesota, where he began as a bullen catcher and Head Student Manager from 2015-2018, before moving on to be a Student Undergraduate Assistant Coach in September of 2018.

# **GAME-BY-GAME**

Date	Time	Орр	Final	WP	LP	SV	Rec	TOG	Att	Stk .	500	Pic (	GB N	Vote I	Date	Time	Орр	Final	WP	LP	SV	Rec Ovr TOG Att Stk .500 Plc GB
4/6	7:10	@HFD	W/8-0	Armbruester	Williams	McDermott	1-0	2:37	5625	+1	+1	T1 +	0.5		6/28	6:35	SOM	L/3-2	Barclay	Povich	Mauricio	0-1 31-39 2:57 2016 -2 -8 T4 1.0
		@HFD		Lucas	Quezada	Hoffman	2-0	2:50	4413	+2	+2	1 +	1.0		6/29	6:35	SOM	L/11-3	Fitts	Van Loon		0-2 31-40 2:58 2683 -3 -9 T5 2.0
4/8	1:10	@HFD	L/6-5	Kitchen	Elliott		2-1	2:49	5706	-1	+1	T2 ′	1.0	10^	6/30	7:05	SOM	W/7-6	McDermott	Sauer	Gomez	1-2 32-40 2:46 1498 +1 -8 T4 2.0
	6:35	AKR		Daniels	Velez	Smith			3504						7/1	6:35	SOM	L/9-5	Watson	Feliz		1-3 32-41 2:51 3314 -1 -9 T4 2.0
	6:35	AKR		McDermott	Leftwich	Hoffman			1144			2 '			7/2	6:35	SOM	L/6-4	Castano	Burch		1-4 32-42 3:01 3643 -2 -10 T5 3.0
/13	6:35	AKR	L/3-2	Williams	Armbruester	Sharpe	3-3	2:36	1322	-1	0	T2 '	1.0		7/3	6:05	SOM	W/5-4	Strowd	Santos		2-4 33-42 2:45 5470 +1 -9 T4 3.0
/14	7:05	AKR	L/7-5	Hanner	Bradish	Smith	3-4	2:36	3885	-2	-1	T4 '	1.0		7/4	6:35	@RIC	L/11-5	Gates	Gillispie		2-5 33-43 2:42 9810 -1 -10 T5 4.0
1/15	6:35	AKR	W/6-2	Povich	Stanley		4-4	2:33	4271	+1	0	T2 <sup>-</sup>	1.0		7/5	6:35	@RIC	L/6-2	Zwack	McDermott		2-6 33-44 2:32 3297 -2 -11 6 5.0
1/16	1:05	AKR	L/4-2	Hanner	Hoffman	Smith	4-5	2:27	3198	-1	-1	5	1.0	10	7/6	6:35	@RIC	L/4-0	Burgos	Tavera		2-7 33-45 2:27 5273 -3 -12 6 6.0
4/18		@ALT		Nicolas	McDermott		4-6	2:06	2474	-2	-2	T5 2	2.0		7/7	6:35	@RIC		Pinto	Black	Pham	3-7 34-45 2:26 4925 +1 -11 6 5.0
4/19	11:00a	@ALT	W/9-3	Gillispie	Meis		5-6	2:35	2637	+1	-1	T3 2	2.0				@RIC		Povich	Murphy		4-7 35-45 2:44 6872 +2 -10 6 4.0
4/20	6:00	@ALT	L/2-1	MacGregor	Loeprich	Toribio	5-7	2:19	3183	-1	-2	тз :	3.0				@RIC		1 011011	marphy		
4/21	6:00	@ALT	L/8-1	Junker	Povich		5-8	2:25	4091	-2	-3	6 3	3.5				AKR					
4/22	4:00	@ALT											F	PPD		7:05						
4/23	1:00	@ALT	L/5-4	Thomas	Strowd		5-9	2:21	3432	-3	-4	6 3	3.5	^	7/15		AKR					
4/25	l1:05a	RIC	L/4-2	Sanchez	Burch	Burgos	5-10	2:20	3573	-4	-5	6 4	4.5			1:05	AKR					
4/26	6:35	RIC	L/9-3	Frisbee	Gillispie		5-11	2:54	1309	-5	-6	6 5	5.5		7/18	6:35	HBG					
4/27	6:35	RIC	L/7-2	Rodriguez	Tate		5-12	2:28	1574	-6	-7	6 6	6.5		7/19	6:35	HBG					
4/28	7:05	RIC											F	PPD	7/20	6:35	HBG					
4/29	5:35	RIC	W/1-0	Povich	Teng	Elliott	6-12	1:33	0	+1	-6	6 5	5.5	7	7/21	7:05	HBG					
4/29		RIC	L/6-4	Sanchez	Stallings	Miller			9172			6 6		7	7/22	6:35	HBG					
4/30		RIC			-									PPD	7/23	1:05	HBG					
	11:05a		L/6-2	Hurter	McDermott		6-14	2:21	5840	-2	-8	6 7					@SOM					
	6:35		L/12-7	Lescher	Tavera				1177				7.5				@SOM					
	6:35		W/12-4	Gillispie	Higginbotham				1306				6.5				@SOM					
5/5			L/7-4	Gipson-Long	Povich	De Jesus			5089			6 7					@SOM					
	6:35		L/10-4	Flores	Stallings	_ 5 00000			9469			6 7		- 1			-					
	1:05		W/7-6	McDermott	Hurter	Charles			2884				7.5				@SOM					
	6:30	@HBG		Rutledge	Roth	Willingham	8-18										@SOM					
5/10		@HBG		Parker	Givens	Ribalta			3858				7.5			6:35	POR					
		-													8/2	12:05	POR					
		@HBG		Povich	Troop	Gillispie			6291						8/3	6:35	POR					
		@HBG		Schaller	Van Loon	Willingham									8/4	7:05	POR					
5/13		@HBG		Cate	Charles				4965					10^	8/5	6:35	POR					
5/14		@HBG		Rutledge	Tavera	Pena			3256						8/6	1:05	POR					
5/16			W/4-3	Charles	Minaya		10-22							!	8/8	6:35	@RIC					
5/17			L/11-2	Sullivan	Povich				1254						8/9	6:35	@RIC					
5/18			L/13-11	-	Van Loon	Garcia	10-24					6 8				6:35	@RIC					
5/19	7:05	ALT	W/4-0	McDermott	Nicolas		11-24	2:27	7883	+1	13	6 8	8.0		8/11		@RIC					
5/20	6:35	ALT	L/6-4	Meis	Roth		11-25	1:43	8094	-1	14	6 8	8.0	6*	8/12		@RIC					
5/21	1:05	ALT	W/5-2	Armbruester	Jones	Charles	12-25	2:32	3137	+1	13	6 7	7.5				@RIC					
5/23	11:05a	@AKR	W/7-2	Povich	Leftwich	Gillispie	13-25	2:20	7997	+2	12	6 7	7.0									
5/24	6:35	@AKR	W/9-0	Stallings	Nikhazy	Van Loon	14-25	2:27	2065	+3	11	6 6	6.5			6:35	ALT					
5/25	6:35	@AKR	L/4-1	Stanley	McDermott	Labaut	14-26	2:05	2202	-1	12	6 7	7.5			6:35	ALT					
5/26	7:05	@AKR	W/3-2	Tavera	Arias	Roth	15-26	2:34	4137	+1	11	6 7	7.0			6:35	ALT					
5/27	7:05	@AKR	W/3-1	Armbruester	Burns		16-26	2:31	5433	+2	10	6 7	7.0		8/18	7:05	ALT					
5/28	6:35	@AKR	L/5-4	Leftwich	Povich	Smith	16-27	2:32	4588	-1	11	6 7	7.0		8/19	6:35	ALT					
5/30	6:35	HBG	W/3-2	Stallings	Cuevas		17-27	2:11	1462	+1	10	6	7.0		8/20	1:05	ALT					
5/31	6:35	HBG	L/3-1	Hernandez	McDermott	Peguero	17-28	2:28	1657	-1	11	68	8.0	1	8/22	6:05	@ERI					
6/1	6:35	HBG	L/6-5	Rutledge	Tavera	Peguero	17-29	2:54	2446	-2	12	6 9	9.0		8/23	6:05	@ERI					
6/2	7:05	HBG	W/3-2	Strowd	Sinclair		18-29	3:14	3184	+1	11	6 8	8.0		8/24		@ERI					
	6:35		L/13-4	Troop	Povich	Javier	18-30								8/25		@ERI					
6/4	1:05	HBG	L/14-10	Alston	Van Loon		18-31	3:07	4288	-2	13	6 1	0.0		8/26		@ERI					
	6:05		W/9-4	McDermott	Hurter		19-31								8/27		@ERI					
6/7		@ERI		Roth	Montero	Gomez	20-31															
6/8		@ERI		Charles	Chentouf		21-31							10			@AKR					
6/9		@ERI		Strowd	Gipson-Long	Gomez	22-31					6 7		ľ			@AKR					
6/10		@ERI		Stallings	Flores	201102	23-31					6 6					@AKR					
6/11		@ERI		Petit	McDermott	Magno	23-32					6 7					@AKR					
6/13			L/5-2 W/7-5	Roth	Zwack	Charles	24-32						7.0 6.0		9/2	7:05	@AKR					
6/14		RIC	L/5-1	Jensen	Givens	Gridiles	24-32					6 7		7	9/3	6:05	@AKR					
6/14 6/14		RIC	L/5-1 L/2-0			Cruz	24-33 24-34					6 7		7	9/5	6:35	NH					
				Teng	Armbruester	Gruz									9/6	6:35	NH					
5/15			W/6-2	Povich	Murphy		25-34					6 6			9/7	6:35	NH					
6/16			W/3-2	Van Loon	Rivera		26-34						6.5	!		7:05	NH					
6/17			W/4-3	Strowd	Cruz		27-34					5 5		10!		6:35	NH					
6/18			L/10-6	Zwack	Tavera		27-35					6 6					NH					
6/20		@ALT		Loeprich	Shortridge	Gomez	28-35					6 6			9/10							
6/21	4:30	@ALT	L/3-2	Meis	Povich	Samaniego	28-36	1:42	0	-1	-8	6	7.5	·			@HBG					
6/21	4:35	@ALT	L/1-0	Cruz	Gillispie	Garcia	28-37	1:37	4113	-2	-9	68	8.0	·			@HBG					
6/22	6:00	@ALT	W/9-8	Van Loon	Sullivan	Strowd	29-37	2:51	5040	+1	-8	6	7.0	2	9/14	6:30	@HBG					
	6:00	@ALT	W/7-6	Loeprich	Thomas		30-37	3:26	4171	+2	-7	6	7.0	10	9/15	7:00	@HBG					
6/23		@ALT	W/15-1	Tavera	Case	Roth	31-37	2:35	4349	+3	-6	6 6	6.0	1	9/16	1:00	@HBG					
6/23 6/24	6:00								0000	4	7	~ .	2 5		0/17	1.00	QUPC					
6/24		@ALT	L/8-4	Junker	Pinto		31-38	2:46	0200	-1	-/	6 6	0.0	P	9/17	1.00	@HBG					