



# MEDIA GUIDE







# TABLE OF CONTENTS

# ORGANIZATION (pg. 3-5)

Front Office Directory	3-5
Contact Information	5

# 2022 DOCK SPIDERS (pg. 7-59)

Manager Zac Charbonneau	7-8
Coaching Staff	8
2022 Dock Spiders Roster	10
Player Bios	11-58

# HISTORY & RECORDS (pg. 60-82)

Fond du Lac Dock Spiders History	61-62
Fond du Lac Baseball History	63-64
2021 in Review	65-66
Season-by-Season Leaders	67
Dock Spider Franchise Records	68-71
Alumni/Awards	72
All-Time Roster	73-75
Year-by-Year Stats	76-80
Dock Spiders in the Playoffs	81-82

## **OPPONENTS (pg. 83-92)**

Northwoods League Overview	84
2022 Opponents	85-92

## TEAM INFORMATION (pg. 93-96)

Herr-Baker Fleld	94-95
Media Information	96

#### MISC. INFO BOXES

Northwoods League Expansion1	5
Northwoods League Pitching Rules20	O
Dock Spiders Complete Games2	2
2021 NWL Batting WAR Top-102	5
Dock Spiders Logos2	7
Dock Spiders Top 2022 Freshman Prospects 29	9
Top 2022 NCAA D1 Freshman Classes30	O
Dock Spiders Multi-Home Run Games3	7
2022 Important Dates39	9
Dock Spiders Alumni in Pro Baseball4	3
Multi-Year Dock Spiders7	5
Northwoods League Champions84	4
Important Numbers9	ô

The 2022 Fond du Lac Dock Spiders Media Guide is a publication of the Fond du Lac Dock Spiders, with all information accurate as of May 30, 2022. The publication was written, researched and edited by Javik Blake with assistance from Jim Misudek. All photographs used throughout this publications are used with permission by the Fond du Lac Dock Spiders. All statistical information has been provided by the Northwoods League, Baseball-Reference and TheBaseballCube. For additional information throughout the 2022 season, please visit dockspiders.com and northwoodsleague.com. Up-to-date biographies on additional players will be provided through a supplemental media guide during the 2022 season at dockspiders.com.

## Rob ZERJAV | Team President



2022 marks Rob's 26th season in Minor League Baseball, all with the Wisconsin Timber Rattlers. A native of Green Bay, Wisconsin, Rob received his bachelor's degree in Marketing from the University of Wisconsin-Whitewater. He began his career with the Timber Rattlers as an unpaid intern before joining the full-time staff as a group sales representative. After two years in group ticket sales, Rob was promoted to Director of Baseball Operations and then to Vice President of Baseball Operations. Following the 2002 season, he was promoted to Team President and General Manager. In 2020, with the uncertainty surrounding Minor League Baseball and the pandemic canceling the season, Rob, along with his business partners Craig Dickman and Brad Raaths, purchased the team and the stadium, creating the first private ownership group in Appleton baseball club history.

Under Rob's leadership, the Timber Rattlers have been recognized multiple times for their achievements. In 2012, the team was named the Fox Valley Small Business of the Year by the Appleton Post-Crescent and received Minor League Baseball's highest achievement for promotional excellence, the Larry MacPhail Award. The team received the Midwest League President's Award in 2005, 2018, and 2019 and was recognized four times – in 2012, 2015, 2016, and 2017 – by the Midwest League for promotional excellence. In 2019, the Timber Rattlers were awarded two Minor League Baseball Golden Bobbleheads for Theme Night of the Year as well as Promotion of the Year. To cap off 2019, the team was named to the inaugural list of Top 50 best employers in all of sports by Front Office Sports, the only Minor League team to do so. From a personal standpoint, Rob was recognized as UW-Whitewater's Outstanding Recent Alumni in 2004 and has been recognized as the Midwest League Executive of the Year three times – in 2007, 2012, and 2018.



Rob was also instrumental in bringing a Northwoods League baseball team to Fond du Lac, Wisconsin, and has served as the Fond du Lac Dock Spiders Team President since their inception in 2017. The team has seen much success in their short existence and was named Entrepreneur of the Year at the Marian University Business and Industry Awards in 2017. The team captured their first league title the next season in only their second year of existence and repeated as league champion in 2020. Rob resides in De Pere, Wisconsin with his wife, Nikki, and their sons Cooper and Davis.

#### CONTACT INFORMATION

Address	
Phone	920-907-9833
Fmail	infn@dncksniders.com



## Jim MISUDEK | General Manager



Jim begins his 16th season in baseball in 2022 after completing 14 years with Major League organizations. Most recently, he spent six seasons as the Senior Manager, Baseball Communications with the Baltimore Orioles. Jim's primary responsibilities included the creation of daily press notes, drafting press releases, producing the club's annual media guide, arranging interviews for players and staff, coordinating press conferences and press box operations, while serving as a primary media contact for the

club in Baltimore, throughout Spring Training, and on team road trips during the season. Prior to joining the Orioles front office, he spent five seasons with the Atlanta Braves as Media Relations Coordinator, one year as an

intern with the Cincinnati Reds media relations department, and two seasons with the Milwaukee Brewers. In 2007, Jim served an intern in the Brewers media relations department and 2008 was spent as a sales representative while assisting with media relations duties. He also assisted Major League Baseball and the Brewers media relations department with their 2008 Postseason appearance.

As a native of Fond du Lac, Wisconsin, graduate of University of Wisconsin-Fond du Lac (Class of 2004), and graduate of the University of Wisconsin-La Crosse, Jim began his baseball career as an intern with the Wisconsin Timber Rattlers in 2006. He resides in Fond du Lac with his wife. Jessica.

## Teague NADOLSKI | Assistant General Manager



Teague is entering his first full season with the Dock Spiders after serving as the team's Stadium Operations Intern in 2019. Prior to the Dock Spiders, Teague worked at International Sports Management as a Senior Account Executive and with the Wisconsin Herd as a Game Day Operations Intern. Originally from Mayville, Wisconsin, Teague graduated from Marian University in 2020 with a degree in Sports & Recreation Management. In his free time, Teague can be found golfing, vacationing, and watching or attending other Wisconsin sporting events. Teague is excited to get back to Fond du Lac and bring the community together for the best entertainment in Fond du Lac!

# Tate TRANEL | Assistant General Manager



Tate entering his first full season after having interned with the Dock Spiders during the 2021 season. Tate graduated from Northern Illinois University in May of 2021 with a degree in Communications and Sports Management. During his time at NIU, Tate was Video Coaching manager for their football team and worked for NIU Media Productions. Recently having moved to Fond du Lac, Tate is excited to get to know the city better, work with companies around the area, and help the community enjoy some baseball!

## Hilary BAUER | Vice President of Marketing



Hilary is in her 10th season with the Timber Rattlers. She is a 2012 graduate of the University of Wisconsin-Oshkosh and started working in baseball during the summer of 2010 as a Marketing Intern with the Wisconsin Rapids Rafters of the Northwoods League. Bauer spent the summer of 2012 as a Corporate Marketing Intern with the Milwaukee Brewers. Hilary oversees the Timber Rattlers fan experience at games along with the marketing, advertising, and social media plans.

# Ryan CUNNIFF | Director of Corporate Partnerships



Ryan is in his 11th season with the Timber Rattlers. He previously worked as the Assistant General Manager, Director of Operations, and Director of Ticket Sales for the Green Bay Blizzard Arena Football Team from 2007-2009. Prior to working in Arena Football, Ryan was the Clubhouse Manager for the Missoula Osprey Baseball Team, a Rookie League affiliate of the Arizona Diamondbacks. Ryan graduated from Saint Norbert College with a degree in Communication and after 4 years of service in the United States Army stationed in Alaska, he and his wife Jennifer moved back to Wisconsin where they currently reside in Kaukauna. Ryan is a native of Great Falls, MT and enjoys playing hockey for the Green Bay Deacons, fishing, playing softball, and spending time with his family and friends.

# Seth MERRILL | Director of Business Development



Seth has been with the Timber Rattlers since February of 2011. In his first seven seasons, he oversaw the group sales department as Director of Group Sales and then moved over to Corporate Partnerships prior to the 2018 season. Originally from New London, Wisconsin, Seth graduated with a Degree in Radio/TV/Film and Business Administration from the University of Wisconsin Oshkosh. While at Oshkosh, Seth took part in the Walt Disney World College Program in Orlando, Florida. Seth currently resides in Neenah with his wife Hilary, son Navin, and daughter Fairyn.

## FRONT OFFICE

President	Rob Zerjav - rzerjav@timberrattlers.com
General Manager	Jim Misudek - jmisudek@dockspiders.com
Assistant General Manager	Teague Nadolski - tnadolski@dockspiders.com
Assistant General Manager	Tate Tranel - ttranel@dockspiders.com
Vice President of Marketing	Hilary Bauer - hbauer@timberrattlers.com
Director of Corporate Partnerships	Ryan Cunniff - rcunniff@timberrattlers.com
Director of Business Development	Seth Merrill - smerrill@timherrattlers.com





## Zac CHARBONNEAU | Manager | 5th Season

**NWL CHAMPIONSHIPS** 

2018, 2020

Born: November 28, 1987 (35 y/o) Hometown: Oak Forest, IL College: Millikin University High School: Oak Forest (IL)

DOCK SPIDERS RECORD

144-117

#7



### **AWARDS & HONORS**

Prospect League Manager of the Year (2016)
All-Skyway Collegiate Conference Second Team (2008)

#### CAREER NOTES

Zac Charbonneau returns as manager for the 2022 Dock Spiders season after spending the 2021 season as the Director of Player Personnel for the organization. 2022 marks his fifth year at the helm of the Dock Spiders, and his sixth with the organization.

Charbonneau originally managed the franchise during its first four seasons from 2017 until 2020, compiling a record of 144-117, along with a 2018 Northwoods League title and a 2020 Wisconsin-Illinois Regional Pod title.

In 2021, Charbonneau was a key figure in putting the Dock Spiders roster together. The roster included 2021 Great Lakes Division Co-MVP Chandler Simpson and Northwoods League All-Star Jackson Loftin. The 2021 season saw the Dock Spiders win 40 games in a year for the first time in franchise history.



While managing the Dock Spiders, Charbonneau led the team to the playoffs in 2018 and 2020, winning a title in both years. During the span, the Dock Spiders never finished below .500, including a 2019 season that saw the team rattle off 22 second half wins en route to a 36-35 final record.

During his tenure, the Dock Spiders are a staggering 5-1 in the playoffs, with the lone loss coming in game two of the 2018 Northwoods League Championship Series against the Duluth Huskies. Charbonneau has also featured 20 future MLB draftees on his roster, including current Miami Marlin Nick Fortes, who became the first Dock Spider to reach MLB and made his debut during the 2021 season.

Before the Dock Spiders, Charbonneau managed the Springfield Sliders of the Prospect League in 2016, winning a league-best 39 games, and taking home the 2016 Prospect League Manager of the Year Award. He also spent three years as the manager of the Des Plaines Patriots in the Metro Collegiate League of Illinois, spent time as a bench coach for the Slippery Rock Sliders and as an assistant for the Kenosha Kingfish in the Northwoods League.



Charbonneau has served as the head coach at Milwaukee Area Technical College since 2019. Previous stops have included serving as a pitching and catching coach at the College of Lake County, an assistant at Roosevelt University and his alma mata, Millikin University.

As a player, Charbonneau was a standout at Oak Forest High School in Oak Forest, Illinois. During his time at Oak Forest, he was a two-time captain of the Bengals. After he graduated high school in 2006, he played at Moraine Valley Community College, where he appeared in 22 games with a .273 average. He then transferred to Prairie State College in Chicago Heights, Illinois, where he served as a captain and was named to the 2008 All-Skyway Collegiate Conference second team and selected as the best defensive catcher in the conferee. His career was cut short due to injuries after transferring to Millikin University, a division three school.

#### MANAGERIAL RECORD

YF	₹.	TEAM	LEAGUE	RECORD	PLAYOFFS
20	)16	Springfield Sliders	Prospect League	39-20 (.661)	Lost, Divisional Series
20	)17	Fond du Lac Dock Spiders	Northwoods League	38-34 (.528)	Missed
20	)18	Fond du Lac Dock Spiders	Northwoods League	39-31 (.557)	NWL Champions
20	)19	Milwaukee Area Tech. Coll.	NJCAA Region 4	19-21-1 (.476)	Lost, Region 4 Tournament
20	)19	Fond du Lac Dock Spiders	Northwoods League	36-35 (.507)	Missed
20	020	Milwaukee Area Tech. Coll.	NJCAA Region 4	6-4 (.600)	N/A, COVID-19
20	020	Fond du Lac Dock Spiders	Northwoods league	31-17 (.645)	WI-IL Pod Champions
20	)21	Milwaukee Area Tech. Coll.	NJCAA Region 4	19-17 (.528)	Lost, Region 4 Tournament
20	)22	Milwaukee Area Tech. Coll.	NJCAA Region 4	34-18-1 (.642)	Lost, Region 4 Tournament
CA	ARE	ER TOTALS (8 SEASONS)		261-197-2 (.567)	2 Titles
DO	OCK	SPIDERS TOTALS (4 SEAS	ONS)	144-117 (.551)	2 Playoff App., 2 Titles



# Daniel BURATTO | Pitching Coach | 1st Season

Daniel Buratto joins the Dock Spiders' coaching staff for his first season. Buratto currently serves as the pitching coach for Santa Barbara City College. Prior to starting his coaching career in 2022, he played for Bowling Green and Santa Barbara, graduating from Bowling Green in 2019. He appeared in 40 games over two years with the Falcons after three years at Santa Barbara. Buratto is a California native, growing up in Goleta, home to UC Santa Barbara.



# Tyler CASERTA | Hitting Coach | 1st Season

Tyler Caserta joins the coaching staff from Santa Barbara City College, where he's in his first year as a hitting coach. He previously served as an assistant with the Santa Barbara Foresters, and enters 2022 with over ten years of coaching experience. A three-year player at Central Connecticut State, he played professionally with the Bridgeport Bluefish of the Atlantic League in 2014 and 2017 and the New Hampshire Wild of the Empire League in 2016.



# 2022 DOCK SPIDERS ROSTER

## PITCHERS (21)

NAME	B/T	НТ	WT	YR	SCHOOL
Kenny CAMPBELL	R/R	6-3	211	R-SR	Connecticut
Dylan CEASE	R/R	5-8	150	FR	Penn State
David DEAN	L/L	6-4	180	FR	Northeastern Oklahoma A&M
Sean DUFFY	R/R	6-4	212	SO	High Point
Reed GALLANT	R/R	6-1	185	SO	Rice
Zachary GAUDREAU	L/L	5-10	175	FR	Northeastern Oklahoma A&M
David HAGAMAN	R/R	6-4	185	FR	West Virginia
Garrett HOUSTON	R/R	6-2	215	R-JR	Georgia-Gwinnett
Rocky KING	R/L	5-10	175	SO	Arkansas-Pine Bluff
Frankie KLEMM	L/L	5-9	175	FR	Indianapolis
Caedon KOTTINGER	R/R	6-0	180	SO	UCLA
Taylor MIDDAUGH	R/R	5-10	220	GR	Marian (WI)
Dominick PARKHURST	R/R	6-1	225	R-JR	Minot State
Andrew POGUE	R/R	6-4	185	SO	Illinois
Davis ROKOSE	L/L	5-11	221	R-S0	Georgia
Christian RUEBECK	R/R	6-0	185	SO	Kansas State
Garner SPOLJARIC	R/R	6-1	190	SO	Embry-Riddle
Stephen SCHISSLER	R/R	5-10	180	SO	Nova Southeastern
Tyler TORNBERG	R/R	6-1	195	R-FR	Rutgers
Luke VAKS	R/R	6-1	195	SO	College of Charleston
Alex VERA	L/L	6-0	175	SO	Illinois
Austin WAGNER	L/L	6-3	230	JR	Mary

## CATCHERS (4)

NAME	B/T	HT	WT	YR	SCHOOL
Anthony FRECHETTE	R/R	6-3	210	SR	George Washington
Cole MESSINA	R/R	6-0	215	FR	South Carolina
Jared PAYNE	R/R	6-0	200	SO	Charleston Southern
Tommy STEVENSON	R/R	6-4	225	SO	Missouri Southern State

## **INFIELDERS (9)**

NAME	B/T	HT	WT	YR	SCHOOL
Garrett CUTTING	R/R	5-11	180	FR	Oregon
Grant HUSSEY	L/R	6-3	220	FR	West Virginia
Jackson LOFTIN	R/R	6-1	195	JR	Oral Roberts
Connor MANTHEY	R/R	6-1	225	JR	Bradley
Luke NOVITSKE	R/R	5-11	180	FR	Cal State East Bay
Alejandro MACARIO	R/R	6-0	205	R-JR	Nova Southeastern
Jackson O'DOWD	L/R	6-2	200	SO	Texas
Andrew RIVAS	L/L	6-0	190	FR	UC Riverside
Cash RUGELY	R/R	6-0	195	JR	Kansas State

## **OUTFIELDERS (7)**

NAME	B/T	HT	WT	YR	SCHOOL
Kemp ALDERMAN	R/R	6-3	245	R-FR	Ole Miss
Kyte McDONALD	R/R	5-10	190	SO	Alvin Community College
Nick MITCHELL	L/R	5-10	180	FR	Western Illinois
Stephen SCHISSLER	R/R	5-10	180	SO	Nova Southeastern
Evan SMITH	L/R	6-2	200	FR	West Virginia
Andrew SOJKA	L/R	6-2	210	JR	Cal State Northridge
Evan STONE	S/R	6-0	180	FR	South Carolina

# **COACHING STAFF**

#	NAME	POSITION		
7	Zac CHARBONNEAU	Manager	5 <sup>th</sup> Season	
34	Daniel BURRATO	Pitching Coach	1st Season	
17	Tyler CASERTA	Hitting Coach	1st Season	



## Kemp ALDERMAN | OF | Ole Miss

HEIGHT WEIGHT

6-3 245

School: Ole Miss (SEC) Born: August 20, 2002 (19 y/o)

Hometown: Decatur, MS High School: Newton County Acad. (MS)



YEAR

R-FR

B/T

#### **AWARDS & HONORS**

Cal Ripken College League Championship Series Most Outstanding Player (2021)

#### **CAREER NOTES**

**OLE MISS:** Split time between DH and the outfield in 2022... Set career-high with four RBI on May 20, 2022 against Texas A&M... Tallied a career-high four hits on May 6, 2022 against Missouri... Ranked 39th out of the Top-50 SEC 2023 Draft prospects by D1Baseball... Tabbed as a 2022 Breakout Player to Watch for Ole Miss by Baseball America... Made eight appearances, two starts during his freshman year... First career home run was a walk-off to finish a comeback win against LSU on April 24, 2021... Named the eighth-best incoming freshman in the SEC, 24th in NCAA by Perfect Game.



Alderman not only has had exit velo's clocked at more than 110 MPH, but he's also been clocked with a mid-90's fastball.

**BETHESDA (CRCL)**: Ranked as the third-best prospect in the Cal Ripken Collegiate League by *Perfect* Game... Named the League Championship Series Most Outstanding Player after going 6-14 with four RBI and a home run... Helped lead the Big Train to CRCL title... Led CRCL in HR (8), RBI (47) and SLG (.681)... Made four appearances on the mound... Tallied a hit in 17 straight games from June 26 to July 26, 2021, hitting .369 (24-69) over the span.

**PREP**: Ranked as the top first-base prospect in Mississippi, second in the nation and the third-best prospect in the state by Perfect Game... 2020 Perfect Game Preseason All-American... Hit above .500 and compiled a sub-three ERA in each of his final three years, including .612 during his sophomore year and a 1.34 ERA during his senior year.

YR.	TEAM	G	AB	R	Н	2B	3B	HR	RBI	SB	BB	K	AVG	OPS
2021	Mississippi	8	16	2	2	0	0	1	1	0	0	11	.125	.438
2021	Bethesda	29	94	23	30	8	1	8	47	4	13	20	.319	1.094
2022	Mississippi	49	160	33	47	14	0	9	36	1	22	40	.294	.944
CARE	ER TOTALS	86	270	58	79	22	1	18	84	5	35	71	.293	.968
NCAA	TOTALS	57	176	35	49	14	0	10	37	1	22	51	.278	.901
CRCL	TOTALS	29	94	23	30	8	1	8	47	4	13	20	.319	1.094

YEAR



# Kenny CAMPBELL | RHP | Connecticut

HEIGHT WEIGHT

6-3 211

School: Connecticut (Big East) Born: February 6, 1998 (24 y/o) Hometown: Brick, NJ

High School: Christian Brothers Acad. (NJ)



B/T

## CAREER NOTES

**CONNECTICUT:** Made only appearance of 2022 on April 19 against UMass, struck out two in an inning of work... Made three appearances in 2021 without allowing a run... Joined the Huskies as a graduate transfer.

**NORTHWOODS LEAGUE:** Appeared in six games out of the bullpen for the Dock Spiders in 2021... All six appearances came after July 15, 2021... Tied for second on the team with three saves... Recorded a season-high five strikeouts in three innings on July 25, 2021 at Lakeshore... Allowed one run over his final four appearances... Made one postseason appearance against Madison, throwing a scoreless inning in Game 2 of the Great Lakes Sub-Divisional Series.

**LAFAYETTE**: Missed all of 2019 and 2020 after getting Tommy John surgery... Made 13 starts in two years before surgery... Went a career-high seven innings on March 3, 2018 against Maryland Eastern Shore, striking out six without allowing a run.

**PREP**: Ranked as the 40th-best right-handed pitcher out of New Jersey by *Perfect Game...* Became the sixth player in Christian Brothers Academy (NJ) history to throw a no-hitter on April 30, 2016... 2015 *Perfect Game* Underclassman All-American.

YR.	TEAM	W-L	ERA	G	GS	CG	SV	IP	Н	R	ER	HR	BB	K
2017	Lafayette	0-4	9.77	12	8	0	0	31.1	57	46	34	2	26	15
2018	Lafayette	1-4	7.00	9	5	0	0	27.0	33	27	21	1	18	16
2019	Lafayette					DID	NOT AP	PEAR - IN	NJURY					
2020	Lafayette	DID NOT APPEAR - INJURY												
2021	Connecticut	0-0	0.00	3	0	0	0	2.0	4	1	0	0	1	3
2021	Fond du Lac	1-1	4.97	6	0	0	3	12.2	16	7	7	2	5	12
2022	Connecticut	0-0	0.00	1	0	0	0	1.0	1	0	0	0	0	2
CARE	R TOTALS	2-9	7.66	31	13	0	3	74.0	111	81	63	5	50	48
NCAA	NCAA TOTALS		8.22	25	13	0	0	61.1	95	74	56	3	45	36
NWL 1	TOTALS	1-1	4.97	6	0	0	3	12.2	16	7	7	2	5	12



# David CRAIG | RHP | College of San Mateo

 HEIGHT
 WEIGHT
 B/T
 YEAR

 6-4
 200
 R/R
 SO

School: College of San Mateo (CCCAA) Born: July 9, 2001 (20 y/o) Hometown: Highlands Ranch, CO High School: Arapahoe (CO)



## **CAREER NOTES**

**COLLEGE OF SAN MATEO**: Made 12 appearances during his first season with the Bulldogs... Did not allow an earned run over his final six appearances... Struck out career-high six batters in career-high four innings, tallied lone save of the year on April 19, 2022 at Canada... Made first career appearances on February 1, 2022 against Solano.

**PREP**: Named the 38th-best right-handed pitcher in Colorado by *Perfect Game...* 2020 *Perfect Game* Preseason All-American selection.

YR. TEAM	W-L	ERA	G	GS	CG	SV	IP	Н	R	ER	HR	BB	K
2022 San Mateo	0-1	1.86	12	0	0	1	19.1	13	11	4	0	17	28
CAREER TOTALS	0-1	1.86	12	0	0	1	19.1	13	11	4	0	17	28



# Josh CULLIVER | RHP | Minnesota

HEIGHT

WEIGHT

B/T

YEAR

6-2

205

R/R

R-SR

School: Minnesota (Big 10) Born: June 7, 1999 (22 y/o) Hometown: Omaha, NE

High School: Creighton Preparatory (NE)



## CAREER NOTES

MINNESOTA: Finished up his fifth season with the Gophers in 2022... Made 21 appearances in 2022, the most he's made in a season since making 23 appearances with Waterloo (NWL) in 2018... Struck out a season-high four on March 8, 2022 against North Dakota State... Named the 45th-best MLB Draft Prospect in the Big 10 prior to the 2020 season by *D1Baseball*... Transitioned to the bullpen in 2020 after he made 13 starts in 2019... Struck out a career-high seven on May 5, 2019 against Ohio State... Threw a career-high six innings on March 24, 2019 at Penn State... Split time between rotation and bullpen during freshman year in 2018.

**STATE COLLEGE (MLB DRAFT)**: Made 15 appearances, two starts for the Spikes in the inaugural MLB Draft League season in 2021.

**BOURNE (CCBL):** Spent the 2019 summer with the Braves in the Cape Cod Baseball League... Made 10 appearances, one start... Tallied a strikeout in eight of 10 appearances.

NORTHWOODS LEAGUE: Appeared in a career-high 23 games for the Waterloo Bucks during the 2018 summer... Selected to the Major League Dreams showcase in La Crosse... One of 14 pitchers to appear in at least 23 games.

**PREP**: Named the second-best right-handed pitcher, fifth-best overall prospect in Nebraska by *Perfect Game...* 2016 and 2017 *Perfect Game* Preseason All-American selection... Named to the 2017 American Legion World Series all tournament team after he helped Omaha Post 1 reach the World Series finals.

YR.	TEAM	W-L	ERA	G	GS	CG	SV	IP	Н	R	ER	HR	BB	K
2018	Minnesota	2-2	3.71	9	4	0	1	26.2	25	13	11	1	11	19
2018	Waterloo	2-4	4.91	23	0	0	0	33.0	35	24	18	2	15	23
2019	Minnesota	3-4	4.64	17	13	0	0	64.0	72	39	33	5	28	51
2019	Bourne	0-3	7.52	10	1	0	0	20.1	28	18	17	3	7	12
2020	Minnesota	0-0	0.00	2	0	0	1	1.0	0	0	0	0	1	2
2021	Minnesota	0-2	6.27	11	1	0	0	18.2	19	17	13	2	11	19
2021	State College	2-2	10.97	15	2	0	0	21.1	32	32	26	3	21	18
2022	Minnesota	2-1	4.87	21	0	0	0	20.1	18	14	11	3	11	20
CAREE	ER TOTALS	11-18	5.65	108	21	0	2	205.1	229	157	129	19	105	164
NCAA	TOTALS	7-9	4.68	60	18	0	2	130.2	134	83	68	11	62	111
MLB D	RAFT TOTALS	2-2	10.97	15	2	0	0	21.1	32	32	26	3	21	18
CCBL	TOTALS	0-3	7.52	10	1	0	0	20.1	28	18	17	3	7	12
NWL T	TOTALS	2-4	4.91	23	0	0	0	33.0	35	24	18	2	15	23



# Garrett CUTTING | 2B/SS | Oregon

HEIGHT WEIGHT

180 5-11

School: Oregon (Pac-12) Born: June 5, 2003 [18 y/o] Hometown: Las Vegas, NV High School: Arbor View (NV)



YEAR

FR

B/T

#### **CAREER NOTES**

**OREGON**: Did not appear in 2022 for the Ducks... Named 53rd-best incoming freshman in Pac-12 by Perfect Game.

WENATCHEE (WCL): Appeared in 35 games for the Apple Sox, one of seven to appear in at least 35 games... Led team with four triples, two behind team record held by current Milwaukee Brewer Keston Hiura... Three of four triples came in three game span from August 4-6, 2021 against Port Angeles and Cowlitz.... Hit only home run on August 10, 2021 at Yakima Valley.

**PREP**: Named the top shortstop, ninth-best prospect from Nevada in the Class of 2021 by *Perfect Game...* Named a 2021 Perfect Game Preseason All-American... Appeared in just four games during final two years due to COVID-19.

**PERSONAL**: One of three Cutting brothers to play college baseball, joining Ben (College of Southern Nevada/Cal State-Bakersfield) and Sid (College of Siskiyous).

YR.	TEAM	G	AB	R	Н	2B	3B	HR	RBI	SB	BB	K	AVG	OPS
2021	Wenatchee	35	113	17	21	4	4	1	13	8	8	53	.186	.575
2022	Oregon						DID	NOT PLA	Υ					
CARE	ER TOTALS	35	113	17	21	4	4	1	13	8	8	53	.186	.575
NCAA	TOTALS	-	-	-	-	-	-	-	-	-	-	-	-	-
WCL.	TOTALS	35	113	17	21	4	4	1	13	8	8	53	.186	.575





## David DEAN | LHP | Northeastern Oklahoma A&M

HEIGHT WEIGHT

185

B/T

YEAR

6-4

L/L

FR

School: NE Oklahoma A&M (NJCAA) Born: November 24, 2002 (19 y/o) Hometown: Owasso, OK High School: Owasso (OK)



## **CAREER NOTES**

NORTHEASTERN OKLAHOMA AGM: Made seven appearances, all starts, for the Golden Norse in 2022... Threw a career-high six innings on March 5, 2022 against Carl Albert State... Struck out a career-high five on February 7, 2022 against Panola in his first career start... Named a top-300 incoming junior college freshman by *Perfect Game*.

**PREP**: Named the second-best left-handed pitcher, 14th-best overall prospect in Oklahoma by *Perfect* Game... Selected as a 2020 Perfect Game Preseason All-American... Combined with teammate Bennett Flanary on March 7, 2020 to throw a combined no-hitter... Played for the Sandlot Scout Team in high school, played with 10 different Division One committed players.

#### CAREER STATISTICS

YR.	TEAM	W-L	ERA	G	GS	CG	SV	IP	Н	R	ER	HR	BB	K
2022	NEO A&M	0-4	8.18	7	7	0	0	22.0	26	28	20	3	14	28
CAREE	R TOTALS	0-4	8.18	7	7	0	0	22.0	26	28	20	3	14	28

## NORTHWOODS LEAGUE EXPANSION

The Northwoods League has expanded a number of times since its inaugural season in 1994. The league has grown to 22 teams for the 2022 season, and includes seven states and one Canadian province. The Dock Spiders joined as an expansion team for the 2017 season along with the Bismark Larks as the 19th and 20th teams in the league. The Kokomo Jackrabbits joined from the Prospect League in 2019 along with the Traverse City Pit Spitters to bring the league to 22 teams. The Dock Spiders have never faced their expansion mates, but are 6-2 against Traverse City and Kokomo.





## Sean DUFFY | RHP | High Point

HEIGHT WEIGHT B/T R/R

212 6-4

School: High Point (Big South) Born: June 29, 2002 (20 y/o) Hometown: Egg Harbor Township, NJ High School: Egg Harbor Township (NJ)



YEAR

SO

#### AWARDS & HONORS

All-Big South Second Team (2022)

#### CAREER NOTES

**HIGH POINT**: Split time as a starter and reliver in 2022... 2022 All-Big South Second Team selection... Used for multiple innings in 18 of 22 appearances... Threw a career-high 5.1 innings, tied career-high with five strikeouts in a start against Presbyterian on May 19, 2022... Struck out a career-high five hitters at Kentucky on March 12, 2022... Allowed two earned runs or less in his first 15 appearances... Earned first collegiate save on March 5, 2022 against College of Charleston after three shutout innings in relief... Spent his first year primarily out of the bullpen for the Panthers... Appeared in nine games, made one start, threw a total of 12.1 innings in 2021... Made first career collegiate start against Elon on April 6, 2021, lasting 1.2 innings with two strikeouts while throwing 45 pitches.... Threw a season-high 2.1 innings against USC Upstate on May 8, 2021.



In his first 15 appearances of 2022, Duffy didn't allow more than two earned runs, including seven scoreless appearances.

PREP: Ranked as the ninth-best right-handed pitcher and the 16th-best prospect out of New Jersey in the Class of 2020 by *Perfect Game...* Appeared in the "Last Dance World Series" for Egg Harbor Township (NJ), a final tournament for graduating New Jersey seniors in the class of 2020, threw four innings of no-hit ball in his final appearance... Committed to High Point as a junior over La Salle, Rutgers and Penn State... One of four teammates to play Division 1 baseball; Jordan Sweeney (Rutgers, Big 10), Robbie Petracci (Old Dominion, C-USA), Corey Kessley (Hartford, American East) and Bobby Baxter (Columbia, lvy).

YR.	TEAM	W-L	ERA	G	GS	CG	SV	IP	Н	R	ER	HR	BB	K
2021	High Point	1-0	8.03	9	1	0	0	12.1	13	13	11	2	14	13
2022	High Point	4-2	2.59	22	6	0	2	59.0	48	22	17	3	29	54
CARE	ER TOTALS	5-2	3.53	31	7	0	2	71.1	61	35	28	5	43	67





## Anthony FRECHETTE | C | George Washington

HEIGHT

WEIGHT

B/T

YEAR

6-3

210

R/R

SR

School: George Washington (Atlantic 10) Born: April 23, 2000 (21 y/o) Hometown: West Chester, PA

High School: Salesianum School (PA)



#### CAREER NOTES

GEORGE WASHINGTON: Appeared in all but one game for Colonials in 2022... Tallied career-highs in home runs [2], RBI (25) and average (.291) in 2022... Smashed a careerhigh four hits against Dayton on April 10, 2022... Led all Atlantic-10 catchers in 2021 with 41 starts... One of the hardest Colonials to strikeout, led all starters with an eight percent strikeout rate in 2021... Led the Colonials with six sacrifice bunts... Hit first career home run on April 10, 2021 against William & Mary... Started 26 of the final 34 games behind the plate during freshman year after becoming the starter.



In four years at George Washington, Frechette has made 141 appearances behind the plate, including 90 in the last two.

WAREHAM (CCBL): Appeared in eight games for the Gatemen, including four starts behind the plate in 2021... Tallied a career-high three RBI on July 20, 2021 against Hyannis... Collected a hit in four of his eight games, tallied an RBI in three... Played alongside teammate Cade Fergus.

PREP: Named the 12th-best catcher and a top-100 prospect out of Pennsylvania by Perfect Game... 2017 and 2018 Perfect Game Preseason All-American selection.

YR.	TEAM	G	AB	R	Н	2B	3B	HR	RBI	SB	BB	K	AVG	OPS
2019	George Washington	38	117	18	32	7	0	1	12	1	14	20	.274	.722
2020	George Washington	14	37	0	5	1	0	0	0	1	2	10	.135	.382
2021	George Washington	41	127	30	33	5	0	1	19	1	17	13	.260	.665
2021	Wareham	8	29	4	7	1	0	0	6	0	2	6	.241	.566
2022	George Washington	51	189	27	55	12	0	2	25	1	31	36	.291	.777
CARE	ER TOTALS	152	499	79	132	26	0	4	62	4	66	85	.265	.695
NCAA	TOTALS	144	470	75	125	25	0	4	56	4	64	79	.266	.703
CCBL	TOTALS	8	29	4	7	1	0	0	6	0	2	6	.241	.566



# Reed GALLANT | RHP | Rice

HEIGHT WEIGHT B/T YEAR

6-1 185 R/R S0

School: Rice (Conference USA) Born: November 27, 2001 (20 y/o) Hometown: Flower Mound, TX High School: Marcus (TX)



#### **CAREER NOTES**

RICE: Made 12 relief appearances for the Owls in 2022... During 2022, made appearances against nationally ranked Texas and Texas Tech... Appeared in 11 games, made one start during his freshman year... Threw a season high five innings in his first collegiate appearance against Houston Baptist on February 22, 2021.. Made first career start on March 7, 2021 against Texas State... Started career with a 10.1 inning scoreless streak... Named the 15th-best incoming freshman in Conference USA by *Perfect Game*.

**PREP**: Ranked as the 20th-best right-handed pitcher, 47th-best overall prospect out of Texas by *Perfect Game...* 2020 *Perfect Game* Preseason All-American.

YR.	TEAM	W-L	ERA	G	GS	CG	SV	IP	Н	R	ER	HR	ВВ	K
2021	Rice	2-1	6.49	11	1	0	1	26.1	28	25	19	1	16	17
2022	Rice	0-1	13.09	12	0	0	0	11.0	13	16	16	3	11	7
CARE	FR TOTAL S	2-2	8 44	23	1	n	1	371	41	//1	35	1	27	24



Gallant has worked almost exclusively out of the bullpen for the Owls. He's made one start during his two years with the program. (Maria Lysaker/Rice Athletics)

**2022 OPPONENTS** 





## Zachary GAUDREAU | LHP | Northeastern Okla. A&M

HEIGHT

WEIGHT

B/T

YEAR

5-10

**170** 

R/L

FR

School: NE Oklahoma A&M (NJCAA) Born: July 22, 2003 (18 y/o) Hometown: Longueil, Quebec, Canada



#### AWARDS & HONORS

NJCAA All-Region Two Honorable Mention (2022)

#### **CAREER NOTES**

NORTHEASTERN OKLAHOMA AGM: Made 13 appearances in relief for the Golden Norse during 2022, topped out at 93 MPH with his fastball... All-Region Two Honorable Mention... One of four Quebecois on the team, alongside Gabriel Archambault (Laval), Antony Gllber (Quebec City) and Emile Boies (Levis)... Earned first career save on April 21, 2022 against Connors State... Tossed a career-high 4.1 innings on March 26, 2022 against Eastern Oklahoma State... Struck out a career-high six batters in 3.2 innings during his first collegiate appearance on February 28, 2022 against Metropolitan... One of 26 Quebecois currently playing in Division One of the NJCAA.

PREP: Played in the Ligue de Baseball Junior Elite (LBJEQ) for Académie de Baseball du Canada U16.

YR. TEAM	W-L	ERA	G	GS	CG	SV	IP	Н	R	ER	HR	BB	K
2022 NEO A&	И 3-0	3.68	13	0	0	1	29.1	28	24	12	2	27	35
CAREER TOTAL	3-0	3 68	12	n	n	1	201	28	2/	12	2	27	35



# David HAGAMAN | RHP | West Virginia

 HEIGHT
 WEIGHT
 B/T
 YEAR

 6-4
 185
 R/R
 FR

School: West Virginia (Big 12) Born: April 16, 2003 (19 y/o) Hometown: Egg Harbor City, NJ High School: Holy Spirit (NJ)



#### CAREER NOTES

**WEST VIRGINIA**: Did not appear in 2022...Tabbed as the 58th-best incoming freshman in the Big 12 by *Perfect Game* along with five other Mountaineer teammates.

PITTSFIELD (FCBL): Appeared in seven games, made three starts for the Colonials... Struck out 23 and held a 1.61 ERA in 22.1 innings... Held the sixth-best ERA out of all Futures Collegiate Baseball League pitchers with at least 20 IP... Threw a season-high six innings against Brockton on July 24, 2021... Made starts in each of his final three appearances of the season.

**PREP**: Ranked as the seventh-best right handed pitcher, 20th-best overall prospect in New Jersey by *Perfect Game*... 2021 *Perfect Game* Preseason All-American... Struck out 81 batters in 48.2 innings as a senior... Started his high school career as the starting shortstop and number three hitter at Cedar Creek High School (NJ) while also appearing on the mound.

#### CAREER STATISTICS

YR.	TEAM	W-L	ERA	G	GS	CG	SV	IP	Н	R	ER	HR	BB	K
2021	Pittsfield	1-0	1.61	7	3	0	0	22.1	17	5	4	1	10	23
2022	West Virginia						DID N	IOT APPE	AR					
CARE	ER TOTALS	1-0	1.61	7	3	0	0	22.1	17	5	4	1	10	23
NCAA	TOTALS	0-0	-	-	-	-	-	-	-	-	-	-	-	-
FCBL	TOTALS	1-0	1.61	7	3	0	0	22.1	17	5	4	1	10	23

## NORTHWOODS LEAGUE PITCHING RULES

A pitcher cannot begin a new inning after throwing 100 pitches or more, cannot face a new batter after throwing 110 pitches or more, and in the event a starting pitcher has not allowed a hit, he will not be allowed to begin a new inning after throwing 120 pitches or more. If a pitcher throws 100 or more pitches, he must have five full days of rest prior to his next appearance in a game. Between 85-99 pitches, he must have four full days of rest prior to making an appearance in a game. If 50 pitches or more, he must have two full days of rest prior to making an appearance in a game as a pitcher. If a pitcher throws 35 or more pitches in one inning, he will not be allowed to return for the next inning or the remainder of the game. A pitcher also cannot make appearances in more than two consecutive days.



**2022 OPPONENTS** 





## Garrett HOUSTON | RHP | Georgia-Gwinnett

HEIGHT WEIGHT

------

B/T

YEAR

6-3

180

L/R

R-JR

School: Georgia-Gwinnett (CAC) Born: September 25, 1998 (23 y/o) Hometown: Macon, GA

High School: Tattnall Square Acad. (GA)



## AWARDS & HONORS

All-Coastal Plain League First Team (2021)
All-State First Team Closer (2019)

## CAREER NOTES

**LEXINGTON COUNTY (CPL):** Appeared in 14 games out of the bullpen for the Blowfish in the Coastal Plain League... Selected to the All-Coastal Plain League First Team alongside teammate Dalton Mims... Led the CPL with nine saves... Struck out at least one batter in every appearance, extending his streak to 39 straight appearances with a strikeout... Tallied eight scoreless appearances.

**GEORGIA COLLEGE:** Nicknamed "Turtle Man"... Made 10 appearances, one start with the Bobcats in 2021... Struck out a career-high six in 3.1 innings on April 20, 2021 at Francis Marion... Made first career start on March 20, 2021 against 16th-ranked Columbus State... Struck out a batter in all 10 appearances.

**GORDON STATE**: Spent two seasons with the Highlanders... Selected as the closer for the 2019 All-State First Team... Struck out 50 batters in just 32.2 innings during the 2019 season... Allowed one earned run in 18.1 innings to start the year... Tallied at least one strikeout in his final 15 appearances of the year... Made 13 appearances during his freshman year in 2018.

**WAYNESBORO** (VALLEY): Made one appearances for the Generals during the 2018 season in the Valley League... Made lone appearance on July 27, 2018 against Covington.

**PREP**: Named the 50th-best right-handed pitcher in Georgia by *Perfect Game...* 2017 *Perfect Game* Preseason All-American selection... Lettered in football and baseball at Tattnall Square Academy (GA).

YR.	TEAM	W-L	ERA	G	GS	CG	SV	IP	Н	R	ER	HR	BB	K
2018	Gordon State	2-3	5.01	13	1	0	0	23.1	27	13	13	1	17	20
2018	Waynesboro	0-0	9.00	1	0	0	0	1.0	2	1	1	0	0	2
2019	Gordon State	4-1	1.93	23	0	0	6	32.2	28	12	7	2	22	50
2021	Georgia College	e 1-1	5.51	10	1	0	1	16.1	22	17	10	1	17	22
2021	Lexington County	/ 0-1	2.20	14	0	0	9	16.1	12	4	4	1	7	16
CARE	ER TOTALS	7-6	3.51	61	2	0	16	89.2	91	47	35	5	63	110
CPL T	TOTALS	0-1	2.20	14	0	0	9	16.1	12	4	4	1	7	16
NCAA	TOTALS	1-1	5.51	10	1	0	1	16.1	22	17	10	1	17	22
NJCA	A TOTALS	6-4	3.21	36	1	0	6	56.0	55	25	20	3	39	70
VALL	EY TOTALS	0-0	9.00	1	0	0	0	1.0	2	1	1	0	0	2



## Grant HUSSEY | 1B/UTL | West Virginia

HEIGHT WEIGHT B/T YEAR


6-3 220 L/R FR

School: West Virginia (Big 12) Born: June 16, 2003 (18 y/o) Hometown: Washington, WV High School: Parkersburg South (WV)



## **CAREER NOTES**

WEST VIRGINIA: Seventh-most valuable Big 12 freshman by *Driveline* cWAR... Led all Big 12 freshman with 10 home runs... Tallied two multi-home run games against Youngstown State on March 25, 2022 and at Kansas on April 29, 2022... Hit his first career walk-off on March 8, 2022 against Rider with a double... Recorded his first collegiate hit with a grand slam against #16 Central Michigan on Opening Day 2022, recorded a career-high four RBI... Selected as the 2022 *Perfect Game* Big 12 Preseason Freshman of the Year... Ranked nationally as the 46th-best first-baseman by *D1Baseball*... Named the second-best incoming Big 12 freshman by *Perfect Game*.



Manager Zac Charbonneau described Hussey as having "light tower power" during a Horicon Bank preseason event.

**WEST VIRGINIA (MLB DRAFT)**: Appeared in 31 games for the Black Bears during the inaugural MLB Draft League season in 2021... Second on team, 10th in league with 25 RBI... Played alongside four Mountaineer teammates.

**PREP**: Ranked as the top prospect in West Virginia, top-ranked first baseman in country by *Perfect Game* in the Class of 2021... 2021 *Perfect Game* Preseason All-American... Named 2021 *USA Today* West Virginia Player of the Year... Spent 2020 playing with Dirtbags Skrap Pak out of North Carolina, team included 25 D1 commits... Committed to West Virginia after freshman year.

YR.	TEAM	G	AB	R	Н	2B	3B	HR	RBI	SB	BB	K	AVG	OPS
2021	WV Black Bears	31	112	25	31	8	2	8	25	0	20	56	.277	.998
2022	West Virginia	52	169	32	41	10	0	10	34	1	29	67	.243	.858
CARE	ER TOTALS	83	281	57	72	18	2	18	59	1	49	123	.256	.914
NCAA	TOTALS	52	169	32	41	10	0	10	34	1	29	67	.243	.858
MLBI	DRAFT TOTALS	31	112	25	31	8	2	8	25	0	20	56	.277	.998



# Rocky KING | LHP | Arkansas-Pine Bluff

неібнт wеібнт **5-10 175** 

R/L

B/T

SO

YEAR

School: Arkansas Pine-Bluff (SWAC) Born: November 27, 2001 (20 y/o) Hometown: Buckeye, AZ High School: Verrado (AZ)



## CAREER NOTES

ARKANSAS-PINE BLUFF: Spent 2022 exclusively as a reliver after splitting time between the rotation and bullpen during 2020 and 2021... Threw a season-high five innings in relief on May 12, 2022 against Alcorn State... Combined with three other Golden Lion pitchers on April 29, 2022 to no-hit Memphis in a 2-0 win... Threw a complete game shutout in his first home start against Lane College on February 22, 2020, set a career-high with nine innings pitched and eight strikeouts.

**PREP**: Played for his dad, Rocky King Sr., at Verrado High School (AZ) alongside his brother, Jake... Two-way player in high school, starring on the mound with a 2.45 ERA in 54 innings and a .318 average during his senior year... Played football for Verrado (AZ).

**PERSONAL:** Brother, Jake, is currently a freshman outfielder and left-handed pitcher with Northern Colorado.

YR.	TEAM	W-L	ERA	G	GS	CG	SV	IP	Н	R	ER	HR	BB	K
2020	ArkPine Bluff	1-2	8.02	5	4	1	0	21.1	26	20	19	1	9	15
2021	ArkPine Bluff	0-1	15.09	12	1	0	0	11.1	19	21	19	4	11	3
2022	ArkPine Bluff	1-1	7.45	24	0	0	1	38.2	40	34	32	3	26	25
CARE	ER TOTALS	2-4	8.83	41	5	1	1	71.1	85	75	70	8	46	43

DOCK SPII	DERS COMPLETE GAMES
July 26, 2021 August 18, 2018	Ryan Ament (LHP) @ Green Bay*Austin Sachen (LHP) vs. Madison*Connor Cook (RHP) vs. Duluth^ Peyton Sanderlin (RHP) vs. Wisconsin
July 18, 2018	Jon Young (RHP) vs. Rockford Zack Kesterson (RHP) vs. Battle Creek

<sup>\* 7-</sup>Inning Game // ^ Playoff Game



# Frankie KLEMM | LHP | Indianapolis

HEIGHT WEIGHT B/T YEAR
5-9 175 L/L JR

School: University of Indianapolis (GLVC) Born: March 9, 2001 (21 y/o) Hometown: Darien, IL

High School: Hinsdale South (IL)



#### AWARDS & HONORS

NJCAA All-Region Four First Team (2022)
All-North Central Community College Conference (2021)

#### **CAREER NOTES**

**DUPAGE:** Committed to the University of Indianapolis (NCAA Division Two) for the 2022/23 year after two years at the College of DuPage... Over 19 career starts at DuPage, allowed two runs or fewer in 13 starts... NJCAA All-Region Four First Team selection in 2022, one of three Chaparrals to be named to the All-Region First Team... Made nine starts for the Chaparrals in 2022, including seven inning complete games on April 23, 2022 against Rock Valley and May 2, 2022 against Milwaukee Area Tech... Ranked in the top-15 among Region Four pitchers in ERA (3.86) and complete games (2)... All-North Central Community College Conference selection in 2021 after 71 strikeouts in 58 innings... Fourth in Region Four with four complete games... Struck out a career-high 10 on April 3, 2021 at Harper, matched it against Elgin on May 4, 2021 in seven innings.

ST. AMBROSE: Spent 2020 as a member of the Fighting Bees in the Chicagoland Collegiate Athletic Conference (NAIA)... Made three appearances, one start... Made first career start on February 23, 2020 at Bendictine... Made first collegiate appearance on February 17, 2020 at nationally-ranked Indiana-Southeast, struck out one in 2.2 innings.

PREP: Won conference title in 2019 with Hinsdale South... All-conference golf selection during the 2018 season... Played travel baseball for Canes Baseball Illinois, which has produced major league players such as Curtis Granderson and Zach Plesac.

YR.	TEAM	W-L	ERA	G	GS	CG	SV	IP	Н	R	ER	HR	BB	K
2020	St. Ambrose	0-1	7.00	3	1	0	0	9.0	7	8	7	1	5	3
2021	DuPage	6-3	4.81	15	10	4	0	58.0	53	41	31	1	30	71
2022	DuPage	5-4	3.86	12	9	2	0	51.1	57	33	22	0	28	42
CARE	ER TOTALS	11-8	4.56	30	20	6	0	118.1	117	82	60	2	63	116
NJCA	A TOTALS	11-7	4.36	27	19	6	0	109.1	110	74	53	1	58	113
NAIA	TOTALS	0-1	7.00	3	1	0	0	9.0	7	8	7	1	5	3

YEAR



# Caedon KOTTINGER | RHP | UCLA

HEIGHT WEIGHT B/T

6-0 180 R/R S0

School: UCLA (Pac 12) Born: July 13, 2002 (19 y/o) Hometown: Reno, NV High School: Reno (NV)



## CAREER NOTES

**UCLA**: Made two appearance for the Bruins in his first season... Threw a scoreless inning on May 17, 2022 at UC Irvine in his first NCAA appearance.

**COLLEGE OF SAN MATEO**: Made three appearances, all in relief, for the Bulldgos in 2021... Threw a career-high 1.2 innings on April 24, 2021 against Ohlone... Set career-high with two strikeouts on April 17, 2021 against Canada.

**PREP**: One of five Reno (NV) 2020 seniors to play Division One baseball, including Gunner Gouldsmith (Washington State), Skylar Hales (Santa Clara), Lane Oliphant (San Francisco) and Coleman Schmidt (St. Mary's)... 2019 Northern Nevada Pitcher of the Year, All-Nevada selection.

YR.	TEAM	W-L	ERA	G	GS	CG	SV	IP	Н	R	ER	HR	BB	K
2021	San Mateo	0-1	7.36	3	0	0	0	3.2	4	5	3	3	2	4
2022	UCLA	0-0	18.00	2	1	0	0	2.0	5	4	4	0	2	0
CARE	ER TOTALS	0-1	11.11	5	1	0	0	5.2	9	9	7	3	4	4
NCAA	TOTALS	0-0	18.00	2	1	0	0	2.0	5	4	4	0	2	0
CCCA	A TOTALS	0-1	7.36	3	0	0	0	3.2	4	5	3	3	2	4



# Jackson LOFTIN | SS | Oral Roberts

HEIGHT WEIGHT B/T YEAR R/R 195 JR 6-1

School: Oral Roberst (Summit) Born: May 4, 2000 (22 y/o) Hometown: Spring, TX High School: Klein Collins (TX)



#### **AWARDS & HONORS**

#### **DOCK SPIDER RECORDS**

All-Summit League First Team (2022) Northwoods League Postseason All-Star (2021) Northwoods League Mid-Season All-Star (2021)

Most RBI in a Season (52, 2021) Most Walks in a Season (38, 2021)

#### CAREER NOTES

ORAL ROBERTS: 2022 All-Summit League First Team selection in his first year with the Golden Eagles... One of nine Golden Eagles to earn All-Summit League honors... Third-most valuable hitter in the Summit League, worth 2.59 cWAR by *Driveline*... Top-five in 10 different Summit League categories, including average (.347), slugging percentage (.585), OBP (.445), OPS (1.030), runs scored (55), hits (67), RBI [49], home runs (10), walks (32) and stolen bases (23)... Tallied multiple hits in 22 of 53 starts... Named Summit League Male Athlete of the Month for April after hitting .421 with two home runs, eight doubles and 16 RBI over the month... Set career-high with four hits, tied career-high with five RBI on August 29, 2022 at Northern Colorado... Tallied seven straight multi-hit games from April 16 to April 29, 2022... Named Summit League Player of the Week on March 7, 2022 after going 11-22 with 3 HR and 9 RBI... Joined the Golden Eagles in the fall of 2021 as a transfer... Named the second-best 2022 MLB Draft prospect in the Summit League by D1 Baseball.

NORTHWOODS: Named 2021 Northwoods League Mid-Season and Postseason All Star... Stole 49 bases, second in team history... Most valuable hitter in the Northwoods League with 4.54 WAR... Combined with Chandler Simpson to steal 104 bases, more than 11 of the 22 teams in the NWL... Part of a Dock Spiders team that stole a league-record 235 bases... Stole season-high five bases on August 6, 2021 against Madison... Tallied a stolen base in 33 games, stole multiple in 13... Set franchise record for most RBI in a season with 52, most walks with 38... Set career-high with five RBI, became the seventh different Dock Spider to homer twice in a game on July 7, 2021 at Madison... Invited to 2021 Major League Dreams Showcase in La Crosse... Tallied two hits in the 2021 NWL All-Star Game in Mankato... Spent the 2020 season with the Mandan Flickertails in the NWL, behind Chris Monroe (59) and Matt North Dakota Pod.



Loftin's 52 RBI last year was third in the Higgins (52).


**SAM HOUSTON STATE**: Appeared in 76 games for the Bearkats over three years, started in 46... Started career-high 30 games during freshman year at shortstop.



**PREP**: Ranked as the 41st best shortstop out of Texas in the Class of 2018 by *Perfect Game...* Named to the *Perfect Game/Rawlings Sports* All-Texas Region team.

#### **CAREER STATISTICS**

YR.	TEAM	G	AB	R	Н	2B	3B	HR	RBI	SB	BB	K	AVG	OPS
2019	Sam Houston	St 39	92	12	26	3	0	1	13	5	12	17	.283	.722
2020	Sam Houston	St 7	16	2	2	0	0	0	0	0	0	2	.125	.388
2020	Mandan	31	110	22	27	7	1	2	14	14	17	28	.245	.762
2021	Sam Houston	St 30	77	7	11	1	0	1	4	3	7	14	.143	.409
2021	Fond du Lac	55	184	45	57	11	1	6	52	49	38	35	.310	.917
2022	Oral Roberts	53	193	55	67	12	2	10	49	23	32	32	.347	1.030
CARE	ER TOTALS	215	672	143	190	34	4	20	132	94	106	128	.283	.830
NCAA	TOTALS	129	378	76	106	16	2	12	66	31	51	65	.280	.805
		86	294	67	84	18	2	8	66	63	55	63	.286	.860



In Loftin's first year with the Golden Eagles, he was part of two different upsets over Big 12 teams, including a 12-inning upset of #2 Oklahoma State.

# 2021 NWL BATTING WAR TOP 10

Jackson Loftin (FDL)	4.54
Otto Kemp (STC)	4.35
Mike Boeve (DUL)	4.30
Mario Camilletti (TVC)	4.16
Alex ladisernia (MAD)	4.09
Ronald Sweeny III (LAC)	
Matthew Higgins (MAN)	
Chandler Simpson (FDL)	
Justin Janas (KEN)	
McKay Barney (KEN)	



# Alejandro MACARIO | 1B | Nova Southeastern

HEIGHT

WEIGHT

B/T

YEAR

6-0

205

R/R

R-JR

School: Nova Southeastern (Sunshine State) Born: April 6, 2000 (22 y/o) Hometown: Weston, FL

High School: Archbishop McCarthy (FL)



#### CAREER NOTES

NOVA SOUTHEASTERN: Appeared in a career-high 32 games for the Sharks in 2022... Drew a walk in 18% of his plate appearances to lead all Sharks hitters with over 100 plate appearances... Drew a walk in 16 of 32 appearances... Tallied first career home run on February 18, 2022 against Felician... Collected a career-high four walks on April 7, 2021 at Palm Beach Atlantic... Transferred after one year at Hillsborough.

NORTHWOODS LEAGUE: Spent 2021 with the Eau Claire Express... Appeared in 57 games, one of three Express players to appear in at least 55 games... Drew a team-high 46 walks, sixth-best in the Northwoods League... Led Express with 18 stolen bases... Drove in a career-high five runs on August 1, 2021 against La Crosse... Set career-high with three hits on May 31, 2021 against Rochester... Appeared in 21 games for the Wisconsin Woodchucks in 2020, now named the Wausau Woodchucks in the Wisconsin-Illinois Pod... Only Woodchucks player with over 90 plate appearances to tally more walks [23] than strikeouts (20).



During his career, Macario owns an 18% walk rate, with almost as many career walks (131) as strikeouts (139).

**HILLSBOROUGH:** Appeared in 13 games during the COVID-shortened 2020 season... Collected first collegiate hit on February 1, 2020 against Seminole State... Transferred to Hillsborugh after a year at Tampa.

**POMPANO BEACH (SFCL)**: Appeared in 38 games for the Clippers during the 2019 South Florida Collegiate League season... Set season-high with three RBI in a 3-4 day on July 7, 2019 against Palm beach... Collected first multi-hit game on June 1, 2019 against Boca Raton.

TAMPA: Did not appear in only season with the Spartans.

**PREP**: Named the 34th-best third baseman in Florida by *Perfect Game*.. 2018 *Perfect Game* Preseason All-American selection... Won four Florida state championships during high school, including a 2017 team that finished as the second ranked team in the country by *USA Today*... Played two years of Soccer at Archbishop McCarthy (FL).

## **CAREER STATISTICS**

YR.	TEAM	G	AB	R	Н	2B	3B	HR	RBI	SB	BB	K	AVG	OPS
2019	Tampa						DID N	IOT PLA	Y					
2019	Pompano Bead	ch 38	116	17	29	4	0	0	18	5	21	26	.250	.644
2020	Hillsborough	13	36	6	8	1	1	0	6	3	3	11	.222	.639
2020	Wisconsin	21	67	15	19	3	1	0	14	6	23	20	.284	.848
2021	Nova Southeaste	rn 22	59	15	18	5	1	0	7	7	16	15	.305	.891
2021	Eau Claire	57	196	26	44	9	0	0	28	18	46	44	.225	.651
2022	Nova Southeaste	rn 32	92	23	26	3	2	3	15	4	22	23	.283	.880
CARE	ER TOTALS	183	566	102	144	25	5	3	88	43	131	139	.254	.733
NCAA	TOTALS	54	151	38	44	8	3	3	22	11	38	38	.291	.885
NWL:	TOTALS	78	263	41	63	12	1	0	42	24	69	64	.240	.704
SFCL	TOTALS	38	116	17	29	4	0	0	18	5	21	26	.250	.644
NJCA	A TOTALS	13	36	6	8	1	1	0	6	3	3	11	.222	.639

# DOCK SPIDERS LOGOS



Primary Logo (2017 - Pres.)



Secondary Logo (2017 - Pres.)



Cap Logo (2017 - Pres.)



Secondary Logo (2017 - Pres.)



Tertiary Logo (2017 - Pres.)



## Connor MANTHEY | UTL | Bradley

HEIGHT WEIGHT

6-1 225

School: Bradley (Missouri Valley) Born: September 18, 1999 (22 y/o) Hometown: Columbus, WI High School: Columbus (WI)



YEAR

JR

B/T

R/R

## **CAREER NOTES**

**BRADLEY**: Appeared in a career high 41 games for the Braves in 2022, split time between third-base, first-base, rightfield and designated hitter... Set career-high with five RBI, hit first collegiate home run since 2019 on March 25, 2022 at Tennessee Tech... Prior to 2022, had appeared in just 34 games for the Braves.

NORTHWOODS LEAGUE: Appeared in 54 games with the Dock Spiders during the 2021 season, seventhmost in a single season in team history... Tied for team lead in doubles (11) with Jackson Loftin... Tallied season-high three doubles at Lakeshore on June 3, 2021... Collected a season-high four RBI against Green Bay on Opening Day... Played for the Rockford Rivets in the 2020 Wisconsin-Illinois Pod.

**HANNIBAL (PL)**: Appeared in 41 games for the Hoots in the Prospect League, one of six players to appear in 40-plus games... Tallied a hit in seven of his first 11 games, including a season-high two hits on June 9, 2019 against Quincy.

**PREP**: Named the sixth-best catching prospect and 29th-best overall prospect in Wisconsin by *Perfect Game* for the Class of 2018... Was a starting linebacker on Columbus' football team (WI), earned All-Region honors... One of two players in Columbus High School history to play Division 1 baseball (Randon Dauman, St. Louis).

YR.	TEAM	G	AB	R	Н	2B	3B	HR	RBI	SB	BB	K	AVG	OPS
2019	Bradley	16	31	4	8	0	0	1	3	0	3	14	.258	.678
2019	Hannibal	41	117	24	22	3	0	4	9	1	33	48	.188	.695
2020	Bradley	3	4	2	1	1	0	0	2	0	3	2	.250	1.071
2020	Rockford	12	33	1	8	1	0	0	5	0	10	15	.242	.705
2021	Bradley	15	33	4	7	1	0	0	8	0	5	12	.212	.592
2021	Fond du Lac	54	172	27	43	11	1	1	22	5	32	51	.250	.720
2022	Bradley	41	135	18	35	8	1	6	29	0	17	39	.259	.813
CARE	ER TOTALS	182	525	80	124	25	2	12	78	6	103	181	.236	.731
NCAA	TOTALS	75	203	28	51	10	1	7	42	0	28	67	.251	.764
NWL.	TOTALS	54	172	27	43	11	1	1	22	5	32	51	.250	.720
PL TO	ITALS	41	117	24	22	3	0	4	9	1	33	48	.188	.695



# Kyte McDONALD | OF | Wichita State

HEIGHT

WEIGHT

B/T

YEAR

5-10

180

R/R

SO

School: Alvin Community College (NJCAA) Born: July 5, 2000 (21 y/o)

Hometown: San Antonio, TX High School: Antonian College Prep (TX)

#### AWARDS & HONORS

Region 14 All-Conference Second Team (2022)

#### CAREER NOTES

**ALVIN CC:** Committed to play at Wichita State for the 2023 season... Named to Region 14 All-Conference Second Team along with three Alvin teammates... Collected a career-high four RBI on February 10, 2022 against Navarro College... Tallied a career-high four hits three times against Angelina College (February 6, 2022), Blinn College (March 31, 2022) and Wharton County (April 7, 2022)... Hit four of his six home runs during a 12 game stretch from February 6 to February 26, 2022... Transferred to Alvin after spending freshman year at Mississippi State.

NORTHWOODS LEAGUE: Appeared in 25 games for the Dock Spiders, primarily as an outfielder... Tied for second on the team with two triples... One of 10 Dock Spiders to steal at least five bases, helping the team steal a Northwoods League-record 235... Set career-high with four hits against Green Bay on July 13, 2021... Tallied six multihit games... Left Mississippi State early to join the Dock Spiders. drove from Fond du Lac to Omaha, Nebraska to watch the national championship clinching game before driving back to Wisconsin to rejoin the team.

MISSISSIPPI STATE: Part of the 2021 National Championship winning team... Took a redshirt season during his only year with the Bulldogs... Appeared in 11 games as a pinch-hitter, made one start... Tallied his first career collegiate hit in his first at-bat, driving in two with a double against Kent State on March 6, 2021... Five of his seven hits went for extra bases, including first career home run against Arkansas State on April 13, 2021... Named a top-100 incoming SEC freshman by Perfect Game... Top-500 high school national championship team, the first-ever NCAA recruit by Baseball America.



McDonald was part of the 2021 Mississippi State title in Mississippi State history.

SAN ANTONIO (TCL): Appeared in 24 games for the Flying Chanclas, based out of the home of the Double-A San Antonio Missions in 2020... Appeared in 24 of 28 games... Started season with a 3-5 game with two RBI at the Amarillo Sod Squad on June 30, 2020.

**PREP**: Named the ninth-best outfielder in Texas, 38th-best overall prospect by *Perfect Game*... Three-time *Perfect Game* Preseason All-American... Selected as Texas Association of Private and Parochial Schools Athlete of the Year as a senior... Three-time all-state selection in baseball, two-time all-state selection in football at running back and wide receiver... Three-time state finalist in the 100-meter dash... Graduated high school with a perfect 4.00 GPA.

#### **CAREER STATISTICS**

YR.	TEAM	G	AB	R	Н	2B	3B	HR	RBI	SB	ВВ	K	AVG	OPS
2020	San Antonio	24	93	18	22	3	1	1	11	7	18	23	.237	.691
2021	Mississippi St.	12	18	5	7	4	0	1	6	0	1	2	.389	1.199
2021	Fond du Lac	25	90	14	25	3	2	0	10	8	8	19	.278	.686
2022	Alvin CC	46	167	53	55	6	3	6	25	17	26	39	.329	.947
CARE	ER TOTALS	107	368	90	109	16	6	8	52	32	53	83	.296	.827
NCAA	TOTALS	12	18	5	7	4	0	1	6	0	1	2	.389	1.199
NJCA	A TOTALS	46	167	53	55	6	3	6	25	17	26	39	.329	.947
NWL	TOTALS	25	90	14	25	3	2	0	10	8	8	19	.278	.686
TCL T	OTALS	24	93	18	22	3	1	1	11	7	18	23	.237	.691

# DOCK SPIDERS NAMED TOP 2022 INCOMING FRESHMAN

Bia 12	Grant Hussey (West Virginia)	#2
J	David Hagaman (West Virginia)	
	Evan Smith (West Virginia)	
SEC	Cole Messina (South Carolina)	

2022 Rankings by Conference // via Perfect Game





# Cole MESSINA | C | South Carolina

HEIGHT WEIGHT 6-0

215

R/R

B/T

FR

YEAR

School: South Carolina (SEC) Born: May 14, 2003 (19 y/o) Hometown: Summerville, SC High School: Summerville (SC)



## **CAREER NOTES**

SOUTH CAROLINA: Collected first multi-hit game on April 14, 2022 against Ole Miss... Tallied first career hit on February 26, 2022 against George Washington... Ranked as the 69th-best incoming freshman in the SEC by Perfect Game... Part of South Carolina's 16th-best recruiting class by Basehall America.


**PREP**: Ranked as the top catcher in South Carolina, 21st in the country by Perfect Game in the Class of 2021... 2021 South Carolina Baseball Player of the Year... Led state with 12 home runs during sophomore year... Was the first player to play on the Evoshield Canes U17 National Team for three years since Jake Cave (Minnesota Twins).

## 2021 TOP FR CLASSES

#13	Wake Forest
#14	Louisiana State (LSU)
#15	Georgia
#16	South Carolina
#17	Southern California (USC)
#18	Dallas Baptist
#19	Florida State

via Baseball America

YR.	TEAM	G	AB	R	Н	2B	3B	HR	RBI	SB	BB	K	AVG	OPS
2022	South Carolina	17	30	2	4	0	0	0	1	0	4	8	.133	.390
CAREER TOTALS		17	30	2	4	0	0	0	1	0	4	8	.133	.390



Messina was named a Perfect Game Preseason All-American three years in a row before being named the top catcher in South Carolina.



# Taylor MIDDAUGH | RHP | Marian

HEIGHT WEIGHT

5-10 200 R/R

School: Marian (NCAA) Born: January 4, 1999 (23 y/o) Hometown: Sun Prairie, WI High School: Sun Prairie (WI)



YEAR

GR

B/T

#### **AWARDS & HONORS**

All-Northern Athletics Collegiate Conference First Team (2021)

#### **CAREER NOTES**

MARIAN: Appeared in 11 games, made eight starts for the Sabres in 2022... Threw at least six innings of eight of 11 appearances, including seven of eight starts... Threw second complete game of the year on April 23, 2022 against Edgewood... Struck out season-high 10 on April 9, 2022 in a complete game win over Rockford... Named to the 2021 All-Northern Athletics Collegiate Conference First Team... Threw at least six innings in all five starts... Posted a career-high 70.2 innings... Appeared in seven games in his first three seasons.

**NORTHWOODS LEAGUE**: Made 13 appearances, one start for the Dock Spiders in 2021... Struck out a season-high five in his final appearance of the year against Wausau on August 11, 2021... Earned his first Northwoods League win on June 3, 2021 at Lakeshore after 5.1 innings in relief.

YR.	TEAM	W-L	ERA	G	GS	CG	SV	IP	Н	R	ER	HR	BB	K
2018	Marian (WI)	0-0	5.40	2	0	0	0	3.1	7	3	2	0	1	3
2019	Marian (WI)	0-0	9.45	2	0	0	0	6.2	12	9	7	1	1	1
2020	Marian (WI)	0-1	8.68	3	1	0	0	9.1	14	9	9	0	1	7
2021	Marian (WI)	6-2	3.18	15	5	0	0	70.2	81	31	25	2	7	48
2021	Fond du Lac	2-2	2.29	13	1	0	1	35.1	32	10	9	1	16	20
2022	Marian (WI)	6-4	3.42	11	8	2	1	68.1	79	36	26	5	13	52
CAREER TOTALS		14-9	3.62	46	15	0	2	193.2	225	98	78	9	39	131
NCAA TOTALS		12-7	3.92	33	14	2	1	158.1	193	88	69	8	23	111
NWL TOTALS		2-2	2.29	13	1	0	1	35.1	32	10	9	1	16	20

2022 OPPONENTS





# Nick MITCHELL | OF | Western Illinois

HEIGHT

WEIGHT

B/T

YEAR

5-10

180

L/R

FR

School: Western Illinois (Summit) Born: September 3, 2003 (18 y/o) Hometown: Carmel, IN High School: Carmel (IN)




#### **AWARDS & HONORS**

All-Summit League Second Team (2022)

# CAREER NOTES

WESTERN ILLINOIS: Primarily spent time in right field for the Leathernecks in 2022... Third-most valuable freshman in the Summit League by Driveline cWAR... Led the Summit League with 30 stolen bases, one of 20 in NCAA Division One to reach the mark... Ranked fifth in the Summit League in average and seventh in hits... Collected a hit in 37 of 45 games in 2022... Hit only home run of the year, tied career-high with three RBI on April 29. 2022 at St. Thomas... Tallied first career collegiate hit in the season opener on February 18, 2022 at Western Kentucky... Set career-high in RBI on February 19, 2022 at Western Kentucky with three... Collected a hit in his first nine collegiate games, including two three-hit performances on February 19 at Western Kentucky and on March 8, 2022 at St. Louis... Named the third-best incoming lineup during his first year, seeing action in 46 of Summit League freshman by D1Baseball.



Mitchell became a staple of the Leathernecks 52 games. (via WIU Visual Services)

**PREP**: Named the sixth-best catcher in Indiana by *Perfect Game*.

YR.	TEAM	G	AB	R	Н	2B	3B	HR	RBI	SB	BB	K	AVG	OPS
2022	Western Illino	is 46	184	28	63	5	2	1	36	30	13	40	.342	.792
CARE	ER TOTALS	27	79	17	22	6	0	1	14	4	18	15	.279	.828



# Luke NOVITSKE | 2B | Cal State East Bay

 HEIGHT
 WEIGHT
 B/T
 YEAR

 5-11
 180
 R/R
 FR

School: Cal State East Bay (CCAA) Born: May 18, 2001 (21 y/o) Hometown: Pleasanton, CA High School: Foothill (CA)



#### **CAREER NOTES**

**CAL STATE EAST BAY:** Appeared in 45 games at third base for the Pioneers... Fourth-most valuable freshman hitter in the Cal Collegiate Athletic Association by *Driveline* cWAR with 0.98 WAR... One of three Pioneers to steal at least 10 bases... Hit first career home run on April 8, 2022 against Cal State San Marcos... Tallied career-high three hits on March 27, 2022 against San Francisco State... Set career-high in RBI on February 12, 2022 at Holy Names with three... Did not appear in a game during first season with Pioneers, season canceled due to COVID-19.

**PREP**: Graduated after two seasons of varsity baseball at Foothill (CA) High School... Senior season was cut short after four games due to COVID-19.


**PERSONAL:** Younger brother of former Dock Spiders standout Sam Novitske [2019-20] who was named a 2020 NWL Post-Season All-Star and won the 2020 Wisconsin-Illinois Pod.

YR.	TEAM	G	AB	R	Н	2B	3B	HR	RBI	SB	BB	K	AVG	OPS
2021	CS East Bay					SEAS	ON CAN	CELED -	COVID-1	9				
2022	CS East Bay	48	159	28	53	5	0	1	20	10	20	15	.333	.801
CARE	ER TOTALS	48	159	28	53	5	0	1	20	10	20	15	.333	.801



Novitske was a staple of the Cal State East Bay lineup in 2022, starting a majority of games at third for the Pioneers.

YEAR



# Jackson O'DOWD | 3B | Texas

HEIGHT WEIGHT B/T

L/R 195 6-2

School: Texas (Big 12) Born: March 9, 2001 (21 y/o) Hometown: Nashville, TN

High School: Lipscomb Academy (TN)



# CAREER NOTES

**TEXAS**: Appeared at second, third and shortstop during the 2022 season... Drove in a career-high four runs, three hits on April 12, 2022 against Stephen F. Austin... Made first start in a Longhorn uniform on March 9, 2022 against Texas State... Transferred to Texas after spending the 2021 season with the Vanderbilt Commodores (SEC).

2021 SUMMER: Split time between the Martha's Vineyard Sharks (NECBL) and the Cotuit Kettleers [CCBL]... Drove in six runs in just five games with the Sharks, including a three RBI night against Mystic on July 27, 2021... Tallied first Cape Cod Baseball League hit on July 11, 2021 at Falmouth.

VANDERBILT: Drove in a season-high two runs on May 18, 2021 against FIU in his final appearence of the season... Tallied first collegiate hit on February 28, 2021 against Georgia State.

PREP: Top shortstop prospect, fourth-best overall prospect out of Tennessee by Perfect Game... Nationally ranked as the 21st-best shortstop by Perfect Game... Four-time Perfect Game Preseason All-American from 2017-2020... First Lipscomb Academy play to commit to a Division One program since TJ Hoelzer committed to Lipscomb in 2009, first to commit to a Power Five program since Scott Richardson committed to Texas Tech in 1999... Played in the 2019 Perfect Game All-American Classic held at Petco Park in San Diego, California alongside current Cubs top prospect Ed Howard and Reds top prospect Austin Hendrick.

PERSONAL: Son of former Colorado Rockies General Manager, Baltimore Orioles and Cleveland Guardians front office member Dan O'Dowd, who currently serves as an analyst with MLB Network... Brother Chris reached as high as Triple-A with the White Sox in 2016 and 2017.

YR.	TEAM	G	AB	R	Н	2B	3B	HR	RBI	SB	ВВ	K	AVG	OPS
2021	Vanderbilt	10	9	3	3	3	0	0	4	0	1	3	.333	1.067
2021	Martha's Vineyard	5	13	2	3	0	0	0	6	1	4	6	.231	.599
2021	Cotuit	3	8	0	1	0	0	0	0	1	1	5	.125	.347
2022	Texas	19	38	7	9	0	0	1	4	0	5	6	.237	.657
CARE	ER TOTALS	37	68	12	16	3	0	1	14	2	11	20	.235	.665
NCAA	TOTALS	29	47	10	12	3	0	1	8	0	6	9	.255	.735
CCBL	TOTALS	3	8	0	1	0	0	0	0	1	1	5	.125	.347
NECB	L TOTALS	5	13	2	3	0	0	0	6	1	4	6	.231	.599



# Dominick PARKHURST | RHP | Minot State

HEIGHT WEIGHT B/T YEAR

6-1 225 R/R R-JR

School: Minot State (NSIC) Born: January 18, 2001 (21 y/o) Hometown: Tucson, AZ High School: Sabino (AZ)



#### **CAREER NOTES**

MINOT STATE: Fourth-most valuable junior pitcher in the Northern Sun Intercollegiate Conference in 2022 by *Driveline* cWAR... Part of a 2022 Beavers pitching staff that broke the program record for the lowest team ERA with a 4.41 ERA, breaking the previous record of 4.45... Threw at least six innings in six of 10 starts in 2022... Allowed two or fewer earned runs in nine of ten starts during 2022... Tied a careerhigh with 7.1 innings at Minnesota Duluth on May 1, 2022... Allowed one run, struck out six over seven innings against nationally ranked Augustana on April 5, 2022... Set career-high with nine strikeouts on March 4, 2022 at Lindenwood... Became a mainstay in the starting rotation for the first time during the 2021 season, marked by a seven inning performance at Northern State on April 17, 2021... Made one start in 2020 during the COVID-shortened season... Split his first year with the Beavers between relief and starter roles... Didn't allow a run in his first five college appearances, allowed just three during his first year... Took a redshirt during the 2018 season.

**SOURIS VALLEY (EXPL)**: Made a career-high 11 starts for the Sabre Dogs during the 2021 season... Won the 2021 Expedition League title, helping the Sabre Dogs capture their first title in franchise history... 2.76 ERA was second among all Expedition League pitchers... Earned the victory in the series clinching game two against Spearfish, allowed one run over six innings... Allowed eight earned runs over his final 10 starts, a 1.69 ERA.

**PIERRE (EXPL)**: Spent two years with the Trappers... Started six games, made nine appearances in 2020... Made nine starts in 2019... Tossed 6.2 shutout innings on June 12, 2019 against Badlands... Set career-high with 7.1 innings of one-run ball on June 27, 2019 against Spearfish...

**PREP**: Spent one year at the varsity level... Named a 2017 Arizona 3A All-Star... Recorded a 3.21 ERA over 32.2 innings during his senior year at Sabino (AZ).

YR.	TEAM	W-L	ERA	G	GS	CG	SV	IP	Н	R	ER	HR	BB	K
2019	Minot State	1-0	2.45	8	2	0	0	11.0	12	5	3	1	5	12
2019	Pierre	3-3	5.24	10	9	1	0	46.1	64	30	27	4	11	23
2020	Minot State	0-1	13.50	1	1	0	0	2.2	4	4	4	0	1	3
2020	Pierre	2-4	6.25	9	6	0	0	31.2	36	31	22	1	15	29
2021	Minot State	3-0	3.93	8	7	0	0	34.1	35	19	15	5	11	39
2021	Souris Valley	6-1	2.76	12	11	1	0	62.0	50	25	19	2	20	43
2022	Minot State	5-1	2.67	10	10	0	0	57.1	49	22	17	3	15	46
CARE	ER TOTALS	20-10	3.93	58	46	2	0	245.1	250	136	107	16	78	195
NCAA	TOTALS	9-2	3.33	27	20	0	0	105.1	100	50	39	9	32	100
EXPL	TOTALS	11-8	4.37	31	26	2	0	140.0	150	86	68	7	46	95



# Jared PAYNE | C | Charleston Southern

HEIGHT WEIGHT

B/T

YEAR

6-0

**200** 

R/R

SO

School: Charleston Southern (Big South) Born: August 11, 2000 (21 y/o) Hometown: Manheim, PA

High School: Red Land (PA)

# AWARDS & HONORS

Suncoast Conference First-Team Second Team All-Florida (2021) Second-Team All-Perfect Game Collegiate Baseball League (2019)

#### **CAREER NOTES**

**CHARLESTON SOUTHERN:** Appeared in 28 games, made 17 starts for the Buccaneers in 2022... Set season-high with three RBI on March 27, 2022 at UNC-Asheville during a multi-hit day... Recorded first NCAA multi-hit game on February 26, 2022 against Delaware State, drove in first NCAA run.... Made first start with the Buccaneers on February 19, 2022 at Ole Miss... Transferred after a year at Polk State.


**KEENE (NECBL)**: Appeared in 29 games between the regular season and playoffs for the Swamp Bats... Hit three home runs in a four game span between June 27 and July 3, 2021... Primary starting catcher, appeared behind the plate for 121.2 innings.

**POLK STATE**: 2021 Florida All-State Second Team, Suncoast Conference first-team selection... Appeared in 54 games... Led Suncoast Conference with five sacrifice flies... Hit .357, including a .455 average in March (25-55)... Hit first career collegiate home run on March 3, 2021 at Florida Southwestern State... Tallied 21 multi-hit games, including a career-high five against Hillsborough C.C. on April 16, 2021... Collected hits in 13 straight games from March 7 to April 12, 2021... Transferred after not appearing in a game with Kentucky in 2020.

**ONEONTA (PGCBL):** Tabbed as Second-Team All-Perfect Game Collegiate Baseball League... Appeared in 29 games for the Outlaws... Hit .390 with 15 walks, 12 strikeouts... Tallied a hit in six of the final seven games... Collected 13 multi-hit games, including a season-high four hits against Elmira (June 2, 2019) and Mohawk Valley (July 31, 2019)... Drove in eight runs in the final four games, tied season-high with three in the season finale against Mohawk Valley (July 31, 2019).

**PREP**: Ranked as the third-best catcher, 23rd overall prospect in Pennsylvania by *Perfect Game...* 2019 *Perfect Game* Preseason All-American selection... 2019 First Team *PennLive* All-Star... 2019 Pennsylvania Class 5A state champion... Helped command a Red Land (PA) pitching staff to a 2.18 ERA during his senior year.

YR.	TEAM	G	AB	R	Н	2B	3B	HR	RBI	SB	ВВ	K	AVG	OPS
2019	Oneonta	29	105	15	41	4	0	0	23	3	15	12	.391	.896
2020	Kentucky						DID NO	T APPE	١R					
2021	Polk State	54	196	33	70	9	1	1	39	1	10	22	.357	.841
2021	Keene	26	87	13	18	0	0	3	9	1	6	15	.207	.613
2022	Charleston So.	28	68	8	14	2	0	0	10	2	7	4	.206	.548
CARE	ER TOTALS	137	456	69	143	15	1	4	81	7	38	53	.314	.762
NCAA	TOTALS	28	68	8	14	2	0	0	10	2	7	4	.206	.548
NECB	L TOTALS	26	87	13	18	0	0	3	9	1	6	15	.207	.613
NJCA	A TOTALS	54	196	33	70	9	1	1	39	1	10	22	.357	.841
PGCB	L TOTALS	29	105	15	41	4	0	0	23	3	15	12	.391	.896



Payne is one of the most well-traveled 2022 Dock Spiders, playing in South Carolina, New Hampshire, Florida, Kentucky, New York and now Wisconsin over the course of his college career. (via Jim Killian)

**2022 OPPONENTS** 





# Andrew POGUE | RHP | Illinois

HEIGHT WEIGHT B/T YEAR SO

R/R 185 6-4

School: Illinois (Big 10) Born: January 18, 2001 (21 y/o) Hometown: Peoria, IL High School: Dunlap (IL)



# CAREER NOTES

ILLINOIS: Made seven appearances, one start, for the Fighting Illini in 2022... Tied career high with five strikeouts in 1.2 innings on April 12, 2022 against Illinois State... Made first career start against Kansas on March 6, 2022, throwing 2.1 innings... Used primarily as a reliver... Appeared in six games out the bullpen during freshman year... Did not appear in a game during COVID-shortened 2020 year... Named a top-100 incoming Big 10 freshman by *Perfect Game*.

ORANGE COUNTY (CCL): Appeared in 14 games for the Riptide, including three starts... Threw a careerhigh four innings on June 22, 2021 against Conejo... Struck out a season-high five on June 29, 2021 against San Luis Obispo... Allowed one run or less in 11 of 14 appearances... One of four Riptide players selected for the 2021 Cal Collegiate League Showcase Game.

**PREP**: Named the 24th-best right-handed pitcher, 68th-best overall prospect in Illinois by *Perfect* Game... 2018 and 2019 Perfect Game Preseason All-American... Played for the Dunlap (IL) football team as a wide receiver and cornerback... 2019 Dunlap Male Senior Athlete of the Year.

YR.	TEAM	W-L	ERA	G	GS	CG	SV	IP	Н	R	ER	HR	BB	K
2021	Illinois	0-0	11.12	6	0	0	0	5.2	5	7	7	0	10	5
2021	Orange County	1-1	4.30	14	3	0	2	31.1	32	13	10	1	20	35
2022	Illinois	1-0	14.00	7	1	0	0	9.0	11	14	14	3	12	8
CARE	ER TOTALS	2-1	6.07	27	4	0	0	46.0	48	34	31	4	42	48
NCAA	TOTALS	1-0	12.89	13	1	0	0	14.2	16	21	21	3	22	13
CCL T	OTALS	1-1	4.30	14	3	0	2	31.1	32	13	10	1	20	35



Poque was one of four Riptide selected to the 2021 CCL Showcase Game, held at the MLB Urban Youth Academy in Compton, CA.

**2022 OPPONENTS** 



# Andrew RIVAS | 1B | UC Riverside

 HEIGHT
 WEIGHT
 B/T
 YEAR

 6-0
 190
 L/L
 FR

School: UC Riverside (Big West) Born: September 9, 2003 (18 y/o) Hometown: Newbury Park, CA High School: Newbury Park (CA)



# **CAREER NOTES**

UC RIVERSIDE: Split time between outfield, first base and designated hitter during his first year with the Highlanders... Tallied career-high three RBI on April 1, 2022 against UC Davis, including first career triple... Set career-high with a three hit performance on March 10, 2022 against Portland in the second game of a doubleheader... Smashed first career home run on March 6, 2022 against Saint Mary's... Made first collegiate appearance as a pinch-hitter on February 18, 2022 at Fresno State, collected his first hit.

YR.	TEAM	G	AB	R	Н	2B	3B	HR	RBI	SB	BB	K	AVG	OPS
2022	UC Riverside	44	128	16	31	4	2	2	20	0	12	34	.242	.671
CARE	ER TOTALS	44	128	16	31	4	2	2	20	0	12	34	.242	.671

DOCK SPIDER	S MULTI-HOME RUN GAMES
July 7. 2021	Jackson Loftin @ Madison, 2 HR
	Tim Elko @ La Crosse, 2 HR
July 18, 2019	Luke Robinson @ Green Bay, 2 HR
July 10, 2019	Tim Elko @ Wisconsin Rapids, 2 HR
July 4, 2019	Tate Kolwyck vs. Green Bay, 2 HR
August 3, 2017	Andrew Bullock @ Rockford, 2 HR
July 30, 2017	Caleb Summeryhayes @ Kalamazoo, 2 HR
July 25, 2017	Brandon Wulff vs. Kenosha, 2 HR



# Davis ROKOSE | RHP | Georgia

HEIGHT

WEIGHT

B/T

YEAR

5-11

221

L/L

R-SO

School: Georgia (SEC)
Born: May 14, 2001 (21 y/o)
Hometown: Johns Creek, GA
High School: Chattahoochee (GA)



# CAREER NOTES

**GEORGIA**: Made 19 appearances in his first season with the Bulldogs... Allowed five runs over his final 11 appearances out of the bullpen... Set season-high with four strikeouts against Presbyterian on May 17, 2022... Threw a scoreless inning with three strikeouts against top-ranked Tennessee on May 12 2022... Appeared twice in a series against College World Series participant Texas A&M, striking out three in three innings.

**ATLANTA (SUN)**: Made six appearances, five starts for the Atlanta Crackers of the Sunbelt Baseball League... Top-10 in league ERA with a 2.08 mark... Set career-high in innings and strikeouts on July 28, 2021 against Alpharetta with 11 strikeouts in seven shutout innings.

MISSISSIPPI STATE: Part of the 2021 Bulldogs team that won the NCAA National Championship... Teammates at Mississippi State with current Dock Spider Kyte McDonald... Set season-high with four strikeouts in his collegiate debut against Jackson State on February 24, 2021... Did not appear in a game during the 2019 season.

**PREP**: Played with the Team USA U18 National Team... Named the second-best left-handed pitcher in Georgia, 28th-best in the country by *Perfect Game*... Three-time *Perfect Game* All-American selection from 2017-19... Invited to the 2018 *Perfect Game* National Showcase alongside current Padres infielder CJ Abrams and Diamondbacks top prospect Corbin Carroll.

YR.	TEAM	W-L	ERA	G	GS	CG	SV	IP	Н	R	ER	HR	BB	K
2021	Mississippi St.	0-0	10.80	4	0	0	0	3.1	2	4	4	1	4	6
2021	Atlanta	2-0	2.08	6	5	0	1	26.0	14	6	6	1	9	40
2022	Georgia	1-0	6.85	19	0	0	0	22.1	22	18	17	0	19	20
CARE	ER TOTALS	3-0	4.70	29	5	0	1	51.2	38	28	27	2	32	66
NCAA	TOTALS	1-0	7.36	23	0	0	0	25.2	24	22	21	1	23	26
SUN 7	TOTALS	2-0	2.08	6	5	0	1	26.0	14	6	6	1	9	40



# Christian RUEBECK | RHP | Kansas State

HEIGHT WEIGHT B/T YEAR
6-0 185 R/R S0

School: Kansas State (Big 12) Born: September 3, 2000 (21 y/o) Hometown: Denison, TX High School: Denison (TX)



#### **CAREER NOTES**

KANSAS STATE: Made 13 appearances for the Wildcats in 2022 after transferring from Oklahoma... Made four starts, including a career-high seven strikeouts in four innings on March 13, 2022 against Central Connecticut... Struck out at least five in four different appearances... Third among K-State pitchers with at least 15 innings in strikeouts-per-nine (12.2).

**WAREHAM (CCBL):** Made eight appearances for the Gatemen, including three starts... Struck out at least one batter in every appearance... Tied career-high with four innings pitched on July 20, 2021 at Hyannis.

**OKLAHOMA:** Spent two years with the Sooners, making sixteen appearances and one start... Went six straight appearances with allowing a run from March 30 to April 24, 2021... Made collegiate debut on February 18, 2020 against Texas Southern, throwing a scoreless inning.

**PREP**: Named the 11th-best right-handed pitcher, 25th-best best overall prospect in Texas by *Perfect Game...* Struck out 235 batters in 172.2 innings during his high school career... 2018 and 2019 *Perfect Game* Preseason All-American selection.

YR.	TEAM	W-L	ERA	G	GS	CG	SV	IP	Н	R	ER	HR	BB	K
2020	Oklahoma	0-0	5.40	4	0	0	0	3.1	3	2	2	0	1	6
2021	Oklahoma	0-1	10.38	12	1	0	0	13.0	12	15	15	2	10	14
2021	Wareham	0-2	5.29	8	3	0	0	17.0	17	10	10	1	10	20
2022	Kansas State	0-1	9.58	13	4	0	0	31.0	40	36	33	6	29	42
CARE	ER TOTALS	0-4	8.39	37	8	0	0	64.1	72	63	60	9	50	82
NCAA	TOTALS	0-2	9.51	29	5	0	0	47.1	55	53	50	8	40	62
CCBI	TOTALS	0-2	5.29	8	3	0	0	17.0	17	10	10	1	10	20



# Cash RUGELY | INF | Kansas State

HEIGHT WEIGHT

05

B/T

YEAR

5-11

185

R/R

JR

School: Kansas State (Big 12) Born: July 11, 2000 (21 y/o) Hometown: Round Rock, TX High School: Cedar Ridge (TX)



# AWARDS & HONORS

Region 14 East Player of the Year (2021)

NJCAA All-Region 14 (2021)

NJCAA D1 World Series All-Tournament Team (2019)

NJCAA D1 World Series Jay Tolman Outstanding Defensive Player (2019)

NJCAA Third Team All-American (2019)

Region 14 East Player of the Year (2019)

#### DRAFT HISTORY

40th Round, 1205th Overall by St. Louis Cardinals (2019)

#### CAREER NOTES

KANSAS STATE: Split time between first, second, outfield and designated hitter in his first year with the Wildcats... Collected a hit in four of his final five regular season games with the Wildcats... Smashed first home run in a Wildcat uniform on April 1, 2022 against Oklahoma State... Tallied first career NCAA hit on February 18, 2022 against Arizona... Led all Kansas State hitters with a .375 AVG during fall ball... Transferred to Kansas State after three years at Navarro College.

NAVARRO: Named Region 14 East Player of the Year in 2019 and 2021... Tallied a hit in 85 of 113 career games at Navarro... Led the Bulldogs with eight home runs in 2021... Set career-high with six RBI on April 30, 2021 against Tyler... Tied a career-high four hits on March 20, 2021 against Tyler... Drafted by the St. Louis Cardinals in the 40th Round of the 2019 MLB Draft... Helped lead the Bulldogs to the 2019 NJCAA Division One World Series, finishing third... Named to the 2019 World Series All-Tournament team, selected as the Jay Tolman Outstanding Defensive Player of the tournament... One of two Bulldogs selected to the All-Tournament team... Set career high with four hits on February 1, 2019 in his first NJCAA game.

**ROUND ROCK (TCL)**: Appeared in one game at DH with the Hairy Men in the Texas Collegiate League.

**PREP**: Ranked as the 11th-best shortstop prospect in Texas by *Perfect Game...* 2018 *Perfect Game* Preseason All-American selection.

HISTORY & RECORDS

YR.	TEAM	G	AB	R	Н	2B	3B	HR	RBI	SB	BB	K	AVG	OPS
2019	Navarro	54	182	58	76	14	2	8	37	12	27	29	.418	1.151
2020	Navarro	19	70	14	28	6	0	3	15	6	5	14	.400	1.057
2020	Round Rock	1	3	0	0	0	0	0	0	0	1	1	.000	.250
2021	Navarro	40	140	55	52	15	4	8	41	22	38	36	.371	1.226
2022	Kansas State	28	63	7	12	3	1	2	6	0	6	21	.191	.622
CARE	ER TOTALS	142	458	134	168	38	7	21	99	40	77	101	.367	1.081
NCAA	TOTALS	28	63	7	12	3	1	2	6	0	6	21	.191	.622
NJCA	A TOTALS	113	392	127	156	35	6	19	93	40	70	79	.398	1.162
TCL T	OTALS	1	3	0	0	0	0	0	0	0	1	1	.000	.250



After putting up video-game numbers at Navarro College, Rugely transferred to Kansas State for the 2021 season.

**HISTORY & RECORDS** 





# Stephen SCHISSLER | OF/RHP | Nova Southeastern

HEIGHT WEIGHT B/T YEAR

5-10 170 R/R S0

School: Nova Southeastern (Sunshine State)

Born: July 9, 2001 (20 y/o) Hometown: Pembroke Pines, FL High School: Flanagan (FL)



# CAREER NOTES

NOVA SOUTHEASTERN: Split time between the mound and outfield during each of his first three years with the Sharks... Started a career-high 21 games in the field, tied career-high with 11 appearances on the mound for the Sharks in 2022... Threw a season-high three innings and 43 pitches on March 19, 2022 at Florida Tech... Set a Nova Southeastern-high with three strikeouts on March 26, 2022 against Lynn in 1.2 innings, tied it on May 1, 2022 against Rollins... Smashed a career-high four home runs in 2021, with three of the four coming in April... Drove in a career-high four runs, three hits on April 22, 2021 against Lynn... Named the 10th-best incoming 2019 Division Two freshman by *Perfect Game*.

**FORT LAUDERDALE (SFCL)**: Split time between the mound and outfield for the Knights... Set career-high with five strikeouts on June 21, 2020 against Florida over three innings... Set career-high on June 27, 2020 against Boca Raton with four innings.

**PREP**: Named the 17th-best outfielder in Florida by *Perfect Game*... Two-time *Perfect Game* All-American selection in 2018 and 2019... Named a 2019 First Team All-American utility player by the *High School Baseball Network*.

YR.	TEAM	G	AB	R	Н	2B	3B	HR	RBI	SB	BB	K	AVG	OPS
2020	Nova Southeast	ern 16	39	3	7	1	0	1	1	3	1	17	.180	.482
2020	Fort Lauderda	ale 34	59	12	12	1	0	0	10	10	17	24	.203	.615
2021	Nova Southeast	ern 24	61	14	18	5	0	4	13	5	6	19	.295	.945
2021	Sanford	1	0	0	0	0	0	0	0	0	1	0	-	-
2022	Nova Southeast	ern38	64	11	15	2	1	0	8	6	7	21	.234	.630
BATT	ING TOTALS	113	223	40	52	9	1	5	32	24	32	81	.233	.694
NCAA	TOTALS	78	164	28	40	8	1	5	22	14	14	57	.244	.715
FCSL	TOTALS	1	0	0	0	0	0	0	0	0	1	0	-	-
SFCL	TOTALS	34	59	12	12	1	0	0	10	10	17	24	.203	.615
YR.	TEAM	W-L	ERA	G	GS	CG	SV	IP	Н	R	ER	HR	BB	K
2020	Nova Southeast	ern0-1	5.87	5	0	0	0	7.2	7	5	5	1	0	5
2020	Fort Lauderda	ale 0-1	5.49	11	1	0	0	19.2	31	14	12	3	5	21
2021	Nova Southeast	ern0-1	3.24	4	0	0	0	8.1	6	3	3	0	3	8
2022	Nova Southeast	ern0-3	5.06	11	1	0	1	16.0	25	12	9	2	4	14
PITCH	IING TOTALS	0-6	5.05	31	2	0	1	51.2	69	34	29	6	12	48
NCAA	TOTALS	0-5	4.78	20	1	0	1	32.0	38	20	17	3	7	27
SCFL	TOTALS	0-1	5.49	11	1	0	0	19.2	31	14	12	3	5	21



# Evan SMITH | OF | West Virginia

HEIGHT WEIGHT B/T YEAR
6-2 200 L/R FR

School: West Virginia (Big 12) Born: April 2, 2003 (19 y/o) Hometown: Ashburn, VA High School: Briar Woods (VA)



# **CAREER NOTES**

**WEST VIRGINIA**: Appeared in 30 games, made eight starts during 2022 in his first year with the Mountaineers... Tallied first career home run, a grand slam, collected career-high four RBI on April 24, 2022 at #9 Texas Tech in a 15-4 upset win... Smashed a double for his first collegiate hit in his first atbat on Opening Day against #16 Central Michigan... Named the 67th-best incoming freshman in the Big 12 by *Perfect Game*.

**D.C. (CRBL)**: Appeared in 18 games for the Grays... Hit his first career homer on July 2, 2021 against Silver Spring... Fourth on the team with 12 RBI.

**PREP**: Ranked as the top third base prospect in Virginia by *Perfect Game*, 27th overall prospect in the state... Named a 2021 *Perfect Game* All-American... Played MLB and TE on the Briar Woods (VA) football team.

### **CAREER STATISTICS**

YR.	TEAM	G	AB	R	Н	2B	3B	HR	RBI	SB	BB	K	AVG	OPS
2021	D.C.	18	55	12	19	4	0	1	12	5	5	11	.346	.873
2022	West Virginia	30	37	11	7	4	0	1	10	3	9	12	.189	.758
CARE	ER TOTALS	48	92	23	26	8	0	2	22	8	14	23	.283	.826
NCAA	TOTALS	30	37	11	7	4	0	1	10	3	9	12	.189	.758
CRBL	TOTALS	18	55	12	19	4	0	1	12	5	5	11	.346	.873

### **2021 NWL IMPORTANT DATES**

May 30	Opening Day
July 4	Final Day of 1st Half
July 6	Start of 2nd Half
July 19	All-Star Game at Witter Field, Wisconsin Rapids
August 2	Major League Dreams Showcase at Copeland Park, La Crosse
August 13	Final Day of Regular Season
August 14	Sub-Divisional Series Begins
August 17	Divisional Series Begins
August 18	Summer Collegiete World Series





# Andrew SOJKA | OF | Cal State Northridge

HEIGHT

WEIGHT

B/T

YEAR

6-1

210

L/R

JR

School: Cal State Northridge (Big West) Born: May 16, 2001 (21 y/o) Hometown: Huntington Beach, CA

High School: Marina (CA)



# AWARDS & HONORS

First Team All-Orange Empire Conference (2021)

# CAREER NOTES

CAL STATE NORTHRIDGE: Spent his first season as the starting right fielder for the Matadors... Most valuable junior, sixth-most valuable hitter in the Big West by Driveline cWAR, worth two wins above replacement... Tallied four RBI, a career-high, on May 12, 2022 at Hawaii... Set career-high with four hits in a 4-7 day at UC-Irvine on April 2, 2022... Tallied first career NCAA home run with a three-run, game-tying shot on February 20, 2022 at UCLA, three RBI set new career-high... Collected five RBI in his first series with the Matadors against UCLA... Combined to go 10-32 (.313) never played more than 22 games in a college against nationally ranked UCLA, Stanford and Long Beach State.



Prior to this year with the Matadors, Sojka had season. (via CSUN Athletics)

PENINSULA (ABL): Appeared in a team-high 38 games for the Oilers in the Alaska Baseball League... Started the season with a hit in eight of his first 10 games, including four multi-hit performances... Hit only home run of the summer on July 3, 2022 against Chugiak.

CYPRESS: Spent two years with the Chargers, including the COVID-canceled 2020 season... Named First Team All-Orange Empire Conference in 2021... Led the Chargers in RBI (24), doubles (8), home runs (4) and slugging (.602)... Smashed a home run on May 18, 2021, announced commitment to CSUN on May 19, then returned to hit another homer on May 20, all against Orange Coast.

YR.	TEAM	G	AB	R	Н	2B	3B	HR	RBI	SB	BB	K	AVG	OPS
2020	Cypress	20	76	14	25	3	2	1	17	4	2	10	.329	.802
2021	Cypress	22	88	25	31	8	1	4	24	1	8	13	.352	1.016
2021	Peninsula	38	118	7	30	6	2	1	9	2	8	19	.254	.663
2022	CSUN	51	200	45	68	17	1	4	24	9	28	33	.340	.917
CARE	ER TOTALS	131	482	91	154	34	6	10	74	16	46	75	.320	.851
NCAA	TOTALS	51	200	45	68	17	1	4	24	9	28	33	.340	.917
ABL T	OTALS	38	118	7	30	6	2	1	9	2	8	19	.254	.663
NJCA	A TOTALS	42	164	39	56	11	3	5	41	5	10	23	.341	.919



# Garner SPOLJARIC | RHP | Embry-Riddle

HEIGHT WEIGHT B/T YEAR

6-1 185 R/R SR

School: Embry-Riddle (Sunshine State) Born: August 19, 1999 (22 y/o) Hometown: Lisle, Ontario, Canada High School: Homeschool



#### CAREER NOTES

**EMBRY-RIDDLE**: Spent time as a starter and reliever for the Eagles in 2022, made a career-high seven starts and 18 appearances... Threw a season-high 6.2 innings on March 13, 2022 in a start against Palm Beach Atlantic... Transferred to Embry-Riddle after two years at Stetson (Atlantic Sun).

**NORTHWOODS LEAGUE:** Made 11 appearances, two starts for the Dock Spiders in 2021... Threw a seasonhigh five innings in his final appearance against Lakeshore on July 24, 2021... Earned the win on July 11, 2021 against Kenosha after the Dock Spiders tallied six runs in the sixth innings to win 9-7.

STETSON: Used as a starter during parts of the 2021 season, included a season-high four innings with six strikeouts against Florida... Made first NCAA appearance on February 14, 2020 against Manhattan... Did not allow a run in 2020 over 9.2 innings... Transferred to Stetson after two years at Heartland Community College in Normal, Illinois.

**HEARTLAND**: Compiled 70 strikeouts over 48 innings during the 2019 season... Struck out at least nine batters in five of 11 starts in 2019... Struck out a career-high 12 batters on March 10, 2019 against Lakeland.

**KELOWNA (WCL)**: Made two starts for the Falcons in the West Coast League during 2019... Earned the win on July 6, 2019 against Walla Walla.


**PERSONAL:** Dad, Paul, pitched in Major League Baseball from 1994 until 2000 for Toronto, Seattle, Philadelphia and Kansas City... Godfather, Mike Timlim, pitched 17 years in the majors between Toronto, Boston, St. Louis, Seattle, Baltimore and Philadelphia, won four World Series titles between Toronto (1992, 1993) and Boston (2004, 2007).

YR.         TEAM         W-L         ERA         G         GS         CG         SV         IP         H         R         ER         HR         BB           2018         Heartland         1-0         9.82         7         0         0         0         11.0         13         12         12         0         5           2019         Heartland         3-1         3.19         11         10         1         0         48.0         39         23         17         0         21           2019         Kelowna         1-0         2.16         2         2         0         0         8.1         5         3         2         1         4           2020         Stetson         3-0         0.00         6         0         0         1         9.2         5         0         0         0         4           2021         Stetson         0-1         6.75         15         3         0         1         21.1         22         18         16         1         23           2021         Fond du Lac         1-1         6.75         11         2         0         0         20.0         16<															
2019         Heartland         3-1         3.19         11         10         1         0         48.0         39         23         17         0         21           2019         Kelowna         1-0         2.16         2         2         0         0         8.1         5         3         2         1         4           2020         Stetson         3-0         0.00         6         0         0         1         9.2         5         0         0         0         4           2021         Stetson         0-1         6.75         15         3         0         1         21.1         22         18         16         1         23           2021         Fond du Lac         1-1         6.75         11         2         0         0         20.0         16         15         15         2         17           2022         Embry-Riddle         4-3         5.06         18         7         0         0         42.2         46         30         24         2         23           CAREER TOTALS         13-6         4.81         70         24         1         1         161.0         146 </th <th>YR.</th> <th>TEAM</th> <th>W-L</th> <th>ERA</th> <th>G</th> <th>GS</th> <th>CG</th> <th>SV</th> <th>IP</th> <th>Н</th> <th>R</th> <th>ER</th> <th>HR</th> <th>BB</th> <th>K</th>	YR.	TEAM	W-L	ERA	G	GS	CG	SV	IP	Н	R	ER	HR	BB	K
2019         Kelowna         1-0         2.16         2         2         0         0         8.1         5         3         2         1         4           2020         Stetson         3-0         0.00         6         0         0         1         9.2         5         0         0         0         4           2021         Stetson         0-1         6.75         15         3         0         1         21.1         22         18         16         1         23           2021         Fond du Lac         1-1         6.75         11         2         0         0         20.0         16         15         15         2         17           2022         Embry-Riddle         4-3         5.06         18         7         0         0         42.2         46         30         24         2         23           CAREER TOTALS         13-6         4.81         70         24         1         1         161.0         146         101         86         6         97           NCAA TOTALS         7-4         4.89         39         10         0         2         73.2         73         48<	2018	Heartland	1-0	9.82	7	0	0	0	11.0	13	12	12	0	5	11
2020 Stetson         3-0         0.00         6         0         0         1         9.2         5         0         0         0         4           2021 Stetson         0-1         6.75         15         3         0         1         21.1         22         18         16         1         23           2021 Fond du Lac         1-1         6.75         11         2         0         0         20.0         16         15         15         2         17           2022 Embry-Riddle         4-3         5.06         18         7         0         0         42.2         46         30         24         2         23           CAREER TOTALS         13-6         4.81         70         24         1         1         16.10         146         101         86         6         97           NWL TOTALS         7-4         4.89         39         10         0         2         73.2         73         48         40         3         50           NWL TOTALS         1-1         6.75         11         2         0         0         20.0         16         15         15         2         17	2019	Heartland	3-1	3.19	11	10	1	0	48.0	39	23	17	0	21	70
2021         Stetson         0-1         6.75         15         3         0         1         21.1         22         18         16         1         23           2021         Fond du Lac         1-1         6.75         11         2         0         0         20.0         16         15         15         2         17           2022         Embry-Riddle         4-3         5.06         18         7         0         0         42.2         46         30         24         2         23           CAREER TOTALS         13-6         4.81         70         24         1         1         161.0         146         101         86         6         97           NCAA TOTALS         7-4         4.89         39         10         0         2         73.2         73         48         40         3         50           NWL TOTALS         1-1         6.75         11         2         0         0         20.0         16         15         15         15         2         17           NJCAA TOTALS         4-1         4.42         18         10         1         0         59.0         52         35 <td>2019</td> <td>Kelowna</td> <td>1-0</td> <td>2.16</td> <td>2</td> <td>2</td> <td>0</td> <td>0</td> <td>8.1</td> <td>5</td> <td>3</td> <td>2</td> <td>1</td> <td>4</td> <td>7</td>	2019	Kelowna	1-0	2.16	2	2	0	0	8.1	5	3	2	1	4	7
2021 Fond du Lac       1-1       6.75       11       2       0       0       20.0       16       15       15       2       17         2022 Embry-Riddle       4-3       5.06       18       7       0       0       42.2       46       30       24       2       23         CAREER TOTALS       13-6       4.81       70       24       1       1       161.0       146       101       86       6       97         NCAA TOTALS       7-4       4.89       39       10       0       2       73.2       73       48       40       3       50         NWL TOTALS       1-1       6.75       11       2       0       0       20.0       16       15       15       2       17         NJCAA TOTALS       4-1       4.42       18       10       1       0       59.0       52       35       29       0       26	2020	Stetson	3-0	0.00	6	0	0	1	9.2	5	0	0	0	4	15
2022         Embry-Riddle         4-3         5.06         18         7         0         0         42.2         46         30         24         2         23           CAREER TOTALS         13-6         4.81         70         24         1         1         161.0         146         101         86         6         97           NCAA TOTALS         7-4         4.89         39         10         0         2         73.2         73         48         40         3         50           NWL TOTALS         1-1         6.75         11         2         0         0         20.0         16         15         15         2         17           NJCAA TOTALS         4-1         4.42         18         10         1         0         59.0         52         35         29         0         26	2021	Stetson	0-1	6.75	15	3	0	1	21.1	22	18	16	1	23	30
CAREER TOTALS 13-6 4.81 70 24 1 1 161.0 146 101 86 6 97  NCAA TOTALS 7-4 4.89 39 10 0 2 73.2 73 48 40 3 50  NWL TOTALS 1-1 6.75 11 2 0 0 20.0 16 15 15 2 17  NJCAA TOTALS 4-1 4.42 18 10 1 0 59.0 52 35 29 0 26	2021	Fond du Lac	1-1	6.75	11	2	0	0	20.0	16	15	15	2	17	22
NCAA TOTALS         7-4         4.89         39         10         0         2         73.2         73         48         40         3         50           NWL TOTALS         1-1         6.75         11         2         0         0         20.0         16         15         15         2         17           NJCAA TOTALS         4-1         4.42         18         10         1         0         59.0         52         35         29         0         26	2022	Embry-Riddle	4-3	5.06	18	7	0	0	42.2	46	30	24	2	23	42
NWL TOTALS         1-1         6.75         11         2         0         0         20.0         16         15         15         2         17           NJCAA TOTALS         4-1         4.42         18         10         1         0         59.0         52         35         29         0         26	CARE	ER TOTALS	13-6	4.81	70	24	1	1	161.0	146	101	86	6	97	192
NJCAA TOTALS 4-1 4.42 18 10 1 0 59.0 52 35 29 0 26	NCAA	TOTALS	7-4	4.89	39	10	0	2	73.2	73	48	40	3	50	87
	NWL	TOTALS	1-1	6.75	11	2	0	0	20.0	16	15	15	2	17	22
WCL TOTALS 1-0 2.16 2 2 0 0 8.1 5 3 2 1 4	NJCA	A TOTALS	4-1	4.42	18	10	1	0	59.0	52	35	29	0	26	81
	WCL	TOTALS	1-0	2.16	2	2	0	0	8.1	5	3	2	1	4	7

YEAR

**HISTORY & RECORDS** 





# Tommy STEVENSON | C | Missouri Southern State

HEIGHT WEIGHT

6-4

225 R/

R/R S0

B/T

School: Missouri Southern State (MIAA) Born: September 13, 2000 (21 y/o) Hometown: St. Louis, MO High School: Kirkwood (MO)



# AWARDS & HONORS

All-Mid America Athletics Association Second Team (2022)
Mid America Athletics Association Freshman of the Year (2021)
All-Mid America Athletics Association Second Team (2021)

#### **CAREER NOTES**

MISSOURI SOUTHERN STATE: Appeared in all but two games over his three year career with the Lions... All-Mid America Athletics Association Second Team selection in 2022, after finishing runner-up in slugging percentage and home runs per game in the MIAA... One of nine Lions selected to All-MIAA teams in 2022... Seventh-most valuable hitter in the MIAA by *Driveline* cWAR, worth 2.97 WAR... Led the MIAA in w0BA (.553), second in ISO (.416) and wRC+ (179.3)... Tallied a hit in 33 of 40 games played during the 2022 season... Nabbed seven of 22 stolen base attempts in 25 starts behind the plate during 2022... MIAA Freshman of the Year, Second Team All-MIAA selection in 2021... Tallied 13 home runs as a freshman, set the Missouri Southern State freshman home run record before teammate Tregham Parker tallied 14 in 2022... Set Missouri Southern State single-game record with six hits, set career-high with six RBI on March 27, 2021 in an 18-17 win at Fort Hays State... Hit first-career walk-off on February 23, 2020 with a two-run home run against Southwest Minnesota State.

**PREP**: Four year member of Kirkwood's (MO) varsity team... Hit .400 during his senior year with eight home runs and 66 RBI... Two-time first team All-Conference selection.

YR.	TEAM	G	AB	R	Н	2B	3B	HR	RBI	SB	BB	K	AVG	OPS
2020	MO. Southern St.	20	75	14	25	7	0	3	17	4	11	13	.333	.979
2021	MO. Southern St.	43	175	37	57	19	1	13	51	0	18	36	.326	1.060
2022	MO. Southern St.	40	156	44	60	11	3	16	42	2	27	51	.385	1.285
CARE	ER TOTALS	103	406	95	142	37	4	32	110	6	56	100	.350	1.132



# Evan STONE | OF | South Carolina

HEIGHT WEIGHT B/T YEAR
6-0 180 S/R FR

School: South Carolina (SEC) Born: September 25, 2002 (19 y/o) Hometown: Irmo, SC High School: Dutch Fork (SC)



# **CAREER NOTES**

**SOUTH CAROLINA**: Appeared in 45 games, 44 in centerfield, made 27 starts for the Gamecocks during his first season... Tallied first career hit on March 13, 2022 against top-ranked Texas... Part of the 16th-best recruiting class by *Baseball America*.

**PREP:** Named the seventh-best third base prospect in South Carolina by *Perfect Game...* 2021 All-Region selection... Hit .356 during his senior season with a 1.200 OPS in 23 games... 2021 *Perfect Game* Preseason All-American... Missed sophomore and junior seasons due to injuries during football season... Won back-to-back South Carolina 5A football state titles.

### **CAREER STATISTICS**

YR.	TEAM	G	AB	R	Н	2B	3B	HR	RBI	SB	BB	K	AVG	OPS
2022	South Carolina	45	83	16	16	2	0	0	4	2	10	30	.193	.547
CARE	ER TOTALS	45	83	16	16	2	0	0	4	2	10	30	.193	.547

	DOCK SPIDERS ALUMNI IN PRO BALL														
AAA	Nick Fortes - C (2017)Jacksonville (MIA)		Durbin - INF (2020)Augusta (ATL) on Wulff - RHP (2017) .Rancho Cucamonga (LAD)												
AA	Zach Bryant - RHP (2017-18)Portland (BOS)														
	Chris Cornelius - INF (2017)	Mike F	Kostyshock - RHP (2017-18)ACL Rockies (COL) Pascoe - RHP (2017)FCL Marlins (MIA) uddreth - RHP (2021)ACL White Sox (CHW)												
A+	Ryan Bergert - RHP (2020)Fort Wayne (SDP) Theo Denlinger - RHP (2020) Winston-Salem (CHW) Conor Dryer - RHP (2018-19)Bowling Green (TB)		ic Yearego - RHP (2017) ACL Athletics (OAK) abowski - 1B (2018)ACL Rockies (COL)												
	Alex Erro - INF (2018)       Greenville (BOS)         AJ Lewis - UTL (2017)       Spokane (COL)         Ryan Loutos - RHP (2020-21)       Peoria (STL)         John Rhodes - INF (2020)       Aberdeen (BAL)	INDY Kyle H	uckaby - LHP (2017)Lake Country (Am. Assoc.)												

Team as of MLB/MiLB Opening Day, 2022 // Independent teams are not affiliated with a MLB organization

**2022 OPPONENTS** 





# Tyler TORNBERG | RHP | Rutgers

6-1 WEIGHT WEIGHT

R/R

B/T

YEAR
R-FR

School: Rutgers (Big 10) Born: May 18, 2002 (21 y/o) Hometown: Chatham, NJ High School: Chatham (NJ)




# CAREER NOTES

**RUTGERS**: Did not appear in first season with the Scarlet Knights... Joined Rutgers after two years the County College of Morris.

**COUNTY COLLEGE OF MORRIS**: Appeared in two games, both starts, during his two years with the Titans... Served as team captain... Struck out five batters in both starts during the 2021 season... Set career-high with 3.1 innings on March 27, 2021 at Brookdale... Made collegiate debut on March 21, 2021 against Rowan College of South Jersey-Gloucester... Did not appear during the COVID-shortened 2020 season.

**PREP**: Started high school career at Jserra (CA) before moving to New Jersey before his junior year season... Plays with high school teammate, former Fond du Lac Dock Spiders pitcher, Ben Gorski at Rutgers.

YR.	TEAM	W-L	ERA	G	GS	CG	SV	IP	Н	R	ER	HR	BB	K
2021	Morris						DID N	NOT PLAY	1					
2021	Morris	0-2	3.38	2	2	0	0	5.1	7	10	2	1	4	10
2022	Rutgers						DID N	NOT PLAY	1					
CARE	ER TOTALS	0-2	3.38	2	2	0	0	5.1	7	10	2	1	4	10
NCAA	TOTALS	-	-	-	-	-	-	-	-	-	-	-	-	-
NJCA	A TOTALS	0-2	3.38	2	2	0	0	5.1	7	10	2	1	4	10



# Luke VAKS | RHP | College of Charleston

HEIGHT WEIGHT B/T YEAR

6-1 195 R/R S0

School: College of Charleston (CAA) Born: May 7, 2002 (20 y/o) Hometown: Mays Landing, NJ High School: Cedar Creek (NJ)



# **CAREER NOTES**


**COLLEGE OF CHARLESTON**: Made four appearances for the Cougars in 2022, all in relief... Threw a seasonhigh 1.1 innings on March 12, 2022 against UMass-Lowell... Made first appearance as a Cougar on March 9, 2022 against Penn... Transferred to Charleston after a year at Old Dominion.

**OLD DOMINION**: Appeared in five games as a freshman, made one start... Threw a career-high two innings on March 10, 2021 at William & Mary, tied career-high with three strikeouts... Struck out a career-high three in first collegiate appearance on February 24, 2021... Selected as the 25th-best incoming freshman in Conference-USA by *Perfect Game*.

PREP: Named the 11th-best right-handed pitcher in New Jersey, the 19th-best overall prospect in the state by *Perfect Game*... Three-time *Perfect Game* Preseason All-American selection from 2018-2020...

YR.	TEAM	W-L	ERA	G	GS	CG	SV	IP	Н	R	ER	HR	BB	K
2021	Old Dominion	1-1	18.00	5	2	0	0	4.0	9	9	8	1	4	8
2022	Charleston	0-0	9.00	4	0	0	0	3.0	5	3	3	0	3	4
CARE	ER TOTALS	1-1	14.14	9	2	0	0	7.0	14	12	11	1	7	12





175 6-0

L/L SO

School: Illinois (Big 10) Born: April 16, 2003 (19 y/o) Hometown: Joliet, IL High School: Joliet Catholic (IL)



#### DOCK SPIDERS RECORDS

Lowest Single-Season ERA (1.16, 2020)

#### CAREER NOTES

**ILLINOIS:** Has appeared exclusively out of the bullpen for the Fighting Illini... Made Illini-career-high 15 appearances out of the bullpen in 2022... Ended the season with a five inning scoreless streak, allowed one run in his final seven appearances of the 2022 season... Tied careerhigh with four innings pitched on April 12, 2022 against Illinois State... Recorded the second-lowest ERA out of all Illini pitchers in 2021... Appeared in three games as a reliever in 2020 before COVID-19 cut the season short.

NORTHWOODS LEAGUE: Becomes one of just three Dock Spiders to be with the team for at least three seasons (Andrew Bullock, Nate Thomas)... Was one of three Dock Spiders relivers to throw at least 30 innings in 2021... Threw a career-high four innings on July 11, 2021 against Kenosha... In 2020, set the Dock Spiders franchise record for the lowest single-season ERA (1.16)... Struck out a career-high six on July Bullock as the only Dock Spiders to play 17, 2020 at Wisconsin Rapids.



Alex Vera joins Andrew Thomas and Nate at least three years with the team.

**PREP**: Ranked as the third-best left-handed pitcher and the 22nd-best overall prospect out of Illinois by Perfect Game... Was nationally ranked as the 68th-best left-handed pitcher by Perfect Game... Threetime Perfect Game Preseason All-American.

YR.	TEAM	W-L	ERA	G	GS	CG	SV	IP	Н	R	ER	HR	BB	K
2020	Illinois	0-0	8.10	3	0	0	0	3.1	9	7	3	0	3	3
2020	Fond du Lac	2-0	1.16	8	2	0	0	23.1	13	3	3	0	5	27
2021	Illinois	0-0	3.94	12	0	0	0	16.0	17	7	7	3	7	12
2021	Fond du Lac	3-1	3.58	16	1	0	3	32.2	26	15	13	3	15	28
2022	Illinois	0-1	4.37	15	0	0	2	22.2	25	13	11	2	9	15
CARE	ER TOTALS	5-2	3.40	54	3	0	5	98.0	90	45	37	8	39	85
NCAA	TOTALS	0-1	4.50	30	0	0	2	42.0	51	27	21	5	19	30
NWL	TOTALS	5-1	2.57	24	3	0	3	56.0	39	18	16	3	20	55



# Austin WAGNER | LHP | University of Mary

HEIGHT WEIGHT

6-3 230

School: University of Mary (NSIC) Born: July 29, 1999 (22 y/o) Hometown: Fond du Lac, WI High School: Fond du Lac (WI) B/T YEAR L/L JR



#### AWARDS & HONORS

Northwoods League Champion (2018)

# DOCK SPIDER/MARY RECORDS

Mary Single-Season Strikeouts (91, 2022) Mary Single-Game Strikeouts (15, 2022) Dock Spiders Single-Season Wins (6, 2018)

#### **CAREER NOTES**

UNIVERSITY OF MARY: Broke Dale Dingmann's single-season strikeout record at Mary with 91 punch outs, record was set in 2000 at 73... Top-10 in the Northern Sun Intercollegiate Conference in innings (64.2), strikeouts (91), fewest walks allowed (12) and opponents average (.207)... Fifth-most valuable pitcher in the NSIC, second-most valuable junior by *Driveline* cWAR with 2.41 wins above replacement... Tied career-high in innings with seven on May 1, 2022 against Northern State, allowed one earned run... Set career-high, Mary program record, with 15 strikeouts in 5.2 innings against Minnesota-Duluth on April 16, 2022... Struck out 27 batters between two starts on April 9 and 16, 2022 against Upper lowa and Minnesota-Duluth in 11.2 innings... March 1, 2022 NSIC Pitcher of the Week... Tied former career-high with 11 strikeouts on February 26 against UC-Colorado Springs in his second start of 2022... Tabbed as the number one starter in the Marauders rotation... Led Mary in ERA (2.29), WHIP (0.81) and strikeouts (50) during 2021 season... Made eight starts, including a then career-high seven innings and 11 strikeouts on May 7, 2021 against Northern State... Allowed four earned runs in his final five starts... Transferred to Mary after spending 2020 at Abilene Christian.



In 2022, Wagner break both the single-season and single-game strikeout records for Mary in the span of a week (April 16-23).

# WAGNER STARTS WITH 10+ K

4/16/22 vs. Minnesota-Duluth 15
4/9/22 vs. Upper lowa12
2/26/22 at UC-Colorado Springs11
E /7/21 vo Northorn State 11

BOLD INDICATES CAREER HIGH

ABILENE CHRISTIAN: Made four starts in his only year at Abilene Christian before COVID-19 ended the season... Led the Southland Conference in K/BB ratio [22/1] and BB/9 (0.49), top-10 in ERA [1.96] and WHIP [0.82]... 22/1 K/BB ratio was sixth-best in NCAA Division One... Allowed all four earned runs on the year in final start on March 6, 2020 at Northwestern State. Transferred after two years at Ellsworth Community College.



NORTHWODS LEAGUE: Made 11 appearances, seven starts for the Dock Spiders during the 2018 championship-winning season... Set the franchise record for most wins in a season with six, tied for second in the Northwoods League... 1.91 ERA was third-best in franchise history at the time... Was one of three players from Wisconsin on the Dock Spiders roster when the team won the 2018 title... Made one appearance in the Summer Collegiate World Series against Duluth in game two... Set career-high with seven innings against Rockford on July 17... Allowed two runs or less in every appearance.

**ELLSWORTH**: Made six starts and 16 appearances over two years with the Panthers... First 2019 NJCAA Division Two Player of the Week on January 27, 2018 after striking out five in four innings against Paris Junior College... Recorded first career save on April 10, 2018 against Northeast Community College.

YR.	TEAM	W-L	ERA	G	GS	CG	SV	IP	Н	R	ER	HR	ВВ	K
2018	Ellsworth	3-3	5.72	13	3	0	2	28.1	42	28	18	5	7	34
2018	Fond du Lac	6-1	1.91	11	7	0	0	47.0	41	10	10	0	11	39
2019	Ellsworth	1-2	7.30	3	3	0	0	12.1	16	13	10	1	6	15
2020	Abilene Christ	ian1-2	1.96	4	4	0	0	18.1	14	9	4	2	1	22
2021	Mary	3-0	2.29	8	8	1	0	39.1	24	10	10	3	8	50
2022	Mary	5-3	3.06	11	11	3	0	64.2	51	30	22	6	12	91
CARE	ER TOTALS	19-11	3.17	50	36	4	2	210.0	188	100	74	17	45	251
NCAA	TOTALS	9-5	2.65	23	23	4	0	122.1	89	49	36	11	21	163
NJCA	A TOTALS	4-5	6.20	16	6	0	2	40.2	58	41	28	6	13	49
NWL	TOTALS	6-1	1.91	11	7	0	0	47.0	41	10	10	0	11	39



Wagner was one half of a tandem with Jon Young in 2018 that saw both Dock Spider arms post sub-two ERA's, and saw Wagner set the franchise-record with six wins.

<del></del>



**2022 OPPONENTS** 

### FOND DU LAC DOCK SPIDERS HISTORY

In 2022, the Dock Spiders are in their sixth season, and join the Fond du Lac Panthers as the only two baseball teams to play at least five years in the city. As part of a partnership between the Wisconsin Timber Rattlers, the High-A affiliate of the Milwaukee Brewers, and Marian University, the Dock Spiders entered the Northwoods League as the 20th franchise. The 20 franchises saw the league become the first summer collegiate league in the United States to reach the 20 team mark.



It started on August 15, 2016, when the Timber Rattlers and Marian University announced a partnership to bring baseball back to Fond du Lac for the first time since 1953. Rob Zerjav was tabbed as team president and a new ownership group, Fond du Lac Baseball Club, LLC, was formed to oversee the new franchise.



Then came the name, and Brandiose, whose work includes the Hartford Yard Goats, El Paso Chihuahuas and countless minor league teams, was tabbed to create the new look. Over 800 names were submitted from the Fond du Lac area, and five finalists were picked. Dock Spiders beat out the Barn Owls, Lake Flies, Pipsqueaks and Shantymen.

Fans loved the new name, and Sports Illustrated named the team as one of the best attention-grabbing new baseball team names in 2017.

Finally, a little less than a year after the team was introduced, it was time to play ball. The Dock Spiders took the field for game one on May 30, 2017, more than 60 years after the Panthers took the field for the final time. They fell 11-6 at Werner Park to the Madison Mallards, but returned home and took the home opener over Wisconsin Rapids on June 1, 2017. Connor Johnson got the start and went six shutout innings with eight strikeouts and combined with Dominic Yeargo to limit the Rafters to one run in a 4-1 Dock Spiders win.




The Dock Spiders just missed out on the playoffs in 2017, losing out on a three-way tiebreaker to the Lakeshore Chinooks after a furious 22-14 run in the second half to finish the year at 38-34.

2018 saw a year of new heights for the Dock Spiders. After just missing out on the playoffs in 2017, the Dock Spiders clinched a wild card spot with a 39-31 record to make the playoffs for the first time in franchise history. What came next is something that's become common in Fond du Lac over, late August wins.



After a 17-5 win in their first playoff game, the Dock Spiders reached the Summer Collegiate World Series with a 3-1 win over the Kalamazoo Growlers. In the Summer Collegiate World Series against the Duluth Huskies, the Dock Spiders won their first-ever home playoff game in the series opener thanks to a complete game shutout from Connor Cook on 97 pitches. After Duluth tied the series in game two, the Dock Spiders won their first Northwoods League title in game three after a two-RBI Alex Henwood single in the seventh sealed the 4-3 win.





In 2020, the Northwoods League switched to a pod format due to the COVID-19 pandemic. The Dock Spiders played in the Wisconsin-Illinois Pod with La Crosse, Green Bay, Rockford, Wisconsin Rapids and Wausau. The roster featured the only two Dock Spiders to play four years with the franchise, Andrew Bullock and Nate Thomas, and fan-favorite Tim Elko.

The Dock Spiders went a franchise-best 31-17 during the shortened season, and swept the playoffs en route to their second Northwoods League title.

In the offseason, the Dock Spiders and the Wisconsin Timber Rattlers were both acquired by Third Base Ventures LLC. The Dock Spiders continued to be the sister team of the Timber Rattlers, and were both brought under new, local ownership headed by Craig Dickman, Rob Zerjav and Brad Raaths. All three are natives of Northeast Wisconsin, including Zerjav, who serves as the Dock Spiders and Timber Rattler team president.



The Dock Spiders followed up their 2020 season with another record-breaking season in 2021. Not only did the Dock Spiders cross the 40-win mark for the first time in team history, but Chandler Simpson set a new league record with 55 stolen bases along with a new single-season Northwoods League team record of 235. The mark of 235 lapped the previous team record of 83 stolen bases set in 2018.



# FOND DU LAC BASEBALL HISTORY

Baseball in Fond du Lac has been a staple to the community for over 130 years. The Fond du Lac Mudhens took the field in 1891 in the Wisconsin State League, which marked the beginning of baseball in the city. The Mudhens featured four future major league players, including Jim Hughey, who started 113 games in the National League between 1893 and 1900.




NAMES (AND LEAGUES, AND LEVELS) THROUGH THE YEARS	
2017-PresFond du Lac Dock Spiders (Northwoods, NWL)	20
1940-42, 46-53 Fond du Lac Panthers (Wisconsin State, D)*	194
1913 Fond du Lac Molls (Wisconsin-Illinois, C)	19
1911 Fond du Lac Mudhens (Wisconsin-Illinois, C)	19
1909-10 Fond du Lac Giants (Wisconsin-Illinois, C/D)**	191
1908 Fond du Lac Cubs (Wisconsin-Illinois, D)	191
1907 Fond du Lac Webfoots (Wisconsin State)	191
1891 Fond du Lac Mudhens (Wisconsin State)	189

\*Affiliated with the New York Yankees in 1942 and from 1946-52 \*\*Giants were a Class D team in 1909 and a Class C team in 1910 Fond du Lac has been home to seven different minor league franchises, most recently the Fond du Lac Panthers, who played from 1940-1942 and 1946-1953 at the Fairgrounds Baseball Diamond. The Panthers became the first team from Fond du Lac to make the playoffs, reaching the Wisconsin State League Finals in 1940, and were the first Fond du Lac minor league team to become affiliated as a Class D affiliate of the New York Yankees in 1942 and again from 1946 until 1952.

The Panthers featured a number of future major league players, and also saw country music Hall of Famer Charley Pride appear on the mound in two games during the 1953 season. Pride, who played in the Yankees minor league system along with time in Mexico, went on to win four Grammy awards and tally 52 Top-10 hits.

The Dock Spiders held a Throwback Night on August 6, 2021, honoring the Panthers with special jerseys that were auctioned to benefit charity following their game against the Madison Mallards at Herr-Baker Field.

Other teams include the Fond du Lac Mudhens (1891, 1911), Webfoots (1907), Cubs (1908), Giants (1909-10) and the Molls (1913). Prior to the Dock Spiders, teams played in the Class C Wisconsin-Illinois League, similar to Low-A, and the Class D Wisconsin State League, which was on par with a modern-day Rookie League.



# FOND DU LAC ALUMNI IN THE MAJOR LEAGUES

NAME	POS	YEAR IN FDL	FOND DU LAC TEAM	TEAM	DEBUT
Nick Fortes	C/INF/OF	2017	Fond du Lac Dock Spiders	Miami Marlins	2021
Ron Blackburn	RHP	1953	Fond du Lac Panthers	Pittsburgh Pirates	1958
Pedro San Martin	INF	1953	Fond du Lac Panthers	New York Cubans*	1948
Moe Thacker	C	1952	Fond du Lac Panthers	Chicago Cubs	1958
Lou Skizas	3B/0F	1949	Fond du Lac Panthers	New York Yankees	1956
Jack Sheehan	INF	1913	Fond du Lac Molls	Brooklyn Dodgers	1920
Paul Wachtel	RHP	1913	Fond du Lac Molls	Brooklyn Dodgers	1917
Earl Smith	OF	1913	Fond du Lac Molls	St. Louis Browns	1916
Happy Felsch	CF	1913	Fond du Lac Molls	Chicago White Sox	1915
Mutz Ens	1B	1913	Fond du Lac Molls	Chicago White Sox	1912
Milt Stock	INF	1911	Fond du Lac Mudhens	New York Giants	1913
Marc Campbell	SS	1910-11	Fond du Lac Giants/Mudhens	Pittsburgh Pirates	1907
Andy Nelson	LHP	1909	Fond du Lac Giants	Chicago White Sox	1908
Art Watson	OF	1908-09	Fond du Lac Cubs/Giants	Brooklyn Tip-Tops**	1914
Joe Kutina	1B/0F	1908	Fond du Lac Cubs	St. Louis Browns	1911
Davey Crockett	1B	1908	Fond du Lac Cubs	Detroit Tigers	1901
Joe Kostal	RHP	1908	Fond du Lac Cubs	Louisville Colonels	1896
Tom Letcher	1B/0F	1907	Fond du Lac Webfoots	Milwaukee Brewers <sup>^</sup>	1891
Ace Stewart	2B	1891	Fond du Lac Mudhens	Chicago Cubs	1895
Harry Truby	2B	1891	Fond du Lac Mudhens	Chicago Cubs	1895
Hal Mauck	RHP	1891	Fond du Lac Mudhens	Chicago Cubs	1893
Jim Hughey	RHP	1891	Fond du Lac Mudhens	Milwaukee Brewers*	1891

<sup>\*</sup> Negro National League / \*\* Federal League / ^ American Association BOLD indicates played for the Dock Spiders

22 Total Players // 14 players made their ML debut after playing in FDL Data courtesy of Baseball-Reference

### FOND DU LAC NATIVES IN THE MAJOR LEAGUES

NAME	POS	TEAM	DEBUT	
Jim Ganter	2B/3B	Milwaukee Brewers	1976	Born January 5, 1953 in Fond du Lac
Nub Kleinke	RHP	St. Louis Cardinals	1935	Born May 19, 1911 in Fond du Lac
Bob Blewett	LHP	New York Giants	1902	Born June 28, 1877 in Fond du Lac

Data courtesy of Baseball-Reference



Happy Felsch became the first and only Fond du Lac alum to win a World Series when the White Sox won the 1917 title.



Jim Gantner spent 17 years in the majors, all of them with the Milwaukee Brewers. His 1,801 games played is third-most in franchise history behind Paul Molitar and Robin Yount.



Nick Fortes became the first Dock Spider to reach the majors when he made his debut with the Miami Marlins on September 18, 2021. Fortes is one of 20 Dock Spiders to be drafted and is one of 18 former Dock Spiders playing in affiliated ball.



# YEAR-BY-YEAR RESULTS

YEAR	RECORD	PCT	PLACE	GB	1ST HALF	2ND HALF	MANAGER
2021	43-28	.606	2nd	0.5	22-14 (1st)	21-14 (3rd)	Chuck Thielmann
2020*	31-17	.646	1st				Zac Charbonneau
2019	36-35	.583	3rd	9.5	14-22 (6th)	22-13 (2nd)	Zac Charbonneau
2018*	39-31	.557	4th	9.0	21-13 (3rd)	18-18 (5th)	Zac Charbonneau
2017	38-34	.524	T4th	14.0	16-20 (7th)	22-14 (2nd)	Zac Charbonneau
ALL-TIME	187-145	.563					

**BOLD** indicates playoff appearance | \* indicates championship

# **RECORD VS. OPPONENT**

TEAM	RECORD	2021	2020	2019	2018	2017
Battle Creek	13-7 (.650)			3-1	5-3	5-3
Green Bay	33-19 (.634)	7-5	8-4	5-7	7-1	6-2
Kalamazoo	11-9 (.550)			3-1	4-4	4-4
Kenosha	11-9 (.550)	3-1			3-5	5-3
Kokomo	3-1 (.750)			3-0		
Lakeshore	23-16 (.590)	8-3		7-5	5-3	3-5
La Crosse	7-1 (.875)		7-1			
Madison	16-24 (.400)	7-5		4-8	1-7	4-4
Rockford	16-16 (.500)	2-2	7-5		5-3	2-6
Traverse City	3-1 (.750)	3-1				
Wausau	33-15 (.688)	9-3	6-2	7-5	5-3	6-2
Wisconsin Rapids	20-28 (.417)	5-7	3-5	4-8	5-3	3-5

# RECORD BY MONTH

TEAM	RECORD	2021	2020	2019	2018	2017
May	6-4 (.600)	1-0		2-2	2-1	1-1
June	59-58 (.504)	20-10		11-19	17-11	11-18
July	82-60 (.578)	18-10	18-12	14-14	14-13	18-11
August	41-22 (.651)	5-7	13-5	9-0	6-6	8-4

# **2021 DOCK SPIDERS SPLITS**

BATTING	AVG	HR	RBI	R	OBP	OPS	PITCHING	W-L	ERA	SV	HR	ВВ	K
Home	.276	7	185	213	.371	.716	Home	21-14	3.81	11	9	182	284
Road	.269	17	189	211	.362	.730	Road	23-13	4.62	11	18	201	260
vs. GB	.273	5	75	77	.376	.710	vs. GB	7-5	3.97	4	3	46	90
vs. KEN	.255	2	20	30	.338	.671	vs. KEN	3-1	7.05	1	0	18	26
vs. LAK	.255	2	61	70	.355	.633	vs. LAK	8-3	4.55	5	10	63	98
vs. MAD	.298	6	63	73	.390	.784	vs. MAD	7-5	5.88	4	9	68	80
vs. ROC	.278	1	24	28	.390	.819	vs. ROC	2-2	3.06	1	1	22	38
vs. TC	.313	0	19	23	.422	.825	vs. TC	3-1	5.40	3	0	33	27
vs. WIR	.255	4	46	52	.344	.680	vs. WIR	5-7	3.41	1	2	74	76
vs. WIS	.269	4	66	71	.346	.727	vs. WIS	9-3	2.33	3	2	59	109
		AVG	AB	HR	BB				AVG	AB	Н	HR	
Leadoff		.318	528	5	74		Leadoff		.250	505	126	7	
Runners 0	ln	.264	1251	10	164		Runners On		.261	1223	319	9	
Bases Loa	Bases Loaded .276 9		98	0	70		Bases Loa	ded	.243	111	27	1	
RISP		.249	866	5	150		RISP		.252	773	195	6	
RISP, 2 Out	t	.227	366	3	45		RISP, 2 Out	:	.216	343	74	1	
							I .						

# 2021 NORTHWOODS LEAGUE STANDINGS

Great	Lakes	<b>East</b>	Divisio
-------	-------	-------------	---------

Kokomo^	45-27 (25-11), GB
Traverse City*	42-29 (21-14), 2.5 GB
Kenosha	39-33 (20-18), 6.0 GB
Rockford	29-41 (14-21), 15.0 GB
Battle Creek	
Kalamazoo	26-46 (11-25), 19.0 GB

#### Great Lakes West Division

Wisconsin	44-28 (23-14), GB
Fond du Lac*	43-28 (21-14), 0.5 GB
Madison^	39-32 (23-14), 4.5 GB
Wisconsin Rapids	38-34 (19-17), 6.0 GB
Lakeshore	31-39 (15-21), 12.0 GB
Green Bay	25-47 (12-25), 19.0 GB

#### Overall

St. Cloud*^	50-18 (26-10), GB
Makato%	44-24 (20-15), 6.0 GB
Kokomo^	45-27 (25-11), 7.0 GB
Waterloo*^	42-25 (19-14), 7.5 GB
Wisconsin	44-28 (23-14), 8.0 GB
Fond du Lac*	43-28 (21-14), 8.5 GB
Traverse City*	42-29 (21-14), 9.5 GB
Madison <sup>^</sup>	39-32 (23-14), 12.5 GB
Kenosha	39-33 (20-18), 13.0 GB
Wisconsin Rapids	38-34 (19-17), 14.0 GB
Willmar	
Rochester	30-37 (15-20), 19.5 GB
Lakeshore	31-39 (15-21), 20.0 GB
Bismark	30-38 (12-21), 20.0 GB
Duluth%	30-38 (18-16), 20.5 GB
Rockford	
La Crosse	28-40 (14-18), 22.5 GB
Eau Claire	
Minnesota	
Battle Creek	
Kalamazoo	
Green Bay	25-47 (12-25), 27.0 GB

#### **Great Plains East Division**

Waterloo*^	42-25 (19-14), GB
Duluth*	30-38 (18-16), 12.5 GB
La Crosse	28-40 (14-18), 14.5 GB
Eau Claire	27-41 (15-21), 15.5 GB
	10-26 (7-11), 16.5 GB

#### **Great Plains West Division**

St. Cloud*^	50-18 (26-10) GB
Makato <sup>%</sup>	44-24 (20-15), 6.0 GB
Willmar	32-36 (16-16), 18.0 GB
Rochester	30-37 (15-20), 19.5 GB
Bismark	

# Sub-Divisional Series (Best of 3)

Madison over **Fond du Lac** 2-0 Traverse City over Kokomo 2-1

St. Cloud over Mankato 2-0 Waterloo over Duluth 2-1

#### Divisional Championship (1 Game)

Traverse City over Madison 6-2 St. Cloud over Waterloo 6-3

#### Summer Collegiate World Series (1 Game)

Traverse City over St. Cloud 9-3

# YEAR-BY-YEAR TEAM BATTING LEADERS

YR	AVG (min. 194 PA)	HITS	HOME RUNS	RBI
2021	Chandler Simpson (.377)	Chandler Simpson (77)	Jackson Loftin (6)	Jackson Loftin (52)
2020*	Tim Elko (.351)	Sam Novitske (47)	Tim Elko (8)	Aaron Anderson (32)
2019	Zeb Adreon (.320)	Zeb Adreon/Tim Elko (54)	Tate Kolwyck (5)	Tate Kolwyck (31)
2018	Alex Erro (.348)	Alex Erro (62)	Cole Zabowski (4)	Alex Erro (35)
2017	Andrew Bullock (.322)	Andrew Bullock (66)	Brandon Wuff/Eric Gilgenbach (9)	Andrew Bullock (44)
YR	RUNS SCORED	DOUBLES	TRIPLES	STOLEN BASES
2021	Chandler Simpson (52)	Jackson Loftin /Conor Manthey (11)	Jay Harry (3)	Chandler Simpson (55)
2020*	Sam Novitske (32)	Sam Novitske [9]	4 Tied (1)	Victor Scott (16)
2019	Tim Elko/Zack Prajzner (33)	Andrew Bullock (15)	Tate Kolwyck/Cam McMillan (2)	Cam McMillan (9)
2018	Jack Wassel (31)	Cole Zabowski (8)	Alex Henwood (3)	Andrew Bullock (9)
2017	Luck Mangieri/AJ Lewis (42)	Andrew Bullock (17)	Thomas Luevano (4)	AJ Lewis (13)
YR	GAMES PLAYED	AT-BATS	WALKS	OPS (min. 194 PA)
2021	Ryan Lasko (59)	Chandler Simpson (204)	Jackson Loftin (38)	Jackson Loftin (.917)
2020*	Sam Novitske/Aaron Anderson (42)	Sam Novitske (153)	Aaron Anderson (35)	Tim Elko (.992)
2019	Zack Prajzner (51)	Tim Elko (182)	Zeb Adreon (34)	Zeb Adreon (.888)
2018	Andrew Bullock (56)	Mitch Boe (192)	Jack Wassel (32)	Alex Erro (.799)
2017	Luke Mangieri (56)	Luke Mangieri (213)	Luke Mangieri (34)	Brandon Wulff (.975)

48 games played in 2020, min. 127 PA needed to qualify

# YEAR-BY-YEAR TEAM PITCHING LEADERS

YR	ERA (min. 20.0 IP)	WINS	LOSSES	SAVES
2021	Nate Thomas (1.31)	Ben Gorski/Connor McKenna (4)	Connor McKenna (3)	Nate Thomas (6)
2020	Alex Vera (1.16)	Drew Irvine (4)	4 Tied (2)	Theo Denlinger (4)
2019	Ryan Bader (2.25)	Kyle Hall (4)	Houston Glad (7)	Max Cioffi (8)
2018	Jon Young (1.71)	Austin Wagner (6)	Jon Mierzwa (4)	Zach Bryant (10)
2017	Connor Johnsoon (1.36)	Zack Kesterson (5)	Zack Kesterson/Kyle Huckaby (5)	4 Tied (4)
YR	GAMES	INNINGS PITCHED	STRIKEOUTS	WALKS
2021	Gus Collins (18)	Connor McKenna (53.0)	Carlson Reed (39)	Austin Richardson (40)
2020	Theo Denlinger (13)	Jake Saum/Ryan Bergert (27.0)	Drew Irvine (38)	Jake Saum (29)
2019	River Carbone (19)	Aaron Funk (52.1)	Aaron Funk (69)	Aaron Funk (24)
2018	Connor Cook (20)	Jon Young (58.0)	Jon Mierzwa (43)	Bubba Horton (31)
2017	Zack Kesterson/Kyle Huckaby (17)	Zack Kesterson (59.1)	Kyle Huckaby/Ryan Connolly (51)	Ryan Connolly/Adam Eck (35)

**BOLD** indicates franchise record

# **LEAGUE LEADERS (BATTING)**

2021	SBChandler Simpson55 CSChandler Simpson/Jackson Loftin 10	

# **LEAGUE LEADERS (PITCHING)**

2021	BB
2019	LHouston Glad7
2018	ERA

# **NORTHWOODS LEAGUE RECORDS**

Single-Season SB Chandl	er Simpson55 (2021	n

# SINGLE SEASON TEAM RECORDS (BATTING)

SINGLE SEASON TEAM RECORDS (BATTING)		
	RUNS:	
	2017	426
	2021	424
	2020	353
	DOUBLES:	
642	2019	121
639	2021	100
	HOME RUNS:	
19	2017	46
15	2019	30
7	2020	28
	STOLEN BASES:	
374	2021	235
369	2018	83
325	2020	76
		RUNS:

# SINGLE SEASON TEAM RECORDS (PITCHING)

ERA:	STRIKEOUTS:
2018	2017574
20214.21	2019565
20174.38	2021544

# SINGLE SEASON TEAM RECORDS (TEAM)

WINS:	LOSSES:
202143	201935
201839	201734
201738	201935
MOST WINS (MONTH):	MOST LOSSES (MONTH):
lune, 202120	June, 201919
luly, 2021/2020/201718	June, 201718
lune, 201817	July, 201914
BEST RECORD (1ST HALF):	BEST RECORD (2ND HALF):
202122-14	201922-13
201822-13	201722-14

# **NORTHWOODS LEAGUE RECORDS**

NONTHWOODS ELACUL NECONDS	,	
	Win Streak	
Most SB (Season) 2021235	Losing Streak	

WIN/LOSING STREAKS:

# SINGLE SEASON TEAM RECORDS (BATTING)

AVERAGE: (min. 80 PA)	
John Rhodes	
Chandler Simpson	
Tim Elko	
Parker Noland	
Alex Erro	
Alen Henwood	
Aaron Anderson	
Victor Scott	
Taylor Jackson	
Aaron Anderson	

HITS:	
Chandler Simpson	77 (2021)
Andrew Bullock	66 (2017)
Alex Erro	62 (2018)
Luke Mangieri	62 (2017)
Nick Fortes	59 (2017)
Jackson Loftin	57 (2021)
Andrew Bullock	56 (2018)
Chris Cornellius	55 (2017)
3 Tied	54

# HOME RUNS: Brandon Wulff 9 (2017) Eric Gilgenbach 9 (2017) Tim Elko 8 (2020) Andrew Bullock 7 (2017) Jackson Loftin 6 (2021) Ryan Lasko 5 (2021) Tate Kolwyck 5 (2019) Caleb Summerhayes 5 (2017) 5 Tied 4

RBI:	
Jackson Loftin	52 (2021)
Andrew Bullock	44 (2017)
Eric Gilgenback	38 (2017)
Alex Erro	35 (2018)
Nick Fortes	34 (2017)
Aaron Anderson	33 (2020)
Tim Elko	32 (2020)
Ryan Lasko	32 (20201)
Andrew Bullock	32 (2018)
2 Tied	31

# RUNS SCORED: Chandler Simpson .52 (2021) Jackson Loftin .45 (2021) Al Lewis .42 (2017) Luke Magieri .42 (2017) Andrew Bullock .40 (2017) Victor Scott .39 (2021) Sam Novitske .36 (2020) Brandon Wulff .35 (2017) 2 Tied .33

DOUBLES:	
Andrew Bullock	17 (2017)
Andrew Bullock	15 (2019)
AJ Lewis	13 (2017)
Nick Fortes	12 (2017)
Zeb Adreon	12 (2019)
Jackson Loftin	11 (2021)
Luke Mangieri	11 (2017)
Brandon Wulff	11 (2017)
Thomas Luevano	11 (2017)
Connor Matheny	11 (2021)

TRIPLES:	
Thomas Luevano	4 (2017)
Luke Mangieri	3 (2017)
Alex Henwood	3 (2018)
Jay Harry	3 (2021)
Colton Neel	3 (2017)
9 Tied	2

STOLEN BASES:	
Chandler Simpson	55 (2021)
Jackson Loftin	49 (2021)
Victor Scott	37 (2021)
Ryn Lako	18 (2021)
Victor Scott	16 (2020)
AJ Lewis	16 (2020)
Tavian Josenberger	12 (2021)
Parker Nolan	10 (2020)
3 Tied	9

# SINGLE SEASON TEAM RECORDS (BATTING)

GAMES PLAYED:		AT-BATS:
Ryan Lasko	59 (2021)	Luke Mangieri
Andrew Bullock	56 (2018)	Andrew Bullock
Luke Mangieri	56 (2017)	Chandler Simpson
Jackson Loftin	55 (2021)	Nick Fortes
AJ Lewis	55 (2017)	Mitch Boe
Andrew Bullock	55 (2017)	Andrew Bullock
Connor Matheny	54 (2021)	Ryan Lasko
Nick Fortes	54 (2017)	Eric Gilgenbach
Eric Gilgenbach	54 (2017)	AJ Lewis
Chris Avers		Cole Zabowski

AT-BATS:	
Luke Mangieri	213 (2017)
Andrew Bullock	205 (2017)
Chandler Simpson	204 (2021)
Nick Fortes	202 (2017)
Mitch Boe	192 (2018)
Andrew Bullock	191 (2018)
Ryan Lasko	189 (2021)
Eric Gilgenbach	188 (2017)
AJ Lewis	187 (2016)
Cole Zabowski	186 (2018)

# WALKS: Jackson Loftin 38 (2021) Aaron Anderson 35 (2020) Luke Mangieri 34 (2017) Zed Adreon 34 (2019) AJ Lewis 32 (2017) Connor Manthey 32 (2021) Jack Wassell 32 (2018) 5 Tied 23

STRIKEUUTS:	
Eric Gilgenbach	62 (2017)
Cam McMillan	62 (2019)
Chris Ayers	52 (2018)
Connor Manthey	51 (2021)
Seth Sweet-Chick	48 (2021)
Chris Cornelius	45 (2017)
Duncan Hunter	44 (2019)
Ryan Lasko	42 (2021)
Brandon Wulff	40
Iordan Prondiz	40

CTDIVEGUITO.

John Rhodes	
Aaron Anderson	
Alex Henwood	
Parker Noland	
Zeb Adreon	
Jackson Loftin	
Jack Wassel	
Chandler Simpson	
Tim Elko	

ON-BASE PERCENTAGE: (min. 80 PA)

<b>OPS:</b> (min. 80 PA)	
John Rhodes	995 (2020)
Tim Elko	
Brandon Wulff	
Aaron Anderson	
Jackson Loftin	
Alex Henwood	
Andrew Bullock	904 (2017)
Zac Taylor	
Zeb Adreon	
Parker Noland	882 (2020)



# SINGLE SEASON TEAM RECORDS (PITCHING)

ERA: (min. 20.0 IP)	
Alex Vera	1.16 (2020)
Nate Thomas	1.31 (2021)
Connor Johnson	1.36 (2017)
Mitch Ebben	1.77 (2018)
Jake Carr	1.80 (2020)
Austin Wagner	1.91 (2018)
Drew Irvine	1.96 (2020)
Ben Gorski	1.98 (2021)
Carlson Reed	2.05 (2021)
Jon Mierzwa	2.20 (2017)

WINS:	
Austin Wagner	
Zack Kesterson	5 (2017)
Drew Irvine	4 (2020)
Ben Gorski	4 (2021)
Michael Hope	4 (2018)
Jack Collins	4 (2017)
Connor McKenna	4 (2021)
Kyle Hall	4 (2019)
14 Tied	3

# 

SAVES:	
Zach Bryant	
Max Cioffi	8 (2019)
Nate Thomas	6 (2021)
Theo Denlinger	4 (2020)
Nate Thomas	4 (2019)
Michael Hope	4 (2018)
10 Tied	3

GAMES:	
Connor Cook	
Michael Hope	19 (2018)
River Carbone	19 (2019)
Gus Collins	18 (2021)
Kyle Hall	18 (2019)
Carter Brown	17 (2018)
Mitch Ebben	17 (2018)
Zack Kesterson	17 (2017)
Kyle Huckaby	17 (2017)
3 Tied	16

59.1 (2017)
56.1 (2017)
53.0 (2021)
52.2 (2017)
52.1 (2019)
49.2 (2018)
48.1 (2017)
47.0 (2018)
47.0 (2019)
45.2 (2018)

STRIKEOUTS:	
Aaron Funk	69 (2019)
Kyle Huckaby	51 (2017)
Ryan Connolly	51 (2017)
Connor Johnson	49 (2017)
Jon Mierzwa	46 (2017)
Zack Kesterson	45 (2017)
Gunnar Kay	44 (2017)
Adam Eck	44 (2017)
4 Tied	39

WALKS:	
Austin Richardson	40 (2021)
Ryan Connolly	35 (2017)
Adam Eck	35 (2017)
Connor McKenna	31 (2021)
Bubba Horton	31 (2018)
Austin Sachen	30 (2021)
Jake Saum	29 (2020)
Jack Collins	28 (2017)
Carter Brown	27 (2018)
Aaron Funk	24 (2019)

# DOCK SPIDERS IN THE MLB DRAFT (20 PLAYERS)

IAME	YEAR	DRAFT YEAR	COLLEGE	POS	ACQUIRED	TEAM
ohn Rhodes	2020	2021	Kentucky	OF	3rd Round, 76 Pick	BAL
Ryan Bergert	2020	2021	West Virginia	RHP	6th Round, 190 Pick	SDP
heo Denlinger	2020	2021	Bradley	RHP	7th Round, 215 Pick	CHW
Caleb Durbin	2020	2021	Washington U in St. Lo	uis SS	14th Round, 427 Pick	ATL
Conor Dryer	2018,2019	2021	Univ. of Central Missou	ıri RHP	17th Round, 521 Pick	TBR
Orew Irvine	2020	2021	lowa	RHP	19th Round, 553 Pick	PIT
acob Kostyshoo	k 2018	2019	Arkansas	RHP	8th Round, 249 Pick	COL
Mitch Ragan	2018	2019	Creighton	RHP	15th Round, 448 Pick	NYM
ach Bryant	2018	2019	Jacksonville	RHP	15th Round, 462 Pick	CHC
Chris Cornelius	2017	2019	Missouri	SS	16th Round, 480 Pick	PHI
Brandon Wulff	2017	2019	Stanford	OF	17th Round, 521 Pick	LAD
Alex Erro	2018	2019	Northwestern	INF	17th Round, 527 Pick	BOS
Cole Zabowski	2018	2019	Ole Miss	1B	22nd Round, 527 Pick	DET
ac Taylor	2018	2019	Illinois	OF	25th Round, 762 Pick	CHC
lick Fortes	2017	2018	Ole Miss	C	4th Round, 117 Pick	MIA
Aike Pascoe	2017	2018	San Jacinto College	RHP	24th Round, 716 Pick	TOR
.uke Mangieri	2017	2018	Bradley	1B/0F	25th Round, 744 Pick	PIT
acob Voss	2018	2018	Creighton	RHP	27th Round, 811 Pick	LAA
(.V. Edwards	2017	2018	Cowley County CC	INF	36th Round, 1080 Pick	TBR
oe Breaux	2017	2017	McLennan CC	OF	36th Round, 1073 Pick	PHI

**BOLD** indicates reached MLB

# DOCK SPIDERS SIGNED AS UNDRAFTED FREE AGENTS (5 PLAYERS)

NAME	YEAR	COLLEGE	POS	TEAM
Jake Suddreth	2021	West Texas A&M Univ.	RHP	CHW
Ryan Loutos 2	2020,2021	Washington U in St. Louis	RHP	STL
Kyle Huckaby	2017	Benedictine U-Mesa	LHP	TOR
Dominic Yearego	2017	West Texas A&M	RHP	OAK
AJ Lewis	2017	Eastern Kentucky	C	COL

# NWL POST-SEASON ALL-STARS

2021	Chandler Simpson (Georgia Tech)	21
	Jackson Loftin (Oral Roberts)	
2020	Tim Elko (Ole Miss)	
	Sam Novitskie (Oregon)	21
	Parker Noland (Vanderbilt)	
	John Rhodes (Kentucky)	0
	Drew Irvine (lowa)	RHI
2018	Jon Young (Indiana Wesleyan)	RHI

# NWL POST-SEASON AWARDS

2021	Chandler Simpson (Georgia Tech)	Co_MVP

# NWL MID-SEASON ALL-STARS

2021	Chandler Simpson (Georgia Tech)21	3
	Jackson Loftin (Oral Roberts)S	3
	Carlson Reed (West Virginia)RHI	נ
2019	Andrew Bullock (Western Carolina) Dł	1
	Zeb Adreon (lowa)0	Ē
2018	Mike Hope (Shippensburg)RHI	כ
	Jon Young (Indiana Wesleyan)RHI	נ
2017	Connor Johnson (Catawba)LHI	כ
	Jon Mierzwa (Catholic Univ. of America) RHI	)

# **DOCK SPIDERS ALL-TIME ROSTER**

- Δ -		0001/ 0	0010 10
••	0010	COOK, Connor	
ABRAMOVICH, Max		CORNELIUS, Chris	
ADAMS, Jacob		COWLES, Jonathan	
ADREON, Zeb		CRINIGAN, Alex	2018
AGNE, Anthony		- D -	
ALDRICH, Chris		DAY, Andrew	
ALEXANDER, Jack	2019-20	DELABIO, Jacob	
ALFONSO, Alex	2018	DENLINGER, Theo	2020
ALL, Kollyn	2020	DIAMOND, Derek	2020
AMENT, Ryan	2021	DIRKER, Isaac	2019
ANDERSON, Aaron	2019-20	DONOVAN, Shane	2018
AYERS, Chris	2018	DOWNS, Max	2019
- B -		DRYER, Conor	2018-19
BADER, Ryan	2019	DUBOW, Brad	2017
BAKER, Tristan	2017	DUFFY, Ryan	2019-20
BALL, Aaron	2019	DUGANDZIC, Nick	2019
BARNARD, Bobby	2020	DUNDAS, Cooper	
BARTELS, Carson		DURBIN, Caleb	2020-21
BARTON, Jacob		- E -	
BASS, Sam		EBBEN, Mitch	2018
BELLISSIMO, Jared		ECK, Adam	
BENCH, Justin		EDWARDS, K.V.	
BERGERT, Ryan		ELKO, Tim	
BLACK, Troy		ERRO. Alex	
BLAKE, Connor		ERRO, Julian	
,		EYINK, Teddy	
BOCK, Jordan		- F -	2020
BOE, Mitch		•	0017
BRAITHWAITE, Collin		FELGER, Dion	
BREAUX, Joe		FELIZ, Eric	
BROCK, Clay		FENTRESS, Kiambu	
BROOKS, Jake		FORTES, Nick	
BROWN, Carter		FOX, Hayden	
BRYANT, Zach		FRAZIER, Brayden	
BULLOCK, Andrew		FREY, Riley	
BUSH, Will	2020	FREY, Zach	2018
- C -		FUNK, Aaron	2019, 21
CAMPBELL, Kenny	2021	- G -	
CARBONE, River	2019	GAGLIARDI, Mike	2018
CARPENTER, Tommy	2021	GALLAHER, Ben	2021
CARR, Jake	2020	GILGENBACH, Eric	
CARROLL, Luke	2019	GLAD, Houston	2017, 19
CHAPMAN, Aaron	2021	GO, David	2021
CIOFFI. Max		GOECKS. Aaron	
CIUFFETELLI, Christian		GORSKI, Ben	
COHEN, Sam		GRACE, Sam	
COLLINS, Gus		GRIMM, Otto	
COLLINS, Jack		- H -	
COMER, Bradley		HALL, Kyle	2010
		HAMPTON. Maurice	
CONNOLLY, Ryan		- /	
CONSTANTINE, Richard	ZU1/	HARDCASTLE, Porter	2021

ILBRICH, Ray	HARRIS, Calvin	2021	LOMBARDI, Jack	2019
	HARRY, Jay	2021		
ILBRICH, Ray	HENWOOD, Alex	2018	LOPOSER, Knox	2020
MIELEWSKI, Drew   2019	HEWITT, Duncan	2018	LOUTOS, Ryan	2020-21
OFFMAN, Trace   2020	HILBRICH, Ray	2020		
	HMIELEWSKI, Drew	2019		2017
HOPE, Michael   2018			- M -	
HOPMAN, Tyler	HOLBROOK, McGwire	2021	MADEJ, Mikey	2018
HORTON, Bubba   2018-19   MARTIN, Austin.   2018-19   MARTIN, Mark.   2018-18   MARTIN, Mark.   2018-18   MARTIN, Mark.   2018-18   MARTIN, Mark.   2019-18   MCSORMICK, Matt   2019-18   MCSORMICK, Matt   2020-18   MCCCARMICK, Matt   2020-18   MCCCARMICK, Matt   2020-19   MCCLEARY, Brett.   2019-20   MCCELARY, Brett.   2019-20   MCCELARY, Brett.   2019-20   MCCELARY, Brett.   2019-20   MCCELARY, Christian   2019-20   MCCELARY, Max   2019-20	HOPE, Michael	2018	MANGIERI, Luke	2017
HUBBE, Sam.   2018   MARTIN, Mark   26     HUDKSNR, Kyle   2017   MAXWELL, Charlie   22     HUDKSNR, Brad   2018-19   MCBRIAR, Michael   2019-10     HUNTER, Duncan   2019   MCCLEAPK, Brett   22     MCCORMICK, Matt   2020     MCCLEAPK, Brett   22     MCCORMICK, Matt   2020     MCCELVEY, Christian   22     MCKENDA, Andrew   2019   MCKELVEY, Christian   22     RELAND, Sam   2021   MCKELVEY, Christian   22     MCKENNA, Connor   22     MCKENNA, Jon   2019-20   MCMILLAN, Cam   22     MCKENNA, Jon   2019-20   MILLER, AJ   20     MULER, Bryan   2019-20   MILLER, AJ   20     MUHSON, Connor   2017   MILLER, Ryan   20     MUNSON, Connor   2017   MILLER, Ryan   20     MONSON, Parker   2019   MISSEY, Holden   22     MONSON, Parker   2019   MONTGOMERY, Max   20     MONES, Cameron   2020   MONTGOMERY, Max   20     MONES, Lared   2019-20   MOUNTS, Cam   22     MONES, Iyler   2017   MYER, Jacob   20     MSES, Iyler   2017   MYER, Jacob   20     MSENBERGER, Tavian   2021   - N -     NEEL, Colton   22     CEMP, Evan   2020   NEW, Andrew   22     CEMP, Evan   2020   NEW, Andrew   22     MIMBRELL, Jackson   2019   NUNN, Matt   20     MIMBRELL, Jackson   2019   NUNN, Matt   20     MIMBRELL, Jackson   2019   NUNN, Matt   20     MIMBRELL, Jackson   2017-18   O'SULLIVAN, Matt   20     MIMBRELL, Jackson   2017   PALHAM, Cole   20     ANGELERAR   2019-20   O'REILLY, Ryan   22     MUNT, Ryan   2021   OWENS, Jack   2017-18     MUNT, Matt   20     ANGELERAR   2019-20   O'REILLY, Ryan   22     MONTGOMERY, Max   2017-18   O'SULLIVAN, Matt   20     MERCHANDAR   2021   PARHUNT, Keji   20     ANGELERAR   2019-20   O'REILLY, Ryan   22     MONTGOMERY, Max   2021   PARHUNT, Keji   20     ANGELERAR   2019-20   O'REILY, Ryan   20     MERCHANDAR   2021   PARHUNT, Keji   20     ANGELERAR   2020   PARH	HOPMAN, Tyler	2017	MANTHEY, Connor	2021
HUCKABY, Kyle	HORTON, Bubba	2018-19	MARTIN, Austin	2019
HUDSON, Brad.   2018-19   MCBRIAR, Michael   2019   HUNTER, Duncan   2019   MCCLEARY, Brett   2019   MCCLEARY, Brett   2019   MCCLEARY, Brett   2019   MCCDRMICK, Matt   2020   MCDONALD, Kyte   2019   MCDONALD, Kyte   2019   MCENTRY, Christian   2019   MCKENNA, Andrew   2020   MCKENNA, Andrew   2020   MCKENNA, Connor   2010   MCKENNA, Connor   2010   MCKENNA, Connor   2010   MCKENNA, Connor   2010   MCMILLAN, Com   2010   MCMILLAN, Jon   2010   MIDAUGH, Taylor   2010   MIDAUGH, Taylor   2010   MIDAUGH, Taylor   2010   MIDAUGH, Taylor   2010   MILLER, A.J.   2010   MILLER, A.J.   2010   MISSEY, Holden   2010   MISSEY, Holden   2010   MISSEY, Holden   2010   MISSEY, Holden   2010   MONTGOMERY, Max   2010   MONTGO	HUBBE, Sam	2018	MARTIN, Mark	2017
HUNTER, Duncan	HUCKABY, Kyle	2017	MAXWELL, Charlie	2019
February   Color   C			MCBRIAR, Michael	2019-20
MCDOFFO, Ryan   2021   MCDONALD, Kyte   2021   MCKELVEY, Christian   2231   MCKELVEY, Christian   2232   MCKELVEY, Christian   2232   MCKELVEY, Christian   2232   MCKENNA, Andrew   2033   2034   2	HUNTER, Duncan	2019	MCCLEARY, Brett	2018
RELAND, Sam	-1-		MCCORMICK, Matt	2020-21
RVINE, Drew	GNOFFO, Ryan	2021	MCDONALD, Kyte	2021
AGK, Andrew	RELAND, Sam	2021	MCKELVEY, Christian	2021
ACK, Andrew	RVINE, Drew	2020	MCKENNA, Andrew	2020
ACKSON, Taylor	- J -		MCKENNA, Connor	2021
AGER, Tom	IACK, Andrew	2019-20	MCMILLAN, Cam	2019
AGER, Tom	IACKSON, Taylor	2020	MIDDAUGH, Taylor	2021
OHNSON, Connor   2017   MILLER, Ryan   2010   201			MIERZWA, Jon	2017-18
OHNSON, Parker	IAVIER, Bryan	2019-20	MILLER, A.J	2020
OHNSON, Parker	IOHNSON, Connor	2017	MILLER, Ryan	2019
NONES, Jared				
NONES, Jared	IONES, Cameron	2020	MONTGOMERY, Max	2020
ONES, Tyler				
OSENBERGER, Tavian.				
KAY, Gunnar       2017       NEHRING, Brady       20         KEMP, Evan       2020       NEW, Andrew       20         KESTERSON, Zack       2017-18       NOLAND, Parker       20         KIM, Andrew       2021       NORTON, Ryan       20         KIMBRELL, Jackson       2021       NOVITSKE, Sam       2019-         KING, Logan       2019       NUNN, Matt       20         KINEY, Ian       2017       - 0 -       - 0 -         KOLWYCK, Tate       2019-20       O'REILLY, Ryan       20         KOUSTYSHOCK, Jake       2017-18       O'SULLIVAN, Matt       20         KOUTT, Ryan       2021       OBLAS, Austin       20         KUTT, Ryan       2021       OBLAS, Austin       20         LOWENS, Jack       20       20         LANGE, Logan       2021       PAPLHAM, Cole       20         LANGE, Logan       2020       PARKHURST, Keiji       20         LEBEAU, Cherokee       2019       PASCOE, Mike       20         LEE, Zack       2020       PAULICH, Thomas       20         LET, Zack       2020       PAULICH, Thomas       20         LEONARD, Grant       2020       POWERS, Mike       20 <td>IOSENBERGER, Tavian</td> <td>2021</td> <td></td> <td></td>	IOSENBERGER, Tavian	2021		
KEMP, Evan       2020       NEW, Andrew       20         KESTERSON, Zack       2017-18       NOLAND, Parker       20         KIM, Andrew       2021       NORTON, Ryan       20         KIMBRELL, Jackson       2021       NOVITSKE, Sam       2019-         KING, Logan       2019       NUNN, Matt       20         KINEY, Ian       2017       - 0 -       - 0 -         KOLWYCK, Tate       2019-20       O'REILLY, Ryan       20         KOSTYSHOCK, Jake       2017-18       O'SULLIVAN, Matt       20         KRUEGER, Kaden       2021       DBLAS, Austin       20         KUTT, Ryan       2021       OWENS, Jack       20         CUTT, Ryan       2021       OWENS, Jack       20         ANGE, Logan       2021       PAPLHAM, Cole       20         ANGE, Logan       2020       PARKHURST, Keiji       20         ASKO, Ryan       2021       PARQUETTE, Ryan       20         LEBEAU, Cherokee       2019       PASCOE, Mike       20         LEE, Zack       2020       PAULICH, Thomas       20         LENTZ, Spencer       2018       PERRIN, Randall       20         LEONARD, Grant       2020       POWERS, Mike<	- K -		NEEL, Colton	2017
KESTERSON, Zack       2017-18       NOLAND, Parker       20         KIM, Andrew       2021       NORTON, Ryan       20         KIMBRELL, Jackson       2021       NOUITSKE, Sam       2019-         KING, Logan       2019       NUNN, Matt       20         KINEY, Ian       2017       - 0 -       - 0 -         CIUNYCK, Tate       2019-20       O'REILLY, Ryan       20         CRUEGER, Kaden       2017-18       O'SULLIVAN, Matt       20         KRUEGER, Kaden       2021       OBLAS, Austin       20         KUTT, Ryan       2021       OWENS, Jack       20         CUTT, Ryan       2021       PAPLHAM, Cole       20         ANGE, Logan       2022       PARKHURST, Keiji       20         ANGE, Logan       2020       PARKHURST, Keiji       20         ASKO, Ryan       2021       PARQUETTE, Ryan       20         EEBAU, Cherokee       2019       PASCOE, Mike       20         LEE, Zack       2020       PAULICH, Thomas       20         LENTZ, Spencer       2018       PERRIN, Randall       20         LEONARD, Grant       2020       POWERS, Mike       20         EWIS, AJ       2017       PRAIZNER, Za	KAY, Gunnar	2017	NEHRING, Brady	2017
KIM, Andrew.       2021       NORTON, Ryan       20         KIMBRELL, Jackson.       2021       NOVITSKE, Sam.       2019-         KINNEY, Ian.       2019       NUNN, Matt.       20         KINNEY, Ian.       2017       - 0 -         KOLWYCK, Tate.       2019-20       O'REILLY, Ryan.       20         KRUEGER, Kaden.       2017-18       O'SULLIVAN, Matt.       20         KUTT, Ryan.       2021       OBLAS, Austin.       20         KUTT, Ryan.       2021       OWENS, Jack.       20         L-       - L -       - P -         AAFLEUR, Trey.       2021       PAPLHAM, Cole.       20         AASKO, Ryan.       2020       PARKHURST, Keiji.       20         AASKO, Ryan.       2021       PARQUETTE, Ryan.       20         EEBEAU, Cherokee.       2019       PASCOE, Mike.       20         LEE, Zack.       2020       PAULICH, Thomas.       20         LENTZ, Spencer.       2018       PERRIN, Randall.       20         LEONARD, Grant.       2020       POWERS, Mike.       20         EWIS, AJ.       2017       PRAIZNER, Zack.       20	(EMP, Evan	2020	NEW, Andrew	2019
KIMBRELL, Jackson       2021       NOVITSKE, Sam       2019-         KING, Logan       2019       NUNN, Matt       20         KINNEY, Ian       2017       - 0 -         KOLWYCK, Tate       2019-20       O'REILLY, Ryan       20         KOUSTYSHOCK, Jake       2017-18       O'SULLIVAN, Matt       20         KOUTT, Ryan       2021       OBLAS, Austin       20         KUTT, Ryan       2021       OWENS, Jack       20         CUTA, Byan       2021       PAPLHAM, Cole       20         L-ANGE, Logan       2020       PARKHURST, Keiji       20         LASKO, Ryan       2021       PARQUETTE, Ryan       20         LEBEAU, Cherokee       2019       PASCOE, Mike       20         LEE, Zack       2020       PAULICH, Thomas       20         LENTZ, Spencer       2018       PERRIN, Randall       20         LEONARD, Grant       2020       POWERS, Mike       20         EWIS, AJ       2017       PRAIZNER, Zack       20	(ESTERSON, Zack	2017-18	NOLAND, Parker	2020
KING, Logan       2019       NUNN, Matt       20         KINNEY, Ian       2017       - 0 -         KOLWYCK, Tate       2019-20       O'REILLY, Ryan       20         KOSTYSHOCK, Jake       2017-18       O'SULLIVAN, Matt       20         KUTT, Ryan       2021       OBLAS, Austin       20         KUTT, Ryan       2021       OWENS, Jack       20         C       - L -       - P -         AAFLEUR, Trey       2021       PAPLHAM, Cole       20         AANGE, Logan       2020       PARKHURST, Keiji       20         AASKO, Ryan       2021       PARQUETTE, Ryan       20         LEBEAU, Cherokee       2019       PASCOE, Mike       22         LEE, Zack       2020       PAULICH, Thomas       20         LENTZ, Spencer       2018       PERRIN, Randall       20         LEONARD, Grant       2020       POWERS, Mike       20         EWIS, AJ       2017       PRAJZNER, Zack       20	KIM, Andrew	2021	NORTON, Ryan	2020
KINNEY, Ian       2017       - 0 -         KOLWYCK, Tate       2019-20       0'REILLY, Ryan       20         KOSTYSHOCK, Jake       2017-18       0'SULLIVAN, Matt       20         CRUEGER, Kaden       2021       OBLAS, Austin       20         CUTT, Ryan       2021       OWENS, Jack       20         - L -       - P -         AAFLEUR, Trey       2021       PAPLHAM, Cole       20         ANGE, Logan       2020       PARKHURST, Keiji       20         ASKO, Ryan       2021       PARQUETTE, Ryan       20         EEBEAU, Cherokee       2019       PASCOE, Mike       22         EEF, Zack       2020       PAULICH, Thomas       20         LENTZ, Spencer       2018       PERRIN, Randall       20         EONARD, Grant       2020       POWERS, Mike       20         EWIS, AJ       2017       PRAIZNER, Zack       20	KIMBRELL, Jackson	2021	NOVITSKE, Sam	2019-20
KOLWYCK, Tate         2019-20         O'REILLY, Ryan         2C           KOSTYSHOCK, Jake         2017-18         O'SULLIVAN, Matt         20           KRUEGER, Kaden         2021         OBLAS, Austin.         20           KUTT, Ryan.         2021         OWENS, Jack         2C           - L -         - P -         -           AFLEUR, Trey.         2021         PAPLHAM, Cole         2C           ANGE, Logan         2020         PARKHURST, Keiji         2C           ASKO, Ryan         2021         PARQUETTE, Ryan         2C           LEBEAU, Cherokee         2019         PASCOE, Mike         2C           LEF, Zack         2020         PAULICH, Thomas         2C           LENTZ, Spencer         2018         PERRIN, Randall         2C           LEONARD, Grant         2020         POWERS, Mike         2C           LEWIS, AJ         2017         PRAIZNER, Zack         2C	(ING, Logan	2019	NUNN, Matt	2020
KOSTYSHOCK, Jake         2017-18         O'SULLIVAN, Matt         20           KRUEGER, Kaden         2021         OBLAS, Austin         20           KUTT, Ryan         2021         OWENS, Jack         20           L -         - L -         - P -           AFLEUR, Trey         2021         PAPLHAM, Cole         20           ANGE, Logan         2020         PARKHURST, Keiji         20           ASKO, Ryan         2021         PARQUETTE, Ryan         20           EBEAU, Cherokee         2019         PASCOE, Mike         20           EE, Zack         2020         PAULICH, Thomas         20           ENTZ, Spencer         2018         PERRIN, Randall         20           EONARD, Grant         2020         POWERS, Mike         20           EWIS, AJ         2017         PRAIZNER, Zack         20	KINNEY, lan	2017	- 0 -	
KRUEGER, Kaden       2021       OBLAS, Austin.       20         KUTT, Ryan.       2021       OWENS, Jack.       20         - L -       - P -         AFLEUR, Trey.       2021       PAPLHAM, Cole.       20         LASKO, Ryan.       2020       PARKHURST, Keiji.       20         LASKO, Ryan.       2021       PARQUETTE, Ryan.       20         LEBEAU, Cherokee.       2019       PASCOE, Mike.       20         LEE, Zack.       2020       PAULICH, Thomas.       20         LENTZ, Spencer.       2018       PERRIN, Randall.       20         LEONARD, Grant.       2020       POWERS, Mike.       20         LEWIS, AJ.       2017       PRAIZNER, Zack.       20	KOLWYCK, Tate	2019-20	O'REILLY, Ryan	2017
KUTT, Ryan.       2021       OWENS, Jack       2C         - L -       - P -         AFLEUR, Trey.       2021       PAPLHAM, Cole       2C         LANGE, Logan       2020       PARKHURST, Keiji       2C         LASKO, Ryan       2021       PARQUETTE, Ryan       2C         LEBEAU, Cherokee       2019       PASCOE, Mike       2C         LEE, Zack       2020       PAULICH, Thomas       2C         LENTZ, Spencer       2018       PERRIN, Randall       2C         LEONARD, Grant       2020       POWERS, Mike       2C         LEWIS, AJ       2017       PRAIZNER, Zack       2C	KOSTYSHOCK, Jake	2017-18	O'SULLIVAN, Matt	2020
- L -         - P -           AFLEUR, Trey         .2021         PAPLHAM, Cole         .202           ANGE, Logan         .2020         PARKHURST, Keiji         .202           ASKO, Ryan         .2021         PARQUETTE, Ryan         .202           EBEAU, Cherokee         .2019         PASCOE, Mike         .202           EE, Zack         .2020         PAULICH, Thomas         .202           ENTZ, Spencer         .2018         PERRIN, Randall         .202           EONARD, Grant         .2020         POWERS, Mike         .202           EWIS, AJ         .2017         PRAIZNER, Zack         .202	KRUEGER, Kaden	2021	OBLAS, Austin	2020
AFLEUR, Trey	(UTT, Ryan	2021	OWENS, Jack	2019
ANGE, Logan       2020       PARKHURST, Keiji       20         ASKO, Ryan       2021       PARQUETTE, Ryan       20         LEBEAU, Cherokee       2019       PASCOE, Mike       20         LEE, Zack       2020       PAULICH, Thomas       20         LENTZ, Spencer       2018       PERRIN, Randall       20         LEONARD, Grant       2020       POWERS, Mike       20         LEWIS, AJ       2017       PRAIZNER, Zack       20	-L-		- P -	
ASKO, Ryan	_AFLEUR, Trey	2021	PAPLHAM, Cole	2019
EBEAU, Cherokee       2019       PASCOE, Mike       20         LEE, Zack       2020       PAULICH, Thomas       20         LENTZ, Spencer       2018       PERRIN, Randall       20         LEONARD, Grant       2020       POWERS, Mike       20         LEWIS, AJ       2017       PRAIZNER, Zack       20	_ANGE, Logan	2020	PARKHURST, Keiji	2018
EE, Zack     2020     PAULICH, Thomas     20       ENTZ, Spencer     2018     PERRIN, Randall     20       EONARD, Grant     2020     POWERS, Mike     20       EWIS, AJ     2017     PRAIZNER, Zack     20	_ASKO, Ryan	2021	PARQUETTE, Ryan	2018
ENTZ, Spencer       2018       PERRIN, Randall       20         EONARD, Grant       2020       POWERS, Mike       20         EWIS, AJ       2017       PRAJZNER, Zack       20	EBEAU, Cherokee	2019	PASCOE, Mike	2017
EONARD, Grant         2020         POWERS, Mike         20           EWIS, AJ         2017         PRAJZNER, Zack         20	.EE, Zack	2020	PAULICH, Thomas	2019
EONARD, Grant         2020         POWERS, Mike         20           EWIS, AJ         2017         PRAJZNER, Zack         20			PERRIN, Randall	2019
.EWIS, AJ2017 PRAJZNER, Zack20			POWERS, Mike	2017
	EWIS, AJ	2017	,	
· · · · · · · · · · · · · · · · · · ·			PRENDIZ, Jordan	2018
.OFTIN, Jackson2021 PROBST, Ben20	,		,	

PROVOST, Dayton	2018
	2017
	- R -
RAGAN. Mitch	2018
	202 <sup>-</sup>
	2020
	202
	2017
RIDGWAY Jake	2020
	2017
	202
RITTER Ryan	2020
	2018
RORINSON Luko	2019
	2020
	2017
RONNERALIM Alex	2017
	- S -
	202 <sup>-</sup>
	2020
	2018
CANDONAL 7ach	2018
CANKEY Evan	2019
CANTANA Jacon	2017
CANTODO Joo	2019
	2019
	2019
COULT Viotor	2020-2
CEPENE Ryan	2020-2
	2020
	202
	202
CIMPCON Matt	2018
	2018
	2018
SMITH Tanner	2020
SNYDER lack	2019
SPIEGEI Inch	202
SPOI IARIC Garner	202
	2020
STATIL, DIEW	2018
CIINDRETH Jako	202
CIIMMERHAVO Calah	2017
	202
	- T -
	- 1 - 2018
	2018
TEDDELL Nick	2010
TUOMAS Nota	202 <sup>-</sup> 2018-2 <sup>-</sup>
TDEMDI EV Collo	2-10 کے۔۔۔۔۔۔۔۔۔۔۔۔۔۔۔۔۔۔۔۔۔۔۔۔۔۔۔۔۔۔۔۔۔۔۔۔
INCIVIDLE I, GUIIII	202 <sup>-</sup>
	- <b>v</b> - 2017
VLILLUIN, UI YIIII	2017

VERA, Alex	2020-21
VOSS, Jacob	2018
	- W -
WAGNER, Austin	2018
WARDWELL, Tyler	2018
	2018
WEIRATHER, Brock	2019
WIEST, McCrae	2020
WILLS, Cory	2017
WIZCEB, Danny	2020
WOODS, Eamonn	2021
WULFF, Brandon	2017
	- Y -
YEAREGO, Dominic	2017
YOUNG, Jon	2018-19
	- Z -
ZABOWSKI, Cole	2018
MULTI-YEAR	DOCK SPIDERS
	- 4 YFARS -
BULLOCK, Andrew	2017-20
	2018-2
,,,,,,,,,,,,,,,,,,,,,,,,,,,,,,,,,,,,,,,	
	- 2 YEARS -
ANDERSON Agron	2019-20

TIDONOM, COLO	
MULTI-YEAR DOCK SPIDERS	5
- 4 YEARS -	
BULLOCK, Andrew	2017-20
THOMAS, Nate	2018-21
- 2 YEARS -	
ANDERSON, Aaron	2019-20
BRYANT, Zach	
COLLINS, Jack	2017-18
CONNOLLY, Ryan	2017-18
COOK, Connor	
DRYER, Conor	2018-19
DUFFY, Ryan	2019-20
DURBIN, Caleb	2020-21
ELKO, Tim	2019-20
FUNK, Aaron	2019, 2021
GLAD, Houston	2017, 2019
HORTON, Bubba	2018-19
HUDSON, Brad	2018-19
JACK, Andrew	2019-20
JAVIER, Bryan	2019-20
JONES, Jared	
KESTERSON, Zack	2017-18
KOLWYCK, Tate	
KOSTYSHOCK, Jake	
LOUTOS, Ryan	2020-21
LUEVANO, Thomas	
McBRIAR, Michael	
McCORMICK, Matt	2020-21
MIERZWA, Jon	
NOVITSKE, Sam	
SCOTT, Victor	
VERA, Alex	
YOUNG, Jon	2018-19

2021	DOCK	SPID	ERS -	43-2	8 (22	14	21-14)	- 2 <sup>nd</sup>	GL W	EST, C	).5 <u>GB</u>		
	_	_	_	_	_	<u> </u>			_	_	_	_	ODO
Blake, Connor	<u>G</u> 7	20	<b>R</b> 0	<u>Н</u> 4	2B 0	3B 0	HR 0	<b>RBI</b> 2	<b>SB</b> 0	<b>BB</b>	<u>K</u> 7	.200	.492
Carpenter, Tommy	9	31	5	8	0	1	0	3	6	4	10	.258	.665
Chapman, Aaron	12	41	8	12	2	0	Ö	7	2	5	8	.293	.737
Collins, Gus	18	20	5	5	0	1	1	8	0	2	7	.250	.848
Comer, Bradley	8	25	3	6	1	0	0	3	0	4	4	.240	.647
Durbin, Caleb	20	53	11	16	3	0	0	10	7	4	3	.302	.719
Gallaher, Ben	15	54	7	14	2	0	0	9	1	5	14	.259	.630
Hampton, Maurice	11	43	5	7	0	0	1	3	2	5	14	.163	.498
Harris, Calvin	27	96	9	30	4	0	0	15	3	10	17	.313	.739
Harry, Jay	27 33	89 105	16 11	27 26	4 6	3 0	1 0	24 15	4 1	9 11	11 16	.303	.826 .618
Holbrook, McGwire Ignoffo, Ryan	33 19	57	12	12	2	0	1	10	2	9	12	.240	.636
Ireland, Sam	15	55	9	18	2	0	0	12	2	4	18	.327	.724
Josenberger, Tavian	42	135	26	36	8	2	1	27	12	22	30	.267	.756
Kim, Andrew	11	33	5	4	2	0	Ö	3	3	7	11	.121	.457
LaFleur, Trey	13	39	5	5	0	0	1	3	0	2	21	.128	.376
Lasko, Ryan	59	189	32	48	7	1	5	32	18	23	42	.254	.732
Loftin, Jackson	55	184	45	57	11	1	6	52	49	38	35	.310	.917
Manthey, Connor	54	172	27	43	11	1	1	22	5	32	51	.250	.720
McCormick, Matt	10	39	7	13	3	0	0	5	0	2	4	.333	.782
McDonald, Kyte	25	90	14	25	3	2	0	10	8	8	19	.278	.686
McKelvey, Christian	23	60	4	13	1	0	0	9	1	13	18	.217	.593
Missey, Holden	5	18	3	6	3	0	0	5	0	0	5	.333	.833
Rios, Alberto Scott, Victor	15 39	43 149	12 39	13 49	4 7	0 1	0	4 22	4 37	15 22	9 15	.302 .329	.903 .853
Simpson, Chandler	51	204	52	49 77	3	1	0	23	55	19	10	.377	.831
Spiegel, Josh	33	107	13	23	8	1	1	12	1	15	30	.215	.645
Sweet-Chick, Seth	47	152	28	30	1	Ö	Ö	13	4	21	48	.197	.519
Terrell, Nick	9	39	5	13	2	0	1	8	6	3	6	.333	.834
Trembley, Colin	11	31	6	6	0	0	1	3	2	4	7	.194	.632
TEAM TOTALS	71	2373	424	646	100	15	24	374	235	321	502	.272	.724
PITCHING	W-I	FRΔ	G	GS	CG	SV	IP	н	R	FR	HR	RR	K
PITCHING Ament, Rvan	W-L 1-1	<b>ERA</b> 3.78	<b>G</b>	<b>GS</b> 3	<b>CG</b>	<b>SV</b> 0	IP 16.2	H 12	<b>R</b> 8	<b>ER</b> 7	<b>HR</b> 2	<b>BB</b> 10	12
Ament, Ryan	1-1	3.78	3	3	1	0	16.2	12	8	7	2	10	12
Ament, Ryan Bass, Sam	1-1 0-0	3.78 2.16	3 4	3 0	1 0	0	16.2 8.1	12 6	8 5	7 2	2 0	10 6	12 9
Ament, Ryan Bass, Sam Bellissimo, Jared Blake, Connor Campbell, Kenny	1-1 0-0 2-2 1-0 1-1	3.78 2.16 6.00 6.75 4.97	3 4 9 6 6	3 0 9 0	1 0 0 0	0 0 0 0 3	16.2 8.1 30.0 6.2 12.2	12 6 42 6 16	8 5 24 6 7	7 2 20 5 7	2 0 3 2 2	10 6 14 4 5	12 9 24 7 12
Ament, Ryan Bass, Sam Bellissimo, Jared Blake, Connor Campbell, Kenny Collins, Gus	1-1 0-0 2-2 1-0 1-1 2-2	3.78 2.16 6.00 6.75 4.97 6.23	3 4 9 6 6 18	3 0 9 0 0	1 0 0 0 0	0 0 0 0 3 1	16.2 8.1 30.0 6.2 12.2 34.2	12 6 42 6 16 42	8 5 24 6 7 29	7 2 20 5 7 24	2 0 3 2 2 0	10 6 14 4 5 17	12 9 24 7 12 21
Ament, Ryan Bass, Sam Bellissimo, Jared Blake, Connor Campbell, Kenny Collins, Gus Frey, Riley	1-1 0-0 2-2 1-0 1-1 2-2 2-1	3.78 2.16 6.00 6.75 4.97 6.23 3.80	3 4 9 6 6 18 4	3 0 9 0 0 1 4	1 0 0 0 0 0	0 0 0 0 3 1	16.2 8.1 30.0 6.2 12.2 34.2 23.2	12 6 42 6 16 42 23	8 5 24 6 7 29 11	7 2 20 5 7 24 10	2 0 3 2 2 0 1	10 6 14 4 5 17	12 9 24 7 12 21
Ament, Ryan Bass, Sam Bellissimo, Jared Blake, Connor Campbell, Kenny Collins, Gus Frey, Riley Funk, Aaron	1-1 0-0 2-2 1-0 1-1 2-2 2-1 0-0	3.78 2.16 6.00 6.75 4.97 6.23 3.80 0.64	3 4 9 6 6 18 4 3	3 0 9 0 0 1 4 3	1 0 0 0 0 0 0	0 0 0 0 3 1 0	16.2 8.1 30.0 6.2 12.2 34.2 23.2 14.0	12 6 42 6 16 42 23	8 5 24 6 7 29 11 5	7 2 20 5 7 24 10	2 0 3 2 2 0 1	10 6 14 4 5 17 12 3	12 9 24 7 12 21 19 18
Ament, Ryan Bass, Sam Bellissimo, Jared Blake, Connor Campbell, Kenny Collins, Gus Frey, Riley Funk, Aaron Go, David	1-1 0-0 2-2 1-0 1-1 2-2 2-1 0-0	3.78 2.16 6.00 6.75 4.97 6.23 3.80 0.64 24.00	3 4 9 6 6 18 4 3	3 0 9 0 0 1 4 3	1 0 0 0 0 0 0	0 0 0 0 3 1 0	16.2 8.1 30.0 6.2 12.2 34.2 23.2 14.0 3.0	12 6 42 6 16 42 23 13 6	8 5 24 6 7 29 11 5	7 2 20 5 7 24 10 1 8	2 0 3 2 2 0 1 0	10 6 14 4 5 17 12 3 6	12 9 24 7 12 21 19 18 4
Ament, Ryan Bass, Sam Bellissimo, Jared Blake, Connor Campbell, Kenny Collins, Gus Frey, Riley Funk, Aaron Go, David Gorski, Ben	1-1 0-0 2-2 1-0 1-1 2-2 2-1 0-0 0-0 4-1	3.78 2.16 6.00 6.75 4.97 6.23 3.80 0.64 24.00 1.98	3 4 9 6 6 18 4 3 3	3 0 9 0 0 1 4 3 1	1 0 0 0 0 0 0	0 0 0 0 3 1 0 0	16.2 8.1 30.0 6.2 12.2 34.2 23.2 14.0 3.0 27.1	12 6 42 6 16 42 23 13 6 22	8 5 24 6 7 29 11 5 9	7 2 20 5 7 24 10 1 8 6	2 0 3 2 2 0 1 0	10 6 14 4 5 17 12 3 6	12 9 24 7 12 21 19 18 4 30
Ament, Ryan Bass, Sam Bellissimo, Jared Blake, Connor Campbell, Kenny Collins, Gus Frey, Riley Funk, Aaron Go, David Gorski, Ben Hardcastle, Porter	1-1 0-0 2-2 1-0 1-1 2-2 2-1 0-0 0-0 4-1 3-1	3.78 2.16 6.00 6.75 4.97 6.23 3.80 0.64 24.00 1.98 5.17	3 4 9 6 6 18 4 3 3 11 8	3 0 9 0 0 1 4 3 1 0	1 0 0 0 0 0 0 0	0 0 0 0 3 1 0 0 0	16.2 8.1 30.0 6.2 12.2 34.2 23.2 14.0 3.0 27.1 15.2	12 6 42 6 16 42 23 13 6 22	8 5 24 6 7 29 11 5 9 8	7 2 20 5 7 24 10 1 8 6	2 0 3 2 2 0 1 0 1 0	10 6 14 4 5 17 12 3 6 17 7	12 9 24 7 12 21 19 18 4 30
Ament, Ryan Bass, Sam Bellissimo, Jared Blake, Connor Campbell, Kenny Collins, Gus Frey, Riley Funk, Aaron Go, David Gorski, Ben Hardcastle, Porter Ignoffo, Ryan	1-1 0-0 2-2 1-0 1-1 2-2 2-1 0-0 0-0 4-1 3-1 1-1	3.78 2.16 6.00 6.75 4.97 6.23 3.80 0.64 24.00 1.98 5.17 3.65	3 4 9 6 6 18 4 3 3 11 8 6	3 0 9 0 0 1 4 3 1 0 0	1 0 0 0 0 0 0 0 0	0 0 0 0 3 1 0 0 0 3 0	16.2 8.1 30.0 6.2 12.2 34.2 23.2 14.0 3.0 27.1 15.2 12.1	12 6 42 6 16 42 23 13 6 22 17	8 5 24 6 7 29 11 5 9 8 12 5	7 2 20 5 7 24 10 1 8 6 9	2 0 3 2 2 0 1 0 1 0 0 2	10 6 14 4 5 17 12 3 6 17 7	12 9 24 7 12 21 19 18 4 30 14
Ament, Ryan Bass, Sam Bellissimo, Jared Blake, Connor Campbell, Kenny Collins, Bus Frey, Riley Frunk, Aaron Go, David Gorski, Ben Hardcastle, Porter Ignoffo, Ryan Ireland, Sam	1-1 0-0 2-2 1-0 1-1 2-2 2-1 0-0 0-0 4-1 3-1 1-1 2-0	3.78 2.16 6.00 6.75 4.97 6.23 3.80 0.64 24.00 1.98 5.17 3.65 2.35	3 4 9 6 6 18 4 3 3 11 8 6	3 0 9 0 0 1 4 3 1 0 0 0	1 0 0 0 0 0 0 0 0 0	0 0 0 0 3 1 0 0 0 0 3 0	16.2 8.1 30.0 6.2 12.2 34.2 23.2 14.0 3.0 27.1 15.2 12.1 15.1	12 6 42 6 16 42 23 13 6 22 17 15	8 5 24 6 7 29 11 5 9 8 12 5	7 2 20 5 7 24 10 1 8 6 9 5	2 0 3 2 2 0 1 0 1 0 0 2 0	10 6 14 4 5 17 12 3 6 17 7 9	12 9 24 7 12 21 19 18 4 30 14
Ament, Ryan Bass, Sam Bellissimo, Jared Blake, Connor Campbell, Kenny Collins, Bus Frey, Riley Frunk, Aaron Go, David Gorski, Ben Hardcastle, Porter Ignoffo, Ryan Ireland, Sam Kimbrell, Jackson	1-1 0-0 2-2 1-0 1-1 2-2 2-1 0-0 0-0 4-1 3-1 1-1 2-0 1-0	3.78 2.16 6.00 6.75 4.97 6.23 3.80 0.64 24.00 1.98 5.17 3.65 2.35 1.40	3 4 9 6 6 18 4 3 3 11 8 6 6	3 0 9 0 0 1 4 3 1 0 0 0	1 0 0 0 0 0 0 0 0 0	0 0 0 0 3 1 0 0 0 0 3 0	16.2 8.1 30.0 6.2 12.2 34.2 23.2 14.0 3.0 27.1 15.2 12.1 15.1 19.1	12 6 42 6 16 42 23 13 6 22 17 15 11	8 5 24 6 7 29 11 5 9 8 12 5 5	7 2 20 5 7 24 10 1 8 6 9 5 4 3	2 0 3 2 2 0 1 0 1 0 0 2 0 0	10 6 14 4 5 17 12 3 6 17 7 9 10	12 9 24 7 12 21 19 18 4 30 14 10 11
Ament, Ryan Bass, Sam Bellissimo, Jared Blake, Connor Campbell, Kenny Collins, Bus Frey, Riley Frunk, Aaron Go, David Gorski, Ben Hardcastle, Porter Ignoffo, Ryan Ireland, Sam	1-1 0-0 2-2 1-0 1-1 2-2 2-1 0-0 0-0 4-1 3-1 1-1 2-0	3.78 2.16 6.00 6.75 4.97 6.23 3.80 0.64 24.00 1.98 5.17 3.65 2.35	3 4 9 6 6 18 4 3 3 11 8 6	3 0 9 0 0 1 4 3 1 0 0 0	1 0 0 0 0 0 0 0 0 0	0 0 0 0 3 1 0 0 0 0 3 0	16.2 8.1 30.0 6.2 12.2 34.2 23.2 14.0 3.0 27.1 15.2 12.1 15.1	12 6 42 6 16 42 23 13 6 22 17 15	8 5 24 6 7 29 11 5 9 8 12 5	7 2 20 5 7 24 10 1 8 6 9 5	2 0 3 2 2 0 1 0 1 0 0 2	10 6 14 4 5 17 12 3 6 17 7 9	12 9 24 7 12 21 19 18 4 30 14
Ament, Ryan Bass, Sam Bellissimo, Jared Blake, Connor Campbell, Kenny Collins, Gus Frey, Riley Funk, Aaron Go, David Gorski, Ben Hardcastle, Porter Ignoffo, Ryan Ireland, Sam Kimbrell, Jackson Krueger, Kaden	1-1 0-0 2-2 1-0 1-1 2-2 2-1 0-0 0-0 4-1 3-1 1-1 2-0 1-0	3.78 2.16 6.00 6.75 4.97 6.23 3.80 0.64 24.00 1.98 5.17 3.65 2.35 1.40 6.43	3 4 9 6 6 18 4 3 3 11 8 6 6 4 3	3 0 9 0 0 1 4 3 1 0 0 0 4 4 4	1 0 0 0 0 0 0 0 0 0 0	0 0 0 0 3 1 0 0 0 0 3 0 0	16.2 8.1 30.0 6.2 12.2 34.2 23.2 14.0 3.0 27.1 15.2 12.1 15.1 19.1 7.0	12 6 42 6 16 42 23 13 6 22 17 15 11	8 5 24 6 7 29 11 5 9 8 12 5 6 5	7 2 20 5 7 24 10 1 8 6 9 5 4 3	2 0 3 2 2 0 1 0 1 0 0 2 0	10 6 14 4 5 17 12 3 6 17 7 9 10 10 5	12 9 24 7 12 21 19 18 4 30 14 10 11 15 3
Ament, Ryan Bass, Sam Bellissimo, Jared Blake, Connor Campbell, Kenny Collins, Gus Frey, Riley Funk, Aaron Go, David Gorski, Ben Hardcastle, Porter Ignoffo, Ryan Ireland, Sam Kimbrell, Jackson Krueger, Kaden Kutt, Ryan	1-1 0-0 2-2 1-0 1-1 2-2 2-1 0-0 0-0 4-1 3-1 1-1 2-0 1-0 1-0 3-1	3.78 2.16 6.00 6.75 4.97 6.23 3.80 0.64 24.00 1.98 5.17 3.65 2.35 1.40 6.43 3.99	3 4 9 6 6 18 4 3 3 11 8 6 6 4 3 3 13	3 0 9 0 0 1 4 3 1 0 0 0 4 4 4 0	1 0 0 0 0 0 0 0 0 0 0 0	0 0 0 0 3 1 0 0 0 0 0 0 0	16.2 8.1 30.0 6.2 12.2 34.2 23.2 14.0 3.0 27.1 15.2 12.1 15.1 19.1 7.0 29.1	12 6 42 6 16 42 23 13 6 22 17 15 11 11 8	8 5 24 6 7 29 11 5 9 8 12 5 6 5	7 2 20 5 7 24 10 1 8 6 9 5 4 3 5	2 0 3 2 2 0 1 0 1 0 0 2 0 0	10 6 14 4 5 17 12 3 6 17 7 9 10 10 5	12 9 24 7 12 21 19 18 4 30 14 10 11 15 3
Ament, Ryan Bass, Sam Bellissimo, Jared Blake, Connor Campbell, Kenny Collins, Bus Frey, Riley Frunk, Aaron Go, David Gorski, Ben Hardcastle, Porter Ignoffo, Ryan Ireland, Sam Kimbrell, Jackson Krueger, Kaden Kutt, Ryan Loutos, Ryan	1-1 0-0 2-2 1-0 1-1 2-2 2-1 0-0 0-0 4-1 3-1 1-1 2-0 1-0 3-1	3.78 2.16 6.00 6.75 4.97 6.23 3.80 0.64 24.00 1.98 5.17 3.65 2.35 1.40 6.43 3.99 2.12 7.71 3.74	3 4 9 6 6 18 4 3 3 11 8 6 6 4 3 3 3	3 0 9 0 0 1 4 3 1 0 0 0 4 4 4 0 0 0 3	1 0 0 0 0 0 0 0 0 0 0 0 0 0 0	0 0 0 0 3 1 0 0 0 0 0 0 0	16.2 8.1 30.0 6.2 12.2 34.2 23.2 14.0 3.0 27.1 15.2 12.1 15.1 19.1 7.0 29.1 17.0 4.2 53.0	12 6 42 6 16 42 23 13 6 22 17 15 11 11 8 23 16	8 5 24 6 7 29 11 5 9 8 12 5 6 5 15 8	7 2 20 5 7 24 10 1 8 6 9 5 4 3 5 13 4 4 22	2 0 3 2 2 0 1 0 1 0 0 2 0 0 0	10 6 14 4 5 17 12 3 6 17 7 9 10 10 5 12 6 1 12 3	12 9 24 7 12 21 19 18 4 30 14 10 11 15 3 29 9 1
Ament, Ryan Bass, Sam Bellissimo, Jared Blake, Connor Campbell, Kenny Collins, Gus Frey, Riley Funk, Aaron Go, David Gorski, Ben Hardcastle, Porter Ignoffo, Ryan Ireland, Sam Kimbrell, Jackson Krueger, Kaden Kutt, Ryan Loutos, Ryan McKelvey, Christian McKenna, Connor Middaugh, Taylor	1-1 0-0 2-2 1-0 1-1 2-2 2-1 0-0 0-0 4-1 3-1 1-1 2-0 1-0 1-0 3-1 1-0 3-1 4-3 2-2	3.78 2.16 6.00 6.75 4.97 6.23 3.80 0.64 24.00 1.98 5.17 3.65 2.35 1.40 6.43 3.99 2.12 7.71 3.74 2.29	3 4 9 6 6 18 4 3 3 11 8 6 6 4 3 3 13 3 2 11 13	3 0 9 0 0 1 4 3 1 0 0 0 4 4 0 0 0 3 0 0	1 0 0 0 0 0 0 0 0 0 0 0 0 0 0 0	0 0 0 0 3 1 0 0 0 0 0 0 0 1 3 0 0	16.2 8.1 30.0 6.2 12.2 34.2 23.2 14.0 3.0 27.1 15.2 12.1 15.1 19.1 7.0 29.1 17.0 29.1 17.0 35.0 35.1	12 6 42 6 16 42 23 13 6 22 17 15 11 8 23 16 10 50 32	8 5 24 6 7 29 11 5 9 8 12 5 6 5 15 8 4 28 10	7 2 20 5 7 24 10 1 8 6 9 5 4 3 5 13 4 4 22 9	2 0 3 2 2 0 1 0 1 0 0 2 0 0 0 1 0 0 0 0 0 0 0	10 6 14 4 5 17 12 3 6 17 7 9 10 5 12 6 1 12 13 16	12 9 24 7 12 21 19 18 4 30 14 10 11 15 3 29 9 1 37 20
Ament, Ryan Bass, Sam Bellissimo, Jared Blake, Connor Campbell, Kenny Collins, Gus Frey, Riley Funk, Aaron Go, David Gorski, Ben Hardcastle, Porter Ignoffo, Ryan Ireland, Sam Kimbrell, Jackson Krueger, Kaden Kutt, Ryan Loutos, Ryan McKelvey, Christian McKenna, Connor Middaugh, Taylor Missey, Holden	1-1 0-0 2-2 1-0 1-1 2-2 2-1 0-0 0-0 4-1 3-1 1-1 2-0 1-0 3-1 1-0 0-0 4-2 2-0	3.78 2.16 6.00 6.75 4.97 6.23 3.80 0.64 24.00 1.98 5.17 3.65 2.35 1.40 6.43 3.99 2.12 7.71 3.74 2.29 6.00	3 4 9 6 6 18 4 3 3 11 8 6 6 6 4 3 3 3 13 3 2 11 11 13 2 2 11 11 13 13 13 14 14 15 15 15 15 15 15 15 15 15 15 15 15 15	3 0 9 0 1 4 3 1 0 0 0 4 4 4 0 0 0 3 0 0	1 0 0 0 0 0 0 0 0 0 0 0 0 0 0 0 0 0 0 0	0 0 0 0 0 3 1 0 0 0 0 3 0 0 0 0 0 1 1 0 0 0 0	16.2 8.1 30.0 6.2 12.2 34.2 23.2 14.0 3.0 27.1 15.2 12.1 15.1 19.1 7.0 29.1 17.0 4.2 53.0 35.1 3.0	12 6 42 6 16 42 23 13 6 22 17 15 11 11 8 23 16 10 50 32 1	8 5 24 6 7 29 11 5 9 8 12 5 6 5 15 8 4 28 10 3	7 2 20 5 7 24 10 1 8 6 9 5 4 3 5 13 4 4 22 9 2	2 0 3 2 2 0 1 0 1 0 0 0 0 0 1 0 0 0 1	10 6 14 4 5 17 12 3 6 17 7 9 10 10 5 12 6 1 13 16 5	12 9 24 7 12 21 19 18 4 30 14 10 11 15 3 29 9 1 37 20 2
Ament, Ryan Bass, Sam Bellissimo, Jared Blake, Connor Campbell, Kenny Collins, Gus Frey, Riley Funk, Aaron Go, David Gorski, Ben Hardcastle, Porter Ignoffo, Ryan Ireland, Sam Kimbrell, Jackson Krueger, Kaden Kutt, Ryan Loutos, Ryan McKelvey, Christian McKenna, Connor Middaugh, Taylor Missey, Holden Mounts, Cam	1-1 0-0 2-2 1-0 1-1 2-2 2-1 0-0 0-0 4-1 3-1 1-1 2-0 1-0 3-1 1-0 0-0 4-3 3-2 2-2 0-0	3.78 2.16 6.00 6.75 4.97 6.23 3.80 0.64 24.00 1.98 5.17 3.65 2.35 1.40 6.43 3.99 2.12 7.71 3.74 2.29 6.00 3.24	3 4 9 6 6 18 4 3 3 11 8 6 6 4 3 3 13 3 2 11 13 2 5 5 5 13 13 2 5 13 13 13 13 13 13 13 13 13 13 13 13 13	3 0 9 0 0 1 4 3 1 0 0 0 4 4 4 0 0 9 0 0 0 0 0 0 0 0 0 0 0	1 0 0 0 0 0 0 0 0 0 0 0 0 0 0 0 0 0 0 0	0 0 0 0 3 1 1 0 0 0 0 0 0 1 1 3 0 0 0 0	16.2 8.1 30.0 6.2 12.2 34.2 23.2 14.0 3.0 27.1 15.2 12.1 15.1 19.1 7.0 29.1 17.0 4.2 53.0 8.1	12 6 42 6 16 16 42 23 13 6 22 17 15 11 11 8 23 16 10 50 50 50 50 50 50 50 50 50 50 50 50 50	8 5 24 6 7 29 11 5 9 8 12 5 5 6 5 15 8 4 28 10 3 3	7 2 20 5 7 24 10 1 8 6 9 5 4 3 5 13 4 4 4 22 9 2	2 0 3 2 2 0 1 0 0 0 2 0 0 0 1 0 0 2 0 0 0 0 0	10 6 14 4 5 17 12 3 6 17 7 9 10 10 5 12 6 1 1 1 1 1 1 1 1 1 1 1 1 1 1 1 1 1	12 9 24 7 12 21 19 18 4 30 14 10 11 15 3 29 9 1 37 20 2
Ament, Ryan Bass, Sam Bellissimo, Jared Blake, Connor Campbell, Kenny Collins, Gus Frey, Riley Funk, Aaron Go, David Gorski, Ben Hardcastle, Porter Ignoffo, Ryan Ireland, Sam Kimbrell, Jackson Krueger, Kaden Kutt, Ryan Loutos, Ryan McKelvey, Christian McKenna, Connor Middaugh, Taylor Missey, Holden Mounts, Cam Reed, Carlson	1-1 0-0 2-2 1-0 1-1 2-2 2-1 0-0 4-1 3-1 1-1 1-0 1-0 3-1 1-0 0-0 4-3 2-2 0-0 0-0 2-1	3.78 2.16 6.00 6.75 4.97 6.23 3.80 0.64 24.00 1.98 5.17 3.65 2.35 1.40 6.43 3.99 2.12 7.71 3.74 2.29 6.00 3.24 2.05	3 4 9 6 6 18 4 3 3 11 8 6 6 4 3 3 13 3 2 11 13 2 5 6 6 6 6 6 6 6 6 6 6 6 6 6 6 6 6 6 6	3 0 9 0 1 4 3 1 0 0 0 4 4 4 0 0 9 0 0 0 0 0 0 0 0 0 0 0	1 0 0 0 0 0 0 0 0 0 0 0 0 0 0 0 0 0 0 0	0 0 0 0 0 3 1 0 0 0 0 0 3 3 0 0 0 0 0 0	16.2 8.1 30.0 6.2 12.2 34.2 23.2 14.0 27.1 15.2 12.1 19.1 7.0 29.1 17.0 4.2 53.0 35.1 3.0	12 6 42 6 16 42 23 13 6 22 17 15 11 11 18 8 23 16 10 50 32 17 7 20	5 24 6 7 29 11 5 9 8 12 5 5 6 5 15 8 4 28 10 3 3 3 10	7 2 20 5 7 24 10 1 8 6 9 5 4 4 3 5 5 4 4 2 2 9 9 9 13 13 13 14 14 16 17 18 18 18 18 18 18 18 18 18 18 18 18 18	2 0 3 2 2 0 1 0 0 0 0 0 0 0 0 0 0 0 0 0 0 0 0	10 6 14 4 5 17 12 3 6 17 7 9 10 10 5 12 6 1 1 3 1 1 5 1 1 1 1 1 1 1 1 1 1 1 1 1 1	12 9 24 7 12 21 19 18 4 30 11 10 11 15 3 29 9 1 37 20 2 1 13 37 20 2 1 13 37 2 10 2 11 2 11 2 11 2 11 2 11 2 11 2 1
Ament, Ryan Bass, Sam Bellissimo, Jared Blake, Connor Campbell, Kenny Collins, Bus Frey, Riley Fruk, Aaron Go, David Gorski, Ben Hardcastle, Porter Ignoffo, Ryan Ireland, Sam Kimbrell, Jackson Krueger, Kaden Kutt, Ryan Loutos, Ryan McKelvey, Christian McKenna, Connor Middaugh, Taylor Missey, Holden Mounts, Cam Reed, Carlson Richardson, Austin	1-1 0-0 2-2 1-0 1-1 2-2 2-1 0-0 0-0 4-1 3-1 1-1 2-0 1-0 3-1 1-0 0-0 4-3 2-2 0-0 0-0	3.78 2.16 6.00 6.75 4.97 6.23 3.80 0.64 24.00 1.98 5.17 3.65 2.35 1.40 6.43 3.99 2.12 2.77 3.74 2.29 6.00 4.32	3 4 9 6 6 18 4 3 3 11 8 6 6 4 3 3 2 11 13 2 5 5 6 6 12 13 13 2 5 14 15 15 15 15 15 15 15 15 15 15 15 15 15	3 0 9 0 0 0 1 4 4 3 3 1 0 0 0 0 4 4 4 0 0 0 0 9 9 1 0 0 6 6 8 8	1 0 0 0 0 0 0 0 0 0 0 0 0 0 0 0 0 0 0 0	0 0 0 0 0 3 1 0 0 0 0 0 0 0 1 1 3 0 0 0 0	16.2 8.1 30.0 6.2 12.2 34.2 23.2 14.0 27.1 15.2 12.1 15.1 7.0 29.1 17.0 29.1 35.1 3.0 8.1 4.2 4.2 4.2 4.2 4.2 4.2 4.2 4.2 4.2 4.2	12 6 42 6 16 42 23 13 6 22 17 15 11 11 8 23 16 10 50 32 1 7 20 33	5 24 6 7 29 11 5 9 8 12 5 5 6 6 5 15 8 4 28 10 3 3 3 10 23	7 2 20 5 7 24 10 1 8 6 9 5 4 3 5 13 4 4 22 9 2 2 3 6 6 2 6 6 6 6 7 7 8 7 8 8 8 8 8 7 8 8 8 8 8 8	2 0 3 2 2 0 1 0 0 0 0 0 0 0 0 0 0 0 0 0 0 0 0	10 6 14 4 5 17 12 3 6 17 7 9 10 10 5 12 6 1 1 1 1 1 1 1 1 1 1 1 1 1 1 1 1 1	12 9 24 7 12 21 19 18 4 30 14 10 11 15 3 29 9 1 37 20 2 11 39 30 30 30 30 30 30 30 30 30 30 30 30 30
Ament, Ryan Bass, Sam Bellissimo, Jared Blake, Connor Campbell, Kenny Collins, Bus Frey, Riley Funk, Aaron Go, David Gorski, Ben Hardcastle, Porter Ignoffo, Ryan Ireland, Sam Kruteger, Kaden Kutt, Ryan Loutos, Ryan McKelvey, Christian McKenna, Connor Middaugh, Taylor Missey, Holden Mounts, Cam Reed, Carlson Reed, Carlson Richardson, Austin Sachen, Austin	1-1 0-0 2-2 1-0 1-1 2-2 2-1 1-0 0-0 0-0 4-1 3-1 1-1 2-0 1-0 0-0 0-0 4-3 2-2 0-0 0-0 0-0 1-0 1-0 1-0 1-0 1-0 1-0 1-0	3.78 2.16 6.00 6.75 4.97 6.23 3.80 0.64 24.00 1.98 5.17 3.65 2.35 1.40 6.43 3.99 2.12 7.71 3.74 6.00 3.24 4.32 5.90	3 4 9 6 6 18 4 3 3 11 8 6 6 4 3 3 2 11 13 2 5 6 6 12 13 13 14 14 15 15 16 16 16 17 17 18 18 18 18 18 18 18 18 18 18 18 18 18	3 0 9 0 0 1 4 4 3 1 0 0 0 0 4 4 4 0 0 0 0 0 0 0 0 0 0 0 0	1 0 0 0 0 0 0 0 0 0 0 0 0 0 0 0 0 0 0 0	0 0 0 0 0 3 1 1 0 0 0 0 0 0 0 1 3 0 0 0 0	16.2 8.1 30.0 6.2 12.2 34.2 23.2 27.1 15.2 15.1 19.1 7.0 4.2 53.0 4.2 53.0 8.1 26.1 4.2 4.2 4.2 4.2 4.2 4.2 4.2 4.2 4.2 4.2	12 6 42 6 16 42 23 13 6 22 17 15 11 11 8 23 16 10 50 32 1 7 20 33 45	8 5 24 6 7 29 11 5 9 8 12 5 5 6 5 15 8 4 28 10 3 3 10 10 10 10 10 10 10 10 10 10 10 10 10	7 2 20 5 7 24 10 1 8 6 9 5 4 3 5 5 13 4 4 4 22 9 2 3 6 6 2 2 3 6 6 2 2 3 6 6 2 2 3 6 6 2 3 6 6 2 2 3 6 6 2 2 3 6 6 2 2 3 6 6 2 2 3 6 6 2 2 3 6 2 2 2 3 6 2 2 3 6 2 2 2 3 6 2 2 2 3 6 2 2 2 2	2 0 3 2 2 0 0 1 0 0 0 0 0 0 0 0 0 0 0 0 0 0 0	10 6 14 4 4 5 17 12 3 6 17 7 9 10 10 5 12 6 1 1 16 5 9 9 9 9 9 9 9 9 9 9 9 9 9 9 9 9 9 9	12 9 24 7 12 21 19 18 4 30 14 10 11 15 3 29 9 1 37 20 2 11 39 33 33 37
Ament, Ryan Bass, Sam Bellissimo, Jared Blake, Connor Campbell, Kenny Collins, Gus Frey, Riley Funk, Aaron Go, David Gorski, Ben Hardcastle, Porter Ignoffo, Ryan Ireland, Sam Kimbrell, Jackson Krueger, Kaden Kutt, Ryan Loutos, Ryan McKelvey, Christian McKenna, Connor Middaugh, Taylor Missey, Holden Mounts, Cam Reed, Carlson Richardson, Austin Saningledecker, Tyler	1-1 0-0 2-2 1-0 1-1 2-2 2-1 0-0 0-0 4-1 1-1 2-0 1-0 3-1 1-1 0-0 4-3 2-2 0-0 0-0 0-0 0-0 1-1 1-1 1-0 1-0 1-0 1-0	3.78 2.16 6.00 6.75 4.97 6.23 3.80 0.64 24.00 1.98 5.17 2.35 1.40 6.43 3.99 2.12 7.71 3.74 2.29 6.00 3.24 2.05 5.17	3 4 9 6 6 6 18 4 3 3 11 8 6 6 6 4 3 3 2 11 13 2 5 6 6 12 13 13 13 13 13 14 15 15 16 16 17 17 18 18 18 18 18 18 18 18 18 18 18 18 18	3 0 9 0 0 1 1 4 3 1 0 0 0 0 4 4 4 0 0 0 0 0 0 0 0 0 0 0 0	1 0 0 0 0 0 0 0 0 0 0 0 0 0 0 0 0 0 0 0	0 0 0 0 0 3 1 0 0 0 0 0 0 1 1 3 0 0 0 0	16.2 8.1 30.0 6.2 12.2 34.2 23.2 14.0 3.0 27.1 15.2 12.1 15.1 19.1 7.0 4.2 53.0 35.1 26.1 4.2 4.2 36.1 4.2 36.1 4.2 4.2 4.2 4.2 4.2 5.3 6.2 4.2 4.2 5.3 6.2 6.2 6.2 6.2 6.2 6.2 6.2 6.2 6.2 6.2	12 6 42 6 16 42 23 13 6 22 17 15 11 11 8 23 16 10 50 32 1 7 20 33 34 5 25	8 5 24 6 7 29 11 5 9 8 12 5 5 6 5 15 8 4 28 10 3 3 10 2 3 11 2 3 11 2 3 11 2 3 11 2 3 11 2 3 11 2 3 11 2 3 11 2 3 11 2 3 11 2 3 1 3 1	7 2 20 5 7 7 24 10 1 8 6 9 9 5 4 3 3 5 5 13 4 4 4 222 9 2 2 3 6 6 20 26 15	2 0 3 2 2 2 0 0 1 0 0 0 0 0 0 0 0 0 0 0 0 0 0	10 6 14 4 5 17 12 3 6 17 7 9 10 10 5 12 6 1 1 3 16 5 12 6 1 1 1 1 1 1 1 1 1 1 1 1 1 1 1 1 1	12 9 24 7 12 21 19 18 4 30 14 10 11 15 3 29 9 1 37 20 2 11 39 33 33 37 16
Ament, Ryan Bass, Sam Bellissimo, Jared Blake, Connor Campbell, Kenny Collins, Bus Frey, Riley Funk, Aaron Go, David Gorski, Ben Hardcastle, Porter Ignoffo, Ryan Ireland, Sam Kimbrell, Jackson Krueger, Kaden Kutt, Ryan Loutos, Ryan McKelvey, Christian McKelvey, Chri	1-1 0-0 2-2 2-2 1-0 1-1 2-2 2-1 2-1 3-1 1-0 1-0 0-0 0-0 4-3 3-1 1-0 0-0 0-0 0-0 1-0 1-0 1-0 1-0 1-0 1	3.78 2.16 6.00 6.75 4.97 6.23 3.80 0.64 24.00 1.98 2.35 1.40 2.35 1.40 2.12 7.71 2.29 6.00 4.32 4.32 5.90 6.75	3 4 9 6 6 18 4 3 3 11 8 6 6 4 4 3 3 2 11 13 2 5 6 6 12 15 15 15 15 15 15 15 15 15 15 15 15 15	3 0 9 0 0 1 4 3 1 0 0 0 0 4 4 4 0 0 0 0 0 0 0 0 0 0 0 0	1 0 0 0 0 0 0 0 0 0 0 0 0 0 0 0 0 0 0 0	0 0 0 0 0 3 1 0 0 0 0 0 0 0 1 3 0 0 0 0	16.2 8.1 30.0 6.2 12.2 34.2 23.2 12.1 15.1 19.1 7.0 29.1 17.0 4.2 29.1 3.0 29.1 17.0 4.2 3.0 3.0 4.2 12.1 15.1 19.1 19.3 3.0 4.2 19.3 19.3 19.3 19.3 19.3 19.3 19.3 19.3	12 6 42 6 16 42 23 13 6 22 17 15 11 11 8 23 16 10 50 32 1 7 20 33 45 25 16 16 17 18 18 18 18 18 18 18 18 18 18 18 18 18	8 5 24 6 7 29 111 5 9 8 12 5 5 6 5 15 8 4 28 10 3 3 10 23 28 18 15	7 2 20 5 7 24 10 1 8 6 9 5 4 3 3 5 13 4 4 4 22 9 2 2 3 6 2 15 15 15 15 15 15 15 15 15 15 15 15 15	2 0 3 2 2 2 0 0 1 0 0 0 0 0 0 0 0 0 0 0 0 0 0	10 6 14 4 5 17 12 3 6 17 7 9 10 10 5 12 6 1 1 3 1 1 6 1 1 5 1 2 4 4 3 1 1 1 1 2 4 3 1 3 1 3 1 3 1 3 1 3 1 3 1 3 1 3 1 3	12 9 24 7 12 21 19 18 4 30 11 15 3 29 9 1 37 20 2 11 39 33 33 37 16 22
Ament, Ryan Bass, Sam Bellissimo, Jared Blake, Connor Campbell, Kenny Collins, Gus Frey, Riley Funk, Aaron Go, David Gorski, Ben Hardcastle, Porter Ignoffo, Ryan Ireland, Sam Kimbrell, Jackson Krueger, Kaden Kutt, Ryan Loutos, Ryan McKelvey, Christian McKenna, Connor Middaugh, Taylor Missey, Holden Mounts, Cam Reed, Carlson Richardson, Austin Saningledecker, Tyler	1-1 0-0 2-2 1-1 1-0 1-1 2-2 2-1 0-0 0-0 1-1 1-1 2-0 1-0 1-0 1-0 1-0 1-0 1-0 1-0 1	3.78 2.16 6.00 6.75 4.97 6.23 3.80 0.64 24.00 1.91 3.65 2.35 2.35 1.40 6.43 3.99 2.12 7.71 3.74 2.05 5.00 3.24 4.32 5.90 7.50 6.75 7.36	3 4 9 6 6 18 4 3 3 11 8 6 6 4 3 3 2 11 13 2 5 6 6 12 10 10 10 10 10 10 10 10 10 10 10 10 10	3 0 9 0 0 1 1 4 3 1 0 0 0 0 4 4 4 0 0 0 0 0 0 0 0 0 0 0 0	1 0 0 0 0 0 0 0 0 0 0 0 0 0 0 0 0 0 0 0	0 0 0 0 3 1 0 0 0 0 0 0 1 1 3 0 0 0 0 0	16.2 8.1 30.0 6.2 12.2 34.2 14.0 3.0 15.2 12.1 15.1 7.0 29.1 7.0 4.2 53.0 8.1 26.1 3.0 8.1 26.1 3.0 8.1 26.1 3.0 8.1 26.2 18.0 8.2 8.2 8.2 8.2 8.2 8.2 8.2 8.2 8.2 8.2	12 6 42 6 16 42 23 13 6 22 17 15 11 11 11 8 23 16 10 50 32 1 7 7 20 33 45 25 16 8 8 8 8 8 8 8 8 8 8 8 8 8 8 8 8 8 8	8 5 24 6 7 7 29 11 5 9 8 12 5 5 6 6 5 15 8 4 28 10 3 3 10 23 228 18 15 6	7 2 20 5 7 24 10 1 8 6 9 5 4 3 3 5 13 4 4 4 22 9 2 2 3 6 20 26 15 15 6	2 0 3 2 2 2 0 0 1 0 0 0 0 0 0 0 0 0 0 0 0 0 0	10 6 14 4 5 17 7 9 10 10 5 12 6 1 13 11 16 5 9 9 2 2 40 30 14 17 30 17 30 18 30 18 30 18 30 30 30 30 30 30 30 30 30 30 30 30 30	12 9 24 7 12 21 19 18 4 30 14 10 11 15 3 29 9 1 37 20 2 11 39 33 37 16 22 14
Ament, Ryan Bass, Sam Bellissimo, Jared Blake, Connor Campbell, Kenny Collins, Bus Frey, Riley Funk, Aaron Go, David Gorski, Ben Hardcastle, Porter Ignoffo, Ryan Ireland, Sam Kimbrell, Jackson Krueger, Kaden Kutt, Ryan Loutos, Ryan McKelvey, Christian McKenna, Connor Middaugh, Taylor Missey, Holden Mounts, Cam Reed, Carlson Richardson, Austin Sachen, Austin Sachen, Austin Sachen, Austin Sachen, Austin Sachen, Saner Suddreth, Jake	1-1 0-0 2-2 2-2 1-0 1-1 2-2 2-1 2-1 3-1 1-0 1-0 0-0 0-0 4-3 3-1 1-0 0-0 0-0 0-0 1-0 1-0 1-0 1-0 1-0 1	3.78 2.16 6.00 6.75 4.97 6.23 3.80 0.64 24.00 1.98 2.35 1.40 2.35 1.40 2.12 7.71 2.29 6.00 4.32 4.32 5.90 6.75	3 4 9 6 6 18 4 3 3 11 8 6 6 4 4 3 3 2 11 13 2 5 6 6 12 15 15 15 15 15 15 15 15 15 15 15 15 15	3 0 9 0 0 1 4 3 1 0 0 0 0 4 4 4 0 0 0 0 0 0 0 0 0 0 0 0	1 0 0 0 0 0 0 0 0 0 0 0 0 0 0 0 0 0 0 0	0 0 0 0 0 3 1 0 0 0 0 0 0 0 1 3 0 0 0 0	16.2 8.1 30.0 6.2 12.2 34.2 23.2 12.1 15.1 19.1 7.0 29.1 17.0 4.2 29.1 3.0 29.1 17.0 4.2 3.0 3.0 4.2 12.1 15.1 19.1 19.3 3.0 4.2 19.3 19.3 19.3 19.3 19.3 19.3 19.3 19.3	12 6 42 6 16 42 23 13 6 22 17 15 11 11 8 23 16 10 50 32 1 7 20 33 45 25 16 16 17 18 18 18 18 18 18 18 18 18 18 18 18 18	8 5 24 6 7 29 111 5 9 8 12 5 5 6 5 15 8 4 28 10 3 3 10 23 28 18 15	7 2 20 5 7 24 10 1 8 6 9 5 4 3 3 5 13 4 4 4 22 9 2 2 3 6 2 15 15 15 15 15 15 15 15 15 15 15 15 15	2 0 3 2 2 0 1 0 0 0 0 0 0 0 0 0 0 0 0 0 0 0 0	10 6 14 4 5 17 12 3 6 17 7 9 10 10 5 12 6 1 1 3 1 1 6 1 1 5 1 2 4 4 3 1 1 1 1 2 4 3 1 3 1 3 1 3 1 3 1 3 1 3 1 3 1 3 1 3	12 9 24 7 12 21 19 18 4 30 11 15 3 29 9 1 37 20 2 11 39 33 33 37 16 22
Ament, Ryan Bass, Sam Bellissimo, Jared Blake, Connor Campbell, Kenny Collins, Gus Frey, Riley Funk, Aaron Go, David Gorski, Ben Hardcastle, Porter Ignoffo, Ryan Ireland, Sam Kimbrell, Jackson Krueger, Kaden Kutt, Ryan Loutos, Ryan McKelvey, Christian McKenna, Connor Middaugh, Taylor Missey, Holden Mounts, Cam Reed, Carlson Rechardson, Austin Sachen, Austin Sachen, Austin Schen, Austin Schen, Jake Sweet-Chick, Seth	1-1 0-0 2-2 1-0 1-1 2-2 2-1 0-0 0-0 4-1 1-1 1-0 1-0 3-1 1-0 0-0 0-0 0-0 0-0 1-1 1-0 1-0	3.78 2.16 6.00 6.75 4.97 6.23 3.80 0.64 24.00 1.98 2.35 5.17 3.65 2.35 2.35 2.35 2.35 2.35 3.99 2.12 2.77 3.74 2.29 3.24 2.05 4.32 4.32 4.32 4.32 4.33 4.33 4.33 4.33	3 4 9 6 6 18 4 3 3 11 8 6 6 4 4 3 3 2 11 13 2 5 6 6 12 10 10 10 10 10 10 10 10 10 10 10 10 10	3 0 9 0 0 1 1 4 3 1 0 0 0 4 4 4 0 0 0 0 0 0 0 0 0 0 0 0 0	1 0 0 0 0 0 0 0 0 0 0 0 0 0 0 0 0 0 0 0	0 0 0 0 0 3 1 0 0 0 0 0 0 0 1 1 3 0 0 0 0	16.2 8.1 30.0 6.2 12.2 34.2 14.0 3.0 27.1 15.2 12.1 17.0 29.1 17.0 29.1 17.0 35.1 4.2 53.0 35.1 4.2 53.0 35.1 26.1 4.2 53.0 30.0 30.0 30.0 30.0 30.0 30.0 30.0	12 6 42 6 16 42 23 13 6 22 17 15 11 11 8 23 16 50 32 1 7 20 3 13 16 50 3 10 10 10 10 10 10 10 10 10 10 10 10 10	8 5 24 6 7 29 11 5 9 8 12 5 5 6 6 5 15 8 4 28 10 23 3 10 228 18 15 6 0	7 2 20 5 7 24 10 1 8 6 9 5 4 4 3 5 13 4 4 22 9 2 3 6 6 0 15 15 15 16 16 16 17 16 17 16 17 16 17 16 17 16 17 16 17 16 17 16 17 16 16 16 16 16 16 16 16 16 16 16 16 16	2 0 3 2 2 0 0 1 0 0 0 0 0 0 0 0 0 0 0 0 0 0 0	10 6 14 4 5 17 7 9 10 5 12 6 1 31 16 5 9 22 40 30 14 17 3 3 0	12 9 24 7 12 21 19 18 4 30 11 15 3 29 9 1 37 20 2 11 39 33 37 16 22 14 2
Ament, Ryan Bass, Sam Bellissimo, Jared Blake, Connor Campbell, Kenny Collins, Bus Frey, Riley Funk, Aaron Go, David Gorski, Ben Hardcastle, Porter Ignoffo, Ryan Ireland, Sam Kimbrell, Jackson Krueger, Kaden Kutt, Ryan Loutos, Ryan McKelvey, Christian McKenna, Connor Middaugh, Taylor Missey, Holden Mounts, Cam Reed, Carlson Richardson, Austin Sachen, Austin Sachen, Austin Sachen, Austin Sachen, Austin Sachen, Austin Sachen, Connor Singlaric, Garner Suddreth, Jake Sweet-Chick, Seth Terrell, Nick	1-1 0-0 2-2 1-0 1-1 2-2 2-1 2-1 0-0 0-0 1-0 1-0 1-0 1-0 0-0 0	3.78 2.16 6.00 6.75 4.97 6.23 3.80 0.64 24.00 1.98 5.17 3.65 1.40 6.43 3.93 2.12 7.71 3.25 6.00 3.24 4.32 5.90 6.75 7.75 6.75 7.75 6.75 7.75 6.75	3 4 9 6 6 18 4 3 3 11 18 6 6 4 4 3 3 2 11 11 3 2 5 6 6 11 11 13 2 15 15 15 15 15 15 15 15 15 15 15 15 15	3 0 9 0 0 1 1 4 3 1 0 0 0 4 4 4 0 0 0 0 0 0 0 0 0 0 0 0 0	1 0 0 0 0 0 0 0 0 0 0 0 0 0 0 0 0 0 0 0	0 0 0 0 3 1 1 0 0 0 0 0 0 1 1 3 0 0 0 0	16.2 8.1 30.0 6.2 12.2 34.2 23.2 14.0 3.0 15.2 12.1 19.1 7.0 4.2 53.0 8.1 14.2 39.2 26.1 41.2 39.2 26.0 7.1 10.0	12 6 42 6 16 42 23 13 6 22 17 15 11 11 18 8 23 16 50 32 1 7 20 33 45 25 16 8 8 8 8 9 9 9 9 10 10 10 10 10 10 10 10 10 10 10 10 10	8 5 24 6 7 29 11 5 9 8 12 5 5 6 5 15 8 4 28 10 3 3 28 18 15 6 0 0	7 2 20 5 7 24 10 1 8 6 9 5 4 4 3 3 5 13 4 4 22 9 2 2 3 6 20 20 15 15 6 0 0 0	2 0 3 2 2 2 0 1 0 0 0 0 0 0 0 0 0 0 0 0 0 0 0	10 6 14 4 5 17 12 3 6 17 7 9 10 10 5 12 6 1 31 16 5 9 22 40 30 14 17 3 3 0 0 14 16 17 17 18 18 18 18 18 18 18 18 18 18 18 18 18	12 9 24 7 12 21 19 18 4 4 30 14 10 11 15 3 29 9 1 37 20 2 11 39 33 33 37 16 22 14 21 16 21 16 21 16 21 21 21 21 21 21 21 21 21 21 21 21 21
Ament, Ryan Bass, Sam Bellissimo, Jared Blake, Connor Campbell, Kenny Collins, Bus Frey, Riley Funk, Aaron Go, David Gorski, Ben Hardcastle, Porter Ignoffo, Ryan Ireland, Sam Kimbrell, Jackson Krueger, Kaden Kutt, Ryan Loutos, Ryan McKelvey, Christian McKenna, Connor Middaugh, Taylor Missey, Holden Mounts, Cam Reed, Carlson Richardson, Austin Sachen, Austin Sachen, Austin Schingledecker, Tyler Spoljaric, Garner Suddreth, Jake Sweet-Chick, Seth Terrell, Nick Thomas, Nate Vera, Alex Woods, Eamonn	1-1 0-0 2-2 1-0 1-1 2-2 2-1 0-0 0-0 0-0 1-0 1-0 1-0 1-0 0-0 0	3.78 2.16 6.00 6.75 4.97 6.23 3.80 0.64 24.00 1.98 5.17 3.65 1.40 6.43 2.25 5.17 3.65 1.40 6.43 3.24 2.29 6.00 3.24 4.32 5.77 7.50 6.75 7.75 6.75 7.76 6.75 7.76 6.75 7.76 6.75 7.76 6.75 7.76 6.75 7.76 6.75 7.76 6.75 7.76 6.75 7.76 6.75 7.76 6.75 7.76 6.77 7.76	3 4 9 6 6 18 4 3 3 11 8 6 6 4 4 3 3 2 11 13 2 5 6 6 12 10 5 11 13 13 14 14 15 15 16 16 16 17 17 18 18 18 18 18 18 18 18 18 18 18 18 18	3 0 9 0 0 1 1 4 3 1 0 0 0 4 4 4 0 0 0 0 0 0 0 0 0 0 0 0 0	1 0 0 0 0 0 0 0 0 0 0 0 0 0 0 0 0 0 0 0	0 0 0 0 3 1 0 0 0 0 0 0 0 1 1 0 0 0 0 0	16.2 8.1 30.0 6.2 12.2 34.2 34.2 77.1 15.2 12.1 19.1 7.0 4.2 53.0 8.1 41.2 39.2 20.0 7.1 18.0 20.0 7.1 10.0 20.0 20.0 20.0 20.0 20.0 20.0 20	12 6 42 6 16 42 23 13 6 22 17 15 11 11 8 8 23 16 10 50 32 1 7 7 7 7 8 8 9 9 9 9 9 9 9 9 9 9 9 9 9 9	8 5 24 6 7 29 11 5 9 8 12 5 5 6 5 15 8 4 28 10 3 3 28 18 15 6 0 0 6 6 15 14	7 2 20 5 7 24 10 1 8 6 9 5 4 3 5 5 13 4 4 4 22 9 2 2 3 6 6 20 6 15 15 6 0 0 3 13 12	2 0 3 2 2 2 0 1 0 0 0 0 0 0 0 0 0 0 0 0 0 0 0	10 6 14 4 5 17 7 9 10 10 5 12 6 1 10 5 12 40 30 14 17 3 0 14 17 3 0 18 19 19 19 19 19 19 19 19 19 19 19 19 19	12 9 24 7 12 21 19 18 4 4 10 11 15 3 3 2 9 1 3 7 2 2 2 1 1 3 3 3 3 3 3 3 3 3 3 3 3 3 3 3
Ament, Ryan Bass, Sam Bellissimo, Jared Blake, Connor Campbell, Kenny Collins, Bus Frey, Riley Funk, Aaron Go, David Gorski, Ben Hardcastle, Porter Ignoffo, Ryan Ireland, Sam Krueger, Kaden Kutt, Ryan Loutos, Ryan McKelvey, Christian McKenna, Connor Middaugh, Taylor Missey, Holden Mounts, Cam Reed, Carlson Richardson, Austin Sachen, Austin Sachen, Austin Sachen, Austin Sachen, Austin Sachen, Jake Sweet-Chick, Seth Terrell, Nick Thomas, Nate Vera, Alex	1-1 0-0 2-2 1-0 1-1 2-2 1-1 0-0 0-0 4-1 1-1 1-0 1-0 1-0 0-0 0-0 0-0 1-1 1-1	3.78 2.16 6.00 6.75 4.97 6.23 3.80 0.64 24.00 1.98 2.35 5.17 3.65 2.35 2.35 2.35 2.37 3.99 2.12 2.12 2.12 2.12 2.12 2.12 2.12 2	3 4 9 6 6 18 4 3 3 11 18 6 6 6 4 3 3 2 11 11 2 5 6 6 12 10 10 10 10 10 10 10 10 10 10 10 10 10	3 0 9 0 0 0 1 4 4 3 3 1 0 0 0 0 4 4 4 0 0 0 0 6 8 5 5 5 2 1 1 0 0 0 0 1 1	1 0 0 0 0 0 0 0 0 0 0 0 0 0 0 0 0 0 0 0	0 0 0 0 3 1 1 0 0 0 0 0 0 1 1 3 0 0 0 0	16.2 8.1 30.0 6.2 12.2 34.2 23.2 14.0 3.0 15.1 15.1 15.1 7.0 29.1 17.0 4.2 53.0 8.1 26.1 14.0 3.0 8.1 26.1 17.0 17.0 17.0 17.0 17.0 17.0 17.0 17	12 6 42 6 16 42 23 13 6 22 17 15 11 11 8 23 16 10 50 32 1 7 20 10 10 10 10 10 10 10 10 10 10 10 10 10	8 5 24 6 7 29 11 5 9 8 12 5 5 6 6 5 15 8 4 28 10 0 0 6 6 15	7 2 20 5 7 24 10 1 8 6 9 5 4 3 3 5 5 13 4 4 222 9 2 6 15 15 6 6 0 0 3 3 13	2 0 3 2 2 0 0 1 0 0 0 0 0 0 0 0 0 0 0 0 0 0 0	10 6 14 4 5 17 7 9 10 5 12 3 6 17 7 9 10 5 12 6 1 3 1 1 6 1 7 5 1 9 1 9 1 9 1 9 1 9 1 9 1 9 1 9 1 9 1	12 9 24 7 12 21 19 18 4 10 11 15 3 29 9 1 37 20 2 11 33 33 33 37 16 22 14 2 11 2 2 11 2 2 11 2 2 11 2 2 11 2 2 11 2 2 11 2 2 11 11

BATTING	AB 81 33 3127 6 5 5 7 1311 8 86 9 82 2 2 5 9 1 18 115 8 8 153 4 19 1850 ERA 2.87 2.33	R 16 6 32 2 1 15 18 28 15 0 0 15 16 9 9 0 0 12 10 3 28 10 0 25 11 16 16 17 18 28 17 18 18 18 18 18 18 18 18 18 18 18 18 18	21 9 42 0 2 21 18 46 23 0 12 10 1 0 12 2 40 0 0 47 1 311 22 6 20 30 15 5 5 473 6S 2 2 6 6 0 5	28 6 2 8 0 0 0 3 3 0 2 2 0 0 0 2 2 2 0 0 0 0 2 2 7 6 CG 0 0 0 0 0	3B 0 0 0 0 0 0 0 0 0 0 0 0 0 0 0 0 0 0 0	HR 0 1 2 0 0 0 2 1 8 2 0 0 0 1 1 0 0 1 1 0 0 1 1 0 0 1 1 0 0 1 1 0 0 1 1 0 0 1 1 0 0 1 1 0 0 0 1 1 0 0 0 1 1 0 0 0 1 1 0 0 0 1 1 0 0 0 1 1 0 0 0 0 1 1 0 0 0 0 1 1 0 0 0 0 1 1 0	RBI 14 11 33 1 1 1 20 12 20 9 6 8 2 1 10 15 2 12 0 20 20 19 6 12 13 5 2 3000 H 16	SB 1 1 1 0 1 4 3 0 0 1 1 0 0 8 1 1 2 0 0 0 2 1 1 1 1 0 0 0 6 6 1 1 0 0 4 4 1 1 1 0 0 3 76 8 6 8	BB 10 12 35 3 0 15 8 18 11 0 1 11 4 4 6 2 1 1 11 16 6 4 4 224 1 18 15 7 9 12 5 5 4 274 ER 5 7	20 6 29 1 1 20 4 27 26 4 13 3 4 14 10 1 10 13 7 24 4 15 3 3 7 20 2 8 8 8 9 9 9 9 9 9 9 9 9 9 9 9 9 9 9 9	AVG 259 273 331 0.000 4.000 3.000 3.000 3.040 3.000 3.	0PS .674 .8811 .920 .5500 .8000 .7660 .7765 .4889 .47770 .2550 .7771 .8765 .7755 .8000 .812 .7788 .8000 .812 .7888 .8000 .812 .7888 .8000 .7883 .8000 .7880 .8000 .7883 .8000 .7880 .7000
All, Kollyn 11 Anderson, Aaron 42 Barnard, Bobby 3 Bench, Justin 2 Bullock, Andrew 31 Durbin, Caleb 14 Elko, Tim 37 Frazier, Brayden 29 Hilbrich, Ray 2 Jackson, Taylor 25 Jackson, Taylor 25 Javier, Bryan 13 Kolwyck, Tate 21 Loposer, Knox 7 McCormick, Matt 2 McKenna, Andrew 18 Miller, A.J. 11 Montgomery, Max 5 Noland, Parker 32 Novitske, Sam 42	33 33 127 6 5 91 131 86 6 5 92 2 2 50 141 18 115 8 85 23 66 111 44 4 19 1650 ERA 2.87 2.33 7.50 6.524	6 32 2 1 1 15 18 28 15 16 6 9 0 0 12 10 3 3 28 0 0 36 0 0 25 11 6 14 27 15 3 3 353 6 9 6 5	9 42 0 2 2 118 46 23 0 27 12 10 0 12 10 0 12 2 40 0 0 71 1 31 22 2 6 20 30 15 5 473 68 2 6 6 0 0	2 8 0 0 0 3 3 0 2 2 2 0 0 3 3 2 2 2 0 0 0 2 2 4 0 0 5 5 0 0 9 9 0 7 7 5 1 1 0 8 8 3 2 2 76 CG	0 0 0 0 0 0 0 1 1 0 0 0 0 0 0 0 0 0 0 0	1 2 0 0 0 2 1 1 8 2 2 0 0 0 1 1 0 0 1 1 0 0 1 1 0 0 0 1 1 4 0 0 0 1 1 0 0 0 0 1 1 0 0 0 0 1 0 0 0 0 1 0	11 33 1 1 1 20 12 32 12 32 12 0 9 6 8 2 1 10 15 2 2 2 0 20 10 10 10 10 10 10 10 10 10 1	1 1 1 0 1 4 3 3 0 1 1 0 8 8 1 1 2 0 0 0 2 2 1 1 1 1 1 0 0 9 0 0 6 6 1 1 0 0 4 4 6 1 0 0 3 76 8 6 8 8	12 35 3 0 15 8 18 11 0 11 4 4 6 2 2 1 1 11 6 4 2 2 4 0 0 2 2 2 1 1 1 1 5 5 7 9 9 1 2 5 5 7 9 9 1 2 5 7 9 9 1 2 5 5 7 8 9 9 1 2 5 7 8 9 1 2 5 7 8 9 8 9 1 8 1 8 1 8 1 8 1 8 1 8 1 8 1 8	6 29 1 1 1 20 4 4 27 26 4 4 13 4 14 10 1 10 13 7 7 24 4 4 15 3 177 20 2 18 8 4 4 3 3 348 8 HR 1	273 331 000 000 400 000 231 336 351 164 005 240 244 211 348 259 250 250 250 250 250 250 250 250 250 250	.881 .920 .800 .806 .666 .992 .718 .100 .770 .770 .771 .904 .372 .250 .000 .812 .650 .995 .751 .882 .000 .753 .756 .751 .797 .809 .760 .783 .K.
Anderson, Aaron  Anderson, Aaron  Barnard, Bobby  3  Bullock, Andrew  31  Durbin, Caleb  Liko, Tim  37  Frazier, Brayden  42  Jackson, Taylor  Javier, Bryan  Kolwyck, Tate  Loposer, Knox  7  McCormick, Matt  21  Loposer, Knox  7  McCormick, Matt  22  Loposer, Knox  7  McCormick, Matt  21  Loposer, Knox  7  McCormick, Matt  22  Loposer, Knox  7  McCormick, Matt  23  Norton, Ryan  24  Norton, Ryan  29  Norton, Ryan  20  Norton, Ryan  27  Nortske, Sam  42  Norton, Ryan  29  Nortiske, Sam  42  Norton, Ryan  29  Titter, Ryan  29  Sanchez, Marcos  25  Scott, Victor  34  Smith, Tanner  10  Stahl, Drew  9  TEAM TOTALS  48  PITCHING  W-L  Aldrich, Chris  0-1  Bergert, Ryan  2-1  Brooks, Lake  1-2  Bullock, Andrew  0-0  Bush, Will  0-0  Carr, Jake  1-1  Ciuffetelli, Christian  1-0  Day, Andrew  0-1	127 6 5 91 57 91 131 86 8 9 82 23 66 1 115 8 8 153 4 4 82 5 6 23 66 1 11 1 44 4 19 1 1650 ERA 2.87 2.33 7.50 6.524	32 2 1 15 18 28 15 0 0 15 6 9 0 0 12 10 3 3 28 0 0 36 0 0 25 11 15 15 16 16 17 17 17 17 17 17 17 17 17 17 17 17 17	42 0 2 2 11 18 46 23 0 277 12 10 1 1 0 12 10 0 2 40 0 0 47 1 1 3 322 6 20 30 15 5 5 473	8 0 0 3 0 0 2 2 2 0 0 3 2 2 2 0 0 0 2 4 4 0 5 5 0 0 7 7 5 5 1 0 8 8 3 3 2 76 CG 0 0 0 0 0	0 0 0 0 0 1 0 0 0 0 0 0 0 0 0 0 0 0 0 0	2 0 0 2 1 1 8 2 2 0 0 0 1 1 0 0 1 1 0 0 0 1 1 4 4 0 0 0 28 IP 15.2 27.0 6.0 6.0	33 1 1 20 12 20 12 12 0 9 6 8 2 1 10 15 2 2 0 20 19 6 6 12 13 2 12 0 0 15 15 16 16 17 18 18 19 19 19 19 19 19 19 19 19 19 19 19 19	1 0 1 4 3 0 0 1 1 0 0 8 8 1 2 0 0 0 0 2 1 1 1 10 0 9 0 6 6 1 10 0 4 4 16 0 0 3 76 8 6 8 8	35 3 0 15 8 18 11 0 11 4 6 6 2 1 1 11 6 4 24 20 22 1 18 15 7 9 12 5 4 274 ER	29 1 1 20 4 27 26 4 13 4 14 10 1 10 1 10 2 4 4 15 3 17 20 2 2 18 28 4 3 3 348 HR	.331 .000 .231 .316 .267 .000 .376 .267 .000 .378 .240 .2444 .111 .250 .378 .259 .378 .263 .270 .263 .2741 .263 .2787 .287	.920 .500 .666 .760 .992 .718 .100 .777 .755 .250 .000 .812 .000 .812 .000 .812 .000 .812 .765 .751 .755 .756 .756 .757 .756 .757 .758 .758 .758 .758 .758 .758 .758
Barnard, Bobby 3 Bench, Justin 2 Bench, Justin 2 Bullock, Andrew 31 Durbin, Caleb 14 Elko, Tim 37 Frazier, Brayden 29 Hilbrich, Ray 2 Jackson, Taylor 25 Javier, Bryan 13 Kolwyck, Tate 21 Loposer, Knox 7 McCormick, Matt 2 McKenna, Andrew 18 Miller, A.J. 11 Montgomery, Max 5 Noland, Parker 32 Norton, Ryan 42 Norton, Ryan 42 Norton, Ryan 29 Nortiske, Sam 42 Nunn, Matt 5 Rhodes, John 27 Ritter, Ryan 29 Sanchez, Marcos 25 Scott, Victor 34 Smith, Tanner 10 Stahl, Drew 9 TEAM TOTALS 48 PITCHING W-L Aldrich, Chris 0-1 Bergert, Ryan 2-1 Brock, Clay 0-0 Bush, Will 0-0 Carr, Jake 1-1 Ciuffetelli, Christian 1-0 Day, Andrew 0-1 Bush, Will 0-0 Bush, Will 0-0 Carr, Jake 1-1 Ciuffetelli, Christian 1-0 Day, Andrew 0-1 Dey, Mardrew 0-1 Deylink, Feddy 1-0 Frox, Hayden 0-0 Fyink, Teddy 1-0 Fox, Hayden 0-0 Lyink, Teddy 1-0 Fox, Hayden 0-0 Lyink, Teddy 1-0 Lock, Andrew 0-0 Long, Redere 3-2 Livine, Drew 4-0 Jones, Cameron 2-0 Long, Green 0-0 Lores, Cameron 2-0 Long, Cameron 3-1 Long, Cameron	6 5 91 57 1311 86 86 9 82 2 50 0 41 18 115 8 85 23 66 111 44 4 11 16 50	2 1 15 18 28 15 0 15 6 9 0 0 12 10 3 3 28 0 36 0 0 25 11 15 15 15 15 15 16 16 17 17 17 17 17 17 17 17 17 17 17 17 17	0 2 21 18 46 23 0 7 12 10 1 0 12 40 0 47 1 31 222 6 20 30 15 5 473 68 0 0	0 0 0 3 0 2 2 2 0 0 2 2 2 0 0 5 0 7 7 5 1 0 0 0 0 0 0 0 0 0 0 0 0 0 0 0 0 0 0	0 0 0 0 1 0 0 0 0 0 0 0 0 0 0 0 0 0 0 0	0 0 2 1 1 8 2 0 0 0 0 1 1 0 0 1 1 0 0 1 1 0 0 1 1 0 0 0 1 1 0	1 1 20 12 20 12 20 12 20 9 6 8 8 2 1 1 10 15 2 20 20 19 6 12 13 5 5 2 300 H 16 15	0 1 4 3 0 1 0 8 1 1 2 0 0 0 2 1 1 1 0 0 6 6 1 1 0 0 6 6 1 0 0 0 0 0 0	3 0 0 15 8 18 11 0 0 11 4 6 6 2 1 1 11 6 4 24 0 22 1 1 18 15 7 9 12 5 4 274 ER 5	1 1 20 4 27 26 4 13 4 14 10 1 10 13 7 7 24 4 4 15 3 17 20 2 18 28 4 3 3 3 48 HR 1	.000 .4000 .3316 .3516 .0000 .329 .316 .164 .045 .316 .240 .244 .241 .348 .0000 .240 .241 .341 .348 .307 .250 .378 .261 .303 .304 .304 .304 .304 .304 .304 .304	.500 .800 .800 .992 .718 .100 .775 .775 .489 .904 .372 .882 .900 .812 .771 .795 .895 .766 .751 .797 .788 .899 .760 .783 .783 .783
Bench, Justin   2   Bullock, Andrew   31   1   1   1   1   1   1   1   1	5 91 131 86 82 23 88 115 85 23 66 111 44 4 18 1650 ERA 2.87 2.33 7.500 5.24	1 15 18 28 15 0 15 6 9 0 0 12 100 3 8 0 0 25 11 6 14 27 15 3 353 6 6 5	2 2 21 18 46 23 0 0 27 12 10 1 1 0 0 12 2 40 0 0 71 1 31 222 6 20 30 15 5 5 473 68 0 0	0 3 0 2 2 2 0 0 3 2 2 2 0 0 0 2 2 4 0 0 5 0 0 7 5 1 0 0 0 0 0 0 0 0 0 0 0 0 0 0 0 0 0 0	0 0 0 1 0 0 0 0 0 0 0 0 0 0 0 0 0 0 0 0	0 2 1 8 2 0 0 0 0 1 1 0 0 0 1 1 0 0 0 1 4 0 0 0 28 IP	1 200 12 32 12 12 0 9 6 8 8 2 1 110 15 2 12 0 22 0 19 6 6 12 13 15 5 2 2 300 H 16 15	1 4 3 0 1 1 0 8 1 1 2 0 0 0 2 1 1 1 1 1 1 0 0 9 0 6 6 1 1 0 0 3 3 76 R 6 6 8	0 15 8 18 11 0 11 4 6 2 1 11 16 4 24 0 0 222 1 18 15 7 9 12 5 4 274 ER 5	1 20 4 27 26 4 4 13 4 14 10 1 1 10 13 7 24 4 4 15 3 17 20 2 18 28 4 4 3 3 348 HR 1	.201 .231 .267 .316 .351 .267 .000 .329 .316 .045 .000 .244 .045 .240 .244 .111 .263 .378 .267 .341 .263 .287 .88	.800 .666 .992 .718 .100 .770 .755 .489 .170 .250 .000 .812 .650 .995 .761 .797 .809 .766 .783 .783 .783 .783
Bullock, Andrew         31           Durbin, Caleb         14           Elko, Tim         37           Frazier, Brayden         29           Hilbrich, Ray         2           Jackson, Taylor         25           Javier, Bryan         13           Kolwyck, Tate         21           Loposer, Knox         7           McCermick, Matt         2           McKenna, Andrew         18           Miller, A.J.         11           Montgomery, Max         51           Noland, Parker         32           Norton, Ryan         2           Novitske, Sam         42           Novitske, Sam         42           Nunn, Matt         5           Rhodes, John         27           Ritter, Ryan         9           Sanchez, Marcos         25           Scott, Victor         34           Smith, Tanne         10           Stahl, Drew         9           TEAM TOTALS         48           PITCHING         W-L           Aldrich, Chris         0-1           Brock, Clay         0-0           Brock, Clay         0-0           Broc	577 1311 186 86 879 822 875 875 875 875 875 875 875 875 875 875	18 28 15 0 15 6 9 0 0 12 10 3 3 28 0 25 11 6 6 14 27 15 3 3 353 6 6 5	18 46 23 0 27 12 10 1 1 0 12 10 0 47 1 31 22 2 6 20 30 0 15 5 473 2 6 6 0	0 2 2 0 0 3 2 2 2 0 0 0 2 4 4 0 0 5 5 0 9 9 0 7 7 5 1 0 8 8 3 2 2 766 CG	0 1 0 0 0 0 0 0 0 0 0 0 0 0 0 0 0 0 0 0	1 8 2 0 0 0 0 1 1 0 0 0 1 1 0 0 1 1 0 0 0 1 1 0 0 0 1 1 0 0 0 1 1 0 0 0 1 1 0 0 0 1 1 0 0 0 1 1 0 0 0 1 1 0 0 0 1 1 0 0 0 1 1 0 0 0 1 1 0 0 0 1 1 0 0 0 1 1 0 0 0 1 1 0 0 0 1 1 0 0 0 0 1 1 0 0 0 0 1 1 0	12 32 12 0 9 6 8 2 1 10 15 2 12 0 20 0 20 19 6 6 12 13 5 2 2 300 H 16 15	3 0 1 0 8 1 1 2 0 0 0 2 1 1 1 1 1 1 0 0 9 0 6 6 1 1 0 0 4 1 1 6 0 0 3 7 6 8 6 8 8	8 18 11 0 11 4 6 2 2 1 11 6 6 4 24 0 22 1 18 15 7 7 9 12 5 4 274 ER	4 27 26 4 13 4 14 10 1 10 13 7 24 4 15 3 37 20 2 18 28 4 3 3 348 HR 1	.316 .351 .267 .000 .329 .316 .045 .000 .307 .240 .307 .250 .307 .250 .378 .259 .261 .341 .263 .270 .341 .263 .270 .341 .263 .270 .341 .263 .270 .364 .364 .372 .372 .373 .374 .374 .374 .374 .374 .374 .374	.760 .992 .718 .100 .770 .755 .489 .170 .250 .771 .904 .882 .000 .773 .882 .000 .766 .765 .766 .767 .783 .899 .783 .783 .783 .783 .783 .783 .783 .783
Elko, Tim   37   Frazier, Brayden   29   37   47   47   47   47   47   47   47	131 86 9 82 38 86 1 22 2 2 2 50 41 1 18 115 8 65 23 66 111 44 4 1 18 1850 ERA 2.37 5.50 4 5.24	28 15 0 15 6 9 0 0 0 12 10 3 3 28 0 0 25 11 16 6 14 27 115 3 3 53 353 6 9 6 5	46 23 0 27 12 10 1 1 0 1 2 40 0 47 1 31 22 6 20 30 15 5 5 473	2 2 2 0 3 3 2 2 2 0 0 0 2 4 4 0 0 5 5 0 9 9 0 7 7 5 1 0 8 8 3 2 2 76 CG	1 0 0 0 0 0 0 0 0 0 0 0 0 0 0 0 0 0 0 0	8 2 0 0 0 0 1 1 0 0 1 1 2 0 0 1 1 0 0 1 1 4 0 0 0 28 IP	32 12 0 9 6 8 2 1 1 10 2 2 2 2 0 2 2 0 1 1 1 5 2 1 2 1 2 1 3 5 1 1 1 1 1 1 3 5 2 1 1 1 3 5 1 1 1 1 3 5 1 1 1 1 1 1 1 1 1	0 1 0 8 1 1 2 0 0 0 2 1 1 1 10 0 9 0 6 1 1 0 0 4 1 1 0 0 1 0 0 0 0 0 0 0 0 0 0	18 11 0 11 4 6 6 2 1 1 11 16 4 4 24 4 0 22 1 1 18 15 7 9 12 5 5 4 4 15 15 15 15 15 15 15 16 16 18 18 18 18 18 18 18 18 18 18 18 18 18	27 26 4 13 4 10 1 10 1 1 10 1 3 7 7 24 4 4 15 3 17 2 2 18 2 8 4 3 3 1 7 7 2 1 8 1 8 1 8 1 8 1 8 1 8 1 8 1 8 1 8 1	.351 .267 .000 .329 .316 .045 .000 .240 .4111 .348 .259 .261 .303 .270 .341 .263 .287	.992 .718 .000 .770 .755 .489 .170 .250 .771 .802 .802 .812 .6550 .703 .756 .797 .809 .760 .783 .8 .802 .783
Frazier, Brayden 29 Hilbrich, Ray 2 Javier, Bryan 25 Javier, Bryan 13 Kolwyck, Tate 21 Loposer, Knox 7 McCormick, Matt 22 McKenna, Andrew 18 Miller, A.J. 11 Montgomery, Max 5 Noland, Parker 32 Norton, Ryan 2 Norton, Ryan 42 Norton, Ryan 42 Norton, Ryan 29 Norton, Ryan 29 Norton, Ryan 29 Sanchez, John 27 Ritter, Ryan 29 Sanchez, Marcos 25 Scott, Victor 34 Smith, Tanner 10 Stahl, Drew 9 TEAM TOTALS 48 PITCHING W-L Aldrich, Chris 0-1 Bergert, Ryan 0-0 Brooks, Jake 1-2 Bullock, Andrew 0-0 Bush, Will 0-0 Carr, Jake 1-1 Ciuffetelli, Christian 1-0 Day, Andrew 0-1 Denlinger, Theo Denlinger, Theo Denlinger, Theo Duffy, Ryan 0-1 Erro, Julian 0-0 Eyrink, Teddy 1-0 Roy, Hayden 0-0 Hoffman, Trace 3-2 Irvine, Drew 4-0 Jones, Cameron 2-0	86 9 82 38 61 122 2 50 41 18 115 8 153 4 82 83 66 111 44 19 1650 ERA 2.87 2.33 7.50 5.24	15 0 15 6 9 0 0 12 10 3 3 28 0 36 0 0 25 11 1 6 14 27 15 3 3 353 6 9 6 5	23 0 27 12 10 1 0 0 12 10 0 2 40 0 0 47 1 1 31 12 6 20 30 315 5 5 4773 68	2 0 3 2 2 2 0 0 2 4 4 0 5 0 9 0 7 7 5 1 1 0 8 8 8 8 7 6 6 6 7 6 6 7 6 7 6 7 6 7 6 7	0 0 0 0 0 0 0 0 0 1 1 1 0 0 0 0 0 0 0 0	2 0 0 0 1 0 0 1 1 2 0 0 1 1 0 0 1 1 0 0 1 1 0 0 1 1 0 0 0 1 1 0	12 0 9 6 8 2 1 1 10 15 2 2 0 2 2 0 19 6 12 13 5 5 2 12 0 12 0 13 15 15 15 15 15 15 15 15 15 15 15 15 15	1 0 8 1 2 0 0 0 2 1 1 1 10 0 9 0 6 6 1 0 0 3 3 76 R	11 0 11 4 6 2 1 11 16 6 4 2 1 18 15 7 9 12 5 4 274 ER 5	26 4 13 4 14 10 1 10 13 7 7 24 4 15 3 3 7 20 2 18 8 4 3 3 4 4 4 4 15 15 15 15 15 15 15 15 15 15 15 15 15	.267 .000 .329 .316 .164 .045 .000 .240 .244 .111 .348 .000 .307 .250 .378 .259 .261 .303 .270 .341 .263 .270 .341 .263 .270 .341 .263 .270 .341 .263 .270 .378 .378 .378 .378 .378 .378 .378 .378	.718 .100 .770 .755 .489 .170 .256 .771 .904 .372 .250 .0771 .904 .372 .771 .904 .372 .771 .904 .372 .771 .771 .771 .771 .772 .809 .7751 .797 .809 .760 .783 .751 .793 .751 .793 .794 .795 .793 .795 .793 .795 .793 .795 .793 .795 .793 .795 .793 .795 .793 .795 .793 .795 .793 .795 .793 .795 .793 .795 .793 .795 .793 .795 .793 .795 .795 .795 .795 .795 .795 .795 .795
Hilbrich, Ray 2 Jackson, Taylor 25 Jackson, Taylor 25 Javier, Bryan 13 Kolwyck, Tate 21 Loposer, Knox 7 McCormick, Matt 2 McCormick, Matt 2 McCormick, Matt 2 McCormick, Matt 2 McCormick, Matt 3 Miller, A.J. 11 Montgomery, Max 5 Noland, Parker 32 Novitske, Sam 42 Nurn, Matt 5 Rhodes, John 27 Ritter, Ryan 29 Robison, Ryan 29 Sanchez, Marcos 25 Scott, Victor 34 Smith, Tanner 10 Stahl, Drew 9 TEAM TOTALS 48 PITCHING W-L Aldrich, Chris 0-1 Bergert, Ryan 2-1 Brock, Clay 0-0 Broks, Jake 1-2 Brock, Clay 0-0 Bush, Will 0-0 Carr, Jake 1-1 Day, Andrew 0-1 Day, Andrew 0-1 Denlinger, Theo 1-2 Diamond, Derek 0-0 Duffy, Ryan 1-1 Frox, Lighade 1-1 Fox, Hayden 0-0 Eyink, Teddy 1-0 Fox, Hayden 0-0 Leyink, Teddy 1-0 Leynes, Cameron 2-0 Lones, Cameron 2-0 Lo	9 82 38 61 22 50 41 18 115 8 153 4 82 23 66 111 44 19 1650 ERA 2.87 2.33 7.50 5.24	0 15 6 9 0 0 12 10 3 28 0 366 0 25 11 6 4 27 15 3 353 6 9 6 5	0 27 12 10 1 1 0 12 10 2 40 0 47 1 31 222 6 20 30 15 5 473 68 2 6 6 0	0 3 2 2 0 0 0 2 4 4 0 5 0 7 7 5 1 0 8 3 2 2 7 6 6 7 6 7 6 7 6 7 6 7 6 7 6 7 6 7	0 0 0 0 0 0 0 0 1 1 0 0 0 0 0 0 0 0 0 0	0 0 0 1 0 0 1 1 2 0 0 1 1 0 0 1 1 0 0 0 1 1 0 0 0 1 1 0 0 0 0 0 1 1 0	0 9 6 8 2 1 10 15 2 12 0 22 0 20 19 6 12 13 5 2 300 H	0 8 1 2 0 0 0 2 1 1 1 10 0 0 6 6 1 0 0 4 4 16 0 0 3 776 R 6 6 8	0 11 4 6 2 1 11 6 4 24 0 22 1 18 15 7 9 12 5 4 274 ER	4 13 4 14 10 1 10 13 7 24 4 15 3 17 20 2 18 28 4 3 3 348 HR	.000 .329 .316 .045 .000 .240 .244 .111 .348 .000 .250 .378 .259 .261 .303 .270 .341 .263 .270 .341 .263 .270 .341 .348 .348 .349 .349 .349 .349 .349 .349 .349 .349	.100 .775 .489 .170 .250 .771 .904 .372 .650 .995 .703 .756 .751 .797 .809 .760 .783
Jackson, Taylor   25   Javier, Bryan   13   Kolwyck, Tate   21   Loposer, Knox   7   McCormick, Matt   2   McCormick, Matt   3   Miller, A.J.   11   Montgomery, Max   5   Noland, Parker   32   Norton, Ryan   2   Novitske, Sam   42   Nunn, Matt   5   Rhodes, John   27   Ritter, Ryan   29   Sanchez, Marcos   25   Scott, Victor   34   Smith, Tanner   10   Stahl, Drew   9   TEAM TOTALS   48   McCormick, Marcos   25   McCormick, Marcos   26   McCormick, Marco	82 38 61 22 2 50 41 18 153 4 82 85 23 66 111 44 19 1650 ERA 2.87 2.33 7.50 5.24	15 6 9 0 0 12 10 3 2 28 0 25 11 6 6 14 27 15 3 3 353 6 9 6 5	27 12 10 1 0 12 10 2 40 0 47 1 31 22 6 20 30 15 5 473 6S 2 6 0	3 2 2 0 0 2 4 0 5 0 9 0 7 7 5 1 0 8 3 2 <b>7</b> 6 6 6 6 6 7 6 6 6 6 7 6 6 6 7 6 6 6 6	0 0 0 0 0 1 1 1 0 0 0 0 0 0 1 1 0 0 0 0	0 0 1 0 0 1 2 0 1 0 1 0 0 1 0 0 1 0 0 1 0 0 1 0 0 0 1 0	9 6 8 2 1 10 15 2 12 0 22 0 20 19 6 12 13 5 2 <b>300</b> H	8 1 2 0 0 0 2 1 1 10 0 9 0 6 6 1 0 0 4 6 6 7 6 7 6 7 7 7 8 7 8 7 8 7 8 7 8 7 8	11 4 6 2 1 111 6 4 24 0 22 1 18 15 7 9 12 5 4 274 ER 5	13 4 14 10 1 10 13 7 24 4 15 3 17 20 2 18 28 4 3 348 HR	.329 .316 .164 .045 .000 .240 .244 .111 .348 .000 .307 .250 .378 .259 .261 .303 .270 .341 .263 .287	.770 .755 .489 .170 .250 .771 .904 .372 .882 .000 .812 .650 .995 .703 .756 .751 .797 .809 .760 .783
Javier, Bryan 13 Kolwyck, Tate 21 Loposer, Knox 7 McCormick, Matt 2, McKlerna, Andrew 18 Miller, A.J. 11 Montgomery, Max 5 Noland, Parker 32 Norton, Ryan 2, Norton, Ryan 42 Norton, Ryan 29 Nortiske, Sam 42 Nunn, Matt 5 Rhodes, John 27 Ritter, Ryan 29 Sanchez, Marcos 25 Scott, Victor 34 Soctt, Victor 34 Smith, Taner 10 Stahl, Drew 9 TEAM TOTALS 48 PITCHING W-L Aldrich, Chris 0-1 Bergert, Ryan 2-1 Brock, Clay 0-0 Broks, Jake 1-2 Bullock, Andrew 0-0 Bush, Will 0-0 Carr, Jake 1-1 Ciuffetelli, Christian 1-0 Day, Andrew 0-1 Day, Andrew 0-1 Denlinger, Theo 1-2 Diamond, Derek 0-0 Duff, Ryan 1-1 Frox, Julian 0-0 Eyink, Teddy 1-0 Fox, Hayden 0-0 Eyink, Teddy 1-0 Fox, Hayden 0-0 Lofts, Hayden 0-0 Lofts, Hayden 0-0 Lyink, Teddy 1-0 Fox, Hayden 0-0 Lofts, Tace 3-2 Livine, Drew 4-0 Jones, Cameron 2-0	38 61 22 2 50 41 18 115 8 153 4 82 85 23 66 61 111 44 19 1650 ERA 2.87 2.33 7.50 5.24	6 9 0 0 12 10 3 28 8 0 36 0 0 25 11 6 14 27 15 3 3 353 6 9 6 5	12 10 1 0 12 10 2 40 0 47 1 31 22 6 20 30 15 5 <b>473</b>	2 2 0 0 2 4 0 5 0 7 5 1 0 8 3 2 <b>76</b> <b>CG</b>	0 0 0 0 1 1 1 0 0 0 0 0 0 0 0 0 0 1 1 0	0 1 0 1 2 0 1 0 1 0 1 0 0 1 0 0 1 0 0 1 0 0 1 0 0 1 0	6 8 2 1 1 10 15 2 12 0 22 0 20 19 6 12 13 5 2 300 H 16 15	1 2 0 0 0 2 1 1 1 10 0 9 0 6 1 1 0 4 16 0 3 76 R 6 8	4 6 2 1 111 6 4 24 0 22 1 18 15 7 9 12 5 4 274 ER	4 14 10 1 10 13 7 24 4 15 3 17 20 2 18 28 4 3 3 4 3 3 4 1 1 1 1 1 1 1 1 1 1 1 1 1	.316 .164 .045 .000 .240 .244 .111 .348 .000 .307 .250 .378 .259 .261 .303 .270 .341 .263 .287	.755 .489 .170 .250 .771 .904 .372 .882 .000 .812 .650 .995 .703 .756 .751 .797 .809 .760 .783
Kolwyck, Tate 21 Loposer, Knox 7 Kork McCormick, Matt 2 McKenna, Andrew 18 Miller, A.J. 11 Montgomery, Max 5 Noland, Parker 32 Novitske, Sam 42 Norton, Ryan 2 Robison, Ryan 29 Robison, Ryan 29 Robison, Ryan 29 Sanchez, Marcos 25 Scott, Victor 34 Smith, Tanner 10 Stahl, Orew 9 TEAM TOTALS 48 PITCHING W-L Aldrich, Chris 0-1 Bergert, Ryan 2-1 Brock, Clay 0-0 Bush, Will 0-0 Carr, Jake 1-1 Day, Andrew 0-1 Day, Andrew 0-1 Denlinger, Theo 1-1 Day, Andrew 0-1 Denlinger, Theo 1-1 Carr, Jake 1-1 Day, Andrew 0-1 Denlinger, Theo 0-1 Denlinger, Theo 0-1 Denlinger, Theo 0-1 Denlinger, Theo 0-1 Derfy, Ryan 0-1 Fror, Julian 0-0 Eyink, Teddy 1-0 Fox, Hayden 0-0 Hoffman, Trace 3-2 Irvine, Drew 4-0 Janes, Cameron 2-0 Jones, Cameron 2-0 Jones, Cameron 2-0	61 22 2 50 41 18 8 115 8 82 85 23 66 111 44 19 1650 ERA 2.87 2.33 7.50 5.24	9 0 0 12 10 3 28 0 36 0 25 11 6 14 27 15 3 3 353	10 1 0 12 10 2 40 0 47 1 31 22 6 20 30 15 5 473 6S	2 0 0 2 4 0 5 0 9 0 7 5 1 0 8 3 2 <b>76</b> <b>CG</b>	0 0 0 1 1 0 0 0 0 0 0 0 0 0 0 0 0 0 0 0	1 0 0 0 1 2 0 1 0 0 1 0 0 1 4 0 0 0 288 IP 15.2 27.0 6.0	8 2 1 10 15 2 12 0 22 0 20 19 6 12 13 5 2 300 H 16 15	2 0 0 2 1 1 10 0 9 0 6 1 0 4 16 0 3 <b>76</b> <b>R</b>	6 2 1 111 6 4 24 0 22 1 188 15 7 9 12 5 4 274 ER 5	14 10 1 10 13 7 24 4 15 3 17 20 2 18 28 4 3 3 348 HR	.164 .045 .000 .240 .244 .111 .348 .000 .307 .250 .378 .259 .261 .303 .270 .341 .263 .287	.489 .170 .250 .771 .904 .372 .882 .000 .812 .650 .995 .703 .756 .751 .797 .809 .760 .783
McCormick, Matt         2           McKenna, Andrew         18           McKenna, Andrew         18           Miller, A.J.         11           Montgomery, Max         5           Noland, Parker         32           Norton, Ryan         2           Nortiske, Sam         42           Nunn, Matt         5           Rhodes, John         27           Ritter, Ryan         29           Robison, Ryan         29           Sanchez, Marcos         25           Scott, Victor         34           Smith, Jorew         9           TEAM TOTALS         48           PITCHING         W-L           Aldrich, Chris         0-1           Berogk, Clay         0-0           Brock, Clay         0-0           Brock, Clay         0-0           Bush, Will         0-0           Carr, Jake         1-1           Cuff, Linistian         1-0           Day, Andrew         0-1           Denlinger, Theo         0-2           Duffy, Reddy         1-0           Eyink, Teddy         1-0           Fyrink, Teddy         1-0 <td< td=""><td>2 50 41 18 115 8 153 4 82 23 66 111 44 19 1650 ERA 2.87 2.33 7.50 5.24</td><td>0 12 10 3 28 0 36 0 25 11 6 14 27 15 3 <b>353</b></td><td>0 12 10 2 40 0 47 1 31 22 6 20 30 15 5 473 6S</td><td>0 2 4 0 5 0 9 0 7 7 5 1 0 8 3 2 76 CG 0 0 0</td><td>0 1 1 0 0 0 0 1 0 0 0 0 0 0 0 0 0 0 0 0</td><td>0 1 2 0 1 0 1 0 1 0 0 1 0 0 1 4 0 0 2 8 8 9 9 9 9 9 9 9 9 9 9 9 9 9 9 9 9 9</td><td>1 10 15 2 12 0 22 0 20 19 6 12 13 5 2 300 H 16 15</td><td>0 2 1 1 10 0 9 0 6 1 0 4 16 0 3 76 R 6 8</td><td>1 11 6 4 24 0 22 1 18 15 7 9 12 5 4 274 ER</td><td>1 10 13 7 7 24 4 15 3 177 20 2 18 28 4 3 348 HR 1</td><td>.000 .240 .244 .111 .348 .000 .307 .250 .378 .259 .261 .303 .270 .341 .263 .287 .287</td><td>.250 .771 .904 .372 .882 .000 .812 .650 .995 .703 .756 .751 .797 .809 .760 .<b>783</b></td></td<>	2 50 41 18 115 8 153 4 82 23 66 111 44 19 1650 ERA 2.87 2.33 7.50 5.24	0 12 10 3 28 0 36 0 25 11 6 14 27 15 3 <b>353</b>	0 12 10 2 40 0 47 1 31 22 6 20 30 15 5 473 6S	0 2 4 0 5 0 9 0 7 7 5 1 0 8 3 2 76 CG 0 0 0	0 1 1 0 0 0 0 1 0 0 0 0 0 0 0 0 0 0 0 0	0 1 2 0 1 0 1 0 1 0 0 1 0 0 1 4 0 0 2 8 8 9 9 9 9 9 9 9 9 9 9 9 9 9 9 9 9 9	1 10 15 2 12 0 22 0 20 19 6 12 13 5 2 300 H 16 15	0 2 1 1 10 0 9 0 6 1 0 4 16 0 3 76 R 6 8	1 11 6 4 24 0 22 1 18 15 7 9 12 5 4 274 ER	1 10 13 7 7 24 4 15 3 177 20 2 18 28 4 3 348 HR 1	.000 .240 .244 .111 .348 .000 .307 .250 .378 .259 .261 .303 .270 .341 .263 .287 .287	.250 .771 .904 .372 .882 .000 .812 .650 .995 .703 .756 .751 .797 .809 .760 . <b>783</b>
McKenna, Andrew         18           Miller, A.J.         11           Miller, A.J.         11           Noland, Parker         32           Noland, Parker         32           Norton, Ryan         2           Novitske, Sam         42           Nunn, Matt         5           Rhodes, John         27           Ritter, Ryan         9           Robison, Ryan         9           Sanchez, Marcos         25           Scott, Victor         34           Smith, Tanner         10           Stahl, Drew         9           TEAM TOTALS         48           PITCHING         W-L           Aldrich, Chris         0-1           Bergert, Ryan         2-1           Brock, Clay         0-0           Bush, Will         0-0           Carr, Jake         1-1           Day, Andrew         0-1           Denlinger, Theo         1-2           Diamond, Derek         0-0           Duffy, Ryan         1-7           Erro, Julian         0-0           Eyink, Teddy         1-0           Fox, Hayden         0-0           Hofffman	50 41 18 115 8 153 4 82 85 23 66 111 44 19 <b>1650</b> <b>ERA</b> 2.87 2.33 7.50 5.24	12 10 3 28 0 36 0 25 11 6 14 27 15 3 <b>353</b> <b>6</b> 9	12 10 2 40 0 47 1 31 22 6 20 30 15 5 <b>473</b>	2 4 0 5 0 9 0 7 5 1 0 8 3 2 <b>76</b> <b>CG</b>	1 1 0 0 0 0 1 0 0 0 0 0 0 0 0 0 0 0 0 0	1 2 0 1 0 1 0 0 1 0 0 0 1 4 0 0 0 28 IP 15.2 27.0 6.0	10 15 2 12 0 22 0 20 19 6 12 13 5 2 3000 H 16	2 1 1 10 0 9 0 6 1 0 4 16 0 3 <b>76</b> <b>R</b>	11 6 4 24 0 22 1 18 15 7 9 12 5 4 274 ER	10 13 7 24 4 15 3 17 20 2 18 28 4 3 348 HR	.240 .244 .111 .348 .000 .307 .250 .378 .259 .261 .303 .270 .341 .263 .287 .287	.771 .904 .372 .882 .000 .812 .650 .995 .703 .756 .751 .797 .809 .760 . <b>783</b>
Miller, A.J.         11           Montgomery, Max         5           Mortgomery, Max         5           Noland, Parker         32           Norton, Ryan         2           Novitske, Sam         42           Novitske, Sam         42           Nunn, Matt         5           Rhodes, John         27           Ritter, Ryan         29           Robison, Ryan         9           Sanchez, Marcos         25           Scott, Victor         34           Smith, Tanner         10           Stahl, Drew         9           TEAM TOTALS         48           PITCHING         W-L           Aldrich, Chris         0-1           Bergert, Ryan         2-1           Brock, Clay         0-0           Brock, Clay         0-0           Brock, Lake         1-1           Carr, Jake         1-1           Ciffetelli, Christian         1-0           Day, Andrew         0-1           Denlinger, Theo         1-2           Diamond, Derek         0-0           Duffy, Ryan         1-1           Erro, Julian         0-0           <	41 18 115 8 153 4 82 85 23 66 111 44 19 1650 ERA 2.87 2.33 7.50 5.24	10 3 28 0 36 0 25 11 6 14 27 15 3 353 6 9 6 5	10 2 40 0 47 1 31 22 6 20 30 15 5 473 6S 2 6 0	4 0 5 0 9 0 7 5 1 0 8 3 2 <b>76</b> <b>CG</b>	1 0 0 0 0 1 0 0 0 0 0 0 0 0 4 SV 1 0 0 0 0	2 0 1 0 1 0 1 0 0 1 4 0 0 2 8 IP	15 2 12 0 22 0 20 19 6 12 13 5 2 300 H	1 1 10 0 9 0 6 1 0 4 16 0 3 <b>76</b> <b>R</b>	6 4 24 0 22 1 1 18 15 7 9 12 5 4 274 ER	13 7 24 4 15 3 17 20 2 18 28 4 3 <b>348</b> <b>HR</b>	.244 .111 .348 .000 .307 .250 .378 .259 .261 .303 .270 .341 .263 .287 .287	.904 .372 .882 .000 .812 .650 .995 .703 .756 .751 .797 .809 .760 .783
Montgomery, Max   5     Noland, Parker   32     Noland, Parker   32     Novitske, Sam   42     Novitske, Sam   42     Novitske, Sam   42     Roman   42     Roman   42     Roman   42     Roman   42     Roman   42     Roman   27     Ritter, Ryan   29     Robison, Ryan   9     Sanchez, Marcos   25     Scott, Victor   34     Smith, Tanner   10     Stahl, Drew   9     TEAM TOTALS   48     PITCHING   W-L     Aldrich, Chris   0-1     Bergert, Ryan   2-1     Rrock, Clay   0-0     Brolks, Jake   1-2     Brock, Clay   0-0     Broks, Jake   1-1     Curffetelli, Christian   0-1     Carr, Jake   1-1     Curffetelli, Christian   1-0     Day, Andrew   0-1     Day, Andrew   0-1     Denlinger, Theo   1-2     Diamond, Derek   0-0     Duffy, Ryan   Erro, Julian   0-0     Eyink, Teddy   1-0     Fox, Hayden   0-10     Lork, Hayden   0-10     Lork, Andrew   0-10     Jones, Cameron   2-0     Jones, Cameron   2-0     Jones, Cameron   2-0	18 115 8 153 4 82 85 23 66 111 44 19 1650 ERA 2.87 2.33 5.50 5.24	3 28 0 36 0 25 11 6 14 27 15 3 <b>353</b> <b>6</b> 9	2 40 0 47 1 31 22 6 20 30 15 5 473 6S 2	0 5 0 9 0 7 5 1 0 8 3 2 <b>76</b> <b>CG</b> 0	0 0 0 1 0 0 0 0 0 0 0 0 0 4 <b>SV</b>	0 1 0 1 0 1 0 0 1 4 0 0 28 IP	2 12 0 22 0 20 19 6 12 13 5 2 300 H	1 10 0 9 0 6 1 0 4 16 0 3 <b>76</b> <b>R</b>	4 24 0 22 1 18 15 7 9 12 5 4 274 ER	7 24 4 15 3 17 20 2 18 28 4 3 348 HR	.111 .348 .000 .307 .250 .378 .259 .261 .303 .270 .341 .263 .287 .287	.372 .882 .000 .812 .650 .995 .703 .756 .751 .797 .809 .760 . <b>783</b>
Noland, Parker   32	115 8 153 4 82 85 23 66 111 44 19 1650 ERA 2.87 2.33 7.50 5.24	28 0 36 0 25 11 6 14 27 15 3 <b>353</b> <b>6</b> 9 6	40 0 47 1 31 22 6 20 30 15 5 473 6S 2 6	5 0 9 0 7 5 1 0 8 3 2 <b>76</b> <b>CG</b> 0	0 0 1 0 0 0 0 0 0 0 0 0 0 0 4 <b>SV</b>	1 0 1 0 1 0 0 1 1 4 0 0 0 28 IP 15.2 27.0 6.0	12 0 22 0 20 19 6 12 13 5 2 <b>300</b> <b>H</b>	10 0 9 0 6 1 0 4 16 0 3 <b>76</b> <b>R</b>	24 0 22 1 18 15 7 9 12 5 4 274 ER	24 4 15 3 17 20 2 18 28 4 3 <b>348</b> <b>HR</b>	.348 .000 .307 .250 .378 .259 .261 .303 .270 .341 .263 .287 BB	.882 .000 .812 .650 .995 .703 .756 .751 .797 .809 .760 . <b>783</b>
Norton, Ryan   2	8 153 4 82 85 23 66 111 44 19 1650 ERA 2.87 2.33 7.50 5.24	0 36 0 25 11 6 14 27 15 3 353 6 9 6 5	0 47 1 31 22 6 20 30 15 5 473 6\$ 2 6	0 9 0 7 5 1 0 8 3 2 <b>76</b> <b>CG</b> 0	0 1 0 0 0 0 0 0 0 0 0 4 <b>SV</b>	0 1 0 1 0 0 1 4 0 0 <b>28</b> <b>IP</b>	0 22 0 20 19 6 12 13 5 2 300 H	0 9 0 6 1 0 4 16 0 3 <b>76</b> <b>R</b>	0 22 1 18 15 7 9 12 5 4 274 ER 5	4 15 3 17 20 2 18 28 4 3 <b>348</b> <b>HR</b>	.000 .307 .250 .378 .259 .261 .303 .270 .341 .263 .287 .287	.000 .812 .650 .995 .703 .756 .751 .797 .809 .760 .783
Novitske, Sam	4 82 85 23 66 111 44 19 1650 ERA 2.87 2.33 7.50 5.24	0 25 11 6 14 27 15 3 <b>353 6</b> 9 6 5	1 31 22 6 20 30 15 5 473 6S 2 6 0	0 7 5 1 0 8 3 2 <b>76</b> <b>CG</b> 0	0 0 0 0 0 0 0 0 0 4 <b>SV</b>	0 1 0 0 1 4 0 0 <b>28</b> <b>IP</b> 15.2 27.0 6.0	0 20 19 6 12 13 5 2 <b>300</b> <b>H</b>	0 6 1 0 4 16 0 3 <b>76</b> <b>R</b>	1 18 15 7 9 12 5 4 274 ER	3 17 20 2 18 28 4 3 <b>348</b> <b>HR</b>	.250 .378 .259 .261 .303 .270 .341 .263 .287 BB	.650 .995 .703 .756 .751 .797 .809 .760 . <b>783</b> <b>K</b>
Rhodes John   27   Ritter, Ryan   29   Ritter, Ryan   29   Sanchez, Marcos   25   Scott, Victor   34   Smith, Tanner   10   Stahl, Drew   9   TEAM TOTALS   48   PITCHING   W-L   Aldrich, Chris   0-1   Bergert, Ryan   2-1   Brock, Clay   Brocks, Jake   1-2   Brocks, Jake   1-2   Bullock, Andrew   0-1   Bush, Will   0-0   Carr, Jake   1-1   Ciuffetelli, Christian   1-0   Day, Andrew   0-1   Denlinger, Theo   1-2   Diamond, Derek   0-0   Duffy, Ryan   Crro, Julian   0-0   Eyink, Teddy   1-0   Fox, Hayden   0-1   Ohoffman, Trace   3-2   Irvine, Drew   4-0   Jack, Andrew   0-1   Jack, Andrew   0-2   0   Jones, Cameron   2-5   2-5   Carrons   2-5	82 85 23 66 111 44 19 1650 ERA 2.87 2.33 7.50 5.24	25 11 6 14 27 15 3 <b>353</b> <b>6</b> 9 6	31 22 6 20 30 15 5 473 6S 2 6	7 5 1 0 8 3 2 76 CG 0 0 0	0 0 0 0 0 0 0 0 4 <b>SV</b>	1 0 0 1 4 0 0 28 IP 15.2 27.0 6.0	20 19 6 12 13 5 2 <b>300</b> <b>H</b>	6 1 0 4 16 0 3 <b>76</b> <b>R</b> 6 8	18 15 7 9 12 5 4 <b>274</b> <b>ER</b>	17 20 2 18 28 4 3 348 HR	.378 .259 .261 .303 .270 .341 .263 .287 BB	.995 .703 .756 .751 .797 .809 .760 . <b>783</b> <b>K</b>
Ritter, Ryan 29 Robison, Ryan 9 Sanchez, Marcos 25 Scott, Victor 34 Smith, Tanner 10 Stahl, Drew 9 TEAM TOTALS 48 PITCHING W-L Aldrich, Chris 0-1 Bergert, Ryan 2-1 Brock, Clay 0-0 Brooks, Jake 1-2 Brock, Clay 10-0 Bush, Will 0-0 Carr, Jake 1-1 Day, Andrew 0-1 Day, Andrew 0-1 Day, Andrew 0-1 Denlinger, Theo 1-2 Diamond, Derek 0-0 Duffy, Ryan 1-1 For, Julian 0-0 Eyink, Teddy 1-0 Fox, Hayden 0-0 Hoffman, Trace 3-2 Ivine, Drew 4-0 Jones, Cameron 2-0 Jones, Cameron 2-0	85 23 66 111 44 19 1650 ERA 2.87 2.33 7.50 5.24	11 6 14 27 15 3 <b>353</b> <b>6</b> 9 6	22 6 20 30 15 5 473 6S 2 6	5 1 0 8 3 2 <b>76</b> <b>CG</b> 0 0	0 0 0 0 0 0 4 <b>SV</b>	0 0 1 4 0 0 28 IP 15.2 27.0 6.0	19 6 12 13 5 2 <b>300</b> <b>H</b> 16 15	1 0 4 16 0 3 <b>76</b> <b>R</b> 6 8	15 7 9 12 5 4 <b>274</b> <b>ER</b>	20 2 18 28 4 3 <b>348</b> HR	.259 .261 .303 .270 .341 .263 .287 BB	.703 .756 .751 .797 .809 .760 . <b>783</b> <b>K</b>
Robison, Ryan         9           Sanchez, Marcos         25           Sanchez, Marcos         25           Sott, Victor         34           Smith, Tanner         10           Stahl, Drew         9           TEAM TOTALS         48           PITCHING         W-L           Aldrich, Chris         0-1           Bergert, Ryan         2-1           Brock, Clay         0-0           Brooks, Jake         1-2           Bullock, Andrew         0-0           Bush, Will         0-0           Carr, Jake         1-1           Gurf, Jake         1-1           Darly, Andrew         0-1           Denlinger, Theo         1-2           Diamond, Derek         0-0           Duffy, Ryan         0-1           Erro, Julian         0-0           Eyink, Teddy         1-0           Fox, Hayden         0-0           Hoffman, Trace         3-2           Ivine, Drew         4-0           Jack, Andrew         0-0           Jones, Cameron         2-0	23 66 111 44 19 1650 ERA 2.87 2.33 7.50 5.24	6 14 27 15 3 <b>353</b> <b>6</b> 9 6 5	6 20 30 15 5 <b>473 6S</b> 2 6 0	1 0 8 3 2 76 CG 0 0 0	0 0 0 0 0 4 <b>SV</b>	0 1 4 0 0 28 IP 15.2 27.0 6.0	6 12 13 5 2 <b>300</b> <b>H</b> 16 15	0 4 16 0 3 <b>76</b> <b>R</b> 6 8	7 9 12 5 4 <b>274</b> <b>ER</b> 5	2 18 28 4 3 <b>348</b> HR	.261 .303 .270 .341 .263 .287 BB 10	.756 .751 .797 .809 .760 . <b>783</b> <b>K</b>
Sanchez, Marcos         25           Scott, Victor         34           Smith, Tanner         10           Stahl, Drew         9           TEAM TOTALS         48           PITCHING         W-L           Aldrich, Chris         0-1           Bergert, Ryan         2-1           Brock, Clay         0-0           Brooks, Jake         1-2           Bullock, Andrew         0-0           Bush, Will         0-0           Carr, Jake         1-1           Ciuffetelli, Christian         1-0           Day, Andrew         0-1           Denlinger, Theo         1-2           Diamond, Derek         0-0           Duffy, Ryan         1-1           Erro, Julian         0-0           Eyrink, Feddy         1-0           Pox, Hayden         0-0           Hoffman, Trace         3-2           Irvine, Drew         4-0           Jack, Andrew         0-0           Jones, Cameron         2-0	66 111 44 19 1650 ERA 2.87 2.33 7.50 5.24	14 27 15 3 <b>353</b> <b>6</b> 9 6 5	20 30 15 5 <b>473</b> <b>GS</b> 2 6	0 8 3 2 <b>76</b> <b>CG</b> 0 0	0 0 0 0 4 <b>SV</b> 1 0	1 4 0 0 28 IP 15.2 27.0 6.0	12 13 5 2 <b>300</b> <b>H</b> 16 15	4 16 0 3 <b>76</b> <b>R</b> 6 8	9 12 5 4 <b>274</b> <b>ER</b> 5	18 28 4 3 <b>348</b> HR	.303 .270 .341 .263 .287 BB 10	.751 .797 .809 .760 . <b>783</b> <b>K</b>
Scott, Victor   34	111 44 19 1650 ERA 2.87 2.33 7.50 5.24	27 15 3 <b>353</b> <b>6</b> 9 6 5	30 15 5 <b>473</b> <b>6S</b> 2 6	8 3 2 <b>76</b> <b>CG</b> 0 0	0 0 0 4 SV 1 0	4 0 0 <b>28</b> <b>IP</b> 15.2 27.0 6.0	13 5 2 <b>300</b> <b>H</b> 16 15	16 0 3 <b>76</b> <b>R</b> 6	12 5 4 <b>274</b> <b>ER</b> 5	28 4 3 <b>348</b> HR	.270 .341 .263 .287 BB 10 10	.797 .809 .760 . <b>783</b> <b>K</b> 12 31
Smith, Tanner         10           Stahl, Drew         9           TEAM TOTALS         48           PITCHING         W-L           Aldrich, Chris         0-1           Bergert, Ryan         2-1           Brock, Clay         0-0           Brooks, Jake         1-2           Bullock, Andrew         0-0           Bush, Will         0-0           Carr, Jake         1-1           Ciuffeelli, Christian         1-0           Day, Andrew         0-1           Denlinger, Theo         1-2           Diamond, Derek         0-0           Duffy, Ryan         0-1           Erro, Julian         0-0           Eyink, Teddy         1-0           Fox, Hayden         0-0           Hoffman, Trace         3-2           Irvine, Drew         4-0           Jack, Andrew         0-0           Jones, Cameron         2-0	44 19 1650 ERA 2.87 2.33 7.50 5.24	15 3 <b>353</b> <b>6</b> 9 6 5	15 5 473 6S 2 6 0	3 2 76 CG 0 0	0 0 4 SV 1 0 0	0 0 <b>28</b> <b>IP</b> 15.2 27.0 6.0	5 2 <b>300</b> <b>H</b> 16 15	0 3 <b>76</b> <b>R</b> 6 8	5 4 <b>274</b> <b>ER</b> 5	4 3 348 HR	.341 .263 .287 BB 10 10	.809 .760 . <b>783</b> <b>K</b> 12 31
IEAM TOTALS         48           PITCHING         W-L           Aldrich, Chris         0-1           Bergert, Ryan         2-1           Brock, Clay         0-0           Brooks, Jake         1-2           Bullock, Andrew         0-0           Bush, Will         0-0           Carr, Jake         1-1           Cuffreelli, Christian         1-0           Day, Andrew         0-1           Day, Andrew         0-1           Duffy, Ryan         0-1           Erro, Julian         0-0           Eyink, Teddy         1-0           Fox, Hayden         0-0           Hoffman, Trace         3-2           Irvine, Drew         4-0           Jack, Andrew         0-0           Jones, Cameron         2-0	2.87 2.33 7.50 5.24	353 G 9 6 5	473 GS 2 6 0	76 CG 0 0	4 SV 1 0 0	28 IP 15.2 27.0 6.0	300 H 16 15	76 R 6 8	<b>274 ER</b> 5	348 HR 1	.287 BB 10 10	.783 K 12 31
PITCHING         W-L           Aldrich, Chris         0-1           Bergert, Ryan         2-1           Brock, Clay         0-0           Brock, Slake         1-2           Bullock, Andrew         0-0           Bush, Will         0-0           Carr, Jake         1-1           Cuffeelli, Christian         1-0           Day, Andrew         0-1           Denlinger, Theo         1-2           Diamond, Derek         0-0           Duffy, Ryan         0-1           Error, Julian         0-0           Eyink, Feddy         1-0           Fox, Hayden         0-0           Hoffman, Trace         3-2           Irvine, Drew         4-0           Jack, Andrew         0-0           Jones, Cameron         2-0	2.87 2.33 7.50 5.24	<b>G</b> 9 6 5	<b>GS</b> 2 6 0	<b>CG</b> 0 0 0	SV 1 0 0	IP 15.2 27.0 6.0	H 16 15	<b>R</b> 6 8	<b>ER</b> 5	HR 1	<b>BB</b> 10 10	12 31
Aldrich, Chris	2.87 2.33 7.50 5.24	9 6 5	2 6 0	0 0 0	1 0 0	15.2 27.0 6.0	16 15	6 8	5	1	10 10	12 31
Bergert, Ryan         2-1           Brock, Clay         0-0           Brocks, Jake         1-2           Bulock, Andrew         0-0           Bush, Will         0-0           Carr, Jake         1-1           Cluffeelli, Christian         1-0           Day, Andrew         0-1           Denlinger, Theo         1-2           Diamond, Derek         0-0           Duffy, Ryan         0-1           Error, Julian         0-0           Eyink, Teddy         1-0           Fox, Hayden         0-0           Hoffman, Trace         3-2           Irvine, Drew         4-0           Jack, Andrew         0-0           Jones, Cameron         2-0	2.33 7.50 5.24	6 5	6 0	0	0	27.0 6.0	15	8			10	31
Brock, Clay         0-0           Brooks, Jake         1-2           Brooks, Jake         1-2           Bush, Will         0-0           Carr, Jake         1-1           Day, Andrew         0-1           Denlinger, Theo         1-2           Diamond, Derek         0-0           Duffy, Ryan         0-1           Error, Julian         0-0           Eyink, Teddy         1-0           Fox, Hayden         0-0           Hoffman, Trace         3-2           Irvine, Drew         4-0           Jack, Andrew         0-0           Jones, Cameron         2-0	7.50 5.24	5	0	0	0	6.0			/	2		
Brooks, Jake         1-2           Bullock, Andrew         0-0           Bullock, Andrew         0-1           Carr, Jake         1-1           Cluffetelli, Christian         1-0           Day, Andrew         0-1           Denlinger, Theo         1-2           Diamond, Derek         0-0           Duffy, Ryan         0-1           Erro, Julian         0-0           Eyink, Feddy         1-0           Fox, Hayden         0-0           Hoffman, Trace         3-2           Irvine, Drew         4-0           Jack, Andrew         0-0           Jones, Cameron         2-0	5.24							5	5	0	4	
Bullock, Andrew         0-0           Bush, Will         0-0           Carr, Jake         1-1           Cluffetelli, Christian         1-0           Day, Andrew         0-1           Denlinger, Theo         1-2           Diamond, Derek         0-0           Duffy, Ryan         0-1           Erro, Julian         0-0           Eyink, Teddy         1-0           Fox, Hayden         0-0           Hoffman, Trace         3-2           Irvine, Drew         4-0           Jack, Andrew         0-0           Jones, Cameron         2-0						22.1	25	15	13	0	9	1 24
Bush, Will         0-0           Carr, Jake         1-1           Day, Andrew         0-1           Denlinger, Theo         1-2           Diamond, Derek         0-0           Duffy, Ryan         0-1           Erro, Julian         0-0           Eyink, Teddy         1-0           Fox, Hayden         0-0           Hoffman, Trace         3-2           Irvine, Drew         4-0           Jack, Andrew         0-0           Jones, Cameron         2-0		1	0	0	0	1.0	2	0	0	0	0	0
Ciuffeelli, Christian         1-0           Day, Andrew         0-1           Denlinger, Theo         1-2           Diamond, Derek         0-0           Duffy, Ryan         0-1           Error, Julian         0-0           Eyink, Teddy         1-0           Fox, Hayden         0-0           Hoffman, Trace         3-2           Irvine, Drew         4-0           Jack, Andrew         0-0           Jones, Cameron         2-0	16.20	1	0	0	0	1.2	3	3	3	0	1	2
Day, Andrew         0-1           Denlinger, Theo         1-2           Diamond, Derek         0-0           Duffy, Ryan         0-1           Erro, Julian         0-0           Eyink, Teddy         1-0           Fox, Hayden         0-0           Hoffman, Trace         3-2           Irvine, Drew         4-0           Jack, Andrew         0-0           Jones, Cameron         2-0	1.80	5	5	0	0	25.0	17	6	5	1	5	29
Denlinger, Theo         1-2           Diamond, Derek         0-0           Duffy, Ryan         0-1           Erro, Julian         0-0           Eyink, Feddy         1-0           Fox, Hayden         0-0           Hoffman, Trace         3-2           Irvine, Drew         4-0           Jack, Andrew         0-0           Jones, Cameron         2-0	27.00	1	0	0	0	1.0	1	3	3	0	4	2
Diamond, Derek         0-0           Duffy, Ryan         0-1           Erro, Julian         0-0           Eyink, Teddy         1-0           Fox, Hayden         0-0           Hoffman, Trace         3-2           Irvine, Drew         4-0           Jack, Andrew         0-0           Jones, Cameron         2-0	18.69 3.46	5 13	0	0	0 4	4.1 13.0	5	11 10	9 5	0	12 6	3
Duffy, Ryan         0-1           Erro, Julian         0-0           Eyink, Teddy         1-0           Fox, Hayden         0-0           Hoffman, Trace         3-2           Irvine, Drew         4-0           Jack, Andrew         0-0           Jones, Cameron         2-0	4.50	13 1	1	0	0	2.0	13 3	2	1	1 0	1	16 2
Erro, Julian         0-0           Eyink, Teddy         1-0           Fox, Hayden         0-0           Hoffman, Trace         3-2           Irvine, Drew         4-0           Jack, Andrew         0-0           Jones, Cameron         2-0	3.38	12	Ö	0	0	18.2	13	8	7	1	18	17
Fox, Hayden         0-0           Hoffman, Trace         3-2           Irvine, Drew         4-0           Jack, Andrew         0-0           Jones, Cameron         2-0	19.29	2	0	0	0	2.1	4	5	5	0	4	4
Hoffman, Trace         3-2           Irvine, Drew         4-0           Jack, Andrew         0-0           Jones, Cameron         2-0	2.70	2	0	0	0	3.1	0	1	1	0	3	4
Irvine, Drew         4-0           Jack, Andrew         0-0           Jones, Cameron         2-0	3.24	6	0	0	1	8.1	1	5	3	0	5	5
Jack, Andrew 0-0 Jones, Cameron 2-0	2.95 1.96	11 7	0 1	0	1 0	18.1 23.0	16 16	7 8	6 5	2	5 9	23 38
Jones, Cameron 2-0	27.00	3	0	0	0	3.0	4	9	9	1 0	10	3
	8.80	8	1	Ö	0	15.1	18	16	15	2	11	15
Jones, Jared 0-1	2.70	1	0	0	0	3.1	1	1	1	0	3	6
Kemp, Evan 0-1	22.09	2	0	0	0	3.2	5	11	9	1	6	3
Lange, Logan 0-0	7.36	1	1	0	0	3.2	6	4	3	0	3	2
Lee, Zack 2-0	5.00	5	5	0	0	18.0	24	11	10	0	9	16
Leonard, Grant 0-2 Liffrig, Jack 2-0	6.00 1.00	8 4	0	0	0 1	15.0 9.0	15 5	10 1	10 1	1 0	4	16 8
Liffrig, Jack 2-0 Loutos, Ryan 3-0	6.75	8	4	0	Ö	20.0	20	18	15	0	16	19
McBriar, Michael 3-0	2.55	4	3	Ö	0	17.2	15	6	5	0	7	12
Myer, Jacob 2-0	0.69	3	2	Ō	0	13.0	5	1	1	1	4	13
O'Sullivan, Matt 0-0	4.50	3	0	0	0	6.0	7	3	3	0	0	6
Oblas, Austin 0-0	0.00	3	0	0	0	1.1	0	0	0	0	3	0
Ridgway, Jake 0-0	6.00	2	0	0	0	3.0	5	2	2	0	1	2
Robison, Ryan 0-0 Sanchez, Marcos 0-0	2.79 36.00	4 1	0	0	0	9.2 1.0	5 2	4 6	3 4	1 0	1 5	8 2
Saum, Jake 1-1	3,33	8	8	0	0	27.0	16	12	10	0	29	29
Scott, Victor 0-0		1	0	0	0	1.0	1	1	1	0	3	3
Sewruk, Stephen 0-0	9 በበ	2	1	0	0	1.1	4	5	5	1	4	2
Thomas, Nate 0-0	9.00 33.75	10	0	0	3	10.2	7	5	2	0	11	17
Vera, Alex 2-0			2	0	0	23.1	13	3	3	0	5	27
Wiest, McCrae 0-1	33.75 1.69 1.16	8	0	0	0	9.2	10	8	6	0	5	9
Wizceb, Danny 0-0 TEAM TOTALS 31-17	33.75 1.69 1.16 5.59	5		0	0	6.0	12	10 <b>250</b>	10 <b>211</b>	2 18	2 <b>251</b>	6 <b>437</b>
TEAM TOTALS 31-1/	33.75 1.69 1.16 5.59 15.00		1 48	0	11	414.2	360			[ö	201	43/

	DOCK	SPID	ERS -	36-3	5 (22-	-13	14-22	) - 3 <sup>rd</sup>	GL W	EST, 9	).5 GE	;	
BATTING	G	AB	R	Н	2B	3B	HR	RBI	SB	ВВ	K	AVG	OPS
Adreon, Zeb	49	169	29	54	12	0	3	26	2	34	36	.320	.888
Agne, Anthony	3	10	6	5	0	0	0	0	1	3	1	.500	1.115
Alexander, Jack	17	62	5	21	2	0	0	6	0	7	11	.339	.765
Anderson, Aaron	37 43	135 160	18 23	44 49	7 15	0	4	23 28	0 2	19 12	17 23	.326 .306	.879 .813
Bullock, Andrew Carroll, Luke	43 2	7	23 1	49 2	0	0	0	28 0	0	0	23	.286	.813
Cook, Connor	10	1	0	0	0	0	0	0	0	0	0	.000	.000
Downs, Max	27	88	12	19	2	0	1	8	0	8	31	.216	.561
Dugandzic, Nick	9	30	2	6	0	0	Ö	0	0	6	12	.200	.533
Elko, Tim	48	182	33	54	10	Ō	4	28	6	14	39	.297	.773
Grimm, Otto	24	78	7	18	3	0	0	14	5	12	17	.231	.610
Hall, Kyle	18	1	0	0	0	0	0	0	0	0	0	.000	.000
Hmielewski, Drew	8	27	4	8	2	0	0	3	4	6	6	.296	.795
Hudson, Brad	7	21	3	3	0	1	0	3	2	6	6	.143	.595
Hunter, Duncan	42	130	18	30	5	1	1	15	6	12	44	.231	.614
Jager, Tom	5	0	1 0	0	0	0	0	0	0	0	0	.000	.400
Javier, Bryan Johnson, Parker	1 15	3 8	1	0 1	0 n	0	0	0 n	U N	2 n	1 5	.125	.250
Jonnson, Parker Jones, Jared	3	2	1	0	0	0	0	1	0	1	1	.000	.333
Kolwyck, Tate	35	140	29	36	8	2	5	31	5	16	35	.257	.783
LeBeau, Cherokee	19	62	5	12	2	0	0	7	2	10	12	.194	.555
Lombardi, Jack	8	19	4	2	Ö	Ö	Ö	Ó	1	7	9	.105	.451
Lopez, Andy	9	29	2	7	1	0	0	3	0	3	5	.241	.588
Martin, Austin	3	6	0	1	0	0	0	0	0	0	3	.167	.542
Maxwell, Charlie	47	162	26	40	6	1	1	29	3	19	17	.247	.659
McMillan, Cam	47	146	20	31	3	2	1	10	9	17	62	.212	.575
Novitske, Sam	38	145	23	47	10	0	0	15	8	17	18	.324	.820
Paulich, Thomas	16	50	6	8	0	0	0	3	1	10	11	.160	.498
Prajzner, Zack	51 31	169 104	33 16	47 26	9 6	0	0 4	21 14	6	22 10	29 20	.278 .250	.716 .756
Robinson, Luke Sarver, Kellen	31 4∩	141	27	Δ1	10	n	1	23	3	23	20 16	.291	.776
Schleusner, Andrew	18	61	4	16	5	0	Ó	8	2	3	24	.262	.701
Sepede, Ryan	13	48	13	14	3	0	2	6	1	5	10	.292	.861
TEAM TOTALS	71	2396	372	642	121	7	30	325	71	304	523	.268	.725
PITCHING	W-L	ERA	G	GS	CG	SV	IP	Н	R	ER	HR	BB	K
Abramovich, Max	1-0	4.50	4	0	0	0	6	8	5	3	1	9	1
Bader, Ryan	1-2	2.49	9	8	0	0	47	47	18	13	2	14	39
Ball, Aaron	1-4	2.84	10	10	0	0	44.1	42	23	14	1	23	30
Carbone, River	2-3	4.04	19	3	0	3	42.1	32	22	19	0	15 7	43
Cioffi, Max	2-3	2.79	16	0	0	8	19.1	12 22	7 13	6	1		25 30
Cook, Connor	1-1	2.60	9	6	0	0	34.2			10	0	14	
Cowles, Jonathan	1-1 3-2	4.94	5	5	0	0	23.2	27	13	13	1	14 8	19
Cowles, Jonathan Dirker, Isaac	1-1							27 4				14	
Cowles, Jonathan Dirker, Isaac Dryer, Conor	1-1 3-2 0-0 1-2	4.94 4.50 4.43	5 3 12	5 0 1	0 0 0	0 1 0	23.2 6 22.1	27 4 21	13 4 11	13 3 11	1 0 0	14 8 5	19 6 30
Cowles, Jonathan Dirker, Isaac Dryer, Conor Duffy, Ryan	1-1 3-2 0-0	4.94 4.50	5 3 12 3	5 0	0	0 1	23.2 6	27 4 21 2	13 4	13 3	1 0 0 0	14 8 5 15	19 6 30 1
Cowles, Jonathan Dirker, Isaac Dryer, Conor	1-1 3-2 0-0 1-2 0-0	4.94 4.50 4.43 2.25	5 3 12	5 0 1 0	0 0 0	0 1 0 0	23.2 6 22.1 4	27 4 21	13 4 11 2	13 3 11 1	1 0 0	14 8 5 15 4	19 6 30
Cowles, Jonathan Dirker, Isaac Dryer, Conor Duffy, Ryan Dundas, Cooper Funk, Aaron Glad, Houston	1-1 3-2 0-0 1-2 0-0 0-0 2-1 2-7	4.94 4.50 4.43 2.25 7.71 3.78 4.57	5 3 12 3 2 11 12	5 0 1 0 2 9 7	0 0 0 0 0 0	0 1 0 0 0 1	23.2 6 22.1 4 4.2 52.1 45.1	27 4 21 2 5 43 51	13 4 11 2 4 23 28	13 3 11 1 4 22 23	1 0 0 0 0 4 1	14 8 5 15 4 8 24	19 6 30 1 3 69 28
Cowles, Jonathan Dirker, Isaac Dryer, Conor Duffy, Ryan Dundas, Cooper Funk, Aaron Glad, Houston Grace, Sam	1-1 3-2 0-0 1-2 0-0 0-0 2-1 2-7 0-3	4.94 4.50 4.43 2.25 7.71 3.78 4.57 5.02	5 3 12 3 2 11 12 6	5 0 1 0 2 9 7 4	0 0 0 0 0 0	0 1 0 0 0 1 1	23.2 6 22.1 4 4.2 52.1 45.1 14.1	27 4 21 2 5 43 51 14	13 4 11 2 4 23 28 12	13 3 11 1 4 22 23 8	1 0 0 0 0 4 1	14 8 5 15 4 8 24 17	19 6 30 1 3 69 28 12
Cowles, Jonathan Dirker, Isaac Dryer, Conor Duffy, Ryan Dundas, Cooper Funk, Aaron Glad, Houston Grace, Sam Hall, Kyle	1-1 3-2 0-0 1-2 0-0 0-0 2-1 2-7 0-3 4-1	4.94 4.50 4.43 2.25 7.71 3.78 4.57 5.02 5.46	5 3 12 3 2 11 12 6 18	5 0 1 0 2 9 7 4	0 0 0 0 0 0 0	0 1 0 0 0 1 1 0	23.2 6 22.1 4 4.2 52.1 45.1 14.1 29.2	27 4 21 2 5 43 51 14 32	13 4 11 2 4 23 28 12 22	13 3 11 1 4 22 23 8 18	1 0 0 0 0 4 1 0 2	14 8 5 15 4 8 24 17 15	19 6 30 1 3 69 28 12 29
Cowles, Jonathan Dirker, Isaac Dryer, Conor Duffy, Ryan Dundas, Cooper Funk, Aaron Glad, Houston Grace, Sam Hall, Kyle Horton, Bubba	1-1 3-2 0-0 1-2 0-0 0-0 2-1 2-7 0-3 4-1 1-0	4.94 4.50 4.43 2.25 7.71 3.78 4.57 5.02 5.46 2.92	5 3 12 3 2 11 12 6 18 12	5 0 1 0 2 9 7 4 1	0 0 0 0 0 0 0	0 1 0 0 0 1 1 0	23.2 6 22.1 4 4.2 52.1 45.1 14.1 29.2 24.2	27 4 21 2 5 43 51 14 32	13 4 11 2 4 23 28 12 22 9	13 3 11 1 4 22 23 8 18	1 0 0 0 0 4 1 0 2	14 8 5 15 4 8 24 17 15 18	19 6 30 1 3 69 28 12 29
Cowles, Jonathan Dirker, Isaac Dryer, Conor Duffy, Ryan Dundas, Cooper Funk, Aaron Glad, Houston Grace, Sam Hall, Kyle Horton, Bubba Jack, Andrew	1-1 3-2 0-0 1-2 0-0 0-0 2-1 2-7 0-3 4-1 1-0 0-0	4.94 4.50 4.43 2.25 7.71 3.78 4.57 5.02 5.46 2.92 6.75	5 3 12 3 2 11 12 6 18 12 3	5 0 1 0 2 9 7 4 1 0	0 0 0 0 0 0 0 0	0 1 0 0 0 1 1 0 1 0	23.2 6 22.1 4 4.2 52.1 45.1 14.1 29.2 24.2 6.2	27 4 21 2 5 43 51 14 32 14 9	13 4 11 2 4 23 28 12 22 9 5	13 3 11 1 4 22 23 8 18 8 5	1 0 0 0 0 4 1 0 2 0	14 8 5 15 4 8 24 17 15 18 16 5	19 6 30 1 3 69 28 12 29 29
Cowles, Jonathan Dirker, Isaac Diryer, Conor Duffy, Ryan Dundas, Cooper Funk, Aaron Glad, Houston Grace, Sam Hall, Kyle Horton, Bubba Jack, Andrew Jager, Tom	1-1 3-2 0-0 1-2 0-0 0-0 2-1 2-7 0-3 4-1 1-0 0-0	4.94 4.50 4.43 2.25 7.71 3.78 4.57 5.02 5.46 2.92 6.75 9.00	5 3 12 3 2 11 12 6 18 12 3 4	5 0 1 0 2 9 7 4 1 0 1	0 0 0 0 0 0 0 0 0	0 1 0 0 0 1 1 0 1 0 0	23.2 6 22.1 4 4.2 52.1 45.1 14.1 29.2 24.2 6.2 7	27 4 21 2 5 43 51 14 32 14 9	13 4 11 2 4 23 28 12 22 9 5	13 3 11 1 4 22 23 8 18 8 5	1 0 0 0 0 4 1 0 2 0 1 1	14 8 5 15 4 8 24 17 15 18 16 5	19 6 30 1 3 69 28 12 29 29 7 5
Cowles, Jonathan Dirker, Isaac Dryer, Conor Duffy, Ryan Dundas, Cooper Funk, Aaron Glad, Houston Grace, Sam Hall, Kyle Horton, Bubba Jack, Andrew Jack, Andrew Jaghann, Parker	1-1 3-2 0-0 1-2 0-0 0-0 2-1 2-7 0-3 4-1 1-0 0-0 1-1	4.94 4.50 4.43 2.25 7.71 3.78 4.57 5.02 5.46 2.92 6.75 9.00 7.17	5 3 12 3 2 11 12 6 18 12 3 4 11	5 0 1 0 2 9 7 4 1 0 1	0 0 0 0 0 0 0 0 0	0 1 0 0 0 1 1 0 1 0 0	23.2 6 22.1 4 4.2 52.1 45.1 14.1 29.2 24.2 6.2 7 21.1	27 4 21 2 5 43 51 14 32 14 9 14 20	13 4 11 2 4 23 28 12 22 9 5 10	13 3 11 1 4 22 23 8 18 8 5 7	1 0 0 0 0 4 1 0 2 0 1 1 1 2	14 8 5 15 4 8 24 17 15 18 16 5 4	19 6 30 1 3 69 28 12 29 29 7 5
Cowles, Jonathan Dirker, Isaac Dirker, Isaac Dryer, Chonor Duffy, Ryan Dundas, Cooper Funk, Aaron Glad, Houston Grace, Sam Hall, Kyle Horton, Bubba Jager, Tom Johnson, Parker Johnes, Jared	1-1 3-2 0-0 1-2 0-0 0-0 2-1 2-7 0-3 4-1 1-0 0-0 1-1	4.94 4.50 4.43 2.25 7.71 3.78 4.57 5.02 5.46 2.92 6.75 9.00 7.17 7.13	5 3 12 3 2 11 12 6 18 12 3 4 11 3	5 0 1 0 2 9 7 4 1 0 1 0	0 0 0 0 0 0 0 0 0 0	0 1 0 0 0 1 1 0 1 0 0	23.2 6 22.1 4 4.2 52.1 45.1 14.1 29.2 24.2 6.2 7 21.1 17.2	27 4 21 2 5 43 51 14 32 14 9 14 20 22	13 4 11 2 4 23 28 12 22 9 5 10 19	13 3 11 1 4 22 23 8 18 8 5 7 17	1 0 0 0 0 4 1 0 2 0 1 1 2	14 8 5 15 4 8 24 17 15 18 16 5 4 11 5	19 6 30 1 3 69 28 12 29 7 5 20 7
Cowles, Jonathan Dirker, Isaac Diryer, Conor Duffy, Ryan Dundas, Cooper Funk, Aaron Glad, Houston Grace, Sam Hall, Kyle Horton, Bubba Jack, Andrew Jager, Tom Johnson, Parker Jones, Jared King, Logan	1-1 3-2 0-0 1-2 0-0 0-0 2-1 2-7 0-3 4-1 1-0 0-0 1-1	4.94 4.50 4.43 2.25 7.71 3.78 4.57 5.02 5.46 2.92 6.75 9.00 7.17 7.13 10.80	5 3 12 3 2 11 12 6 18 12 3 4 11 3	5 0 1 0 2 9 7 4 1 0 1 0 1 2	0 0 0 0 0 0 0 0 0	0 1 0 0 0 1 1 0 1 0 0	23.2 6 22.1 4 4.2 52.1 45.1 14.1 29.2 24.2 6.2 7 21.1 17.2 6.2	27 4 21 2 5 43 51 14 32 14 9 14 20	13 4 11 2 4 23 28 12 22 9 5 10	13 3 11 1 4 22 23 8 18 8 5 7 17	1 0 0 0 0 4 1 0 2 0 1 1 1 2	14 8 5 15 4 8 24 17 15 18 16 5 4 11 5	19 6 30 1 3 69 28 12 29 7 5 20 7
Cowles, Jonathan Dirker, Isaac Dirker, Isaac Dryer, Chonor Duffy, Ryan Dundas, Cooper Funk, Aaron Glad, Houston Grace, Sam Hall, Kyle Horton, Bubba Jager, Tom Johnson, Parker Johnes, Jared	1-1 3-2 0-0 1-2 0-0 0-0 2-1 2-7 0-3 4-1 1-0 0-0 1-1 1-0	4.94 4.50 4.43 2.25 7.71 3.78 4.57 5.02 5.46 2.92 6.75 9.00 7.17 7.13	5 3 12 3 2 11 12 6 18 12 3 4 11 3	5 0 1 0 2 9 7 4 1 0 1 0	0 0 0 0 0 0 0 0 0 0	0 1 0 0 0 1 1 1 0 0 0 1 0	23.2 6 22.1 4 4.2 52.1 45.1 14.1 29.2 24.2 6.2 7 21.1 17.2	27 4 21 2 5 43 51 14 32 14 9 14 20 22 10	13 4 11 2 4 23 28 12 22 9 5 10 19 15 8	13 3 11 1 4 22 23 8 18 8 5 7 17	1 0 0 0 0 4 1 0 2 0 1 1 2	14 8 5 15 4 8 24 17 15 18 16 5 4 11 5	19 6 30 1 3 69 28 12 29 7 5 20 7
Cowles, Jonathan Dirker, Isaac Dryer, Conor Duffy, Ryan Dundas, Coper Funk, Aaron Glad, Houston Grace, Sam Hall, Kyle Horton, Bubba Jack, Andrew Jager, Tom Johnson, Parker Jones, Jared King, Logan Maxwell, Charlie	1-1 3-2 0-0 1-2 0-0 2-1 2-7 0-3 4-1 1-0 0-0 1-1 1-0 0-0	4.94 4.50 4.43 2.25 7.71 3.78 4.57 5.02 5.46 2.92 6.75 9.00 7.17 7.13 10.80 27.00	5 3 12 3 2 11 12 6 18 12 3 4 11 3 3	5 0 1 0 2 9 7 4 1 0 1 0 1 2	0 0 0 0 0 0 0 0 0 0 0	0 1 0 0 0 1 1 1 0 0 0 0 1 1 0 0 0	23.2 6 22.1 4 4.2 52.1 45.1 14.1 29.2 24.2 6.2 7 21.1 17.2 6.2 0.1	27 4 21 2 5 43 51 14 32 14 9 14 20 22 10 1	13 4 11 2 4 23 28 12 22 9 5 10 19 15 8 1	13 3 11 1 4 22 23 8 18 8 5 7 7 17 14 8	1 0 0 0 0 4 1 0 2 0 1 1 2 0	14 8 5 15 4 8 24 17 15 18 16 5 4 11 5 5	19 6 30 1 3 69 28 12 29 29 7 5 20 7 8 0
Cowles, Jonathan Dirker, Isaac Dryer, Conor Duffy, Ryan Dundas, Cooper Funk, Aaron Glad, Houston Grace, Sam Hall, Kyle Horton, Bubba Jack, Andrew Jager, Tom Johnson, Parker Jones, Jared King, Logan Maxwell, Charlie McBriar, Michael McMillan, Cam Miller, Ryan	1-1 3-2 0-0 1-2 0-0 2-1 2-7 0-3 4-1 1-0 0-0 1-1 1-0 0-0 0-0 0-0 0-0 0-0	4.94 4.50 4.43 2.25 7.71 3.78 4.57 5.02 5.46 2.92 6.75 9.00 7.17 7.13 10.80 27.00 5.93 0.00 7.88	5 3 12 3 2 11 12 6 18 12 3 4 11 3 3 1 5 1 8	5 0 1 0 2 9 7 4 1 0 1 0 1 2 0 0 1	0 0 0 0 0 0 0 0 0 0 0 0	0 1 0 0 0 1 1 0 0 0 0 0 0 0 0 0 0 0 0 0	23.2 6 22.1 4 4.2 52.1 45.1 14.1 29.2 24.2 6.2 7 21.1 17.2 6.2 0.1 13.2 1	27 4 21 2 5 43 51 14 32 14 20 22 10 1 19 2 23	13 4 11 2 4 23 28 12 22 9 5 10 19 15 8 1 10 0	13 3 11 1 4 22 23 8 18 8 5 7 17 14 8 1 9 0	1 0 0 0 4 1 0 2 0 1 1 2 0 0 0 0	14 8 5 15 4 8 24 17 15 18 16 5 4 11 5 5 7	19 6 30 1 3 69 28 12 29 7 5 20 7 8 0 11 0
Cowles, Jonathan Dirker, Isaac Dirker, Isaac Diryer, Conor Duffy, Ryan Dundas, Cooper Funk, Aaron Glad, Houston Grace, Sam Hall, Kyle Horton, Bubba Jack, Andrew Jager, Tom Johnson, Parker Jones, Jared King, Logan Maxwell, Charlie McBriar, Michael McMillan, Cam Miller, Ryan New, Andrew	1-1 3-2 0-0 1-2 0-0 0-0 2-1 1-2 7 0-3 4-1 1-0 0-0 1-1 1-0 0-0 0-0 0-0 0	4.94 4.50 4.43 2.25 7.71 3.78 4.57 5.02 5.46 2.92 6.75 9.00 7.17 7.13 10.80 27.00 5.93 0.00 7.88 4.22	5 3 12 3 2 11 12 6 18 12 3 4 11 3 3 1 5 1 1 5 1 1 8 1 1 1 1 1 1 1 1 1 1 1 1	5 0 1 0 2 9 7 4 1 0 1 0 1 2 0 0 2 1 0 1	0 0 0 0 0 0 0 0 0 0 0 0 0	0 1 0 0 0 1 1 0 0 0 0 1 0 0 0 0 1 0	23.2 6 22.1 4 4.2 52.1 45.1 129.2 24.2 6.2 7 21.1 17.2 6.2 0.1 13.2 1 16 10.2	27 4 21 2 5 43 51 14 32 14 9 14 20 22 10 1 19 2 23 9	13 4 11 2 4 23 28 12 22 9 5 10 19 15 8 1 10 0 16 5	13 3 11 1 4 22 23 8 18 8 5 7 7 17 14 8 1 9 0	1 0 0 0 4 1 0 2 0 1 1 2 0 1 0 0 0	14 8 5 15 4 8 24 17 15 18 16 5 4 11 5 1 2 0 7	19 6 30 1 3 69 28 12 29 7 5 20 7 8 0 11 0 15 9
Cowles, Jonathan Dirker, Isaac Dirker, Isaac Dryer, Conor Duffy, Ryan Dundas, Cooper Funk, Aaron Glad, Houston Grace, Sam Hall, Kyle Horton, Bubba Jack, Andrew Jager, Tom Johnson, Parker Jones, Jared King, Logan Maxwell, Charlie McShirar, Michael McMillan, Cam Miller, Ryan New, Andrew Owens, Jack	1-1 3-2 0-0 1-2 0-0 0-0 2-1 2-7 0-3 4-1 1-0 0-0 1-1 1-0 0-0 0-0 2-1 1-0 0-0	4.94 4.50 4.43 2.25 7.71 3.78 4.57 5.02 5.46 2.92 6.75 9.00 7.17 7.13 10.80 27.00 5.93 0.00 7.88 4.22 9.72	5 3 12 3 2 11 12 6 18 12 3 4 11 3 3 1 5 1 8 4 6 6 8 4 6 6	5 0 1 0 2 9 7 4 1 0 1 0 1 2 0 0 2 0 1	0 0 0 0 0 0 0 0 0 0 0 0 0	0 1 0 0 1 1 0 1 0 0 0 0 1 0 0 0 0 1 0	23.2 6 22.1 4 4.2 52.1 45.1 14.1 29.2 24.2 6.2 7 21.1 17.2 6.2 0.1 13.2 1 16 10.2 8.1	27 4 21 2 5 43 51 14 9 14 20 22 10 1 19 2 23 9 11	13 4 11 2 4 23 28 12 22 22 9 5 10 19 15 8 1 10 0 16 5 11	13 3 11 1 4 22 23 8 18 5 7 17 14 8 1 9 0 14 5 9	1 0 0 0 4 1 0 2 0 1 1 1 2 0 0 0 0 0 0 0 0 0 0 0 0	14 8 5 15 4 8 24 17 15 18 16 5 4 11 5 5 1 2 0 7 12 5 5	19 6 30 1 3 69 28 12 29 7 5 20 7 8 0 11 0 15 9
Cowles, Jonathan Dirker, Isaac Dirker, Isaac Dryer, Chonor Duffy, Ryan Dundas, Cooper Funk, Aaron Glad, Houston Grace, Sam Hall, Kyle Horton, Bubba Jack, Andrew Jager, Tom Johnson, Parker Jones, Jared King, Logan Maxwell, Charlie McBriar, Michael McMillan, Carm Miller, Ryan New, Andrew New, Andrew News, Andrew Owens, Jack Paplham, Cole	1-1 3-2 0-0 1-2 0-0 0-0 2-1 2-7 0-3 4-1 1-0 0-0 1-1 1-0 0-0 0-0 0-0 0-0 0-0 0	4.94 4.50 4.43 2.25 7.71 3.78 4.57 5.02 5.46 2.92 6.75 9.00 7.17 7.13 10.80 27.00 5.93 0.00 7.88 4.22 9.72 16.43	5 3 12 3 2 11 12 6 18 12 3 4 11 5 1 5 1 8 1 8 1 8 1 8 1 8 1 8 1 8 1	5 0 1 0 2 9 7 4 1 0 1 0 1 2 0 0 2 0 1 0 0 0 0 0 0 0 0 0		0 1 0 0 0 1 1 1 0 0 0 0 1 0 0 0 0 1 0	23.2 6 22.1 4 4.2 52.1 45.1 14.1 29.2 24.2 6.2 7 21.1 17.2 6.2 0.1 13.2 1 16 10.2 8.1 7.2	27 4 21 2 5 43 51 14 32 14 9 14 20 22 10 1 19 2 23 9 11 13	13 4 11 2 4 23 28 12 22 9 5 10 19 15 8 1 10 0 16 5 11 17	13 3 11 1 4 22 23 8 18 8 5 7 17 14 8 1 9 0 14 5 9	1 0 0 0 4 1 0 2 0 1 1 2 0 0 0 0 0 0 0 0 0 0 0 0 0	14 8 5 15 4 8 24 17 15 18 16 5 4 11 5 7 12 0 7 12 5 11	19 6 30 1 3 69 28 12 29 7 5 20 7 8 0 11 0 15 9 12 10
Cowles, Jonathan Dirker, Isaac Dirker, Isaac Dryer, Conor Duffy, Ryan Dundas, Cooper Funk, Aaron Glad, Houston Grace, Sam Hall, Kyle Horton, Bubba Jack, Andrew Jager, Tom Johnson, Parker Jones, Jared King, Logan Maxwell, Charlie McBriar, Milenael McMillan, Cam Miller, Ryan New, Andrew Owens, Jack Paplham, Cole Perrin, Randall	1-1 3-2 0-0 1-2 0-0 0-0 2-1 2-7 0-3 4-1 1-0 0-0 1-1 0-0 0-0 0-0 0-0 0-0 0-0 0	4.94 4.50 4.43 2.25 7.71 3.78 4.57 5.02 5.46 2.92 6.75 9.00 7.17 7.13 10.80 27.00 5.93 0.00 7.88 4.22 9.72 16.43 4.15	5 3 12 3 2 11 12 6 18 12 3 4 11 3 3 1 5 1 1 8 1 8 1 8 1 8 1 8 1 8 1 8 1 8 1	5 0 1 0 2 9 7 4 1 0 1 0 1 2 0 0 2 0 1 0 0 0 0 0 0 0 0 0		0 1 0 0 0 1 1 1 0 0 0 0 1 1 0 0 0 0 0 1 0	23.2 6 22.1 4 4.2 52.1 45.1 14.1 29.2 24.2 6.2 7 21.1 17.2 6.2 0.1 13.2 16 10.2 8.1 7.2 4.1	27 4 21 2 5 43 51 14 9 14 20 22 10 1 19 2 23 9 11 13 3	13 4 11 2 4 23 28 12 22 9 5 10 19 15 8 1 10 0 16 5 11 7 2	13 3 11 1 4 22 23 8 18 8 5 7 17 14 8 1 9 0 14 5 9	1 0 0 0 4 1 0 2 0 1 1 2 0 0 1 0 0 0 0 0 0 0 0 0 0	14 8 5 15 4 8 24 17 15 18 6 5 4 11 5 5 1 2 0 7 12 5 11 5	19 6 30 1 3 69 28 12 29 7 5 20 7 8 0 11 0 15 9 12
Cowles, Jonathan Dirker, Isaac Dirker, Isaac Dryer, Conor Duffy, Ryan Dundas, Cooper Funk, Aaron Glad, Houston Grace, Sam Hall, Kyle Horton, Bubba Jack, Andrew Jager, Tom Johnson, Parker Jones, Jared King, Logan Maxwell, Charlie McShirai, Michael McMillan, Cam Miller, Ryan New, Andrew Owens, Jack Paplham, Cole Perrin, Randall Sankey, Evan	1-1 3-2 0-0 1-2 0-0 0-0 2-1 2-7 0-3 4-1 1-0 0-0 1-1 1-0 0-0 0-0 2-1 1-0 0-0 0-0 2-1 1-0 0-0	4.94 4.50 4.43 2.25 7.71 3.78 4.57 5.02 5.46 2.92 6.75 9.00 7.17 7.13 10.80 27.00 5.93 0.00 7.88 4.22 9.72 16.43 4.15	5 3 12 3 2 111 12 6 18 12 3 4 4 11 5 1 5 1 8 6 5 5 1 8 1 8 1 8 1 8 1 8 1 8 1 8 1 8 1 8	5 0 1 0 2 9 7 4 1 0 1 0 1 2 0 0 2 0 1 0 0 2 0 0 0 0 0 0		0 1 0 0 0 1 1 1 0 0 0 0 0 1 1 0 0 0 0 0	23.2 6 22.1 4 4.2 52.1 45.1 14.1 29.2 24.2 6.2 7 21.1 17.2 6.2 0.1 13.2 1 16 10.2 8.1 7.2 4.1 13.1	27 4 21 2 5 43 51 14 32 14 20 22 10 1 19 2 2 23 9 11 13 3 14	13 4 11 2 4 23 28 12 22 9 5 10 10 11 15 8 1 10 0 16 5 11 17 17 2 7	13 3 11 4 22 23 8 18 8 5 7 17 14 8 1 9 0 14 5 9	1 0 0 0 0 0 4 1 1 0 0 0 1 1 0 0 0 0 0 0	14 8 5 15 4 8 24 17 15 18 16 5 4 11 5 5 1 2 0 7 7 12 5 5 11 5 11 5 11 5 11 5 11 5 11	19 6 30 1 3 69 28 12 29 29 7 5 20 7 8 0 11 0 15 9 15 16 17 17 18 18 19 19 19 19 19 19 19 19 19 19 19 19 19
Cowles, Jonathan Dirker, Isaac Dirker, Isaac Diryer, Chonor Duffy, Ryan Dundas, Cooper Funk, Aaron Glad, Houstan Grace, Sam Hall, Kyle Horton, Bubba Jack, Andrew Jager, Tom Johnson, Parker Jones, Jared King, Logan Maxwell, Charlie McBriar, Michael McMillan, Cam Miller, Ryan New, Andrew Owens, Jack Paplham, Cole Perrin, Bandall Sankey, Evan Sankey, Evan Santoro, Joe	1-1 3-2 0-0 1-2 0-0 2-1 2-7 0-3 4-1 1-0 0-0 0-0 0-0 0-0 2-1 1-0 0-0 0-0 0-0 1-1 0-0 0-0	4.94 4.50 4.43 2.25 7.71 3.78 4.57 5.02 5.46 2.92 6.75 9.00 7.17 7.13 10.80 27.00 5.93 0.00 7.88 4.22 9.72 16.43 4.15 4.73 9.00	5 3 12 3 2 11 12 6 18 12 3 4 11 3 3 1 5 5 1 8 1 8 1 8 1 8 1 8 1 8 1 8 1 8 1	5 0 1 0 2 9 7 4 1 0 1 0 1 2 0 0 2 0 0 1 1 0 0 0 0 0 0 0		0 1 0 0 0 1 1 1 0 0 0 0 0 1 1 0 0 0 0 0	23.2 6 22.1 4 4.2 52.1 45.1 14.1 29.2 24.2 6.2 7 21.1 17.2 6.2 0.1 16 10.2 8.1 7.2 4.1 13.1 2	27 4 21 2 5 43 51 14 32 14 9 14 20 22 10 1 19 2 2 23 9 9 11 13 3 3 11 14 2 15 16 17 19 19 19 19 19 19 19 19 19 19 19 19 19	13 4 11 2 4 23 28 12 22 9 5 10 19 15 8 1 10 0 16 5 11 17 2 7 2	13 3 11 1 4 22 23 8 18 8 5 7 7 7 7 14 8 1 9 0 0 14 2 7 7 2 7 7 2 7 7 7 7 7 7 7 7 7 7 7 7	1 0 0 0 0 4 1 1 0 2 2 0 1 1 2 2 0 0 0 0 0 0 0 0 0 0	14 8 5 15 4 8 24 17 15 18 16 5 4 11 5 5 1 2 0 7 7 12 5 5 1 5 1 5 1 5 1 5 1 5 1 5 1 5 1 5	19 6 30 1 3 69 28 12 29 29 7 5 20 7 8 0 11 0 15 15 15 16 17 18 17 18 18 18 18 18 18 18 18 18 18 18 18 18
Cowles, Jonathan Dirker, Isaac Dirker, Isaac Diryer, Conor Duffy, Ryan Dundas, Cooper Funk, Aaron Glad, Houston Grace, Sam Hall, Kyle Horton, Bubba Jager, Tom Johnson, Parker Jones, Jared King, Logan Maxwell, Charlie McBriar, Michael McMillan, Cam Miller, Ryan New, Andrew Dwens, Jack Paplham, Cole Perrin, Randall Sankey, Evan Santoro, Joe Snyder, Jack	1-1 3-2 0-0 1-2 0-0 2-1 2-7 0-3 4-1 1-0 0-0 1-1 1-0 0-0 0-0 0-0 0-0 2-1 1-0 0-0 0-0 0-0 0-0 0-0 0-0 0-0 0-0 0	4.94 4.50 2.25 7.71 3.78 4.57 5.02 5.46 2.92 6.75 9.00 7.77 713 10.80 27.00 5.93 4.22 16.43 4.15 4.73 4.15 4.73 4.92	5 3 12 3 2 11 12 6 18 12 3 4 11 3 3 3 1 5 5 1 8 4 6 6 5 5 5 2 2 5 5	5 0 1 0 2 9 7 4 1 0 0 1 0 2 0 0 0 1 0 0 2 0 0 0 0 0 0 0	0 0 0 0 0 0 0 0 0 0 0 0 0 0 0 0 0 0 0	0 1 0 0 0 1 1 1 0 0 0 0 0 0 1 1 0 0 0 0	23.2 6 22.1 4 4.2 52.1 45.1 14.1 29.2 24.2 6.2 7 21.1 17.2 6.2 0.1 13.2 1 16 10.2 8.1 7.2 4.1 13.1 2.2 4.1 13.1 2.2 4.1	27 4 21 2 5 43 32 14 32 14 20 22 21 10 1 19 2 2 23 9 11 11 33 11 2 7 11 11 2 7 11 11 11 11 11 11 11 11 11 11 11 11 1	13 4 11 2 4 23 28 12 22 9 5 5 10 19 15 8 1 10 0 16 5 5 11 7 2 7 7 2 7 4 7 7 7 7 7 7 7 7 7 7 7 7 7	13 3 11 1 4 22 23 8 18 8 5 5 7 7 17 14 8 1 9 0 0 14 5 9 9 14 2 7 7 14 7 15 9 9 16 17 17 18 18 18 18 18 18 18 18 18 18 18 18 18	1 0 0 0 0 0 4 1 1 0 0 0 0 0 0 0 0 0 0 0	14 8 5 15 4 8 8 24 17 15 18 16 5 5 4 11 5 5 7 7 12 5 7 7 12 5 5 1 1 1 1 1 1 1 1 1 1 1 1 1 1 1 1	19 6 30 1 3 699 28 12 29 29 7 5 20 7 8 8 0 115 9 12 10 4 14 1 1 5
Cowles, Jonathan Dirker, Isaac Dirker, Isaac Dryer, Conor Duffy, Ryan Dundas, Coper Funk, Aaron Glad, Houston Grace, Sam Hall, Kyle Horton, Bubba Jack, Andrew Jager, Tom Johnson, Parker Jones, Jared King, Logan Maxwell, Charlie McSriar, Michael McMillan, Cam Miller, Ryan New, Andrew Dwens, Jack Paplham, Cole Perrin, Randall Sankey, Evan Santron, Joe Snyder, Jack Thomas, Nate	1-1 3-2 0-0 1-2 0-0 2-1 2-7 0-3 4-1 1-0 0-0 0-0 0-0 0-0 2-1 1-0 0-0 0-0 0-0 1-1 0-0 0-0	4.94 4.50 4.43 2.25 7.71 3.78 4.57 5.02 5.46 2.92 6.75 9.00 7.17 7.13 10.80 27.00 5.93 0.00 7.88 4.22 9.72 16.43 4.15 4.73 9.00	5 3 12 3 2 11 12 6 18 12 3 4 11 3 3 1 5 5 1 8 1 8 1 8 1 8 1 8 1 8 1 8 1 8 1	5 0 1 0 2 9 7 4 1 0 1 0 1 2 0 0 2 0 0 1 1 0 0 0 0 0 0 0		0 1 0 0 0 0 1 1 1 0 0 0 0 1 0 0 0 0 1 0	23.2 6 22.1 4 4.2 52.1 14.1 29.2 6.2 7 21.1 17.2 6.2 0.1 18.1 7.2 6.2 1.3 1.0 10.2 8.1 7.2 1.1 1.0 1.0 1.0 1.0 1.0 1.0 1.0 1.0 1.0	27 4 21 2 5 43 51 14 32 14 9 14 20 22 10 1 19 2 2 23 9 9 11 13 3 3 11 14 2 15 16 17 19 19 19 19 19 19 19 19 19 19 19 19 19	13 4 11 2 4 23 28 12 22 9 5 10 19 15 8 1 10 0 16 5 11 17 2 7 2	13 3 11 1 4 22 23 8 18 8 5 7 7 7 7 14 8 1 9 0 0 14 2 7 7 2 7 7 2 7 7 7 7 7 7 7 7 7 7 7 7	1 0 0 0 0 4 1 1 0 2 2 0 0 1 1 1 0 0 0 0 0 0 0 0 0 0	14 8 5 15 4 8 24 17 15 18 16 5 4 11 5 5 1 2 0 7 7 12 5 15 15 15 15 15 15 15 15 15 15 15 15 1	19 6 30 1 3 69 28 12 29 29 7 5 20 7 8 0 11 0 15 15 15 16 17 18 17 18 18 18 18 18 18 18 18 18 18 18 18 18
Cowles, Jonathan Dirker, Isaac Dirker, Isaac Dryer, Conor Duffy, Ryan Dundas, Cooper Funk, Aaron Glad, Houston Grace, Sam Hall, Kyle Horton, Bubba Jack, Andrew Jager, Torn Johnson, Parker Jones, Jared King, Logan Maxwell, Charlie McBriar, Michael McMillan, Cam Miller, Ryan New, Andrew Dwens, Jack Papham, Cole Perrin, Randall Sankey, Evan Santoro, Joe Snyder, Jack	1-1 3-2 0-0 1-2 0-0 2-1 2-7 0-3 4-1 1-0 1-1 0-0 0-0 1-1 0-0 0-0 0	4.94 4.50 2.25 7.71 5.02 5.46 6.75 9.00 27.00 7.18 0.00 7.88 9.07 16.43 9.00 4.05 4.13 4.13 4.13 4.13 4.13 4.13 4.15 4.15 4.15 4.15 4.15 4.15 4.15 4.15	5 3 12 3 2 11 12 6 18 12 3 4 4 11 3 3 1 5 5 5 5 5 5 7 1 8 8 8 8 9 1 8 8 8 9 1 8 8 8 8 8 8 9 8 8 8 8	5 0 1 0 2 9 7 4 1 1 0 0 1 2 0 0 2 0 0 1 0 0 0 0 0 0 0 0	0 0 0 0 0 0 0 0 0 0 0 0 0 0 0 0 0 0 0	0 1 0 0 0 1 1 1 0 0 0 0 0 0 1 1 0 0 0 0	23.2 6 22.1 4 4.2 52.1 45.1 14.1 29.2 24.2 6.2 7 21.1 17.2 6.2 0.1 13.2 1 16 10.2 8.1 7.2 4.1 13.1 2.2 4.1 13.1 2.2 4.1	27 4 21 2 5 43 51 14 32 20 22 10 1 19 2 2 23 9 11 13 3 3 14 2 7 7 12 7 12 7 13 7 14 7 15 7 16 7 17 18 18 18 18 18 18 18 18 18 18 18 18 18	13 4 11 2 4 23 28 12 22 9 5 10 19 15 8 1 10 0 0 16 5 11 7 2 7 2 4 7 2 7 2 7 2 7 2 7 2 7 2 7 2 7	13 3 11 1 4 22 23 8 18 5 7 7 17 14 8 1 9 0 0 14 5 9 14 9 15 9 16 9 17 17 17 17 17 17 17 17 17 17 17 17 17	1 0 0 0 0 0 4 1 1 0 0 0 0 0 0 0 0 0 0 0	14 8 5 15 4 8 8 24 17 15 18 16 5 5 4 11 5 5 7 7 12 5 7 7 12 5 5 1 1 1 1 1 1 1 1 1 1 1 1 1 1 1 1	19 6 30 1 3 699 28 12 29 29 7 5 20 7 8 0 11 0 15 9 12 10 4 14 1 5 20

	2018 DOC	K SPII	DERS	- 39-	31 (18	-18	21-13	) - 4 <sup>th</sup>	SOUT	ΓH, 9.	O GB		
BATTING	G	AB	R	Н	2B	3B	HR	RBI	SB	BB	K	AVG	OPS
Adams, Jacob	43	145	22	36	4	1	2	17	8	29	35	.248	.717
Ayers, Chris	52	177	19	41	6	2	0	14	7	26	52	.232	.634
Black, Troy	35	132	13	34	3	0	0	20	0	23	21	.258	.648
Boe, Mitch	48	192	29	53	7	0	0	24	7	19	27	.276	.657
Bullock, Andrew	56	191	28	56	6	0	2	32	9	29	37	.293	.746
Cohen, Sam	23	79	11	20	2	0	0	7	4	12	17	.253	.623
Erro#, Alex	46	178	23	62	7	0	1	35	5	14	21	.348	.799
Fentress, Kiambu	ı 31	107	16	26	2	0	0	6	5	10	18	.243	.567
Henwood, Alex	33	115	22	40	5	3	0	12	5	19	31	.348	.912
Hewitt, Duncan	29	97	10	21	4	0	3	11	1	14	30	.216	.666
Hudson, Brad	24	82	14	26	5	0	1	12	6	9	20	.317	.804
Kesterson, Zack	7	10	4	3	2	0	0	0	0	2	3	.300	.917
Luevano, Thomas	14	46	6	9	1	0	1	4	0	6	10	.196	.584
McCleary, Brett	16	51	2	8	0	0	0	1	1	6	11	.157	.411
Parkhurst, Keiii	9	30	5	4	2	0	0	2	0	2	9	.133	.400
Parquette, Ryan	3	9	Ō	1	0	Ō	Ō	0	Ō	0	3	.111	.311
Prendiz, Jordan	34	88	14	13	2	0	0	11	3	21	40	.148	.495
Provost, Dayton	16	53	7	12	2	0	0	5	3	7	12	.226	.587
Sisk, Pat	11	37	6	4	1	0	0	2	0	5	13	.108	.344
Stutzman, Brade		76	14	16	4	1	0	5	3	21	31	.211	.689
Stutzman, braue Taylor, Zac	21	75	17	21	4	1	3	13	8	14	10	.280	.895
	16	1	0	0	0	0	0	0	0	0	0	.000	.000
Tellache, Nico Wardwell, Tyler	34	115	12		2	2	0	13	4	10			
	34 41	145	31	33 46	7	0	0	24		32	34 32	.287	.693
Wassel, Jack Zabowski, Cole	49	186	26	46 54	8	0	4	28	3 1	32 17	28	.317 .290	.804 .755
TEAM TOTALS	72	2417	351	639	86	10	17	298	83	347	545	.264	.693
PITCHING	W-L	ERA	G	GS	CG	SV	IP	Н	R	ER	HR	ВВ	K
Abramovich, Max	1-0	4.50	4	0	0	0	6	8	5	3	1	9	1
Alfonso, Alex	1-1	8.03	10	0	0	0	12.1	16	16	11	0	13	10
Ayers, Chris	0-0	9.00	1	0	0	0	1.0	3	1	1	0	0	1
Brown, Carter	0-3	8.24	17	1	0	2	19.2	15	23	18	0	27	26
Bryant, Zach	0-1	2.87	14	0	0	10	15.2	11	5	5	0	5	21
Bullock, Andrew	0-1	4.50	3	0	0	0	4.0	3	3	2	0	4	1
Collins, Jack	0-0	2.25	2	1	0	0	4.0	3	1	1	0	4	4
Connolly, Ryan	0-1	6.48	6	1	0	0	8.1	9	8	6	2	12	9
Cook, Connor	1-1	4.34	20	1	0	1	45.2	52	33	22	2	19	36
Crinigan, Alex	0-1 0-0	6.75 6.75	1 2	1 0	0	0	5.1	10 1	9	4 1	0	1 2	3 2
DeLabio, Jacob Donovan, Shane	0-0 1-1	6.00	3	0	0	0	1.1 3.0	6	1	2	0	2	0
Dryer, Conor	0-1	1.69	6	0	0	1	10.2	3	5	2	0	6	7
Ebben, Mitch	1-1	1.77	17	0	0	2	20.1	17	9	4	0	18	19
Erro, Alex	0-0	0.00	1	0	0	0	1.0	Ö	0	0	0	0	0
Frey, Zach	0-1	3.52	3	3	Ō	Ō	15.1	16	9	6	1	4	12
Gagliardi, Mike	2-0	1.00	4	1	0	0	9.0	5	1	1	0	8	6
Hope, Michael	4-1	2.45	19	1	0	4	25.2	18	8	7	0	13	27
Horton, Bubba	1-1	5.63	13	3	0	0	32.0	25	24	20	0	31	25
Hubbe, Sam	3-3	3.44	11	8	0	0	49.2	57	25	19	1	18	39
Hudson, Brad	0-0	0.00	1	0	0	0	1.0	0	0	0	0	1	0
Kesterson, Zack	2-0	2.08	3	3	0	0	17.1	15	4	4	0	6	15
Kostyshock, Jake	2-2	3.29	6	5	0	0	27.1	23	15	10	0	11	20
Lentz, Spencer	0-0	3.00	2	1	0	0	6.0	6	3	2	0	2	4
Luevano, Thomas	0-0	0.00	1	0	0	0	1.0	0	0	0	0	0	1
Madej, Mikey	1-0 0-4	3.31 4.91	9 9	1 9	0	0	16.1 40.1	16 43	9 23	6 22	0 2	14 16	13 43
Miormuo Ion		54.00	1	0	0	0	0.2	2	4	4	0	2	43 0
			6	2	0	0	13.1	14	9	9	0	6	7
Prendiz, Jordan	0-0 2-1				0	0	15.2	15	14	6	0	5	14
Prendiz, Jordan Probst, Ben	2-1	6.08		3									12
Prendiz, Jordan Probst, Ben Ragan, Mitch	2-1 0-2	6.08 3.45	3	3 5		Π	18.2	23	18	11	Λ		
Prendiz, Jordan Probst, Ben Ragan, Mitch Ritter, Shane	2-1	6.08		3 5 5	0	0	18.2 35.0	23 25	18 9	11 7	0 1	13 7	23
Prendiz, Jordan Probst, Ben Ragan, Mitch Ritter, Shane Sanderlin, Peyton	2-1 0-2 1-1	6.08 3.45 5.30	3 6 8	5	0					7		13	
Prendiz, Jordan Probst, Ben Ragan, Mitch Ritter, Shane Sanderlin, Peyton Sandoval, Zach	2-1 0-2 1-1 3-0	6.08 3.45 5.30 1.80	3 6	5 5	0	0	35.0	25	9		1	13 7	23
Prendiz, Jordan Probst, Ben Ragan, Mitch Ritter, Shane Sanderlin, Peyton Sandoval, Zach Simpson, Matt Sisk, Pat	2-1 0-2 1-1 3-0 1-0	6.08 3.45 5.30 1.80 4.50	3 6 8 3	5 5 0	0 1 0	0	35.0 6.0	25 5	9 4	7 3	1 0	13 7 1	23 2
Prendiz, Jordan Probst, Ben Ragan, Mitch Ritter, Shane Sanderlin, Peyton Sandoval, Zach Simpson, Matt Sisk, Pat Smerz, Brett	2-1 0-2 1-1 3-0 1-0 0-0 0-0	6.08 3.45 5.30 1.80 4.50 13.50 4.50 4.50	3 6 8 3	5 5 0	0 1 0 0	0 0 0	35.0 6.0 0.2	25 5 0	9 4 1 1	7 3 1 1	1 0 0	13 7 1 2 2 2	23 2 0 3 3
Prendiz, Jordan Probst, Ben Ragan, Mitch Ritter, Shane Sanderlin, Peyton Sandoval, Zach Simpson, Matt Sisk, Pat Smerz, Brett Stutzman, Braden	2-1 0-2 1-1 3-0 1-0 0-0 0-0 0-0	6.08 3.45 5.30 1.80 4.50 13.50 4.50 4.50 54.00	3 6 8 3 1 1 1	5 5 0 0 0 0	0 1 0 0 0	0 0 0 0 0	35.0 6.0 0.2 2.0 2.0 0.1	25 5 0 4 2	9 4 1 1 1 2	7 3 1 1 1 2	1 0 0 0 0	13 7 1 2 2 2 2	23 2 0 3 3
Prendiz, Jordan Probst, Ben Ragan, Mitch Ritter, Shane Sanderlin, Peyton Sandoval, Zach Simpson, Matt Sisk, Pat Smerz, Brett Stutzman, Braden Tellache, Nico	2-1 0-2 1-1 3-0 1-0 0-0 0-0 0-0 1-0	6.08 3.45 5.30 1.80 4.50 13.50 4.50 4.50 54.00 3.75	3 6 8 3 1 1 1 1 15	5 0 0 0 0	0 1 0 0 0 0 0	0 0 0 0 0 0	35.0 6.0 0.2 2.0 2.0 0.1 24.0	25 5 0 4 2 1 29	9 4 1 1 1 2 11	7 3 1 1 1 2 10	1 0 0 0 0 0 0	13 7 1 2 2 2 2 2 2	23 2 0 3 3 0 22
Prendiz, Jordan Probst, Ben Ragan, Mitch Ritter, Shane Sanderlin, Peyton Sandoval, Zach Simpson, Matt Sisk, Pat Smerz, Brett Stutzman, Braden Tellache, Nico Thomas, Nate	2-1 0-2 1-1 3-0 1-0 0-0 0-0 0-0 1-0	6.08 3.45 5.30 1.80 4.50 13.50 4.50 4.50 54.00 3.75 0.00	3 6 8 3 1 1 1 1 15 7	5 0 0 0 0 0	0 1 0 0 0 0 0	0 0 0 0 0 0 1 2	35.0 6.0 0.2 2.0 2.0 0.1 24.0 8.0	25 5 0 4 2 1 29 2	9 4 1 1 2 11 0	7 3 1 1 1 2 10 0	1 0 0 0 0 0 0 2	13 7 1 2 2 2 2 2 10 3	23 2 0 3 3 0 22 10
Prendiz, Jordan Probst, Ben Ragan, Mitch Ritter, Shane Sanderlin, Peyton Sandoval, Zach Simpson, Matt Sisk, Pat Smerz, Brett Stutzman, Braden Tellache, Nico Thomas, Nate Voss, Jacob	2-1 0-2 1-1 3-0 1-0 0-0 0-0 0-0 1-0 1-0	6.08 3.45 5.30 1.80 4.50 13.50 4.50 4.50 54.00 3.75 0.00	3 6 8 3 1 1 1 15 7	5 5 0 0 0 0 0 0	0 1 0 0 0 0 0 0	0 0 0 0 0 0 1 2	35.0 6.0 0.2 2.0 2.0 0.1 24.0 8.0 6.1	25 5 0 4 2 1 29 2	9 4 1 1 2 11 0	7 3 1 1 1 2 10 0	1 0 0 0 0 0 0 2 0	13 7 1 2 2 2 2 2 10 3	23 2 0 3 3 0 22 10
Mierzwa, Jon Prendiz, Jordan Probst, Ben Ragan, Mitch Ritter, Shane Sanderlin, Peyton Sandoval, Zach Simpson, Matt Sisk, Pat Stutzman, Braden Tellache, Nico Thomas, Nate Voss, Jacob Wagner, Austin Young, Jon	2-1 0-2 1-1 3-0 1-0 0-0 0-0 0-0 1-0	6.08 3.45 5.30 1.80 4.50 13.50 4.50 4.50 54.00 3.75 0.00	3 6 8 3 1 1 1 1 15 7	5 0 0 0 0 0	0 1 0 0 0 0 0	0 0 0 0 0 0 1 2	35.0 6.0 0.2 2.0 2.0 0.1 24.0 8.0	25 5 0 4 2 1 29 2	9 4 1 1 2 11 0	7 3 1 1 1 2 10 0	1 0 0 0 0 0 0 2	13 7 1 2 2 2 2 2 10 3	23 2 0 3 3 0 22 10

Bartels, Carson   15	2017	DOCK	SPIDE	RS -	38-34	1 (16-2	20   2	2-14)	- T-4	<sup>th</sup> SOU	TH, 1	4.0 GI	В	
Brathmatis, Collin	BATTING	G	AB		Н	2B	3B	HR	RBI	SB	ВВ	K	AVG	OPS
Beauluck, Andrew	Bartels, Carson	15	46	7	8	1	0	0	5	4	3	9	.174	.465
Bullock, Andrew   55   205   40   66   17   0   7   44   1   23   38   322   904	Braithwaite, Collin	12	42	8	15	3	0	0	5	1	5	7	.357	.889
Constrainte, Richard   7	Breaux, Joe	34	120	18	30	5	0	1	18	5	14	28	.250	.662
Edwards, K.V.	Bullock, Andrew	55	205	40	66	17	-		44			38	.322	
Edwards, K.V.   30														
Feliz, Eric 16 6 62 6 13 2 2 0 0 0 7 2 2 2 13 20 0 .75														
Fortest   Nick   54   202   32   59   12   1   2   34   4   12   12   292   745														
Bilgenbach, Eric   54														
Seecks, Aaron	,													
Resterson, Zack														
Lewis, AJ   S5														
Luevano, Thomas														
Lund, Chris   56														
Margieri, Luke														
Martin, Mark         4         14         2         3         0         0         0         1         1         0         5         214         481           Neel, Colton         23         67         12         22         1         3         0         5         2         6         9         328         816           Ridiout, Collin         49         164         26         39         6         1         1         18         3         18         22         28         8.62           Romehaum, Alex         18         52         4         9         2         0         0         1         0         2         18         173         430           Summerhaus, Caleb         16         55         11         14         2         0         5         24         1         11         1         0         2         18         173         430           Summerhaus, Caleb         16         55         11         1         2         0         0         1         1         1         1         2         0         2         4         306         868         8         8         1         2														
Neel, Colton	•									-				
Ridout, Collin														
Ronnehaum, Alex   18														
Santana, Jason 13 49 5 13 2 0 1 111 0 1 1 11 265 656 Summerhays, Caleb 16 55 11 14 2 0 5 5 24 1 12 15 255 968 Wills, Cory 12 42 11 11 1 1 2 0 4 2 5 9 262 721 Wulff, Brandon 47 169 35 51 11 2 9 29 29 5 22 40 302 975 TEAM TOTALS 72 2460 426 668 128 19 46 369 71 277 521 272 .753 PITCHING WL ERA 6 68 CS SV IP H R R ER HR BB K BAKET, ITISTAN 0-0 6.00 6 5 0 0 240 31 19 16 3 17 18 Barton, Jacob 2-3 513 8 5 0 0 221 25 18 15 0 11 22 Bock, Jordan 0-1 6.59 16 2 0 0 271 37 23 20 4 11 14 14 Bryant, Zach 0-0 2.89 5 0 0 0 271 37 23 20 4 11 14 14 Bryant, Zach 0-0 2.89 5 0 0 0 362 33 21 15 2 28 29 Connolly, Ryan 3-3 540 12 10 0 0 362 33 21 15 2 28 29 Connolly, Ryan 3-3 540 12 10 0 0 362 33 21 15 2 28 29 Connolly, Ryan 3-3 540 12 10 0 0 481 40 40 41 30 8 31 7 6 0 61 52 6 61 61 61 61 61 61 61 61 61 61 61 61 6														
Summerhays, Caleb   16   55   11   14   2   0   5   24   1   12   15   255   969   Veillon, Drynn   17   62   10   19   4   1   2   7   7   6   24   306   868   Wills, Cory   12   42   11   11   1   2   0   4   2   5   9   262   721   Wulff, Brandon   47   169   35   51   11   2   9   29   5   22   40   302   975   TEAM TOTALS   72   2460   426   668   128   19   46   369   71   277   521   272   753   PITCHING   W-L   ERA   6   68   68   68   68   68   68   68					-		-	-		-				
Veillon, Orynn			55						24					
Wills, Cory   12	* '													
Woulff, Brandon														
PITCHING   W-L   ERA   G   GS   CG   SV   IP   H   R   ER   HR   BB   K   Baker, Tristan   O-O   6.00   6   5   0   0   24.0   31   19   16   3   17   18   Barton, Jacob   2-3   5.13   8   5   0   0   26.1   25   18   15   0   11   22   Bock, Jordan   O-1   6.59   16   2   0   0   27.1   37   23   20   4   11   14   Harton, Jacob   2-3   5.13   8   5   0   0   0   27.1   37   23   20   4   11   14   Harton, Jacob   2-3   5.13   8   5   0   0   0   27.1   37   23   20   4   11   14   Harton, Jacob   2-3   2-			169	35	51	11	2	9	29	5	22	40	.302	
Baker, Tristan         0-0         6.00         6         5         0         0         24.0         31         19         16         3         17         18           Barton, Jacob         2-3         513         8         5         0         0         261         25         18         15         0         11         22           Bock, Jordan         0-1         6.59         16         2         0         0         271         37         23         20         4         11         14           Bryant, Zach         0-0         2.89         5         0         0         0         9.1         9         3         3         0         4         9           Collins, Jack         4-1         3.68         13         7         0         0         36.2         33         21         15         2         28         29           Connolly, Ryan         3-3         5.40         12         10         0         0         48.1         46         33         29         1         35         51           Dubow, Brad         1-0         4.69         12         10         0         1         40.1	TEAM TOTALS	72	2460	426	668	128	19	46	369	71	277	521	.272	.753
Barton, Jacob         2-3         5.13         8         5         0         0         26.1         25         18         15         0         11         22           Bock, Jordan         0-1         6.59         16         2         0         0         27.1         37         23         20         4         11         14           Bryant, Zach         0-0         2.89         5         0         0         0         91         9         3         3         0         4         9           Collins, Jack         4-1         3.68         13         7         0         0         36.2         33         21         15         2         28         29           Connolly, Ryan         3-3         5.40         12         10         0         0         48.1         46         33         29         1         35         51           Dubow, Brad         1-0         4.76         3         1         0         0         5.2         5         3         3         0         21         40         40         40         41         30         21         1         5         5         1         3         <	PITCHING	W-L	ERA	G	GS	CG	SV	IP	Н	R	ER	HR	ВВ	K
Bock, Jordan   O-1   6.59   16   2   0   0   271   37   23   20   4   11   14	Baker, Tristan		6.00											
Bryant, Zach														
Collins, Jack         4-1         3.68         13         7         0         0         362         33         21         15         2         28         29           Connolly, Ryan         3-3         5.40         12         10         0         0         481         46         33         29         1         35         51           Dubow, Brad         1-0         4.69         12         10         0         0         5.2         5         3         3         0         3         9           Eck, Adam         3-2         4.69         12         10         0         1         40.1         41         30         21         1         5         2           Glad, Houston         3-0         13.8         8         0         0         3         13.0         11         3         2         1         5         10           Hopman, Tyler         2-2         6.75         5         3         0         0         18.2         26         20         14         1         7         6           Hopman, Tyler         2-2         6.75         5         3         0         0         56.1         54 </td <td></td> <td></td> <td></td> <td></td> <td></td> <td>-</td> <td></td> <td></td> <td></td> <td></td> <td></td> <td></td> <td></td> <td></td>						-								
Connolly, Ryan         3-3         5.40         12         10         0         48.1         46         33         2.9         1         35         51           Dubow, Brad         1-0         4.76         3         1         0         0         5.2         5         3         3         0         3         9           Eck, Adam         3-2         4.69         12         10         0         1         40.1         41         30         21         1         35         44           Felger, Dion         0-0         23.63         3         0         0         0         2.2         6         7         7         1         5         2           Glad, Houston         3-0         13.8         8         0         0         18.2         26         20         14         1         7         6           Huckaby, Kyle         2-6         3.83         17         3         0         0         56.1         54         32         24         2         17         51           Jones, Tyler         0-0         7.27         3         1         0         0         8.2         16         7         7 <td></td> <td></td> <td></td> <td>-</td> <td></td> <td>-</td> <td>-</td> <td></td> <td>-</td> <td></td> <td></td> <td>-</td> <td></td> <td>-</td>				-		-	-		-			-		-
Dubow, Brad         1-0         4.76         3         1         0         5.2         5         3         3         0         3         9           Eck, Adam         3-2         4.69         12         10         0         1         401         41         30         21         1         35         44           Felger, Dion         0-0         23.63         3         0         0         0         2.2         6         7         7         1         5         2           Glad, Houston         3-0         1.38         8         0         0         3         13.0         11         3         2         1         5         10           Hopman, Tyler         2-2         6.75         5         3         0         0         18.2         26         20         14         1         7         6         6         Huckaty, Kyle         2-6         3.83         17         3         0         0         18.2         26         20         14         1         7         6         1         9         49           Johnson, Connor         3-1         1.36         12         4         0         3														
Eck, Adam         3-2         4.69         12         10         0         1         40.1         41         30         21         1         35         44           Felger, Dion         0-0         23.63         3         0         0         0         2.2         6         7         7         7         1         5         2           Glad, Houston         3-0         1.38         8         0         0         3         13.0         11         3         2         1         5         10           Huckaby, Kyle         2-6         6.75         5         3         0         0         56.1         54         32         24         2         17         51           Johnson, Connor         3-1         1.36         12         4         0         3         39.2         25         7         6         1         9         49           Jones, Tyler         0-0         7.27         3         1         0         0         8.2         16         7         7         0         7         6           Kay, Gunnar         3-1         3.42         15         3         0         0         52.2														
Felger, Dion         0-0         23.63         3         0         0         0         2.2         6         7         7         1         5         2           Glad, Houston         3-0         1.38         8         0         0         3         13.0         11         3         2         1         5         10           Hopman, Tyler         2-2         6.75         5         3         0         0         18.2         26         20         14         1         7         6           Huckaby, Kyle         2-6         3.83         17         3         0         0         56.1         54         32         24         2         17         51           Johnson, Connor         3-1         1.36         12         4         0         3         39.2         25         7         6         1         9         49           Jones, Tyler         0-0         7.27         3         1         0         0         8.2         16         7         7         0         7         6           Kay, Gunnar         3-1         3.42         15         3         0         0         52.2         50						-			-			-		
Glad, Houston 3-0 1.38 8 0 0 0 3 13.0 11 3 2 1 5 10 Hopman, Tyler 2-2 6.75 5 3 0 0 18.2 26 20 14 1 7 6 6 Huckaby, Kyle 2-6 3.83 17 3 0 0 56.1 54 32 24 2 17 51 Johnson, Connor 3-1 1.36 12 4 0 3 39.2 25 7 6 1 9 49 Jones, Tyler 0-0 7.27 3 1 0 0 52.2 50 26 20 2 2 33 44 Kesterson, Zack 5-6 3.79 17 6 1 0 59.1 52 34 25 4 21 45 Kinney, Ian 2-0 2.38 6 1 0 0 59.1 52 34 25 4 21 45 7 Kostyshock, Jake 0-0 2.70 3 2 0 0 11.1 9 6 3 1 5 7 Kostyshock, Jake 0-0 2.70 3 2 0 0 0 10.0 7 8 3 0 0 7 6 6 1 0 0 0 1 11.1 9 6 3 1 5 7 Kostyshock, Jake 0-0 2.70 3 2 0 0 0 10.0 7 8 3 0 0 7 6 6 1 0 0 0 1 1 28.2 22 9 7 0 8 46 Neel, Colton 0-1 1.20 8 0 0 0 3 15.0 14 2 2 0 0 8 22 Nehring, Brady 0-0 7.88 6 0 0 0 0 8.0 12 7 7 7 0 4 2 2 Nehring, Brady 0-0 7.88 6 0 0 0 0 8.0 12 7 7 7 0 4 2 2 Nehring, Brady 0-0 2.25 4 0 0 0 0 4.0 7 13 2 0 0 11 17 Pascoe, Mike 0-1 1.29 11 0 0 1 14.0 7 13 2 0 0 11 17 Pascoe, Mike 0-1 1.29 11 0 0 1 14.0 7 13 2 0 0 11 17 Powers, Mike 0-1 3.55 5 0 0 0 0 4.2 5 4 4 4 2 3 3 3 Purus, Taylor 0-2 12.54 11 3 0 0 18.2 26 26 26 26 26 4 16 18 Richey, Matthew 0-1 3.65 5 0 0 0 0 121 14 10 5 0 6 11 Roth, Jake 0-0 0.00 3 0 0 121 14 10 5 0 0 6 11 Roth, Jake 0-0 0.00 3 0 0 121 14 10 5 5 0 6 11 Roth, Jake 0-0 0.00 0 0 121 14 10 5 5 0 6 11 Roth, Jake 0-0 0.00 0 121 14 10 5 5 0 6 11 Roth, Jake 0-0 0.00 0 0 121 14 10 5 5 0 6 11 Roth, Jake 0-0 0.00 0 0 121 14 10 5 5 0 6 11 Roth, Jake 0-0 0.00 0 0 121 14 10 5 5 0 6 11 Roth, Jake 0-0 0.00 0 0 121 14 10 5 5 0 6 11 Roth, Jake 0-0 0.00 0 0 121 14 10 5 5 0 6 11 Roth, Jake 0-0 0.00 0 0 121 14 10 5 5 0 6 11 Roth, Jake 0-0 0.00 0 0 121 14 10 5 5 0 6 11 Roth, Jake 0-0 0.00 0 0 121 14 10 5 5 0 6 11 Roth, Jake 0-0 0.00 0 0 0 121 14 10 5 5 0 6 11 Roth, Jake 0-0 0.00 0 0 0 121 14 10 5 5 0 6 11 Roth, Jake 0-0 0.00 0 0 0 121 14 10 5 5 0 6 11 Roth, Jake 0-0 0.00 0 0 0 121 14 10 5 5 0 6 11 Roth, Jake 0-0 0.00 0 0 0 121 14 10 5 5 0 6 11 Roth, Jake 0-0 0.00 0 0 0 121 14 10 5 5 0 6 11 Roth, Jake 0-0 0.00 0 0 0 121 14 10 5 5 0 6 11 Roth, Jake 0-0 0.00 0 0 0 121 14 10 5 5 0 6 11 Roth, Jake 0-0 0.00 0 0 0 0 121 14 10 5														
Hopman, Tyler	•													
Huckaby, Kyle         2-6         3.83         17         3         0         561         54         32         24         2         17         51           Johnson, Connor         3-1         1.36         12         4         0         3         39.2         25         7         6         1         9         49           Jones, Tyler         0-0         7.27         3         1         0         0         8.2         16         7         7         0         7         6           Kay, Gunnar         3-1         3.42         15         3         0         0         52.2         50         26         20         2         23         44           Kesterson, Zack         5-6         3.79         17         6         1         0         59.1         52         34         25         4         21         45           Kinney, Ian         2-0         2.38         6         1         0         0         11.1         9         6         3         1         5         7         6         1         0         0         10.0         7         8         3         0         7         6														
Johnson, Connor   January   Johnson, Connor   January														
Jones, Tyler														
Kay, Guinar         3-1         3.42         15         3         0         0         52.2         50         26         20         2         23         44           Kesterson, Zack         5-6         3.79         17         6         1         0         59.1         52         34         25         4         21         45           Kinney, Ian         2-0         2.38         6         1         0         0         11.1         9         6         3         1         5         7         6           Kostyshock, Jake         0-0         2.70         3         2         0         0         10.0         7         8         3         0         7         6           Luevano, Thomas         1-0         4.50         5         0         0         0         1.0         4         2         2         0         5         4           Mierzwa, Jon         2-1         1.20         8         0         0         1         28.2         2         9         7         0         8         46           Neel, Colton         0-1         1.20         8         0         0         3         15.0														
Kesterson, Zack         5-6         3.79         17         6         1         0         59.1         52         34         25         4         21         45           Kinney, Ian         2-0         2.38         6         1         0         0         11.1         9         6         3         1         5         7           Kostyshock, Jake         0-0         2.70         3         2         0         0         10.0         7         8         3         0         7         6           Luevano, Thomas         1-0         4.50         5         0         0         0         4.0         4         2         2         0         5         4           Mierzwa, Jon         2-1         2.20         7         6         0         1         28.2         22         9         7         0         8         46           Neel, Colton         0-1         1.20         8         0         0         3         15.0         14         2         2         0         8         22           Nehring, Brady         0-0         7.88         6         0         0         0         8.0         12														
Kinney, Ian         2-0         2.38         6         1         0         0         11.1         9         6         3         1         5         7           Kostyshock, Jake         0-0         2.70         3         2         0         0         10.0         7         8         3         0         7         6           Luevano, Thomas         1-0         4.50         5         0         0         0         4.0         4         2         2         0         5         4           Mierzwa, Jon         2-1         2.20         7         6         0         1         28.2         22         9         7         0         8         46           Neel, Colton         0-1         1.20         8         0         0         3         15.0         14         2         2         0         8         22           Nehring, Brady         0-0         7.88         6         0         0         0         8.0         12         7         7         0         4         2         2         0         8         22           Verigilly, Ryan         0-0         2.25         4         0         <					-	-	-					-		
Kostyshock, Jake         0-0         2.70         3         2         0         0         10.0         7         8         3         0         7         6           Luevano, Thomas         1-0         4,50         5         0         0         0         4.0         4         2         2         0         5         4           Mierzwa, Jon         2-1         2,20         7         6         0         1         28.2         22         9         7         0         8         46           Meloring, Brady         0-0         7,88         6         0         0         0         8.0         12         7         7         0         4         2           Veribility, Ryan         0-0         2,25         4         0         0         0         8.0         12         7         7         0         4         2           Pascoe, Mike         0-1         1,29         11         0         0         1         14.0         7         13         2         0         11         17           Powers, Mike         1-0         7.71         3         0         0         0         4.2         5														
Luevano, Thomas         1-0         4.50         5         0         0         4.0         4         2         2         0         5         4           Mierzwa, Jon         2-1         2.20         7         6         0         1         28.2         22         9         7         0         8         46           Neel, Colton         0-1         1.20         8         0         0         3         15.0         14         2         2         0         8         22           Nehring, Brady         0-0         788         6         0         0         0         8.0         12         7         7         0         8         22           Nehring, Brady         0-0         2.25         4         0         0         0         4.0         7         1         1         0         3         5           Pascoe, Mike         0-1         1.29         11         0         0         1         14.0         7         13         2         0         11         17           Powers, Mike         1-0         7.71         3         0         0         4.2         5         4         4         <														
Mierzwa, Jon         2-1         2.20         7         6         0         1         28.2         22         9         7         0         8         46           Neel, Colton         0-1         1.20         8         0         0         3         15.0         14         2         2         0         8         22           Nehring, Brady         0-0         7.88         6         0         0         0         12         7         7         0         4         2           O'Reilly, Ryan         0-0         2.25         4         0         0         4.0         7         1         1         0         3         5           Pascoe, Mike         0-1         1.29         11         0         0         1         14.0         7         13         2         0         11         17           Powers, Mike         1-0         7.71         3         0         0         0         4.2         5         4         4         2         3         3         3           Purus, Taylor         0-2         12.54         11         3         0         0         0         12.1         14         <														
Nehring, Brady         0-0         7.88         6         0         0         8.0         12         7         7         0         4         2           O'Reilly, Ryan         0-0         2.25         4         0         0         0         4.0         7         1         1         0         3         5           Pascoe, Mike         0-1         1.29         11         0         0         1         14.0         7         13         2         0         11         17           Powers, Mike         1-0         7.71         3         0         0         0         4.2         5         4         4         2         3         3           Purus, Taylor         0-2         12.54         11         3         0         0         18.2         26         26         26         4         16         18         18           Richey, Matthew         0-1         3.65         5         0         0         12.1         14         10         5         0         6         11           Roehn, Jake         0-0         0.00         3         0         0         2         3.0         3         0		2-1	2.20	7	6	0	1	28.2	22	9	7	0	8	46
0'Reilly, Ryan         0-0         2.25         4         0         0         4.0         7         1         1         0         3         5           Pascoe, Mike         0-1         129         11         0         0         1         14.0         7         13         2         0         11         17           Powers, Mike         1-0         7.71         3         0         0         0         4.2         5         4         4         2         3         3           Purus, Taylor         0-2         12.54         11         3         0         0         18.2         26         26         26         4         16         18           Richey, Matthew         0-1         3.65         5         0         0         121         14         10         5         0         6         11           Roehn, Jake         0-0         0.00         3         0         0         2         3.0         3         0         0         0         12         3         0         0         0         1         5         0         0         1         5         0         0         1         5	Neel, Colton	0-1	1.20	8	0	0	3	15.0	14	2	2	0	8	22
O'Reilly, Ryan         0-0         2.25         4         0         0         4.0         7         1         1         0         3         5           Pascoe, Mike         0-1         129         11         0         0         1         14.0         7         13         2         0         11         17           Powers, Mike         1-0         7.71         3         0         0         0         4.2         5         4         4         2         3         3           Purus, Taylor         0-2         12.54         11         3         0         0         18.2         26         26         26         4         16         18           Richey, Matthew         0-1         3.65         5         0         0         121         14         10         5         0         6         11           Roehn, Jake         0-0         0.00         2         3.0         3         0         0         0         3         0         0         0         0         0         0         0         0         0         0         0         0         0         0         0         0         0		0-0	7.88	6	0	0	0		12	7	7	0		2
Powers, Mike         1-0         7.71         3         0         0         0         4.2         5         4         4         2         3         3           Purus, Taylor         0-2         12.54         11         3         0         0         18.2         26         26         26         26         4         16         18           Richey, Matthew         0-1         3.65         5         5         0         0         0         12.1         14         10         5         0         6         11           Roehn, Jake         0-0         0.00         3         0         0         2         3.0         3         0         0         0         1         5		0-0	2.25	4	0	0	0	4.0	7	1	1	0	3	5
Purus, Taylor         0-2         12.54         11         3         0         0         18.2         26         26         26         4         16         18           Richey, Matthew         0-1         3.65         5         0         0         0         12.1         14         10         5         0         6         11           Roehn, Jake         0-0         0.00         3         0         0         2         3.0         3         0         0         0         1         5	Pascoe, Mike	0-1	1.29	11	0	0	1	14.0	7	13	2	0	11	17
Richey, Matthew 0-1 3.65 5 0 0 0 12.1 14 10 5 0 6 11 Roehn, Jake 0-0 0.00 3 0 0 2 3.0 3 0 0 0 1 5	Powers, Mike	1-0	7.71	3	0	0	0	4.2	5	4	4	2	3	3
Roehn, Jake 0-0 0.00 3 0 0 2 3.0 3 0 0 0 1 5	Purus, Taylor	0-2	12.54	11	3	0	0	18.2	26	26	26	4	16	18
	Richey, Matthew	0-1	3.65	5	0	0	0	12.1	14	10	5	0	6	11
Yearego, Dominic 1-2 6.27 10 0 0 3 18.2 29 15 13 2 5 19		0-0	0.00					3.0						
	Yearego, Dominic													
TEAM TOTALS 38-34 4.37 72 72 1 17 621.1 626 389 302 32 320 574	TEAM TOTALS	38-34	4.37	72	72	1	17	621.1	626	389	302	32	320	574

**HISTORY & RECORDS** 


#### 2021 PLAYOFFS



# GREAT LAKES Sub-Division Series

# Madison Mallards over Fond du Lac 2-0

GAME 1	1	2	3	4	5	6	7	8	9	R	Н	Ε
FDL	0	0	0	0	0	0	0	0	0	0	3	1
MAD	3	0	0	1	1	0	0	0	Χ	5	6	0
		W: Elio	t Turnqu	ist L:	Connor	McKeni	na   Ti	me: 2:	19 Atte	ndance	: 619	
GAME 2	1	2	3	4	5	6	7	8	9	R	Н	Е
GAME 2 MAD	1	<b>2</b>	<b>3</b>	<b>4</b>	<b>5</b>	<b>6</b>	7	<b>8</b>	<b>9</b>	R 4	<b>H</b> 5	<u>Е</u>
	1 1 0	2 0	<b>3</b> 0 0	<b>4</b> 0 0	<b>5</b> 0 0	6 1 0	<b>7</b> 0 1	<b>8</b> 0 0	<b>9</b> 0 0	<b>R</b> 4	<b>H</b> 5 11	1 2



# 2020 PLAYOFFS (WI-IL POD CHAMPIONS)



# **WISCONSIN-ILLINOIS POD Championship**

# Fond du Lac over La Crosse Loggers 1-0

	1	2	3	4	5	6	7	8	9	R	Н	Ε	
LAC						0							
FDL	0	0	3	3	2	1	0	5	Χ	14	15	2	
		W: Evan	Sankev	L: Za	ch Pror	nschinske	l Ti	me: 3:29	Atte	ndance:	530		

# FOID DU LAC DOCK SPIDERS

# **WISCONSIN-ILLINOIS POD Semifinals**

# Fond du Lac over Green Bay Booyah 1-0

	1	2	3	4	5	6	7	8	9	R	Н	Ε	
GB	0	1	1	0	2	0	0	0	0	4	6	3	
FDL	0	1	0	2	0	0	4	2	Χ	9	7	1	
		W: R	yan Rob	inson	L: Jack	Sauser	Time	: 3:04	Attend	dance: 4	79		





# 2018 PLAYOFFS (NWL CHAMPIONS) SUMMER COLLEGIATE WORLD SERIES

		1-00	1										
DOCK SPIDE	RS Y		Fon	d du l	ac c	ver Du	luth H	uski	es 2-1				
-	-												
GAME 1	1	2	3	4	5	6	7	8	9	R	Н	Ε	
DUL	0	0	0	0	0	0	0	0	0	0	3	0	
FDL	0	0	0	0	3	0	0	0	Χ	3	5	0	
		W: Co	onnor Co	ook L:	Troy	Newell	Time:	2:22	Attend	ance: 78	9		
					•								
GAME 2	1	2	3	4	5	6	7	8	9	R	Н	Ε	
FDL	0	1	0	0	0	0	0	0	0	1	5	2	
DUL	0	2	5	0	1	0	0	0	Χ	8	9	0	
		W: Jack	Corbell	L: Jaco	b Ko	styshock	(   Tin	ne: 3:0	1 Atte	dance:	1079		
GAME 3	1	2	3	4	5	6	7	8	9	R	Н	E	
FDL	0	0	0	1	0	1	2	0	0	4	6	2	
DUL	0	0	0	2	0	1	0	0	0	3	10	1	
	W: Jo	n Young	L: Kier	an Shaw	SI	/: Michae	l Hope	Tim	e: 3:12	Attenda	nce: 14	164	

# FORD DU LACE GROWLERS CONTROL OF THE PROPERTY OF THE PROPERTY

# **GREAT LAKES** Divisional Championship

# Fond du Lac over Kalamazoo Growlers 1-0

	1	2	3	4	5	6	7	8	9	R	Н	E
FDL				0								
KZ0	0	0	1	0	0	0	0	0	0	1	5	0
				Brennan Co								





# **GREAT LAKES** Sub-Division Series

#### Fond du Lac over Madison Mallards 1-0

	1	2	3	4	5	6	7	8	9	R	Н	Ε	
FDL		3	0			7						0	
MAD	0	0	0	1	3	0	1	0	0	5	9	4	
						O'Connor							



#### 2022 NORTHWOODS LEAGUE



#### **GREAT LAKES DIVISION**

- East Division -Battle Creek Battle Jacks Kalamazoo Growlers Kenosha Kingfish Kokomo Jackrabbits Rockford Rivets Traverse City Pit Spitters - West Division -Fond du Lac Dock Spiders Green Bay Rockers Madison Mallards Lakeshore Chinooks Wausau Woodchucks Wisconsin Rapids Rafters

#### **GREAT PLAINS DIVISION**

- East Division -Duluth Huskies Eau Claire Express La Crosse Loggers Minnesota Mud Puppies\* Thunder Bay Border Cats^ Waterloo Bucks - West Division -Bismarck Larks Mankato MoonDogs Rochester Honkers St. Cloud Rox Willmar Stingers

\* Minnesota will operate as a traveling team for 2022 ^ Thunder Bay will not operate in 2022

#### 2022 GREAT LAKES DIVISION MILEAGE CHART

	BC	FDL	GB	KAL	KEN	KOK	LAK	MAD	RFD	TC	WAU	WIR
<b>Battle Creek</b>		328	376	27	233	178	282	327	253	181	449	415
Fond du Lac	328		57	306	107	320	55	76	136	465	125	103
Green Bay	376	57		355	152	362	97	140	191	350	103	98
Kalamazoo	27	306	355		211	176	253	292	231	184	439	393
Kenosha	233	107	152	211		226	61	113	69	371	226	205
Kokomo	178	320	362	176	226		270	311	245	333	445	406
Lakeshore	282	55	97	253	61	270		89	108	420	175	153
Madison	327	76	140	292	113	311	89		68	456	143	108
Rockford	252	136	191	231	69	245	108	68		390	201	167
Traverse City	181	465	350	184	371	333	420	456	390		437	484
Wausau	449	125	103	439	226	445	175	143	201	437		49
Wis. Rapids	415	103	98	393	205	406	153	108	167	484	49	

#### NORTHWOODS LEAGUE CHAMPIONS

2021	Traverse City Pit Spitters	2013	Madison Mallards	2003	Wisconsin Woodchucks
2020	Fond du Lac Dock Spiders	2012	La Crosse Loggers	2002	Waterloo Bucks
2020	Kalamazoo Mac Daddies	2011	Battle Creek Bombers	2001	Wisconsin Woodchucks
2020	Bismarck Larks	2010	Eau Claire Express	2000	St. Cloud River Bats
2019	Traverse City Pit Spitters	2009	Rochester Honkers	1999	Rochester Honkers
2018	Fond du Lac Dock Spiders	2008	Thunder Bay Border Cats	1998	St. Cloud River Bats
2017	St. Cloud Rox	2007	St. Cloud River Bats	1997	Rochester Honkers
2016	Wisconsin Rapids Rafters	2006	Rochester Honkers	1996	Waterloo Bucks
2015	Kenosha Kingfish	2005	Thunder Bay Border Cats	1995	Kenosha Kroakers
2014	Lakeshore Chinooks	2004	Madison Mallards	1994	Rochester Honkers

**HISTORY & RECORDS** 



# **Battle Creek BATTLE JACKS**

**ESTABLISHED** 

CHAMPIONSHIPS

2007

2011

#### 189 Bridge St, Battle Creek, MI

Phone: (269) 962-0735 battlejacksbaseball.com @BCBattleJacks

#### **TEAM INFORMATION**

•	
	LF - 322, CF - 402, RF - 333
2021 Playoffs	. 27-45 (13-21   14-24), 5th Great Lakes East, 18.0 GB 
Owner	Prion Colony

#### 2022 MATCHUPS

6/16	5:35 @ Battle Creek
6/17	12:35 @ Battle Creek
8/1	6:35 @ Fond du Lac
8/3	6:35 @ Fond du Lac



# **FIELD MANAGER**

Caleb Lang	1st Season
Career Record/Playoff App	0-0 / N/A
Assistant Coach	
Pitching Coach	Mark Hernandez (1st)

#### 2021 HEAD-TO-HEAD RESULTS

DID NOT PLAY

Year	Total
2021	
2020	
2019	3-1
2018	5-3
2017	5-3
Overall	13-7
	(.650)







# **Green Bay ROCKERS**

**ESTABLISHED** 

CHAMPIONSHIPS

2007

#### 2231 Holmgren Way, Green Bay, WI

Phone: (920) 497-7225 greenbayrockers.com @abrockers

#### **TEAM INFORMATION**

Capacity	Capital Credit Union Park (o. 2019) 3,359 LF - 338, CF - 415, RF - 282
2021 Playoffs	12-25), 6th Great Lakes West, 19.0 GB 
	Mark Skogen John Fanta

#### 2022 MATCHUPS

6/1	6:35 @ Green Bay
	11:35 @ Fond du lac
6/8	6:35 @ Fond du lac
6/9	6:35 @ Fond du lac
6/27	6:35 @ Green Bay
6/28	6:35 @ Fond du lac
7/25	6:35 @ Fond du lac
7/26	6:35 @ Green Bay
7/28	6:35 @ Green Bay
7/29	6:35 @ Green Bay
8/4	6:35 @ Green Bay
8/5	6:35 @ Fond du Lac



#### FIELD MANAGER

Chris Krepline	1st Season
Career Record/Playoff App	0-0 / N/A
Pitching Coach	Pete Horner (1st)
Hitting/3rd Base Coach	Cody Hartman (1st)
Assistant /1st Dose Cooch	Calla Dannar (1at)

# 2021 HEAD-TO-HEAD RESULTS (DOCK SPIDERS WIN 7-5)

Date	Site	W/L	Score	Date	Site	W/L	Score	Date	Site	W/L	Score
5/31	FDL	W	13-3	6/17	GB	L	5-1	7/17	GB	W	3-2
6/1	GB	W	10-3	6/18	FDL	W	12-6	7/18	FDL	L	4-1
6/4	FDL	W	15-7	7/12	GB	L	4-2	8/8	GB	W	7-2
6/5	GB	L	5-4	7/13	FDL	W	7-6	8/8	FDL	L	3-2

Year	Total
2021	7-5
2020	8-4
2019	5-7
2018	7-1
2017	6-2
Overall	33-19
	(.634)





# Lakeshore CHINOOKS

**ESTABLISHED** 

CHAMPIONSHIPS

2012

2014

N83W13280 Leon Road, Menomonee Falls, WI

Phone: (262) 618-4659 lakeshorechinooks.com @LS\_Chinooks

#### **TEAM INFORMATION**

******
Kapco Park (o. 2012) 3,000 LF - 317, CF - 404, RF - 319
. 31-39 (16-18   15-21), 5th Great Lakes West, 12.0 GB 

#### 2022 MATCHUPS

	1:05 @ Fond du Lac
6/6	6:35 @ Lakeshore
6/10	6:35 @ Lakeshore
6/11	6:35 @ Lakeshore
6/17	6:35 @ Fond du Lac
6/18	6:35 @ Lakeshore
7/8	6:35 @ Lakeshore
7/9	6:35 @ Fond du Lac
7/14	6:35 @ Lakeshore
7/15	6:35 @ Fond du Lac
8/10	6:35 @ Fond du Lac
8/11	6:35 @ Fond du Lac



# FIELD MANAGER

Travis Akre	4th Season				
Career Record/Playoff App	91-121 (.429) / None				
Assistant Coach	Trevor Cho (1st)				
Assistant Coach	Ryan Colegate (2nd)				
Assistant Coach	Jaka Carleon (1et)				

# 2021 HEAD-TO-HEAD RESULTS (DOCK SPIDERS WIN 8-3)

Date	Site	W/L	Score	Date	Site	W/L	Score	Date	Site	W/L	Score
6/2	FDL	L	4-3	6/28	LAK	W	7-6	7/29	FDL	W	7-4
6/3	LAK	W	9-6	6/29	FDL	W	4-2	7/30	FDL	W	6-3
6/24	LAK	W	9-4	7/24	FDL	L	8-5	8/9	LAK	L	5-3
6/28	LAK	W	7-6	7/25	LAK	W	10-6				

Year	Total
2021	8-3
2020	
2019	7-5
2018	5-3
2017	3-5
Overall	23-16
	(.590)







# Kokomo JACKRABBITS

**ESTABLISHED** 

CHAMPIONSHIPS

2014

\_

#### 400 S Union St, Kokomo, IN

Phone: (765) 457-5000 kokomojackrabbits.com @KokomoBaseball

#### **TEAM INFORMATION**

•	Kokomo Municipal Stadium (o. 2015) 4,000
	LF - 330, CF - 400, RF - 330
	45-27 (20-16   25-11), 1st Great Lakes East
2021 Playoffs	Lost Sub-Divisional Final vs. Traverse City (2-1)
2021 Attendance	28,718 (avg. 798) - 18th
Owner	Roc Ventures/Michael Zimmerman
General Manager	Michael Lieberman

#### 2022 MATCHUPS

7/16:35 @ Fond du Lac
7/2 6:35 @ Fond du Lac
7/65:35 @ Kokomo
7/75:35 @ Kokomo

# FIELD MANAGER

Stephen Leonetti	1st Season
Career Record/Playoff App	0-0 / N/A

#### 2021 HEAD-TO-HEAD RESULTS

DID NOT PLAY

Total
3-1
in 2019 *
3-1
(.750)





# Kalamazoo GROWLERS

**ESTABLISHED** 

CHAMPIONSHIPS

2013

\_\_\_

#### 251 Mills St, Kalamazoo, MI

Phone: (269) 492-9966 growlersbaseball.com @kzoogrowlers

# **TEAM INFORMATION**

•	Homer Stryker Field (o. 1962)
	LF - 290, CF - 400, RF - 330
2021 Playoffs	. 26-46 (15-21   11-25), 6th Great Lakes East, 19.0 GB 

# **2022 MATCHUPS**

 5:35 @ Kalamazoo 5:35 @ Kalamazoo
 6:35 @ Fond du Lac 6:35 @ Fond du Lac



# FIELD MANAGER

.....Brian Colopy

Cody Piechocki	6th Season (2017-Pres)
Career Record/Playoff App	172-181-6 (.479) / 3 (2018, 19, 20)
Assistant Coach	Fred Brown (2nd)
Hitting Coach	Steve Bennecke (3rd)
Pitching Coach	Inev Romence (2nd)

# 2021 HEAD-TO-HEAD RESULTS

DID NOT PLAY

Total
3-1
4-4
4-4
11-9
(.550)







# **Madison MALLARDS**

**ESTABLISHED** 

CHAMPIONSHIPS

2001 2004, 2013

2920 N. Sherman Ave, Madison, WI

Phone: (608) 246-4277 MallardsBaseball.com @MadisonMallards

#### **TEAM INFORMATION**

Capacity	
2021 Playoffs	39-32 (16-18   23-14), 3rd Great Lakes West, 4.5 GB Lost in Divisional Finals vs. Traverse City [6-2] 124,207 (avg. 3,450) - 1st
Owner	Steve Schmitt
President	Vern Stenman
<b>Chief Operating Office</b>	erConor Caloia

#### 2022 MATCHUPS

6/3	6:08 @ Madison
6/4	6:35 @ Fond du Lac
6/16	12:05 @ Madison*
6/16	6:35 @ Madison*
6/19	1:05 @ Madison
6/20	6:35 @ Fond du Lac
7/3	5:05 @ Madison
7/4	4:05 @ Fond du Lac
7/12	6:35 @ Fond du Lac
7/13	12:35 @ Madison
7/27	11:35 @ Madison*
7/27	6:35 @ Madison*
* Split Adimissi	on Double Header

.....info@dockspiders.com



#### FIELD MANAGER

**Pitching Coach** 

Assistant Coach	info@dockspiders.com

# 2021 HEAD-TO-HEAD RESULTS (DOCK SPIDERS WIN 7-5)

Date	Site	W/L	Score	Date	Site	W/L	Score	Date	Site	W/L	Score
6/19	MAD	W	5-1	7/7	MAD	W	14-8	8/5	MAD	W	7-6
6/20	FDL	W	6-5	7/26	FDL	L	4-2	8/6	FDL	L	11-9
6/21	FDL	W	5-4	7/26	FDL	W	14-5	8/13	MAD	L	11-1
6/22	MAD	L	5-0	7/27	FDL	W	5-1	8/14	MAD	L	11-5

Year	Total
2021	7-5
2020	
2019	4-8
2018	1-7
2017	4-4
Overall	16-24
	(.400)





# Wausau WOODCHUCKS

**ESTABLISHED** 

CHAMPIONSHIPS

1994 2001, 2003

2401 N 3rd St, Wausau, WI

Phone: (715) 845-5055 woodchucks.com @ChucksBaseball

# **TEAM INFORMATION**

Capacity	Athletic Park (o. 1936) 7,000 LF - 316, CF - 360, RF - 316
2021 Playoffs	28 (21-14   23-14), 1st Great Lakes West Division 
President/General Manage	Mark MacDonald erRyan Treu rTraci Wisz

#### 2022 MATCHUPS

5/30	Wausau Mausau Ma
-	
-	
7/30 6:35 @ For	nd du Lac
7/311:05 @	) Wausau
8/66:05@	Wausau
8/71:05 @	) Wausau



# FIELD MANAGER

Corey Thompson	2nd Season
Career Record/Playoff App	44-28 / None
Hitting Coach	Kelton Caldwell (2nd)

# 2021 HEAD-TO-HEAD RESULTS (DOCK SPIDERS WIN 9-3)

Date	Site	W/L	Score	Date	Site	W/L	Score	Date	Site	W/L	Score
6/10	WIS	W	9-3	6/30	WIS	W	6-2	8/2	WIS	W	5-2
6/11	WIS	L	5-0	7/1	WIS	W	14-4	8/4	WIS	L	4-3
6/23	FDL	W	7-1	7/15	FDL	W	6-1	8/11	FDL	W	5-1
6/23	FDL	W	5-3	7/16	FDL	L	8-3	8/12	WIS	W	8-7

Year	Total
2021	9-3
2020	6-2
2019	7-5
2018	5-3
2017	6-2
Overall	33-15
	(.688)







# **Wisconsin Rapids RAFTERS**

ESTABLISHED

CHAMPIONSHIPS

2010

2016

521 Lincoln Street, Wisconsin Rapids, WI

Phone: (715) 424-5400 RaftersBaseball.com @RapidsRafters

#### **TEAM INFORMATION**

Capacity	
2021 Playoffs	38-34 (19-17   19-17), 4th Great Lakes West, 6.0 GB 
General Manager	Joe Fonti, Vince Fonti Jr. Andy Francis Trevor Lakins

#### 2022 MATCHUPS

6/146:35 @ Fond du La	ac
6/15 6:35 @ Fond du La	C
6/21 6:35 @ Wisconsin Rapid	ls
6/22 6:35 @ Wisconsin Rapid	ls
7/101:05 @ Fond du La	iC
7/11 6:35 @ Wisconsin Rapid	ls
7/216:35 @ Fond du La	ac
7/22 6:35 @ Fond du La	
8/8 6:35 @ Wisconsin Rapid	ls
8/9 6:35 @ Wisconsin Rapid	
8/12 6:35 @ Wisconsin Rapid	ls
8/13 6:35 @ Fond du La	



#### FIELD MANAGER

Kirk Shrider	2nd Season (2021-Pres)
Career Record/Playoff App	38-34 / None

Associate Head Coach......John Halma (3rd)

# 2021 HEAD-TO-HEAD RESULTS (RAFTERS WIN 7-5)

Date	Site	W/L	Score	Date	Site	W/L	Score	Date	Site	W/L	Score
6/8	WIR	W	6-3	7/2	FDL	L	3-1	7/22	WIR	L	7-2
6/9	FDL	L	6-5	7/3	FDL	W	5-4	7/23	WIR	W	4-0
6/26	FDL	L	7-6	7/14	WIR	W	5-1	7/31	WIR	W	7-4
6/27	FDL	L	7-3	7/22	WIR	L	6-4	8/1	FDL	L	7-4

Year	Total
2021	5-7
2020	3-5
2019	4-8
2018	5-3
2017	3-5
Overall	20-28
	(.417)









#### HERR-BAKER FIELD

Address	980 E Division St, Fond du Lac, WI
Opened	2013
Capacity	1,500
Dimensions	LF - 330, CF - 400, RF - 330

First Dock Spiders Game...... June 1, 2017 vs. Wisconsin Rapids, W 4-1

#### **ATTENDANCE**

2021	29,007 (avg. 853) - 15th
2020	9,120 (avg. 397) - 13th
2019	33,412 (avg. 975) - 18th
2018	32,598 (avg. 906) - 16th
2017	31 578 (avr. 929) - 20th



The Dock Spiders have called Herr-Baker Field home since joining the Northwoods League for the 2017 season. Originally built in 2013 as the home for Marian University baseball, the Dock Spiders added \$1.5 million in improvements to the ballpark before their first year. These improvements saw 500 seats added on the first and third base lines, a new press box and new fan facilities. In 2018, the Dock Spiders also added a 16-foot-tall video board beyond the left field wall.

Herr-Baker Field is named after former Marian baseball coach Ron Herr and the Baker family, who are longtime benefactors at St. Mary's Springs High School, who also uses the field. Marian retired Herr's number 18 in 2001, after 12 years as an assistant coach and two as the head coach. During his tenure, the Sabres won 12 conference title and made their first NCAA Division 3 tournament appearance in 2000.

Not just a coach, Herr played for six seasons in the Milwaukee/Atlanta Braves farm system, reaching as high as Double-A with the Austin Braves before arm injuries ended his career in 1967. After his playing career, Herr got his start in coaching, first as a batting practice pitcher for the Milwaukee Brewers in 1970. He then was involved with the Sheboygan A's, now a collegiate summer league team, as a player, coach and manager for over 35 years. Herr was inducted into the A's Hall of Fame in 1995.



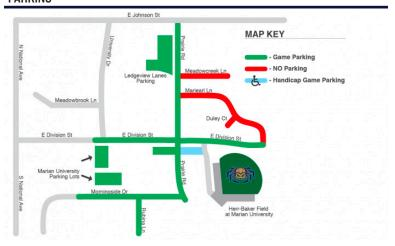


Since the Dock Spiders joined the Northwoods League in 2017, Herr-Baker Field has welcomed over 135,000 fans, incluiding over 30,000 in three different seasons. The Dock Spiders also clinched their 2020 Wisconsin-Illinois Championship at Herr-Baker Field over La Crosse, marking the first title won at the ballpark after they clinched the 2018 title at Wade Stadium in Duluth, MN.

# HERR-BAKER FIELD MAP



# **PARKING**



# 2022 GAME TIMES (GATES OPEN)

Standard			
Monday-Saturday	6:35 p.m. (5:35 p.m.)	Monday, May 30	
Sunday	1:05 p.m. (12:05 p.m.)	Thursday, June	
		Monday, July 4	

Exceptions				
Monday, May 30	1:05 p.m. (12:05 p.m.)			
Thursday, June 2	11:35 a.m. (10:35 a.m.)			
Monday, July 4	4:05 p.m. (3:05 p.m.)			
Wednesday, July 27.	11:35 A.M.* (Doubleheader), (10:35 a.m.)			

#### IMPORTANT NUMBERS

Dock Spiders Front Office	9
Phone	920-9

#### Who to Contact

#### Javik Blake

Broadcaster, Director of Media Realtions Phone ......508-838-9875 Email..... dockspidersradio@gmail.com

#### Jim Misudek

General Manager

 PRESS BOX: The press box is located behind home plate at Herr-Baker Field. Rosters, stat packs, game notes and lineups will be available to all working media. If you require any additional materials, please contact Javik Blake (dockspidersradio@gmail.com). Up-to-date stats for all Northwoods League teams can be found at https://northwoodsleague.com/scoreboard/.

CREDENTIALS: All credential requests should be emailed to Javik Blake (dockspidersradio@gmail.com) no less than 24 hours prior to first pitch. Full-season credentials can be picked up on Opening Day or at the Dock Spiders front office. Daily Credentials will be left at Will Call at Herr-Baker Field. Photo ID will be required at time of pick up.

INTERVIEWS: All interviews conducted with players and coaches will be organized via email and telephone with Javik Blake, who will coordinate times and make coaches and players available as requested. Media is asked

to submit their player requests as far in advance as possible to ensure availability. No one will be permitted to interview starting pitchers on the day of their start.

#### DOCK SPIDERS ON THE AIR

# Javik BLAKE | Broadcaster, Director of Media Relations | @javblake8



Javik Blake joins the Dock Spiders for the 2022 season as the team's broadcaster and Director of Media Relations after spending 2021 with the High Point Rockers (Atlantic League) as a media realtions assistant. Blake will serve as the Voice of the Dock Spiders for all 72 games on Northwoods League TV and the Dock Spiders Radio Network. The Norton, Massachusetts native is currently a rising senior at Elon University in Elon, North Carolina, where he serves on the broadcast team for Elon Phoenix baseball and men's and women's basketball on Learfield, Elon Sports Vision and WSOE 89.3FM.

Previously, he was in charge of all social media, graphic design and creating daily game notes along with serving as the lead broadcaster for the middle innings with the Rockers. Blake's previous stops have included two years with the Wareham Gatemen of the Cape Cod Baseball League.

In 2020, Blake was ranked as the 10th-best collegiate broadcaster in the country by the Sportscasters Talent Agency of America during their annual Jim Nantz Award rankings, making him the highest ranked freshman in the history of the award

#### WHERE TO LISTEN AND WATCH

TELEVISION: Dock Spider fans can watch every home game on the Northwoods League Baseball Network by visiting https://portal. stretchinternet.com/nwldockspiders/. Fans can download the NWL TV app on Apple TV, Android TV, Amazon Firestick and Roku to watch live from the living room! Select games can also be streamed on the ESPN+ app.

RADIO: Dock Spider fans can listen to a live audio broadcast of every road game on the Dock Spiders Radio Network through the Mixlr app and website by visiting https://mixlr.com/dockspidersradio/.

All games will feature a pregame and postgame show including an interview of the day during the Dock Spiders Pregame Show featuring players, coaches and Dock Spiders staff members.

