



2021 Media Guide


Table of Contents

FRONT OFFICE

Table of Contents	1
Front Office Directory	3
Front Office Profiles	4
Broadcast Info	
Media Policies	
Pre-Game Schedule	۰۰۰۰۰۰۱
Fie-Gaine Schedule	0
2021 CARDINALS	
	10
Manager & Coaches The Players	IU
The Players	12
2010 CEACON IN DEVIEW	
2019 SEASON IN REVIEW	2.4
Texas League Season in Review	
Day-by-Day Results	
Player Transactions	
Final Batting Statistics	
Final Pitching Statistics	
Home/Road Batting	
Left/Right Batting	
Home Pitching	
Road Pitching	44
Pitching vs. Right	45
Pitching vs. Left	46
April/May Batting/Pitching	47
June Batting/Pitching	48
July Batting/Pitching	
August/Sept. Batting/Pitching	50
Highs and Lows	
Cardinals vs. Opponents	52
Cardinals Record When	52
Texas League Fielding	53
Texas League Batting	
Texas League Pitching	55
Texas League Fiterinig	55
HISTORY	
Opening Day Lineups	57
Last Time it Happened	51
Cardinals Firsts	50
Cardinals Firsts	59
All Time Batting Leaders	
All-Time Pitching Leaders	
Single-Season Top 10	62
Single-Season Club Records	
Club General Records	
Single-Game Records	
Cardinals Year-by-Year	67

Cardinals Month-by-Month	67
Win-Loss Breakdown	
Yearly Leaders	
Home Run History	
All-Time Hitting Streaks	
Top RBI Months Single-Season League Leaders	/ 1 71
Top Duos and Trios	
Award-Winning Cardinals	
All-Stars	
All-Time Roster & Numbers	
MLB Debuts	
League Postseason History	
All-Time Playoff Stats	81
OTHER AFFILIATES	
St. Louis Minor League Directory	v Q/I
Memphis Redbirds	
Peoria Chiefs	
Palm Beach Cardinals	87
DOUBLE-A CENTRAL	
Double-A Central Directory	
Arkansas Travelers Northwest Arkansas Naturals	
Tulsa Drillers	
Wichita Wind Surge	
Amarillo Sod Poodles	
Corpus Christi Hooks	
Frisco RoughRiders	
Midland RockHounds	
San Antonio Missions	98
MISCELLANEOUS	100
Hammons Field Cardinals Yearly Attendance	
Top Regular Season Crowds	
Top Regular Season Crowds	
Opening Day, Oldest/Youngest Starters	15
Extra Innings Rule	
Save Rule	

Starts in Batting Order......43 Designated Hitter Rule......48 Franchise Monthly Bests......49 Longest Average Time of Game.....50 Cardinals Triple Plays......53





Front Office Contact Info & Miscellaneous

Address:

Hammons Field 955 East Trafficway Springfield, Mo. 65802 Main Phone: (417) 863-0395 Tickets: (417) 863-2143 Fax: (417) 832-3004

Website: www.springfieldcardinals.com **Email:** springfield@cardinals.com

Staff Member

Dan Reiter

Scott Smulczenski **Brad Beattie** Zack Pemberton Eric Tomb Garrison Pendergrass **Todd Wright** Nathan Strait Brionna Cooper Alec Gathright Andrew Buchbinder Matt Turer Regina Norris Kent Shelton T.J. Patton Angela Deke Sheila Driemeyer **Aaron Lowrey** TJ Joy **Brock Phipps** Derek Edwards Brady Hall

AJ Dannegger

Title

Vice President & General Manager Vice President of Baseball & Business Operations Director of Market Development Manager of Premium Sales & Marketing Manager of Ticket Sales Senior Community Marketing Coordinator Broadcaster & Public Relations Manager Public Relations & Digital Media Specialist Senior Marketing & Event Coordinator Manager of Production & Promotions **Graphic Designer Director of Ticket Operations** Office & Ticket Coordinator **Director of Stadium Operations** Stadium Operations Coordinator **Director of Field Operations** Manager of Field & Stadium Operations Home Clubhouse Manager Visiting Clubhouse Manager

Email Address

dreiter@cardinals.com ssmulczenski@cardinals.com bbeattie@cardinals.com zpemberton@cardinals.com etomb@cardinals.com gpendergrass@cardinals.com twright@cardinals.com nstrait@cardinals.com bcooper@cardinals.com agathright@cardinals.com abuchbinder@cardinals.com mturer@cardinals.com rnorris@cardinals.com kshelton@cardinals.com tpatton@cardinals.com adeke@cardinals.com sdriemeyer@cardinals.com alowrey@cardinals.com tjoy@cardinals.com bphipps@cardinals.com dedwards@cardinals.com bhall@cardinals.com

Visiting Club Hotel:

University Plaza 333 John Q. Hammons Parkway Springfield, Mo. 65806 (417) 864-7333

Stadium Name (year opened):

Hammons Field (2004)

Directions to Stadium:

From I-44 or US-60, exit Hwy 65 to Chestnut Expressway exit. Go west on Chestnut Expressway to proceed to National. Turn left (south) on National. Turn right (west) on Trafficway. Hammons Field on the right.



Front Office **Administration**

Dan Reiter **Vice President & General Manager**

A lifelong St. Louis Cardinals fan. Dan got his start with Cardinals baseball by winning the Fox Sports TV contest, "Payin' Your Dues," in May 2004, and now enters his third season as Vice President & General Manager.



Dan has always and will continue to put a focus on being active in the community, both through new community relations programs with the Cardinals and serving on a variety of board positions in the community.

A graduate of Springfield Catholic High School, Dan attended the University of Missouri-Columbia, where he graduated Magna Cum Laude with a Bachelor of Science in Business Administration and a Minor in Psychology. While at Mizzou, Dan was a co-founder of the designated driver program STRIPES, and also served as the first Vice President of Lambda Chi Alpha his senior year.

Dan was married in September 2011 to the lovely Heather Anderson. After a series of adventures together the two have embarked on the crazy journey of parenthood, welcoming Andy to the world in July 2015 and Tyson in October 2018.

Fans are always welcome to contact Dan with comments, ideas or concerns.

Scott Smulczenski Vice President of **Baseball & Business Operations**

Scott came to Springfield by way of St. Louis, where he worked as the Director of Minor League Operations for the St. Louis Cardinals.

to help make the Springfield

community throughout the 2021

rooting for the St. Louis Cardinals.

Cardinals a success in the

Scott is excited to continue

season and beyond. Scott and his wife, Kelly, have

two daughters, Danielle and Hanna, and a Polish Retriever, Bailey. He enjoys coaching basketball,

watching the Texas Longhorns play football and





Front Office Full-Time Staff



Brad BeattieDirector of Market
Development



Brionna Cooper Community Marketing Coordinator



Angela Deke
Director of Ticket Operations



Sheila Driemeyer Office & Ticket Coordinator



Derek EdwardsManager of Field & Stadium
Operations



Alec Gathright Community Marketing Coordinator



Brady Hall Home Clubhouse Manager



TJ Joy Stadium Operations Coordinator



Aaron Lowrey
Director of Stadium
Operations



Regina Norris
Senior Marketing & Event
Coordinator



T.J. Patton Graphic Designer



Zack Pemberton

Manager of Premium Sales &

Marketing



Senior Community
Marketing Coordinator



Brock PhippsDirector of Fleld Operations



Manager of Production & Promotions



Nathan Strait Community Marketing Coordinator



Eric TombManager of Ticket Sales



Matt Turer
Public Relations & Digital
Media Specialist



Todd Wright
Community Marketing
Coordinator



Front Office Broadcast Information

Andrew BuchbinderManager of Public Relations & Broadcaster

The 2021 season is Andrew's 15th in Minor League Baseball and ninth with the Cardinals.

Andrew previously spent four years as the Director of



The Larchmont, N.Y. native is a graduate of Trinity College in Hartford, Conn. When not at the ballpark, Andrew enjoys reading, hiking and finding any body of water. He and his wife, Megan, reside in Springfield.

Cardinals Radio and Television

The JOCK: For the 16th consecutive season fans can enjoy Springfield Cardinals Baseball on The Jock, with all 120 Cardinals games broadcast on JOCK 96.9 FM, 99.9 FM and 1060 AM by Cardinals broadcaster Andrew Buchbinder. Broadcasts can also be heard on www.SpringfieldCardinals.com, 969thejock.com and the TuneIn Radio app. The Harbell's Grill and Sports Bar Pregame Show will start every broadcast 15 minutes before first pitch. Select weekday day games will be heard on KWTO-AM 560.

KY3 and The Ozarks CW: The Springfield Cardinals relationship with KY3 continues in 2021 with 12 home games being broadcast on the Southwest Missouri cable outlet and its affiliate, The Ozarks CW, with Ned Reynolds and Scott Bailes calling the action.

2021 TV SCHEDULE

DATE	DAY	AIR TIME	OPPONENT
May 4	Tue	6:35 p.m.	WCH*
May 9	Sun	6:05 p.m.	WCH*
May 23	Sun	1:35 p.m.	NWA
June 5	Sat	6:05 p.m.	SA
June 11	Fri	7:05 p.m.	ARK
July 3	Sat	6:35 p.m.	NWA
July 11	Sun	6:05 p.m.	TUL
July 31	Sat	6:05 p.m.	ARK
Aug. 7	Sat	6:05 p.m.	TUL
Aug. 21	Sat	6:05 p.m.	WCH
Aug. 22	Sun	5:05 p.m.	WCH
Sept. 11	Sat	6:05 p.m.	ARK

TV games on KY3* or The Ozarks CW



CommunicationsPolicies & Procedures

CREDENTIALS: Credentials will be issued only to accredited media members. No full-season credentials will be issued for the 2021 season. All credential requests for Cardinals home games should be submitted by the outlet affiliate manager and must be received at least 24 hours in advance to allow for verification and processing. Credential requests should submitted on www. springfieldcardinals.com. The Cardinals will issue up to five press box credentials per game in addition to two roaming photographer credentials. Credentials must be displayed at all times. Credentials will be waiting for assigned credentialed media members in the media parking lot.

CLUBHOUSE: Approved media members will not be permitted in Restricted Areas or in close proximity to players, coaches and field staff during the 2021 season. The Restricted Areas include clubhouses, locker rooms, playing fields, dugouts, training rooms, weight rooms, interview rooms and any route inside the ballpark/facility utilized by players, coaches and field staff.

FIELD: Approved media members will not be permitted in Restricted Areas or in close proximity to players, coaches and field staff during the 2021 season. The Restricted Areas include clubhouses, locker rooms, playing fields, dugouts, training rooms, weight rooms, interview rooms and any route inside the ballpark/facility utilized by players, coaches and field staff.

ELEVATORS: The main media elevator is located directly behind home plate on the Gate 3 concourse. Elevators are available on the ground, main concourse, Suite/Club and Executive Suite/Media levels.

PRESS BOX: The Press Box is located on Level 3 directly behind home plate. Media members are limited to the workspace provided for them and must not enter other areas of the facility. Box meals will be provided to credentialed media with press box access. All press box occupants must finish eating 30 minutes before first pitch. No food will be permitted from 30 minutes before first pitch until the end of the game. Masks must be worn at all times throughout the game covering the nose and mouth. Failure to properly wear masks may result in credential revocation.

MEDIA DRESS CODE: The Springfield Cardinals request members of the media covering the team to dress in an appropriate and professional manner. Jerseys will not be permitted.

AUTOGRAPH POLICY: Credentialed members of the media are prohibited from requesting autographs at any time. Violation of this rule will result in immediate credential revocation.

MEDIA MATERIALS: Lineup sheets and additional media information will be available at www. springfieldcardinals.com/gamecenter. Limited materials will be available in the press box.

PHOTOGRAPHERS: Still photographers will shoot the game from portions of the seating area and must maintain a safe, physically distanced space between them. The photographers may move around portions of the seating bowl during games; however, they must maintain a sixfoot "buffer zone" between themselves and the playing field at all times and themselves and any Hammons Field guests at all times. At no point should a photographer enter the playing field, clubhouse, or other Restricted Area. Photographers may not access the press box unless specified on their credential.

DISABLED ACCESS: The media parking lot and press box are equipped for those media members with a disability. For press box access, take the Gate 3 elevator to Level 3. For field access, enter through the right field gate in front of the Cardinals clubhouse.




2021 Pre-GameBatting/Infield Practice Schedule

7:05 p.m. Game Time 4:20-4:30Cardinals Infield 4:30-5:15Cardinals Batting Practice 5:15-6:00Visitors Batting Practice 6:00-6:05Screens Removed 6:05-6:15Visitors Infield 6:15-6:45Field Preparation 6:45-6:57Pre-Game Activities
6:35 pm Game Time 3:50-4:00
6:05 pm Game Time3:20-3:30Cardinals Infield3:30-4:15Cardinals Batting Practice4:15-5:00Visitors Batting Practice5:00-5:10Screens Removed5:10-5:20Visitors Infield5:20-5:50Field Preparation5:50-5:57Pre-Game Activities
5:05 pm Game Time 2:20-2:30
10:50-11:00Cardinals Infield 11:00-11:45Cardinals Batting Practice

11:45-12:30 Visitors Batting Practice 12:30-12:40 Screens Removed 12:40-12:50 Visitors Infield 12:50-1:10 Field Preparation 1:10-1:27 Pre-Game Activities

2021 SPRINGFIELD CARDINALS



2013, 2014 & 2016 NATIONAL LEAGUE ALL-STAR





MANAGER

Named Cardinals manager, Jan. 16, 2021

Birthdate: 5/19/1982

Birthplace/Resides: Santo Domingo, D.R.



Jose Leger enters his first season as Springfield Cardinals manager after being named to the position on Jan. 16, 2021. The 2021 season is his fourth with the Cardinals organization and first as a manager within the organization. He has served as the St. Louis Cardinals Latin American Field & Academy Development Coordinator since 2017.

Previously, Leger spent eight seasons (2010-17) as a manager within the New York Mets organization, where he held a managerial record of 389-368 with the Dominican Summer League (DSL) Mets 1 (2010-11), Rookie-level Kingsport Mets (2012-14), Low-A Savannah Sand Gnats (2015) and Low-A Columbia Fireflies (2016-17). Leger led Kingsport to the Appalachian League playoffs in 2013 with a 40-27 record and Savannah to the South Atlantic League playoffs in 2015 with an 84-53 record. Leger was named South Atlantic League Manager of the Year in 2015, and managed New York Mets Minor League outfielder and 2007 Heisman Trophy Winner Tim Tebow while the former Florida Gator was with the Fireflies in 2017.

Born in Santo Domingo, Dominican Republican, Leger attended Georgia College and State University in Milledgeville, Georgia. He was signed as a Non-Drafted Free Agent by the Minnesota Twins on June 28, 2004 and spent three seasons in the organization's system (2004-06), primarily as a third baseman and catcher, rising as high as Double-A New Britain (Eastern League) in 2006.

		MANAGERIA	AL REGURU		
Y ear	Club	League	Class	W-L	Pos.
2010	DSL Mets 1 (NYM)	Dominican Summer	Foreign Rookie	39-32	4th
2011	DSL Mets 1 (NYM)	Dominican Summer	Foreign Rookie	34-36	5th
2012	Kingsport (NYM)	Appalachian	Rookie	23-43	4th
2013	Kingsport (NYM)	Appalachian	Rookie	40-27	1st
2014	Kingsport (NYM)	Appalachian	Rookie	34-34	3rd
2015	Savannah (NYM)	South Atlantic	Low-A	84-53	1st
2016	Columbia (NYM)	South Atlantic	Low-A	67-73	5th
2017	Columbia (NYM)	South Atlantic	Low-A	68-70	5th
	TOTALS			389-368	

					M	NOR	LEA	GUE F	RECOI	RD								
	AVG	G	AB	R	н	2B	3B	HR	RBI	SH	SF	HP	ВВ	SO	SB	CS	SLG OBP	E
TOTALS	261	116	353	37	92	17	2	1	44	4	10	Q	36	66	4	4	329 334	1.0



Tyger **PEDERSON**

HITTING COACH

Named Cardinals hitting coach, Jan. 6, 2020

Birthdate: 10/22/1989

Birthplace/Resides: Palo Alto, CA



Pederson, 31, begins his first season as Springfield's hitting coach and third in the Cardinals organization after serving as the hitting coach for the Palm Beach Cardinals (High-A) in 2019. Pederson was hired as Springfield's hitting coach before the cancelled 2020 Minor League season.

He previously managed the Duluth Huskies to the 2018 Northwoods League Division Championship, helping the team to franchise records in wins, runs scored and stolen bases. Before that, he worked as assistant coach for Cal Poly-San Luis Obispo in 2018 and as the graduate assistant coach at Hawaii Pacific in 2017. Pederson coached in Taiwan for Major League Baseball and managed the Orange County Riptide to a California Collegiate League championship in 2017, earning Manager of the Year honors.

A multi-sport standout at Palo Alto High School, he played second base at the University of the Pacific, where he was team captain his senior year. In 2013, the Los Angeles Dodgers selected him with their 33rd-round pick in the June 2013 First-Year Player Draft. He played one year in the Arizona League before competing from 2014-16 in Independent League baseball with the San Rafael Pacifics and Vallejo Admirals. Pederson is the son of former Dodgers outfielder Stu Pederson and the older brother of Cubs All-Star outfielder Joc Pederson. His sister, Jacey, plays soccer for UCLA.

					MIN	IOR L	EAG	UE RE	CORI	9							
	AVG	G	AB	R	н	2B	3B	HR	RBI	SH	SF	HP	ВВ	so	SB	CS	SLG OBP E
TOTALS	.317	18	60	10	19	2	0	0	7	0	0	0	13	15	1	1	.350 .438 1

Darwin **MARRERO**

PITCHING COACH

Named Cardinals pitching coach, Jan. 4, 2018 Returned as Cardinals pitching coach, Jan. 6, 2020

Birthdate: 2/9/1981

Birthplace/Resides: Valencia, VZ/Tampa, FL



Marrero is beginning his ninth season in the Cardinals organization and third with Springfield. In 2019, Marrero helped develop and push Springfield RHP Angel Rondon to the St. Louis Cardinals Minor League Pitcher of the Year and a league-best 3.21 ERA.

Marrero's career with St. Louis began as Pitching Coach for the Gulf Coast League Cardinals (Rookie) from 2013-14, followed by the same role with the State College Spikes (Class-A) from 2015-17. The 2016 Spikes recorded a league-low 1.76 ERA in the New York-Penn League Playoffs on their way to capturing the league championship.

Prior to joining the Cardinals system, Marrero was pitching coach for the Sioux City Explorers in the American Association (2008). The Explorers staff compiled a league-best ERA, boasted the Pitcher of the Year and their closer established a new league saves record. In 2005, he was Pitching Coach for the Capitales de Quebec in the Can-Am League while also throwing 38 innings as a player. Marrero's playing career spanned seven seasons from 1998-2004 with the Montreal Expos organization, attaining his highest level at Double-A with the Harrisburg Senators in 2002 and 2004.

Marrero resides in Tampa, Florida with his wife, Monice, and three children, Darwin, Jr. (16), Nikary (13) and Sophia (12).

				٨	1INO	R LEA	GUE I	RECORL	7								
W-L ERA G GS CG SHO SV IP H R ER HR HB BB SO WP BK														BK			
Minor League Totals	22-27	4.36	100	74	4	1	1	466.1	503	260	226	50	29	114	337	19	4



Cole **AKER**

RHP @coleaker22 **☑**

INF

Height: 6'1" **Bats:** R **Born:** 9/18/1996

Weight: 196 Throws: R School: University of Tampa

Birthplace/Resides: Memphis, TN/Kernersville, NC **Acquired:** Selected in the 18th round (543rd overall) of the 2018 First-Year

Player Draft

ΥR	CLUB	LG	W-L	ERA	G	GS	CG	SHO	SV	IP	Н	R	ER	HR	НВ	ВВ	SO	WP	BK
18	GCL Cardinals	GCL	3-0	4.15	6	1	0	0	0	17.1	18	10	8	0	0	8	14	6	1
	Johnson City	APP	3-2	4.36	7	7	0	0	0	33.0	30	22	16	0	4	16	33	8	2
19	Peoria	MID	0-3	6.17	20	8	0	0	3	46.2	31	37	32	6	6	46	61	3	1
	Palm Beach	FSL	1-1	2.91	19	0	0	0	1	21.2	15	10	7	1	1	7	18	1	1
20				MIN	OR LE	AGUE	SEA	SON CA	ANCEI	_LED (COVID	-19 PA	NDEM	IIC					
Mir	nor League Totals		7-6	4.78	52	16	0	0	4	118.2	94	79	63	7	11	77	126	18	5
CAI	DEED MIGHT IGHTS																		

Aker ranked 2nd Toughest to HR Off among Cardinals Minor League pitchers in 2018 (221 TBF/0 HR)...struck out a career-high 9 (5.0 IP) against Quad Cities on 4/24/19 with Peoria...career-high 6.0 IP twice (8/16/18 at Princeton, 5/2/19 vs. Dayton)...he played two seasons (2016-17) at the University of Carolina before transferring to the University of Tampa...attended Northwest Guilford High School (Greensboro, N.C.)...was 10th-ranked high school prospect in North Carolina...his father, Matt Aker, played collegiate baseball at the University of Mississippi and his grandfater, Jack Aker, played 11 years of Major League Baseball from 1964-74 (Kansas City Athletics, Oakland Athletics, Seattle Pilots, Yankees, Cubs, Braves, Mets)...Aker is the cousin of Parker Bangs, who was drafted in the 10th round by the Royals in 2010 and is currently an assistant coach for the Davidson Wildcats...other notable Guilford HS alumni include 1998 NBA Champion Rusty LaRue.

Rayder **ASCANIO**

Height: 5'11" Bats: R Birthdate: 3/17/1996

Weight: 155 Throws: R

Birthplace/Resides: Mariara, Carabobo, Venezuela

Acquired: Acquired by the Cardinals from the Mariners in exchange for RHP Mike Leake, cash considerations and international cap space, 8/30/17

																			•
ΥR	CLUB	LG	AVG	G	AB	R	н	2B	3B	HR	RBI	SH	SF	HP	ВВ	SO	SB	CS	SLG OBP E
13	VSL Mariners	VSL	.266	50	143	28	38	9	3	3	18	1	1	3	23	33	3	3	.434 .376 12
14	VSL Mariners	VSL	.133	5	15	1	2	0	0	0	0	0	0	0	1	3	0	0	.133 .321 0
	AZL Mariners	AZL	.248	51	145	28	36	9	0	0	15	1	3	2	25	46	5	3	.319 .360 13
15	Bakersfield	CAL	.229	77	297	28	68	12	1	1	30	1	4	1	19	70	6	2	.286 .560 17
	Clinton	MID	.292	6	24	6	7	1	0	0	2	1	0	0	6	3	0	1	.333 .433 2
16	Clinton	MID	.257	125	456	61	117	15	3	2	49	12	6	2	54	101	10	14	.316 .334 23
17	Clinton	MID	.220	42	150	23	33	9	0	5	20	4	2	0	17	44	9	4	.380 .296 10
	Tacoma PCL		.000	3	9	0	0	0	0	0	0	0	0	0	0	1	0	0	.000 .000 1
	Modesto	CAL	.223	66	233	25	52	16	1	4	24	5	2	2	26	40	3	4	.304 .304 8
	Palm Beach	FSL	.091	3	11	2	1	0	0	0	1	0	0	0	2	4	0	0	.231 .231 0
18	Peoria	MID	.246	66	236	27	58	6	0	4	18	0	1	3	19	36	3	5	.309 .309 11
19	Palm Beach	FSL	.259	31	85	11	22	4	0	0	9	4	1	0	12	21	0	0	.306 .347 4
	Springfield	TEX	.270	76	267	35	72	17	0	6	40	0	1	5	19	54	3	2	.401 .329 4
20				MIN	IOR L	EAGl	JE SE	ASON	I CAN	CELL	ED (COVID	19 P	ANDE	MIC				
Miı	nor League Totals	.244	601	2071	275	214	98	8	25	226	29	21	18	223	456	42	38	.336 .320 99	

CAREER HIGHLIGHTS

Originally signed by the Mariners on 12/16/12...went 1-for-3 in Springfield debut on 5/28/19 vs. Tulsa...13-game hit streak from 7/10-24 led Springfield for 2019 season...matched career-high four hits on 8/29/19 vs. Frisco (4-for-6)...hits in 23 of 25 games from 6/22-7/24 (.319, 3 HR, 19 RBIs, 6 2B)...finished among Springfield leaders in 2019 in hits (5th), doubles (2nd), RBIs (3rd)...recorded 32 multi-hit games in 2016, including nine season-high 3-hit games with Clinton (Low-A)...in 2014, tied for second in the Arizona League in games played (51)...played with Tigres de Aragua in the Venezuelan Winter League in 2014, '15.



Luken BAKER

1B @lukenb9 **∑**

Height: 6'4" **Bats:** R **Born:** 3/10/1997

Weight: 285 Throws: R School: Texas Christian University

Birthplace/Resides: Spring, Texas

Acquired: Selected in the 2nd round (75th overall) of the 2018 First-Year

Player Draft



Baker finished with a team-high 43 extra-base hits for Palm Beach (High-A) in 2019, including five games with two doubles...ranked among Florida State League leaders in doubles (2nd), extra-base hits (3rd), walks (T7th) and total bases (T7th)...ranked sixth among Cardinals minor leaguers with a .319 batting average in 2018...hit four home runs and batted .319 in 45 total games after making his professional debut on 7/11/18 with the Gulf Coast League Cardinals...Baker's first Minor League home run came in his second start on 7/12/18 vs. the GCL Mets...made his Low-A debut with Peoria on 7/1/18, where he finished with 12 extra-base hits and 16 walks in 37 games...as a freshman at Texas Christian University, led the Big 12 in batting (.379), hit 11 home runs and made 10 starts on the mound, going 3-1 with a 1.70 ERA (41 K, 47.2 IP)...went 5-for-5 with a double, home run and three RBIs in the Big 12 Championship opener in 2016 vs. Oklahoma State...started 47 games as a sophomore, hitting eight home runs and reaching base safely in 44 games before an injury ended his season...hit nine home runs and was batting .319 in 31 games before being drafted by Cardinals...named First Team All-Big 12 in 2016 and '17, First Team Academic Big 12 in 2017...in 145 games at TCU, hit .347 in 145 games with 28 homers, 26 doubles, 109 walks, a .465 OBP and a .986 fielding percentage...ranked by MLB.com as Cardinals' No. 23 prospect entering 2021.

BEDELL

@Bedellian

Height: 6'2" **Bats:** L **Born:** 9/5/1999

Weight: 198 Throws: L School: University of Missouri

Birthplace/Resides: Davenport, IA

Acquired: Selected in the 4th round (122nd overall) of the 2020 First-Year

Player Draft

YR CLUB LG W-L ERA G GS CG SHO SV IP H R ER HR HB BB SO WP BI 20 MINOR LEAGUE SEASON CANCELLED -- COVID 19 PANDEMIC

CAREER HIGHLIGHTS

Bedell pitched for the Wareham Gateman in the 2019 Cape Cod League and was 4-0 with an 0.58 ERA over six starts pitching 30.1 innings with 36 strikeouts and was the starting pitcher for the West All-Star Team...at Mizzou, was named 2020 3rd team All-American for D1Baseball.com and Perfect Game/Rawlings...struck out 12.95/9IP as a junior in 2020...made 24 relief appearances in one start as a freshman/sophomore...transitioned to starter as a junior in 2020, starting four games before season was cancelled... finished NCAA career 6-4 with a 2.95 ERA and 84 strikeouts in 76.1 innings (22 BB)...attended Davenport Central High School... reclassified and skipped senior year to enroll at Mizzou early...No. 32 overall high school prospect in 2018 class...has an identical twin brother...chose Mizzou over University of Virginia...other notable Davenport Central alumni include Roger Craig, the three-time San Francisco 49ers Super Bowl champion running back, and Elmer Layden, the first NFL Commissioner (1941-46) and the person credited with beginning the tradition of singing the National Anthem before NFL games following World War II.



Conner CAPEL

OF@ConnerCapel **☑**

Height: 6'0" **Bats:** L **Born:** 5/19/1997

Weight: 195 Throws: L School: Seven Lakes High School

Birthplace/Resides: Katy, TX

Acquired: Acquired from Cleveland with RF Jhon Torres for CF Oscar

Mercado on July 31, 2018



Minor League Totals .247 378 1387 197 342 67 15 40 184 7 15 10 134 320 50 28 .403 .314 18

CAREER HIGHLIGHTS

Caped played 27 games in 2020 for Team Texas of the Constellation Energy League, managed by Roger and Koby Clemens, batting .200 (17-85) with three doubles, a triple, a home run and six RBIs...The CEL was a four-team independent league created due to COVID protocols...originally drafted by Cleveland in the 5th round (152nd overall) of the 2016 First-Year Player Draft...played 22 games for the Glendale Desert Dogs in the 2019 Arizona Fall League, slashing .266/.330/.418 (3 28, 3 HR, 12 R, 9 RBIs)...made Triple-A debut with Memphis on 6/14 and hit safely in all eight games at the level through 6/23 (13-for-30)...made Double-A debut in Springfield's Opening Day lineup on 4/4/19 at Northwest Arkansas...delivered one of Springfield's nine 2019 walk-offs with a 9th-inn. single on 5/11...smashed first Double-A homer on 4/14/19 vs. Northwest Arkansas...had an 11-game hit streak (18-for-44) with Lynchburg between 4/14-4/26/18...stole 40 bases in 243 games in the Indians system but has attempted just 15 total swipes (10-for-15) with the Cardinals (135 games)...among 2017 Midwest League leaders in home runs (22, 3rd), runs (73, T9th), triples (7, T6th)...recorded first-career two-homer game on 5/17/17 at Great Lakes, going 2-for-4 with two RBIs...Midwest League Player of the Week twice in 2017 (5/29-6/4, 8/7-8/13)...2018 Carolina League Mid-Season All-Star...son of former Major League pitcher Mike Capel, who appeared in 49 games (1988-91) for the Cubs, Brewers and Astros after pitching for the University of Texas...godson of 11-time MLB All-Star Roger Clemens.

Diego **CORDERO**

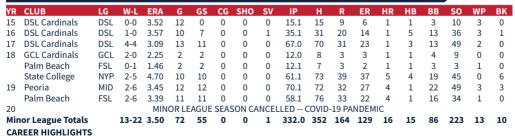
LHP@diegocordero48

Height: 6'3" **Bats:** L **Born:** 9/8/1997

Weight: 175 Throws: L

Birthplace/Resides: Santo Domingo Centro, Dominican Republic **Acquired:** Signed by the Cardinals as an International free agent on

7/8/2014



Cordero was one of nine members of the first graduating class from High School in the St. Louis Cardinals Academy in Dominican Republic in 2019...2019 Midwest League Mid-Season All-Star...ranked among Cardinals Minor League pitchers in games started (23, 10th), ERA (3.43, 7th) and innings pitched (128.2, 9th) in 2019...threw 27.0 consecutive innings without allowing an earned run (4/13-5/3/19)...in 2018, had the lowest walk/9 IP (1.61) in the New York-Penn League and also led league in balks (6)...in 2017, ranked among Cardinals Minor League pitchers in ERA (3.09, 10th) and Toughest to HR Off (259 AB/HR, 5th).



Patrick

LHP @PatrickDaytons

Height: 6'0" Born: 7/20/1995

Weight: 183 Throws: **School:** Kent State University

Birthplace/Resides: San Diego, CA

Acquired: Selected in the 25th round (754th overall) of the 2017 First-Year

Player Draft

ΥR	CLUB	LG	W-L	ERA	G	GS	CG	SHO	SV	IP	Н	R	ER	HR	НВ	ВВ	SO	WP	вк
17	GCL Cardinals	GCL	2-2	3.86	15	0	0	0	2	16.1	23	17	7	0	2	9	19	5	0
18	State College	NYP	0-0	13.50	2	0	0	0	0	2.2	6	4	4	0	0	1	3	0	0
	Peoria	MID	0-0	0.78	20	0	0	0	2	34.2	17	6	3	0	3	11	51	2	1
19	Palm Beach	FSL	3-2	3.64	42	0	0	0	4	59.1	58	28	24	4	9	17	60	3	0
	Springfield	TEX	0-0	6.75	1	0	0	0	0	4.0	4	3	3	0	0	1	1	0	0
20				MIN	OR LE	AGUE	SEAS	SON CA	NCEL	LED (COVID-	-19 PA	NDEM	IIC					
Mir	nor League Totals		5-4	3.15	80	0	0	0	8	117.0	118	58	41	4	14	39	134	10	1
	-																		

CAREER HIGHLIGHTS

Dayton made his Double-A debut for Springfield on 9/1/19 vs. Midland, throwing a career-high 4.0 innings (3 ER) and facing the minimum over the final three frames...tossed 12.1 straight scoreless innings from 6/23-7/20/19 (13 Ks) for High-A Palm Beach...42 appearances led Palm Beach pitchers in 2019...did not allow a home run in his first two professional seasons (244 total batters faced)...first home run allowed as a professional came on 6/10/19 at Jupiter, breaking streak of 80.2 professional innings without allowing a home run...did not allow an earned run in his final 10 appearances of the 2018 season, covering 19.0 innings...earned a win in relief during the 2018 Midwest League playoffs...held a 2.77 ERA over 23 appearances in 2017 for Kent State, striking out 37 in 26.0 innings...lettered two seasons at La Jolla (CA) High School while posting a 2.35 ERA with 48 strikeouts as a senior...famous La Jolla High School alumni include Golden Globe winners Raquel Welch and Robin Wright...Cardinals SS Tommy Edman attended La Jolla Country Day School--a private high school also in San Diego--and graduated in the same year (2013).

SPRINGFIELD CARDINALS OPENING DAY TRIVIA

19 yrs, 290 days

Youngest Opening Day Starters Oscar Taveras, CF (2012) Bryan Anderson, C (2007) Dylan Carlson, CF (2019)

20 yrs, 110 days 20 yrs, 163 days Elehuris Montero, 3B (2019) 20 yrs, 230 days Colby Rasmus, CF (2007) 20 yrs, 237 days

Oldest Opening Day Starters Ruben Gotay, 3B (2012) Juan Richardson, 3B (2007)

Rico Washington, 3B (2006) Jeremy Cook, P (2005) Nick Martini, LF (2017)

30 yrs, 100 days 28 yrs, 68 days 27 yrs, 311 days 26 yrs, 331 days 26 yrs, 283 days

HISTORY



Imeldo

Height: 5'11" Bats: R Born: 11/2/1997

Weight: 189 Throws: R

Birthplace/Resides: Ensenada, Baja California, Mexico

Acquired: Acquired from Red Sox with infielder Stanley Espinal in exchange

for international cap space on July 2, 2017

ΥR	CLUB	LG	AVG	G	AB	R	Н	2B	3B	HR	RBI	SH	SF	HP	ВВ	SO	SB	CS	SLG	ОВР	Ε
15	DSL Red Sox	DSL	.217	70	277	40	60	4	2	0	22	4	4	6	24	36	7	3	.245	.289	22
16	GCL Red Sox	GCL	.234	46	171	11	40	4	1	0	14	2	1	2	5	24	0	3	.269	.263	8
17	Lowell	NYP	.208	7	24	4	5	3	0	0	4	0	0	0	2	4	0	1	.333	.269	4
	Johnson City	APP	.296	33	115	20	34	4	0	5	13	0	0	4	11	21	2	0	.461	.377	3
	State College	NYP	.259	7	27	2	7	0	0	0	5	0	0	0	2	3	0	1	.259	.310	1
18	State College	NYP	.174	41	138	9	24	4	0	1	3	2	0	2	2	14	0	0	.225	.197	6
19	Peoria	MID	.316	35	136	11	43	14	0	2	23	1	2	2	4	22	0	2	.463	.340	4
	Palm Beach	FSL	.346	24	78	12	27	5	0	0	9	0	0	0	5	15	1	3	.410	.386	8
	State College	NYP	.154	3	13	3	2	0	0	0	0	0	0	0	0	3	0	0	.154	.154	0
20				MI	NOR L	EAG	UES	EASO	N CAN	NCELL	.ED	COVII	D-19 F	PANDI	EMIC						
Mi	nor League Totals	;	.247	266	979	112	242	38	3	8	93	9	7	16	55	142	10	13	.317	.296	56

CAREER HIGHLIGHTS

In 2019, ranked 4th among Cardinals Minor Leaguers with a .317 batting average...originally signed with the Red Sox on 7/2/14 as an international free agent...made Cardinals Minor League debut with State College on 7/7/17 vs. Auburn (1-for-3, RBI, BB)...hit first Minor League home run on 7/26/17 with Johnson City...had first four-hit game on 7/8/16 against the Gulf Coast League Twins with a double and two RBI...made United States debut with GCL Red Sox on 6/1/15 (1-for-4)...in 2015, ranked second on Dominican Summer League Red Sox in games played (70) and third in at-bats (277)...played for Bravos de Margarita of the Venezuelan Winter League in 2017-18 and 2018-19, batting .289 with 10 extra-base hits in 67 games. The trade that brought Diaz over from the Red Sox was the first by Cardinals General Manager Michael Girsch. PRONUNCIATION: E-mell-doe

Brendan ONOVAN

@bdonovan_42

INF

Height: 6'1" Bats: L Born: 1/6/1997

Weight: 199 Throws: R School: University of South Alabama

Birthplace/Resides: Wurzburg, Germany/Madison, AL

Acquired: Selected in the 7th round (213th overall overall) of the 2018 First-

Year Player Draft



CAREER HIGHLIGHTS

Donovan participated in early workouts and seminars as part of the Cardinals two-week Instructional Camp in January 2020... in 2019, named Midwest League Hitter of the Week (7/15-21) and MiLB.com Midwest League Player of the Month (July)...ranked among Midwest League leaders in runs (70, 7th), on-base % (.377, 7th), walks (63, T6th), OPS (.783, 6th) and doubles (26, T7th)... ranked among Cardinals minor league leaders in runs (70, T4th), hits (108, T9th), doubles (27, 5th) and walks (64, 3rd)...first career home run on 4/6/19 vs. Beloit...career-high four hits (4-for-6) at Cedar Rapids (8/26/19)...recorded a 12-game hit streak between 7/8-7/21/19 (22-for-47), batting .468 over that stretch...in college, was named Sun Belt Conference Tournament Most Outstanding Player in 2017, batting .438 with a tournament-clinching walk-off single in the 10th inning, giving the Jaguars their first conference tournament title since 2005 when former St. Louis Cardinals World Series MVP David Freese was a member of the squad...hit .311 with 41 doubles, seven triples, 15 home runs and 19 steals over 173 games at South Alabama...batted .336 with a 1.012 OPS and started all 54 games as a sophomore in 2017...named a Louisville Slugger High School All-American by Collegiate Baseball in 2015 at Enterprise High School (Enterprise, Ala.)...middle name is Michael...hobbies inlcuding hunting and fishing...favorite athlete is Matt Carpenter...listed Boston Red Sox, Boston Bruins, Boston Celtics and New England Patriots as favorite pro teams...favorite movie is Step Brothers...favorite musical artist is Eminem...has two siblings.



Nick **DUNN**

INF @Nick Dunn23

RHP

Height: 5'10" **Bats:** L **Born:** 1/29/1997

Weight: 185 Throws: R School: University of Maryland

Birthplace/Resides: Bloomsburg, PA/Sunbury, PA

Acquired: Selected in the 5th round (153rd overall) of the 2018 First-Year

Player Draft



YR CLUB	LG	AVG	G	AB	R	Н	2B	3B	HR	RBI	SH	SF	HP	ВВ	SO	SB	CS	SLG	OBP	Ε
18 State College	NYP	.274	51	201	34	55	14	2	3	32	1	2	3	22	21	3	3	.408	.351	5
Peoria	MID	.167	14	48	3	8	0	0	0	3	0	0	3	1	9	0	1	.167	.231	0
19 Palm Beach	FSL	.247	104	380	35	94	19	3	3	38	0	5	2	24	58	2	1	.337	.292	11
20			MIN	IOR L	EAGl	JE SE	ASON	I CAN	CELL	ED 0	COVID	-19 P	ANDE	MIC						
Minor League Total	s	.250	169	629	72	157	33	5	6	73	1	7	8	47	88	5	5	.347	.307	16
CAREER HIGHLIGHT	TS																			

In 2019, participated in early workouts and seminars as part of the Cardinals Spring Training Early Program (S.T.E.P.)...finished his first full season in the Cardinals organization with 29 multi-hit games and seven three-hit games...had at least two hits in 10 of final 16 games, batting .348 (23-for-66) over that stretch...named a 2018 New York-Penn League All-Star starter (2B)...ranked fourth in the NY-Penn League in Toughest to Strike Out (10.90 TPA/SO)...was 3-for-14 in the 2018 Midwest League playoffs...was First Team All-Big Ten selection his junior year at Maryland, batting .330 with 10 homers, 39 runs and 39 RBIs...struck out just 67 times to 85 walks in 684 NCAA at-bats...in 2017, starred for the Cape Cod League's Brewster White Caps, batting .333 and winning playoff co-MVP after batting .306 with seven RBIs...lettered in baseball and football at Shikellamy (PA) High School, batting .477 with seven home runs and zero strikeouts as a senior...his father, John, played college baseball at Bloomsburg (PA) University.

Edgar ESCOBAR

Height: 6'1" **Bats:** R **Born:** 1/20/1997

Weight: 231 Throws: R

Birthplace/Resides: Ciudad Habana, Cuba

Acquired: Signed by the Cardinals as an International free agent on July 2,

2019



ΥR	CLUB	LG	W-L	ERA	G	GS	CG	SHO	sv	IP	Н	R	ER	HR	НВ	ВВ	so	WP	ВК
18	GCL Cardinals	GCL	2-2	1.21	19	0	0	0	9	22.1	13	4	3	0	0	3	33	0	1
19	Peoria	MID	1-2	1.36	24	0	0	0	5	33.0	19	10	5	0	1	14	39	2	1
	Palm Beach	FSL	1-1	4.10	16	0	0	0	1	26.1	21	12	12	1	0	8	33	1	0
20				MIN	OR LE	AGUE	SEAS	SON CA	ANCEL	LED (COVID	-19 PA	NDEM	IIC					
Miı	nor League Total	s	4-5	2.20	59	0	0	0	15	81.2	53	26	20	1	1	25	105	3	2
CA	REER HIGHLIGHT	ΓS																	

Escobar ranked among Cardinals Minor League pitchers in saves (6, T5th), strikeouts/9 IP (10.9, 9th), WHIP (1.05, 4th) and Toughest to HR Off (119.5 TBF, 6th) in 2019...has struck out 4+ batters in nine of 59 appearances, including a career-high five strikeouts (2.0 IP) on 6/30/18 vs. the Gulf Coast League Marlins...made Low-A debut with Peoria on 4/5/19 at Cedar Rapids (1.0 IP, 1 H, 1 BB, 0 ER)... threw 3.0 innings in High-A debut with Palm Beach on 7/1/19 vs. Lakeland (2 H, 1 ER, 2 K)...threw a career-high 3.1 innings (2 H, 0 ER, 3 K) on 7/5/19 for Palm Beach at Fort Myers...in 2018, he led the GCL in saves (9), appearances (19), games finished (16) and opponent batting average (.169)...also led GCL relievers in fewest baserunners/9 IP (6.45) and fewest walks/9 IP (0.81) and ranked second in strikeouts/9 IP (13.3)...ranked T-4th among Cardinals Minor League pitchers in saves...struck out at least one batter in his last 14 appearances of the 2018 season...debuted in the Cuban National Series as a 17 year old for Alazanes de Granma during the 2014-15 season...pitched parts of three seasons for Granma, going 2-2 over 36 appearances (5.52 ERA, 23 K, 75.0 IP).



Alex **FAGALDE**

Height: 6'0" Bats: R Born: 4/29/1994
Weight: 205 Throws: R School: UC Riverside

Birthplace/Resides: El Dorado Hills, CA

Acquired: Selected in the 30th round (904th overall) of the 2017 First-Year

Player Draft

VD	CLUB	LG	W-L	ERA	-	GS	CG	SHO	SV	IP	ш	В	ED	uп	шв	DD	SO	WP	вк
YK	CLUB	LG	W-L	EKA	G	65	CG	200	<u> 5v</u>	IP.	<u> </u>	R	ER	HR	HB	BB	30	WP	BK
17	GCL Cardinals	GCL	2-1	2.25	6	1	0	0	0	12.0	12	3	3	1	0	0	14	0	0
	State College	NYP	1-2	2.61	8	0	0	0	0	10.1	15	6	3	1	1	4	12	1	0
18	Peoria	MID	6-3	1.63	13	12	0	0	0	77.1	56	17	14	6	3	17	77	1	0
	Palm Beach	FSL	4-2	3.20	7	7	0	0	0	39.1	34	14	14	3	2	26	39	0	0
19	Palm Beach	FSL	6-3	1.99	13	13	0	0	0	72.1	48	18	16	6	3	16	62	1	2
	Springfield	TEX	4-5	4.43	12	11	0	0	0	67.0	62	34	33	11	0	23	51	2	0
20				MIN	OR LE	AGUE	SEAS	SON CA	ANCE	LED (COVID	-19 PA	NDEM	IC					
Mir	or League Total	S	23-16	2.68	59	44	0	0	0	278.1	227	92	83	28	9	69	255	5	2
CAI	REER HIGHLIGHT	ΓS																	

FaGalde was a non-roster invitee to St. Louis Cardinals spring training in 2020...he earned a 2019 Florida State League Mid-Season All-Star selection after a 1.99 ERA over 13 starts with Palm Beach (High-A), including eight outings allowing one or zero runs...made Double-A debut with Springfield on 6/17 at Midland, tossing a season-high 8.0 scoreless innings of two-hit baseball that prohibited Midland from clinching the First-Half South Division Title...allowed just six earned runs over his first seven Double-A starts (42.0 IP), posting a 1.29 ERA over that stretch...had two double-digit strikeout games in 2018 with 10 in 7.2 innings at Clinton (6/3/18) and 10 over 7.0 scoreless innings of one-hit ball at Clinton (7/28/18)...made 13 starts of 6.0 innings or more in 2018, all quality starts... did not allow a run in four straight starts (24.0 IP) from 7/8-8/2/18...finished with a 3.07 ERA in 42 games (12 GS) over two seasons (2016-17) at University of California, Riverside...spent 2013 and 2015 at Cuesta Community College in San Luis Obispo, Calif. (8-6,

2.76 ERA)...played baseball, football and track at Oak Ridge High School (El Dorado Hills, CA)...favorite movies are "The Guardian," "7 Pounds," and "Bull Durham"...likes to snowboard, swim, drive and golf in his spare time.

Rolan **GORMAN**

INF@NolanGorman **∑**

Height: 6'1" **Bats:** L **Born:** 5/10/2000

Weight: 215 Throws: R School: Sandra Day O'Connor HS

Birthplace/Resides: Phoenix, AZ/Glendale, AZ

Acquired: Selected in the 1st round (19th overall) of the 2018 First-Year

Player Draft



Gorman was invited to Major League Spring Training for the second consecutive year in 2020, both times entering as the Cardinals second-youngest player in camp behind catcher Ivan Herrera...trained at the Cardinals Alternate Training Site at Hammons Field during the 2020 season, but did not travel as a member of the Taxi Squad...in 2018, became the first player born in the year 2000 to be drafted by a Major League team...MLB.com ranks Gorman as the No. 3 prospect in the Cardinals organization and the No. 38 prospect in Major League Baseball...he has five career multi-home run games in his first two professional seasons...82 of his 182 career hits are for extra bases...has collected three four-hit games...2019 St. Louis MiLB.com Organization All-Star...2019 MLB Futures Game Selection...2019 Midwest League Mid-Season All-Star...Midwest League Player of the Week (4/8-4/14/19)...homered in three straight games for Peoria from 4/26-5/1/19, with two coming in a 4/26 double-header...made High-A debut for Palm Beach on 6/20/19, going 1-for-2 with a run and two walks...2018 Appalachian League Post-Season All-Star...Appy League Player of the Week (7/30-8/5/18)...reached base safely in 33 straight games from 6/23-8/6/18 with a .467 OBP...homered in his second professional at-bat (6/19 at Bluefield)...hit two home runs in his Single-A debut for Peoria (Low-A) at Quad Cities (8/20)...in high school, batted .419 (116-277) with 32 home runs, 118 RBIs and 115 runs and was First Team All-State from 2016-18...his senior year, helped lead Sandra Day O'Connor High School to their first 6A State Championship, hitting .421 with 10 home runs, 46 walks and



a .640 on-base pct. in 32 games...won 2017 High School Home Run Derby during All-Star Week in Miami...played for USA Baseball in Summer 2017...has been friends with Cardinals No. 3 prospect Matthew Liberatore since playing on the same coach pitch team when the two were five years old...Gorman and Liberatore had committed to play baseball at the University of Arizona before being drafted...other notable Sandra Day O'Connor alumni include American Idol Season 6 winner Jordan Sparks.

Ivan **HERRERA**

@herrera_ivan01

leight: 5'11" Bats: R Born: 6/1/2000

Weight: 225 Throws: R

Birthplace/Resides: Panama City, Panama

Acquired: Signed by the Cardinals as a non-drafted free agent on July 7, 2016



YR CLUB	LG	AVG	G	AB	R	Н	2B	3B	HR	RBI	SH	SF	HP	ВВ	SO	SB	CS	SLG OBP E
17 DSL Cardinals	DSL	.335	49	170	21	57	15	0	1	27	1	2	10	18	36	2	2	.441 .425 5
18 GCL Cardinals	GCL	.348	28	112	23	39	6	4	1	25	0	2	5	11	20	1	1	.500 .423 1
Springfield	TEX	.000	2	4	0	0	0	0	0	0	0	0	1	0	2	0	0	.000 .200 0
19 Peoria	MID	.286	69	248	41	71	10	0	8	42	0	3	5	35	56	1	1	.423 .381 10
Palm Beach	FSL	.276	18	58	7	16	0	0	1	5	0	1	1	5	16	0	0	.328 .338 1
20			MIN	NOR L	EAGl	JE SE	ASON	I CAN	CELL	ED (COVID	-19 P	ANDE	MIC				
Minor League Total	s	.309	166	592	92	183	31	4	11	99	1	8	22	69	130	4	4	.431 .397 17
CAREER HIGHLIGH	TS																	

Has thrown out 35% (74 CS/214 SB ATT) of attempted base stealers over three seasons...enters the season ranked by MLB.com as the No. 4 prospect in the Cardinals organization...named Cardinals Top International Prospect by MLB.com...practiced with the St. Louis Cardinals at the Alternate Training Site at Hammons Field during the 2020 season, but was not listed on the Taxi Squad or Cardinals travel party...played 16 games for Los Mochis in the Mexican Winter League, batting .184 (9-for-49) with a double and nine RBI while posting a .310 on-base percentage...added to the Cardinals 40-man roster in November 2020...named a 2019 Baseball America Low Class A All-Star...named an MiLB.com 2019 St. Louis Organizational All-Star...named an Arizona Fall League Rising Star (Glendale)...batted .324 in 10 games for Glendale in the 2019 Arizona Fall League (11-for-41, 2 2B, 6 RBI, .439 OBP)... opened the 2019 season in Low-A Peoria's Opening Day lineup while still 18 years old, going 3-for-4 with a solo home run, two runs and a walk...collected his first professional five-hit game (5-for-5, 1 2B, 2 RBIs) on 7/14/19 vs. Great Lakes...assigned to High-A Palm Beach on 7/29/19, homering in his first games...has hit home runs in his first game at three different levels (DSL-Rookie, Low-A, High-A)...in 2018, tallied two four-hit games (7/21 vs. GCL Nationals)...appeared in two games for Springfield on 9/2 (0-for-3) and 9/3/18 (0-for-1) vs. Tulsa...named a 2017 Baseball America DSL All-Star...mother is a former teacher.

HURST

@ScottieHurst

Height: 5'10" **Bats:** L **Born:** 3/25/1996

Weight: 170 Throws: R School: Cal State Fullerton

Birthplace/Resides: Glendora, CA

Acquired: Selected in the third round (94th overall) of the 2017 First-Year

Player Draft



Hurst played in 12 games during 2021 Spring Training, batting .222 with a home run and two RBI...opened the 2019 season in Springfield's Opening Day lineup but ended up playing the majority of his season with High-A Palm Beach...collected first Double-A home run and two-hit game on 4/17/19 vs. Tulsa...ranked 5th among Cardinals Minor League outfielders with 13 outfield assists in 2019...opened his 2018 season in Peoria (Low-A) with a 10-game hitting streak (4/25-5/7), batting .341 over the stretch (15-for-44)... made High-A debut on 8/1/18...had stretch of 3+ hits on 8/6-8/8/18, batting .607 with nine runs and eight RBIs...hit safely in 22 straight home games (5/1-6/24/18) during 2018 season with Peoria...in 2017, tied for third in the New York-Penn League with six



triples (T6th among Cardinals minor leaguers)...had seven outfield assists and tied for the 2017 NY-Penn League lead in double plays converted among outfielders...named First Team All-Big West at Cal State Fullerton in 2017, when he led the Titans with 12 home runs as a junior...played two games in the College World series...went 5-for-5 with four home runs at Cal State Northridge on 5/20/17...played for the Alaska Goldpanners (Fairbanks, AK) of the Alaska Baseball League in 2014...was the Cardinals first selection in the 2017 draft, becoming the first initial Cardinals draft pick not selected in the first round since infielder Calvin Hayes in the 3rd round of the 2002 draft...attended Bishop Amat High School (La Puente, CA), where he was CIF Player of the Year, All Area Player of the Year and LA Times First Team as a senior in 2014 (.419 AVG, 25 RBIs, 0.60 ERA, 6 SV)...notable Bishop Amat alumni include three-time MLB All-Star Dan Haren and Kansas City Chiefs offensive coordinator Eric Bieniemy...favorites include Jacoby Ellsbury, Fenway Park, Jack Johnson (musician), Chili's (restaurant), Denzel Washington, Man on Fire (movie) and the Dodgers,

Evan KRUCZYNSKI

LG

MID

FSL

TEX

PCL

LHP @evankruz

Height: 6'4" Bats: L Born: 3/31/1995

Weight: 230 Throws: L **School:** East Carolina University

Birthplace/Resides: Franklin, WI/Greenfield, WI

15-19 4.64

Acquired: Selected in the ninth round (274th overall) of the 2017 First-Year

Player Draft

YR CLUB

18

Peoria

Palm Beach

Springfield

Springfield

Minor League Totals

Memphis



CAREER HIGHLIGHTS Selected as Minor League Invite for Spring Training each of the last three seasons (2019-21)...Kruczynski opened 2019 with Springfield, where he was 2-3 with a 6.64 ERA before a call up to Triple-A Memphis on 5/18/19...allowed three runs on six hits in Triple-A debut at San Antonio (5/18/19)...allowed three runs or fewer in just two of six starts for Memphis before returning to Springfield on 6/28...went 6.0+ innings in seven of last 10 Springfield starts, going 1-4 with a 4.35 ERA and 58 strikeouts over that stretch (62.0 IP)...struck out a career-high 11 batters on 8/10/19 vs. Arkansas (6.2 IP, 6 H, 1 R), following up a 10-strikeout game on 8/5/19 at Tulsa (6.2 IP, 7 H, 6 R)...Kruczynski made his Double-A debut with Springfield on 7/30/18 vs. Tulsa, throwing 7.0 shutout innings and striking out eight (2 H, 2 BB)...followed up his impressive debut with three more 7.0-inning outings, allowing a total of just three runs over his first 28.0 Double-A innings (0.96 ERA)...continued success in 2018 Arizona Fall League, posting a 1.99 ERA over 22.2 innings and striking out 20 over 6 starts (2-2) for the Surprise Saguaros...named a 2018 Arizona Fall League Rising Star... named Texas League Pitcher of the Week for 7/30-8/5/18...named a 2018 Florida State League Mid-Season All-Star...at ECU, was co-captain as a senior, starting 10 games with a 4.47 ERA before being drafted, fanning five or more batters in six starts...earned Third-Team All-America honors from D1baseball.com in 2016 as a junior, finishing 8-1 while standing among NCAA leaders in ERA (2.01, 22nd) and starts (17)...recorded 29 career quality starts at ECU...attended Franklin High School (WI), where he was twice named captain of the baseball team and helped the program to 90 wins over four years...was basketball team captain as a senior... majored in Recreation Park Management at ECU. PRONUNCIATION: kruh-zen-skee

Kyle

RHP @kyle_y_leahy

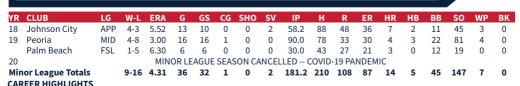
Height: 6'4" Bats: S Born: 6/4/1997

Weight: 207 Throws: R **School:** Colorado Mesa University

Birthplace/Resides: Longmont, CO/Boulder, CO

Acquired: Selected in the 17th round (513th overall) of the 2018 First-Year

Player Draft



In 2019, ranked among Cardinals Minor League pitchers in innings (123.0, 10th), ERA (3.73, 10th) and opponent batting average (.256, 10th)...in 2018, earned a save in each of his first two professional appearances, a win in his third and then started every game



the rest of the season...was 13-0 with a 1.41 ERA in his sophomore season at Colorado Mesa, earning 1st Team All-American, 1st Team Academic All-American and was the South Central Regional Tournament MVP...named All-State in baseball and basketball at Erie High School (Erie, CO)...played in Colorado Futures Game at Coors Field...his father, Tim, played college basketball at Kansas State while his uncle Tom Leahy played professionally in the Braves organization (made it to High-A Durham)...has a sister named Megan...enjoys the outdoors and skiing.

Matthew LIBERATORE

@libby3232

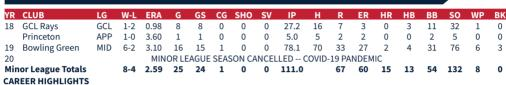
Height: 6'5" **Bats:** L **Born:** 11/6/1999

Weight: 200 Throws: L School: Coastal Carolina University

Birthplace/Resides: Peoria, AZ/Punta Gorda, FL

Acquired: Acquired from Tampa Bay with C Edgardo Rodriguez for OF Jose

Martinez and LF Randy Arozarena on Jan. 9, 2020



Liberatore enters the 2021 season ranked by MLB.com as the organization's No. 2 prospect and the No. 34 prospect in Major League Baseball...appeared in five games during 2021 Cardinals Spring Training, posting a 3.24 ERA with nine strikeouts over 8.1 innings...rated as having the "Best Curveball" among Cardinals minor leaguers in 2020 by Baseball America...at the time of his trade to St. Louis, was ranked by Baseball America as the No. 3 prospect in the Rays system...struck out a career-high 10 batters on 6/28/19 vs. Great Lakes (7.0 IP, 5 H, 101 pitches)...has allowed just two home runs over 111.0 career innings facing 459 total batters over his first two professional seasons (none vs. RHB)...named the Rays Minor League Pitcher of the Month for August 2018, going 2-1 with a 0.79 ERA (22.2 IP, 2 ER) and 27 strikeouts in five starts...was ranked by Baseball America as the No. 2 overall player in the 2018 MLB First-Year Player Draft but fell to the Rays at the 16th pick, where he became the highest selection of a high school pitcher in Tampa Bay's franchise history...went 8-1 with a 0.93 ERA (60.1 IP, 8 ER) as a senior at Mountain Ridge (AZ) High School and received Arizona Gatorade Baseball Player of the Year honors...committed to pitch at the University of Arizona before signing with the Rays...has been close friends with Cardinals No. 2 prospect Nolan Gorman since the pair were five years old and played on the same coach pitch team in Arizona.

LOPEZ

INF @irving_1616 **∑**

Height: 5'8" **Bats:** S **Born:** 6/30/1995

Weight: 175 Throws: R School: Florida International

Birthplace/Resides: Hermosillo, Sonora, MX

Acquired: Selected in the 19th round (574th overall) of the 2017 First-Year

Player Draft



CAREER HIGHLIGHTS

Played in seven games for Naranjeros de Hermosillo of the Mexican Pacific Winter League in 2020-21, going 3-for-12 (.250) with two doubles...Lopez finished 2019 among Springfield leaders in runs (2nd), hits (4th), doubles (3rd), triples (2nd), home runs (T5th), total bases (130, 2nd) and extra-base hits (29, 2nd)...homered in back-to-back games twice in his first two weeks of Double-A baseball after making his Springfield debut on Opening Day, going deep on 4/10/19 at Tulsa and 4/11 vs. Northwest Arkansas and then again on 4/14 vs. Northwest Arkansas and 4/15 vs. Tulsa, also recording his second-career two-homer game on 4/15... recorded walk-off home runs on 4/11/19 (11th inn., 2R HR) and 4/14/19 (10th inn., 2R HR), both vs. Northwest Arkansas...made Triple-A debut for Memphis on 6/14/19 with first Triple-A hit coming on 6/21/19 at Oklahoma City...debuted with High-A Palm



Beach on 7/23/18 with a home run at Daytona and had hits in 10 of his first 25 at-bats...with Low-A Peoria, had a career-best four hits at Wisconsin on 4/28/18...named a 2018 Midwest League Mid-Season All-Star...blasted two home runs for Johnson City at Pulaski on 7/30/17...named a 2017 Appalachian League Post-Season All-Star...led Florida International with a .335 average and .394 on-base percentage as a junior (2016), and batted .327 in 114 games during his FIU career...transferred from Arizona Western College to Florida International after his sophomore season...batted .429 with eight home runs at Arizona Western as a sophomore...hit over .400 in his final three seasons at Gila Ridge High School (Yuma, AZ).

Lars **NOOTBAAR**


Height: 6'3" **Bats:** L **Born:** 9/8/1997

Weight: 215 Throws: R School: Southern California

Birthplace/Resides: El Segundo, CA

Acquired: Selected in the 8th round (243rd overall) of the 2018 First-Year

Player Draft



ΥR	CLUB	LG	AVG	G	AB	R	н	2B	3B	HR	RBI	SH	SF	HP	ВВ	so	SB	CS	SLG OBP E
18	State College	NYP	.227	56	198	14	45	5	0	2	26	0	1	2	22	43	2	2	.283 .309 3
19	Peoria	MID	.245	29	106	17	26	4	1	5	18	0	0	0	16	13	2	1	.443 .344 1
	Palm Beach	FSL	.275	39	142	10	39	3	0	2	17	0	0	0	13	20	1	2	.338 .335 0
	Springfield	TEX	.269	33	93	12	25	2	1	0	3	0	1	0	16	22	1	1	.312 .373 1
20				MIN	IOR LI	EAGL	JE SE	ASON	I CAN	CELL	ED (COVID	-19 P	ANDE	MIC				
Mi	nor League Totals	s	.250	157	539	53	135	14	2	9	64	0	2	2	67	98	6	6	.334 .334 5

CAREER HIGHLIGHTS

Nootbaar participated in 2021 St. Louis Cardinals Spring Training as a non-roster invite, appearing in seven games (1-for-6, triple)... advanced from Low-A Peoria to High-A Palm Beach to Double-A Springfield in 2019--his first full season of professional baseball... Nootbaar made his Double-A debut with Springfield on 7/5/19, quickly recording a pair of three-hit games on 7/7 (3-for-4) at Arkansas and 7/12 (3-for-5) vs. Arkansas...while with Palm Beach, hit .355 (11-for-31) with two doubles and 14 RBIs with runners in scoring position....knocked in a career-high seven RBIs including a grand slam vs. Auburn on 8/24/18, helping State College turn a 7-0 deficit into an 11-10 win...hit .272 with 14 home runs and a .374 on-base percentage in 141 games at USC...his brother, Nigel, pitched for the Trojans (2012-14) and was a 12th-round pick of the Baltimore Orioles in 2014, playing two seasons in the minors... was two-time league MVP in football and baseball at El Segundo High School...notable El Segundo alumni include MLB Hall of Famer George Brett...named after his Dutch great-grandfather.

Tommy **PARSONS**

RHP@tommy_parsons12 **∑**

Height: 6'4" **Bats:** R **Born:** 9/1/1995

Weight: 205 Throws: R School: Adrian College (MI)

Birthplace/Resides: Columbus, OH

Acquired: Signed by the Cardinals as a non-drafted free agent on June 12,

2018

YR CLUB	LG	W-L	ERA	G	GS	CG	SHO	SV	IP	Н	R	ER	HR	НВ	ВВ	SO	WP	BK
18 Johnson City	APP	5-1	3.00	13	9	1	1	1	57.0	59	23	19	7	0	10	43	2	0
19 Peoria	MID	4-0	0.26	5	5	1	1	0	35.0	14	1	1	1	0	5	26	3	0
Palm Beach	FSL	3-2	2.13	7	7	1	0	0	42.1	41	14	10	1	0	7	39	1	0
Springfield	TEX	4-6	5.29	14	14	0	0	0	83.1	91	50	49	26	0	13	77	2	2
Memphis	PCL	0-1	9.00	1	1	0	0	0	5.0	7	5	5	2	1	2	6	0	0
20			MIN	OR LE	AGUE	SEAS	SON CA	NCEL	LED (COVID	-19 PA	NDEM	IC					
Minor League Tota	ls	16-10	3.40	40	36	3	2	1	222.2	212	93	84	37	1	37	191	8	2

CAREER HIGHLIGHTS

Parsons was selected to Major League Spring Training in 2020 and 2021 as a non-roster invitee...participated at the Alternate Training Site in Springfield, but did not travel to St. Louis or on the road with the Taxi Squad...ascended through four levels of the Cardinals system in 2019, starting with Low-A Peoria (4/4) and eventually earning a start with Triple-A Memphis (8/30)...spent majority of season with Springfield, debuting and earning a win on 6/15/19 at Corpus Christi (6.1 IP, 8 H, 2 R, 4 Ks)...threw 6.0+ innings in seven of first eight starts for Springfield, including 7.0 shutout innings at Arkansas on 7/7 and 8.0 one-run innings vs. Amarillo on 7/24...allowed five home runs on 7/29 vs. Corpus Christi (5.2 IP, 6 H, 6 ER, 5 K) after initially retiring 10 straight batters to open the game...reached 8.0+ innings in three straight starts for Peoria from 4/9-4/22/19, allowing just one run on 10 hits over the stretch (25.0 IP)...allowed just three runs across five consecutive starts for Palm Beach from 5/11-6/3, going 3-1 with a 0.58 ERA (31.1 IP)...fired a career-high 12 strikeouts across 8.0 one-hit scoreless innings on 6/3 vs. Lakeland...hit double-digit strikeouts (10)



for Springfield on 7/12 vs. Arkansas (6.0 IP, 5 H, 3 R)...named a 2018 Appalachian League Post-Season All-Star...in 2018, ranked third in the Appalachian League in ERA, T1st in shutouts and was second in WHIP (1.21)...ranked seventh among Cardinals minor league pitchers in 2018 in ERA...pitched two seasons for Battle Creek (MI) in the Northwoods Summer League...pitched in college for Division III Adrian College...at time of signing with Cardinals, was 11-0 with a 1.72 ERA and 109 strikeouts (94.0 IP)...over collegiate career, went 40-4 (24 CG) with a 2.21 ERA in 322.0 innings, striking out 288 to just 36 walks...named a 2017 Pre-Season All-American as a junior...2017 Michigan Intercollegiate Pitcher of the Year...went 44.2 innings in 2017 without allowing a walk (DIII all-time record)...tossed no-hitter as sophomore on 3/25/16 vs. Olivet College (MI)...played high school baseball at New Albany High School.

PATTERSON

LHP@jpatty55

✓

Height: 6'1" **Bats:** R **Born:** 10/30/1995

Weight: 202 Throws: L School: Texas Tech University

Birthplace/Resides: Dallas, TX/Garland, TX

Acquired: Selected in the 13th round (394th overall) of the 2017 First-Year

Plaver Draft

ΥR	CLUB	LG	W-L	ERA	G	GS	CG	SHO	SV	IP	Н	R	ER	HR	НВ	ВВ	SO	WP	ВК
17	Johnson City	APP	1-3	1.93	23	0	0	0	9	23.1	15	8	5	1	1	7	33	2	1
18	Palm Beach	FSL	4-3	3.64	51	0	0	0	4	64.1	51	29	26	2	3	23	72	3	0
19	Springfield	TEX	6-5	5.55	51	1	0	0	1	58.1	66	42	36	13	4	18	78	4	0
20				MIN	OR LE	AGUE	SEAS	SON CA	NCEL	LED (COVID	-19 PA	NDEM	IC					
Mir	or League Total	s	11-11	4.13	125	1	0	0	14	146.0	132	79	67	16	8	48	183	9	1

CAREER HIGHLIGHTS

Led the Texas League in appearances (51) in 2019 and finished T2nd on Springfield in wins (6)...has led or tied for league lead in appearances in each of first three professional seasons.....pitched on consecutive days six times in 2019...4.01 ERA over his final 28 appearances (29.2 IP) from 6/16-8/30 and 3.77 ERA over his final 16 appearances from 7/20-8/30 (19.1 IP)...struck out four batters in 1.1 scoreless innings (1 BB) at Midland on 8/24...3+ strikeouts in 12 relief outings with a season-high seven on 7/14 vs. Arkansas (3.1 IP, 1 H, 1 R)...threw a season-high 61 pitches on 8/30 vs. Midland (3.1 IP, 5 H, 1 R, 1 BB, 5 Ks)...led the Florida State League in 2018 in appearances (51) and holds (13), and ranked among league relievers in lowest opponent BA (.219, 4th), strikeouts/9 IP (10.07) and fewest baserunners/9 IP (10.77)...led all Cardinals minor league pitchers in appearances in 2018, pitching on consecutive days five times...in 2017, tied for Appalachian League lead in appearances (23) and ranked second in saves (9) and games finished (18), and fifth among Cardinals minor leaguers in saves...won Big 12 championship with Texas Tech in 2016...struck out 89 batters in 85.2 innings with a 3.78 ERA at TTU (2015-17)...four-year varsity at LV Berkner High School (TX), where he led the state in strikeouts in 2013 and '14...finished senior year HS 6-2 with a 0.33 ERA, 134 strikeouts and eight walks in 64.0 innings, including one perfect game and four games with 17 strikeouts...chose TTU over Arkansas, TCU, Baylor, Texas and Houston...electrical engineering major.

Delvin **PEREZ**

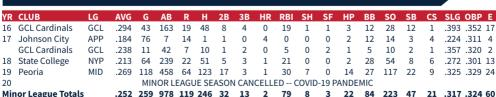
Height: 6'3" **Bats:** R **Born:** 11/24/1998

Weight: 195 Throws: R

Birthplace/Resides: San Juan, Puerto Rico/Loiza, Puerto Rico

Acquired: Selected in the 1st round (23rd overall) of the 2016 First-Year

Player Draft



CAREER HIGHLIGHTS

Perez made his first appearance at Major League Spring Training in 2021 (2-for-7, 2B, 3B, R, 2 RBI)...rated as the "Best Defensive Infielder" in the Cardinals organization by *Baseball America* for second straight season (2020-21)...named All-Star in the Midwest League (2019) and New York-Penn League (2018)...stole home as part of a delayed steal on catcher's return throw to the pitcher at Kane County (8/16/19)...ranked seventh among 2019 Midwest League leaders in hits (123)...ranked seventh in the 2016 Gulf Coast League in batting (.294)...collected career-highs in hits (5-for-5) at GCL Astros (7/8/16) and RBI (6) at GCL Mets (7/20/16) during the 2016 season...participated in Cardinals Spring Training Early Program in 2019 and in early workouts and seminars in 2020...played





in 19 games for Carolina in the Puerto Rican Winter League (2018-19)...in 2020, rated as having "Best Infield Arm" in Cardinals organization by Baseball America...attended Colegio Individualizado PJ Education School...full name is Delvin Perez Dippini.

Chase

OF @Cpinder_2

Height: 5'11" Born: 3/16/1996

Weight: 190 Throws: R **School:** Clemson University

Birthplace/Resides: Poquoson, VA

Acquired: Selected in the 7th round (214th overall) of the 2017 First-Year



Minor League Totals 11 .334 .355 5 **CAREER HIGHLIGHTS**

For the second straight season in 2019, Pinder split time between High-A Palm Beach and Springfield with the majority of his season spent in Florida...season-high three hits (3-for-5, 1 HR, 3 RBI) on 4/16 at Lakeland...best game with Springfield came on 6/17 at Midland, recording two singles and an RBI (2-for-4, 1 R)...assigned to Springfield from 6/14-6/23/19 and 7/6-7/11/19...tied for seventh among Cardinals minor leaguers in 2018 with 48 walks...made his Double-A debut with Springfield on 8/9/18, going 1-for-4 at San Antonio...reached base in 71 of 89 games played in 2018, including a 25-game on-base streak from 7/1-7/29/18 with Palm Beach (24-for-90, 23 BB during stretch)...in 2017, ranked eighth in the Appalachian League in batting (.320) and second in slugging (.438)...ranked third in 2017 among Cardinals minor leaguers in batting and OPS (.880)...in 122 career games, has a .996 fielding percentage with one error in 285 total chances...batted .289 with a .402 on-base percentage over three seasons (2015-17) at Clemson, hitting a career-best 11 home runs as a sophomore...older brother, Chad, is an infielder for the Oakland A's and is the former Texas League Player of the Year with Midland in 2015...his father, Chris, played college baseball at Florida State and Virginia Commonwealth...attended Poquoson High School (VA).

Nick

OF @nplum11


Height: 5'11" Born: 7/31/1996

Weight: 230 Throws: L School: Brother Rice (MI) High School

Birthplace/Resides: Royal Oak, MI/Lathrup Village, MI

Acquired: Selected in the 1st round (23rd overall) of the 2015 First-Year

Player Draft



IK CLUB	LU	AVG	<u> </u>	AD	- K		<u> </u>	30	пк	KDI	эп	эг	nr.	DD	30	30	ட	SLU UDP E	
15 GCL Cardinals	GCL	.228	51	180	43	41	8	5	1	22	1	2	6	39	56	8	6	.344 .379 1	
16 Johnson City	APP								DID N	IOT PI	_AY	INJU	RED						
17 Peoria	MID	.198	92	278	36	55	11	1	4	17	0	1	14	53	109	8	9	.288 .353 4	
18 Peoria	MID	.205	104	336	54	69	15	3	8	30	1	0	7	67	131	10	7	.339 .349 7	
19 Palm Beach	FSL	.176	96	289	35	51	15	2	5	29	3	5	12	47	119	3	3	.294 .312 1	
20			MIN	IOR LI	EAGL	JE SE	ASON	I CAN	CELL	ED (COVID	-19 P	ANDE	MIC					
Minor League Totals	5	.199	343	1083	168	216	49	11	18	98	5	8	39	206	415	29	25	.315 .345 6	
CAREER HIGHLIGHT	S																		

Plummer has drawn a walk in one out of every six plate appearances (15.3%)...in 2018, ranked fifth in Midwest League and led Cardinals Minor Leaguers with 67 walks...in 2017, ranked fifth among Cardinals Minor Leaguers with 53 walks...in 2016, missed entire season with right wrist injury...in 2015, led Gulf Coast League in runs (43) and walks (39), ranked T2nd in triples (5), 8th in on-base percentage (.379)...ranked among Cardinals leaders in 2015 in triples (5, 7th) and on-base percentage (10th)...posted nine games with multiple walks with a season-high three twice (7/11/15 at GCL Nationals & 8/25/15 vs. GCL Mets)...scored a run in 31 of 51 games...reached base safely via a hit, walk or HBP in 48 of 51 games...as a senior at Brother Rice HS, batted .520 with 68 runs, 32 stolen bases and 22 doubles in 41 games...signed letter of intent to the University of Kentucky.



QUEZADA

RHP@JQuezada25 **☑**

Height: 6'9" **Bats:** R **Born:** 8/25/1994

Weight: 260 Throws: R

Birthplace/Resides: Santo Domingo, Dominican Republic

Acquired: Acquired by the Cardinals from Philadelphia in exchange for cash

considerations on Feb. 10, 2021

YR CLU	JB	LG	W-L	ERA	G	GS	CG	SHO	SV	IP	Н	R	ER	HR	НВ	ВВ	SO	WP	BK
13 DSI	L Twins	DSL	0-1	10.29	11	5	0	0	0	14.0	14	21	16	0	2	28	12	14	0
14 DSI	L Twins	DSL	1-0	3.99	18	0	0	0	0	29.1	13	17	13	0	0	46	38	15	0
15 GCI	L Twins	GCL	2-1	3.38	19	0	0	0	7	21.1	14	9	8	1	0	12	23	13	0
16 Eliz	abethton	APP	2-1	5.04	19	0	0	0	3	30.1	24	21	17	1	4	21	29	15	1
17							DID	NOT F	LAY -	- INJUR	ED								
18 Cec	dar Rapids	MID	1-1	0.93	4	0	0	0	2	9.2	7	3	1	0	0	2	10	0	1
Eliz	abethton	APP	2-2	2.35	12	0	0	0	2	23.0	18	8	6	0	2	12	21	2	0
19 For	t Myers	FSL	7-2	3.44	33	0	0	0	2	52.1	50	29	20	2	1	28	49	11	0
20 Mia	nmi	MLB	0-0	9.00	3	0	0	0	0	3.0	4	3	3	1	0	1	2	0	0
Minor L	eague Totals		15-8	4.05	116	5	0	0	16	180.0	140	108	81	4	9	149	182	70	2
Major L	eague Totals		0-0	9.00	3	0	0	0	0	3.0	4	3	3	1	0	1	2	0	0
-	нісні існтс																		

Quezada was signed by the Twins as an international free agent on 9/10/12...signed by the Marlins as a Minor League free agent on 12/18/19...clamed off waivers by the Phillies on 10/30/20 before being acquired by the Cardinals...entered 2021 Major League Spring Training as one of two pitchers in Cardinals camp who have MLB experience without playing a game in Double-A or Triple-A (RHP Jordan Hicks)...was second-tallest pitcher to appear in a MLB game in 2020 behind Tampa Bay RHP Aaron Slegers (6'10")... made MLB debut with Marlins vs. Philadelphia on 9/12/20...one of 18 players to make their MLB debut for Marlins in 2020...has not started a game since 7/1/13 in the Dominican Summer League...tied for Fort Myers (High-A) team lead with seven wins in 2019... suffered a right shoulder injury in June 2017, missing the entire season...career-high 3.1 innings pitched on 7/2/19 at Clearwater with Fort Myers...career-high six strikeouts twice, most recently at Wisconsin (8/20/18)...pitched for Toros del Este in the 2021 Dominican Winter League (5 G, 4.50 ERA)...recorded first MLB strikeouts vs. Boston on 9/15/20, striking out former Cardinals Yairo Munoz in the 9th inning...named a 2019 Florida State League Mid-Season All-Star...if Quezada pitches for St. Louis, he would be the tallest player in Cardinals history (Lee Guetterman, Mike Naymick both 6'8")...if pitches for Springfield, would becomes the team's first alumni with a last name beginning with the letter Q.

HISTORY



Roel **RAMIREZ**

Height: 6'0" **Bats:** R **Born:** 5/26/1995

Weight: 220 Throws: R School: United South HS (TX)

Birthplace/Resides: Laredo, TX

Acquired: Acquired from Tampa Bay with OF Justin Williams and LHP Gene-

sis Cabrera for CF Tommy Pham on July 31, 2018

ΥR	CLUB	LG	W-L	ERA	G	GS	CG	SHO	sv	IP	н	R	ER	HR	НВ	ВВ	SO	WP	вк
13	GCL Rays	GCL	3-4	5.86	12	1	0	0	0	27.2	35	22	18	0	5	6	16	1	0
14	Princeton	APP	6-2	1.86	12	6	0	0	2	53.1	41	19	11	2	1	6	29	3	0
15	Hudson Valley	NYP	4-3	2.97	13	13	0	0	0	69.2	67	27	23	3	1	11	43	5	0
16	Bowling Green	MID	7-8	4.68	25	18	0	0	3	107.2	126	68	56	10	5	30	79	9	3
17	Bowling Green	MID	1-0	3.00	2	0	0	0	1	6.0	5	2	2	1	0	3	7	4	0
	Charlotte	FSL	2-3	5.52	26	6	0	0	0	58.2	69	38	36	7	7	22	53	1	0
18	Charlotte	FSL	0-0	0.00	8	0	0	0	1	12.2	4	0	0	0	1	0	14	1	0
	Montgomery	SOU	3-1	3.32	26	1	0	0	0	40.2	37	19	15	4	1	17	46	6	0
	Springfield	TEX	0-0	5.06	10	0	0	0	0	10.2	8	6	6	1	1	5	10	2	0
19	Springfield	TEX	5-3	4.98	41	5	0	0	1	72.1	76	45	40	6	8	29	80	10	0
	Memphis	PCL	1-0	0.00	2	0	0	0	0	3.0	0	0	0	0	0	1	5	0	0
20	St. Louis	MLB	0-0	81.00	1	0	0	0	0	0.2	6	6	6	4	1	1	1	1	0
Mir	or League Totals	5	32-24	4.03	177	50	0	0	8	462.1	468	246	207	34	30	130	382	42	3
Ma	jor League Totals	5	0-0	81.00	1	0	0	0	0	0.2	6	6	6	4	1	1	1	1	0
CAI	REER HIGHLIGHT	S																	

Ramirez made his Major League debut at the Chicago White Sox on 8/16/20, entering in the 5th inning and recording his first MLB strikeout (Luis Roberts)...began his first full season in the Cardinals organization on Springfield's Opening Day roster in 2019... seven straight scoreless outings of at least 1.0 inning between 6/12 and 7/3/19, allowing just four hits and two walks over 12.1 innings (23 Ks) during that stretch...made Triple-A debut with Memphis on 8/31/19 at lowa, striking out three and walking one across 2.0 shutout innings...did not allow a hit in either appearance with Memphis (8/31, 9/2)...assigned to Springfield with LHP Genesis Cabrera following their acquisition from Tampa Bay on 7/31/18...debuted with Cardinals at Northwest Arkansas on 8/2 (1.0 IP, 1 R, 2 H)...struck out at least one batter in seven of 10 appearances for Springfield in 2018...opened 2018 season with 16.2 straight innings without an earned run for High-A Charlotte and Double-A Montgomery...made Double-A debut with Montgomery on 5/3/18 at Jacksonville...struck out a career-high eight batters on 6/9/16 at Fort Wayne (6.0 IP, 3 H, 1 BB, 0 R)...named a 2015 New York-Penn League Mid-Season All-Star...in 2014, led Short-A Princeton in ERA (1.86) and wins (6)...originally drafted by Tampa Bay in the eighth round of the 2013 First-Year Player Draft...only person from his high school to play professional baseball...posted a 2.64 ERA in 45.0 innings while batting .371 with three home runs and 10 RBI as a first baseman as a senior in high school...signed letter of intent to play baseball at San Jacinto Junior College (Pasadena, TX).

Griffin ROBERTS

RHP @Griff_Roberts **∑** \$

RHP

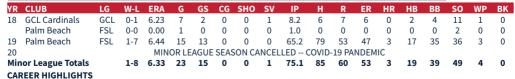
Height: 6'3" **Bats:** R **Born:** 6/3/1996

Weight: 210 Throws: R School: Wake Forest University

Birthplace/Resides: Midlothian, VA/Hartfied, VA

Acquired: Selected as the Cardinals' Competitive Balance Round A Pick

(43rd overall) in the 2018 First-Year Player Draft



Roberts trained at the Alternate Training Site in Springfield but did not travel as a member of the Taxi Squad...started four games for the Glendale Desert Dogs in the 2019 Arizona Fall League, where he had a 3.68 ERA and 18 strikeouts in 14.2 innings...closed 2019 season on a high note, striking out six and allowing just one run over 5.0 innings (5 H, 1 BB) at Bradenton...three 6.0 shutout innings (3 H, 2 BB, 3 Ks) at Charlotte on 8/4/19...3.49 ERA when reaching at least 5.0 innings (39.0 IP) in a start and a 2.63 ERA when lasting 6.0 innings (24.0 IP)...originally a college walk-on at Wake Forest, he ascended to an All-ACC closer and later an All-ACC



Friday night starter...broke the Wake Forest school record for strikeouts/9 IP in a career (12.39) and single-season (13.50) in 2017... was named 2nd Team All-Atlantic Coast Conference in 2018 and was a three-time ACC Pitcher of the Week...led ACC with 130 strikeouts in 2018 and ranked ninth in the NCAA, posting the second-highest season mark in Deamon Deacons history...previously drafted by the Minnesota Twins in the 29th round of the 2017 draft, but did not sign.

ROBERTSON

55 @KramerR3 **∑**

Height: 5'10" **Bats:** R **Born:** 9/20/1994

Weight: 175 Throws: R School: Louisiana State University

Birthplace/Resides: Ruston, LA/McGregor, TX

Acquired: Selected in the 4th round (124th overall) of the 2017 First-Year

Player Draft



Robertson trained at the Alternate Training Site in Springfield but was not called up to St. Louis and did not travel on the Taxi Squad...continued his steady climb through the Cardinals system in 2019 as a part of Double-A Springfield's Opening Day lineup and eventually making his Triple-A debut with Memphis on 5/9...went 1-for-3 in Double-A debut at Northwest Arkansas (4/4/19)... recorded first Triple-A hit on 5/17 (1-for-1, 1 R)...season-high 12-game on-base streak with Springfield from 4/19-5/3/19 (.275, 11-for-40, 2 HR, 3 2B, 6 RBIs, 12 BB)...hit two home runs on 5/1 at Amarillo...hit home runs in three straight games from 4/9-11 (6-for-10, 6 RBIs, 7 R) with the first two games at Tulsa and the third vs. Northwest Arkansas in his Hammons Field debut...homered off rehabbing Clayton Kershaw on 4/9 at Tulsa...spent all off 2018 with High-A Palm Beach, leading the team in games (121), at-bats (460), runs (74), hits (116), doubles (24), total bases (152) and steals (15)...among Florida State League leaders in games (T3rd), at-bats (5th), runs (2nd) and hits (T6th)...at Louisiana State, was 6-for-30 batting lead-off and starting all seven games for LSU in the 2017 College World Series...named First Team All-SEC as a junior (2016)...was previously drafted by the Cleveland Indians in the 32nd round of the 2016 First-Year Player Draft...played quarterback at Midway High School (TX), leading the school to the Texas 5A State Playoffs his junior and senior seasons...his father, Randy Robertson, is a former Louisiana Tech quarterback...his mother, Kim Mulkey, is the head women's basketball coach at Baylor, played basketball at Louisiana Tech and was a member of the 1984 Team USA Women's Olympic Basketball Team during the Los Angeles Olympics, where she won gold (vs. Korea) and averaged 5.3 points per game...on Feb. 18, 2020, Mulkey reached 600 career wins in fewer games (700) than any other Div. 1 men's or women's coach in NCAA history.

ROBLES

Height: 6'1" **Bats:** L **Born:** 4/29/1998

Weight: 211 Throws: L

Birthplace/Resides: Imbert, D.R./Santiago de los Imbert, D.R.

Acquired: Acquired from Pittsburgh in exchange for International Bonus

Pool space on Sept. 2, 2020



Robles ranked first in the Eastern League in complete games in 2019 and tied for first in shutouts...the three complete games were the second-most in a single season in Altoona Curve history and tied for second in all Minor League Baseball...was named Eastern





League Pitcher of the Week (8/26-9/2/19)...2019 MiLB.com Organization All-Star...ranked third amongst Pirates Minor Leaguers with 124 strikeouts...allowed just six runs over his final five Double-A starts (34.0 IP) with a 1.59 ERA over the stretch...threw a career-high 9.0 innings in a complete game shutout against Akron on 8/26/19 (5 H, 1 BB, 5 K)...threw 6.0+ innings in 10 of 18 career Double-A starts...in 2018, ranked seventh in the South Atlantic League in ERA and fifth among starting pitchers in fewest walks per 9.0 innings (2.03)...ranked fourth among all Pirates Minor Leaguers in ERA (3.33)...in 2017, ranked eighth in the Appalachian League in ERA, first in starts and innings pitched, second in fewest walks per 9.0 innings (2.09) and fewest baserunners per 9.0 innings (11.87) and fourth in batting average against (.265)...signed by the Pirates as a non-drafted free agent on 7/2/14...pitched for Estrellas de Oriente in the 2020-21 Dominican Winter League (2-1, 5.06 ERA, 10.2 IP).

RODRIGUEZ

Height: 6'0" **Bats:** R **Born:** 6/11/1997

AVG

.322 40

.000 1

.280 47

.258 76 291 26 75 15 2 8 47 0 2 0 13 60 0 0

.276 71 268

.222 14 45

Weight: 245 Throws: R

DSL

FSL

APP

MID

FSL

TEX

runs and 12 RBIs, posting four games with 3+ hits.

Birthplace/Resides: Santiago de los Caballeros, D.R.

143

3 0 0 0 0 0 0 0 0 0

182 28 51 14

Acquired: Signed by the Cardinals as a non-drafted free agent on Jan. 26,

30 46 10 3

28

2 10

74

2B

14 0

1

2016

16 DSL Cardinals

Johnson City

Palm Beach

Springfield

17 Palm Beach

YR CLUB

18 Peoria

19



0

0

0

0 0

15

0 0

0

0

17 31

16 53

SLG OBP E

.580 .400 2

.000 .000 0

.451 .343 2

.405 .288 3

.407 .321 10

.311 .255 0

20		AINOR I F	AGUE SE	ΔSON (ANCEL	FD 0	OVID.	.19 PA	NDF	МІС						
											470			400		
Minor League Totals	.275 2	49 932	114 256	54	6 28	158	0	9	6	67	178	0	0	.436	.324	17
CAREER HIGHLIGHTS																
Rodriguez is rated as the "E	Best Defens	sive Catc	her" in th	e Card	inals org	ganizati	ion en	tering	the	seas	on by I	Baseb	all A	meric	a's "B	est
Tools" surveyin 2020, was	s invited to	Major Le	eague Sp	ring Tra	ining in	Jupite	r as a	non-r	oster	invit	teeh	as thr	own	out 4	1.0%	(99
CS/243 SB ATT) of attempte	ed baseste	alers ove	r four sea	sons	enters 2	020 sea	ason r	anked	by N	ILB.c	om as	the 0	Cardi	nals N	lo. 11	
prospectplayed in a caree	er-high 85	games be	etween H	igh-A P	alm Bea	ch and	Sprin	gfield	l in 20	019	.made	Doub	ole-A	debu	t with	
Springfield on 7/30/19 vs. 0	Corpus Chr	isti, reco	rding his	first hit	on 8/3	at Arka	nsas a	nd hi	s first	hon	ne run	on 9/	2 vs.	Midla	nd (3	-for-4,
1 RBI, 1 R)four games of 2	+ hits for H	High-A Pa	ılm Beach	from 4	4/18-4/2	3/19 (1	0-for-	14, 2 H	HR, 6	RBIs	, 4 R),	includ	ding	home	rs in b	oack-
to-back games (4/18, 4/20).	18-game	on-base	streak fr	om 4/1	8-5/17/1	9 for Pa	alm B	each,	batti	ng .4	06 dur	ing th	ne sti	retch	28-fo	r-69,
4 HR, 14 RBIs) on top of a 1	3-game on	-base str	eak from	5/22-6	/7/19, b	atting .	275 ov	er th	at str	etch	(14-fo	r-51).	in 2	018, r	anked	ı
second among Midwest Lea	ague catch	ers throv	wing out 4	16.8% (36 CS/7	7 SB AT	T) of b	oase s	teale	rsh	it two	hom	e run	ıs vs.	Clinto	n in
consecutive plate appearan	nces on 5/1	L4/18in	2017, hit	safely	in 33-of	-47 gan	nes at	John	son C	City (I	Rookie	e) with	า 14 เ	multi-	hit ga	mes
career-high 12-game hitting	g streak fro	om 8/3-8,	/20/17, ba	atting .	388 (19-	for-49).	care	er-hig	h five	RBI	s vs. E	lizabe	thto	n on 8	3/12/1	7
threw out 48.5% of attempt	ted basest	ealers in	2017 (16	CS/33 S	SB ATT).	hit saf	fely in	each	of his	s first	nine	orofe	ssion	ıal gar	nes in	the
Dominican Summer League	e in 2016 (:	13-for-38	, .342)b	atted .!	571 (12-	for-21)	over f	ive ga	mes	from	8/9-8/	15/16	6 wit	h thre	e hon	ne

HR RBI SH

7

5 36

7

1

1

37 0

31 0 1

7 0 0 0 2

0 1 1

HP BB SO SB

3 19 19 0 0

2

5



SANCHEZ

Height: 6'1" Bats: R Born: 1/20/1997

Weight: 200 Throws: R

Birthplace/Resides: Carora, Venezuela

Acquired: Acquired from New York (N.L.) for cash considerations on Feb. 12,

2021

ΥR	CLUB	LG	AVG	G	AB	R	н	2B	3B	HR	RBI	SH	SF	HP	ВВ	so	SB	CS	SLG OBP E
14	DSL Mets	DSL	.303	50	175	21	53	7	0	3	24	2	1	4	27	31	6	6	.394 .406 5
15	GCL Mets	GCL	.278	46	162	20	45	6	0	0	17	0	0	3	12	26	2	0	.315 .339 2
	Kingsport	APP	.182	3	11	2	2	0	0	0	3	0	0	0	0	2	0	0	.182 .182 0
16	Brooklyn	NYP	.216	46	171	15	37	10	0	0	11	0	0	0	10	26	2	0	.275 .260 6
17	Columbia	SAL	.231	56	182	20	42	3	0	1	15	2	1	2	13	26	2	3	.264 .288 4
18	St. Lucie	FSL	.274	38	135	11	37	9	0	2	16	0	2	0	5	15	1	1	.385 .296 2
	Columbia	SAL	.259	50	193	26	50	11	1	4	22	0	2	0	10	23	1	1	.389 .293 3
19	Syracuse	INT	.179	21	56	5	10	4	0	0	3	0	1	3	5	11	0	1	.250 .277 2
	Binghamton	EAS	.278	71	270	28	75	13	0	1	30	0	0	1	23	52	1	0	.337 .337 5
20	New York (N.L.)	MLB	.111	5	9	0	1	0	0	0	0	0	0	0	1	3	0	0	.111 .200 0
Min	or League Totals		.259	318	1355	148	351	63	1	11	141	4	7	13	105	212	15	12	.331 .317 29
-	or League Totals EER HIGHLIGHTS		.111	5	9	0	1	0	0	0	0	0	0	0	1	3	0	0	.111 .200 0

Sanchez was acquired by the Cardinals five days before pitchers and catchers reported for the 2021 season...enters the season ranked by MLB.com as the Cardinals No. 24 prospect...initially signed by the Mets as an International free agent on 7/2/13...made Major League debut on 8/10/20...made four starts for Mets in 2020...recorded first MLB hit at the Yankees on 8/28/20, singling up the middle...has thrown out 46.4% of attempted base stealers (174 CS/375 SB ATT) over Minor League career...posted a career-high 18-game hitting streak for Double-A Binghamton from 6/1-6/27/19, batting .406 (26-for-64) with seven doubles and nine RBI during the stretch...set career highs in games (78), hits (87), runs (37), doubles (20), triples (1), home runs (6) and RBI (38) between Low-A Columbia and High-A St. Lucie in 2018...named the Sterling Award Winner for the DSL Mets in 2014, designating the Most Valuable Player at each level in the Mets organization...2014 Dominican Summer League Mid-Season All-Star...originally played shortstop but converted to catcher as a teenager prior to signing with Mets...learned English in order to better communicate with pitching staff.

SANTOS

Height: 6'1" **Bats:** R **Born:** 9/20/1994

Weight: 220 Throws: R

Birthplace/Resides: Villa Altagracia, DR

Acquired: Signed by the Cardinals as a non-drafted free agent on Jan. 4,

2012

ΥR	CLUB	LG	W-L	ERA	G	GS	CG	SHO	SV	IP	Н	R	ER	HR	НВ	ВВ	SO	WP	BK
12	DSL Cardinals	DSL	1-2	1.52	16	1	0	0	3	29.2	18	7	5	0	2	11	24	9	2
13	DSL Cardinals	DSL	3-4	2.48	12	12	0	0	0	58.0	52	26	16	1	1	16	55	6	1
14	GCL Cardinals	GCL	1-2	4.50	9	6	0	0	0	32.0	29	17	16	2	2	16	27	2	0
15	Johnson City	APP	1-6	7.15	12	10	0	0	0	45.1	63	44	36	5	3	26	23	7	0
16	Johnson City	APP	3-3	4.53	13	8	0	0	1	49.2	59	38	25	5	2	20	44	14	0
17	Peoria	MID	2-1	3.54	11	0	0	0	0	20.1	20	8	8	2	1	7	15	1	0
	Palm Beach	FSL	5-3	2.81	27	6	0	0	3	64.0	66	28	20	3	4	19	44	6	2
18	Palm Beach	FSL	0-1	4.50	4	0	0	0	0	4.0	2	2	2	0	0	6	1	1	0
	Springfield	TEX	1-2	5.49	34	1	0	0	0	57.1	67	39	35	6	2	26	46	12	0
19	Palm Beach	FSL	1-1	3.00	34	2	0	0	2	57.0	51	21	19	3	2	24	65	12	0
20				MIN	OR LE	AGUE	SEAS	SON CA	ANCEL	LED (COVID	-19 PA	NDEM	IIC					
Miı	nor League Total	s	17-25	3.92	172	46	0	0	9	417.1	427	230	182	27	19	171	344	70	4

CAREER HIGHLIGHTS

Santos appeared in five games for Estrellas de Oriente of the Dominican Winter League in 2020-21, recording one save (5.1 IP, 1.69 ERA, 5 K)...after spending most of 2018 with Springfield, Santos spent all of 2019 with High-A Palm Beach, ranking among team leaders in games (34, 2nd), holds (6, 2nd), innings (57.0, 8th) and strikeouts (65, 4th)...posted an impressive 2.00 ERA over his final





19 appearances of 2019 (6/27-8/28), striking out 50 batters in 36.0 innings over that stretch...named a 2018 Texas League Mid-Season All-Star...made Double-A debut with Springfield on 4/6/18 with a scoreless inning at Midland...ranked among Springfield leaders in 2018 in games (34, 1st), innings (57.1, 5th) and strikeouts (46, T4th)...ranked third on Palm Beach in 2017 in games finished (10)...named a 2017 Florida State League Pitcher of the Week (8/7-13)...went 1-0, tossing 7.0 innings allowing two runs in one start during the 2016 Appalachian League playoffs...started the 2014 Gulf Coast League playoff semifinal game vs. GCL Red Sox (8/29), throwing 3.2 innings in a no-decision.

Alvaro

@alvaroseijas10

Height: 6'0" Born: 10/10/1998

Weight: 175 Throws: R

Birthplace/Resides: Maracay, VZ/Tumero, VZ **Acquired:** Signed by the Cardinals as a non-drafted free agent on July 2,

2015

																	_		
YR	CLUB	LG	W-L	ERA	G	GS	CG	SHO	SV	IP	н	R	ER	HR	НВ	BB	SO	WP	BK
16	DSL Cardinals	DSL	2-0	4.19	4	4	0	0	0	19.1	20	10	9	0	0	6	22	0	1
	GCL Cardinals	GCL	3-2	3.06	10	9	0	0	0	50.0	48	21	17	4	2	13	33	6	1
17	Johnson City	APP	4-3	4.97	12	12	0	0	0	63.1	79	42	35	2	7	20	63	9	0
18	Peoria	MID	5-8	4.52	25	22	0	0	1	129.1	149	72	65	14	9	61	84	12	1
19	Peoria	MID	4-5	2.93	14	14	1	1	0	80.0	73	30	26	6	7	28	71	7	0
	Palm Beach	FSL	4-1	2.65	10	10	0	0	0	54.1	54	21	16	2	2	26	43	4	0
20				MIN	OR LE	AGUE	SEAS	SON CA	NCEL	LED C	COVID-	19 PA	.NDEM	IC					
Mir	or League Totals		22-19	3.81	75	71	1	1	1	396.1	423	196	168	28	27	154	316	38	3

CAREER HIGHLIGHTS Seijas was impressive in 2019, setting career bests in wins (8), ERA (2.81), games started (24), innings (134.1) and strikeouts (114) while giving up just eight home runs across both levels of Single-A ball...named a 2019 Midwest League West All-Star...made High-A debut with Palm Beach on 7/6/19 at Fort Myers (5.0 IP, 4 H, 2 ER, 5 Ks)...shut out opponents for 19.0 consecutive innings from 8/3-8/22/19 while with Palm Beach, spanning parts of four starts...tossed a season-high 7.1 shutout innings for Peoria at Wisconsin on 6/1/19, giving up three hits and striking out three...in 2017, ranked ninth in the Appalachian League in ERA (4.97)...in 2016, ranked ninth among Cardinals minor league pitchers in ERA (3.38) and opponent batting average (.252)...threw 5.0 scoreless innings of three-hit ball with three strikeouts for a win in the 2016 GCL Playoff semi-finals vs. GCL Red Sox (9/4)...was 16 years old when he signed with St. Louis. PRONUNCIATION: SAY-hoss.

Evan

@zack thompson25

Height: 6'3" Born: 4/23/1997 Bats: L

Weight: 200 School: College of Charleston Throws: L

Birthplace/Resides: Pineville, NC/Chester, SC

Acquired: Selected in the 16th round (483rd overall) of the 2018 First-Year

Player Draft

YR CLUB	LG	W-L	ERA	G	GS	CG	SHO	SV	IP	Н	R	ER	HR	НВ	ВВ	so	WP	BK
18 Johnson City	APP	0-0	1.76	20	1	0	0	5	30.2	23	6	1	1	1	12	35	1	0
19 Peoria	MID	3-6	3.25	41	0	0	0	5	61.0	59	27	22	3	5	26	56	5	0
20			MIN	OR LE	AGUE	SEAS	SON CA	NCEL	LED (COVID	-19 PA	NDEM	IC					
Minor League Totals		3-6	2.75	61	1	0	0	10	91.2	82	33	28	4	6	38	91	6	0

CAREER HIGHLIGHTS

Sisk ranked T9th among Cardinals Minor League pitchers in 2019 with five saves (5-for-5)...made Low-A debut with Peoria on 4/17/19 against Clinton, striking out four over 2.0 scoreless innings...finished 2019 season with eight straight outings (10.1 IP) without an earned run, allowing just four hits over the stretch...in 2018, tied for the Appalachian League lead with four holds and ranked fifth in fewest baserunners/9 IP (10.08)...struck out career-high five batters over 2.1 scoreless innings in professional debut with Johnson City (6/22/18) against Kingsport...didn't allow a run in 13 of final 15 appearances for Johnson City...allowed over one run just once in 20 appearances in 2018 (2 ER, 8/4/18 at Greeneville)...in college, was 10-3 with a 2.96 ERA in 2018, ranked T7th in the NCAA Division I in wins...finished collegiate career 16-7 with a 3.69 ERA, striking out 162 in 204.1 innings (47 G, 32 GS)...named All-State as a sophomore, junior and senior at Lewisville High School (Richburg, S.C.)...posted a 0.97 ERA with 114 strikeouts as a senior, including a 12-strikeout no-hitter in his final high school game...member of state championship basketball team as a sophomore...full name is Samuel Evan Sisk.



Zack THOMPSON

LHP@zack_thompson25

Height: 6'2" Bats: L Born: 10/28/1997

Weight: 225 Throws: L School: University of Kentucky

Birthplace/Resides: Anderson, IN/Selma, IN

Acquired: Selected in the 1st round (19th overall) of the 2019 First-Year

Player Draft



YR CLUB	LG	W-L	ERA	G	GS	CG	SHO	SV	IP	Н	R	ER	HR	НВ	ВВ	SO	WP	ВК
19 GCL Cardinals	GCL	0-0	0.00	2	2	0	0	0	2.0	3	1	0	0	0	0	4	0	0
Palm Beach	FSL	0-0	4.05	11	0	0	0	0	13.1	16	6	6	0	3	4	19	2	0
20			MIN	OR LE	AGUE	SEAS	SON CA	NCEL	LED (COVID-	-19 PA	NDEM	IC					
Minor League Totals		0-0	3.52	13	2	0	0	0	15.1	19	7	6	0	3	4	23	2	0

Thompson was a 2020 St. Louis Cardinals Spring Training non-roster invitee...participated in the Alternate Training Site in Springfield but did not travel with the Taxi Squad...was eased into the Cardinals system following last year's June First-Year Player Draft, appearing in 13 games (2 GS) for the Gulf Coast League Cardinals and High-A Palm Beach while being held to between 0.2 and 2.0 innings in every appearance...shut out opponents in nine of his first 13 professional appearances and allowed more than one run just once (7/11 at Clearwater, 3 ER)...ended the 2019 season at Kentucky ranked 11th nationally in strikeouts/9 IP (13.00) and fifth in total strikeouts (130)...his 130 strikeouts in 2019 were the second most in UK history (Joe Blanton, 133 Ks, 2002) and surpassed New York Yankees lefty James Paxton for the most by a lefty in school history...his 268 career strikeouts (196.2 IP) place him fourth on UK's all-time list...finished career at Kentucky 16-5 with a 3.20 ERA and 1.14 WHIP...named a 2019 Collegiate Baseball Second Team All-American, Baseball America Third-Team All-America, and was Second-Team All-SEC...posted a 0.98 ERA over 185.2 innings for his entire varsity career at Wapahani High School (IN), winning the 2A State Championship as a sophomore in 2016...favorite team is the Chicago Cubs...originally drafted by the Tampa Bay Rays in the 11th round of the 2016 First-Year Player Draft...full name is Zachary David Thompson.

Justin TOERNER

□F @j_toerner **⊻**

Height: 5'11" **Bats:** L **Born:** 8/11/1996

Weight: 180 Throws: L School: Cal State-Northridge

Birthplace/Resides: Scottsdale, AZ/Temecula, CA

Acquired: Selected in the 28th round (843rd overall) of the 2018 First-Year

Player Draft

_																			
ΥR	CLUB	LG	AVG	G	AB	R	н	2B	3B	HR	RBI	SH	SF	HP	ВВ	SO	SB	CS	SLG OBP E
18	State College	NYP	.292	50	171	26	50	5	1	1	10	2	1	4	24	34	11	2	.351 .390 1
	Palm Beach	FSL	.300	10	40	8	12	5	0	0	3	0	0	0	5	9	0	0	.425 .391 0
	Peoria	MID	.500	7	20	4	10	0	1	0	4	0	0	1	5	2	0	1	.600 .600 0
19	Palm Beach	FSL	.290	54	193	39	56	5	1	4	29	2	2	5	33	50	4	5	.389 .403 1
	Springfield	TEX	.211	49	166	30	35	5	0	7	18	1	0	4	28	55	10	3	.367 .338 0
20				MIN	NOR LI	EAGL	JE SE	ASON	I CAN	CELL	ED (COVID	-19 P	ANDE	MIC				
Mi	nor League Totals	s	.276	170	590	107	163	20	3	12	64	5	3	14	95	150	25	11	.381 .387 2

CAREER HIGHLIGHTS

Enters the season ranked by MLB.com as the No. 30 prospect in the Cardinals system...Toerner's defense put him in the spotlight in 2019, twice ending games in Tulsa (7/10, 8/12) by flipping over the Drillers short fence in right field to rob late-game home runs, making his way onto the SportsCenter Top 10 on 7/10...made Springfield debut on 6/14/19 vs. Corpus Christi (1-for-4, 1 R)... homered in three of four starts for Springfield between 6/23 and 7/1...hits in six straight games from 7/18-24, batting 11-for-25 over the stretch...began his first full season in the Cardinals organization with High-A Palm Beach, recording hits in 13 of his first 14 games (21-for-47, .447) from 4/4-4/20/19...named a 2019 Florida State League Mid-Season All-Star...named the MiLB.com Florida State League Player of the Month for April 2019...named Florida State League Player of the Week for 4/8-4/14/19...in 2018, ranked 10th among Cardinals minor leaguers with a .312 batting average and seventh in on-base percentage (.410)...tied for the longest road hitting streak in the New York-Penn League in 2018 at 14 games (7/7-end of season)...reached base safely in 16 straight games (7/18-8/5/18) with a .522 on-base percentage during the stretch...went 4-for-4 in his Low-A Peoria debut vs. Beloit (8/26/18)...in his senior season at CSU-Northridge, recorded career highs in runs (34), doubles (11), triples (6), home runs (6), RBIs (31) and slugging (.487)...finished career second in Northridge history in sacrifice flies (13), fourth in triples (13), seventh in walks (104) and 10th in sacrifice hits (17)...on 3/26/17, struck out six over 5.0 shutout innings against Washington State in his first career start...attended Chaparral High School, where he batted .460 with a 3.3 GPA...other Chaparral alumni include major leaguers Allen Craig and Shane Peterson. PRONUNCIATION: TUR-NER



Juan **YEPEZ**

Height: 6'1" **Bats:** R **Born:** 2/19/1998

Weight: 215 Throws: R

Birthplace/Resides: Caracas, VZ/Miranda, VZ

Acquired: Acquired from Atlanta for 1B Matt Adams on May 20, 2017



ΥR	CLUB	LG	AVG	G	AB	R	Н	2B	3B	HR	RBI	SH	SF	HP	ВВ	SO	SB	CS	SLG OBP E
15	GCL Braves	GCL	.206	31	98	12	30	9	1	1	17	0	2	1	16	26	3	2	.449 .402 1
	Danville	APP	.291	28	103	12	30	7	1	3	14	0	2	0	6	29	0	1	.466 .324 5
16	GCL Braves	GCL	.200	3	10	0	2	0	0	0	1	0	0	0	0	3	0	0	.200 .200 1
	Rome	SAL	.261	23	92	10	24	5	0	1	7	0	0	1	7	23	0	0	.348 .320 2
17	Rome	SAL	.275	36	142	15	39	13	0	1	15	0	2	0	8	32	4	1	.387 .309 8
	Peoria	MID	.260	80	304	33	79	16	1	7	47	0	2	3	19	72	6	1	.388 .308 13
18	Peoria	MID	.415	25	94	20	39	10	2	1	20	0	2	0	10	14	4	1	.462 .415 1
	Palm Beach	FSL	.208	67	226	30	47	12	0	2	22	1	0	3	12	52	2	1	.288 .257 1
19	Peoria	MID	.284	25	88	14	25	7	0	4	13	0	1	1	11	24	2	1	.500 .366 1
	Palm Beach	FSL	.275	29	102	16	28	4	0	4	20	1	0	2	10	21	1	0	.431 .351 10
	Springfield	TEX	.231	17	52	8	12	2	0	2	10	0	2	0	5	14	0	0	.385 .288 3
20				MIN	IOR LI	EAGL	JE SE	ASON	I CAN	CELLI	ED 0	COVID	-19 P	ANDE	MIC				
	l		271					0.5	-		100	-	12		104	210	22		402 227 46

Minor League Totals .271 364 1311 170 355 85 5 26 186 2 13 11 104 310 22 8 .403 .327 46 CAREER HIGHLIGHTS

Yepez made his Double-A debut with Springfield on 8/15/19 at Tulsa...homered in back-to-back games for Springfield on 8/22 (at Frisco) and 8/23 (at Midland)...was 4-for-4 with two home runs, seven RBIs and two runs in his first game of the 2019 season on 6/4/19 at Quad Cities...split a 12-game hitting streak between Low-A Peoria and High-A Palm Beach from 7/1-7/12/19, batting .395 over that stretch (17-for-43)...named Cardinals Minor League Player of the Month for April 2018 while with Peoria after batting .438 (32-for-73) with seven doubles, two triples, one home run and 18 RBIs in 20 games...named Midwest League Player of the Week for 4/5-4/15/18...hit a grand slam vs. Wisconsin on 4/13/18...in 2017, blasted two home runs vs. Clinton (6/11)...drove in five RBIs at Clinton on 8/8/17.





2019 ReviewStatistics/Results

2019 Texas League Standings

FIRST HALF WON LOST PCT. GB MANAGER													
WON	LOST	PCT.	GB	MANAGER									
43	25	.632		Mitch Canham/Cesar Nicolas									
				Scott Hennessey									
				Darryl Kennedy Joe Kruzel									
30	40	.429	14.0	Joe Kruzei									
34	34	.500		Phillip Wellman									
34	35	.493	0.5	Scott Steinmann									
33	36	.478	1.5	Omar Lopez									
33	36	.478	1.5	Joe Mikulik									
WON	LOST	PCT.	GB	MANAGER									
				Scott Hennessey									
				Cesar Nicolas									
				Joe Kruzel									
26	44	.371	15.0	Darryl Kennedy									
39	31	.557		Scott Steinmann									
38	32	.543	1.0	Phillip Wellman									
35	35	.500	4.0	Joe Mikulik									
33	37	.471	6.0	Omar Lopez									
WON	LOST	PCT.	GB	MANAGER									
81	57	.587		Mitch Canham/Cesar Nicolas									
78	61		3.5	Scott Hennessey									
				Joe Kruzel									
57	81	.413	24.0	Darryl Kennedy									
73	66	.525		Scott Steinmann									
72	66	.522	0.5	Phillip Wellman									
68	71	.489	5.0	Joe Mikulik									
66	73	.475	7.0	Omar Lopez									
	## WON ## 43 ## 37 ## 31 ## 33 ## 33 ## 34 ## 33 ## 35	WON LOST 43 25 37 32 31 37 30 40 34 34 34 35 33 36 33 36 WON LOST 41 29 38 32 30 40 26 44 39 31 38 32 35 35 33 37 WON LOST 81 57 78 61 60 80 57 81 73 66 72 66 68 71	WON LOST PCT. 43 25 .632 37 32 .536 31 37 .456 30 40 .429 34 34 .500 34 35 .493 33 36 .478 WON LOST PCT. 41 29 .586 38 32 .543 30 40 .429 26 44 .371 39 31 .557 38 32 .543 35 35 .500 33 37 .471 WON LOST PCT. 81 57 .587 78 61 .561 60 80 .429 57 81 .413 73 66 .525 72 66 .522 68 71 .489	WON LOST PCT. GB 43 25 .632 37 32 .536 6.5 31 37 .456 12.0 30 40 .429 14.0 34 34 .500 34 35 .493 0.5 33 36 .478 1.5 33 36 .478 1.5 WON LOST PCT. GB 41 29 .586 38 32 .543 3.0 30 40 .429 11.0 26 44 .371 15.0 39 31 .557 38 32 .543 1.0 35 35 .500 4.0 33 37 .471 6.0 WON LOST PCT. GB 81 57 .587									

2019 PLAYOFFS

Tulsa Drillers defeat Arkansas Travelers 3-2 in North Division Finals

Amarillo Sod Poodles defeat Midland RockHounds 3-2 in South Division Finals Amarillo Sod Poodles defeat Tulsa Drillers 3-2 in Texas League Championship

2019 Texas League Final Attendances

	TOTAL	AVERAGE	HOME RECORD
Frisco RoughRiders	455,765	6,802	34-35
Amarillo Sod Poodles	427,791	6,291	39-29
Tulsa Drillers	374,501	5,507	43-27
Springfield Cardinals	328,217	4,757	39-31
Corpus Christi Hooks	323,688	4,624	39-31
Arkansas Travelers	311,021	4,574	41-29
Northwest Arkansas Naturals	284,829	4,316	36-33
Midland RockHounds	285,368	4,197	38-31



2019 CARDINALS DAY-BY-DAY RESULTS DATE G OPP W-L SCORE REC POS GA/GB WINNER LOSER SAVE ATT. TOTAL ATT.													
			W-L										
4/4	1	NWA	Ļ	1-5	0-1	t3	-1.0	Greene	Shew	Kalish	5,681	5,681	
4/5 4/6	2	NWA NWA	L L(11)	7-8 4-5	0-2 0-3	t3 t3	-2.0 -3.0	Gavin Terrero	Jones Patterson	Sheller	5,076 4,453	10,757 15,210	
4/6 4/7	4	NWA	L(11)	4-3 5-6	0-3 0-4	4	-3.0 -4.0	Gavin	Fasola		4,455	19,265	
4/8	5	TUL	Ĺ	1-10	0-4	4	-4.0	Hamilton	Warner		3,472	22,737	
4/9	6	TUL	ī	2-3	0-6	4	-5.0	Kasowski	Gonzalez		8,317	31,054	
4/10	7	TUL	Ĺ	6-12	0-7	4	-6.0	Head	Perez	Vasquez	3,983	35,037	
4/11	8	NWA	W	12-11	1-7	4	-6.0	Patterson	Marte		5,743	5,743	
4/12	9	NWA	W	11-7	2-7	4	-5.0	Elledge	Terrero		3,926	9,669	
4/13	10	NWA	W(11)	4-3	3-7	4	-4.5	Patterson	Sheller		2,996	12,665	
4/14	11	NWA	W(10)	8-6 6-5	4-7 5-7	t3 3	-4.5 -4.5	Gonzalez	Gavin	Elladas	2,875	15,540	
4/15 4/16	12 13	TUL TUL	W L	0-3 0-11	5- <i>1</i> 5-8	3	-4.5 -5.5	Perez May	De Fratus Kruczynski	Elledge	3,040 2,303	18,580 20,883	
4/17	14	TUL	ī	7-10	5-9	t3	-5.5	Curry	Meisner	Vasquez	5,501	26,384	
4/18	15	NWA	Ē	5-6	5-10	4	-6.5	Sotillet	Warner	Gavin	2,960	37,997	
4/19	16	NWA	L	0-1	5-11	4	-6.5	Greene	Shew	Speier	4,745	42,742	
4/20	17	NWA	L(10)	3-5	5-12	4	-7.5	Gavin	Whitley	•	4,941	47,683	
4/22	18	AMA	W	13-7	6-12	4	-6.5	Ramirez	Morejon		1,965	28,349	
4/23	19	AMA	L	6-9 2-4	6-13 6-14	4	-6.5 -7.5	McGrath	Meisner	Bednar	2,589	30,938	
4/24 4/25	20 21	AMA AMA	w	8-0	7-14	4	-1.5 -6.5	Radke Shew	Elledge Ramirez	Rogers	4,803 2,719	35,741 38,460	
4/26		FRI	w	3-2	8-14	4	-5.5	Patterson	Bass	Jones	4,236	42,696	
4/27		FRI	ï	7-10	8-15	4	-6.5	Arredondo			3,253	45,949	
4/28		FRI	L	4-6	8-16	4	-7.5	Weickel	Meisner	St. John	4,565	50,514	
4/29	25	FRI	L	2-9	8-17	4	-8.5	Payano	Arauz		5,891	56,405	
5/1	26	AMA	W	9-6	9-17	4	-7.5	Perez	Ramirez		5,406	53,089	
5/2	27	AMA	L	0-1	9-18	4	-8.5	Lawson	Kruczynski	Bednar	5,283	58,372	
5/3	28	AMA	L(11)	5-6	9-19	4 4	-9.5 -10.5	Makita	Elledge		6,095	64,467	
5/4 5/5	29 30	FRI FRI	L W	1-10 8-6	9-20 10-20	4	-10.5 -9.5	Arredondo Elledge	Arauz Clase	Fasola	9,068 6,408	73,535 79,943	
5/6	31	FRI	W	5-0	11-20	4	-9.0	Perez	Vasquez	i asota	2,423	82,366	
5/7	32	FRI	W	9-2	12-20	4	-8.5	Kruczysnki	Medina		3,102	85,468	
5/9	33	NWA	W	7-4	13-20	3	-8.5	Warner	Vines	Elledge	2,859	59,264	
5/10	34	NWA	L	1-4	13-21	4	-9.0	Hernandez		Terrero	5,846	65,110	
5/11	35	NWA	W	6-5	14-21	3	-8.0	Williams	Gavin		3,734	68,844	
5/12	36	NWA	W	5-2	15-21	3	-8.0	Perez	Gomez	Whitley	2,803	71,647	
5/13 5/14	37 38	ARK ARK	W W	4-1 3-1	16-21 17-21	3	-7.0 -6.0	Warner	McCaughar Crismatt	Fernandez	2,741 3,792	74,388 78,180	
5/14	39	ARK	L	2-8	17-21	3	-7.0	Dunn	Arauz	remanuez	5,590	83,770	
5/16	40	NWA	w	10-4	18-22	3	-6.0	Oviedo	Garabito	Gonzalez	3,161	88,629	
5/17	41	NWA	Ë	3-9	18-23	3	-7.0	Gomez	Perez		5,855	94,484	
5/18	42	NWA	L	6-7	18-24	4	-8.0	Sotillet	Mendoza	Terrero	3,904	98,388	
5/19	43		L	3-4	18-25	4	-9.0	Vines	Warner	Cloney	4,327	102,715	
5/20	44	TUL	Ŀ	2-5	18-26	4	-10.0	Cabrera	Patterson	Somsen	2,749	86,519	
5/21	45 46	TUL TUL	L	2-3 7-9	18-27	4 4	-10.5 -12.0	Kasowski	Whitley	Spitzbarth	4,501	91,020	
5/22 5/23	47	ARK	į.	1-9	18-28 18-29	4	-12.0 -13.0	Nunn Gillies	Gonzalez Elledge	Spitzbarth Altavilla	3,189 5,063	94,209 107,778	
5/24		ARK	Ĺ	1-3	18-30	4	-14.0	McCaughan		Grotz	6,718	114,496	
5/25	49	ARK	W	1-0	19-30	4	-13.0	Patterson	Crismatt	Gonzalez	7,413	121,909	
5/26	50	ARK	L	3-6	19-31	4	-14.0	Dunn	Oviedo	Gillies	4,548	126,457	
5/28	51		W	7-4	20-31	4	-13.0	Perez	Martin	Fernandez	2,700	96,909	
5/30	52	TUL	W(7)	5-1	21-31	4		Whitley	Gonzalez	Patterson			
5/30	53	TUL	W(7)	6-3	22-31	3	-13.0	Elledge	Bowden	Gonzalez	4,379	101,288	
5/31 6/1	54 55	NWA NWA	L	4-7 5-12	22-32 22-33	4 4	-13.0 -13.0	Marte	Patterson Oviedo	Terrero	6,819 7,490	108,107 115,597	
6/2	56	NWA	w	6-1	23-33	4	-13.0	Singer Perez	Cloney		4,522	120,119	
6/3	57	TUL	L	1-5	23-34	4	-13.0	Long	Ramirez		3,886	130,343	
6/4	58	TUL	Ē	5-7	23-35	4	-13.0	Kasowski	Fernandez		4,615	134,958	
6/5	59	TUL	L	1-4	23-36	4	-14.0	Gonzalez	Warner	Sheffield	4,867	139,825	
6/7		NWA	L(7)	7-9		4		Gavin	Perez	Marte			
6/7		NWA	L(7)	2-7	23-38	4	-16.0	Cloney	Patterson		4,913	144,738	
6/8		NWA	L	3-7	23-39	4	-17.0	Garabito	Oviedo	Eornando-	5,341	150,079	
6/9 6/11		NWA MID	W	10-2 4-1	24-39 25-39	4 4	-17.0 - 17.0	Rondon Warner	Gomez Howard	Fernandez Fernandez	4,366 5,666	154,445 125,785	
6/11		MID	L	4-1 5-9	25-39 25-40	4	-17.0 -18.0	warner Erwin	Gonzalez	remanuez	3,922	125,785	
6/13		MID	W(11)	9-8	26-40	4	-17.0	Fernandez			6,255	135,962	
6/14		CC	W	4-2	27-40	4	-16.0		Javier	Dobzanski	5,958	141,920	
6/15		CC	W	6-3	28-40	4	-15.0		Adcock	Elledge	6,768	148,688	
6/16		CC	W	8-6	29-40	4	-15.0	Warner	Paredes	Whitley	3,429	152,117	
6/17	70	MID	W	3-0	30-40	4	-14.0	FaGalde	Friedrighs	Fernandez	3,045	157,490	
			END OF	T21 HY	LF								



			2019	9 CA	RDI	NA	LS [AY-BY	-DAY R	ESULT	S	
DATE	G	OPP	W-L	SCORE	REC	POS	GA/GB	WINNER	LOSER	SAVE	ATT.	TOTAL ATT.
6/18	71	MID	Ļ	2-4	0-1	4	-1.0	Holmes	Oviedo	Duno	2,923	160,413
6/19 6/20	72 73	MID CC	L L	4-5 2-10	0-2 0-3	4	-2.0 -3.0	Gorman Javier	Whitley Parsons		3,301 6,199	163,714 169,913
6/21	74	CC	Ĺ	0-3	0-4	4	-4.0	Paredes	Warner	McKee	6,095	176,008
6/22	75	CC	L(11)	4-6	0-5	4	-4.0	Bailey	Whitley		6,545	182,553
6/23	76	CC	W	12-5	1-5	4	-4.0	Ramirez	Ramirez		4,579	187,132
6/27 6/28	77 78	NWA NWA	L W(10)	2-6 7-6	1-6 2-6	4	-5.0 -4.0	Singer Ramirez	Parsons Zuber		5,243 6,757	157,360 164,117
6/29	79	NWA	W	3-1	3-6	4	-4.0	Osnowitz	Gomez	Whitley	5,525	169,642
6/30	80	NWA	W	3-1	4-6	4	-4.0	Rondon	Kowar	Ramirez	3,771	173,413
7/1	81	TUL	L	4-6	4-7	4	-5.0	Boyle	Latcham	Long	3,444	176,857
7/2 7/3	82 83	TUL TUL	W W	9-3 6-5	5-7 6-7	4	-4.0 -3.0	Parsons Ramirez	De Fratus Scrubb		4,820 5,529	181,677 187,207
7/4		ARK	L	0-3	6-8	4	-4.0	Sheffield	FaGalde	Warren	9,542	196,674
7/5	85	ARK	Ĺ	0-3	6-9	4	-5.0	Crismatt	Rondon	Mills	5,273	201,947
7/6		ARK	L(11)	1-2	6-10	4	-6.0	Delaplane	Ramirez		4,024	205,971
7/7 7/8	87 88	ARK TUL	W	4-0 4-6	7-10 7-11	4 4	-5.0 -6.0	Parsons Paredes	Grotz	Gonzalez	2,137 4,409	208,108
7/9	89	TUL	W	7-2	8-11	4	-5.0	FaGalde	Kruczynski Curry	Whitley	4,995	212,517 217,512
7/10	90	TUL	W	8-4	9-11	4	-5.0	Rondon	Martin		4,029	221,541
7/11		ARK	W	6-4	10-11	3	-4.0	Oviedo	McCaughan	Jones	4,911	192,117
7/12		ARK	W(11)	9-7	11-11	t2	-3.0	Ramirez	Mills		4,893	197,010
7/13 7/14	93 94	ARK ARK	L W	1-5 3-2	11-12 12-12	3	-4.0 -3.0	Sanchez Patterson	Kruczynski Sheffield	Whitley	7,164 6,856	204,174 211,030
7/16	95	AMA	L	4-10	12-12	3	-3.0	Bachar	Rondon	Cosme	6,720	228,261
7/17	96	AMA	W	5-2	13-13	3	-3.0	Oviedo	Margevicius		7,137	235,398
7/18	97	AMA	W	10-9	14-13	t2	-2.0	Dobzanski	Miller	Whitley	6,449	241,847
7/19	98	CC	L W	2-3	14-14 15-14	3	-2.0	Abreu	Williams	lawaa	6,227	248,074
7/20 7/21	99 100	CC	W	5-2 3-2	16-14	3 t2	-2.0 -1.0	Patterson Williams	Duncan Pinales	Jones Osnowitz	6,281 3,434	254,355 257,789
7/22	101		W	6-2	17-14	t1		Oviedo	Donato	OSHOWILE	4,442	262,231
7/24	102	AMA	W	12-1	18-14	1	+1.0	Parsons	Bolanos		4,572	215,602
7/25		AMA	Ŀ	1-3	18-15	t1		Lloyd	Kruczynski		3,868	219,470
7/26 7/27	104	AMA	L W	1-2 3-1	18-16 19-16	2 t1	-1.0 	Gore Oviedo	Rondon Hernandez	Bednar Dobzanski	6,786 5,844	226,256 232,100
7/28	106		w	6-5	20-16	t1		Jones	Collado	DODEGIISKI	5,023	237,123
7/29	107		L(10)	6-7	20-17	t1		Pinales	Dobzanski	Sanabria	3,342	240,465
7/30	108		Ļ	4-11	20-18	t1		Hernandez			4,888	245,353
8/1 8/2		ARK ARK	L L	1-2 1-6	20-19 20-20	t2 3	-1.0 -2.0	Delaplane Newsome	Williams Oviedo		3,247 5,624	265,478 271,102
8/3		ARK	w	2-1	21-20	t2	-1.0	FaGalde	Gilbert	Jones	8,512	279,614
8/4		ARK	L	2-3	21-21	3	-2.0	Sanchez	Parsons	Warren	3,471	283,085
8/5		TUL	Ļ	2-6	21-22	3	-3.0	Uceta	Kruczynski		4,348	287,433
8/6 8/7		TUL TUL	L L	0-10 3-9	21-23 21-24	3 3	-4.0 -5.0	Crawford Solbach	Rondon Oviedo		4,398 3,581	291,831
8/8		ARK	Ĺ	1-6	21-24	3	-6.0	Gilbert	FaGalde		5,892	295,412 251,245
8/9		ARK	Ē	1-8	21-26	3	-7.0	Sanchez	Parsons		6,375	257,620
8/10		ARK	W	3-2	22-26	3	-6.0	Gonzalez	Haberer	Jones	7,337	264,957
8/11		ARK	W	7-3	23-26	3	-5.0	Dobzanski		14/:11:	5,965	270,922
8/12 8/13		TUL TUL	W L	5-2 5-15	24-26 24-27	3 3	-5.0 -6.0	Oviedo Moseley	Salow FaGalde	Williams	3,595 3,956	299,007 302,963
8/14		TUL	Ĺ	4-5	24-28	3	-6.0	Allie	Osnowitz		3,449	306,412
8/15	123	TUL	L	1-7	24-29	3	-6.0	Uceta	Kruczynski		4,140	310,552
8/16		ARK	W	5-2	25-29	3	-5.0	Rondon	Sheffield	Jones	4,794	275,716
8/17 8/18		ARK ARK	W L	6-3 1-7	26-29	3	-5.0 -5.0	Osnowitz Gilbert	Mills FaGalde	Jones	5,577	281,293
8/20	127		Ĺ	0-5	26-30 26-31	3	- 6.0	Phillips	Parsons		4,626 3,853	285,919 314,404
8/21	128		w	4-3	27-31	3	-6.0	Kruczynski		Jones	4,360	318,765
8/22	129	FRI	W	8-4	28-31	3	-5.0	Rondon	Pelham		7,705	326,470
8/23		MID	L	5-7	28-32	3	-5.0	Milburn	Oviedo	Naile	4,210	330,680
8/24 8/25		MID MID	L L	1-6 2-7	28-33 28-34	3	-6.0 -7.0	Howard Friedrichs	FaGalde Parsons		6,869 3,124	337,549 340,673
8/26		FRI	Ĺ	7-10	28-35	3	-7.0 - 8.0	Espinal	Ramirez	Lemoine	2,058	287,977
8/27	134	FRI	L	2-5	28-36	3	-9.0	Pena	Rondon	Evans	4,249	292,226
8/28		FRI	W	3-1	29-36	3	-8.0	Oviedo	Volquez	Jones	2,826	295,052
8/29		FRI	W L	13-9 4-5	30-36	3	-8.0	FaGalde Martinez	Bass Williams	Gorman	7,098 7,640	302,150
8/30 8/31		MID MID	Ŀ	4-5 3-4	30-37 30-38	3	-8.0 -9.0	Alexander		Zambrano	6,256	309,790 316,046
9/1		MID	ī	0-4	30-39	3	-10.0	Naile	Rondon		6,434	322,480
9/2	140	MID	L	6-11	30-40	3	-11.0	Charles	Oviedo		5,737	328,217
			END OF	2ND HA	LF.		_					



PLAYER TRANSACTIONS

April 4	Hector Mendoza placed on the Injured List	May 17	Angel Rondon transferred to Springfield from Palm
April 5	Johan Mieses transferred to Springfield from	,	Beach (High-A)
, .p o	Memphis (AAA)	May 19	Elehuris Montero activated from the I.L.
April E	• • •	May 19	
April 5	Shane Billings transferred to State College	,	Jose Martinez transferred to Palm Beach (High-A)
	(Short-A)	May 23	Justin Williams placed on the Injured List
April 8	Evan Mendoza transferred to Springfield from	May 27	Connor Jones activated from the I.L.
	Memphis (AAA)	May 27	Harold Arauz placed on the Injured List
April 8	Merandy Gonzalez transferred to Springfield from	May 28	Rayder Ascanio transferred to Springfield from
•	Palm Beach (High-A)	,	Palm Beach (High-A)
April 8	John Fasola transferred to Memphis (AAA)	May 29	Elehuris Montero placed on the Injured List
April 8	Stefan Trosclair transferred to State College	May 29	Kramer Robertson transferred to Springfield from
Aprillo		May 25	
	(Short-A)		Memphis (AAA)
	Harold Arauz transferred to Memphis (AAA)	May 29	Ronnie Williams transferred to Palm Beach (High-A)
April 12	Jesus Cruz transferred to Memphis (AAA)	May 29	Will Latcham transferred to Springfield from State
April 12	Mike O'Reilly transferred to Springfield from State		College (Short-A)
	College (Short-A)	May 31	Hector Mendoza transferred to Memphis (AAA)
April 12	Kodi Whitley transferred to Springfield from Palm	May 31	Zach Prendergast transferred to Springfield from
	Beach (High-A)	,	Palm Beach (High-A)
April 12	Luke Gregerson transferred to Springfield on Major	May 21	Jose Godoy transferred to Memphis (AAA)
April 12		May 31	
	League Rehab	June 2	Hector Mendoza transferred to Springfield from
April 16	Johan Mieses transferred to Springfield from		Memphis (AAA)
	Memphis (AAA)	June 2	Zach Prendergast transferred to Palm Beach
April 17	Shane Billings transferred to Springfield from State		(High-A)
•	College (Short-A)	June 3	Zach Kirtley transferred to Springfield from Palm
Anril 18	Luke Gregerson's Major League Rehab with		Beach (High-A)
April 10	Springfield concludes	June 4	Harold Arauz activated from the I.L.
A: 1 22			
April 23	Tyler O'Neill transferred to Springfield on Major	June 4	Hector Mendoza released by St. Louis
	League Rehab	June 6	Harold Arauz transferred to Memphis (AAA)
April 24	Luke Gregerson transferred to Springfield on Major	June 8	Kramer Robertson transferred to Memphis (AAA)
	League Rehab	June 8	Bryan Dobzanski transferred to Springfield from
April 26	Tyler O'Neill's Major League Rehab with Springfield		Palm Beach (High-A)
•	concludes	June 8	Merandy Gonzalez designated for assignment by
April 26	Harold Arauz transferred to Springfield from	041100	St. Louis
April 20		luno 0	
A	Memphis (AAA)	June 9	Evan Mendoza transferred to Memphis (AAA)
	Will Latcham transferred to State College (Short-A)	June 9	Yariel Gonzalez transferred to Springfield from
	Elehuris Montero placed on the Injured List		Palm Beach (High-A)
April 27	Johan Mieses transferred to Springfield from	June 10	Merandy Gonzalez transferred outright to
	Memphis (AAA)		Springfield
April 29	Anthony Shew transferred to Memphis (AAA)	June 12	Randy Arozarena transferred to Memphis (AAA)
	Luke Gregerson's Major League Rehab with		Jose Godoy transferred to Springfield from
71p111 23	Springfield concludes	June 12	Memphis (AAA)
A: 1 20		l 12	
	Mike O'Reilly released by St. Louis		Williams Perez placed on the Injured List
April 30	John Fasola transferred to Springfield from		Merandy Gonzalez placed on the Injured List
	Memphis (AAA)	June 13	Conner Capel transferred to Memphis (AAA)
May 1	Junior Fernandez transferred to Springfield from	June 13	Irving Lopez transferred to Memphis (AAA)
-	Palm Beach (High-A)	June 13	Mitchell Osnowitz transferred to Springfield from
May 4	Johan Oviedo transferred to Springfield from Palm		Palm Beach (High-A)
may .	Beach (High-A)	luno 13	Tommy Parsons transferred to Springfield from
Mau 4		Julie 13	
May 4	Casey Meisner released by St. Louis		Palm Beach (High-A)
May 5	Shane Billings released by St. Louis	June 13	Chase Pinder transferred to Springfield from Palm
May 6	Justin Williams optioned to Springfield		Beach (High-A)
May 6	Ronnie Williams transferred to Springfield from	June 13	Justin Toerner transferred to Springfield from Palm
	Palm Beach (High-A)		Beach (High-A)
May 6	Connor Jones placed on the Injured List	June 14	Yariel Gonzalez transferred to Memphis (AAA)
May 9	Kramer Robertson transferred to Memphis (AAA)		Jose Martinez transferred to Springfield from
-		June 14	
May 9	Jose Martinez transferred to Springfield from Palm	L 4.5	Memphis (AAA)
	Beach (High-A)	June 16	Mitchell Osnowitz transferred to Palm Beach
May 11	John Fasola placed on the Injured List		(High-A)
May 11	Hector Mendoza activated from the I.L.	June 16	Alex FaGalde transferred to Springfield from Palm
May 11	Randy Arozarena transferred to Springfield from		Beach (High-A)
· y -	Memphis (AAA)	June 17	Chris Chinea transferred to Memphis (AAA)
May 11	Scott Hurst transferred to Palm Beach (High-A)		Michael Perri transferred to Springfield from Palm
-		June 11	
May 15	Carlos Martinez transferred to Springfield on Major		Beach (High-A)
		Tune 22	Angol Pondon transformed to Dalm Reach (Ligh A)

League Rehab

Springfield concludes

May 16

Carlos Martinez's Major League Rehab with

May 17 Evan Kruczynski transferred to Memphis (AAA)

June 22 Angel Rondon transferred to Palm Beach (High-A)

June 22 Evan Kruczynski transferred to Springfield from

Memphis (AAA)



PLAYER TRANSACTIONS

- June 22 Chris Chinea transferred to Springfield from Memphis (AAA)
- June 24 Conner Capel transferred to Springfield from Memphis (AAA)
- June 24 Yariel Gonzalez transferred to Springfield from Memphis (AAA)
- June 24 Michael Perri transferred to Palm Beach (High-A) June 24 Chase Pinder transferred to Palm Beach (High-A)
- June 25 Seth Elledge transferred to Memphis (AAA)
- June 25 Junior Fernandez transferred to Memphis (AAA) June 27 Justin Williams activated from the I.L.
- June 28 Mitchell Osnowitz transferred to Springfield from Palm Beach (High-A)
- June 29 Austin Warner transferred to Memphis (AAA)
- June 29 Angel Rondon transferred to Springfield from Palm Beach (High-A)
- June 30 Justin Williams transferred to Memphis (AAA)
 July 2 Ronnie Williams transferred to Springfield from
 Palm Beach (High-A)
- July 5 Conner Capel placed on the Injured List
 July 5 Chris Chinea transferred to Memphis (AAA)
- July 5 Chris Chinea transferred to Memphis (AAA)
 July 5 Jose Martinez transferred to Memphis (AAA)
- July 5 Johan Mieses transferred to Memphis (AAA)

 July 5 Scott Hurst transferred to Springfield from Palm

 Beach (High-A)
- July 5 Lars Nootbaar transferred to Springfield from Palm Beach (High-A)
- July 5 MIchael Perri transferred to Springfield from Palm Beach (High-A)
- July 6 Dylan Carlson placed on the Temporary Inactive
- July 8 Dylan Carlson activated from the Temporary
- July 9 Will Latcham placed on the Injured List
- July 10 Chris Chinea transferred to Springfield from Memphis (AAA)
- July 11 Jose Godoy transferred to Memphis (AAA)
 July 12 Chase Pinder transferred to Palm Beach (High-A)
- July 13 Ramon Urias transferred to Springfield from Palm Beach (High-A)
- July 15 Ramon Urias transferred to Memphis (AAA)
- July 15 Irving Lopez transferred to Springfield from Memphis (AAA)
- July 15 Alex FaGalde placed on the Injured List
- July 15 Will Latcham activated from the I.L.
- July 20 Kodi Whitley transferred to Memphis (AAA)
- July 22 Conner Capel activated from the I.L. July 22 Michael Perri transferred to Palm Beach (High-A)
- July 25 Merandy Gonzalez activated from the I.L.

 July 26 Matt Carpenter transferred to Springfield on Major
 League Rehab
- July 27 Elehuris Montero activated from the I.L.
- July 27 Scott Hurst transferred to Palm Beach (High-A)
- July 27 Alex FaGalde activated from the I.L.
- July 29 Chris Chinea placed on the Injured List
- July 29 Julio Rodriguez transferred to Springfield from Palm Beach (High-A)
- July 30 Johan Mieses transferred to Springfield from Memphis (AAA)
- July 30 Alberto Triunfel released by St. Louis
- July 31 Matt Carpenter's Major League Rehab with Springfield concludes
- Aug. 8 Yadier Molina transferred to Springfield on Major League Rehab
- Aug. 12 Yadier Molina's Major League Rehab with Springfield concludes

- Aug. 15 Dylan Carlson transferred to Memphis (AAA)
 Aug. 15 Kramer Robertson transferred to Springfield from
 Memphis (AAA)
- Aug. 15 Chris Chinea activated from the I.L.
- Aug. 15 Irving Lopez placed on the Injured List
- Aug. 15 Justin Toerner placed on the Injured List
- Aug. 15 Juan Yepez transferred to Springfield from Palm Beach (High-A)
- Aug. 21 Williams Perez activated from the I.L. and transferred to Palm Beach (High-A)
- Aug. 24 Yariel Gonzalez placed on the Injured List
- Aug. 26 Austin Gomber's Major League Option transferred to Springfield from Palm Beach (High-A)
- Aug. 26 Jose Martinez transferred to Springfield on Major League Rehab
- Aug. 26 Tyler O'Neill transferred to Springfield on Major League Rehab
- Aug. 28 Bryan Dobzanski transferred to Memphis (AAA) Aug. 30 Tommy Parsons transferred to Memphis (AAA)
- Aug. 30 Tyler O'Neill's Major League Rehab with Springfield concludes
- Aug. 31 Jose Martinez's Major League Rehab with
- Springfield concludes
 Aug. 31 Connor Jones transferred to Memphis (AAA)
- Aug. 31 Roel Ramirez transferred to Memphis (AAA)
- Aug. 31 Irving Lopez activated from the I.L.
- Aug. 31 Patrick Dayton transferred to Springfield from Palm Beach (High-A)
- Sept. 1 Brian O'Keefe transferred to Memphis (AAA) Sept. 1 Michael Baird transferred to Palm Beach (High-A)
- Sept. 1 Kyle Leahy transferred to Springfield from Palm Beach (High-A)



2019 Cardina	le Final	Individual	Rattina	Statictice
Loid Bailailla	J I IIIGI	<u> </u>	Buttillig	Blutiblibb

BATTERS	AVG	G	AB	R	Н	2B	3B	HR	RBI	ТВ	ВВ	IBB	SO	SB	CS	OBP	SLG	OPS	SF	SAC	НВР	DP	Ε
Arozarena, Randy	.309	28	97	14	30	7	2	3	15	50	13	2	23	8	5	.422	.515	.938	0	0	6	4	1
Ascanio, Rayder	.270	76	267	35	72	17	0	6	40	107	19	1	54	3	2	.329	.401	.730	1	0	5	12	4
Billings, Shane	.370	13	27	5	10	1	0	2	7	17	1	0	3	0	0	.393	.630	1.020	0	0	0	0	0
Capel, Conner	.232	98	341	39	79	12	1	9	40	120	23	0	84	9	4	.283	.352	.635	2	0	2	4	3
Carlson, Dylan	.281	108	417	81	117	24	6	21	59	216	52	3	98	18	7	.364	.518	.882	7	0	7	3	1
Carpenter, Matt	.000	5	15	0	0	0	0	0	0	0	4	0	4	0	0	.211	.000	.211	0	0	0	0	0
Chinea, Chris	.280	83	286	28	80	14	1	10	32	126	16	0	83	0	0	.324	.441	.764	1	0	3	7	2
Godoy, Jose	.256	47	160	22	41	10	0	5	33	66	18	0	30	0	1	.348	.413	.760	3	1	6	1	2
Gonzalez, Yariel	.274	56	215	30	59	10	0	11	45	102	17	3	34	3	4	.329	.474	.803	1	0	1	3	3
Hurst, Scott	.191	45	141	18	27	9	0	1	13	39	17	0	46	1	0	.278	.277	.555	0	3	0	3	2
Kirtley, Zach	.230	63	187	27	43	13	0	5	19	71	21	0	56	2	0	.319	.380	.699	1	4	4	6	6
Lopez, Irving	.255	84	302	50	77	15	4	10	30	130	20	2	63	1	1	.330	.430	.761	0	2	14	3	3
Martinez, Jose	.253	23	79	7	20	3	0	1	5	26	11	0	18	1	0	.341	.329	.670	1	0	0	2	2
Martínez, Jose (MLB)	.500	5	16	0	8	1	0	0	4	9	3	0	1	1	0	.579	.563	1.140	0	0	0	0	0
Mendoza, Evan	.248	54	206	20	51	8	1	1	20	64	14	0	44	5	1	.293	.311	.603	2	0	0	5	3
Mieses, Johan	.213	96	324	41	69	11	0	16	49	128	30	0	86	6	0	.301	.395	.696	1	1	11	4	10
Molina, Yadier (MLB)	.083	4	12	0	1	0	0	0	1	1	0	0	8	1	0	.143	.083	.226	1	0	1	0	0
Montero, Elehuris	.188	59	224	23	42	8	0	7	18	71	14	0	74	0	1	.235	.317	.552	0	0	0	3	7
Nootbaar, Lars	.269	33	93	12	25	2	1	0	3	29	16	0	22	1	1	.373	.312	.685	1	0	0	1	1
O'Keefe, Brian	.229	88	301	36	69	9	0	13	40	117	37	0	71	1	1	.319	.389	.708	3	1	4	5	3
O'Neill, Tyler (MLB)	.167	6	24	4	4	1	0	2	2	11	0	0	9	0	0	.167	.458	.625	0	0	0	0	0
Perri, Michael	.156	12	45	3	7	0	0	0	1	7	2	0	7	0	0	.191	.156	.347	0	0	0	0	0
Pinder, Chase	.160	14	50	4	8	0	0	0	1	8	5	0	19	0	0	.236	.160	.396	0	1	0	0	2
Robertson, Kramer	.227	57	194	40	44	5	1	6	27	69	39	0	43	12	6	.373	.356	.729	3	2	8	6	5
Rodriguez, Julio	.222	14	45	2	10	1	0	1	7	14	2	0	15	0	0	.255	.311	.566	0	0	0	1	0
Toerner, Justin	.211	49	166	30	35	5	0	7	18	61	28	1	55	10	3	.338	.367	.706	0	1	4	0	0
Triunfel, Alberto	.189	67	212	22	40	12	0	0	11	52	16	0	61	1	4	.248	.245	.493	1	4	1	7	5
Trosclair, Stefan	.000	2	7	0	0	0	0	0	0	0	0	0	5	0	0	.000	.000	.000	0	0	0	0	1
Urías, Ramon	.375	2	8	1	3	0	0	0	1	3	0	0	2	0	0	.375	.375	.750	0	0	0	1	0
Williams, Justin	.193	17	57	7	11	1	0	1	3	15	4	0	17	1	0	.246	.263	.509	0	0	0	1	0
Yepez, Juan	.231	17	52	8	12	2	0	2	10	20	5	0	14	0	0	.288	.385	.673	2	0	0	3	0
PITCHERS	.097	163	72	0	7	2	0	0	4	9	2	0	40	0	2	.120	.125	.245	1	16	0	0	10
SPRINGFIELD	.237	140	4642	609	1101	203	17	140	558	1758	449	12	1189	85	43	.313	.379	.692	32	36	77	85	76
OPPONENTS	.269	140	4762	705	1283	207	31	174	655	2074	510	19	1263	108	45	.345	.436	.780	35	19	56	90	

MINOR LEAGUE BASEBALL EXTRA INNINGS RULE

At all levels of Minor League Baseball, extra innings will begin with a runner on second base. The runner at second base will be the player in the batting order position previous to the leadoff batter of the inning (or a substitute for that player). By way of example, if the number five hitter in the batting order is due to lead off the 10th inning, the number four player in the batting order (or a pinch-runner for such player) shall begin the inning on second base. Any runner or batter removed from the game for a substitute shall be ineligible to return to the game, as is the case in all circumstances under the Official Baseball Rules.

For purposes of calculating earned runs under Rule 9.16, the runner who begins an inning on second base pursuant to this rule shall be deemed to be a runner who has reached second base because of a fielding error, but no error shall be charged to the opposing team or to any player.



201	19	C	ar	di	na	ls	Fi	nc	ıl I	ndi	vi	du	al	Pi	tc	hii	ng	St	at	ist	tic	S		
PITCHERS	W	L	ERA	G	GS	CG	SHO	SV	svo	IP	Н	R	ER	HR	НВ	ВВ	IBB	SO	BK	WP	DP	WHIP	AVG	HLD
Arauz, Harold	0	4	7.71	6	6	0	0	0	0	28.0	46	26	24	5	1	14	0	20	0	3	1	2.14	.357	0
Baird, Michael	0	0	21.60	1	0	0	0	0	0	1.2	5	4	4	1	0	1	0	0	0	0	0	3.60	.556	0
Cruz, Jesus	0	0	2.45	2	0	0	0	0	0	3.2	1	1	1	0	0	5	0	10	0	0	0	1.64	.083	1
Dayton, Patrick	0	0	6.75	1	0	0	0	0	0	4.0	4	3	3	0	0	1	0	1	0	0	0	1.25	.267	0
Dobzanski, Bryan	2	1	3.55	24	1	0	0	2	3	33.0	35	15	13	6	1	15	1	39	0	0	4	1.52	.280	4
Elledge, Seth	3	3	3.78	26	0	0	0	3	7	33.1	34	15	14	3	1	13	2	43	0	7	3	1.41	.276	1
FaGalde, Alex	4	5	4.43	12	11	0	0	0	0	67.0	62	34	33	11	0	23	0	51	2	2	3	1.27	.250	0
Fasola, John	0	1	4.15	5	0	0	0	1	2	4.1	4	2	2	1	1	3	0	5	0	0	0	1.62	.250	0
Fernandez, Junior	1	1	1.55	18	0	0	0	5	6	29.0	18	6	5	0	1	11	1	42	0	5	0	1.00	.176	1
Godoy, Jose	0	0	0.00	2	0	0	0	0	0	1.1	0	0	0	0	0	1	0	1	1	0	0	0.75	.000	0
Gomber, Austin	0	0	0.00	3	2	0	0	0	0	4.0	1	0	0	0	0	1	0	2	0	0	0	0.50	.083	0
Gonzalez, Merandy	2	3	6.64	34	1	0	0	4	8	40.2	54	33	30	5	2	31	2	39	1	6	5	2.09	.318	6
Gregerson, Luke (MLB)	0	0	1.50	6	0	0	0	0	0	6.0	3	1	1	0	0	0	0	7	0	1	0	0.50	.143	1
Jones, Connor	1	1	4.66	42	0	0	0	9	11	48.1	54	29	25	5	3	35	0	49	0	11	7	1.84	.284	8
Kruczynski, Evan	3	8	5.60	21	20	0	0	0	0	117.1	123	77	73	18	1	50	1	118	1	11	5	1.47	.269	0
Latcham, Will	0	2	7.08	31	0	0	0	0	1	40.2	56	32	32	9	5	20	1	31	0	3	7	1.87	.348	4
Leahy, Kyle	0	0	0.00	1	0	0	0	0	0	3.0	1	0	0	0	0	0	0	2	0	0	0	0.33	.091	0
Lopez, Irving	0	0	27.00	1	0	0	0	0	0	0.1	2	1	1	0	0	1	0	0	0	0	0	9.00	.667	0
Martínez, Carlos (MLB)	0	0	4.50	1	0	0	0	0	0	2.0	4	1	1	0	1	0	0	0	0	0	2	2.00	.500	0
Meisner, Casey	0	2	9.78	6	4	0	0	0	0	19.1	33	24	21	10	2	6	1	20	0	0	1	2.02	.367	0
Mendoza, Hector	0	1	2.00	6	0	0	0	0	0	9.0	5	2	2	1	0	6	0	8	0	0	0	1.22	.161	1
O'Reilly, Mike	0	1	7.94	5	0	0	0	0	0	11.1	12	10	10	0	1	5	0	8	0	0	0	1.50	.267	2
Osnowitz, Mitchell	2	1	4.62	20	0	0	0	1	2	25.1	24	13	13	4	1	9	0	25	0	2	1	1.30	.240	4
Oviedo, Johan	7	8	5.65	23	23	0	0	0	0	113.0	120	72	71	9	8	64	0	128	3	6	8	1.63	.273	0
Parsons, Tommy	4	6	5.29	14	14	0	0	0	0	83.1	91	50	49	26	0	13	0	77	2	2	7	1.25	.276	0
Patterson, Jacob	6	5	5.55	51	1	0	0	1	4	58.1	66	42	36	13	4	18	1	78	0	4	1	1.44	.278	6
Pérez, Williams	6	3	5.61	13	13	0	0	0	0	67.1	77	43	42	10	2	28	1	70	0	0	7	1.56	.292	0
Ramirez, Roel	5	3	4.98	41	5	0	0	1	3	72.1	76	45	40	6	8	29	0	80	0	10	9	1.45	.276	5
Rondon, Angel	6	6	3.21	20	20	0	0	0	0	115.0	99	45	41	11	5	42	2	112	1	5	11	1.23	.230	0
Shew, Anthony	1	2	1.93	5	5	0	0	0	0	28.0	27	8	6	1	2	6	1	27	0	2	3	1.18	.255	0
Warner, Austin	4	6	3.83	15	14	0	0	0	0	82.1	83	41	35	10	4	25	1	88	0	2	3	1.31	.261	0
Whitley, Kodi	1	4	1.83	31	0	0	0	7	9	39.1	31	14	8	3	1	13	2	46	0	3	1	1.12	.208	2
Williams, Ronnie	2	3	4.24	25	0	0	0	1	2	34.0	32	16	16	6	1	21	2	36	0	4	1	1.56	.244	3
SPRINGFIELD	60	80	4.79	140	140	0	5	35	58	1225.2	1283	705	652	174	56	510	19	1263	11	89	90	1.46	.269	49
OPPONENTS	80	60	3.72	140	140	0	9	38	60	1235.2	1101	609	511	140	77	449	12	1189	9	89	85	1.25	.237	53

RELIEF PITCHERS SAVE RULE

A pitcher is credited with a save when he meets all three of the following conditions:

- 1. He is the finishing pitcher in a game won by his club, and
- 2. He is not the winning pitcher, and
- 3. He qualifies under one of the following conditions:
 - a. He enters the game with a lead of no more than three runs and pitches for at least one inning, or
 - b. He enters the game with the potential tying run either on base, at bat, or on deck (that is, the potential tying run is either on base or is one of the first two batsmen he faces), or
 - c. He pitches effectively for at least three innings



	2019															_
BATTERS	AVG	G	AB	R	Н	2B	3B	HR	RBI	BB	SO	SB	CS	OBP		Е
Arozarena, Randy	.333	14	48	7	16	4	0	2	5	7	11	5	3	.439	.542	0
Ascanio, Rayder	.289	35	128	20	37	10	0	4	23	9	25	2	1	.341	.461	1
Billings, Shane	.438	7	16	4	7	1	0	2	6	1	2	0	0	.471	.875	0
Capel, Conner	.242	54	186	24	45	9	0	5	20	15	51	7	1	.297	.371	1
Carlson, Dylan	.301	54	209	41	63	15	4	14	39	23	45	7	4	.378	.612	0
Carpenter, Matt (MLB)	.000	5	15	0	0	0	0	0	0	4	4	0	0	.211	.000	0
Chinea, Chris	.301	49	163	21	49	8	1	9	27	11	49	0	0	.354	.528	0
Godoy, Jose	.315	26	89	16	28	7	0	4	19	9	15	0	1	.392	.528	2
Gonzalez, Yariel	.269	29	108	15	29	4	0	6	19	10	23	1	2	.333	.472	1
Hurst, Scott	.275	19	51	9	14	3	0	1	5	10	18	1	0	.393	.392	2
Kirtley, Zach	.282	27	78	13	22	5	0	1	10	10	18	1	0	.364	.385	3
Lopez, Irving	.280	40	150	31	42	7	3	8	23	8	30	1	1	.337	.527	1
Martinez, Jose	.273	14	44	4	12	2	0	1	4	6	9	0	0	.353	.386	1
Martínez, Jose (MLB)	.500	5	16	0	8	1	0	0	4	3	1	1	0	.579	.563	0
Mendoza, Evan	.271	28	107	12	29	5	0	1	11	9	21	5	1	.325	.346	0
Mieses, Johan	.178	46	157	21	28	2	0	8	27	15	44	4	0	.270	.344	5
Molina, Yariel	.083	4	12	0	1	0	0	0	1	0	8	1	0	.143	.083	0
Montero, Evan	.221	31	122	16	27	6	0	6	17	7	37	0	0	.264	.418	4
Nootbaar, Lars	.367	11	30	3	11	0	0	0	1	5	7	0	1	.457	.367	0
O'Keefe, Brian	.295	45	146	28	43	3	0	9	26	20	34	0	0	.382	.500	1
O'Neill, Tyler (MLB)	.167	6	24	4	4	1	0	2	2	0	9	0	0	.167	.458	0
Perri, Michael	.125	2	8	2	1	0	0	0	0	1	3	0	0	.222	.125	0
Pinder, Chase	.100	3	10	0	1	0	0	0	0	2	3	0	0	.250	.100	1
Robertson, Kramer	.250	28	92	20	23	2	0	1	11	25	19	7	3	.430	.304	1
Rodriguez, Julio	.217	8	23	2	5	0	0	1	3	2	9	0	0	.280	.348	0
Toerner, Justin	.164	21	67	16	11	0	0	4	8	14	25	5	1	.325	.343	0
Triunfel, Alberto	.156	33	109	10	17	3	0	0	4	8	37	1	3	.214	.183	2
Jrías, Ramon	.375	2	8	1	3	0	0	0	1	0	2	0	0	.375	.375	0
Williams, Justin	.235	12	34	5	8	1	0	1	3	3	10	1	0	.297	.353	0
/epez, Juan	.200	10	30	4	6	0	0	0	4	3	9	0	0	.265	.200	0
Team Total	.256	70	2313	349	593	100	8	90	323	241	597	50	24	.333	.423	26
	2019	C	ardi	na	ls F	?oa	d E	at	tina	ı To	tal	S				
BATTERS	AVG	G	AB	R	Н	2B	3B	HR	RBI	ВВ	SO	SB	CS	SLG	ОВР	Е
Arozarena, Randy	.286	14	49	7	14	3	2	1	10	6	12	3	2	.407	.490	1
Ascanio, Rayder	.252	41	139	15	35	7	0	2	17	10	29	1	1	.318	.345	3
Billings, Shane	.273	6	11	1	3	0	0	0	1	0	1	0	0	.273	.273	0
Capel, Conner	.219	44	155	15	34	3	1	4	20	8	33	2	3	.265	.329	2
Carlson, Dylan	.260	54	208	40	54	9	2	7	20	29	53	11	3	.351	.423	1
Chinea, Chris	.252	34	123	7	31	6	0	1	5	5	34	0	0	.281	.325	2
Godoy, Jose	.183	21	71	6	13	3	0	1	14	9	15	0	0	.294	.268	0

		= - 1				4-1-1	и .	11:14	41115			-				
BATTERS	AVG	G	AB	R	Н	2B	3B	HR	RBI	ВВ	SO	SB	CS	SLG	OBP	Е
Arozarena, Randy	.286	14	49	7	14	3	2	1	10	6	12	3	2	.407	.490	1
Ascanio, Rayder	.252	41	139	15	35	7	0	2	17	10	29	1	1	.318	.345	3
Billings, Shane	.273	6	11	1	3	0	0	0	1	0	1	0	0	.273	.273	0
Capel, Conner	.219	44	155	15	34	3	1	4	20	8	33	2	3	.265	.329	2
Carlson, Dylan	.260	54	208	40	54	9	2	7	20	29	53	11	3	.351	.423	1
Chinea, Chris	.252	34	123	7	31	6	0	1	5	5	34	0	0	.281	.325	2
Godoy, Jose	.183	21	71	6	13	3	0	1	14	9	15	0	0	.294	.268	0
Gonzalez, Yariel	.280	27	107	15	30	6	0	5	26	7	11	2	2	.325	.477	2
Hurst, Scott	.144	26	90	9	13	6	0	0	8	7	28	0	0	.206	.211	0
Kirtley, Zach	.193	36	109	14	21	8	0	4	9	11	38	1	0	.288	.376	3
Lopez, Irving	.230	44	152	19	35	8	1	2	7	12	33	0	0	.324	.336	2
Martinez, Jose	.229	9	35	3	8	1	0	0	1	5	9	1	0	.325	.257	1
Mendoza, Evan	.222	26	99	8	22	3	1	0	9	5	23	0	0	.257	.273	3
Mieses, Johan	.246	50	167	20	41	9	0	8	22	15	42	2	0	.330	.443	5
Montero, Elehuris	.147	28	102	7	15	2	0	1	1	7	37	0	1	.202	.196	3
Nootbaar, Lars	.222	22	63	9	14	2	1	0	2	11	15	1	0	.333	.286	1
O'Keefe, Brian	.168	43	155	8	26	6	0	4	14	17	37	1	1	.257	.284	2
Perri, Michael	.162	10	37	1	6	0	0	0	1	1	4	0	0	.184	.162	0
Pinder, Chase	.175	11	40	4	7	0	0	0	1	3	16	0	0	.233	.175	1
Robertson, Kramer	.206	29	102	20	21	3	1	5	16	14	24	5	3	.317	.402	4
Rodriguez, Julio	.227	6	22	0	5	1	0	0	4	0	6	0	0	.227	.273	0
Toerner, Justin	.242	28	99	14	24	5	0	3	10	14	30	5	2	.348	.384	0
Triunfel, Alberto	.223	34	103	12	23	9	0	0	7	8	24	0	1	.283	.311	2
Trosclair, Stefan	.000	2	7	0	0	0	0	0	0	0	5	0	0	.000	.000	1
Williams, Justin	.130	5	23	2	3	0	0	0	0	1	7	0	0	.167	.130	0
Yepez, Juan	.273	7	22	4	6	2	0	2	6	2	5	0	0	.320	.636	0
Team Total	.218	70	2329	260	508	103	9	50	235	208	592	35	19	.292	.334	37



2019 Cardinals Batting Totals vs Right Handed Pitchers

BATTERS	AVG	AB	R	Н	2B	3B	HR	RBI	ВВ	so	SB	CS	OBP	SLG
Arozarena, Randy	.263	80	10	21	3	2	1	11	10	21	7	4	.372	.388
Ascanio, Rayder	.264	220	28	58	11	0	4	30	16	43	2	2	.328	.368
Billings, Shane	.375	16	4	6	0	0	1	3	0	3	0	0	.375	.563
Capel, Conner	.237	279	37	66	10	0	8	34	18	64	7	4	.284	.358
Carlson, Dylan	.292	319	66	93	23	5	14	49	43	81	15	5	.378	.527
Carpenter, Matt (MLB)	.000	12	0	0	0	0	0	0	3	3	0	0	.200	.000
Chinea, Chris	.270	222	21	60	11	1	7	25	11	68	0	0	.309	.423
Godoy, Jose	.286	133	22	38	10	0	5	31	16	21	0	1	.374	.474
Gonzalez, Yariel	.262	168	22	44	6	0	7	33	12	26	2	4	.313	.423
Hurst, Scott	.219	114	16	25	9	0	0	11	15	34	1	0	.310	.298
Kirtley, Zach	.239	142	21	34	10	0	4	17	17	44	2	0	.331	.394
Lopez, Irving	.254	240	45	61	10	4	10	26	17	49	1	1	.332	.454
Martinez, Jose	.266	64	6	17	3	0	1	4	10	16	1	0	.360	.359
Martínez, Jose (MLB)	.467	15	0	7	1	0	0	3	3	1	1	0	.556	.533
Mendoza, Evan	.248	165	18	41	7	1	1	18	12	36	5	1	.298	.321
Mieses, Johan	.202	263	33	53	10	0	12	38	25	70	6	0	.295	.376
Molina, Yadier (MLB)	.000	6	0	0	0	0	0	1	0	4	1	0	.125	.000
Montero, Elehuris	.176	176	16	31	7	0	5	15	11	64	0	1	.225	.301
Nootbaar, Lars	.264	72	10	19	2	1	0	2	12	15	1	1	.369	.319
O'Keefe, Brian	.223	238	28	53	7	0	11	36	32	58	1	1	.321	.391
O'Neill, Tyler	.143	21	3	3	1	0	1	1	0	8	0	0	.143	.333
Perri, Michael	.179	39	3	7	0	0	0	1	1	7	0	0	.200	.179
Pinder, Chase	.167	48	4	8	0	0	0	1	5	18	0	0	.245	.167
Robertson, Kramer	.220	150	36	33	4	1	5	26	34	36	9	4	.381	.360
Rodriguez, Julio	.222	36	0	8	1	0	0	6	1	12	0	0	.243	.250
Toerner, Justin	.248	137	28	34	5	0	7	18	24	42	9	1	.372	.438
Triunfel, Alberto	.200	165	19	33	10	0	0	9	12	50	1	4	.254	.261
Trosclair, Stefan	.000	4	0	0	0	0	0	0	0	3	0	0	.000	.000
Urías, Ramon	1.000	1	0	1	0	0	0	0	0	0	0	0	1.000	1.000
Williams, Justin	.213	47	6	10	1	0	1	3	4	14	1	0	.275	.298
Yepez, Juan	.273	44	6	12	2	0	2	10	5	11	0	0	.333	.455
Team Total	.239	3692	508	883	166	15	107	466	371	953	73	36	.317	.379

2019 Cardinals Batting Totals vs Left Handed Pitchers

BATTERS	AVG	AB	R	Н	2B	3B	HR	RBI	ВВ	so	SB	CS	SLG	ОВР
Arozarena, Randy	.529	17	4	9	4	0	2	4	3	2	1	1	.636	1.118
Ascanio, Rayder	.298	47	7	14	6	0	2	10	3	11	1	0	.333	.553
Billings, Shane	.364	11	1	4	1	0	1	4	1	0	0	0	.417	.727
Capel, Conner	.210	62	2	13	2	1	1	6	5	20	2	0	.275	.323
Carlson, Dylan	.245	98	15	24	1	1	7	10	9	17	3	2	.318	.490
Carpenter, Matt (MLB)	.000	3	0	0	0	0	0	0	1	1	0	0	.250	.000
Chinea, Chris	.313	64	7	20	3	0	3	7	5	15	0	0	.371	.500
Godoy, Jose	.111	27	0	3	0	0	0	2	2	9	0	0	.219	.111
Gonzalez, Yariel	.319	47	8	15	4	0	4	12	5	8	1	0	.385	.660
Hurst, Scott	.074	27	2	2	0	0	1	2	2	12	0	0	.138	.185
Kirtley, Zach	.200	45	6	9	3	0	1	2	4	12	0	0	.280	.333
Lopez, Irving	.258	62	5	16	5	0	0	4	3	14	0	0	.324	.339
Martinez, Jose	.200	15	1	3	0	0	0	1	1	2	0	0	.250	.200
Martínez, Jose (MLB)	1.000	1	0	1	0	0	0	1	0	0	0	0	1.000	1.000
Mendoza, Evan	.244	41	2	10	1	0	0	2	2	8	0	0	.273	.268
Mieses, Johan	.262	61	8	16	1	0	4	11	5	16	0	0	.324	.475
Molina, Yadier (MLB)	.167	6	0	1	0	0	0	0	0	4	0	0	.167	.167
Montero, Elehuris	.229	48	7	11	1	0	2	3	3	10	0	0	.275	.375
Nootbaar, Lars	.286	21	2	6	0	0	0	1	4	7	0	0	.385	.286
O'Keefe, Brian	.254	63	8	16	2	0	2	4	5	13	0	0	.309	.381
O'Neill, Tyler (MLB)	.333	3	1	1	0	0	1	1	0	1	0	0	.333	1.333
Perri, Michael	.000	6	0	0	0	0	0	0	1	0	0	0	.143	.000
Pinder, Chase	.000	2	0	0	0	0	0	0	0	1	0	0	.000	.000
Robertson, Kramer	.250	44	4	11	1	0	1	1	5	7	3	2	.340	.341
Rodriguez, Julio	.222	9	2	2	0	0	1	1	1	3	0	0	.300	.556
Toerner, Justin	.034	29	2	1	0	0	0	0	4	13	1	2	.176	.034
Triunfel, Alberto	.149	47	3	7	2	0	0	2	4	11	0	0	.226	.191
Trosclair, Stefan	.000	3	0	0	0	0	0	0	0	2	0	0	.000	.000
Urías, Ramon	.286	7	1	2	0	0	0	1	0	2	0	0	.286	.286
Williams, Justin	.100	10	1	1	0	0	0	0	0	3	0	0	.100	.100
Yepez, Juan	.000	8	2	0	0	0	0	0	0	3	0	0	.000	.000
Team Total	.229	950	101	218	37	2	33	92	78	236	12	7	.297	.377



	6	2019	Ca	rdii	nal	s H	on	ne E	itc	hin	q 1	ota	ıls				
PITCHERS	W	L ERA	G	GS	CG	SHO	sv	ΙP	Н	R	ER	HR	НВ	ВВ	SO	WP	AVG
Arauz, Harold	0	3 7.27		4	0	0	0	17.1	28	16	14	4	1	11	13	2	.346
Baird, Michael Davton, Patrick	0	0 21.60		0	0	0	0	1.2 4.0	5 4	4	4	0	0	1	0	0	.556 .267
Dobzanski, Bryan	1	1 1.23		1	0	0	2	14.2	16	4	2	2	0	5	19	0	.286
Elledge, Seth	2	1 2.60		0	0	0	3	17.1	15	5	5	2	0	3	27	1	.238
Fagalde, Alex	1	2 5.33	5	4	0	0	0	27.0	33	16	16	9	0	6	19	0	.303
Fernandez, Junior	1	0 0.00		0	0	0	3	15.0	4	1	0	0	0	4	26	2	.082
Gomber, Austin Gonzalez, Merandy	0 2	0 0.00 2 6.94		2	0	0	0	4.0 23.1	32	0 21	0 18	0	0	1 17	2 22	0	.083
Gregerson, Luke (MLB)	0	0.54		0	0	0	0	6.0	3	1	1	0	0	0	7	1	.143
Jones, Connor	1	0 3.97		0	0	0	6	22.2	31	14	10	4	1	11	23	6	.313
Kruczynski, Evan	1	4 5.85		12	0	0	0	72.1	79	50	47	10	1	34	72	7	.276
Latcham, Will	0	2 7.15		0	0	0	0	22.2	30	18	18	5	2	6	17	1	.330
Leahy, Kyle Martínez, Carlos (MLB)	0	0 0.00		0	0	0	0	3.0 2.0	4	0	0	0	0	0	2	0	.500
Meisner, Casey	0	2 10.20		4	0	0	0	15.0	30	20	17	8	2	4	16	0	.411
Mendoza, Hector	0	0.00		0	0	0	0	2.2	1	0	0	0	0	1	4	0	.111
O'Reilly, Mike	0	1 9.00		0	0	0	0	9.0	10	9	9	0	1	4	6	0	.278
Osnowitz, Mitchell	2	0 4.97		0	0	0	0	12.2	12	7	7	1	0	3	12	1	.240
Oviedo, Johan Parsons, Tommy	3	2 5.43 2 4.60		10 7	0	0	0	54.2 45.0	50 45	33 24	33 23	6 15	4	34 6	72 44	1 2	.244
Patterson, Jacob	4	3 5.90		0	0	0	1	29.0	35	24	19	8	3	11	39	2	.294
Pérez, Williams	4	0 2.56		6	0	0	0	38.2	33	11	11	7	0	15	40	0	.241
Ramirez, Roel	4	1 4.62		2	0	0	1	37.0	38	23	19	3	3	11	40	3	.273
Rondon, Angel	3	3 2.20		8	0	0	0	45.0	32	12	11	4	1	18	48	0	.199
Shew, Anthony Warner, Austin	4	0 2.45 0 3.07		2 7	0	0	0	11.0 44.0	11 40	3 16	3 15	1 5	1	3 12	13 47	2	.268
Whitley, Kodi	1	1 1.85		0	0	0	4	24.1	17	8	5	1	1	8	31	2	.189
Williams, Ronnie	1	1 6.60		0	0	0	0	15.0	15	11	11	4	1	14	18	2	.259
Team Total	39	31 4.56	70	70	0	0	22	636.0	655	355	322	104	25	244	680	41	.265
		CAF	RDIN	ALS S	TAR	TS IN	THE	BAT	TING .	ORDI	ER, 2	019					
PLAYER	-																^
	1		2		10		12		5		6		7		8		9
Arozarena	-		-		10		12		4		-		-		-		
Arozarena Ascanio	- 6		- 7		10						- 2		- 14		- 36		8
Arozarena Ascanio Billings	- 6 -		-		10 - -		12		4 - -		- 2 -		- 14 -		- 36 3		8 2
Arozarena Ascanio	- 6		- 7		10		12		4		- 2		- 14		- 36		8
Arozarena Ascanio Billings Capel	- 6 - 5		- 7 -		10 - - 3		12		4 - -		- 2 - 14		- 14 -		- 36 3		8 2
Arozarena Ascanio Billings Capel Carlson	- 6 - 5 52		- 7 - - 40		10 - - 3 14 - 1		12		4 - -		- 2 - 14 - - 25		- 14 -		- 36 3 7 - - 4		8 2
Arozarena Ascanio Billings Capel Carlson Carpenter (MLB) Chinea Godoy	- 6 - 5 52		- 7 - - 40 - - 1		10 - - 3 14 -		12 - - - - 14 1		4 - - 47 - - 9 12		- 2 - 14 - - 25 7		- 14 - 9 - - - 21 13		- 36 3 7 -		8 2
Arozarena Ascanio Billings Capel Carlson Carpenter (MLB) Chinea Godoy Gonzalez	- 6 - 5 52 5 - -		- 7 - 40 - 1 2		10 - - 3 14 - 1 5 38		12 - - - - - 14		4 - - 47 - - 9 12 1		- 2 - 14 - - 25		- 14 - 9 - - 21 13 1		- 36 3 7 - - 4 3		8 2 2
Arozarena Ascanio Billings Capel Carlson Carpenter (MLB) Chinea Godoy Gonzalez Hurst	- 6 - 5 52		- 7 - 40 - - 1 2		10 - - 3 14 - 1 5 38 1		12 - - - - 14 1 9		4 - - 47 - - 9 12 1		- 2 - 14 - - 25 7 2		- 14 - 9 - - 21 13 1 8		- 36 3 7 - - 4 3 -		8 2 2 2
Arozarena Ascanio Billings Capel Carlson Carpenter (MLB) Chinea Godoy Gonzalez Hurst Kirtley	- 6 - 5 52 5 - - - 6		- 7 - 40 - - 1 2 1 3		10 - - 3 14 - 1 5 38		12 - - - - 14 1 9		4 - - 47 - - 9 12 1		- 2 - 14 - - 25 7 2		- 14 - 9 - - 21 13 1 8 13		- 36 3 7 - - 4 3 - 17 8		8 2 2 2 5 3
Arozarena Ascanio Billings Capel Carlson Carpenter (MLB) Chinea Godoy Gonzalez Hurst Kirtley Lopez	- 6 - 5 52 5 - - - 6		- 7 - 40 - 1 2 1 3 22		10 - - 3 14 - 1 5 38 1		12 - - - - 14 1 9		4 - - 47 - - 9 12 1		- 2 - 14 - - 25 7 2		- 14 - 9 - - 21 13 1 8		- 36 3 7 - - 4 3 - 17 8 7		8 2 2 2 5 3 19
Arozarena Ascanio Billings Capel Carlson Carpenter (MLB) Chinea Godoy Gonzalez Hurst Kirtley Lopez Martinez, J.	- 6 - 5 52 5 - - - 6		- 7 - 40 - 1 2 1 3 22 10		10 - - 3 14 - 1 5 38 1 2 -		12 - - - - 14 1 9		4 - - 47 - - 9 12 1		- 2 - 14 - - 25 7 2		- 14 - 9 - - 21 13 1 8 13		- 36 3 7 - - 4 3 - 17 8		8 2 2 2 5 3
Arozarena Ascanio Billings Capel Carlson Carpenter (MLB) Chinea Godoy Gonzalez Hurst Kirtley Lopez Martinez, J. (MLB)	- 6 - 5 52 5 - - - 6		- 7 - 40 - 1 2 1 3 22 10 2		10 - - 3 14 - 1 5 38 1 2 - - 3		12 - - - - 14 1 9 - 1		4 - - 47 - - 9 12 1 1 6 -		- 2 - 14 - - 25 7 2 - 17 -		- 14 - 9 - - 21 13 1 8 13		- 36 3 7 - - 4 3 - 17 8 7		8 2 2 2 5 3 19
Arozarena Ascanio Billings Capel Carlson Carpenter (MLB) Chinea Godoy Gonzalez Hurst Kirtley Lopez Martinez, J. (MLB) Mendoza	- 6 - 5 52 5 - - - 6		7 - - 40 - 1 2 1 3 22 10 2 4		10 - - 3 14 - 1 5 38 1 2 - - 3 28		12 - - - 14 1 9 - 1 - -		4 - - 47 - - 9 12 1 1 6 - - 4		- 2 - 14 - - 25 7 2 - 17 - -		14 - 9 - 21 13 1 8 13 1 -		- 36 3 7 - - 4 3 - 17 8 7 6		8 2 2 2 5 3 19
Arozarena Ascanio Billings Capel Carlson Carpenter (MLB) Chinea Godoy Gonzalez Hurst Kirtley Lopez Martinez, J. Martinez, J. (MLB) Mendoza Mieses	- 6 - 5 52 5 - - - 6		7 - 40 - 1 2 1 3 22 10 2 4 -		10 - - 3 14 - 1 5 38 1 2 - - 3		12 - - - - 14 1 9 - 1		4 - - 47 - 9 12 1 1 6 - - 4 10		- 2 - 14 - - 25 7 2 - 17 - - - 1		- 14 - 9 - - 21 13 1 8 13		- 36 3 7 - - 4 3 - 17 8 7		8 2 2 2 5 3 19
Arozarena Ascanio Billings Capel Carlson Carpenter (MLB) Chinea Godoy Gonzalez Hurst Kirtley Lopez Martinez, J. Martinez, J. (MLB) Mendoza Mieses Molina (MLB)	- 6 - 5 52 5 - - - 6		7 - - 40 - 1 2 1 3 22 10 2 4		10 - - 3 14 - 1 5 38 1 2 - - 3 28 8		12 - - - 14 1 9 - 1 - -		4 - - 47 - 9 12 1 1 6 - - 4 10		2 - 14 - 25 7 2 - 17 - - 1 9		- 14 - 9 - - 21 13 1 8 13 1 - - 3		- 36 3 7 - - 4 3 - 17 8 7 6		8 2 2 2 5 3 19
Arozarena Ascanio Billings Capel Carlson Carpenter (MLB) Chinea Godoy Gonzalez Hurst Kirtley Lopez Martinez, J. Martinez, J. (MLB) Mendoza Mieses Molina (MLB) Montero	5 5 5 5 2 6 - 31 -		- 440 - 1 2 2 1 3 222 10 2 4 - 4 - 4		10 - - 3 14 - 1 5 38 1 2 - - 3 28 8 - 6		12 - - - 14 1 9 - 1 - -		47 		2 - 14 - - 25 7 2 - 17 - - 1 1 9 - 3 3		- 14 - 9 - - 21 13 1 8 13 1 - - - 3		- 36 3 7 - - 4 3 - 17 8 7 6 - - 1		8 2 2 2 5 3 19
Arozarena Ascanio Billings Capel Carlson Carpenter (MLB) Chinea Godoy Gonzalez Hurst Kirtley Lopez Martinez, J. Martinez, J. (MLB) Mendoza Mieses Molina (MLB) Montero Nootbaar	- 6 - 5 52 5 - - - 6		7 - 40 - 1 2 1 3 22 10 2 4 -		10 - - 3 14 - 1 5 38 1 2 - - 3 28 8 - 6 1		122 144 1 9 1 145 3		47 		2 - 14 - - 25 7 2 - 17 - - 1 9 - 37 6		14 - 9 - 21 13 1 8 13 1 - - 3 - 4 4		- 36 3 7 - 4 3 - 17 8 7 6 - - 1		8 2 2 2 5 3 19
Arozarena Ascanio Billings Capel Carlson Carpenter (MLB) Chinea Godoy Gonzalez Hurst Kirtley Lopez Martinez, J. Martinez, J. (MLB) Mendoza Mieses Molina (MLB) Montero Nootbaar O'Keefe	5 5 5 5 2 6 - 31 -		7 440 1 2 1 3 222 110 2 4 4 - 2		10 - - 3 14 - 1 5 38 1 2 - - 3 28 8 - 6 1 2		12 - - - 14 1 9 - 1 - -		47 		2 - 14 25 7 2 - 17 1 9 - 37 6 11		- 14 - 9 - - 21 13 1 8 13 1 - - - 3		- 36 3 7 - - 4 3 - 17 8 7 6 - - 1		8 2 2 2 5 3 19
Arozarena Ascanio Billings Capel Carlson Carpenter (MLB) Chinea Godoy Gonzalez Hurst Kirtley Lopez Martinez, J. (MLB) Mendoza Mieses Molina (MLB) Montero Nootbaar O'Keefe O'Neill (MLB)	5 5 5 5 2 6 - 31 -		7 1 2 1 3 222 110 2 4 4 2 - 5		10 - - 3 14 - 1 5 38 1 2 - - 3 28 8 - 6 1		122 144 1 9 1 145 3		47 		2 - 14 25 7 2 - 17 1 9 - 37 6 11		14 - 9 - 21 13 1 8 13 1 - - 3 - 4 4		36 3 7 - 4 4 3 3 - 17 8 7 6 6 3 6 6		8 2 2 5 3 19 6
Arozarena Ascanio Billings Capel Carlson Carpenter (MLB) Chinea Godoy Gonzalez Hurst Kirtley Lopez Martinez, J. (MLB) Mendoza Mieses Molina (MLB) Montero Nootbaar O'Keefe O'Neill (MLB) Perri	5 5 5 5 2 6 - 31 -		7 1 2 1 3 222 110 2 2 4 4 2 - 5 2		10 - - 3 14 - 1 5 38 1 2 - - 3 28 8 - 6 1 2		122 144 1 9 1 145 3		4 47 12 8 13		2 - 14 25 7 2 - 17 1 9 - 37 6 11		14 - 9 - 21 13 1 8 13 1 - - 3 - 4 4 4 15		- 36 3 7 - 4 3 - 17 8 7 6 - - 1		8 2 2 2 5 3 19
Arozarena Ascanio Billings Capel Carlson Carpenter (MLB) Chinea Godoy Gonzalez Hurst Kirtley Lopez Martinez, J. (MLB) Mendoza Mieses Molina (MLB) Montero Nootbaar O'Keefe O'Neill (MLB) Perri Pinder	6 - 5 52 5 - - 6 - 31 - - - - -		7 - - - 1 2 1 3 222 110 2 4 - - 5 2 2 2 2 4 - 2 2 2 2 2 2 2 2 2 2 2 2 2 2		10 - - 3 14 - 1 5 38 1 2 - - 3 28 8 - 6 1 2 1		122 144 1 9 1 145 3		47 		2 - 14 25 7 2 - 17 1 9 - 37 6 11		14 - 9 - 21 13 1 8 13 1 3 3 - 4 4 4 15 - 8		36 3 7 - 4 3 - 17 8 7 6 1 - 3 6 6 - 7		8 2 2 5 3 19 6
Arozarena Ascanio Billings Capel Carlson Carpenter (MLB) Chinea Godoy Gonzalez Hurst Kirtley Lopez Martinez, J. (MLB) Mendoza Mieses Molina (MLB) Montero Nootbaar O'Keefe O'Neill (MLB) Perri Pinder Robertson	5 5 5 5 2 6 - 31 -		7 1 2 1 3 222 110 2 2 4 4 2 - 5 2		10 - - 3 14 - 1 5 38 1 2 - - 3 28 8 - 6 1 2		122 144 1 9 1 145 3		47 9 12 1 1 6 4 10 - 12 8 13 1		2 - 14 - - 25 7 2 - 17 - - - 1 9 - - 1 9 - - 1		14 - 9 - 21 13 1 8 13 1 3 3 - 4 4 4 5 5		36 3 7 - 4 3 - 17 8 7 6 1 - 3 6 6 - 7 - 9		8 2 2 5 3 19 6
Arozarena Ascanio Billings Capel Carlson Carpenter (MLB) Chinea Godoy Gonzalez Hurst Kirtley Lopez Martinez, J. Martinez, J. (MLB) Mendoza Mieses Molina (MLB) Montero Nootbaar O'Keefe O'Neill (MLB) Perri Pinder Robertson Rodriguez	- 6 - 5 52 5 6 - 31 2 14		7		10 - - 3 14 - 1 5 38 1 2 - - 3 28 8 - 6 1 2 1		122 144 1 9 1 145 3		4 47 - 9 12 1 1 6 4 10 - 12 8 13 1 1		2 - 14 - - 25 7 2 - 17 - - 1 9 - 37 6 11		14 - 9 - 21 13 1 8 13 1 3 3 - 4 4 4 15 - 8		36 37 		8 2 2 5 3 19 6
Arozarena Ascanio Billings Capel Carlson Carpenter (MLB) Chinea Godoy Gonzalez Hurst Kirtley Lopez Martinez, J. (MLB) Mendoza Mieses Molina (MLB) Montero Nootbaar O'Keefe O'Neill (MLB) Perri Pinder Robertson	- 6 - 5 52 5 6 - 31 2 14 - 11		7		10 - - 3 14 - 1 5 3 3 8 - - 3 28 8 - 6 1 2 - - 1 - 1 - - - - - - - - - - - - -		122 144 1 9 1 145 3		47 9 12 1 1 6 6 4 10 12 8 13 1 1		- 2 - 14 25 7 2 - 17 1 9 - 37 6 11 1		14 - 9 - 21 13 1 8 13 1 3 3 - 4 4 4 15 - 8 5 7		36 3 7 - 4 3 - 17 8 7 6 1 - 3 6 - 7 - 9 3 1		8 2 2 5 3 19 6
Arozarena Ascanio Billings Capel Carlson Carpenter (MLB) Chinea Godoy Gonzalez Hurst Kirtley Lopez Martinez, J. (MLB) Mendoza Mieses Molina (MLB) Montero Nootbaar O'Keefe O'Neill (MLB) Perri Pinder Robertson Rodriguez Toerner Triunfel	- 6 - 5 52 5 6 - 31 2 14				10 - - 3 14 - 1 5 3 3 8 - - 3 28 8 - 6 1 2 - - 1 - 1 - - - - - - - - - - - - -		122 144 1 9 1 145 3		4 9 12 1 1 6 12 8 13 12		2 - 14 - - 25 7 2 - 17 - - 1 9 - 37 6 11 - 1		14 - 9 - 21 13 1 8 13 1 3 3 - 4 4 4 15 - 8 5 7 7 5 6		36 37 		8 2 2 5 3 19 6
Arozarena Ascanio Billings Capel Carlson Carpenter (MLB) Chinea Godoy Gonzalez Hurst Kirtley Lopez Martinez, J. (MLB) Mendoza Mieses Molina (MLB) Montero Nootbaar O'Keefe O'Neill (MLB) Perri Pinder Robertson Rodriguez Toerner	- 6 - 5 5 5 2 2 6 - 31 2 14 11 2		7 7 - - 40 - 1 2 1 3 3 22 10 2 4 - - 5 2 2 2 2 7 - - - - - - - - - - - - - - -		10 - - 3 14 - 1 5 3 3 8 - - 3 28 8 - 6 1 2 - - 1 - 1 - - - - - - - - - - - - -		122 144 1 9 1 145 3		4 9 12 1 1 6 12 8 13 12		- 2 - 14 25 7 2 - 17 1 9 - 37 6 111 1 1 - 3 2		14 - 9 21 13 1 8 13 1 3 3 - 4 4 4 15 - 8 5 7 5		36 3 7 - 4 3 - 17 8 7 6 1 - 3 6 - 7 - 9 3 1 12		8 2 2 5 3 19 6
Arozarena Ascanio Billings Capel Carlson Carpenter (MLB) Chinea Godoy Gonzalez Hurst Kirtley Lopez Martinez, J. (MLB) Mendoza Mieses Molina (MLB) Montero Nootbaar O'Keefe O'Neill (MLB) Perri Pinder Robertson Rodriguez Toerner Triunfel Trosclair	552 552 5 6 6		7 7 - - - 1 2 1 3 3 22 2 1 0 2 4 - - - 5 2 2 2 2 2 2 7 - - - - - - - - - - - - -		10 3 14 - 1 5 388 1 2 3 3 288 8 - 6 1 2 1 1 1 - 88		122 144 1 9 1 145 3		4 9 12 1 1 6 12 8 13 12		2 - 14 - - 25 7 2 - 17 - - 1 9 - 3 7 6 11 - 1		14 - 9 - 21 13 1 8 13 1 3 3 - 4 4 4 15 - 8 5 7 7 5 6		36 3 7 - 4 3 - 17 8 7 6 1 - 3 6 - 7 - 9 3 1 12		8 2 2 5 3 19 6
Arozarena Ascanio Billings Capel Carlson Carpenter (MLB) Chinea Godoy Gonzalez Hurst Kirtley Lopez Martinez, J. (MLB) Mendoza Mieses Molina (MLB) Montero Nootbaar O'Keefe O'Neill (MLB) Perri Pinder Robertson Rodriguez Toerner Triunfel Trosclair Urias	- 6 - 5 52 5 6 - 3 31 14 11 11 2		7 		10 - 3 14 - 1 5 388 1 2 - 3 3 288 8 - 6 1 1 - 1 - 1 - 1 - 1 - 1 - 1 - 1 - 1		122 144 1 9 1 145 3		4 9 12 1 1 6 12 8 13 12		2 - 14 - - 25 7 2 - 17 - - 1 9 - 3 7 6 11 - 1		14 - 9 - 21 13 1 8 13 1 3 3 - 4 4 4 15 - 8 5 7 7 5 6		36 3 7 - 4 3 - 17 8 7 6 1 - 3 6 - 7 - 9 3 1 12		8 2 2 5 3 19 6



		21)19	Ca	rdi	na	ls F	loa	d P	itch	ning	g Ta	ota	ls				
PITCHERS	W	L	ERA	G	GS	CG	SHO	SV	ΙP	Н	R	ER	HR	НВ	ВВ	SO	WP	AVG
Arauz, Harold	0	1	8.44	2	2	0	0	0	10.2	18	10	10	1	0	3	7	1	.375
Cruz, Jesus	0	0	2.45	2	0	0	0	0	3.2	1	1	1	0	0	5	10	0	.083
Dobzanski, Bryan	1	0	5.40	13	0	0	0	0	18.1	19	11	11	4	1	10	20	0	.275
Elledge, Seth	1	2	5.06	14	0	0	0	0	16.0	19	10	9	1	1	10	16	6	.317
FaGalde, Alex	3	3	3.83	7	7	0	0	0	40.0	29	18	17	2	0	17	32	2	.209
Fasola, John	0	1	4.15	5	0	0	0	1	4.1	4	2	2	1	1	3	5	0	.250
Fernandez, Junior	0	1	3.21	11	0	0	0	2	14.0	14	5	5	0	1	7	16	3	.264
Godoy, Jose	0	0	0.00	2	0	0	0	0	1.1	0	0	0	0	0	1	1	0	.000
Gonzalez, Merandy	0	1	6.23	16	0	0	0	2	17.1	22	12	12	1	1	14	17	2	.310
Jones, Connor	0	1	5.26	21	0	0	0	3	25.2	23	15	15	1	2	24	26	5	.253
Kruczynski, Evan	2	4	5.20	8	8	0	0	0	45.0	44	27	26	8	0	16	46	4	.256
Latcham, Will	0	0	7.00	14	0	0	0	0	18.0	26	14	14	4	3	14	14	2	.371
Lopez, Irving	0	0	27.00	1	0	0	0	0	0.1	2	1	1	0	0	1	0	0	.667
Meisner, Casey	0	0	8.31	2	0	0	0	0	4.1	3	4	4	2	0	2	4	0	.176
Mendoza, Hector	0	1	2.84	5	0	0	0	0	6.1	4	2	2	1	0	5	4	0	.182
O'Reilly, Mike	0	0	3.86	1	0	0	0	0	2.1	2	1	1	0	0	1	2	0	.222
Osnowitz, Mitchell	0	1	4.26	9	0	0	0	1	12.2	12	6	6	3	1	6	13	1	.240
Oviedo, Johan	4	6	5.86	13	13	0	0	0	58.1	70	39	38	3	4	30	56	5	.299
Parsons, Tommy	1	4	6.10	7	7	0	0	0	38.1	46	26	26	11	0	7	33	0	.293
Patterson, Jacob	2	2	5.22	23	1	0	0	0	29.1	31	18	17	5	1	7	39	2	.263
Pérez, Williams	2	3	9.73	7	7	0	0	0	28.2	44	32	31	3	2	13	30	0	.346
Ramirez, Raul	1	2	5.35	21	3	0	0	0	35.1	38	22	21	3	5	18	40	7	.279
Rondon, Angel	3	3	3.86	12	12	0	0	0	70.0	67	33	30	7	4	24	64	5	.249
Shew, Anthony	0	2	1.59	3	3	0	0	0	17.0	16	5	3	0	1	3	14	0	.246
Warner, Austin	0	6	4.70	7	7	0	0	0	38.1	43	25	20	5	3	13	41	0	.287
Whitley, Kodi	0	3	1.80	12	0	0	0	3	15.0	14	6	3	2	0	5	15	1	.237
Williams, Ronnie	1	2	2.37	13	0	0	0	1	19.0	17	5	5	2	0	7	18	2	.233
Team Total	21	49	5.04	70	70	0	Ō	13	589.2	628	350	330	70	31	266	583	48	.274



2019 Cardinals Pitching Totals vs Right Handed Batters

PITCHERS	ERA	IP	Н	R	ER	HR	НВ	ВВ	so	WP	AVG
Arauz, Harold	8.74	11.1	27	12	11	2	1	5	5	1	.450
Baird, Michael	40.50	0.2	2	3	3	1	0	0	0	0	.500
Cruz, Jesus	0.00	1.1	0	0	0	0	0	2	4	0	.000
Dayton, Patrick	13.50	2	4	3	3	0	0	0	0	0	.444
Dobzanski, Bryan	5.28	15.1	22	9	9	5	0	7	19	0	.338
Elledge, Seth	6.06	16.1	24	12	11	2	1	7	18	4	.369
FaGalde, Alex	5.77	34.1	33	23	22	9	0	8	31	1	.264
Fasola, John	0.00	2.2	2	0	0	0	0	0	5	0	.200
Fernandez, Junior	1.98	13.2	7	4	3	0	0	7	21	3	.149
Godoy, Jose	0.00	1	0	0	0	0	0	0	0	0	.000
Gomber, Austin	0.00	4	1	0	0	0	0	0	2	0	.083
Gonzalez, Merandy	6.75	22.2	25	20	17	4	1	14	25	3	.284
Gregerson, Luke (MLB)	2.45	3.2	3	1	1	0	0	0	3	1	.214
Jones, Connor	4.88	27.2	25	18	15	3	1	21	32	6	.243
Kruczynski, Evan	5.28	87	87	54	51	15	0	33	86	8	.258
Latcham, Will	6.65	23	31	17	17	6	5	7	14	0	.352
Leahy, Kyle	0.00	1	1	0	0	0	0	0	1	0	.200
Lopez, Irving	-,	0	2	1	1	0	0	0	0	0	1.000
Martínez, Carlos (MLB)	0.00	1	1	0	0	0	0	0	0	0	.333
Meisner, Casey	5.79	9.1	15	8	6	2	2	3	8	0	.357
Mendoza, Hector	4.91	3.2	3	2	2	1	0	1	3	0	.214
O'Reilly, Mike	11.12	5.2	7	7	7	0	1	4	3	0	.292
Osnowitz, Mitchell	2.84	12.2	11	4	4	2	1	7	15	1	.224
Oviedo, Johan	4.79	56.1	56	31	30	6	4	28	60	3	.259
Parsons, Tommy	4.93	38.1	42	22	21	12	0	4	42	1	.276
Patterson, Jacob	6.03	31.1	35	24	21	8	1	12	43	2	.273
Pérez, Williams	4.58	35.1	31	19	18	5	0	13	34	0	.240
Ramirez, Raul	3.89	34.2	38	19	15	1	7	12	34	5	.288
Rondon, Angel	4.17	54	50	26	25	6	4	16	47	2	.248
Shew, Anthony	1.93	14	14	4	3	1	2	2	13	1	.275
Warner, Austin	3.64	54.1	48	26	22	6	3	18	56	0	.235
Whitley, Kodi	2.18	20.2	12	8	5	2	1	8	29	2	.162
Williams, Ronnie	3.45	15.2	17	6	6	2	1	6	18	2	.270
Team Total	4.80	654.2	676	383	349	101	36	245	671	46	.268



2019 Card	inals <u>Pi</u>	tchi	ng 1	Totals	VS	Left	Han	ded	Batt	ers	
PITCHERS	ERA	IP	Н	R	ER	HR	НВ	ВВ	so	WP	AVG
Arauz, Harold	7.02	16.2	19	14	13	3	0	9	15	2	.275
Baird, Michael	9.00	1	3	1	1	0	0	1	0	0	.600
Cruz, Jesus	3.86	2.1	1	1	1	0	0	3	6	0	.125
Dayton, Patrick	0.00	2	0	0	0	0	0	1	1	0	.000
Dobzanski, Bryan	2.04	17.2	13	6	4	1	1	8	20	0	.217
Elledge, Seth	1.59	17	10	3	3	1	0	6	25	3	.172
FaGalde, Alex	3.03	32.2	29	11	11	2	0	15	20	1	.236
Fasola, John	10.80	1.2	2	2	2	1	1	3	0	0	.333
Fernandez, Junior	1.17	15.1	11	2	2	0	1	4	21	2	.200
Godoy, Jose	0.00	0.1	0	0	0	0	0	1	1	0	.000
Gomber, Austin		0	0	0	0	0	0	1	0	0	.000
Gonzalez, Merandy	6.50	18	29	13	13	1	1	17	14	3	.354
Gregerson, Luke (MLB)	0.00	2.1	0	0	0	0	0	0	4	0	.000
Jones, Connor	4.35	20.2	29	11	10	2	2	14	17	5	.333
Kruczynski, Evan	6.53	30.1	36	23	22	3	1	17	32	3	.298
Latcham, Will	7.64	17.2	25	15	15	3	0	13	17	3	.342
Leahy, Kyle	0.00	2	0	0	0	0	0	0	1	0	.000
Lopez, Irving	0.00	0.1	0	0	0	0	0	1	0	0	.000
Martínez, Carlos (MLB)	9.00	1	3	1	1	0	1	0	0	0	.600
Meisner, Casey	13.50	10	18	16	15	8	0	3	12	0	.375
Mendoza, Hector	0.00	5.1	2	0	0	0	0	5	5	0	.118
O'Reilly, Mike	4.76	5.2	5	3	3	0	0	1	5	0	.238
Osnowitz, Mitchell	6.39	12.2	13	9	9	2	0	2	10	1	.255
Oviedo, Johan	6.51	56.2	64	41	41	3	4	36	68	3	.287
Parsons, Tommy	5.60	45	49	28	28	14	0	9	35	1	.275
Patterson, Jacob	5.00	27	31	18	15	5	3	6	35	2	.284
Pérez, Williams	6.75	32	46	24	24	5	2	15	36	0	.341
Ramirez, Roel	5.97	37.2	38	26	25	5	1	17	46	5	.266
Rondon, Angel	2.36	61	49	19	16	5	1	26	65	3	.215
Shew, Anthony	1.93	14	13	4	3	0	0	4	14	1	.236
Warner, Austin	4.18	28	35	15	13	4	1	7	32	2	.307
Whitley, Kodi	1.45	18.2	19	6	3	1	0	5	17	1	.253
Williams, Ronnie Team Total	4.91 4.78	18.1 571	15 607	10 322	10 303	4 73	0 20	15 265	18 592	2 43	.221 .271

					Ž	201	9 <u>C</u>	arg	lina	ls A	pril	Sta	it <u>s</u>								
BATTERS	AVG	G	AB	R	Н	2B	3B	HR		BB IB		SB		ОВР	SLG	OPS	SF	SAC	НВР	DP	E
Billings, Shane Capel, Conner	.417 .215	10 23	24 79	5 11	10 17	1	0	2	7 11	1 0 7 0		0	0	.440 .287	.708 .380	1.150 .667	0	0	0	0	0
Carlson, Dylan	.287	24	94	17	27	7	1	4		10 1		3	1	.343	.511	.853	4	0	0	3	1
Chinea, Chris Godoy, Jose	.259	19 15	54 50	6	14 11	2	0	3	7 9	7 0		0	0	.349	.500	.849	1	0	1	0	0
Hurst, Scott	.208	24	77	13	16	3	0	1		13 0		1	0	.322	.286	.608	0	1	0	3	2
Lopez, Irving	.266	21	79	16	21	5	0	6	15	8 1	18	0	0	.363	.557	.920	0	1	4	2	2
Mendoza, Evan Mieses, Johan	.257	20 12	74 43	10	19 7	0	0	1	9	6 0		4	0	.309	.324	.633	0	0	0	3	2
Montero, Evan	.219	18	73	12	16	5	0	2	11	5 0	23	0	0	.269	.370	.639	0	0	0	0	2
O'Keefe, Brian O'Neill, Tyler (MLB)	.222	17 3	54 11	6	12 1	3	0	3	11	7 0		0	0	.323	.364	.767 .455	0	0	1	0	0
Robertson, Kramer	.260	23	73	17	19	3	0	3		18 0		4	1	.427	.425	.852	1	1	4	3	0
Triunfel, Alberto Trosclair, Stefan	.158	12	38 7	0	6	4	0	0	0	5 0		0	0	.256	.263	.519	0	0	0	3	1
Team Total	.235	25	841	127		42	2	31		.00 2			6	.324	.401	.724	7	9	13	19	17
PITCHERS	W	Ļ	ERA	G	GS C			SVO	IP		R ER			BB IB			WP	DP	WHIP	AVG	HLD
Arauz, Harold Cruz, Jesus	0	0	6.00 2.45	2	2 0		0	0	12 3.2	15 9	8 L 1	0	0	2 0			0	0	1.42	.300	0
Elledge, Seth	1	1	3.65	9	0 0	0	1	2	12.1	14 5	5 5	2	0	3 2	19	9 0	0	1	1.38	.298	0
Fasola, John Godoy, Jose	0	0	13.50 0.00	2	0 0		0	0	0.1	3 2	2 2	0	0	3 0			0	0	4.50 0.00	.500	0
Gonzalez, Merandy	1	1	6.30	7	0 0	0	0	3	10	15 7	7 7	1	0	9 1	. 7	0	2	1	2.40	.357	0
Gregerson, Luke (MLB	3) 0	0	1.50 3.65	6 9	0 0		0	0	6 12.1	3 1		0	0	0 0			1	0	0.50 2.03	.143	1 2
Jones, Connor Kruczynski, Evan	0	2	10.97	5	5 0		0	0	21.1	34 2		3	0	17 0			3	1	2.39	.374	0
Latcham, Will	0	0	12.86	7	0 0	0	0	0	7	11 1	0 10	1	1	5 0	2	. 0	0	1	2.29	.393	1
Meisner, Casey O'Reilly, Mike	0	2	9.78 7.94	6 5	4 0		0	0	19.1 11.1	33 2 12 1		10	2	6 1 5 0			0	0	2.02 1.50	.367	0
Patterson, Jacob	3	1	3.27	10	0 0		0	0	11.1	10 6		2	0	1 0			1	1	1.00	.244	0
Pérez, Williams	1	1	5.76	5	5 0		0	0	25	32 1		5	0	11 0			0	3	1.72	.311	0
Ramirez, Roel Shew, Anthony	1	0	6.14 1.93	7 5	0 0		0	0	14.2 28	17 1 27 8		2	2	9 0			2	2	1.77	.298	0
Warner, Austin	0	2	6.63	5	4 0	0	0	0	19	21 1	4 14	2	1	10 0	1	7 0	0	1	1.63	.284	0
Whitley, Kodi Team Total	0 8	1 17	1.29 5.97	7 25	0 0 25 0	_	0 2	0 9	7 221.2	6 4 267 1 6	1 51 147	33	1 10 :	4 0 108 5		_	2 17	1 18	1.43 1.69	.231 .301	0 7
						200						-									
						וט	3 L	uru	lina	IS M	iuy	อแ	เร								
BATTERS Arozarena, Randy	AVG .270	G	AB 63	R	H 17	2B 4	3B	HR 1		BB IB 8 1	B SO	SB 6		OBP	SLG .413	OPS .791	SF	SAC 0	НВР 3	DP	E 0
Arozarena, Randy Ascanio, Rayder	.270 .286	18 3	63 7	8 2	H 17 2	2B 4 0	3B 1 0	HR 1 1	RBI 6 2	8 1 1 0	B SO 19	SB 6 0	CS 3 0	.378 .375	.413 .714	.791 1.090	0	0	3 0	1 0	0
Arozarena, Randy Ascanio, Rayder Billings, Shane	.270 .286 .000	18 3 3	63 7 3	8 2 0	H 17 2 0	2B 4 0 0	3B 1 0	HR 1 1 0	RBI 6 2 0	8 1 1 0 0 0	B SO 19 3 0	SB 6 0	3 0 0	.378 .375 .000	.413 .714 .000	.791 1.090 .000	0 0 0	0 0 0	3 0 0	1 0 0	0 0 0
Arozarena, Randy Ascanio, Rayder	.270 .286	18 3	63 7	8 2	H 17 2	2B 4 0	3B 1 0	HR 1 1	RBI 6 2 0 17	8 1 1 0	B SO 19 3 0 22	SB 6 0	CS 3 0	.378 .375	.413 .714	.791 1.090	0	0	3 0	1 0	0
Arozarena, Randy Ascanio, Rayder Billings, Shane Capel, Conner Carlson, Dylan Chinea, Chris	.270 .286 .000 .218 .304 .247	18 3 3 24 27 22	63 7 3 87 102 81	8 2 0 11 21 9	H 17 2 0 19 31 20	2B 4 0 0 4 4 3	3B 1 0 0 0 5	HR 1 1 0 5 4 3	RBI 6 2 0 17 17 8	BB IB 8 1 1 0 0 0 3 0 14 2 3 0	B SO 19 3 0 22 22 22	5B 6 0 0 3 7	3 0 0 0 2	.378 .375 .000 .242 .393 .291	.413 .714 .000 .437 .559	.791 1.090 .000 .679 .952 .686	0 0 0 1 0	0 0 0 0 0	3 0 0 0 1 2	1 0 0 0 0 0 3	0 0 0 0 0
Arozarena, Randy Ascanio, Rayder Billings, Shane Capel, Conner Carlson, Dylan Chinea, Chris Godoy, Jose	.270 .286 .000 .218 .304 .247 .321	18 3 24 27 22 15	63 7 3 87 102 81 53	8 2 0 11 21 9 6	H 17 2 0 19 31 20 17	2B 4 0 0 4 4 3 5	3B 1 0 0 0 5 0	HR 1 1 0 5 4 3 0	RBI 6 2 0 17 17 17 8 7	BB IB 8 1 1 0 0 0 3 0 14 2 3 0 2 0	B SO 19 3 0 22 22 22 9	5B 6 0 0 3 7	3 0 0 0 2 0	.378 .375 .000 .242 .393 .291 .339	.413 .714 .000 .437 .559 .395 .415	.791 1.090 .000 .679 .952 .686 .754	0 0 0 1 0 0	0 0 0 0 0	3 0 0 0 1 2	1 0 0 0 0 0 3 1	0 0 0 0 0 0
Arozarena, Randy Ascanio, Rayder Billings, Shane Capel, Conner Carlson, Dylan Chinea, Chris Godoy, Jose Hurst, Scott Lopez, Irving	.270 .286 .000 .218 .304 .247 .321 .211 .258	18 3 24 27 22 15 7 26	63 7 3 87 102 81 53 19 97	8 2 0 11 21 9 6 3 15	H 17 2 0 19 31 20 17 4 25	2B 4 0 0 4 4 4 3 5 2 4	3B 1 0 0 0 5 0 0 0	HR 1 1 0 5 4 3 0 0	RBI 6 2 0 17 17 17 8 7 3 7	BB IB 8 1 1 0 0 0 3 0 14 2 3 0 2 0 1 0 5 0	B SO 19 3 0 22 22 22 9 5	SB 6 0 0 3 7 0 0 0 0 0	CS 3 0 0 0 2 0 0 0	.378 .375 .000 .242 .393 .291 .339 .250	.413 .714 .000 .437 .559 .395 .415 .316 .351	.791 1.090 .000 .679 .952 .686 .754 .566 .665	0 0 0 1 0 0 1 0	0 0 0 0 0 0 0 0 2	3 0 0 0 1 2 0 0 3	1 0 0 0 0 0 3 1 0	0 0 0 0 0 1 0 0
Arozarena, Randy Ascanio, Rayder Billings, Shane Capel, Conner Carlson, Dylan Chinea, Chris Godoy, Jose Hurst, Scott Lopez, Irving Martinez, Jose	.270 .286 .000 .218 .304 .247 .321 .211 .258	18 3 24 27 22 15 7 26 8	63 7 3 87 102 81 53 19 97 29	8 2 0 11 21 9 6 3 15 3	H 17 2 0 19 31 20 17 4 25 7	2B 4 0 0 4 4 3 5 2 4 1	3B 1 0 0 0 5 0 0 0 1	HR 1 1 0 5 4 3 0 0 1 1	RBI 6 2 0 17 17 17 8 7 3 7	BB B B 8	B SO 19 3 0 22 22 22 22 9 5	SB 6 0 0 3 7 0 0 0 0 0 0 0	CS 3 0 0 0 2 0 0 0 0 1	.378 .375 .000 .242 .393 .291 .339 .250 .314	.413 .714 .000 .437 .559 .395 .415 .316 .351	.791 1.090 .000 .679 .952 .686 .754 .566 .665	0 0 0 1 0 0 1 0 0	0 0 0 0 0 0 0 0 2 1	3 0 0 0 1 2 0 0 3	1 0 0 0 0 3 1 0 0	0 0 0 0 0 1 0 0
Arozarena, Randy Ascanio, Rayder Billings, Shane Capel, Conner Carlson, Dylan Chinea, Chris Godoy, Jose Hurst, Scott Lopez, Irving	.270 .286 .000 .218 .304 .247 .321 .211 .258	18 3 24 27 22 15 7 26	63 7 3 87 102 81 53 19 97	8 2 0 11 21 9 6 3 15	H 17 2 0 19 31 20 17 4 25	2B 4 0 0 4 4 4 3 5 2 4	3B 1 0 0 0 5 0 0 0	HR 1 1 0 5 4 3 0 0	RBI 6 2 0 17 17 8 7 3 7 2 9	BB IB 8 1 1 0 0 0 3 0 14 2 3 0 2 0 1 0 5 0	B SO 19 3 0 22 22 22 22 5 15 7	SB 6 0 0 3 7 0 0 0 0 0	CS 3 0 0 0 2 0 0 0	.378 .375 .000 .242 .393 .291 .339 .250	.413 .714 .000 .437 .559 .395 .415 .316 .351	.791 1.090 .000 .679 .952 .686 .754 .566 .665	0 0 0 1 0 0 1 0	0 0 0 0 0 0 0 0 2	3 0 0 0 1 2 0 0 3	1 0 0 0 0 0 3 1 0	0 0 0 0 0 1 0 0
Arozarena, Randy Ascanio, Rayder Billings, Shane Capel, Conner Carlson, Dylan Chinea, Chris Godoy, Jose Hurst, Scott Lopez, Irving Martinez, Jose Mendoza, Evan Mieses, Johan Montero, Elehuris	.270 .286 .000 .218 .304 .247 .321 .211 .258 .241 .245 .211	18 3 24 27 22 15 7 26 8 26 26 7	63 7 3 87 102 81 53 19 97 29 106 76 23	8 2 0 11 21 9 6 3 15 3 9 11 2	H 17 2 0 19 31 20 17 4 25 7 26 16 5	2B 4 0 0 4 4 3 5 2 4 1 6 5 2	3B 1 0 0 0 5 0 0 0 1 0 1 0	HR 1 1 0 5 4 3 0 0 1 1 0 3 2	RBI 6 2 0 17 17 17 8 7 3 7 2 9 15 2	BB B B S 1 0 0 0 3 0 0 1 4 2 2 0 1 0 5 0 0 1 0 0 1 0 1 0 1 0 0	B SO 19 3 0 22 22 22 22 5 5 15 7 27 18	SB 6 0 0 3 3 7 0 0 0 0 0 0 0 2 0	3 0 0 0 2 0 0 0 1 0 0	.378 .375 .000 .242 .393 .291 .339 .250 .314 .258 .279 .362 .250	.413 .714 .000 .437 .559 .395 .415 .316 .351 .379 .321 .395 .565	.791 1.090 .000 .679 .952 .686 .754 .566 .665 .637 .600	0 0 0 1 0 0 1 0 0 1 0 0	0 0 0 0 0 0 0 0 2 1 0 0	3 0 0 0 1 2 0 0 3 0 0 4	1 0 0 0 0 3 1 0 0 1 2 0	0 0 0 0 0 1 0 0 1 1 1 4
Arozarena, Randy Ascanio, Rayder Billings, Shane Capel, Conner Carlson, Dylan Chinea, Chris Godoy, Jose Hurst, Scott Lopez, Irving Martinez, Jose Mendoza, Evan Mieses, Johan	.270 .286 .000 .218 .304 .247 .321 .211 .258 .241 .245	18 3 24 27 22 15 7 26 8 26 26	63 7 3 87 102 81 53 19 97 29 106 76	8 2 0 11 21 9 6 3 15 3 9	H 17 2 0 19 31 20 17 4 25 7 26 16	2B 4 0 0 4 4 3 5 2 4 1 6 5	3B 1 0 0 0 5 0 0 0 0 1 0 0	HR 1 1 0 5 4 3 0 1 1 0 3	RBI 6 2 0 17 17 8 7 3 7 2 9 15	BB	B SO 19 3 0 22 22 22 22 5 5 15 7 27 18 8	SB 6 0 0 3 3 7 0 0 0 0 0 0 0 2	0 0 0 0 2 0 0 0 1 0	.378 .375 .000 .242 .393 .291 .339 .250 .314 .258 .279	.413 .714 .000 .437 .559 .395 .415 .316 .351 .379 .321 .395	.791 1.090 .000 .679 .952 .686 .754 .566 .665 .637 .600	0 0 0 1 0 0 1 0 0 1 0	0 0 0 0 0 0 0 0 2 1 0	3 0 0 0 1 2 0 0 3 0 0 4	1 0 0 0 0 3 1 0 0 1 2	0 0 0 0 0 1 0 0 1 1 1 1
Arozarena, Randy Ascanio, Rayder Billings, Shane Capel, Conner Carlson, Dylan Chinea, Chris Godoy, Jose Hurst, Scott Lopez, Irving Martinez, Jose Mendoza, Evan Mieses, Johan Montero, Elehuris O'Keefe, Brian Robertson, Kramer Triunfel, Alberto	.270 .286 .000 .218 .304 .247 .321 .211 .258 .241 .245 .211 .217 .241 .242 .197	18 3 24 27 22 15 7 26 8 26 26 7 17 9	63 7 3 87 102 81 53 19 97 29 106 76 23 54 33 61	8 2 0 11 21 9 6 3 15 3 9 11 2 7 8	H 17 2 0 19 31 20 17 4 25 7 26 16 5 13 8	2B 4 0 0 4 4 3 5 2 4 1 6 5 2 3 1 2	3B 1 0 0 0 5 0 0 0 1 0 0 1 0 0 0 0 0 0 0 0 0 0 0 0 0	HR 1 1 0 5 4 3 0 0 1 1 0 3 2 0 3 0	RBI 6 2 0 17 17 17 8 7 3 7 2 9 15 2 4 8 1	BB BB BB BB BB BB BB BB	B SO 19 3 0 22 22 22 22 7 5 15 7 27 18 8 8	SB 6 0 0 0 3 7 0 0 0 0 0 0 0 0 0 0 0 0 0 0 0	3 0 0 0 2 0 0 0 1 0 0 1 0 0 2 1	.378 .375 .000 .242 .393 .291 .339 .250 .314 .258 .279 .362 .250 .333 .395	.413 .714 .000 .437 .559 .395 .415 .316 .351 .379 .321 .395 .565 .296 .545	.791 1.090 .000 .679 .952 .686 .754 .566 .665 .637 .600 .756 .815 .630 .941	0 0 0 1 0 0 1 0 0 0 1 0 0 0 1 0 0	0 0 0 0 0 0 0 0 2 1 0 0 0 0	3 0 0 0 1 2 0 0 3 0 0 4 0 1 2	1 0 0 0 0 3 1 0 0 1 2 0 0 0 3	0 0 0 0 0 1 0 0 1 1 1 1 4 1 1 5
Arozarena, Randy Ascanio, Rayder Billings, Shane Capel, Conner Carlson, Dylan Chinea, Chris Godoy, Jose Hurst, Scott Lopez, Irving Martinez, Jose Mendoza, Evan Mieses, Johan Montero, Elehuris O'Keefe, Brian Robertson, Kramer	.270 .286 .000 .218 .304 .247 .321 .211 .258 .241 .245 .211 .217 .241	18 3 24 27 22 15 7 26 8 26 26 7 17 9	63 7 3 87 102 81 53 19 97 29 106 76 23 54 33	8 2 0 11 21 9 6 3 15 3 9 11 2 7 8	H 17 2 0 19 31 20 17 4 25 7 26 16 5 13 8 12	2B 4 0 0 4 4 3 5 2 4 1 6 5 2 3 1	3B 1 0 0 0 5 0 0 0 1 0 1 0 0 0	HR 1 1 0 5 4 3 0 0 1 1 0 3 2 0 3 0 1	RBI 6 2 0 17 17 17 8 7 3 7 2 9 15 2 4 8 1 3	BB B B 8 1 1 0 0 0 0 0 0 0 1 1	B SO 19 3 0 22 22 22 9 5 5 7 27 18 8 8 8 9	SB 6 0 0 3 7 0 0 0 0 0 0 0 0 0 0 0 0 1	3 0 0 0 2 0 0 0 1 0 1 0 0	.378 .375 .000 .242 .393 .291 .339 .250 .314 .258 .279 .362 .250 .333 .395	.413 .714 .000 .437 .559 .395 .415 .316 .351 .379 .321 .395 .565 .296	.791 1.090 .000 .679 .952 .686 .754 .566 .665 .637 .600 .756 .815 .630	0 0 0 1 0 0 1 0 0 1 0 0 0 1	0 0 0 0 0 0 0 0 2 1 0 0 0 0	3 0 0 0 1 2 0 0 3 0 0 4 0 1 2	1 0 0 0 0 3 1 0 0 1 2 0 0	0 0 0 0 0 0 1 0 0 1 1 1 1 1 4 1 1
Arozarena, Randy Ascanio, Rayder Billings, Shane Capel, Conner Carlson, Dylan Chinea, Chris Godoy, Jose Hurst, Scott Lopez, Irving Martinez, Jose Mendoza, Evan Mieses, Johan Montero, Elehuris O'Keefe, Brian Robertson, Kramer Triunfel, Alberto Williams, Justin Team Total	.270 .286 .000 .218 .304 .247 .321 .211 .258 .241 .245 .211 .217 .241 .242 .197 .196 .245	18 3 3 24 27 22 15 7 26 8 26 26 7 17 9 18 14 29	63 7 3 87 102 81 53 19 97 29 106 76 23 54 33 61 51 961	8 2 0 111 211 9 6 3 155 3 9 111 2 7 7 8 4 4 7 126 G	H 17 2 0 19 31 20 17 4 25 7 26 16 5 13 8 12 10 235	2B 4 0 0 4 4 3 5 2 4 1 6 5 2 3 1 2 1 49 S S S S S S S S S S S S S	3B 1 0 0 0 0 5 0 0 0 5 0 0 0 0 0 0 0 0 0 0	HR 1 1 0 5 4 3 0 0 1 1 0 3 2 0 3 0 1 25 SVO	RBI 6 2 0 17 17 18 7 3 7 2 9 15 2 4 8 1 3 112	BB BB B B B B B B B B	B SO 19 3 0 22 22 22 22 9 5 15 7 7 7 7 7 18 8 8 8 9 18 16 235	SB 6 0 0 0 3 3 7 0 0 0 0 0 0 0 0 0 0 1 19 HR	3 0 0 0 2 0 0 0 1 0 0 0 0 2 1 0 0 0 1 0 0 0 0	.378 .375 .000 .242 .393 .291 .339 .250 .314 .258 .279 .362 .250 .333 .395 .222 .255 .311	.413 .714 .000 .437 .559 .395 .415 .316 .351 .379 .321 .395 .565 .296 .545 .230 .275 .390	.791 1.090 .000 .679 .952 .686 .754 .566 .665 .637 .600 .756 .815 .630 .941 .452 .529 .701	0 0 0 1 0 0 0 1 0 0 0 1 0 0 0 1 0 0 0 0	0 0 0 0 0 0 0 2 1 0 0 0 0 0	3 0 0 0 1 2 0 0 3 0 0 4 0 1 2 0 0 0 1 1 0 0 0 0 0 0 0 0 0 0 0 0	1 0 0 0 0 3 1 0 0 1 2 0 0 0 0 3 1 1 2 0 0 0 1 1 2 1 1 1 1 1 1 1 1 1 1 1	0 0 0 0 0 0 1 1 1 1 4 1 1 5 1 0 0 1 1 1 1 1 1 1 1 1 1 1 1 1 1
Arozarena, Randy Ascanio, Rayder Billings, Shane Capel, Conner Carlson, Dylan Chinea, Chris Godoy, Jose Hurst, Scott Lopez, Irving Martinez, Jose Mendoza, Evan Mieses, Johan Montero, Elehuris O'Keefe, Brian Robertson, Kramer Triunfel, Alberto Williams, Justin Team Total PITCHERS Arauz, Harold	.270 .286 .000 .218 .304 .247 .321 .211 .258 .241 .245 .211 .217 .241 .242 .197 .196 .245	18 3 24 27 22 15 7 26 8 26 26 7 17 9 18 14 29	63 7 3 87 102 81 53 19 97 29 106 76 23 54 33 61 51 961 ERA 9.00	8 2 0 111 211 9 6 3 15 3 9 111 2 7 8 8 4 7 126 G 4	H 17 2 0 19 31 20 17 4 25 7 26 16 5 13 8 12 10 235	2B 4 0 0 4 4 3 5 2 4 1 6 5 2 3 1 2 1 49 SSH0 0	3B 1 0 0 0 5 0 0 0 0 1 0 0 0 0 0 0 0 0 0 0	HR 1 1 0 0 5 4 3 0 0 0 1 1 1 0 0 3 2 0 0 3 0 0 1 25 SVO 0	RBI 6 2 0 17 17 17 8 7 2 9 15 2 4 8 1 3 112 IP	BB BB S	B SO 19 3 0 22 22 22 22 9 5 15 7 7 27 18 8 8 9 18 16 235	SB 6 0 0 0 0 0 0 0 0 0 0 0 0 0 0 0 0 0 1 1 19	0 0 0 0 0 1 0 0 0 0 0 1 0 0 1 0 0 1 0 1	.378 .375 .000 .242 .393 .291 .339 .250 .314 .258 .279 .362 .250 .333 .395 .222 .255 .311	.413 .714 .000 .437 .559 .395 .415 .316 .351 .379 .321 .395 .296 .230 .275 .390	.791 1.090 .000 .679 .952 .686 .754 .566 .665 .637 .600 .756 .815 .630 .941 .452 .529 .701 D BK 6 0	0 0 0 1 0 0 1 0 0 0 1 0 0 0 0 1 1 0	0 0 0 0 0 0 0 2 1 0 0 0 0 0	3 0 0 1 2 0 0 3 3 0 0 4 0 1 2 0 0 0 1 1 2 0 0 0 0 0 0 0 0 0 0 0	1 0 0 0 0 3 1 0 0 1 2 0 0 0 0 3 1 1 2 0 0 0 0 1 1 2 0 0 0 0 0 0 0 0 0 0	0 0 0 0 0 1 0 0 1 1 1 1 4 1 5 1 0 0 1 1 1 0 1 1 1 0 1 1 1 1 1 1 1
Arozarena, Randy Ascanio, Rayder Billings, Shane Capel, Conner Carlson, Dylan Chinea, Chris Godoy, Jose Hurst, Scott Lopez, Irving Martinez, Jose Mendoza, Evan Mieses, Johan Montero, Elehuris O'Keefe, Brian Robertson, Kramer Triunfel, Alberto Williams, Justin Team Total	.270 .286 .000 .218 .304 .247 .321 .211 .258 .241 .245 .211 .217 .241 .242 .197 .196 .245	18 3 3 24 27 22 15 7 26 8 26 26 7 17 9 18 14 29	63 7 3 87 102 81 53 19 97 29 106 76 23 54 33 61 51 961	8 2 0 111 211 9 6 3 155 3 9 111 2 7 7 8 4 4 7 126 G	H 17 2 0 19 31 20 17 4 25 7 26 16 5 13 8 12 10 235	2B 4 0 0 4 4 3 5 2 4 1 6 5 2 3 1 2 1 49	3B 1 0 0 0 0 5 0 0 0 5 0 0 0 0 0 0 0 0 0 0	HR 1 1 0 5 4 3 0 0 1 1 0 3 2 0 3 0 1 25 SVO	RBI 6 2 0 17 17 18 7 3 7 2 9 15 2 4 8 1 3 112	BB IB 8 1 1 0 0 0 3 3 0 14 2 3 3 0 2 0 1 1 0 5 5 0 1 1 0 7 7 7 0 7 7 7 0 7 7 7 1 7 7 7 1 7 7 7 7 7 7 7 7 7 7 7 7	B SO 19 3 0 22 22 22 22 9 5 15 7 7 27 18 8 8 9 18 16 235	SB 6 0 0 0 3 3 7 0 0 0 0 0 0 0 0 0 0 1 19 HR	3 0 0 0 2 0 0 0 1 0 0 0 0 2 1 0 0 0 1 0 0 0 0	.378 .375 .000 .242 .393 .291 .339 .250 .314 .258 .279 .362 .250 .333 .395 .222 .255 .311	.413 .714 .000 .437 .559 .395 .415 .316 .351 .379 .321 .395 .296 .565 .296 .545 .230 .275 .390	.791 1.090 .000 .679 .952 .686 .754 .566 .665 .637 .600 .756 .815 .630 .941 .452 .529 .701 D BK 6 0 5 0	0 0 0 1 0 0 0 1 0 0 0 1 0 0 0 1 0 0 0 0	0 0 0 0 0 0 0 2 1 0 0 0 0 0	3 0 0 0 1 2 0 0 3 0 0 4 0 1 2 0 0 0 1 1 0 0 0 0 0 0 0 0 0 0 0 0	1 0 0 0 0 3 1 0 0 1 2 0 0 0 0 3 1 1 2 0 0 0 1 1 2 1 1 1 1 1 1 1 1 1 1 1	0 0 0 0 0 0 1 1 1 1 4 1 1 5 1 0 0 1 1 1 1 1 1 1 1 1 1 1 1 1 1
Arozarena, Randy Ascanio, Rayder Billings, Shane Capel, Conner Carlson, Dylan Chinea, Chris Godoy, Jose Hurst, Scott Lopez, Irving Martinez, Jose Mendoza, Evan Mieses, Johan Montero, Elehuris O'Keefe, Brian Robertson, Kramer Triunfel, Alberto Williams, Justin Team Total PICHERS Arauz, Harold Elledge, Seth Fasola, John Fernandez, Junior	.270 .286 .000 .218 .304 .247 .321 .211 .258 .241 .245 .217 .241 .242 .245 .245 .245	18 3 3 24 27 22 15 7 26 8 26 26 7 17 9 18 14 29	63 7 3 87 102 81 53 19 97 29 106 23 54 33 61 51 961 ERA 9.00 5.73 0.00 1.02	8 2 0 111 211 9 6 3 15 3 9 111 2 7 7 8 8 4 7 7 126 G 4 10 3 10	H 17 2 0 19 31 20 17 4 25 7 26 16 5 13 8 12 10 235 4 0 0 0 0 0 0 0 0 0 0 0 0 0	2B 4 0 0 4 4 3 5 2 4 1 1 6 5 2 1 2 1 49 9 9 9 9 9 9 9 9 9 9 9 9 9	3B 1 0 0 0 5 0 0 0 0 5 0 0 0 0 0 0 0 0 0 0	HR 1 1 0 5 4 3 0 0 0 1 1 0 0 3 3 0 1 25 SVO 0 3 3 1 2	RBI 6 2 0 17 17 17 8 7 3 7 2 9 15 2 4 8 1 3 112 IP 16.0 11.0 3.0 0 17.0 17.0 19.0 19.0 19.0 19.0 19.0 19.0 19.0 19	BB IB 8 1 1 0 0 0 0 3 3 0 0 14 2 2 0 0 1 0 0 0 1 0 0 0 0 0 0 0 0 0 0 0	SO SO SO SO SO SO SO SO	SB 6 0 0 3 3 7 0 0 0 0 0 0 0 0 0 0 1 19 HR 3 1 0 0 0 0 0 0 0 0 0 0 0 0 0 0 0 0 0 0	3 0 0 0 0 0 0 0 0 1 0 0 0 0 0 0 0 0 0 0	.378 .375 .000 .242 .393 .291 .339 .250 .314 .258 .279 .362 .250 .333 .395 .222 .255 .311 BB IB 12 0 6 0 0 0 5 0	.413 .714 .000 .437 .559 .395 .415 .316 .351 .321 .321 .321 .395 .296 .545 .230 .275 .375 .379	.791 1.090 .000 .679 .952 .686 .754 .566 .665 .637 .600 .756 .815 .529 .701 BK BK	0 0 0 1 0 0 0 1 0 0 0 1 0 0 0 0 1 1 0 0 0 5 5 5 5	0 0 0 0 0 0 0 0 0 0 0 0 0 0 0 0 0 0 0	3 0 0 0 1 2 0 0 0 0 4 0 0 1 2 0 0 0 0 1 2 0 0 0 0 0 0 0 0 0 0	1 0 0 0 0 0 3 1 0 0 0 0 0 0 3 1 1 2 0 0 0 0 3 1 1 2 0 0 0 0 0 0 0 0 0 0 0 0 0 0 0 0 0	0 0 0 0 0 0 1 0 0 1 1 1 1 4 1 1 5 1 0 0 1 1 1 0 0 1 1 1 1 1 1 1 1 1
Arozarena, Randy Ascanio, Rayder Billings, Shane Capel, Conner Carlson, Dylan Chinea, Chris Godoy, Jose Hurst, Scott Lopez, Irving Martinez, Jose Mendoza, Evan Mieses, Johan Montero, Elehuris O'Keefe, Brian Robertson, Kramer Triunfel, Alberto Williams, Justin Team Total PITCHERS Arauz, Harold Elledge, Seth Fasola, John	.270 .286 .000 .218 .304 .247 .321 .211 .258 .241 .245 .217 .241 .242 .197 .196 .245	18 3 3 24 27 22 15 7 26 8 26 26 7 17 9 18 14 29	63 7 3 87 102 81 53 19 97 29 106 76 23 54 33 61 51 961 ERA 9.00 5.73 0.00	8 2 0 111 21 9 6 3 15 3 9 111 2 7 8 8 4 7 126 G 4 10	H 17 2 0 19 31 20 17 4 25 7 26 16 5 13 8 12 10 20 20 17 4 25 7 26 19 20 20 19 20 20 20 20 20 20 20 20 20 20 20 20 20	2B 4 0 0 4 4 4 3 5 2 4 1 6 5 2 3 1 2 1 49 9 9 9 9 9 9 9 9 9 9 9 9 9	3B 1 0 0 0 0 0 0 0 0 0 0 0 0 0 0 0 0 0 0	HR 1 1 0 5 4 3 0 0 1 1 0 3 2 0 3 0 0 1 25 SVO 0 3 3	RBI 6 2 0 17 17 8 7 3 7 2 9 15 2 4 8 1 3 112 IP 16.0 11.0 3.0 3.0	BB IB I	SO SO SO SO SO SO SO SO	SB 6 0 0 0 3 3 7 0 0 0 0 0 0 0 0 0 1 19 HR 3 1	3 0 0 0 0 2 0 0 0 0 1 1 0 0 0 2 1 0 1 1 0 1 1 0 1 1 1 1	.378 .375 .000 .242 .393 .291 .339 .250 .314 .258 .279 .362 .250 .333 .395 .222 .255 .311	.413 .714 .0000 .437 .559 .395 .415 .379 .321 .395 .296 .296 .230 .275 .390 .275 .390	.791 1.090 .000 .000 .679 .952 .686 .665 .754 .600 .815 .630 .941 .452 .759 .701	0 0 0 1 0 0 1 0 0 0 1 1 0 0 0 5 5 5 5 8 9 9 9 9 9 9 9 9 9 9 9 9 9 9 9	0 0 0 0 0 0 0 0 2 1 0 0 0 0 0 0 0 0 0 0	3 0 0 0 1 2 0 0 3 0 0 4 0 1 2 0 0 0 0 1 2 0 0 0 0 0 0 0 0 0 0 0	1 0 0 0 0 3 1 0 0 0 0 0 0 0 0 3 1 1 2 0 0 0 0 0 0 0 0 0 0 0 0 0 0 0 0 0	0 0 0 0 0 0 1 1 0 0 0 1 1 1 4 1 1 5 1 0 0 1 1 0 1 0 1 1 0 1 0 1 1 0 1 0
Arozarena, Randy Ascanio, Rayder Billings, Shane Capel, Conner Carlson, Dylan Chinea, Chris Godoy, Jose Hurst, Scott Lopez, Irving Martinez, Jose Mendoza, Evan Mieses, Johan Montero, Elehuris O'Keefe, Brian Robertson, Kramer Triunfel, Alberto Williams, Justin Team Total PITCHERS Arauz, Harold Elledge, Seth Fasola, John Fernandez, Junior Godoy, Jose Gonzalez, Merandy Jones, Connor	.270 .286 .000 .218 .304 .247 .321 .211 .241 .245 .211 .241 .245 .219 .245 .216 .29 .20 .20 .20 .20 .20 .20 .20 .20 .20 .20	18 3 3 24 27 22 15 7 26 8 26 7 17 9 18 14 29 L 3 2 0 0 0 0 1 0 0 0 0 0 0 0 0 0 0 0 0 0	63 7 3 87 102 81 53 19 97 29 90 106 67 62 23 54 961 ERA 9.00 0.00 0.00 0.00 9.00	8 2 0 11 21 9 6 3 15 3 9 11 2 7 8 4 7 126 6 4 10 3 10 10 11 11 11 11 11 11 11 11 11 11 11	H 17 2 0 19 31 20 17 4 25 7 26 16 5 13 8 12 10 235 GS CC 4 0 0 0 0 0 0 0 0 0 0 0 0 0	2B 4 0 0 0 4 4 3 5 2 4 1 6 5 2 3 1 2 1 49 9 9 9 9 9 9 9 9 9 9 9 9 9	3B 1 0 0 0 0 5 0 0 0 0 0 0 1 0 0 0 0 0 0 0	HR 1 1 1 0 5 4 3 0 0 1 1 1 0 3 3 2 2 0 3 3 1 2 2 0 4 4 0 0	REI 6 2 0 17 17 8 7 3 7 2 9 115 2 4 8 1 3 1112 IP 16.0 11.0 0 10.2 2.0	BB IB	B SO 19 3 0 0 222 22 22 22 22 25 15 15 7 7 18 8 8 8 9 9 18 16 235 8 ER F 7 16 8 7 16 8 7	SB 6 0 0 0 3 3 7 7 0 0 0 0 0 0 0 0 1 19 HR 3 1 0 0 0 0 3 3 0 0	CS 3 0 0 0 0 2 0 0 1 0 0 2 1 0 0 10 1 1 1 0 0 1 1 1	.378 .375 .000 .242 .393 .291 .339 .250 .314 .258 .279 .362 .250 .333 .395 .222 .250 .333 .395 .212 .255 .311	.413 .714 .000 .395 .395 .316 .379 .321 .395 .296 .545 .230 .275 .379 .379 .395 .296 .545 .395 .296 .415 .395 .395 .395 .395 .395 .395 .395 .39	.791 1.090 .000 .679 .952 .686 .754 .656 .665 .637 .756 .815 .630 .756 .815 .529 .701	0 0 0 1 0 0 1 0 0 0 1 1 0 0 0 5 5 WP 2 3 0 4 0 4 0 0 4 0 0 0 0 0 0 0 0 0 0 0 0	0 0 0 0 0 0 0 0 0 0 0 0 0 0 0 0 0 0 0	3 0 0 0 1 2 0 0 0 4 0 0 1 1 2 0 0 0 0 1 1 2 0 0 0 0 0 0 0 0	1 0 0 0 0 0 0 1 1 2 0 0 0 0 0 0 0 0 0 0	0 0 0 0 0 0 0 1 1 1 1 1 5 1 0 1 8 1 8 1 1 1 0 0 1 1 1 0 0 1 1 1 0 1 1 1 1
Arozarena, Randy Ascanio, Rayder Billings, Shane Capel, Conner Carlson, Dylan Chinea, Chris Godoy, Jose Hurst, Scott Lopez, Irving Martinez, Jose Mendoza, Evan Mieses, Johan Montero, Elehuris O'Keefe, Brian Robertson, Kramer Triunfel, Alberto Williams, Justin Team Total PITCHERS Arauz, Harold Elledge, Seth Fasola, John Fernandez, Junior Godoy, Jose Gonzalez, Merandy Jones, Connor Kruczynski, Evan	.270 .286 .000 .218 .304 .247 .221 .221 .241 .245 .211 .242 .197 .242 .242 .245 .200 .200 .200 .200 .200 .200 .200 .20	18 3 3 24 27 22 15 7 26 8 26 26 7 17 9 18 14 29 L 3 2 0 0 0 1 1 1 1 1 1 1 1 1 1 1 1 1	63 7 3 87 1022 81 53 19 97 76 23 33 61 54 33 61 55,73 0.00 0.5,73 0.00 0.50 0.00 0.50 0.00 0.00 0.00 0.0	8 2 0 111 21 9 6 3 3 9 111 2 7 8 4 4 7 126 G 4 10 3 10 1 11 3 3 3	H 17 2 0 19 31 20 17 4 4 25 7 26 16 5 13 8 12 10 235 SS CC 4 0 0 0 0 0 0 0 0 0 0 0 0 0	2B 4 0 0 0 4 4 3 5 2 4 1 6 5 2 3 1 2 1 49 0 0 0 0 0 0 0 0 0 0 0 0 0 0 0 0 0	3B 1 0 0 0 0 5 0 0 0 0 1 0 0 0 0 0 0 0 0 0	HR 1 1 1 0 5 4 4 3 0 0 0 1 1 1 0 0 3 3 0 0 1 1 25 SVO 0 3 1 1 2 0 0 4 0 0 0 0 0 0 0 0 0 0 0 0 0 0 0 0	REI 6 2 0 17 17 17 8 7 3 7 2 9 15 2 4 8 1 3 112 IP 16.0 11.0 10.2 2 0 118.0	BB IB I	8 SO 19 3 3 0 0 22 22 22 22 22 29 5 5 15 5 7 7 277 188 8 8 16 235 8 7 16 3 7 0 0 0 0 0 5 6 6 6 6 6 6 6 6 6 6 6 6 6 6	SB 6 0 0 0 3 7 7 0 0 0 0 0 0 0 0 0 1 1 1 1 0 0 0 0 0	CS 3 0 0 0 0 1 0 0 1 0 1 0 1 1 0 0 1 1 0 0 1 1 0 0 0 0 1 0	.378 .375 .000 .242 .393 .393 .250 .314 .258 .279 .362 .255 .311 .38B II 0 6 0 0 0 6 1 0 6 0 0 4 0 4	.413 .714 .000 .437 .559 .395 .415 .316 .351 .379 .321 .395 .565 .296 .275 .390	.791 1.090 .679 .952 .686 .566 .6655 .815 .630 .941 .452 .701 BK 0 4 0 4 0 4 0 7 0 7 0	0 0 0 1 0 0 1 1 0 0 0 1 1 0 0 0 5 5 5 8 9 9 9 9 9 9 9 9 9 9 9 9 9 9 9 9	0 0 0 0 0 0 0 0 0 0 0 0 0 0 0 0 0 0 0	3 0 0 0 1 1 2 0 0 0 4 4 0 0 1 1 2 0 0 0 1 1 2 0 0 0 0 0 0 1 1 2 0 0 0 0	1 0 0 0 0 0 3 1 1 2 0 0 0 0 0 3 1 1 12 AVG392262100 0275000 0275000275	0 0 0 0 0 0 0 0 1 1 1 1 4 1 1 5 1 1 0 0 1 8 1 1 1 0 0 1 1 1 0 1 0 1 1 0 1 1 1 1
Arozarena, Randy Ascanio, Rayder Billings, Shane Capel, Conner Carlson, Dylan Chinea, Chris Godoy, Jose Hurst, Scott Lopez, Irving Martinez, Jose Mendoza, Evan Mieses, Johan Montero, Elehuris O'Keefe, Brian Robertson, Kramer Triunfel, Alberto Williams, Justin Team Total PITCHERS Arauz, Harold Elledge, Seth Fasola, John Godoy, Jose Gonzalez, Merandy Jones, Connor Kruczynski, Evan Latcham, Will Martinez, Carlos (MLE	.270 .286 .000 .218 .304 .247 .321 .241 .245 .211 .242 .245 .213 .241 .245 .245 .205 .241 .245 .245 .245 .205 .205 .205 .205 .205 .205 .205 .20	18 3 3 24 27 22 15 7 26 8 26 7 17 9 18 14 29 L 3 2 0 0 0 0 1 0 0 0 0 0 0 0 0 0 0 0 0 0	63 7 3 87 102 81 53 19 97 29 90 106 67 62 23 54 961 ERA 9.00 0.00 0.00 0.00 9.00	8 2 0 11 21 9 6 3 15 3 9 11 2 7 8 4 7 126 6 4 10 3 10 10 11 11 11 11 11 11 11 11 11 11 11	H 17 2 0 19 31 20 17 4 25 7 26 16 5 13 8 12 10 235 GS CC 4 0 0 0 0 0 0 0 0 0 0 0 0 0	2B 4 0 0 4 4 4 3 5 2 4 1 6 5 2 2 1 4 9 9 9 9 9 9 9 9 9 9 9 9 9	3B 1 0 0 0 0 5 0 0 0 0 0 0 1 0 0 0 0 0 0 0	HR 1 1 1 0 5 4 3 0 0 1 1 1 0 3 3 2 2 0 3 3 1 2 2 0 4 4 0 0	REI 6 2 0 17 17 8 7 3 7 2 9 115 2 4 8 1 3 1112 IP 16.0 11.0 0 10.2 2.0	BB IB IB 8 1 1 1 0 0 0 0 0 0 0 0 0 0 0 0 0 0 0 0	B SO 19 3 0 0 222 22 22 22 22 25 15 15 7 7 18 8 8 8 9 9 18 16 235 8 ER F 7 16 8 7 16 8 7	SB 6 0 0 0 3 3 7 7 0 0 0 0 0 0 0 0 1 19 HR 3 1 0 0 0 0 3 3 0 0	CS 3 0 0 0 0 2 0 0 1 0 0 2 1 0 0 10 1 1 1 0 0 1 1 1	.378 .375 .000 .242 .393 .291 .339 .250 .314 .258 .279 .362 .250 .333 .395 .222 .250 .333 .395 .212 .255 .311	.413 .714 .000 .437 .559 .395 .415 .316 .351 .379 .321 .395 .565 .296 .230 .275 .390 B \$ \$ \$ \$ \$ \$ \$ \$ \$ \$ \$ \$ \$ \$ \$ \$ \$ \$.791 1.090 .679 .952 .686 .686 .655 .637 .600 .756 .638 .815 .630 .941 .756 .815 .630 .941 .756 .756 .756 .756 .756 .756 .756 .756	0 0 0 1 0 0 1 0 0 0 1 1 0 0 0 5 5 WP 2 3 0 4 0 4 0 0 4 0 0 0 0 0 0 0 0 0 0 0 0	0 0 0 0 0 0 0 0 0 0 0 0 0 0 0 0 0 0 0	3 0 0 0 1 2 0 0 0 4 0 0 1 1 2 0 0 0 0 1 1 2 0 0 0 0 0 0 0 0	1 0 0 0 0 0 0 1 1 2 0 0 0 0 0 0 0 0 0 0	0 0 0 0 0 0 0 1 1 1 1 1 5 1 0 1 8 1 8 1 1 1 0 0 1 1 1 0 0 1 1 1 0 1 1 1 1
Arozarena, Randy Ascanio, Rayder Billings, Shane Capel, Conner Carlson, Dylan Chinea, Chris Godoy, Jose Hurst, Scott Lopez, Irving Martinez, Jose Mendoza, Evan Mieses, Johan Montero, Elehuris O'Keefe, Brian Robertson, Kramer Triunfel, Alberto Williams, Justin Team Total PITCHERS Arauz, Harold Elledge, Seth Fasola, John Fernandez, Junior Godoy, Jose Gonzalez, Merandy Jones, Connor Kruczynski, Evan Latcham, Will Martínez, Carlos (MLE Mendoza, Hector	.270 .286 .000 .218 .304 .3247 .321 .247 .241 .217 .241 .219 .245 .241 .205 .241 .217 .241 .90 .0 .0 .0 .0 .0 .0 .0 .0 .0 .0 .0 .0 .0	18 3 3 24 27 22 15 7 26 8 26 26 7 17 9 18 14 29 L 3 2 0 0 0 1 0 0 1 0 0 0 0 0 0 0 0 0 0 0 0 0	63 7 3 87 1022 81 53 19 97 29 106 6 76 23 54 33 61 51 961 ERA 0.00 0.00 0.00 0.00 0.00 0.00 0.00 0.	8 2 0 111 211 9 6 3 155 3 9 9 111 2 7 7 126 G 4 10 3 10 1 11 3 3 1 1 1 5 5	H 17 2 0 19 31 17 4 25 7 7 26 5 13 8 12 10 0 0 0 0 0 0 0 0 0 0 0 0 0	2B 4 0 0 4 4 4 3 5 2 4 1 6 5 2 4 1 2 1 4 9 0 0 0 0 0 0 0 0 0 0 0 0 0	3B 1 0 0 0 0 5 0 0 0 0 0 1 0 0 0 0 0 0 0 0	HR 1 1 1 0 5 4 3 0 0 0 1 1 1 0 3 2 2 0 3 3 1 25 SVO 0 0 0 0 0 0 0 0 0 0 0	REI 6 2 0 17 17 8 7 2 9 15 2 4 8 1 3 112 IP 16.0 3.0 17.2 2.0 10.2 2.0 7.1	BB BB BB BB BB BB BB BB	SO SO SO SO SO SO SO SO	SB 6 0 0 0 0 3 7 0 0 0 0 0 0 0 0 0 0 0 0 0 0	CS 3 0 0 0 0 0 0 0 0 0 0 0 0 0 0 0 0 0 0	.378 .375 .375 .391 .393 .291 .339 .250 .314 .258 .392 .393 .395 .311 .258 .311 .200 .333 .395 .322 .210 .333 .395 .311 .258 .311 .000 .000 .000 .000 .000 .000 .000	.413 .714 .000 .030 .437 .559 .395 .316 .351 .379 .565 .296 .296 .275 .390 .275 .390 .275 .390 .275 .390 .275 .390 .275 .390 .275 .390 .275 .390 .275 .390 .275 .390 .275 .390 .275 .390 .275 .390 .275 .390 .275 .390 .275 .390 .275 .390 .275 .390 .275 .390 .275 .290 .290 .290 .290 .290 .290 .290 .290	.791 1.090 .679 .952 .952 .754 .686 .637 .600 .815 .630 .756 .815 .529 .701 .452 .529 .701 .600 .756 .756 .815 .756 .815 .756 .815 .757 .757 .758 .815 .759 .759 .701 .759 .759 .759 .759 .759 .759 .759 .759	0 0 0 1 1 0 0 0 1 1 0 0 0 1 1 0 0 0 5 5 5 5	0 0 0 0 0 0 0 0 0 0 0 0 0 0 0 0 0 0 0	3 0 0 0 1 2 0 0 0 3 3 0 0 4 4 0 1 1 2 2 0 0 0 1 1 2 0 0 0 1 1 2 0 0 0 0	1 0 0 0 0 0 3 1 1 2 0 0 0 0 3 3 1 1 12 2 0 0 0 0 1 12 2 1 12 12 1 12 1	0 0 0 0 0 0 0 0 1 1 1 4 1 1 5 1 0 0 18 HLD 0 0 0 1 1 1 1 0 0 0 1 0 0 0 1 0 0 0 0
Arozarena, Randy Ascanio, Rayder Billings, Shane Capel, Conner Carlson, Dylan Chinea, Chris Godoy, Jose Hurst, Scott Lopez, Irving Martinez, Jose Mendoza, Evan Mieses, Johan Montero, Elehuris O'Keefe, Brian Robertson, Kramer Triunfel, Alberto Williams, Justin Team Total PITCHERS Arauz, Harold Elledge, Seth Fasola, John Fernandez, Junior Godoy, Jose Gonzalez, Merandy Jones, Connor Kruczynski, Evan Latcham, Will Martínez, Carlos (MLE Mendoza, Hector Oviedo, Johan	.270	18 3 3 24 27 22 15 7 26 8 26 26 7 17 9 18 14 29 L 3 2 0 0 0 1 0 0 1 0 0 1 0 0 0 1 0 0 0 0 0 0 0 0 0 0 0 0 0	63 7 3 87 1022 81 53 19 97 29 1066 76 23 33 61 51 961 ERA 9.00 0.00 0.00 0.00 0.00 0.00 0.00 0.0	8 2 0 111 211 9 6 3 15 3 9 111 2 7 7 8 4 7 7 126 G 4 10 1 11 13 3 1 1 1 5 5 5	H 17 2 0 19 31 20 17 4 25 7 7 26 5 13 8 12 10 235 6 5 10 20 0 0 0 0 0 0 0 0 0 0 0 0 0	2B 4 0 0 4 4 4 3 5 2 4 1 6 5 2 3 1 2 1 4 9 9 9 9 9 9 9 9 9 9 9 9 9	3B 1 0 0 0 5 0 0 0 0 0 0 0 0 0 0 0 0 0 0 0	HR 1 1 1 0 5 4 4 3 0 0 0 1 1 1 0 0 3 3 2 0 0 4 4 0 0 0 0 0 0 0 0 0 0 0 0 0 0 0	RBI 6 2 0 17 17 8 7 2 9 15 2 4 8 1 3 112 IP 16.0 11.0 3.0 11.0 12.0 18.0 7 7.1 22.0 7.1	BB IB B B S S S S S S S	SO SO SO SO SO SO SO SO	SB 6 6 0 0 0 3 3 7 0 0 0 0 0 0 0 0 0 0 0 0 0 0	CS 3 0 0 0 0 0 0 0 1 0 0 0 1 1 0 0 0 1 1 0 0 0 1 1 0 0 0 1 1 0 0 0 1 1 0 0 0 1 1 0 0 0 2 2 1 1 0 0 0 0	.378 .375 .000 .242 .393 .291 .3393 .291 .3393 .291 .3314 .258 .362 .279 .362 .255 .311 .250 .66 .00 .00 .00 .00 .00 .00 .00 .00 .0	.413 .714 .000 .437 .559 .395 .316 .351 .379 .321 .395 .565 .230 .275 .390 B SC .215 .230 .275 .296 .215 .216 .217 .217 .218 .219 .219 .219 .219 .219 .219 .219 .219	.791 1.090 .679 .952 .686 .686 .754 .566 .665 .637 .600 .941 .452 .529 .701	0 0 0 1 1 0 0 0 1 1 0 0 0 1 1 0 0 5 5 8 4 0 0 2 2 0 0 0 0 0 0 0 0 0 0 0 0 0 0 0	0 0 0 0 0 0 0 0 0 0 0 0 0 0 0 0 0 0 0	3 0 0 0 0 1 2 0 3 0 0 0 4 0 1 2 0 0 0 1 1 2 0 0 0 0 0 0 0 0 0 0 0	1 0 0 0 0 0 0 1 1 2 0 0 0 0 0 0 0 0 0 0	0 0 0 0 0 0 0 0 1 1 1 1 4 1 1 5 1 0 0 0 1 1 1 1 1 0 0 0 1 1 1 0 0 1 1 1 0 0 1 1 0 0 1 0
Arozarena, Randy Ascanio, Rayder Billings, Shane Capel, Conner Carlson, Dylan Chinea, Chris Godoy, Jose Hurst, Scott Lopez, Irving Martinez, Jose Mendoza, Evan Mieses, Johan Montero, Elehuris O'Keefe, Brian Robertson, Kramer Triunfel, Alberto Williams, Justin Team Total PITCHERS Arauz, Harold Elledge, Seth Fasola, John Fernandez, Junior Godoy, Jose Gonzalez, Merandy Jones, Connor Kruczynski, Evan Latcham, Will Martínez, Carlos (MLE Mendoza, Hector Oviedo, Johan Patterson, Jacob Pérez, Williams	.270	18 3 3 24 27 26 8 26 7 17 9 18 14 29 L 3 2 0 0 0 1 0 0 1 1 1 1 1 1 1 1 1 1 1 1 1	63 7 3 87 102 81 53 19 97 29 97 29 106 6 6 23 33 61 51 961 ERA 9.00 0.00 0.00 4.50 0.00 4.50 6.75 6.75 6.75 6.75 6.75 6.75 6.75 6.75	8 2 0 111 211 9 6 3 3 15 5 5 10 6 6	H 17 2 0 19 31 20 17 4 25 7 4 25 10 10 10 10 11 13 8 12 10 0 0 0 0 0 0 0 0 0 0 0 0 0 0 0 0 0	2B 4 0 0 4 4 4 4 4 3 5 2 4 1 6 5 2 3 1 2 1 4 4 9 9 9 9 9 9 9 9 9 9 9 9 9	3B 1 0 0 0 0 0 0 0 0 0 0 0 0 0	HR 1 1 1 0 5 4 3 0 0 1 1 1 0 0 3 3 2 0 0 4 4 0 0 0 0 0 0 0 0 0 0 0 0 0 0 0	RBI 6 2 0 17 17 8 7 3 7 2 9 15 2 4 8 1 3 112 IP. 16.0 17.2 1.0 2.0 2.0 2.0 2.0 10.2 27.0 10.2 27.0 10.2 27.0	BB IB 8	SO 19 3 0 22 22 22 29 5 15 7 7 18 8 8 9 18 16 235 3 7 16 3 7 7 16 3 7 7 16 3 7 7 16 3 7 7 16 3 7 7 16 3 7 7 16 16 16 16 16 16	SB 6 6 0 0 0 3 7 7 0 0 0 0 0 0 0 0 1 1 0 0 0 1 1 2 2 3 4 4	CS 3 0 0 0 0 2 0 0 0 1 1 0 0 0 1 1 1 0 0 0 1 1 0 0 0 1 1 0 0 0 1 1 0 0 0 1 1 1 0 0 0 1 1 2 0 0 0 1 1 2 0 0 0 1 1 0 0 0 0 1 1 0 0 0 0 1 1 0 0 0 0 1 1 0 0 0 0 1 1 0 0 0 0 1 0	.378	.413 .714 .714 .715 .716 .716 .716 .716 .716 .716 .716 .716	.791 1.090 .679 .952 .686 .686 .754 .566 .665 .637 .756 .630 .756 .630 .941 .452 .701 DEK .000 DEK .0	0 0 0 1 0 0 0 0 1 1 0 0 0 0 1 1 0 0 0 5 5 4 0 0 0 0 0 0 0 0 0 0 0 0 0 0	0 0 0 0 0 0 0 0 0 0 0 0 0 0 0 0 0 0 0	3 0 0 0 0 1 2 0 0 0 0 0 0 0 0 0 0 0 0 0 0	1 0 0 0 0 0 3 1 1 12 AVG	0 0 0 0 0 0 0 1 1 1 1 1 1 5 1 0 0 1 1 1 1
Arozarena, Randy Ascanio, Rayder Billings, Shane Capel, Conner Carlson, Dylan Chinea, Chris Godoy, Jose Hurst, Scott Lopez, Irving Martinez, Jose Mendoza, Evan Mieses, Johan Montero, Elehuris O'Keefe, Brian Robertson, Kramer Triunfel, Alberto Williams, Justin Team Total PITCHERS Arauz, Harold Elledge, Seth Fasola, John Fernandez, Junior Godoy, Jose Gonzalez, Merandy Jones, Connor Kruczynski, Evan Latcham, Will Martínez, Carlos (MLE Mendoza, Hector Oviedo, Johan Patterson, Jacob Pérez, Williams Ramirez, Roel	.270	18 3 3 24 27 26 8 26 6 7 17 9 18 14 29 L 3 2 0 0 1 0 1 0 1 1 0 0 1 1 0 0 0 1 0 0 0 0 0 0 0 0 0 0 0 0 0	63 7 3 87 102 81 53 31 99 7 29 9 106 6 76 23 33 31 9 51 9 9.00 0.00 0.00 0.5,06 9.00 1.50 0.00 4.50 6.75 6.75 6.75 6.75 6.75 6.75 6.75 6.75	8 2 2 0 111 211 9 6 3 3 15 5 5 10 6 6 10	H 17 2 0 19 31 20 17 4 25 7 4 26 16 5 13 8 12 10 235 GS C(0 0 0 0 0 0 0 0 0 0 0 0 0 0 0 0 0 0 0	2B 4 0 0 4 4 4 4 3 5 2 4 1 6 5 2 3 1 2 2 3 1 2 3 5 5 6 9 9 9 9 9 9 9 9 9 9 9 9 9	3B 1 0 0 0 0 0 0 0 0 1 0 0 0 0 0 0 0 0 0 0 0 0 0	HR 1 1 1 0 0 5 4 3 0 0 0 1 1 2 5 5 5 VO 0 0 3 1 2 2 5 5 VO 0 0 0 0 0 0 0 0 0 0 0 0 0 0 0 0 0 0	RBI 6 2 0 17 17 8 7 2 9 15 2 4 8 1 3 112 IP 16.0 11.0 2.0 2.0 7.1 10.2 2.0 10.2 2.0 10.2 2.7 10.2 2.7 10.2 2.7 10.2 2.7 10.2 2.7 10.2 2.7 10.2 2.7 10.2 2.7 10.2 2.1 10.2	BB IB B B B B B B B B	SO 19 3 3 0 22 22 22 29 5 5 7 7 7 18 8 8 8 9 18 16 235 3 7 0 0 0 0 0 0 0 0 0	SB 6 0 0 0 0 3 7 7 0 0 0 0 0 0 0 0 0 0 0 0 0	CS 3 0 0 0 0 0 0 0 1 0 0 0 1 1 0 0 0 1 1 1 0 0 0 1 1 1 0 0 0 1 1 1 0 0 0 1 1 1 1 0 0 0 1 1 1 1 0 0 0 1 1 1 1 0 0 0 1 1 1 1 1 0 0 0 1 1 1 1 1 0 0 0 1 1 1 1 1 0 0 0 1 1 1 1 1 0 0 0 1 1 1 1 1 0 0 0 1 1 1 1 1 0 0 0 1 1 1 1 1 0 0 0 1 1 1 1 1 0 0 0 1 1 1 1 1 0 0 0 1 1 1 1 1 1 0 0 0 1	.378 .375 .000 .242 .291 .339 .291 .3314 .258 .362 .250 .311 .258 .311 .258 .311 .200 .333 .395 .311 .000 .000 .000 .000 .000 .000 .000	.413 .714 .000 .437 .559 .415 .316 .316 .351 .379 .321 .395 .565 .545 .545 .395 .296 .10 .275 .390 .275 .296 .296 .296 .296 .296 .296 .296 .296	.791 1.090 .679 .952 .686 .754 .566 .665 .637 .600 .941 .452 .791 0 BK .600 .941 .452 .791 0 BK	0 0 0 0 1 1 0 0 0 0 1 1 0 0 0 5 5 WP 2 2 0 0 0 0 0 0 0 0 0 0 0 0 0 0 0 0 0	0 0 0 0 0 0 0 0 0 0 0 0 0 0 0 0 0 0 0	3 0 0 0 1 2 0 0 0 0 0 4 4 0 0 0 1 1 2 2 0 0 0 0 1 1 2 2 0 0 0 0 0	1 0 0 0 0 0 3 1 1 2 0 0 0 0 0 0 1 1 2 0 0 0 0 0 0 1 1 1 2 0 0 0 0	0 0 0 0 0 0 1 1 0 1 1 1 1 1 1 1 1 1 1 1
Arozarena, Randy Ascanio, Rayder Billings, Shane Capel, Conner Carlson, Dylan Chinea, Chris Godoy, Jose Hurst, Scott Lopez, Irving Martinez, Jose Mendoza, Evan Mieses, Johan Montero, Elehuris O'Keefe, Brian Robertson, Kramer Triunfel, Alberto Williams, Justin Team Total PITCHERS Arauz, Harold Elledge, Seth Fasola, John Fernandez, Junior Godoy, Jose Gonzalez, Merandy Jones, Connor Kruczynski, Evan Latcham, Will Martínez, Carlos (MLE Mendoza, Hector Oviedo, Johan Patterson, Jacob Pérez, Williams	.270	18 3 3 24 27 26 8 26 7 17 9 18 14 29 L 3 2 0 0 0 1 0 0 1 1 1 1 1 1 1 1 1 1 1 1 1	63 7 3 87 102 81 53 19 97 29 97 29 106 6 6 23 33 61 51 961 ERA 9.00 0.00 0.00 4.50 0.00 4.50 6.75 6.75 6.75 6.75 6.75 6.75 6.75 6.75	8 2 0 111 211 9 6 3 3 15 5 5 10 6 6	H 17 2 0 19 31 20 17 4 25 7 4 25 10 10 10 10 11 13 8 12 10 0 0 0 0 0 0 0 0 0 0 0 0 0 0 0 0 0	2B 4 0 0 4 4 4 4 3 3 5 2 4 1 6 5 2 3 1 2 1 4 9 0 0 0 0 0 0 0 0 0 0 0 0 0	3B 1 0 0 0 0 0 0 0 0 0 0 0 0 0	HR 1 1 1 0 5 4 3 0 0 1 1 1 0 0 3 3 2 0 0 4 4 0 0 0 0 0 0 0 0 0 0 0 0 0 0 0	RBI 6 2 0 17 17 8 7 3 7 2 9 15 2 4 8 1 3 112 IP. 16.0 17.2 1.0 2.0 2.0 2.0 2.0 10.2 27.0 10.2 27.0 10.2 27.0	BB IB B B B B B B B B	SO 19 3 0 22 22 22 22 29 5 15 7 7 18 8 8 8 8 18 16 6 235 8 8 7 16 6 2 2 2 2 2 2 2 2	SB 6 6 0 0 0 3 7 7 0 0 0 0 0 0 0 0 1 1 0 0 0 1 1 2 2 3 4 4	CS 3 0 0 0 0 2 0 0 0 1 1 0 0 0 1 1 1 0 0 0 1 1 0 0 0 1 1 0 0 0 1 1 0 0 0 1 1 1 0 0 0 1 1 2 0 0 0 1 1 2 0 0 0 1 1 0 0 0 0 1 1 0 0 0 0 1 1 0 0 0 0 1 1 0 0 0 0 1 1 0 0 0 0 1 0	.378	.413 .714 .000 .437 .559 .415 .316 .351 .379 .321 .335 .565 .236 .235 .245 .246 .275 .246 .275 .296 .296 .296 .296 .296 .296 .296 .296	.791 1.090 .679 .952 .686 .754 .686 .754 .600 .756 .637 .756 .815 .752 .701 .756 .815 .759 .701 .756 .815 .759 .701 .756 .815 .759 .701 .756 .815 .759 .701 .756 .815 .759 .701 .756 .815 .756 .815 .759 .701 .756 .815 .759 .701 .756 .815 .759 .701 .756 .815 .759 .701 .756 .815 .759 .770 .756 .756 .756 .756 .756 .756 .756 .756	0 0 0 1 0 0 0 0 1 1 0 0 0 0 1 1 0 0 0 5 5 4 0 0 0 0 0 0 0 0 0 0 0 0 0 0	0 0 0 0 0 0 0 0 0 0 0 0 0 0 0 0 0 0 0	3 0 0 0 0 1 2 0 0 0 0 0 0 0 0 0 0 0 0 0 0	1 0 0 0 0 0 3 1 1 12 AVG	0 0 0 0 0 0 0 1 1 1 1 1 1 5 1 0 0 1 1 1 1
Arozarena, Randy Ascanio, Rayder Billings, Shane Capel, Conner Carlson, Dylan Chinea, Chris Godoy, Jose Hurst, Scott Lopez, Irving Martinez, Jose Mendoza, Evan Mieses, Johan Montero, Elehuris O'Keefe, Brian Robertson, Kramer Triunfel, Alberto Williams, Justin Team Total PITCHERS Arauz, Harold Elledge, Seth Fasola, John Fernandez, Junior Godoy, Jose Gonzalez, Merandy Jones, Connor Kruczynski, Evan Latcham, Will Martínez, Carlos (MLE Mendoza, Hector Oviedo, Johan Patterson, Jacob Pérez, Williams Ramirez, Roel Rondon, Angel Warner, Austin Whittey, Kodi	.270	18 3 3 24 27 26 8 26 7 17 9 18 14 29 L 3 2 0 0 0 1 0 0 1 1 0 0 0 1 1 0 0 0 0 0 0 0 0 0 0 0 0 0	63 7 3 87 1022 81 53 19 97 72 29 1066 76 23 54 43 33 61 51,73 9.00 0.00 0.00 0.00 0.00 0.00 0.00 2.45 5.67 4.50 4.50 2.45 5.67 5.67 4.50 4.50 4.50 4.50 4.50 4.50 4.50 4.50	8 2 2 0 111 21 9 6 6 3 15 3 9 11 2 7 7 8 4 4 7 7 126 6 4 10 3 10 1 11 3 3 1 1 1 5 5 10 6 6 10 3 6 8	H 17 2 0 19 31 20 17 4 25 7 26 16 5 13 8 12 10 0 0 0 0 0 0 0 0 0 0 0 0 0 0 0 0 0	2B 4 0 0 4 4 4 4 3 5 2 4 1 1 6 5 2 2 3 1 1 2 2 1 4 9 9 9 9 9 9 9 9 9 9 9 9 9	3B 1 0 0 0 0 0 0 0 0 0 0 0 0 0 0 0 0 0 0	HR 1 1 1 0 0 5 4 3 3 0 0 1 1 1 0 0 3 3 2 0 0 3 3 1 25 SVO 0 0 3 3 1 2 5 0 0 0 0 0 0 0 1 1 0 0 0 0 0 0 0 0 0 0	RBI 6 2 0 17 17 8 7 2 9 15 2 4 8 1 3 112 IP 16.0 11.0 2.0 2.0 2.0 7.1 18.0 2.0 10.2 35.1 16.2 15.0 38.2	BB IB B B B B B B B B	SO 19 3 3 0 0 22 22 22 9 9 5 15 7 7 27 18 8 8 8 9 9 18 16 235 8 16 3 7 6 7 7 7 7 8 8 17 7 7 7 8 8 18 16 17 18 18 18 18 18 16 18 18 18 18 18 18 18 18 18 18 18 18 18	SB 6 0 0 3 3 7 0 0 0 0 0 0 0 0 0 1 19 HR 3 1 0 0 0 0 1 1 1 1 1 1 1 1 1 1 1 1 1 1	CS 3 0 0 0 0 0 0 0 0 0 0 0 0 0 0 0 0 0 0	.378	.413 .714	.791 1.090 .679 .952 .686 .754 .637 .600 .756 .637 .600 .756 .637 .600 .756 .603 .754 .600 .756 .603 .756 .756 .756 .757 .	0 0 0 0 1 1 0 0 0 0 1 1 0 0 0 0 1 1 0	0 0 0 0 0 0 0 0 0 0 0 0 0 0 0 0 0 0 0	3 0 0 0 1 1 2 0 0 0 0 0 0 0 0 0 0 0 0 0 0	10 00 00 00 33 11 00 00 11 22 00 00 03 31 11 22 26 22 26 22 21 20 30 30 31 11 22 39 22 39 30 30 30 30 30 30 30 30 30 30 30 30 30	0 0 0 0 0 0 1 1 0 1 1 1 4 1 1 5 1 0 0 1 8 1 1 0 0 1 1 0 0 0 1 1 0 0 0 0
Arozarena, Randy Ascanio, Rayder Billings, Shane Capel, Conner Carlson, Dylan Chinea, Chris Godoy, Jose Hurst, Scott Lopez, Irving Martinez, Jose Mendoza, Evan Mieses, Johan Montero, Elehuris O'Keefe, Brian Robertson, Kramer Triunfel, Alberto Williams, Justin Team Total PITCHERS Arauz, Harold Elledge, Seth Fasola, John Fernandez, Junior Godoy, Jose Gonzalez, Merandy Jones, Connor Kruczynski, Evan Latcham, Will Martínez, Carlos (MLE Mendoza, Hector Oviedo, Johan Patterson, Jacob Pérez, Williams Ramirez, Roel Rondon, Angel Warner, Austin	.270	18 3 24 27 22 26 8 26 26 7 17 9 18 14 29 1 0 0 1 0 0 1 0 1 0 1 0 0 1 0 0 0 0 0 0 0 0 0 0 0 0 0	63 7 3 87 102 81 53 31 99 77 29 91 006 54 33 61 51 961 91 90.00 0.00 0.00 0.00 0.00 0.00 0.00	8 2 0 111 211 9 9 6 3 3 15 5 7 126 G 4 10 1 11 3 3 1 1 1 5 5 5 10 6 6 10 3 6 6	H 17 2 0 19 31 20 17 4 25 7 4 26 16 5 13 8 12 10 0 0 0 0 0 0 0 0 0 0 0 0 0 0 0 0 0	2B 4 0 0 4 4 4 3 3 5 2 4 4 1 1 6 6 5 2 2 3 1 2 2 1 4 9 9 9 9 9 9 9 9 9 9 9 9 9	3B 1 0 0 0 0 0 0 0 0 0 0 0 0 0 0 0 0 0 0	HR 1 1 0 0 5 4 3 3 0 0 1 1 1 0 0 3 3 2 0 0 1 1 2 5 SVO 0 3 3 1 1 2 2 0 0 0 0 0 0 0 0 0 0 0 0 0 0 0 0	RBI 6 2 0 17 17 8 7 3 7 2 9 15 2 4 8 1 3 112 IP. 16.0 17.2 1.0 10.2 2.0 2.0 2.0 10.2 10.2 10.2 1	BB IB	SO 19 3 0 22 22 22 29 5 5 15 7 7 18 8 8 9 18 16 235 3 7 7 7 7 8 8 17 8 18 1	SB6600000000000000000000000000000000000	CS 3 0 0 0 0 0 0 0 0 0 0 0 0 0 0 0 0 0 0	.378 .375 .000 .242 .393 .291 .3393 .291 .3314 .258 .3112 .250 .3333 .3955 .311 .222 .255 .311 .200 .3333 .3955 .311 .000 .000 .000 .000 .000 .000 .000	.413 .714 .000 .437 .559 .395 .415 .379 .415 .395 .415 .395 .415 .396 .316 .351 .379 .321 .395 .366 .545 .296 .545 .296 .11 .399 .275 .390 .275 .275 .275 .275 .275 .275 .275 .275	.791 1.090 .000 .679 .952 .686 .754 .690 .756 .637 .600 .941 .452 .529 8 8 8 8 8 9 9	0 0 0 0 1 0 0 0 1 1 0 0 0 5 5 WP 2 3 0 0 2 0 0 0 0 0 0 0 0 0 0 0 0 0 0 0	0 0 0 0 0 0 0 0 0 0 0 0 0 0 0 0 0 0 0	3 0 0 0 1 1 2 0 0 0 0 1 1 2 0 0 0 0 1 1 2 0 0 0 0	1 0 0 0 0 3 1 1 0 0 0 0 0 0 1 1 2 2 0 0 0 0 1 1 1 2 2 1 1 2 2 8 1 2 1 2 2 6 2 1 2 2 6 2 1 2 2 6 2 1 2 2 6 2 1 2 2 6 2 1 2 2 6 2 1 2 2 6 2 2 6 2 2 6 2 2 6 2 6	0 0 0 0 0 0 1 1 0 0 1 1 1 1 1 1 1 1 1 1



					ä	201	9 C	arı	dina	ls .	Jui	ne	St	ats	;							
BATTERS	AVG	G	AB	R	н	2B	3B	HR	RBI	ВВ	IBB	so	SE			SLG	OPS	SF	SAC	НВР	DP	E
Arozarena, Randy	.382	10	34	6	13	3	1	2	9	5	1	4	2	2	.500	.706	1.210	0	0	3	3	1
Ascanio, Rayder	.175	18	63	5	11	4	0	0	3	3	1	12	0	1	.224	.238	.462	0	0	1	6	1
Capel, Conner	.196	15	46	6	9	2	0	0	3	7	0	10	2	C	.309	.239	.548	1	0	1	0	0
Carlson, Dylan	.250	22	84	17	21	4	0	3	9	9	0	19	1	2	.343	.405	.748	2	0	4	0	0
Chinea, Chris	.309	14	55	5	17	4	0	3	9	2	0	17	0	C	.333	.545	.879	0	0	0	1	0
Godoy, Jose	.179	11	39	9	7	0	0	4	11	4	0	12	0	C	.283	.487	.770	1	1	2	0	2
Gonzalez, Yariel	.216	9	37	4	8	1	0	1	4	2	0	8	0	1	.250	.324	.574	1	0	0	1	0
Kirtley, Zach	.261	19	69	10	18	5	0	3	7	6	0	18	0	C	.338	.464	.801	0	2	2	3	1
Lopez, Irving	.290	9	31	8	9	3	1	1	4	3	1	7	0	C	.37	.548	.920	0	0	1	0	0
Martinez, Jose	.308	12	39	4	12	2	0	0	3	8	0	9	1	C	.426	.359	.785	0	0	0	1	1
Mendoza, Evan	.231	8	26	1	6	0	0	0	2	3	0	5	1	C	.300	.231	.531	1	0	0	0	1
Mieses, Johan	.224	24	85	11	19	3	0	5	14	9	0	26	1	C	.316	.435	.752	1	0	3	1	1
O'Keefe, Brian	.263	16	57	- 5	15	2	0	3	7	10	0	15	0	(.373	.456	.829	0	0	0	1	1
Perri, Michael	.091	3	11	0	1	0	0	0	0	0	0	1	0	(.182	0	0	0	0	0
Pinder, Chase	.200	8	30	2	6	0	0	0	1	3	0	11	0	(.473	0	0	0	0	1
Robertson, Kramer	.261	7	23	5	6	1	1	0	6	1	0	4	2	(.725	1	0	2	0	0
Toerner, Justin				9	8	0	0	2	8	7	0	17		1				0	0	2	0	0
				11	15	5	0		5	5	0	19						0	3	0	0	1
Team Total		26	843			39	3	27	105	87	3							8	8	21	17	11
	oemer, Justin 190 13 42 9 8 0 0 2 8 7 0 17 2 1 .333 .333 .667 0 0 2 0 0 0 0 0 0 0 0 0 0 0 0 0 0 0 0																					
PITCHERS	W	L																				
Dobzanski, Bryan	W		3.38	7	0 (0 (1	1	8.0	7	3	3	1	0	7	0 1	1 0	0	1	1.75	.259	2
Dobzanski, Bryan Elledge, Seth	W 0 0	0	3.38 1.80	7 7	0 0	0 0	1 1	1 2	8.0 10.0	7 9	3 2	3	1 0	0	7 4	0 1	1 0	0 4	1	1.75 1.30	.259 .265	2 0
Dobzanski, Bryan Elledge, Seth FaGalde, Alex	0 0 1	0	3.38 1.80 0.47	7 7 3	0 (0 0	1 1 0	1 2 0	8.0 10.0 19.1	7 9 12	3 2 1	3 2 1	1 0 0	0 0 0	7 4 5	0 1 0 ! 0 1	1 0 9 0 5 0	0 4 0	1 1 0	1.75 1.30 0.88	.259 .265 .179	2 0 0
Dobzanski, Bryan Elledge, Seth FaGalde, Alex Fernandez, Junior	0 0 1 1	0 0 1	3.38 1.80 0.47 2.38	7 7 3 8	0 (0 (3 (0 (0 0 0 0 0 0	1 1 0 3	1 2 0 4	8.0 10.0 19.1 11.1	7 9 12 7	3 2 1 4	3 2 1 3	1 0 0 0	0 0 0	7 4 5 6	0 1 0 ! 0 1 1 1	1 0 9 0 5 0 8 0	0 4 0 1	1 1 0 0	1.75 1.30 0.88 1.15	.259 .265 .179 .179	2 0 0 0
Dobzanski, Bryan Elledge, Seth FaGalde, Alex Fernandez, Junior Gonzalez, Merandy	0 0 1 1	0 0 1 1	3.38 1.80 0.47 2.38 17.18	7 7 3 8 4	0 (0 3 (0 0 (0	0 0 0 0 0 0 0 0	1 1 0 3 0	1 2 0 4 1	8.0 10.0 19.1 11.1 3.2	7 9 12 7 10	3 2 1 4 10	3 2 1 3 7	1 0 0 0	0 0 0 1	7 4 5 6 6	0 1 0 ! 0 1 1 1	1 0 9 0 5 0 8 0	0 4 0 1	1 1 0 0	1.75 1.30 0.88 1.15 4.36	.259 .265 .179 .179 .476	2 0 0 0
Dobzanski, Bryan Elledge, Seth FaGalde, Alex Fernandez, Junior Gonzalez, Merandy Jones, Connor	0 0 1 1 0 0	0 0 1 1	3.38 1.80 0.47 2.38 17.18 8.71	7 7 3 8 4 10	0 (0 3 (0 0 (0 0 (0	0 0 0 0 0 0 0 0 0 0	1 0 3 0 0	1 2 0 4 1	8.0 10.0 19.1 11.1 3.2 10.1	7 9 12 7 10	3 2 1 4 10 10	3 2 1 3 7 10	1 0 0 0 1 3	0 0 0 1 1	7 4 5 6 6 7	0 1 0 ! 0 1 1 1 0 !	1 0 9 0 5 0 8 0 5 0	0 4 0 1 1 3	1 1 0 0 0 0	1.75 1.30 0.88 1.15 4.36 1.74	.259 .265 .179 .179 .476 .275	2 0 0 0 0 0 4
Dobzanski, Bryan Elledge, Seth FaGalde, Alex Fernandez, Junior Gonzalez, Merandy Jones, Connor Kruczynski, Evan	0 0 1 1 0 0	0 0 1 1 0 0	3.38 1.80 0.47 2.38 17.18 8.71 8.44	7 7 3 8 4 10	0 (0 3 (0 0 (0 0 (0 1 (0	0 0 0 0 0 0 0 0 0 0 0 0 0 0 0	1 0 3 0 0	1 2 0 4 1 0	8.0 10.0 19.1 11.1 3.2 10.1 5.1	7 9 12 7 10 11 9	3 2 1 4 10 10 5	3 2 1 3 7 10 5	1 0 0 0 1 3	0 0 0 1 1 1 0	7 4 5 6 6 7 2	0 1 0 ! 0 1 1 1 0 ! 0 !	1 0 9 0 5 0 8 0 5 0 9 0	0 4 0 1 1 3 0	1 0 0 0 2	1.75 1.30 0.88 1.15 4.36 1.74 2.06	.259 .265 .179 .179 .476 .275	2 0 0 0 0 4 0
Dobzanski, Bryan Elledge, Seth FaGalde, Alex Fernandez, Junior Gonzalez, Merandy Jones, Connor Kruczynski, Evan Latcham, Will	0 0 1 1 0 0	0 0 1 1 0 0	3.38 1.80 0.47 2.38 17.18 8.71 8.44 7.15	7 7 3 8 4 10 1 7	0 0 0 0 0 0 0 0 0 0 0 0 0 0 0 0 0 0 0	0 0 0 0 0 0 0 0 0 0 0 0	1 0 3 0 0 0	1 2 0 4 1 0 0	8.0 10.0 19.1 11.1 3.2 10.1 5.1 11.1	7 9 12 7 10 11 9	3 2 1 4 10 10 5 9	3 2 1 3 7 10 5	1 0 0 0 1 3 1 5	0 0 0 1 1 1 0 4	7 4 5 6 6 7 2 6	0 1 0 ! 0 1 1 1 0 ! 0 !	1 0 9 0 5 0 8 0 5 0 9 0 5 0	0 4 0 1 1 3 0	1 0 0 0 2 0 3	1.75 1.30 0.88 1.15 4.36 1.74 2.06 2.21	.259 .265 .179 .179 .476 .275 .375	2 0 0 0 0 4 0
Dobzanski, Bryan Elledge, Seth FaGalde, Alex Fernandez, Junior Gonzalez, Merandy Jones, Connor Kruczynski, Evan Latcham, Will Mendoza, Hector	0 0 1 1 0 0 0	0 0 1 1 0 0	3.38 1.80 0.47 2.38 17.18 8.71 8.44 7.15 0.00	7 7 3 8 4 10 1 7	0 0 0 0 0 0 0 0 0 0 0 0 0 0 0 0 0 0 0	0 0 0 0 0 0 0 0 0 0 0 0 0 0 0 0 0 0 0	1 0 3 0 0 0 0	1 2 0 4 1 0 0 0	8.0 10.0 19.1 11.1 3.2 10.1 5.1 11.1	7 9 12 7 10 11 9 19	3 2 1 4 10 10 5 9	3 2 1 3 7 10 5 9	1 0 0 0 1 3 1 5	0 0 0 1 1 1 0 4	7 4 5 6 6 7 2 6 4	0 1 0 ! 0 1 1 1 0 ! 0 ! 0 !	1 0 9 0 5 0 8 0 5 0 9 0 5 0 1 0 2 0	0 4 0 1 1 3 0 1	1 1 0 0 0 2 0 3 0	1.75 1.30 0.88 1.15 4.36 1.74 2.06 2.21 3.00	.259 .265 .179 .179 .476 .275 .375 .388 .200	2 0 0 0 0 4 0 1
Dobzanski, Bryan Elledge, Seth FaGalde, Alex Fernandez, Junior Gonzalez, Merandy Jones, Connor Kruczynski, Evan Latcham, Will Mendoza, Hector Osnowitz, Mitchell	0 0 1 1 0 0 0 0	0 0 1 1 0 0 0 0	3.38 1.80 0.47 2.38 17.18 8.71 8.44 7.15 0.00 4.50	7 7 3 8 4 10 1 7 1 2	0 (0 (0 (0 (0 (0 (0 (0 (0 (0 (0 (0 (0 (0	0 0 0 0 0 0 0 0 0 0 0 0 0 0 0 0 0 0	1 0 3 0 0 0 0 0	1 2 0 4 1 0 0 0	8.0 10.0 19.1 11.1 3.2 10.1 5.1 11.1 1.2 2.0	7 9 12 7 10 11 9 19 1	3 2 1 4 10 10 5 9 0	3 2 1 3 7 10 5 9 0	1 0 0 0 1 3 1 5 0	0 0 0 1 1 1 0 4 0	7 4 5 6 6 7 2 6 4	0 1 0 9 0 1 1 1 0 9 0 9 0 9 1 1 1 0 9	1 0 9 0 5 0 8 0 5 0 9 0 5 0 1 0 2 0 2 0	0 4 0 1 1 3 0 1 0	1 1 0 0 0 2 0 3 0	1.75 1.30 0.88 1.15 4.36 1.74 2.06 2.21 3.00 0.50	.259 .265 .179 .179 .476 .275 .375 .388 .200	2 0 0 0 0 4 0 1 0
Dobzanski, Bryan Elledge, Seth FaGalde, Alex Fernandez, Junior Gonzalez, Merandy Jones, Connor Kruczynski, Evan Latcham, Will Mendoza, Hector Osnowitz, Mitchell Oviedo, Johan	0 0 1 1 0 0 0	0 0 1 1 0 0 0 0 0	3.38 1.80 0.47 2.38 17.18 8.71 8.44 7.15 0.00	7 7 3 8 4 10 1 7 1 2 5	0 0 0 0 0 0 0 0 0 0 0 0 0 0 0 0 0 0 0	0 0 0 0 0 0 0 0 0 0 0 0 0 0 0 0 0 0	1 1 0 3 0 0 0 0 0	1 2 0 4 1 0 0 0	8.0 10.0 19.1 11.1 3.2 10.1 5.1 11.1 1.2 2.0 21.2	7 9 12 7 10 11 9 19 1 0 32	3 2 1 4 10 10 5 9 0 1 20	3 2 1 3 7 10 5 9 0 1 20	1 0 0 0 1 3 1 5 0 0 3	0 0 0 1 1 1 0 4 0 0	7 4 5 6 6 7 2 6 4 1 14	0 1 0 1 1 1 0 0 0 1 1 1 0 0 0 1 0 0 0 0	1 0 5 0 8 0 5 0 8 0 6 0 1 0 2 0 2 0 3 0	0 4 0 1 1 3 0 1 0 0	1 1 0 0 0 2 0 3 0 0	1.75 1.30 0.88 1.15 4.36 1.74 2.06 2.21 3.00 0.50 2.12	.259 .265 .179 .179 .476 .275 .375 .388 .200 .000	2 0 0 0 0 4 0 1 0
Dobzanski, Bryan Elledge, Seth FaGalde, Alex Fernandez, Junior Gonzalez, Merandy Jones, Connor Kruczynski, Evan Latcham, Will Mendoza, Hector Osnowitz, Mitchell	0 0 1 1 0 0 0 0	0 0 1 1 0 0 0 0	3.38 1.80 0.47 2.38 17.18 8.71 8.44 7.15 0.00 4.50	7 7 3 8 4 10 1 7 1 2 5 3	0 (0 (0 (0 (0 (0 (0 (0 (0 (0 (0 (0 (0 (0	0 0 0 0 0 0 0 0 0 0 0 0 0 0 0 0 0 0 0	1 0 3 0 0 0 0 0 0	1 2 0 4 1 0 0 0	8.0 10.0 19.1 11.1 3.2 10.1 5.1 11.1 1.2 2.0	7 9 12 7 10 11 9 19 1	3 2 1 4 10 10 5 9 0 1 20	3 2 1 3 7 10 5 9 0 1 20 12	1 0 0 0 1 3 1 5 0 0 3 7	0 0 0 1 1 1 0 4 0 0	7 4 5 6 6 7 2 6 4 1 14 2	0 1 0 1 1 1 0 0 0 1 1 1 0 0 0 1 0 0 0 0	1 0 9 0 5 0 8 0 5 0 9 0 5 0 1 0 2 0 2 0	0 4 0 1 1 3 0 1 0 0	1 1 0 0 0 2 0 3 0	1.75 1.30 0.88 1.15 4.36 1.74 2.06 2.21 3.00 0.50	.259 .265 .179 .179 .476 .275 .375 .388 .200 .000 .337 .304	2 0 0 0 0 4 0 1 0 1 0
Dobzanski, Bryan Elledge, Seth FaGalde, Alex Fernandez, Junior Gonzalez, Merandy Jones, Connor Kruczynski, Evan Latcham, Will Mendoza, Hector Osnowitz, Mitchell Oviedo, Johan Parsons, Tommy Patterson, Jacob	W 0 0 0 1 1 0 0 0 0 0 0 0 0 0 0 0 0 0 0	0 0 1 1 0 0 0 0 0	3.38 1.80 0.47 2.38 17.18 8.71 8.44 7.15 0.00 4.50 8.31	7 7 3 8 4 10 1 7 1 2 5	0 0 0 0 0 0 0 0 0 0 0 0 0 0 0 0 0 0 0	0 0 0 0 0 0 0 0 0 0 0 0 0 0 0 0 0 0 0	1 1 0 3 0 0 0 0 0	1 2 0 4 1 0 0 0 0 0	8.0 10.0 19.1 11.1 3.2 10.1 5.1 11.1 1.2 2.0 21.2	7 9 12 7 10 11 9 19 1 0 32	3 2 1 4 10 10 5 9 0 1 20	3 2 1 3 7 10 5 9 0 1 20	1 0 0 0 1 3 1 5 0 0 3	0 0 0 1 1 1 0 4 0 0	7 4 5 6 6 7 2 6 4 1 14 2 3	0 1 0 1 0 1 1 1 0 0 0 1 1 1 0 0 0 1 0 0 0 0	1 0 5 0 8 0 5 0 8 0 6 0 1 0 2 0 2 0 3 0	0 4 0 1 1 3 0 1 0 0	1 1 0 0 0 2 0 3 0 0 0 2 0 2	1.75 1.30 0.88 1.15 4.36 1.74 2.06 2.21 3.00 0.50 2.12	.259 .265 .179 .179 .476 .275 .375 .388 .200 .000	2 0 0 0 0 4 0 1 0 1 0 0 3
Dobzanski, Bryan Elledge, Seth FaGalde, Alex Fernandez, Junior Gonzalez, Merandy Jones, Connor Kruczynski, Evan Latcham, Will Mendoza, Hector Osnowitz, Mitchell Oviedo, Johan Parsons, Tommy	W 0 0 1 1 1 0 0 0 0 0 0 1 1 0 0 1 1	0 0 1 1 0 0 0 0 0 0 3 2	3.38 1.80 0.47 2.38 17.18 8.71 8.44 7.15 0.00 4.50 8.31 6.48	7 7 3 8 4 10 1 7 1 2 5 3	0 (0 (0 (0 (0 (0 (0 (0 (0 (0 (0 (0 (0 (0	0 0 0 0 0 0 0 0 0 0 0 0 0 0 0 0 0 0 0	1 0 3 0 0 0 0 0 0	1 2 0 4 1 0 0 0 0 0 0	8.0 10.0 19.1 11.1 3.2 10.1 5.1 11.1 1.2 2.0 21.2	7 9 12 7 10 11 9 19 1 0 32 21	3 2 1 4 10 10 5 9 0 1 20	3 2 1 3 7 10 5 9 0 1 20 12	1 0 0 0 1 3 1 5 0 0 3 7	0 0 0 1 1 1 0 4 0 0	7 4 5 6 6 7 2 6 4 1 14 2	0 1 0 1 0 1 1 1 0 0 0 1 1 1 0 0 0 1 0 0 0 1 0 0 0 0	1 0 9 0 5 0 8 0 5 0 9 0 5 0 1 0 2 0 2 0 3 0 6 0	0 4 0 1 1 3 0 1 0 0	1 1 0 0 0 2 0 3 0 0 0	1.75 1.30 0.88 1.15 4.36 1.74 2.06 2.21 3.00 0.50 2.12 1.38	.259 .265 .179 .179 .476 .275 .375 .388 .200 .000 .337 .304	2 0 0 0 0 4 0 1 0 1 0
Dobzanski, Bryan Elledge, Seth FaGalde, Alex Fernandez, Junior Gonzalez, Merandy Jones, Connor Kruczynski, Evan Latcham, Will Mendoza, Hector Osnowitz, Mitchell Oviedo, Johan Parsons, Tommy Patterson, Jacob	W 0 0 0 1 1 0 0 0 0 0 1 1 0 0 0 0 0 0 1 1 0	0 0 1 1 0 0 0 0 0 0 3 2	3.38 1.80 0.47 2.38 17.18 8.71 8.44 7.15 0.00 4.50 8.31 6.48 10.13	7 7 3 8 4 10 1 7 1 2 5 3 8	0 0 0 0 0 0 0 0 0 0 0 0 0 0 0 0 0 0 0	0 0 0 0 0 0 0 0 0 0 0 0 0 0 0 0 0 0 0	1 0 3 0 0 0 0 0 0 0	1 2 0 4 1 0 0 0 0 0 0 0	8.0 10.0 19.1 11.1 3.2 10.1 5.1 11.1 2.0 21.2 16.2 10.2	7 9 12 7 10 11 9 19 1 0 32 21 16	3 2 1 4 10 10 5 9 0 1 20 12 13	3 2 1 3 7 10 5 9 0 1 20 12 12	1 0 0 0 1 3 1 5 0 0 3 7 3	0 0 0 1 1 1 0 4 0 0 2	7 4 5 6 6 7 2 6 4 1 14 2 3	0 1 0 1 0 1 1 1 0 0 0 1 1 1 0 0 0 3 0 3 0 1 1 1 0 0	1 0 9 0 5 0 8 0 5 0 9 0 5 0 1 0 2 0 2 0 3 0 6 0 1 0	0 4 0 1 1 3 0 1 0 0 1 1	1 1 0 0 0 2 0 3 0 0 0 2 0 2	1.75 1.30 0.88 1.15 4.36 1.74 2.06 2.21 3.00 0.50 2.12 1.38 1.78	.259 .265 .179 .179 .476 .275 .375 .388 .200 .000 .337 .304	2 0 0 0 0 4 0 1 0 1 0 0 3
Dobzanski, Bryan Elledge, Seth FaGalde, Alex Fernandez, Junior Gonzalez, Merandy Jones, Connor Kruczynski, Evan Latcham, Will Mendoza, Hector Osnowitz, Mitchell Oviedo, Johan Parsons, Tommy Patterson, Jacob Pérez, Williams	W 0 0 1 1 1 1 0 0 0 0 0 0 1 1 0 0 1 1 0 0 1 1	0 0 1 1 0 0 0 0 0 0 3 2 1	3.38 1.80 0.47 2.38 17.18 8.71 8.44 7.15 0.00 4.50 8.31 6.48 10.13 9.00	7 7 3 8 4 10 1 7 1 2 5 3 8 2	0 (0 (0 (0 (0 (0 (0 (0 (0 (0 (0 (0 (0 (0	0 0 0 0 0 0 0 0 0 0 0 0 0 0 0 0 0 0 0	1 1 0 3 0 0 0 0 0 0 0 0	1 2 0 4 1 0 0 0 0 0 0 0	8.0 10.0 19.1 11.1 3.2 10.1 5.1 11.1 1.2 2.0 21.2 16.2 10.2 7.0	7 9 12 7 10 11 9 19 1 0 32 21 16	3 2 1 4 10 10 5 9 0 1 20 12 13 7	3 2 1 3 7 10 5 9 0 1 20 12 12 7	1 0 0 0 1 3 1 5 0 0 3 7 3 1	0 0 0 1 1 1 0 4 0 0 2 0 2	7 4 5 6 6 7 2 6 4 1 14 2 3 4	0 1 0 1 1 1 0 0 0 1 1 1 0 0 0 3 0 3 0 1 1 1 0 0	1 0 0 0 5 0 8 0 5 0 6 0 1 0 2 0 2 0 2 0 3 0 6 0 1 0 7 0	0 4 0 1 1 3 0 1 0 0 1 1 0 0	1 1 0 0 0 2 0 3 0 0 0 0 2 0 0	1.75 1.30 0.88 1.15 4.36 1.74 2.06 2.21 3.00 0.50 2.12 1.38 1.78 2.86	.259 .265 .179 .179 .476 .275 .375 .388 .200 .000 .337 .304 .340	2 0 0 0 0 4 0 1 0 1 0 0 3
Dobzanski, Bryan Elledge, Seth FaGalde, Alex Fernandez, Junior Gonzalez, Merandy Jones, Connor Kruczynski, Evan Latcham, Will Mendoza, Hector Osnowitz, Mitchell Oviedo, Johan Parsons, Tommy Patterson, Jacob Pérez, Williams Ramirez, Roel	0 0 1 1 0 0 0 0 0 0 1 1 0 0 1 1 0 0 0 0	0 0 1 1 0 0 0 0 0 0 3 2 1 1	3.38 1.80 0.47 2.38 17.18 8.71 8.44 7.15 0.00 4.50 8.31 6.48 10.13 9.00 3.44	7 7 3 8 4 10 1 7 1 2 5 3 8 2 8	0 (0 (0 (0 (0 (0 (0 (0 (0 (0 (0 (0 (0 (0		1 1 0 3 0 0 0 0 0 0 0 0 0	1 2 0 4 1 0 0 0 0 0 0 0 0	8.0 10.0 19.1 11.1 3.2 10.1 5.1 11.1 1.2 2.0 21.2 16.2 10.2 7.0 18.1	7 9 12 7 10 11 9 19 1 0 32 21 16 16	3 2 1 4 10 10 5 9 0 1 20 12 13 7	3 2 1 3 7 10 5 9 0 1 20 12 12 7 7	1 0 0 0 1 3 1 5 0 0 3 7 3 1 2	0 0 0 1 1 1 0 4 0 0 2 0 2	7 4 5 6 6 7 2 6 4 1 14 2 3 4 3	0 1 0 1 1 1 1 0 2 0 2 0 3 0 3 0 1 1 1 1 0 2 0 3 0 3 0 3 0 3 0 3 0 3 0 3 0 3 0 3 0 3	1 0 0 0 5 0 8 0 5 0 6 0 1 0 2 0 2 0 2 0 3 0 6 0 7 0 6 0	0 4 0 1 1 3 0 1 0 0 1 1 0 0 3	1 1 0 0 0 2 0 3 0 0 0 0 2 0 0 2 0 0	1.75 1.30 0.88 1.15 4.36 1.74 2.06 2.21 3.00 0.50 2.12 1.38 1.78 2.86 1.04	.259 .265 .179 .179 .476 .275 .388 .200 .000 .337 .304 .340 .500	2 0 0 0 4 0 1 0 1 0 0 3 0
Dobzanski, Bryan Elledge, Seth FaGalde, Alex Fernandez, Junior Gonzalez, Merandy Jones, Connor Kruczynski, Evan Latcham, Will Mendoza, Hector Osnowitz, Mitchell Oviedo, Johan Parsons, Tommy Patterson, Jacob Pérez, Williams Ramirez, Roel Rondon, Angel	W 0 0 0 1 1 1 0 0 0 0 0 1 1 0 0 1 1 0 1 2 3 3	0 0 1 1 0 0 0 0 0 3 2 1 1 1	3.38 1.80 0.47 2.38 17.18 8.71 8.44 7.15 0.00 4.50 8.31 6.48 10.13 9.00 3.44 3.26	7 7 3 8 4 10 1 7 1 2 5 3 8 2 8 5	0 0 0 0 0 0 0 0 0 0 0 0 0 0 0 0 0 0 0		1 1 0 3 0 0 0 0 0 0 0 0 0 0 0 0 0 0 0 0	1 2 0 4 1 0 0 0 0 0 0 0 0 0 1 0 0	8.0 10.0 19.1 11.1 3.2 10.1 5.1 11.1 2.0 21.2 16.2 7.0 18.1 30.1	7 9 12 7 10 11 9 19 1 0 32 21 16 16 16	3 2 1 4 10 10 5 9 0 1 20 12 13 7 7	3 2 1 3 7 10 5 9 0 1 20 12 12 7 7	1 0 0 0 1 3 1 5 0 0 3 7 3 1 2 3	0 0 0 1 1 1 0 4 0 0 2 0 2 0 1 2	7 4 5 6 6 7 2 6 4 1 14 2 3 4 3 14	0 1 0 1 1 1 1 0 2 0 2 0 3 0 3 0 1 1 1 1 0 2 0 3 0 3 0 3 0 3 0 3 0 3 0 3 0 3 0 3 0 3	1 0 0 0 5 0 8 0 5 0 6 0 1 0 2 0 2 0 3 0 6 0 1 0 7 0 6 0 2 1	0 4 0 1 1 3 0 1 0 0 1 1 0 0 3 1 1 0 0 3 1 1	1 1 0 0 0 2 0 3 0 0 0 2 0 2 0 2 0 2 5 5	1.75 1.30 0.88 1.15 4.36 1.74 2.06 2.21 3.00 0.50 2.12 1.38 1.78 2.86 1.04 1.19	.259 .265 .179 .179 .476 .275 .375 .388 .200 .000 .337 .304 .340 .500 .235	2 0 0 0 4 0 1 0 1 0 0 3 0

DESIGNATED HITTER RULE

A hitter may be designated to bat for the pitcher in any spot in the batting order in any game without affecting the status of the pitcher. The designated hitter must be selected and be included on the lineup cards presented to the umpire-in-chief prior to the game. Failure to do so precludes the use of a designated hitter for that game.

The designated hitter is "locked" into the batting order but may be removed for a pinch-hitter or pinch-runner, who in turn becomes the designated hitter. The designated hitter, while still in the game, may be used defensively but the pitcher then assumes the batting order of the replaced defensive player, thus terminating the designated hitter role.

						2	01	9 C	ar	dina	ıls	Ju	lv	St	at	S								
BATTERS	AVG	G	AB	R		н	2B	3B	HR	RBI	ВВ	IBB	-		SB	cs	OBP	SLG	OPS	SF	SAC	: нвр	DP	E
Ascanio, Rayder	.299	26		13		29	7	0	3	18	7	0	2		2	0	.352	.464	.816	0	0	1	1	2
Capel, Conner	.318	6	22	0		7	1	0	0	3	2	0	5		0	1	.375	.364	.739	0	0	0	1	0
Carlson, Dylan	.301	23	93	23	3	28	7	0	7	12	13	0	2	5	2	1	.389	.602	.991	1	0	1	0	0
Carpenter, Matt (MLB)	.000	5	15	0		0	0	0	0	0	4	0	4		0	0	.211	.000	.211	0	0	0	0	0
Chinea, Chris	.204	13	49	4		10	4	0	0	4	1	0	1	2	0	0	.220	.286	.506	0	0	0	2	0
Godoy, Jose	.333	6	18	4		6	2	0	0	6	3	0	1		0	0	.480	.444	.924	1	0	3	0	0
Gonzalez, Yariel	.353	27	102	15	5	36	4	0	7	30	9	1	13	3	3	2	.411	.598	1.010	0	0	1	0	3
Hurst, Scott	.156	14	45	2		7	4	0	0	5	3	0	10	6	0	0	.208	.244	.453	0	0	0	0	0
Kirtley, Zach	.224	23	67	12	2	15	6	0	2	10	11	0	2	3	1	0	.338	.403	.740	1	2	1	3	2
Lopez, Irving	.256	13	43	7		11	3	2	0	0	3	0	13	2	1	0	.347	.419	.766	0	0	3	1	0
Martinez, Jose	.091	3	11	0		1	0	0	0	0	2	0	2		0	0	.231	.091	.322	0	0	0	0	0
Mieses, Johan	.294	5	17	2		5	1	0	1	4	1	0	5		1	0	.368	.529	.898	0	0	1	0	2
Montero, Elehuris	.200	4	15	1		3	0	0	1	2	2	0	8		0	0	.294	.400	.694	0	0	0	0	0
Nootbaar, Lars	.294	17	51	10)	15	1	1	0	2	10	0	13	3	1	0	.410	.353	.763	0	0	0	1	1
O'Keefe, Brian	.227	18	66	10)	15	1	0	3	9	6	0	13	3	1	0	.297	.379	.676	1	0	1	0	0
Perri, Michael	.176	9	34	3		6	0	0	0	1	2	0	6		0	0	.222	.176	.399	0	0	0	0	0
Pinder, Chase	.100	6	20	2		2	0	0	0	0	2	0	8	1	0	0	.182	.100	.282	0	1	0	0	1
Rodriguez, Julio	.000	1	4	0		0	0	0	0	0	0	0	2		0	0	.000	.000	.000	0	0	0	0	0
Toerner, Justin	.220	27	100	16	5	22	4	0	4	9	16	1	2	9	6	0	.339	.380	.719	0	0	2	0	0
Triunfel, Alberto	.137	17		5		7	1	0	0	5	4	0	13		1	1	.211	.157	.367	1	0	1	1	2
Urías, Ramon	.375	2	8	1		3	0	0	0	1	0	0	2		0	0	.375	.375	.750	0	0	0	1	0
Team Total	.239	28	957	13	0	229	46	3	28	124	101	2	25	2	19	6	.320	.381	.701	6	6	15	11	15
PITCHERS	W	L	ERA	G	GS	CG	SHO	SV	SVO	ΙP	Н	R	ER	HR	НВ	ВВ	IBB	SO	BK	WP	DP	WHIP		HLD
Dobzanski, Bryan	1	1	1.23	9	1	0	0	1	2	14.2	13	4	2	2	1	4	1	15	0	0	0	1.16	.232	2
FaGalde, Alex	1	1	2.04	3	3	0	0	0	0	17.2	12	5	4	2	0	2	0	15	0	0	1	0.79	.188	0
Gonzalez, Merandy	0	0	0.00	2	0	0	0	0	0	3.0	0	0	0	0	0	0	0	4	0	0	0	0.00	.000	1
Jones, Connor	1	0	0.64	11	0	0	0	2	3	14.0	17	5	1	2	1	7	0	16	0	3	2	1.71	.298	2
Kruczynski, Evan	0	3	4.41	6	6	0	0	0	0	34.2	35	17	17	4	0	16	0	31	0	5	3	1.47	.265	0
Latcham, Will	0	1	9.45	7	0	0	0	0	1	6.2	9	7	7	2	0	3	0	8	0	1	0	1.80	.321	0
Osnowitz, Mitchell	0	0	3.48	8	0	0	0	1	1	10.1	9	4	4	1	0	4	0	10	0	1	1	1.26	.225	2
Oviedo, Johan	4	0	3.09	6	6	0	0	0	0	35.0	24	12	12	4	3	16	0	38	1	0	2	1.14	.194	0
Parsons, Tommy	3	0	3.96	6	6	0	0	0	0	38.2	33	18	17	11	0	5	0	39	2	1	2	0.98	.229	0
Patterson, Jacob	2	1	5.11	11	0	0	0	0	2	12.1	10	9	7	3	0	3	0	17	0	1	0	1.05	.213	1
Ramirez, Roel	2	1	7.62	8	1	0	0	0	0	13.0	19	13	11	0	1	5	0	14	0	3	1	1.85	.345	1
Rondon, Angel	1	3	2.70	5	5	0	0	0	0	30.0	31	12	9	2	1	9	1	26	0	1	3	1.33	.263	0
Whitley, Kodi	0	0	0.00	7	0	0	0	4	4	9.2	2	0	0	0	0	0	0	9	0	0	0	0.21	.063	0
Williams, Ronnie	1	1	3.86	9	0	0	0	0	0	11.2	7	5	5	2	1	7	2	9	0	1	1	1.20	.175	1
Team Total	16	12	3.44	28	28	0	0	8	13	251.1	221	111	96	35	8	81	4	251	. 3	17	16	1.20	.234	10

			FRANCHISE	<u>MONTHLY B</u>	ESTS		
Wir	ıs	Los	sses	Highest Win	ning Pct.	Lowest Winnin	g Pct.
20	July, 2017	20	August, 2019	.714 (20-8)	June, 2007	.250 (5-15)	April, 2015
20	June, 2007	20	August, 2006	.692 (18-8)	June, 2008	.269 (7-19)	June, 2018
19	July, 2012	19	June, 2018	.667 (20-10)	July, 2017	.310 (9-20)	August, 2006
19	August, 2010	18	July, 2016	.655 (19-10)	July, 2012	.320 (8-17)	April, 2019
19	August, 2008	18	May, 2015	.655 (19-10)	August, 2008	.333 (10-20)	August, 2019
18	June, 2008	18	June, 2011	.640 (16-9)	June, 2016	.333 (8-16)	April, 2012
17	May, 2016	17	April, 2019	.633 (19-11)	August, 2010	.357 (10-18)	June, 2011
17	May, 2012	17	August, 2018	.625 (15-9)	April, 2006	.360 (9-16)	June, 2006
17	August, 2005	17	May, 2018	.619 (13-9)	April, 2018	.364 (8-14)	April, 2005
17	May, 2005	17	(3 other times)	l		.370 (10-17)	August, 2018





Ascanio, Rayder 301 27 93 14 28 6 0 1 1 14 7 0 13 1 1 1 Carles, Conner 253 28 99 9 25 1 1 1 1 6 4 0 23 3 1 1 Carles, Onner 253 28 99 9 25 1 1 1 1 6 4 0 23 3 3 1 1 Carles, Onner 253 28 99 9 25 1 1 1 1 6 4 0 23 3 3 1 1 Carles, Onner 253 28 99 9 25 1 1 1 1 6 4 0 23 3 3 3 1 1 Carles, Onner 253 28 99 9 25 1 1 1 1 6 6 4 0 0 23 3 3 1 1 Carles, Onner 253 28 99 9 25 1 1 1 1 6 6 4 0 0 23 3 3 1 1 Carles, Onle 1 2 0 1 2 0 3 3 3 6 0 13 5 1 1 Chinea, Chris 395 14 43 4 17 1 0 1 4 3 0 13 0 0 0 1 1 Chinea, Chris 395 14 43 4 17 1 0 1 0 1 4 3 0 13 0 0 1 1 Chinea, Chris 43 4 9 0 0 0 2 4 1 1 0 10 0 0 1 1 0 0 0 0 1 1 0 0 0 1 1 0 0 0 1 1 0 0 0 1 1 0 0 0 1 1 0 0 0 1 1 0 0 0 1 1 0 0 0 1 1 0 0 0 1 1 0 0 0 1 1 0 0 0 1 1 0 0 0 1 1 0 0 0 1 1 0 0 0 1 1 0 0 0 1 1 0 0 0 1 1 0 0 0 1 1 0 0 0 1 1 0 0 0 1 1 0 0 0 0 1 1 0 0 0 1 1 0 0 0 1 1 0 0 0 1 1 0 0 0 1 1 0 0 0 1 1 0 0 0 1 1 0 0 0 1 1 0 0 0 1 1 0 0 0 1 1 0 0 0 1 1 0 0 0 1 1 0 0 0 1 1 0 0 0 1 1 0 0 0 1 1 0 0 0 1 1 0 0 0 1 1 0 0 0 1 1 0 0 0 1 1 0 0 0 0 1 1 0 0 0 1 1 0 0 0 1 1 0 0 0 1 1 0 0 0 1 1 0 0 0 1 1 0 0 0 1 1 0 0 0 1 1 0 0 0 1 1 0 0 0 1 1 0 0 0 1 1 0 0 0 1 1 0 0 0 1 1 0 0 0 1 1 0 0 0 1 1 0 0 0 1 1 0 0 0 1 1 0 0 0 1 1 0 0 0 1 1 0 0 0 0 0 0 0 1 0						
Ascanio, Rayder 301 27 93 14 28 6 0 1 14 7 0 13 1 1 1 carles, Conner 253 28 99 9 25 1 1 1 1 6 4 0 23 3 1 carles, Conner 253 28 99 9 25 1 1 1 1 6 4 0 23 3 3 1 carles, Dylan 227 12 44 3 10 2 0 3 3 6 0 13 5 1 carleson, Dylan 227 12 44 3 10 2 0 3 3 6 0 13 5 1 carleson, Dylan 227 12 44 3 10 2 0 3 3 6 0 13 5 1 carleson, Dylan 227 12 44 3 10 2 0 3 3 6 0 13 5 1 carleson, Dylan 227 12 44 3 10 2 0 3 3 6 0 13 0 0 0 carleson, Chris 395 14 43 4 17 1 0 1 4 3 0 11 3 0 0 0 carleson, Chris 395 14 43 4 17 1 0 1 4 3 0 11 3 0 10 0 carleson, Dylan 20 76 11 15 5 0 3 11 6 6 2 13 0 1 directly, 2ach 191 20 47 4 9 9 2 0 0 1 1 4 0 14 1 1 0 10 0 0 0 0 0 1 1 0 0 14 1 1 0 10 0 0 0	ts					
Capel, Conner 253 28 99 9 25 1 1 1 6 4 0 23 3 3 1 1 1 1 1 1 1	CS OBP SI	SLG	OPS SF	F SAC	НВР	DP
Carlson, Dylam	1 .365 .39	.398 .	.763 1	0	3	5
Chinea, Chris Conzalez, Yariel 197 20 76 11 15 5 0 31 16 21 30 11 62 13 0 10 11 16 11 15 5 0 31 11 62 13 0 11 16 16 11 16 16 16 16 16 16 16 16 16 16 16 16 16 16 17 17			.595 0		0	2
Sonzalez, Yariel .197 20 76 11 15 5 0 3 11 6 2 13 0 1 1 0. Oper, Irving .200 13 45 4 9 0 0 0 2 4 1 0 10 0 0 0 0 0 0 0 0 0 0 0 0 0 0 0	1 .000		.811 0		1	0
Kirtley, Zach .191 20 47 4 9 2 0 0 1 1 4 0 14 1 0 0 0 0 0 0 0 0 0 1 1 4 1 0 1 0			.923 0		0	1
OpeZ Irving			.638 0		0	2
Martínez, Jose (MLB) .500			.503 0	0	1	0
Alieses, Johan Aliese			.599 0		3	0
Molina, Yadier .083 4 12 0 1 0 0 0 1 0 0 8 1 0 0 Montero, Elehuris .171 28 105 8 18 1 0 2 3 6 0 35 0 1 Nototbaar, Lars .238 16 42 2 10 1 0 0 1 1 6 0 9 0 1 2 Nototbaar, Lars .238 16 42 2 10 1 0 0 1 1 6 0 9 0 1 2 Nototbaar, Lars .238 16 42 2 10 1 0 0 1 1 6 0 9 0 1 2 Nototbaar, Lars .238 16 42 2 10 1 1 0 0 1 1 6 0 9 0 1 2 Nototbaar, Lars .238 16 42 2 10 1 1 0 0 1 1 6 0 0 9 0 1 2 Nototbaar, Lars .238 16 42 2 10 1 1 0 0 1 1 6 0 0 9 0 1 2 Nototbaar, Lars .238 16 42 2 10 1 1 0 0 1 1 0 0 1 0 0 0 0 0 0 0 0			1.140 0 .690 0		0	3
Montero, Elehuris			.226 1	0	1	0
Notbaar, Lars 238 16 42 2 10 1 0 0 1 6 0 9 0 1			.454 0		0	2
O'Neeli, Tyler (MLB)			.588 1		0	0
Divelit, Tyler (MLB)			.650 1	1	1	3
Robertson, Kramer			.769 0	0	0	0
Rodriguez, Julio			.487 0		0	3
Toerner, Justin			.451 0	0	0	1
Pepez, Juan			.720 0		0	0
Part			.730 2		0	2
Note			.634 6		11	24
lobzanski, Bryan	BB IBB	BB SO	BK WE	P DP V	WHIP A	AVG
aGalde, Alex 2 4 8.40 6 5 0 0 0 30.0 38 28 28 9 0 comber, Austin 0 0 0.00 2 2 0 0 30.0 1 0 0 0 comber, Austin 0 0 0.00 2 2 0 0 0 30.0 1 0 0 0 companies Merandy 1 0 6.75 10 1 0	4 0					.357
Somber, Austin O 0 0 0.00 2 2 0 0 0 0 3.0 1 0 0 0 0 0 0 0 0 0 0 0 0 0 0 0 0 0 0	16 0		2 2			.325
Sonzalez, Merandy	0 0		0 0			.100
ones, Connor 0 0 6.52 9 0 0 0 6 6 9.2 10 7 7 0 0 0	10 1		1 1			310
iduczynski, Evan atcham, Will 0 1 3.95 9 0 0 0 0 0 38.0 35 23 22 9 1 1 0 opez, Irving 0 0 27.00 1 0 0 0 0 0 0 13.2 17 6 6 1 1 0 opez, Irving 0 0 27.00 1 0 0 0 0 0 0 1 12.2 1 1 0 0 0 opez, Irving 0 0 27.00 1 0 0 0 0 0 0 1 12.0 13 8 8 3 1 1 0 opez, Irving 1 1 6.00 9 0 0 0 0 0 1 12.0 13 8 8 8 3 1 1 0 opez, Irving 1 2 3 5.40 6 6 0 0 0 0 0 25.0 24 15 15 0 1 opez, Irving 1 2 3 5.40 6 6 0 0 0 0 0 25.0 24 15 15 0 1 opez, Irving 1 2 3 5.40 6 6 0 0 0 0 0 25.0 24 15 15 0 1 opez, Irving 1 2 3 5.40 6 6 0 0 0 0 0 25.0 24 15 15 0 1 opez, Irving 1 2 3 5.40 6 6 0 0 0 0 0 25.0 24 15 15 0 1 opez, Irving 1 2 3 5.40 6 6 0 0 0 0 0 13.2 17 5 5 2 1 operation, Jacob 1 4.66 8 0 0 0 0 0 1 3.2 17 5 5 2 1 operation, Jacob 1 4.66 8 0 0 0 0 0 1 3.2 17 5 5 2 1 operation, Angel 2 2 3.68 6 6 0 0 0 0 0 1 3.2 17 5 5 2 operation, Angel 2 2 3.68 6 6 0 0 0 0 0 1 36.2 29 15 15 5 2 operation, Angel 2 2 5.17 9 0 0 0 0 1 1 15.2 17 9 9 4 0 operation 1 10 20 5.53 30 30 0 0 7 9 259.0 283 163 159 45 8 operation 1 10 20 5.53 30 30 0 0 7 9 259.0 283 163 159 45 8 operation 1 2 0 0 0 1 3 1 0 2 0 operation 1 2 0 0 0 0 0 0 0 0 0 0 0 0 0 0 0 0 0 0	6 0		0 2			.278
atcham, Will 0 1 3.95 9 0 0 0 0 0 13.2 17 6 6 1 0 0 opez, Irving 0 0 27.00 1 0 0 0 0 0 1 12.0 13 8 8 3 1 Ivriedo, Johan 11 1 6.00 9 0 0 0 0 0 1 12.0 13 8 8 3 1 Ivriedo, Johan 2 3 5.40 6 6 0 0 0 0 0 25.0 24 15 15 0 1 Irviedo, Johan 12 3 5.40 6 6 0 0 0 0 0 25.0 24 15 15 0 1 Irviedo, Johan 12 3 5.40 6 6 0 0 0 0 0 25.0 24 15 15 0 1 Irviedo, Johan 12 3 5.40 6 6 0 0 0 0 0 25.0 24 15 15 0 1 Irviedo, Johan 12 3 5.40 6 6 0 0 0 0 1 25.0 24 15 15 0 1 Irviedo, Johan 12 3 5.40 6 6 0 0 0 0 1 25.0 24 15 15 0 1 Irviedo, Johan 12 3 5.40 6 6 0 0 0 0 1 25.0 24 15 15 0 1 Irviedo, Johan 12 4 6 8 0 0 0 0 1 1 9.2 10 8 5 1 2 Irviedo, Johan 12 5 5 2 1 Jamirez, Roel 13 4 6 8 0 0 0 0 1 1 9.2 10 8 5 1 2 Irviedo, Johan 14 5 1 2 2 3 .68 6 6 0 0 0 0 3 .36.2 9 15 15 5 2 Irviedo, Johan 15 2 1 2 2 3 .68 6 6 0 0 0 0 3 .36.2 9 15 15 5 2 Irviedo, Johan 16 2 2 3 .58 6 6 0 0 0 0 0 3 .36.2 9 15 15 5 2 Irviedo, Johan 17 2 2 3 3 0 3 0 0 0 7 9 259.0 283 163 159 45 8 Irviedo, Johan 18 2 2 1 2 2 3 .68 8 8 8 8 8 8 8 8 8 8 8 8 8 8 8 8 8 8	11 1		0 1			.238
Opez, Irving	5 0	0 8	0 1			.327
Denowitz, Mitchell	1 0		0 0			.667
Parsons, Tommy Q 4 6.43 5 5 0 0 0 0 0 28.0 37 20 20 8 0 atterson, Jacob Q 0 3.29 12 0 0 0 0 0 13.2 17 5 5 2 1 atterson, Jacob Q 0 1 4.66 8 0 0 0 0 1 9.2 10 8 5 1 2 2 1 0 0 0 0 0 0 0 1 9.2 10 8 5 1 2 2 1 0 0 0 0 0 0 0 0 0 0 0 0 0 0 0 0	4 0		0 1			.265
Patterson, Jacob O 0 3.29 12 0 0 0 0 13.2 17 5 5 2 1 Ramirez, Roel O 1 4.66 8 0 0 0 0 1 9.2 10 8 5 1 2 Rondon, Angel 2 2 3.68 6 6 0 0 0 0 36.2 29 15 15 5 2 Williams, Ronnie Team Total O 2 5.17 9 0 0 0 1 1 1 15.2 17 9 9 4 0 Patterson, Jacob Patterson, Jacob O 2 5.17 9 0 0 0 0 1 1 1 15.2 17 9 9 4 0 Patterson O 2 5.53 30 30 0 0 7 9 259.0 283 163 159 45 8 Patterson AVG G AB R H 2B 3B HR RBI BB IBB SO SB CS Sacanio, Rayder 286 2 7 8 1 2 0 0 1 3 1 1 0 2 0 Capel, Conner 250 2 8 8 2 2 0 0 0 0 0 0 0 3 0 0 Capel, Conner 250 2 8 8 2 2 0 0 0 0 0 0 0 0 3 0 Capel, Ivring 286 2 7 7 7 0 2 0 0 0 0 0 0 0 0 1 0 Capez, Irving 286 2 7 7 8 0 0 0 0 0 0 0 0 0 0 0 0 Robertson, Kramer 143 2 7 8 1 1 0 0 0 0 0 0 0 0 0 0 0 Robertson, Kramer 143 2 7 7 0 1 0 0 0 0 0 0 1 0 0 1 0 Robertson, Kramer 143 2 7 7 0 1 0 0 0 0 0 0 0 1 0 0 1 0 Ream Total 215 2 65 69 6 14 0 0 2 6 3 0 1 1 0 Patterson 216 BATTERS 2 1 2 1 2 1 2 1 2 1 2 1 2 1 2 1 2 2 1 3 1 1 0 2 0 0 0 0 0 0 0 0 0 0 0 Robertson, Kramer 143 2 7 7 0 1 0 0 0 0 0 1 0 0 0 1 0 0 0 Repez, Juan 143 2 7 7 0 1 1 0 0 0 0 1 1 0 0 1 1 0 Ream Total 215 2 65 69 6 14 0 0 2 6 3 0 1 1 0 0 1 Patterson Patterson Patterson Ramer H 2	16 0	0 31	1 3	2	1.60 .	.247
Ramirez, Roel 0 1 4.66 8 0 0 0 0 1 9.2 10 8 5 1 2 Rondon, Angel 2 2 3.68 6 0 0 0 0 0 36.2 29 15 15 5 2 Rondon, Angel 0 2 5.7 9 0 0 0 1 1 15.2 17 9 9 4 0 Ream Total 10 20 5.53 30 30 0 0 7 9 259.0 283 163 159 45 8 REAM ROMAN	6 0	0 22	0 0	3	1.54 .	.316
Rondon, Angel 2 2 3.68 6 6 0 0 0 0 36.2 29 15 15 5 2 Williams, Ronnie 0 2 5.17 9 0 0 0 1 1 15.2 17 9 9 4 0 Ream Total 10 20 5.53 30 30 0 7 7 9 259.0 283 163 159 45 8 PERMITTERS AVG G AB R H 2B 3B HR RBI BB IBB SO SB Classicalio, Rayder 286 2 7 8 1 2 0 0 1 3 1 0 2 0 2 2 2 2 2 2 2 2 2 2 2 2 2 2 2 2	5 0	0 22	0 1	. 0	1.61 .	.298
Villiams, Ronnie 0 2 5.17 9 0 0 0 0 1 1 1 15.2 17 9 9 4 4 0	7 0	0 9	0 2	1	1.76 .	.270
Company Comp	11 1	1 30	0 2			
ABATTERS	11 0					
ATTERS	113 3	3 248	3 4 18	3 20	1.53 .	278
scanio, Rayder .286 2 7 8 1 2 0 0 1 3 1 0 2 0 2 apel, Conner .250 2 8 8 2 2 0 0 0 0 0 0 0 0 3 0 6 apel, Conner .250 1 4 4 0 2 0 0 0 0 0 0 0 0 0 0 0 0 0 6 apel, Chris .500 1 4 4 1 1 0 0 0 0 1 0 0 0 1 0 0 1 0 0 0 1 0	tats					
apel, Conner .250 2 8 8 2 2 0 0 0 0 0 0 0 3 0 0 1 1 1 1 0 0 1 1 0 1 1 1 1	CS OBP SL	SLG	OPS SF	F SAC	НВР	DP
hinea, Chris .500 1 4 4 0 2 0 0 0 0 0 0 0 0 0 0 0 1 intey, Zach .250 1 4 4 1 1 0 0 0 1 0 0 1 0 0 1 0 0 1 0 0 0 1 0 0 0 1 0 0 0 1 0 0 0 1 0 0 0 1 0 0 0 1 0 0 0 1 0 0 0 1 0 0 0 1 0 0 0 1 0 0 0 1 0 0 0 1 0 0 0 1 0 0 0 1 0 0 0 1 0 0 0 1 0 0 0 1 0	0 0 .3	.375 .	.714 1.09	90 0	0	0
iirtley, Zach	0 0 .25	.250 .	.250 .50	0 0	0	0
Opez, Irving .286 2 7 7 0 2 0 0 0 0 0 1 0 Missess, Johan .000 2 7 8 0 1 0 0 0 1 0 0 1 0 0 1 0 0 1 0 0 <t< td=""><td>0 0 .50</td><td>.500 .</td><td>.500 1.00</td><td>0 00</td><td>0</td><td>0</td></t<>	0 0 .50	.500 .	.500 1.00	0 00	0	0
fléses, Johan .000 2 7 8 0 0 0 0 0 0 0 0 0 2 0 1 0 1 0 1 0 1 0 1	0 0 .25	.250 .	.250 .50	0 0	0	0
Montero, Elehuris .000 2 8 8 0 1 0 0 1 0 0 1 0 0 1 0 0 1 0 0 1 0 0 1 0 0 0 1 0 0 0 0 1 0	0 0 .28	.286 .	.286 .57	1 0	0	0
Robertson, Kramer .143 2 7 8 1 1 0 0 0 0 1 0 2 1 1 0 2 1 1 1 1 1 1 1					_	_
Rodriguez, Julio .500 2 6 7 1 3 0 0 1 1 1 0 2 0 epez, Juan .143 2 7 7 0 1 0 0 1 0 0 1 0 0 1 0 0 1 0 0 1 0 0 1 0 0 1 0 0 1 0 0 1 0 0 1 0 0 1 0 0 1 0 0 1 0 0 1 0 0 1 0 0 0 1 0 0 0 1 0 <t< td=""><td></td><td></td><td></td><td></td><td></td><td></td></t<>						
Gepez, Juan .143 2 7 7 0 1 0 0 0 1 0 0 1 0 eam Total .215 2 65 69 6 14 0 0 2 6 3 0 14 1 ITCHERS W L ERA G SCG SHO SV SVO IP H R ER HR HB BB Jaird, Michael 0 0 2 1.0 0 0 0 1.2 5 4 4 1 0 1						
Peam Total .215 2 65 69 6 14 0 0 2 6 3 0 14 1 PITCHERS W L ERA G GS CG SHO SV SVO IP H R ER HR HB BB I Baird, Michael 0 0 2 0 0 0 0 1.2 5 4 4 1 0 1						
PITCHERS W L ERA G GS CG SHO SV SVO IP H R ER HR HB BB I Baird, Michael 0 0 21.60 1 0 0 0 0 1.2 5 4 4 1 0 1						
Company Comp						
DAVION PATRICK 11 11 6 /5 1 11 11 11 11 11 11 11 11 11 11 11 11						
eahy, Kyle 0 0 0.00 1 0 0 0 0 3.0 1 0 0 0 0	· -		0 0			0
Osnowitz, Mitchell 0 0 0.00 1 0 0 0 0 0 1.0 2 0 0 0 0 0 0 0 0 0 0 0 0 0 0 0 0 0 0			0 0		.400	0
,			0 1		.412	0
Rondon, Angel 0 1 3.00 1 1 0 0 0 0 3.0 4 1 1 0 0 2 [eam Total 0 2 7.50 2 2 0 0 0 0 18.0 23 15 15 1 0 10			0 0	2.00 1.83		0

CARDINALS LONGEST AVERAGE TIME OF GAME

2:55 (2019)

2:53 (2008)

2:51 (2015) 2:51 (2011)

2:50 (2009)

2:49 (2014)

2:48 (2013) 2:48 (2012) 2:47 (2017)



2019 Cardinals Highs and Lows

		TEAM BA	TTING	i
Most Runs	Inning	Cardinals	9	4th, 7/2 vs. Tulsa
Most Runs	Inning	Opponents	10	8th, 7/30 vs. Corpus Christi
Most Runs	Game	Cardinals	13*	Multiple, most recent 8/29 vs. Frisco
Most Runs	Game	Opponents	15	8/13 at Tulsa
Most Runs	Game	Both Clubs	23	4/11 vs. NW Arkansas (12-11)
Most Hits	Game	Cardinals	18	8/29 vs. Frisco
Most Hits	Game	Opponents	16	4/10 at Tulsa
Fewest Hits	Game	Cardinals	1	7/5 at Arkansas
Most Home Runs	Game	Cardinals	4	5/1 at Amarillo
Most Home Runs	Game	Opponents	6*	Multiple, most recent 6/20 at Corpus Christi

		TEAM PIT	CHING	ĝ
Most Strikeouts	Game	Cardinals	16	6/11 vs. Midland
Most Strikeouts	Game	Opponents	15*	Multiple, most recent 8/6 at Tulsa
Fewest Strikeouts	Game	Cardinals	2	8/25 at Midland
Fewest Strikeouts	Game	Opponents	3	8/9 vs. Arkansas
Most Walks	Game	Cardinals	12	8/13 at Tulsa
Most Walks	Game	Opponents	9*	Multiple, 6/4 at Tulsa
Fewest Walks	Game	Cardinals	0*	Multiple, most recent 8/28 vs. Frisco
Fewest Walks	Game	Opponents	0*	Multiple, most recent 9/2 vs. Midland
Fewest Hits Allowed	Game	Cardinals	3*	Multiple, most recent 6/30 vs. NWA

	TEA	M MISCEL	LANEOUS
Largest Crowd	Home	7,490	6/1 vs. NW Arkansas
Largest Crowd	Road	9,542	7/4 at Arkansas
Longest Game	Innings	11*	Multiple, most recent 7/12 vs. Arkansas
Longest Game	Time (Overall)	4:14	6/22 at Corpus Christi
Longest Game	Time (9-inning)	3:42	8/13 at Tulsa
Largest Margin of Victory		11 (12-1)	7/24 vs. Amarillo
Largest Defeat		11 (11-0)	4/16 vs. Tulsa
Most Left on Base		12	7/10 vs. Tulsa
Most Errors Defensively		3*	Multipe, most recent 7/16 at Amarillo
Longest Winning Streak		5*	Multiple, most recent 6/13-17
Longest Losing Streak		8	5/17-24

		INDI	VIDUAL BAITIN	G .
Longest Hitting Streak	Games	13	Rayder Ascanio	7/12-8/5
Most Runs	Game	4	Kramer Robertson	4/11 vs. NW Arkansas
Most Hits	Game	4	Rayder Ascanio	8/29 vs. Frisco
Most Doubles	Game	3	Zach Kirtley	6/9 at NW Arkansas
Most Triples	Game	1*	Multiple	
Most Home Runs	Game	2*	Multiple	Most recent, Dylan Carlson, 8/11 vs. Arkansas
Most RBIs	Game	4*	Multiple	Most recent, Yariel Gonzalez, 7/7 at Arkansas
Most Stolen Bases	Game	2*	Multiple	Most recent, Kramer Robertson, 6/4 at Tulsa

		INDIV	IDUAL PITCHIN	G
Most Strikeouts	Starter	11*	Multiple	Most recent, Evan Kruczysnki, 8/10 vs. Arkansas
Most Walks	Starter	7	Johan Oviedo	8/17 vs. Arkansas
Most Innings Pitched	Starter	8.0	Multiple	Most recent, Tommy Parsons, 7/24 vs. Amarillo
Most Innings Pitched	Reliever	4.0	Multiple	Most recent, Patrick Dayton, 9/1 vs. Midland

^{*}Occured more than once - most recent time listed

Bold - Indicates Franchise Record *Italics- Indicates Tied Franchise Record*



2019 Cardinals vs. Opponents

	TE)	(AS I	.EAC	UE	NOR	ТН			
	но	ME	RO	ΑD	TOT	ALS	S	ERIE	S
	W	L	W	L	W	L	W	L	Т
Arkansas	9	5	3	9	12	14	3	3	1
Tulsa	6	6	3	13	9	19	3	6	0
NW Arkansas	11	4	2	13	13	17	3	5	0
TOTALS	26	15	8	35	34	50	9	14	1

TEXAS LEAGUE SOUTH									
	HOME		OME ROAD		TOTALS		SERIES		
	W	L	W	L		L	W	L	Т
Amarillo	3	4	3	3	6	7	1	2	1
Corpus Christi	5	2	4	4	9	6	2	1	1
Frisco	3	5	5	2	8	7	2	1	1
Midland	2	5	1	5	3	10	1	3	0
TOTALS	13	16	13	14	26	30	6	7	3

2019 Cardinals Record When

At Home	39-31
On the Road	21-49
Day Games	4-15
Night Games	
8	
One-Run Games	16-21
Scoring 4+ Runs	48-30
Scoring 3 or Less	
S	
Cards Score First	41-26
Opp Score First	19-54
Out-Hit Opponents	
Out-Hit By Opp	
Hits Even	
When Hit HR	45-42
Solo HRs	78
2-R HRs	
3-R HRs	
Grand Slams	
Lead after 7	50-7
Tied After 7	
Trail After 7	
Lead after 8	46-6
Tied After 8	
Trail After 8	3-62
First Game of Series	17-23
Last Game of Series	
First Game of Homestand	
Last Game of Homestand	
First Game of Road Trip	4-8
Last Game of Road Trip	
After Cahadulad Off Day	

Committing an error
Weather Postponed Games1-1 Doubleheader2-2
By Day
Monday7-10
Tuesday6-12
Wednesday7-10
Thursday
Friday6-17
Saturday
Sulluay13-8
By Month
April8-17
May14-15
June12-14
July16-12
August10-20
September0-2
By Series
Won15
Lost21
Split4
Swept Opponent3
Swept by Opponent8



2019 Texas League Fielding Leaders

	FIRST BASE			SECOND BASE	
Leader	Profar, Juremi	FRI .996	Leader	Cowan, Jordan	ARK .995
Games	White, Evan	ARK 88	Games	Cowan, Jordan	ARK 113
TC	White, Evan	ARK 679	TC	Mondou, Nate	MID 496
PO	White, Evan	ARK 644	PO	Mondou, Nate	MID 193
Assists	Zunica, Brad	AMA 35	Assists	Mondou, Nate	MID 298
Errors	Zunica, Brad	AMA 9	Errors	Estevez, Omar	TUL 10
DP	White, Evan	ARK 57	DP	Mondou, Nate	MID 68
	THIRD BASE			SHORTSTOP	
Leader	THIRD BASE Rivera, Emmanuel	NWA .928	Leader	SHORTSTOP Walton, Donnie	ARK .990
Leader Games		NWA .928 NWA 117	Leader Games		ARK .990 NWA 117
	Rivera, Emmanuel			Walton, Donnie	
Games	Rivera, Emmanuel Rivera, Emmanuel	NWA 117	Games	Walton, Donnie Merrell, Kevin	NWA 117
Games TC	Rivera, Emmanuel Rivera, Emmanuel Rivera, Emmanuel	NWA 117 NWA 277	Games TC	Walton, Donnie Merrell, Kevin Merrell, Kevin Merrell, Kevin Merrell, Kevin	NWA 117 NWA 477
Games TC PO	Rivera, Emmanuel Rivera, Emmanuel Rivera, Emmanuel Rivera, Emmanuel	NWA 117 NWA 277 NWA 72	Games TC PO	Walton, Donnie Merrell, Kevin Merrell, Kevin Merrell, Kevin	NWA 117 NWA 477 NWA 170

Rivera, Emmanuel	NWA	
OUTFIELD		
Olivares, Edward	AMA	.975
Olivares, Edward	AMA	105
Olivares, Edward	AMA	198
Carlson (SPR)/Dawson (CC)		184
Davis, Brendon	FRI	12
Mieses, Johan	SPR	10
Davis (FRI)/2 others tied		3
	Rivera, Emmanuel OUTFIELD Olivares, Edward Olivares, Edward Olivares, Edward Carlson (SPR)/Dawson (CC) Davis, Brendon	Rivera, Emmanuel OUTFIELD Olivares, Edward AMA Olivares, Edward AMA Carlson (SPR)/Dawson (CC) Davis, Brendon FRI Mieses, Johan SPR

	PITCHER		
Leader	Milburn, Matt	MID	1.000
Games	Patterson, Jacob	SPR	51
TC	Garabito, Gerson	NWA	33
PO	Garabito (NWA)/Naile (MID)		13
Assists	Singer, Brady	NWA	20
Errors	Greene, Conner	NWA	6
DP	Garabito, Gerson	NWA	4

Errors DP	Featherston, Taylor Merrell, Kevin	NWA NWA	
	CATCHER		
Leader Games TC PO Assists Errors DP	O'Keefe, Brian Robinson, Chuckie Robinson, Chuckie Robinson, Chuckie Torrens, Luis Theroux, Collin Sanchez (FRI)/2 others tied	SPR CC CC CC AMA MID	.996 88 976 898 90 8

	. ,,			
CAUGHT STEA	LING/S	B AGAIN	IST EFF	ICIENCY
TEAM	CS	SB	ATT	PCT
Midland	60	89	149	.403
Amarillo	60	97	157	.382
NW Arkansas	42	86	128	.328
Corpus Christi	44	102	146	.301
Springfield	45	108	153	.294
Tulsa	51	138	189	.270
Frisco	38	124	162	.235
Arkansas	40	142	182	.220

2019 Texas League Team Fielding Statistics

TEAM	PCT	G	PO	Α	E	TC	DP	PB
Arkansas Travelers	.985	138	3652	1172	75	4899	105	17
Springfield Cardinals	.985	140	3677	1169	76	4922	109	12
Midland RockHounds	.982	139	3682	1378	93	5153	134	12
Frisco RoughRiders	.982	139	3661	1249	92	5002	129	15
Amarillo Sod Poodles	.982	138	3649	1257	92	4998	99	12
Corpus Christi Hooks	.980	139	3690	1044	95	4829	85	22
Tulsa Drillers	.973	139	3644	1113	131	4888	89	15
Northwest Arkansas Naturals	.970	139	3595	1300	151	5046	136	13

CARDINALS TRIPLE PLAYS								
Date	Opponent	Score	Inning	Positions				
June 13, 2012	Arkansas	L, 1-6	5	SS-2B-C-2B				
July 24, 2016	at NW Arkansas	L, 0-2	4	3B-2B-1B				
April 30, 2018	Arkansas	W, 8-4	9	2B-SS-1B-P-3B				
July 1, 2018	Midland	W, 4-1	6	3B-2B-1B				



2019 Texas League Batting Leaders	2019 Texas	Leaaue Batt	ina Leaders
-----------------------------------	------------	-------------	-------------

	BATTING AVERAGE			AT-BATS			HOME RUNS	
.313	Ivan Castillo	AMA	507	Owen Miller	AMA	23	Cody Thomas	TUL
.306	Abraham Toro	CC	500	Andretty Cordero	FRI	21	Dylan Carlson	SPR
.301	Cristian Santana	TUL	496	Emmanuel Rivera	NWA	18	Gabriel Cancel	NWA
.300	Luis Torrens	AMA	488	Edward Olivares	AMA	18	Edward Olivares	AMA
.300	Donnie Walton	ARK	480	Donnie Walton	ARK	18	Evan White	ARK

	RBI			STOLEN BASES			HITS				
82	Andretty Cordero	FRI	53	Khalil Lee	NWA	147	Owen Miller	AMA			
77	Edward Olivares	AMA	50	Nick Heath	NWA	144	Donnie Walton	ARK			
76	Cody Thomas	TUL	35	Edward Olivares	AMA	138	Edward Olivares	AMA			
72	Edwin Diaz	MID	33	Dairon Blanco	NWA	135	Ivan Castillo	AMA			
70	Abraham Toro	CC	30	D.J. Burt	NWA	135	Andretty Cordero	FRI			

	DOUBLES			ON-BASE PERCENTAGE	Ε		SLUGGING PERCENTAGE				
36	Edwin Diaz	MID	.393	Abraham Toro	CC	.518	Dylan Carlson	SPR			
30	Gabriel Cancel	NWA	.390	Donnie Walton	ARK	.513	Abraham Toro	CC			
30	Ivan Castillo	AMA	.380	Chase Calabuig	MID	.500	Luis Torrens	AMA			
28	Owen Miller	AMA	.373	Luis Torrens	AMA	.488	Evan White	ARK			
26	Mike White	MID	.364	Dylan Carlson	SPR	.461	Ivan Castillo	AMA			

	EXTRA-BASE HITS			RUNS SCORED			TRIPLES	
57	Edwin Diaz	MID	85	Edward Olivares	AMA	13	Dairon Blanco	NWA
51	Dylan Carlson	SPR	81	Dylan Carlson	SPR	11	Luis Barrera	MID
48	Gabriel Cancel	NWA	77	Cody Thomas	TUL	8	Osvaldo Duarte	CC
46	Cody Thomas	TUL	76	Owen Miller	AMA	8	Kevin Merrell	NWA
45	Edward Olivares	AMA	74	Khalil Lee	NWA	8	Stephen Wrenn	CC

	TOTAL BASES			STRIKEOUTS		BASES ON BALLS					
221	Edward Olivares	AMA	178	Collin Theroux	MID	65	Khalil Lee	NWA			
218	Owen Miller	AMA	154	Khalil Lee	NWA	63	Chase Calabuig	MID			
216	Dylan Carlson	SPR	153	Edwin Diaz	MID	63	Donnie Walton	ARK			
210	Cody Thomas	TUL	152	Kyle Lewis	ARK	58	Nate Mondou	MID			
205	Donnie Walton	ARK	152	Dom Thompson-Williams	ARK	56	Kyle Lewis	ARK			

218	Owen Miller	AMA	154	Khalil Lee	NWA	63	Chase Calabuig	MID
216	Dylan Carlson	SPR	153	Edwin Diaz	MID	63	Donnie Walton	ARK
210	Cody Thomas	TUL	152	Kyle Lewis	ARK	58	Nate Mondou	MID
205	Donnie Walton	ARK	152	Dom Thompson-Williams	ARK	56	Kyle Lewis	ARK
	SACRIFICE HITS			SACRIFICE FLIES			HIT BY PITCH	
11	Angelo Castellano	NWA	7	Carlson (SPR)/3 others tied		20	Seth Beer	CC

11	3 · · · · · · · · · · ·			Carlson (SPR)/3 others tied	20	Seth Beer	CC
	INTENTIONAL BASE ON BAL	.LS		CAUGHT STEALING	GR	OUNDED INTO DOUBLE F	PLAY
6	Seth Beer	CC	13	Blanco (NWA)/Walton (ARK)	22	Andretty Cordero	FRI

2019 Texas League Team Batting Statistics

TEAM	AVG	G	AB	R	н	2B	3B	ш	RBI	ВВ	SO	SB	CC	CIDD	CLC	OBP
	AVG	<u> </u>	AD	ĸ	п	ZD	JD	HR	KDI	DD	30	30	<u>L3</u>	GIDP	<u> SLU</u>	UDP
Tulsa Drillers	.263	139	4647	664	1220	186	24	169	626	471	1288	66	33	86	.422	.335
Amarillo Sod Poodles	.262	138	4649	664	1220	229	22	139	613	440	1128	119	48	107	.411	.331
Frisco RoughRiders	.250	139	4620	600	1154	196	20	98	559	443	1101	70	41	106	.365	.322
Arkansas Travelers	.248	138	4626	573	1149	195	24	114	520	463	1330	100	40	79	.375	.322
Corpus Christi Hooks	.248	139	4689	671	1161	212	39	163	622	490	1351	123	51	86	.414	.331
Midland RockHounds	.245	139	4643	621	1136	211	47	91	574	545	1356	105	53	79	.369	.330
NW Arkansas Naturals	.243	138	4498	533	1094	177	35	85	486	378	1293	218	71	78	.355	.309
Springfield Cardinals	.237	140	4642	609	1101	203	17	140	558	449	1189	85	43	85	.379	.313

NWA

	21)19 T	exas	League Pitcl	hing l	Lead	lers	
	EARNED RUN AVERAGE			WINS			SAVES	
3.21	Angel Rondon	SPR	9	Justin Dunn	ARK	15	Art Warren	ARK
3.25	Brian Howard	MID	8	Luke Bachar	AMA	14	David Bednar	AMA
3.43	Kyle Friedrichs	MID	8	Blake Bass	FRI	11	Emmanuel Clase	FRI
3.55	Justin Dunn	ARK	8	Ronald Bolanos	AMA	10	Tyler Zuber	NWA
3.77	Gerson Garabito	NWA	8	5 others tied		9	Jones (SPR)/1 other tied	
	GAMES			GAMES STARTED			SHUTOUTS	
51	Jacob Patterson	SPR	27	Ricardo Sanchez	ARK	1	Nabil Crismatt	ARK
44	David Bednar	AMA	26	Gerson Garabito	NWA			
43	John Gorman	MID	25	Justin Dunn	ARK			
43	Franco Terrero	NWA	25	Matt Milburn	MID			
43	2 others tied		23	Oviedo (SPR)/1 other tie	d			
	STRIKEOUTS			WALKS			HOME RUNS ALLOWED	
158	Justin Dunn	ARK	64	Johan Oviedo	SPR	26	Tommy Parsons	SPR
158 135	Justin Dunn Ricardo Sanchez	ARK ARK	64 60	Johan Oviedo Gerson Garabito	SPR NWA	26 20	Tommy Parsons Kyle Lloyd	SPR AMA
							•	
135	Ricardo Sanchez	ARK	60	Gerson Garabito	NWA	20	Kyle Lloyd	AMA
135 129	Ricardo Sanchez Jesse Scholtens	ARK AMA	60 58	Gerson Garabito Lake Bachar	NWA AMA	20 18	Kyle Lloyd Lake Bachar	AMA AMA
135 129 128	Ricardo Sanchez Jesse Scholtens Johan Oviedo	ARK AMA SPR	60 58 54	Gerson Garabito Lake Bachar J.B. Bukauskas	NWA AMA CC	20 18 18	Kyle Lloyd Lake Bachar Evan Kruczynski	AMA AMA SPR
135 129 128	Ricardo Sanchez Jesse Scholtens Johan Oviedo Lake Bachar	ARK AMA SPR	60 58 54	Gerson Garabito Lake Bachar J.B. Bukauskas Yohan Ramirez	NWA AMA CC	20 18 18	Kyle Lloyd Lake Bachar Evan Kruczynski Matt Milburn	AMA AMA SPR
135 129 128 126	Ricardo Sanchez Jesse Scholtens Johan Oviedo Lake Bachar	ARK AMA SPR AMA	60 58 54 52	Gerson Garabito Lake Bachar J.B. Bukauskas Yohan Ramirez WHIP	NWA AMA CC CC	20 18 18 18	Kyle Lloyd Lake Bachar Evan Kruczynski Matt Milburn AVG	AMA AMA SPR MID
135 129 128 126	Ricardo Sanchez Jesse Scholtens Johan Oviedo Lake Bachar INNINGS PITCHED Matt Milburn	ARK AMA SPR AMA	60 58 54 52 1.19	Gerson Garabito Lake Bachar J.B. Bukauskas Yohan Ramirez WHIP Justin Dunn	NWA AMA CC CC	20 18 18 18	Kyle Lloyd Lake Bachar Evan Kruczynski Matt Milburn AVG Angel Rondon	AMA AMA SPR MID
135 129 128 126 150.2 146.0	Ricardo Sanchez Jesse Scholtens Johan Oviedo Lake Bachar INNINGS PITCHED Matt Milburn Ricardo Sanchez	ARK AMA SPR AMA MID ARK	60 58 54 52 1.19 1.23	Gerson Garabito Lake Bachar J.B. Bukauskas Yohan Ramirez WHIP Justin Dunn Angel Rondon	NWA AMA CC CC ARK SPR	20 18 18 18 18	Kyle Lloyd Lake Bachar Evan Kruczynski Matt Milburn AVG Angel Rondon Justin Dunn	AMA AMA SPR MID SPR ARK
135 129 128 126 150.2 146.0 141.0	Ricardo Sanchez Jesse Scholtens Johan Oviedo Lake Bachar INNINGS PITCHED Matt Milburn Ricardo Sanchez Gerson Garabito	ARK AMA SPR AMA MID ARK NWA	60 58 54 52 1.19 1.23 1.34	Gerson Garabito Lake Bachar J.B. Bukauskas Yohan Ramirez WHIP Justin Dunn Angel Rondon Ricardo Sanchez	NWA AMA CC CC ARK SPR ARK	20 18 18 18 .230 .236 .251	Kyle Lloyd Lake Bachar Evan Kruczynski Matt Milburn AVG Angel Rondon Justin Dunn Ofreidy Gomez	AMA AMA SPR MID SPR ARK NWA
135 129 128 126 150.2 146.0 141.0 131.2	Ricardo Sanchez Jesse Scholtens Johan Oviedo Lake Bachar INNINGS PITCHED Matt Milburn Ricardo Sanchez Gerson Garabito Justin Dunn	ARK AMA SPR AMA MID ARK NWA ARK	60 58 54 52 1.19 1.23 1.34 1.34	Gerson Garabito Lake Bachar J.B. Bukauskas Yohan Ramirez WHIP Justin Dunn Angel Rondon Ricardo Sanchez Ofreidy Gomez	NWA AMA CC CC ARK SPR ARK NWA	20 18 18 18 .230 .236 .251 .259	Kyle Lloyd Lake Bachar Evan Kruczynski Matt Milburn AVG Angel Rondon Justin Dunn Ofreidy Gomez Lake Bachar	AMA AMA SPR MID SPR ARK NWA AMA
135 129 128 126 150.2 146.0 141.0 131.2	Ricardo Sanchez Jesse Scholtens Johan Oviedo Lake Bachar INNINGS PITCHED Matt Milburn Ricardo Sanchez Gerson Garabito Justin Dunn Brian Howard	ARK AMA SPR AMA MID ARK NWA ARK	60 58 54 52 1.19 1.23 1.34 1.34	Gerson Garabito Lake Bachar J.B. Bukauskas Yohan Ramirez WHIP Justin Dunn Angel Rondon Ricardo Sanchez Ofreidy Gomez Kyle Friedrichs	NWA AMA CC CC ARK SPR ARK NWA	20 18 18 18 .230 .236 .251 .259	Kyle Lloyd Lake Bachar Evan Kruczynski Matt Milburn AVG Angel Rondon Justin Dunn Ofreidy Gomez Lake Bachar Gerson Garabito	AMA AMA SPR MID SPR ARK NWA AMA

2019 Texas League Team Pitching Statistics

Emilio Ogando

Connor Jones

NWA

SPR

HIT BATTERS

Ofreidy Gomez

9

9

9

Conner Greene

Jonathan Hernandez

2 others tied

NWA

FRI

9

TEAM	W	L	ERA	G	GS	CG	SHO	S۷	IP	Н	R	ER	HR	НВ	ВВ	IBB	SO	WP	BK
Arkansas Travelers	81	57	3.09	138	138	3	11	41	1217.1	1051	468	418	90	53	318	6	1324	79	7
Tulsa Drillers	78	61	3.45	139	139	1	10	33	1214.2	1074	563	466	111	77	472	10	1240	89	3
Midland RockHounds	73	66	3.92	139	139	1	11	36	1227.1	1268	596	535	108	62	362	15	1092	72	1
NW Arkansas Naturals	57	81	3.96	138	138	2	6	30	1198.1	1199	644	527	109	92	445	11	1142	70	7
Frisco RoughRiders	68	71	4.22	139	139	0	9	35	1220.1	1115	623	572	119	71	476	11	1214	121	7
Corpus Christi Hooks	66	73	4.27	139	139	1	8	38	1230.0	1009	649	584	128	64	646	5	1453	126	4
Amarillo Sod Poodles	72	66	4.45	138	138	0	9	38	1216.1	1236	687	601	160	70	450	9	1308	115	13
Springfield Cardinals	60	80	4.79	140	140	0	5	35	1225.2	1283	705	652	174	56	510	19	1263	89	11





Springfield Cardinals Opening Day Lineups & Results

APRIL 7, 2005 Loss to ARK 6-5

LF Shaun Bovd CF Reid Gorecki

3B Travis Hanson

DH Papo Bolivar Gabe Johnson

1B Andy Schutzenhofer

RF Tyler Minges

2B Matt DeMardo SS Milko Jaramillo

Jeremy Cook

APRIL 9, 2009 Beat FRI 16-4

CF James Rapoport SS Donovan Solano

3B Brett Wallace

Tony Cruz

LF Daryl Jones 2B Daniel Descalso

RF Andrew Brown **DH Tyler Henley**

1B Brandon Buckman

Kyle Mura

APRIL 4, 2013 Loss to CC 3-2

LF Mike O'Neill

SS Jake Lemmerman 3B Ruben Gotay

1B Xavier Scruggs

DH Chris Swauger RF Adam Melker

CF Tommy Pham

Audry Perez

Starlin Rodriguez

Richard Castillo

APRIL 6, 2017 APRIL 5, 2018 Beat FRI 9-7

RF Adolis Garcia 2B Fliezer Alvarez

LF Nick Martini 3B Bruce Caldwell

DH Jacob Wilson

1B Casey Grayson

SS Alex Mejia

Luis Cruz

CF Oscar Mercado Jack Flaherty

APRIL 6, 2006 Loss to ARK 5-4

SS Mike McCov CF Reid Gorecki

RF Nick Stavinoa 3B Rico Washington

DH Brian Martin

LF Cody Hearther

2B Jarrett Hoffpauir 1B Matt Dryer

Iker Franco Jordan Pals

APRIL 8, 2010 Lost of FRI 3-1

CF Adron Chambers 2B Colt Sedbrook

Steven Hill 3B Andrew Brown

LF Daryl Jones 1B Curt Smith

DH Charlie Cutler SS Pete Kozma

RF James Rapoport Shaun Garceau

APRIL 3, 2014 Loss to San Antonio 7-4

LF Mike O'Neill Rafael Ortega

James Ramsey Jonathan Rodriguez

3B Patrick Wisdom

2B Greg Miclat SS Matt Williams

C Travis Tartamella Kurt Heyer

APRIL 5, 2007 Lost to MID 7-1

LF Jon Jav RF Reid Gorecki

CF Colby Rasmus 3B Juan Richardson

1B Joe Mather

DH Rico Washington

SS Tyler Greene **Bryan Anderson** 2B Jarrett Hoffpauir

Cory Rauschenberg

APRIL 7, 2011 Lost to FRI 6-2

CF Tommy Pham SS Ryan Jackson

1B Matt Adams

DH Steven Hill LF Aaron Luna

3B Niko Vasquez RF Alex Castellanos

Nick Derba

2B. Jose Garcia Scott Schneider

APRIL 9, 2015 Loss to CC 9-4

CF Charlie Tilson SS Aledmys Diaz

2B Jacob Wilson **DH David Washington**

Johnathan Rodriguez Brevvic Valera

LF Anthony Garcia 3B Patrick Wisdom

Michael Ohlman

Nick Petree

APRIL 4, 2019 Loss to NWA 5-1

CF Scott Hurst RF Dylan Carlson

3B Elehuris Montero

LF Conner Capel

1B Stefan Trosclair

SS Kramer Robertson

2B Irving Lopez Anthony Shew

APRIL 3, 2008 Loss to FRI 6-3

CF Jon Jav 2B Jose Martinez

DH Cody Haerther 3B Allen Craig

Brvan Anderson RF Luke Gorsett

1B Mark Hamilton SS Tyler Greene

LF Shane Robinson

P.J. Walters

APRIL 5, 2012 Lost to FRI 1-0

SS Jose Garcia 2B Kolten Wong

CF Oscar Taveras

1B Xavier Scruggs DH Tommy Pham

RF Adam Melker

3B Niko Vasquez Audry Perez LF Jake Shafer

Scott Gorgen

APRIL 7, 2016 Beat San Antonio 3-1

CF Harrison Bader

SS Brevvic Valera 3B Paul DeJong

1B Luke Voit

RF David Washington

Carson Kelly 2B Bruce Caldwell

C.J. McElroy, Jr.

Mike Mayers

APRIL 9, 2020

SEASON CANCELLED **DUE TO COVID-19 PANDEMIC**

Loss to MID 6-5

2B Tommy Edman 3B Darren Seferina

C **Andrew Knizner**

1B John Nogowski

SS Edmundo Sosa

CF Lane Thomas RF Granden Goetzman

Jake Woodford

DH Victor Roache Thomas Spitz

DH Brian O'Keefe

Jose Godov

DOUBLE-A CENT



Last Time It Happened

Cardinals Pinch-Hit Home Run

5/11/19: Johan Mieses (vs. NW Arkansas, off Andres Sotillet)

Cardinals Back-to-Back Home Runs

8/11/19: Irving Lopez, Dylan Carlson (vs. Arkansas, off Joey Gerber)

Opponent Back-to-Back Home Runs

8/25/19: Nate Mondou, Edwin Diaz (Midland, at Security Bank Ballpark, off Tommy Parsons)

Multiple Home Runs by Cardinal in One Game 8/11/19: Dylan Carlson, 2 (vs. Arkansas)

3 Consecutive Home Runs by Cardinals

7/25/05: Travis Hanson, Aaron Herr, Juan Diaz (vs. Arkansas, 8th inning, off Mark O'Sullivan)

Cardinal Leadoff Home Run

7/17/19: Dylan Carlson (at Amarillo, off Nick Margevicius)

Opponent Leadoff Home Run

8/6/19: Drew Avans (Tulsa, off Angel Rondon, ONEOK Field)

Grand Slam by Cardinal

7/2/19: Rayder Ascanio (vs. Tulsa, 4th inning, off Justin De Fratus)

Grand Slam by Opponent

5/15/19: Aaron Knapp (Arkansas, 3rd inning, off Harold Arauz, Hammons Field)

Cardinal Walk-Off Home Run

7/12/19: Yariel Gonzalez (vs. Arkansas, 11th inning, off Wyatt Mills)

Opponent Walk-Off Home Run

8/14/19: Cody Thomas (Tulsa, 9th inning, off Mitchell Osnowitz, ONEOK Field)

Cardinal Cycle

8/28/11, at Arkansas: Eric Duncan (4-for-5, 2B, HR, 3B, 1B)

5 Hits by Cardinal

6/2/18, vs. San Antonio: Stefan Trosclair (5-for-5, 1

4 Steals in Game by Cardinal

7/5/11: Jose Garcia (at Midland)

Home Run by Cardinal Pitcher

6/9/11: Michael Blazek (vs. Tulsa, 4th inning, off Josh Sullivan)

Opponent Home Run by Pitcher

5/21/10: Bruce Billings (at Tulsa, 5th inning, off David Kopp)

Longest Winning Streak

6/9-6/17/07: 8 games

Longest Losing Streak

7/20-7/28/09, 4/21/12-4/30/12: 10 games

10 Strikeouts by Cardinal Pitcher

8/10/19: Evan Kruczynski (11, vs. Arkansas)

Consecutive Wins by Cardinal Starting Pitcher

9 games: Brian Broderick (7/17/10-9/4/10), Trey Hearne (5/13/09-7/12/09)

Complete Game by Cardinal Pitcher

6/7/17, at NW Arkansas: Dakota Hudson (7 IP, 2 R, 6 H, 2 K, 2BB, 91 Pitches)

Cardinal Position Player Pitched

5/4/19: Jose Godoy (at Frisco, 8th inning)

Consecutive Saves by a Cardinal

4/10/07-7/27/07: Chris Perez, 27

Shutout by Cardinal Pitcher

5/26/17, at San Antonio: Matt Pearce (9 IP, 4 H, 6 K, 0 BB, 107 Pitches)

No-Hitter by Opponent

5/10/12, at NW Arkansas: Greg Holland 1.0 IP, Chris Dwyer 6.2 IP, Brendan Lafferty 0.1 IP, Kendall Volz 1.0 IP (Loss, 2-0)

Combined Cardinal Shutout

7/7/19, at Arkansas: Tommy Parsons 7.0 IP, Mitchell Osnowitz 2.0 IP (Win, 4-0)



	Оргп	igiicia	our umuis i mata
OFFENSIVE FIRSTS			
Hit	Shaun Boyd	4/7/05	Led off game with a double at ARK
Run	Shaun Boyd	4/7/05	Scored on Hanson's HR three batters into game at ARK
Home Run	Travis Harrison	4/7/05	2-run HR just three batters into game at ARK
RBI	Travis Harrison	4/7/05	2-run HR in the 1st inning at ARK
Single	Milko Jaramillo	4/7/05	RBI single in the 5th inning at ARK
Double	Shaun Boyd	4/7/05	Led off game at ARK
Triple	Travis Harrison	4/12/05	RBI triple in the 4th inning vs TUL
Leadoff HR	Kevin Estrada	5/9/05	Top of the 1st inning at SAN
Walk-Off HR	Tyler Minges	4/28/05	Bottom of the 9th inning in 2-1 victory vs CC
Grand Slam	Tyler Minges	4/18/05	Off Ambiorix Burgos in 8th inning at Wichita
Multi-Homer Game	Tyler Minges	4/10/05	Two HRs at Wichita
Three-Homer Game	e Mark Hamilton	9/7/07	Three in game three of TLDS at TUL
Stolen Base	Shaun Boyd	4/13/05	Stole 2nd base in the 1st inning at TUL
SB Attempt	Kevin Estrada	4/7/05	Caught stealing 2nd in 9th at ARK
Pitcher With a Hit	Buddy Blair	4/14/05	Infield single in 4th inning vs TUL
Pitcher with a HR	Jordan Pals	5/6/05	2-run HR in 2nd inning at CC
Five-Hit Game	Juan Lucena	5/17/07	at TUL
Cycle	Domnit Bolivar	6/10/11	4-5, 4 RBI, Double, HR, Double Play, Single, Tripple
FIRST PITCHER TO	RECORD A		
Win	Randy Leek	4/12/05	2-1 victory vs. TUL
Loss	Nate Cotton	4/7/05	6-5 loss at ARK
Save	Josh Kinney	4/12/05	2-1 victory vs TUL
Strikeout	Jeremy Cook	4/7/05	Struck out Erick Aybar in 3rd inning at ARK
Walk	Jeremy Cook	4/7/05	Walked Reggie Willits to lead off 1st inning at ARK
Complete Game	Randy Leek	5/29/05	7-inning 3-0 win in game onf of DH at FRI
CG Shutout	Randy Leek	5/29/05	7-inning 3-0 win in game onf of DH at FRI
CG 9-Inn. Shutout	Randy Leek	8/14/05	6-0 win vs. FRI
TEAM FIRSTS			
Win	4/12/05		ry vs TUL
Loss	4/7/05	6-5 loss a	at ARK
Series Sweep	6/3/05-6/5/05	U	sweep vs FRI
Series Swept	4/7/05-4/10/05		sweep at ARK
Extra Inning Game			n 10 innings vs. TUL
Extra Inning Win	5/1/05		n 10 innings vs CC
Doubleheader	5/29/05		n Game 1, 6-5 11-inning loss in Game 2 at FRI
Playoff Win	9/5/07		n Game 1 of TLDS vs TUL
Playoff Series Win	9/7/07		ated 3-0 sweep of TUL in TLDS
Playoff Loss	9/11/07		n Game 1 of TLCS at SA
Playoff Series Loss			S 3-1 vs SA
Texas Leage Champ	9/15/12	3-1 serie	s win over Frisco in TLCS (W, W, L, W)

Bruce Caldwell

Cody Haerther

Anthony Garcia

Daryl Jones

Juan Richardson





Spri	nafie	ld Card	linals A	<i>\II-Time</i>	Battina	Leaders

Snring	fiold	Cardinals All-Tin	io Rat	+i
BATTING AVERAGE (MIN.		RUNS BATTED IN		11
Shane Robinson	.361	Xavier Scruggs	193	S
Daniel Descalso	.326	Steven Hill	185	J
Tyler Minges	.324	Chris Swauger	181	C
Oscar Taveras	.321	Bruce Caldwell	156	J
Alex Castellanos	.319	Juan Richardson	156	В
Andrew Knizner	.317	Jonathan Rodriguez	152	X
Bryan Anderson	.313	Andrew Brown	143	Α
Jermaine Curtis	.308	Anthony Garcia	139	Р
Rico Washington	.306	Jacob Wilson	126	4
3 others tied	.305	Cody Haerther	122	
GAMES		RUNS		
Chris Swauger	332	Daryl Jones	162	D
Jonathan Rodriguez	319	Steven Hill	157	C
Xavier Scruggs	296	Mike O'Neill	157	Т
Daryl Jones	284	Jonathan Rodriguez	153	J
Bruce Caldwell	272	Xavier Scruggs	147	C
Steven Hill	270	Chris Swauger	147	Р
Mike O'Neill	260	Andrew Brown	141	В
Jose Garcia	245	Juan Richardson	136	Α
Pete Kozma	245	Bruce Caldwell	134	C
Patrick Wisdom	242	James Rapoport	130	C
AT-BATS	1 100	HOME RUNS		
Jonathan Rodriguez	1,162	Xavier Scruggs	59	C
Chris Swauger	1,158	Steven Hill	57	J
Steven Hill	1,055 1,014	Andrew Brown Chris Swauger	47 38	C
Daryl Jones Xavier Scruggs	1,014	Juan Richardson	35	N
Bruce Caldwell	956	Jacob Wilson	35	K
Mike O'Neill	944	Bruce Caldwell	34	r J
Pete Kozma	910	Matt Adams	32	C
Juan Richardson	874	Jonathan Rodriguez	32	N
Andrew Brown	871	2 others tied	29	R
HITS		WALKS		
Chris Swauger	326	Mike O'Neill	157	
Jonathan Rodriguez	310	Jonathan Rodriguez	152	
Steven Hill	299	Xavier Scruggs	150	
Mike O'Neill	288	Bruce Caldwell	138	
Daryl Jones	267	Daryl Jones	122	
Juan Richardson	263	James Rapoport	108	
Bruce Caldwell	244	Andrew Brown	102	
Xavier Scruggs	244	Pete Kozma	98	
Andrew Brown	242	Anthony Garcia	96	
Cody Haerther	236	Juan Richardson	93	
TOTAL BASES	506	ON-BASE % (MIN. 100		
Steven Hill	539	Aaron Luna	.415	
Chris Swauger	498	Shane Robinson	.413	
Xavier Scruggs	481 469	Rico Washington Jermaine Curtis	.412 .409	
Jonathan Rodriguez Andrew Brown	469	Anthony Garcia	.409	
Juan Richardson	425	Matt Carpenter	.405	

431 425

402

394

380

352

ĺ	DOUBLES	
	Steven Hill	61
	Jonathan Rodriguez	57
	Cody Haether	55
	Juan Richardson	53
	Bruce Caldwell	50
	Xavier Scruggs	50
	Anthony Garcia	46
	Pete Kozma	43
	4 others tied	42

Daryl Jones	11
Charlie Tilson	10
Tommy Pham	10
James Rapoport	9
Chris Swauger	8
Patrick Wisdom	8
Brandon Yarbrough	8
Antone DeJesus	7
Casey Rowlett	7
Oscar Taveras	7
STOLEN BASES	
Charlie Tilson	48
Jose Garcia	38
Oscar Mercado	38

TRIPLES

STOLEN BASES	c
Charlie Tilson	48
Jose Garcia	38
Oscar Mercado	38
Tommy Edman	32
Mike McCoy	31
Kevin Estrada	30
James Rapoport	30
Daryl Jones	29
Mike O'Neill	29
Randy Arozarena	25
-	

Matt Carpenter

Daniel Descalso

Mike O'Neill

Tyler Minges

Randy Arozarena

.405

.404

.402

.397

.392

Springfield Cardinals All-Time Pitching Leaders

Эргп	igiiciu u	arumus An-m	IIG PILG	illig Leuuel 5	
GAMES		INNINGS PITCH	ED	GAMES STARTED)
Justin Wright	168	Jordan Pals	320.0	Jordan Pals	54
Kevin Thomas	124	Richard Castillo	273.2	Chris Lambert	46
Ronnie Shaban	109	Corey Baker	269.2	Nick Additon	45
Cory Doyne	102	Nick Additon	259.2	Richard Castillo	42
Corey Baker	101	Kyle Hald	239.0	Kyle Hald	42
Joey Donofrio	92	Jonathan Cornelius	236.1	Andrew Morales	40
Marco Gonzalez	91	Andrew Morales	234.0	Jonathan Cornelius	38
Deryk Hooker	87	Michael Blazek	233.1	Eric Haberer	37
Francisco Samuel	85	Chris Lambert	232.0	Stuart Pomeranz	36
Sam Freeman	82	Kevin Thomas	226.2	3 others tied	35
ERA (MIN. 100.	O IP)	WALKS		HITS ALLOWED	
Dakota Hudson	2.53	Chris Lambert	119	Jordan Pals	363
Cory Doyne	2.74	Michael Blazek	108	Richard Castillo	310
Lance Lynn	2.85	Eric Haberer	106	Corey Baker	280
Joey Donofrio	2.93	Corey Baker	103	Andrew Morales	264
Ryan Sherriff	2.93	Seth Blair	99	Ryan Kulik	256
Jess Todd	2.97	Scott Gorgen	94	Kyle Hald	255
Austin Gomber	3.03	Richard Castillo	92	Jonathan Cornelius	249
Angel Rondon	3.21	Nick Additon	89	Chris Lambert	247
Trey Hearne	3.22	Connor Jones	89	Nick Additon	241
Seth Maness	3.27	Kevin Thomas	88	Kevin Heyer	237
	3.21				
WINS	4-	STRIKEOUTS		RUNS ALLOWED	
Jonathan Cornelius	17	Michael Blazek	236	Jordan Pals	183
Michael Blazek	16	Corey Baker	221	Chris Lambert	164
Eric Haberer	16	Kevin Thomas	219	Corey Baker	150
Trey Hearne	16	Justin Wright	200	Richard Castillo	143
David Kopp	16	Chris Lambert	199	Ryan Kulik	141
Randy Leek	15	Jordan Pals	191	Seth Blair	136
Jordan Pals	15	Scott Gorgen	185	Michael Blazek	131
Nick Additon	15	Andrew Morales	184	Kevin Thomas	131
Richard Castillo	15	Nick Additon	183	Andrew Morales	131
Scott McGregor	15	2 others tied	177	Jonathan Cornelius	130
SAVES		LOSSES		WHIP (MIN. 100 II	P)
Keith Butler	32	Chris Lambert	19	Jess Todd	1.00
Francisco Samuel	28	Jonathan Cornelius	18	Seth Maness	1.05
Chris Perez	27	Jordan Pals	18	Chris Thomas	1.10
Mark Worrell	27	Ryan Kulik	16	Austin Gomber	1.14
Cory Doyne	25	Seth Blair	16	Randy Leek	1.18
Fernando Salas	25	Corey Baker	16	Daniel Ponce de Leon	1.22
Ronnie Shaban	22	Richard Castillo	15	Angel Rondon	1.23
Eduardo Sanchez	21	4 others tied	14	Thomas Lee	1.24
Joey Donofrio	17			Brian Broderick	1.24
Adam Reifer	17			Matt Pearce	1.25
HOME RUNS ALL	OWED	WINNING % (MIN. 1	0 DEC.)	WILD PITCHES	
Jordan Pals	40	Seth Maness (11-3)	.786	Kevin Thomas	34
Corey Baker	36	Shelby Miller (9-3)	.750	Chris Lambert	22
Michael Blazek	36	Lane Lynn (11-4)	.733	Richard Castillo	21
Chris Lambert	35	Fernando Salas (8-3)	.727	Sandy Alcantara	20
Nick Additon	35	Trey Hearne (16-7)	.696	Seth Blair	19
Richard Castillo	30	Dakota Hudson (9-4)	.692	Connor Jones	18
Randy Leek	29	Randy Leek (15-7)	.682	Francisco Samuel	17
Andrew Morales	29	Thomas Lee (8-4)	.667	5 others tied	16
Jonathan Cornelius	28	Scott McGregor (15-8)	.652		
2 other tied	27	David Kopp (16-10)	.615		
2 3 11 11 11 11 11 11 11 11 11 11 11 11 1	21	2414 (10pp (10 10)	.010		



Springfield Cardinals Single-Season Top 10 (Batting)

Springfie	ld Gar	dinals Single-Sea	son '	Top 10 (Batting)	
BATTING AVERAGE (MIN	300 AB)	RUNS BATTED IN		DOUBLES	
Tyler Minges (2005)	.324	Matt Adams (2011)	101	Colby Rasmus (2007)	37
Oscar Taveras (2012)	.321	Travis Hanson (2005)	97	Oscar Taveras (2012)	37
Mike O'Neill (2013)	.320	Oscar Taveras (2012)	94	Tyler Minges (2005)	34
Alex Castellanos (2011)	.319	Xavier Scruggs (2012)	91	Juan Richardson (2006)	31
Jose Garcia (2011)	.318	Ruben Gotay (2013)	89	Ryan Jackson (2011)	34
Matt Carpenter (2010)	.316	Steven Hill (2010)	86	Tyler Henley (2009)	31
Jermaine Curtis (2012)	.313	Allen Craig (2008)	85	Ruben Gotay (2013)	31
Juan Richardson (2006)	.311	Aaron Herr (2005)	81	Allen Craig (2008)	30
Jon Jay (2008)	.306	Xavier Scruggs (2013)	81	Travis Hanson (2005)	29
Tommy Edman (2018)	.299	Juan Richardson (2006, '07)	78	Paul DeJong (2016)	29
GAMES		RUNS		TRIPLES	
Travis Hanson (2005)	137	Tyler Minges (2005)	98	Charlie Tilson (2015)	9
Ryan Jackson (2011)	135	Colby Rasmus (2007)	93	Brandon Yarbrough (2008)	8
Charlie Tilson (2015)	134	Charlie Tilson (2015)	85	Oscar Taveras (2012)	7
Luke Voit (2016)	134	Allen Craig (2008)	84	Tyler Minges (2005)	6
Ruben Gotay (2013)	133	Oscar Taveras (2012)	83	James Rapoport (2009)	6
Xavier Scruggs (2013)	133	Shaun Boyd (2005)	82	Daryl Jones (2010)	6
Pete Kozma (2010)	132	Travis Hanson (2005)	82	Kolten Wong (2012)	6
Paul DeJong (2016)	132	Greg Garcia (2012)	81	Tommy Pham (2013)	6
Xavier Scruggs (2012)	130	Dylan Carlson (2019)	81	Dylan Carlson (2019)	6
3 others tied	129	Matt Adams (2011)	80	4 others tied	5
AT-BATS		HOME RUNS		STOLEN BASES	
Travis Hanson (2005)	546	Matt Adams (2011)	32	Charlie Tilson (2015)	46
Charlie Tilson (2015)	539	Colby Rasmus (2007)	29	Oscar Mercado (2017)	38
Ryan Jackson (2011)	533	Xavier Scruggs (2013)	29	Mike McCoy (2006)	30
Kolten Wong (2012)	523	Oscar Taveras (2012)	23	Tommy Edman (2018)	27
Allen Craig (2008)	506	Allen Craig (2008)	22	Kolten Wong (2012)	21
Pete Kozma (2010)	503	Andrew Brown (2010)	22	Jose Garcia (2011)	19
Shaun Boyd (2005)	502	Steven Hill (2010)	22	Kevin Estrada (2005)	18
Ruben Gotay (2013)	498	Eric Duncan (2011)	22	Colby Rasmus (2007)	18
Paul DeJong (2016)	496	Xavier Scruggs (2012)	22	Mike O'Neill (2013)	18
Jose Martinez (2008)	483	Paul DeJong (2016)	22	Dylan Carlson (2019)	18
HITS		WALKS		SLUGGING % (MIN. 300	DΔ\
Charlie Tilson (2015)	159	Xavier Scruggs (2013)	82	Oscar Taveras (2012)	.572
Travis Hanson (2005)	155	Greg Garcia (2012)	80	Matt Adams (2011)	.566
Allen Craig (2008)	154	Ruben Gotay (2013)	72	Tyler Minges (2005)	.564
Oscar Taveras (2012)	153	James Rapoport (2009)	71	Alex Castellanos (2011)	.562
Kolten Wong (2012)	150	Mike O'Neill (2013)	71	Colby Rasmus (2007)	.551
Ryan Jackson (2011)	148	Colby Rasmus (2007)	70	Steven Hill (2010)	.543
Luke Voit (2016)	143	Matt Carpenter (2010)	64	Daniel Descalso (2009)	.531
Tyler Minges (2005)	139	Aaron Luna (2010)	63	Eric Duncan (2011)	.527
Matt Adams (2011)	139	Mike McCoy (2006)	62	Andrew Brown (2010)	
Ruben Gotay (2013)	139	Jonathan Rodriguez (2014, '1		Dylan Carlson (2019)	.526 .518
TOTAL BASES	100	ON-BASE % (MIN. 300 P		EXTRA-BASE HITS	1010
Oscar Taveras (2012)	273	Mike O'Neill (2013)	.431	Colby Rasmus (2007)	69
Matt Adams (2011)	262	Aaron Luna (2010)	.426	Oscar Taveras (2012)	67
Colby Rasmus (2007)	260	Jermaine Curtis (2012)	.416	Tyler Minges (2005)	59
Travis Hanson (2005)	250	Jermaine Curtis (2012)	.414	Matt Adams (2011)	57
Allen Craig (2008)	250	Matt Carpenter (2010)	.412	Paul DeJong (2016)	53
Tyler Minges (2005)	242	Greg Garcia (2012)	.412	Travis Hanson (2005)	53 52
Luke Voit (2016)	230	Anthony Garcia (2015)	.400	Allen Craig (2008)	52 52
				Dylan Carlson (2019)	
Paul DeJong (2016) Juan Richardson (2006)	228 222	Tyler Minges (2005) Daniel Descalso (2009)	.392 .396	Steven Hill (2010)	51 50
Ryan Jackson (2011)	222	John Nogowski (2018)	.392	2 others tied	49
Nyan Jackson (2011)	221	JOHN MOROWSKI (ZOTO)	.552	Z OUICIS UCU	43



Springfield Cardinals Single-Season Top 10 (Pitching)

Springfield	Card	linals Single-Sea	son 1	Top 10 (Pitching)	
GAMES		INNINGS PITCHED		GAMES STARTED	
Fernando Salas (2008) Nick Greenwood (2011) Mark Worrell (2006) Luke Gregerson (2008) Eric Fornataro (2012) Chris Russ (2006) Matthew Scherer (2007) Cory Doyne (2006) Thomas Eager (2010) 2 others tied	60 59 57 57 57 55 55 54 54 54	Randy Leek (2005) Jordan Pals (2006) Jordan Pals (2005) Mitchell Boggs (2007) Eric Haberer (2007) Daniel Ponce de Leon (2016) Mike Parisi (2006) Nick Additon (2010) Brandon Dickson (2009) 2 others tied	185.2 160.1 159.2 152.1 152.0 151.0 150.2 150.1 147.2 144.1	Randy Leek (2005) Jordan Pals (2005, '06) Mike Parisi (2006) Nick Addition (2010) Daniel Ponce de Leon (2016) Mitchell Boggs (2007) Eric Haberer (2007) Cory Rauschenberger (2007) Andrew Morales (2015) Austin Gomber (2017)	27 27 27 27 27 26 26 26 26 26
ERA (MIN. 100.0 IP)	2.52	WALKS	72	SHUTOUTS Panely Look (2005)	2
Dakota Hudson (2017) Brian Broderick (2010) Trey Hearne (2009) Lance Lynn (2009) Jess Todd (2008) David Kopp (2010) Matt Pearce (2017) Angel Rondon (2019) Seth Maness (2012) Austin Gomber (2017)	2.53 2.77 2.82 2.92 2.97 3.05 3.11 3.21 3.27 3.34	Eric Haberer (2007) Michael Blazek (2011) Johan Oviedo (2019) Chris Lambert (2006) Mike Parisi (2006) Mitchell Boggs (2007) Daniel Ponce de Leon (2016) Anthony Ferrera (2013) Sandy Alcantara (2017) 3 others tied	72 64 64 63 63 62 56 54 54	Randy Leek (2005) Brandon Dickson (2009) Trey Hearne (2009) Brian Broderick (2010) Corey Baker (2015) Mike Mayers (2015) Matt Pearce (2017)	2 1 1 1 1 1
WINS	4.5	STRIKEOUTS	4.40	COMPLETE GAMES	
Randy Leek (2005) Eric Haberer (2007) Trey Hearne (2009) David Kopp (2010) Mitchell Boggs (2007) Cory Rauschenberger (2007) Lance Lynn (2009) Brian Broderick (2010) Michael Blazek (2011) 3 others tied SAVES Mark Worrell (2006) Chris Perez (2007) Fernando Salas (2008) Keith Butler (2012) Francisco Samuel (2009) Cory Doyne (2005) Adam Reifer (2010) Joey Donofrio (2014) Josh Lucas (2016) 2 others tied	15 13 12 12 11 11 11 11 11 11 27 27 25 25 22 19 17 16 16 11	Austin Gomber (2017) Michael Blazek (2011) Johan Oviedo (2019) Sam Gaviglio (2014) Tim Cooney (2013) Daniel Ponce de Leon (2016) Evan Kruczynski (2019) Mitchell Boggs (2007) Seth Blair (2013) Chris Lambert (2006) LOSSES Sam Gaviglio (2014) Jordan Pals (2005) Gary Daley (2010) Kurt Heyer (2014) Brandon Dickson (2009) Ryan Kulik (2009) Scott Schneider (2011) Tim Cooney (2013) 6 others tied	140 128 128 126 125 122 118 117 113 12 11 10 10 10 9	Randy Leek (2005) Brian Broderick (2010) Scott McGregor (2010) Trey Nielsen (2016) Matt Pearce (2017) 21 others tied WHIP (MIN. 100 IP) Jess Todd (2008) Brian Broderick (2010) Seth Maness (2012) Matt Pearce (2017) Austin Gomber (2017) Randy Leek (2005) Trey Hearne (2009) Daniel Ponce de Leon (2016) Angel Rondon (2019) Thomas Lee (2015)	3 2 2 2 2 1 1.00 1.06 1.06 1.08 1.17 1.18 1.22 1.22 1.23
Randy Leek (2005) Tommy Parsons (2019) Michael Blazek (2011) Jordan Pals (2006) Nick Additon (2010) Chris Lambert (2006) Jonathan Cornelius (2014) Corey Baker (2016) 4 others tied	29 26 25 24 22 20 19 19	Trey Hearne (2009) 80 Seth Maness (2012) 78 David Kopp (2010) .75 Shelby Miller (2011) .7 Lance Lynn (2009) .73 Kyle Hald (2014) .73 Ronnie Shaban (2016) .7 Fernando Salas (2008) .7	6 (11-2) 0 (12-3) 6 (11-3) 0 (12-4) 50 (9-3) 3 (11-4) 3 (11-4) 27 (8-3) 90 (7-3) 92 (9-4)	WILD PITCHES Sandy Alcantara (2017) Kevin Thomas (2011) Chris Lambert (2006) Jaime Garcia (2007) Josh Axelson (2005) Sam Gaviglio (2014) Jordan Swagerty (2015) Ramon Santos (2018) 6 others tied	20 18 13 13 12 12 12 12 11



Pete Kozma (2010)

Springfield Cardinals Single-Season Top 10 (Fielding)

MOST PUTOUTS		MOST ASSISTS	
Xavier Scruggs (2012)	1180	Greg Garcia (2012)	425
Xavier Scruggs (2013)	1131	Pete Kozma (2010)	420
Matt Adams (2011)	1032	Ryan Jackson (2011)	395
Jonathan Rodriguez (2015)	944	Pete Kozma (2009)	375
Juan Richardson (2006)	849	Kolten Wong (2012)	370
MOST DOUBLE PLAYS	;	BEST FIELDING % (IN	F)
Xavier Scruggs (2012)	140	Juan Richardson (2006)	.993
Kolten Wong (2012)	111	Matt Adams (2011)	.993

100

MIOST ASSISTS			
Greg Garcia (2012)	425		
Pete Kozma (2010)	420		
Ryan Jackson (2011)	395		
Pete Kozma (2009)	375		
Kolten Wong (2012)	370		
BEST FIELDING % (INF)			
Juan Richardson (2006)	.993		

MOST TOTAL CHANCE	S
Xavier Scruggs (2012)	1264
Xavier Scruggs (2013)	120
Matt Adams (2011)	1100
Jonathan Rodriguez (2015)	1016
Juan Richardson (2006)	917

Pete Kozma (2009)	97
Greg Garcia (2012)	92
FEWEST ERRORS (INF, 200-	+ TC)
Juan Richardson (2006)	6
Jonathan Rodriguez (2014)	6
Jose Martinez (2008)	7
3 others tied	8

BEST FIELDING % (INF)				
Juan Richardson (2006)	.993			
Matt Adams (2011)	.993			
Jonathan Rodriguez (2014)	.993			
Luke Voit (2016)	.991			
Jonathan Rodriguez (2015)	.990			
FEWEST ERRORS (OF, 200+ TC)				
Jon Jay (2008) 250 TC*	0*			

BEST FIELDING % (OF, 200	+ TC)
Jon Jay (2008) 250 TC*	1.000
Lane Thomas (2018) 246 TC*	1.000
Dylan Carlson (2019)	.995
James Rapoport (2009)	.982
Charlie Tilson (2015)	.979

CARDINALS SINGLE-SEASON CLUB BATTING RECORDS

0*

1

5

6

Lane Thomas (2018) 246 TC*

Dylan Carlson (2019)

Reid Gorecki (2006) 4 others tied

UANDII	IALU UIII
Highest Batting Avg.	278 (2011)
Most Games	140 (10 times)
Most At-Bats	4873 (2008)
Most Runs	740 (2011)
Most Hits	1347 (2011)
Most Singles	934 (2008)
Most Doubles	256 (2007)
Most Triples	35 (2009)
Most Home Runs	166 (2011)

Nost Grand Slams	5 (2005, 2006)
lost Pinch-Hits	93 (2005)
lost Pinch-Homers	5 (2005, 2006)
lost RBI	696 (2011)
Nost Total Bases	2143 (2011)
Nost Extra-Base Hits	438 (2011)
lighest Slugging Pct	:443 (2011)
lighest On-Base Pct.	350 (2010)
Nost Stolen Bases	131 (2013)

Most Hit By Pitch	94	(2010)
Most Walks	544	(2010)
Most Strikeouts	1189	(2015)
Fewest Strikeouts	886	(2007)
Most Sacrifices	74	(2008)
Most Sacrifice Flies	51	(2008)
Fewest GIDP	85	(2019)

CARDINALS SINGLE-SEASON CLUB PITCHING RECORDS

Most Saves	44 (2016)
Most Complete Games	6 (2010)
Most Innings	1261.2 (2008)
Most Runs Allowed	809 (2011)
Fewest Runs Allowed	
Most Earned Runs	697 (2011)
Fewest Earned Runs	495 (2017)
Most Triples	35 (2009)

Fewest Hits Allowed	.1160	(2010)
Most Hits Allowed	.1329	(2011)
ewest Walks Allowed.	380	(2013)
Most Walks Allowed	630	(2009)
Most Strikeouts	.1263	(2019)
ewest Strikeouts	876	(2007)
Most Shutouts	13	(2007)
owest ERA	3.62	(2017)

Highest ERA	5.11	(2011)
Most Wild Pitches	109	(2011)
Most HR Allowed	174	(2019)
Fewest HR Allowed	103	(2015)
Most Hit Batters	90	(2008)
Most Balks	17	(2011)
Most IBB	27	(2011)
Fewest IBB	9	(2012)

CARDINALS SINGLE-SEASON CLUB FIELDING RECORDS

Highest Fielding Pct	985 (2019)
Lowest Fielding Pct	969 (2005)
Most Putouts	3785 (2008)
Fewest Putouts	3533 (2007)
Most Assists	1643 (2012)

Fewest Assists	1169 (2019)
Most Total Chances	5510 (2012)
Fewest Total Chances.	4922 (2019)
Most Errors	171 (2005)
Fewest Errors	76 (2019)

Most Double Plays	177	(2009)
Fewest Double Plays	109	(2019)
Most Passed Balls		
Fewest Passed Balls6	(2013,	2014)

CARDINALS CLUB GENERAL RI

Most Games Won: Most Games Lost: Best Winning Pct.:	80 (2019)
Record: 77-61 Worst Winning Pct. Record: 60-80	, ,
Most Wins in a Mont June 2007 (20-8) ar July 2017 (20-10)	

Most Losses in a Month:20	
August 2006 (9-20) and	
August 2019 (10-20)	
Most Home Wins:44 (2012)	
Fewest Home Wins:31 (2011)	
Fewest Home Losses:25 (2012)	
Most Home Losses:39 (2011)	
Best Home Win Pct.: 638 (2012)	
Record: 44-25	
Worst Home Win Pct.:443 (2011)	
Record: 44-25	

ECORDS	
Most Road Wins:	38 (2008
Fewest Road Wins:	21 (2019
Most Road Losses:	49 (2019
Fewest Road Losses:	
Best Road Win Pct.:	543 (2008
Record: 38-32	
Worst Road Win Pct.:	300 (2019
Record: 21-49 Night Games Won:	70 (2008
Most Extra-Inn. Games Record: 14-6	

CARDINALS CLUB GENERAL RECORDS (CONTINUED)

Most Extra-Inn. Wins: Most Extra-Inn. Losses:	
Most Home Wins from C	
13 vs. Arkansas	(2012, 2017)
Most Road Wins from Cl	ub:
13 vs. ⁻	Tulsa (2008)
Most Comeback Wins:	28 (2006)

SPRINGFIELD SINGLE-GAME RECORDS

CLUB GENERAL
Longest Game by Innings:20
May 11, 2013 vs. NW Arkansas
Longest 9-Inn. Game, Time:3:59
Aug. 17, 2013 at Midland
Longest Extra-Inn. Game, Time:5:38
May 11, 2013 vs. NW Arkansas
Shortest Game, Time:1:46
Sept. 1, 2008 at Arkansas
CLUB PITCHING
Most Strikeouts:19
May 8, 2009 vs. NW Arkansas (9 innings)
Most Walks Allowed:13
June 12, 2015 at Arkansas
Most Runs Allowed:21
Aug. 20, 2013 vs. NW Arkansas
Most Runs Allowed - Inning:14
June 12, 2015 at Arkansas - 5th Inn.
Most Hits Allowed:22
May 25, 2005 at Midland
April 15, 2012 at Midland
Fewest Hits Allowed:1
June 5, 2005 vs. Frisco
July 12, 2010 vs. Midland (7 Inn.)
April 5, 2013 at Corpus Christi
Aug. 3, 2013 at Arkansas
Aug. 11, 2017 at Corpus Christi
Opponent No-Hitters:1
May 10, 2012 vs. NW Arkansas
(4 pitchers used)
Most Doubles Allowed:9
Aug. 11, 2015 at Midland
Most Triples Allowed:3
July 25, 2007 at Arkansas
Most Home Runs Allowed:7
July 19, 2011 vs. Tulsa Most Stolen Bases Allowed:8
Aug. 24, 2011 vs. NW Arkansas
CLUB BATTING
Most Hits:24
June 10, 2012 vs. Arkansas
Most Runs:
April 17, 2007 vs. Tulsa
June 10, 2012 vs. Arkansas
Most Runs in an Inning:10
April 17, 2008 vs. Tulsa (2nd Inn.)
May 19, 2010 vs. Arkansas (4th Inn.)
Most Combined Runs in a Game:29
Aug. 12, 2012 at Corpus Christi (20-9, L)
Largest Winning Margin:17 June 10, 2012 vs. Arkansas
June 17, 2017 vs. Arkansas

Most Doubles:9
July 14, 2008 at Tulsa
Most Triples:3
June 19, 2008 at Arkansas
Most Home Runs:7
July 8, 2016 vs. Corpus Christi
Most Stolen Bases:7
July 11, 2006 vs. Corpus Christi
Most Walks:11
May 23, 2007 at San Antonio
May 12, 2013 vs. NW Arkansas
May 2, 2016 vs. Arkansas
Most Strikeouts:18
July 25, 2013 vs. NW Arkansas Most Runners Left on Base:
July 14, 2008 at Tulsa (7 Inn.)
Most RBI:18
April 17, 2008 vs. Tulsa
June 17, 2017 vs. Arkansas
Most Grounded Into Double Plays:5
May 3, 2008 vs. Arkansas
May 16, 2013 at Tulsa (15 Inn.)
CLUB FIELDING
Most Double Plays:6
April 11, 2014 at San Antonio
7.p. 1.21, 202 1 at 0a117 at 01110
Most Errors (Springfield):6
Most Errors (Springfield):
Most Errors (Springfield):6 April 10, 2014 at San Antonio
Most Errors (Springfield):6 April 10, 2014 at San Antonio INDIVIDUAL PITCHING
Most Errors (Springfield):

ECORDS
Most Hits Allowed:
Jeremy Cook(May 25, 2005 at MID)
Randy Leek(June 26, 2005 vs. SA)
Trey Hearne(July 18, 2009 vs. NWA)
Fewest Hits Allowed (CG, 9 IP):2
Brian Broderick(June 4, 2010 at CC)
Fewest Hits Allowed (CG, 7 IP):1
Ryan Kulik(July 12, 2010, Game 1 vs. MID)
Most Home Runs Allowed:
Most Hit Batters:
Eric Haberer(May 17, 2008 at Tulsa)
Most Runs: 11
Jordan Pals(July 19, 2006 at Wichita)
Kevin Thomas(July 4, 2011 at MID)
Most Earned Runs:
Most Earned Runs:(July 4, 2011 at MID)
INDIVIDUAL BATTING
Most At-Bats:9
Starlin Rodriguez(May 11, 2013 vs. NWA)
Ruben Gotay(May 11, 2013 vs. NWA)
Audry Perez(May 11, 2013 vs. NWA)
Most Runs Scored:
Kramer Robertson (April 11, 2019 vs. NWA)
Most Hits:
Jose Martinez(Aug. 19, 2007 at CC)
Steven Hill(April 21, 2009 at MID)
Aaron Luna(April 14, 2011 vs. Frisco
Matt Adams(May 25, 2011 vs. CC)
Shane Robinson(July 20, 2011 vs. Tulsa
Oscar Taveras(June 4, 2012 vs. CC)
Stefan Trosclair(June 2, 2018 vs. SA
Most Hits, 1st Game in Double-A, SGF:4 Ramon Urias(April 22, 2018 at ARK)
Most Singles:
Juan Lucena(May 17, 2007 at Tulsa)
Jose Martinez(Aug. 19, 2007 at CC)
Stefan Trosclair(June 2, 2018 at SA
Most Doubles:
Jeremy Hazelbaker(June 5, 2015 vs. MID)
Most Triples:
Daniel Descalso(April 27, 2009 at NWA)
Daryl Jones(June 2, 2010 at CC
Jermaine Curtis(May 23, 2011 at Tulsa
Kolten Wong(April 6, 2012 vs. Frisco Harrison Bader(June 22, 2016 at Tulsa
Most Home Runs:(June 22, 2016 at Tulsa)
By many players: Last time:
Dylan Carlson (Aug. 11, 2019 vs. ARK)
Consecutive Home Runs:

Kramer Robertson (May 1, 2019 at AMA)

Cody Haerther (July 18, 2006 at Wichita) Steven Hill (April 21, 2009 at MID) Tommy Pham (Aug. 13, 2010 vs. CC) Jeremy Hazelbaker (June 5, 2015 vs. MID)

By many players: Last time:

Most Extra-Base Hits:...

HISTORY



SPRINGFIELD SINGLE-GAME RECORDS (CONTINUED)

Most RBI:	7
Rico Washington (April 11, 2006 at Tulsa)	
Terry Evans (June 10, 2006 vs. ARK)	
Colby Rasmus (May 29, 2007 vs. SA)	
Andrew Brown (April 18, 2010 vs. MID)	
Most Stolen Bases:	4
Jose Garcia (July 5, 2011 at MID)	
Most Hit by Pitch:	3
Brett Wallace (April 10, 2009 vs. Frisco)	
Most Sacrifice Flies:	2
Chris Swauger (Sept. 2, 2012 at ARK)	
James Ramsey (July 10, 2013 at NWA)	
Breyvic Valera (May 23, 2016 at ARK)	
Magneuris Sierra (May 20, 2017 vs. NWA)	
Andrew Knizner (Aug. 20, 2017 vs. CC)	
John Nogowski (July 19, 2018 at ARK)	
Most Walks:	4
Reid Gorecki (June 13, 2006 vs. ARK)	
Brandon Yarbrough (Aug. 13, 2008 vs. SA)	
Greg Garcia (May 14, 2012 at ARK)	
Matt Williams (April 6, 2014 vs. CC)	
Darren Seferina (July 28, 2017 vs. NWA)	
Tommy Edman (May 1, 2018 at NWA)	
Most Strikeouts:	6
Xavier Scruggs (Aug. 24, 2012 at NWA)	



CAD	DINIA	ICV	EAR-L	DV V	EAD
LAK	LIINA		EARS	- 1 🗀 4	EAR

YEAR	POS.	W	L	PCT.	GA/GB	MANAGER	НОМЕ	ROAD
2005	3	70	70	.500	-5.0	Chris Maloney	41-29	29-41
2006	3	66	72	.478	-10.5	Chris Maloney	38-30	28-42
2007	***1	73	63	.537	+5.0	Ron Warner	37-30	36-33
2008	**1	76	64	.543	+1.0	Ron Warner	38-32	38-32
2009	*3	71	69	.507	-3.0	Ron Warner	41-29	30-40
2010	*2	76	64	.543	-10.0	Ron Warner	41-30	35-34
2011	4	62	78	.443	-12.5	Ron Warner	31-39	31-39
2012	****1	77	61	.558	+3.0	Mike Shildt	44-25	33-36
2013	3	64	74	.464	-8.5	Mike Shildt	34-34	30-40
2014	3	68	72	.486	-7.0	Mike Shildt	32-38	36-34
2015	3	64	76	.457	-7.5	Dann Bilardello	34-36	30-40
2016	**1	75	65	.536	+6.5	Dann Bilardello	40-30	35-35
2017	1	77	63	.550	0.0	Johnny Rodriguez	43-27	34-36
2018	4	60	79	.432	-14.0	Johnny Rodriguez	34-35	26-44
2019	3	60	80	.429	-22.0	Joé Kruzeľ	39-31	21-49
2020	MINOR	LEAGUE SEASON	CANCELLED C	OVID-19 PANDI	EMIC	Joe Kruzel		
TOTALS		1,039	1,050	.497			567-475	472-575

- * Clinched Playoff Berth
- ** Texas League North Regular Season Champions
- *** Texas League North Pennant
- **** Texas League Champions

CARDINALS 1ST HALF YEAR-BY-YEAR

YEAR	POS.	W	L	PCT.	GA/GB	MANAGER	НОМЕ	ROAD
2005	2	35	35	.500	-8.0	Chris Maloney	19-14	16-21
2006	2	39	29	.574	-1.0	Chris Maloney	24-11	15-18
2007	*1	36	31	.537	+2.5	Ron Warner	15-17	21-14
2008	2	36	34	.514	0.0	Ron Warner	16-20	20-14
2009	*1	38	32	.543	0.0	Ron Warner	21-13	17-19
2010	2	38	32	.543	-4.0	Ron Warner	22-14	16-18
2011	4	32	38	.457	-5.5	Ron Warner	16-18	16-20
2012	3	35	35	.500	-5.0	Mike Shildt	22-14	13-21
2013	2	33	35	.485	-1.0	Mike Shildt	14-18	19-17
2014	3	34	36	.486	-4.5	Mike Shildt	17-19	17-17
2015	4	30	40	.429	-10.0	Dann Bilardello	15-19	15-21
2016	*1	41	29	.586	+3.5	Dann Bilardello	22-14	19-15
2017	2	35	35	.500	-4.0	Johnny Rodriguez	20-14	15-21
2018	4	33	37	.471	-14.0	Johnny Rodriguez	19-17	14-20
2019	4	30	40	.429	-14.0	Joé Kruzeľ	22-15	8-25
2020	MINORI	LEAGUE SEASON	CANCELLED CO	OVID-19 PANDE	EMIC	Joe Kruzel		
TOTALS		525	518	.503			282-237	241-281

Texas League North 1st Half Champions

CARDINALS 2ND HALF YEAR-BY-YEAR

YEAR	POS.	W	L	PCT.	GA/GB	MANAGER	HOME	ROAD
2005	2	35	35	.500	-2.0	Chris Maloney	22-15	13-20
2006	4	27	43	.386	-16.5	Chris Maloney	14-19	13-24
2007	*1	37	32	.536	+2.0	Ron Warner	22-13	15-19
2008	2	40	30	.571	-2.0	Ron Warner	22-12	18-18
2009	4	33	37	.471	-4.0	Ron Warner	20-16	13-21
2010	3	38	32	.543	-6.0	Ron Warner	19-16	19-16
2011	4	30	40	.429	-8.0	Ron Warner	15-21	15-19
2012	*1	42	26	.618	+7.5	Mike Shildt	22-11	20-15
2013	4	31	39	.443	-9.0	Mike Shildt	20-16	11-23
2014	2	34	36	.486	-7.0	Mike Shildt	15-19	19-17
2015	2	34	36	.486	-1.0	Dann Bilardello	15-19	25-21
2016	3	34	36	.486	-2.0	Dann Bilardello	18-16	16-20
2017	2	42	28	.600	-2.0	Johnny Rodriguez	23-13	19-15
2018	4	27	42	.391	-14.0	Johnny Rodriguez	15-18	12-24
2019	3	30	40	.371	-11.0	Joé Kruzeľ	17-16	13-24
2020	MINOR	LEAGUE SEASON	CANCELLED CO	OVID-19 PANDI	EMIC	Joe Kruzel		
TOTALS		484	492	.496			279-240	235-292

^{*} Texas League North 2nd Half Champions

SPRINGFIELD CARDINALS MONTH-BY-MONTH

YEAR	APRIL	MAY	JUNE	JULY	AUGUST	SEPTEMBER
2005	8-14	17-13	13-12	12-17	17-13	3-1
2006	15-9	16-11	9-16	16-14	9-20	1-2
2007	9-11	14-15	20-8	15-12	13-16	2-1
2008	12-14	12-16	18-8	15-15	19-10	0-1
2009	12-8	16-12	13-15	12-15	14-16	4-3
2010	12-9	15-14	12-13	16-13	19-11	2-4
2011	9-13	14-13	10-18	15-14	12-17	2-3
2012	8-16	17-11	16-10	19-10	15-13	2-1
2013	12-13	14-13	12-15	14-15	12-16	0-2



SPRINGFIELD CARDINALS MONTH-BY-MONTH (CONTINUED)

YEAR	APRIL	MAY	JUNE	JULY	AUGUST	SEPTEMBER
2014	13-13	12-15	14-13	12-16	16-13	1-0
2015	5-15	12-18	16-10	16-13	11-17	4-3
2016	11-10	17-13	16-9	13-18	14-14	4-1
2017	12-9	15-14	12-16	20-10	16-12	2-2
2018	13-9	14-17	7-19	16-14	10-17	0-3
2019	8-17	14-15	12-14	16-12	10-20	0-2
2020		MINOR LEAGU	JE SEASON CANCI	ELLED COVI	D-19 PANDEMIC	
TOTALS	150-190	210-210	200-106	227-208	207-225	27-20

SPRINGFIELD WIN-LOSS BREAKDOWN 2005-Present

	2005	2006	2007	2008	2009	2010	2011	2012	2013	2014	2015	2016	2017	2018
At Home	41-29	38-30	37-30	38-32	41-29	41-30	31-39	44-25	34-34	32-38	34-36	40-30	43-27	34-35
Away	29-41	28-42	36-33	38-32	30-40	35-34	40-54	33-36	30-40	36-34	30-40	35-35	34-36	26-44
Day Games	9-14	8-11	6-11	6-9	12-9	14-10	6-12	11-10	14-8	7-14	10-10	14-8	11-12	12-12
Night Games	61-56	58-61	67-52	70-55	59-60	62-54	56-66	66-51	50-66	61-58	54-66	61-57	66-51	48-67
vs. Right-Handers	43-41	53-57	57-40	58-50	48-50	39-39	40-54	60-47	52-64	56-46	50-57	61-53	57-50	44-57
vs. Left-Handers	27-29	13-15	16-23	18-14	23-19	37-25	22-24	17-14	12-10	12-26	14-19	14-12	20-13	16-22
One-Run Dec.	21-24	14-21	20-19	30-17	26-19	18-19	13-20	18-28	17-23	28-22	21-17	24-11	19-20	18-19
Extra-Inn. Games	7-8	2-7	4-3	14-6	4-9	4-5	4-9	6-7	4-3	5-5	7-7	8-7	5-7	7-3
Shutouts	4-6	3-4	9-6	7-5	6-9	7-6	3-5	8-8	10-10	9-9	10-8	11-11	13-6	8-7
	2019	2020	2021	2022	2023	2024	2025	2026	2027	2028	2029	2030	2031	2032

At Home 39-31 N/A 21-49 N/A Away Day Games N/A 8-17 Night Games 52-63 N/A vs. Right-Handers 48-62 N/A vs. Left-Handers 12-18 N/A N/A One-Run Dec. 16-21 Extra-Inn. Games 5-7 N/A Shutouts 5-9 N/A

SPRINGFIELD TEAM TOTALS 2005-Present

Figures in parentheses indicate rank in leauge; T is for tie

2005	2006	2007	2008	2009	2010	2011	2012	2013	2014	2015	2016
140	138	136	140	140	140	140	138	138	140	140	140
691 (4)	665 (6)	692 (2)	681 (4)	642 (6)	721 (2)	740 (2)	671 (2)	607 (3)	553 (7)	629 (3)	598 (4)
1318 (4)	1213 (7)	1243 (1)	1341 (2)	1194 (8)	1245 (3)	1347 (1)	1277 (2)	1152 (6)	1178 (3)	1221 (4)	1192 (3)
73 (7)	92 (5)	68 (6)	78 (7)	59 (8)	78 (7)	53 (8)	87 (6)	131 (2)	105 (T6)	114 (4)	57 (8)
.271 (4)	.262 (7)	.271 (1)	.275 (4)	.253 (8)	.264 (T2)	.278 (1)	.268 (T1)	.254 (3)	.252 (T2)	.259 (4)	.256 (T2)
732 (6)	668 (4)	619 (3)	681 (4)	678 (4)	606 (3)	809 (8)	591 (T2)	619 (6)	611 (6)	667 (7)	599 (6)
147 (2)	128 (4)	148 (2)	133 (1)	119 (1)	146 (1)	166 (1)	125 (2)	124 (2)	91 (6)	114 (5)	125 (3)
153 (8)	130 (5)	116 (3)	143 (7)	105 (6)	117 (6)	161 (8)	118 (T4)	123 (5)	117 (6)	103 (5)	120 (7)
4.57 (6)	4.33 (6)	4.07 (2)	4.17 (3)	4.30 (5)	3.88 (4)	5.11 (8)	3.83 (3)	4.02 (7)	3.90 (6)	4.36 (7)	3.71 (6)
37 (4)	37 (4)	39 (2)	43 (2)	41 (1)	37 (T3)	29 (6)	36 (3)	33 (6)	43 (2)	29 (7)	44 (2)
127 (5)	132 (6)	160 (1)	133 (7)	177 (1)	146 (2)	126 (6)	163 (1)	110 (6)	132 (3)	112 (T7)	126 (4)
.969 (8)	.973 (5)	.976 (7)	.976 (T3)	.973 (T2)	.974 (T5)	.972 (T7)	.978 (4)	.976 (5)	.977 (T4)	.976 (T6)	.975 (7)
	140 691 (4) 1318 (4) 73 (7) .271 (4) 732 (6) 147 (2) 153 (8) 4.57 (6) 37 (4) 127 (5)	140 138 691 (4) 665 (6) 1318 (4) 1213 (7) 73 (7) 92 (5) .271 (4) .262 (7) 732 (6) 668 (4) 147 (2) 128 (4) 153 (8) 130 (5) 4.57 (6) 4.33 (6) 37 (4) 37 (4) 127 (5) 132 (6)	140 138 136 691 (4) 665 (6) 692 (2) 1318 (4) 1213 (7) 1243 (1) 73 (7) 92 (5) 68 (6) 271 (4) 262 (7) 271 (1) 732 (6) 668 (4) 619 (3) 147 (2) 128 (4) 148 (2) 153 (8) 130 (5) 116 (3) 4.57 (6) 4.33 (6) 4.07 (2) 37 (4) 37 (4) 39 (2) 127 (5) 132 (6) 160 (1)	140 138 136 140 691 (4) 665 (6) 692 (2) 681 (4) 1318 (4) 1213 (7) 1243 (1) 1341 (2) 73 (7) 92 (5) 68 (6) 78 (7) 271 (4) 2.62 (7) .271 (1) .275 (4) 732 (6) 668 (4) 619 (3) 681 (4) 147 (2) 128 (4) 148 (2) 133 (1) 153 (8) 130 (5) 116 (3) 143 (7) 4.57 (6) 4.33 (6) 4.07 (2) 4.17 (3) 37 (4) 37 (4) 39 (2) 43 (2) 127 (5) 132 (6) 160 (1) 133 (7)	140 138 136 140 140 140 691 (4) 665 (6) 692 (2) 681 (4) 642 (6) 1318 (4) 1213 (7) 1243 (1) 1341 (2) 1194 (8) 73 (7) 92 (5) 68 (6) 78 (7) 59 (8) 271 (4) 262 (7) 271 (1) 275 (4) 253 (8) 732 (6) 668 (4) 619 (3) 681 (4) 678 (4) 147 (2) 128 (4) 148 (2) 133 (1) 119 (1) 153 (8) 130 (5) 116 (3) 143 (7) 105 (6) 4.57 (6) 4.33 (6) 4.07 (2) 4.17 (3) 4.30 (5) 37 (4) 37 (4) 39 (2) 43 (2) 41 (1) 127 (5) 132 (6) 160 (1) 133 (7) 177 (1)	140 138 136 140 140 140 721 (2) 1318 (4) 1213 (7) 1212 (2) 681 (4) 642 (6) 721 (2) 1318 (4) 1213 (7) 1243 (1) 1341 (2) 1194 (8) 1245 (3) 73 (7) 92 (5) 68 (6) 78 (7) 59 (8) 78 (7) 271 (4) .262 (7) .271 (1) .275 (4) .253 (8) .264 (72) 732 (6) 668 (4) 619 (3) 681 (4) 678 (4) 606 (3) 147 (2) 128 (4) 148 (2) 133 (1) 119 (1) 146 (1) 153 (8) 130 (5) 116 (3) 143 (7) 105 (6) 117 (6) 4.57 (6) 4.33 (6) 4.07 (2) 4.17 (3) 4.30 (5) 3.88 (4) 37 (4) 37 (4) 39 (2) 43 (2) 41 (1) 37 (73) 127 (5) 132 (6) 160 (1) 133 (7) 177 (1) 146 (2)	140	140 138 136 140 140 140 140 138 691 (4) 665 (6) 692 (2) 681 (4) 642 (6) 721 (2) 740 (2) 671 (2) 1318 (4) 1213 (7) 1243 (1) 1341 (2) 1194 (8) 1245 (3) 1347 (1) 1277 (2) 73 (7) 92 (5) 68 (6) 78 (7) 59 (8) 78 (7) 53 (8) 87 (6) 271 (4) .262 (7) .271 (1) .275 (4) .253 (8) .264 (72) .278 (1) .268 (71) 73 (6) 668 (4) 619 (3) 681 (4) 678 (4) 606 (3) 809 (8) 591 (72) 147 (2) 128 (4) 148 (2) 133 (1) 119 (1) 146 (1) 166 (1) 125 (2) 153 (8) 130 (5) 116 (3) 143 (7) 105 (6) 117 (6) 161 (8) 118 (74) 4.57 (6) 4.33 (6) 4.07 (2) 4.17 (3) 4.30 (5) 3.88 (4) 5.11 (8) 3.83 (3) 37 (4) 37 (4) 39 (2)	140 138 136 140 140 140 140 140 188 138 691 (4) 665 (6) 692 (2) 681 (4) 642 (6) 721 (2) 740 (2) 671 (2) 607 (3) 1318 (4) 1213 (7) 1243 (1) 1341 (2) 1194 (8) 1245 (3) 1347 (1) 1277 (2) 1152 (6) 73 (7) 92 (5) 68 (6) 78 (7) 59 (8) 78 (7) 53 (8) 87 (6) 131 (2) 271 (4) 262 (7) 271 (1) 275 (4) 253 (8) .264 (72) .278 (1) .268 (71) .254 (3) 732 (6) 668 (4) 619 (3) 681 (4) 678 (4) 606 (3) 809 (8) 89 (17) (12) (12) (2) 147 (2) 128 (4) 148 (2) 133 (1) 119 (1) 146 (1) 166 (1) 125 (2) 124 (2) 153 (8) 130 (5) 116 (3) 143 (7) 105 (6) 117 (6) 161 (8) 118 (74) 123 (5) 4.57 (6) 4.33 (6) 4.07 (2)	140 138 136 140 140 140 140 140 138 138 140 691 (4) 665 (6) 692 (2) 681 (4) 642 (6) 721 (2) 740 (2) 671 (2) 607 (3) 553 (7) 1318 (4) 1213 (7) 1243 (1) 1341 (2) 1194 (8) 1245 (3) 1347 (1) 1277 (2) 1152 (6) 1178 (3) 73 (7) 92 (5) 68 (6) 78 (7) 59 (8) 78 (7) 53 (8) 87 (6) 131 (2) 105 (76) 271 (4) .262 (7) .271 (1) .275 (4) .253 (8) .264 (72) .278 (1) .268 (71) .254 (3) .252 (72) 73 (6) 668 (4) 619 (3) 681 (4) 678 (4) 606 (3) 809 (8) 591 (72) 619 (6) 611 (6) 147 (2) 128 (4) 148 (2) 133 (1) 119 (1) 146 (1) 126 (1) 125 (2) 124 (2) 91 (6) 153 (8) 130 (5) 116 (3) 143 (7) 105 (6) 117 (6)	140 138 136 140 140 140 140 138 138 136 140 140 691 (4) 665 (6) 692 (2) 681 (4) 642 (6) 721 (2) 740 (2) 671 (2) 607 (3) 553 (7) 629 (3) 1318 (4) 1213 (7) 1243 (1) 1341 (2) 1194 (8) 1245 (3) 1347 (1) 1277 (2) 1152 (6) 1178 (3) 1221 (4) 73 (7) 92 (5) 68 (6) 78 (7) 59 (8) 78 (7) 53 (8) 87 (6) 131 (2) 105 (76) 114 (4) 271 (4) .262 (7) .271 (1) .275 (4) .253 (8) .264 (72) .278 (1) .268 (71) .254 (3) .252 (72) .259 (4) 732 (6) 668 (4) 619 (3) 681 (4) 678 (4) 606 (3) 809 (8) 591 (72) 619 (6) 611 (6) 667 (7) 147 (2) 128 (4) 148 (2) 133 (1) 119 (1) 146 (1) 166 (1) 125 (2) 124 (2) 91 (6) 114 (5) 153 (8) 130 (5) 116 (3) 143 (7) 105 (6) 117 (6) 161 (8) 118 (74) 123 (5) 117 (6) 103 (5) 4.57 (6) 4.33 (6) 4.07 (2) 4.17 (3) 4.30 (5) 3.88 (4) 5.11 (8) 3.83 (3) 4.02 (7) 3.90 (6) 4.36 (7) 37 (4) 37 (4) 39 (2) 43 (2) 41 (1) 37 (73) 29 (6) 36 (3) 33 (6) 43 (2) 29 (7) 127 (5) 132 (6) 160 (1) 133 (7) 177 (1) 146 (2) 126 (6) 163 (1) 110 (6) 132 (3) 112 (77)

2021 2022 2023 2024 2025 2026 2027 2028

	2017	2018	2019	2020
Games	140	139	140	N/A
Runs	634 (3)	620 (6)	609 (5)	N/A
Hits	1236 (5)	1218 (5)	1101 (7)	N/A
Stolen Bases	120 (1)	69 (7)	85 (6)	N/A
Batting Average	.264 (3)	.260 (5)	.237 (8)	N/A
Opponent Runs	634 (3)	676 (6)	705 (8)	N/A
Springfield HR	117 (3)	149 (2)	140 (3)	N/A
Opponent HR	111 (5)	128 (6)	174 (8)	N/A
Staff ERA	3.62 (T2)	4.58 (7)	4.79 (8)	N/A
Saves	34 (T4)	24 (8)	35 (T5)	N/A
Double Plays	143 (4)	123 (4)	109 (4)	N/A
Fielding %	979 (4)	981 (T1)	985 (T1)	N/A

SPRINGFIELD BATTING LEADERS 2005-Present

	Games	Runs	Hits	Doubles	Triples	Home Runs
2005	Hanson (137)	Minges (98)	Hanson (155)	Minges (34)	Minges (6)	21 (Herr)
2006	McCoy (129)	Richardson (71)	Richardson (138)	Richardson (31)	Haerther, Stavinoha, Washington (3)	Richardson (17)
2007	Rasmus (128)	Rasmus (93)	Rasmus (130)	Rasmus (37)	Rowlett (4)	Rasmus (29)



SPRINGFIELD BATTING LEADERS 2005-Present (Cont.)

	Games	Runs	Hits	Doubles	Triples	Home Runs
2008	Craig (129)	Craig (84)	Craig (154)	Craig (30)	Yarbrough (8)	Craig (22)
2009	Rapoport (124)	Rapoport (69)	Hill (131)	Henley (31)	Rapoport (6)	Hill (19)
2010	Kozma (132)	Carpenter (76)	Carpenter (125)	Kozma (28)	Jones (6)	Brown, Hill (22)
2011	Jackson (135)	Adams (80)	Jackson (148)	Jackson (34)	Castellanos (4)	Adams (32)
2012	Scruggs (130)	Taveras (83)	Taveras (153)	Taveras (37)	Taveras (7)	Taveras (23)
2013	Gotay, Scruggs (133)	Gotay (75)	Gotay (139)	Gotay (31)	Pham (6)	Scruggs (29)
2014	Wisdom (128)	O'Neill (57)	Stanley (109)	Rodriguez, Wisdom (19)	O'Neill, Wisdom (4)	Wisdom (14)
2015	Tilson (134)	Tilson (85)	Tilson (159)	Diaz (25)	Tilson (9)	Washington (16)
2016	Voit (134)	Voit (70)	Voit (143)	DeJong (29)	Voit (5)	DeJong (22)
2017	Wilson (129)	Mercado (76)	Mercardo (137)	Garcia (23)	Mercado (4)	Wilson (17)
2018	Roache (121)	Edman (71)	Edman (135)	Edman (23)	Goetzman, Thomas (4) Thomas (21)
2019	Carlson (108)	Carlson (81)	Carlson (117)	Carlson (24)	Carlson (6)	Carlson (21)
2020		М	INOR LEAGUE SEASON CA	ANCELLED COVID-19	PANDEMIC	
	Total Bases	RBI	Base on Balls	Hit by Pitch	Strikeouts	Stolen Bases

	Total Bases	RBI	Base on Balls	Hit by Pitch	Strikeouts	Stolen Bases	
2005	Hanson (250)	Hanson (97)	Hanson (54)	Herr (10)	Herr (108)	Estrada (18)	Π
2006	Richardson (222)	Richardson (78)	McCoy (62)	McCoy/Richardson (7)	Richardson (114)	McCoy (30)	
2007	Rasmus (260)	Richardson (78)	Rasmus (70)	Rasmus (12)	Richardson (118)	Rasmus (18)	
2008	Craig (250)	Craig (85)	Craig (48)	Craig, Martinez (10)	Shorey (110)	Greene (14)	
2009	Hill (218)	Hill (64)	Rapoport (71)	DeJesus (10)	Hill (106)	Rapoport (12)	
2010	Hill (196)	Hill (86)	Carpenter (64)	Luna (25)	Kozma (111)	Jones (15)	
2011	Adams (262)	Adams (101)	Jackson (44)	Castellanos (11)	Castellanos (94)	Garcia (19)	
2012	Taveras (273)	Taveras (94)	Garcia (80)	Curtis (19)	Scruggs (150)	Wong (21)	
2013	Gotay/Scruggs (218)	Gotay (89)	Scruggs (82)	Scruggs (12)	Scruggs (177)	O'Neill (18)	
2014	Wisdom (166)	Wisdom (53)	Rodriguez (56)	Popkins (7)	Wisdom (149)	Ortega (16)	
2015	Tilson (209)	Ohlman (69)	Rodriguez (56)	Garcia (11)	Washington (121)	Tilson (46)	
2016	Voit (230)	Voit (74)	Voit (52)	Bader/DeJong (10)	DeJong (144)	Bader (11)	
2017	Mercado (204)	Garcia (69)	Caldwell (52)	Wilson (12)	Mercado (112)	Mercado (38)	
2018	Thomas (187)	Thomas (67)	Roache (44)	Young (10)	Roache (142)	Edman (27)	
2019	Carlson (216)	Carlson (59)	Carlson (52)	Lopez (14)	Carlson (98)	Carlson (18)	
2020			MINOR I FAGUE SEASON CA	NCFLLED COVID-19 PAI	NDEMIC.		

	Sacrifice Flies	Sacrifice Hits	Slugging Pct.	On-Base Pct.	Batting Average
2005	Hanson (6)	Boyd (9)	Minges (.564)	Minges (.392)	Minges (.324)
2006	Stavinoha (6)	McCoy (16)	Richardson (.500)	Richardson (.382)	Richardson (.311)
2007	Anderson (6)	Haberer (8)	Rasmus (.551)	Rasmus (.381)	Anderson (.298)
2008	Shorey (8)	Martinez (10)	Craig (.494)	Jay (.379)	Jay (.306)
2009	Hill (6)	DeJesus, Rapaport (6)	Descalso (.531)	Descalso (.396)	Descalso (.323)
2010	Carpenter, Smith (4)	Kozma (7)	Hill (.543)	Luna (.426)	Carpenter (.316)
2011	Adams, Duncan, Jackson (6)	Jackson (12)	Adams (.566)	Curtis (.414)	Castellanos (.319)
2012	Swauger, Taveras (5)	Curtis, Melker (5)	Taveras (.572)	Curtis (.416)	Taveras (.321)
2013	Gotay (6)	Albitz (7)	Scruggs (.487)	O'Neill (.431)	O'Neill (.320)
2014	Stanley (9)	Ortega (6)	Stanley (.429)	Rodriguez (.358)	Stanley (.283)
2015	Valera, Washington, Wisdom (4)	O'Neill (7)	Garcia (.476)	Garcia (.400)	Tilson (.295)
2016	Caldwell, DeJong (6)	Staton (4)	Bader (.497)	Voit (.372)	Voit (.297)
2017	Wilson (8)	Thon (3)	Garcia (.487)	Garcia (.370)	Garcia (.294)
2018	Knizner, Nogowski (5)	Edman (4)	Thomas (.487)	Nogowski (.392)	Knizner (.313)
2019	Carlson (7)	Kirtley, Kruczynski, Rondon, Triunfel (4)	Carlson (.518)	Carlson (.364)	Carlson (.281)

2020

et (4)
MINOR LEAGUE SEASON CANCELLED -- COVID-19 PANDEMIC

SPRINGFIELD PITCHING LEADERS 2005-Present

Games	Games Started	Complete Games	Innings Pitched	Strikeouts	Bases on Balls
Doyne (48)	Leek, Pals (27)	Leek (3)	Leek (185.2)	Leek, Pals (102)	Lambert (48)
Worrell (57)	Pals, Parisi (27)	Rundles (1)	Pals (160.1)	Lambert (113)	Lambert, Parisi (63)
Scherer (55)		Haberer, Walters,	Boggs (152.1)	Boggs (117)	Haberer (72)
Salas (60)	Ottavino (24)	Garcia, Ottavino (1)	Ottavino (115.1)	Salas (100)	Ottavino (52)
Norrick, Samuel (52)	Kulik (23)	Dickson, Hearne (1)	Dickson (147.2)	Dickson (112)	Lynn (51)
Eager (54)	Additon (27)	Broderick, McGregor (2)	Additon (150.1)	Additon (109)	Additon, Daley (53)
Greenwood (59)	Blazek (24)	Gast (1)	Blazek (133.2)	Blazek (128)	Blazek (64)
Fornataro (57)	Maness (20)	Maness (1)			Gorgen (39)
Wright (50)	Blair (22)	Greenwood (1)	Blair (129.2)	Cooney (125)	Ferrara (54)
Donofrio (43)	Heyer (25)	Cornelius (1)	Cornelius (144.1)	Gaviglio (126)	Blair (51)
Shaban (43)	Morales (26)	Baker, Lee, Mayers,	Morales (129.2)	Baker (88)	Morales (46)
Shaban (42)	Ponce de Leon (27)	Nielson (2)	Ponce de Leon (151.0)		Ponce de Leon (56)
Echemendia (38)	Gomber (26)	Pearce (2)	Gomber (143.0)	Gomber (140)	Alcantara (54)
	Doyne (48) Worrell (57) Scherer (55) Salas (60) Norrick, Samuel (52) Eager (54) Greenwood (59) Fornataro (57) Wright (50) Donofrio (43) Shaban (43) Shaban (42)	Doyne (48)	Doyne (48)	Doyne (48)	Doyne (48)



SPRINGFIELD PITCHING LEADERS 2005-Present (Cont.)

	Games	Games Started	Complete Games	Innings Pitched	Strikeouts	Bases on Balls
2018	Santos (34)	Shew (19)	Helsley (1)	Shew (114.0)	Shew (96)	Jones (51)
2019	Patterson (51)	Oviedo (23)	None	Kruczynski (117.1)	Oviedo (128)	Oviedo (64)
2020		MIN	OR LEAGUE SEASON CANO	CELLED COVID-19 PAN	DEMIC	
	Shutouts	Saves	Wins	Losses	Winning Pct. (Min. 10 Dec.)	ERA (100+ IP)
2005	Leek (2)	Doyne (19)	Leek (15)	Pals (11)	Leek (.682)	Alvarez (3.40)
2006	None	Worrell (27)	Lambert (10)	Lambert (9)	Pomeranz (.636)	Parisi (4.60)
2007	None	Perez (27)	Haberer (13)	Garcia (9)	Haberer (.619)	Garcia (3.75)
2008	None	Salas (25)	Gonzalez, Gregerson, Salas (7)	Ottavino (7)	Salas (.700)	Todd (2.97)
2009	Dickson, Hearne (1)	Samuel (22)	Hearne (12)	Dickson, Kulik (10)	Hearne (.800)	Hearne (2.82)
2010	Broderick (1)	Reifer (17)	Kopp (12)	Daley (11)	Broderick (.846)	Broderick (2.77)
2011	None	Rondon (7)	Blazek (11)	Schneider (10)	Miller (.750)	Blazek (5.45)
2012	None	Butler (25)	Maness (11)	Blazek (8)	Maness (.786)	Maness (3.27)
2013	None	Hooker (8)	Castillo, Cooney, Ferrara (7)	Cooney (10)	Thomas (.600)	Cooney (3.80)
2014	None	Donofrio (16)	Cornelius, Hald (11)	Gaviglio (12)	Hald (.733)	Hald (3.81)
2015	Baker, Mayers (1)	Shaban (10)	Lee (8)	Morales (8)	Lee (.667)	Lee (4.12)
2016	None	Lucas (16)	Ponce de Leon (9)	Baker, Nielsen, Ponce de Leon (8)	Shaban (.727)	Ponce de Leon (3.52)
2017	Pearce (1)	Baker, Beck (6)	Gomber (10)	Ellis (9)	Hudson (.692)	Hudson (2.53)
2018	None	Elledge, Medina, Mendoza (4)	Shew (6)	Shew, Woodford (8)	Jones (.500)	Shew (4.50)
2019	None	Jones (9)	Oviedo (7)	Kruczynski, Oviedo (8		Rondon (3.21)
2020		MIN	OR LEAGUE SEASON CANO	CELLED COVID-19 PAN	DEMIC	

SPRINGFIELD TEAM HOME RUN TOTALS

						/////							
	CARDIN	IALS			OPPONE	NTS		CARDIN	IALS			OPPONE	NTS
	AT SPR	AWAY	TOTALS	AT SPR	HOME T	OTALS		AT SPR	AWAY T	OTALS	AT SPR	HOME T	OTALS
2005	74	70	144	84	69	153	2013	73	51	124	63	60	123
2006	72	56	128	73	57	130	2014	56	35	91	66	51	117
2007	91	57	148	63	53	116	2015	65	49	114	58	45	103
2008	82	51	133	91	52	143	2016	79	46	125	72	48	120
2009	67	52	119	61	44	105	2017	74	43	117	63	48	111
2010	82	64	146	76	41	117	2018	91	58	149	75	53	128
2011	95	71	166	99	62	161	2019	90	50	140	104	70	174
2012	75	50	125	66	52	118	2020	MINOR LE	AGUE SEAS	ON CANCE	LLED CO	VID-19 PANI	DEMIC

HAMMONS FIELD HOME RUN LEADERS BY SEASON

2005	Juan Diaz, 11	2010	Steven Hill, 15	2015	David Washigton, 12
2006	Juan Richardson, 9	2011	Matt Adams, 15	2016	Luke Voit, 15
2007	Colby Rasmus, 17	2012	Xavier Scruggs, 15	2017	Jacob Wilson, 14
2008	Allen Craig, 13	2013	Xavier Scruggs, 17	2018	Victor Roache, 14
2009	Steven Hill, 10	2014	James Ramsey/Patrick Wisdom, 8	2019	Dylan Carlson, 14
2020	SEASON CANCELLED COVID-19				•

CARDINALS ALL-TIME HITTING STREAKS

NAME	GAMES	STREAK
Oscar Mercado	20	April 11-May 5, 2017
Travis Hanson	18	August 11-29, 2005
Tyler Greene	18	July 10-26, 2008
Tony Cruz	18	June 15-July 9, 2010
Miké Ohlman	18	May 26-June 1, 2015
Audry Perez	18	May 30-June 30, 2012
Charlie Tilson	18	July 8-26, 2015
Anthony Garcia	18	May 7-27, 2017
Charlie Cutler	17	July 2-29, 2011
Ryan Jackson	17	June 26-July 16, 2011
Harrison Bader	17	April 27-May 15, 2016
Tommy Edman	17	July 12-Aug. 5, 2018

2012

CARDINALS TOP RBI MONTHS

30	Yariel	Gonzalez.	, Jul	y 2019
----	--------	-----------	-------	--------

- 29 Matt Adams, July 2011
- Nick Stavinoha, August 2006
- 27 Steven Hill, July 2010
- Xavier Scruggs, August 2012 27 Travis Hanson, July 2005
- 25 Rick Ankiel, August 2005
- 25 Travis Hanson, August 2005
- 25 Curt Smith, May 2010
- 25 Matt Adams, May 2011 25 Xavier Scruggs, June 2012
- 25 Chris Swauger, July 2012

- 25 Xavier Scruggs, May 2013
- 24 Aaron Herr, August 2005
- 24 Juan Richardson, May 2006
- 24 Rico Washington, May 2006
- 24 Colby Rasmus, May 2007
- 24 Juan Richardson, June 2007 24 Jose Martinez, July 2007
- Juan Richardson, July 2007 24
- 24
- Aaron Herr, August 2005
- 24 Allen Craig, May 2008 Victor Roache, May 2018 24
- 23 Travis Hanson, May 2005

- 23 Jose Martinez, April 2008
- 23 Ryan Jackson, July 2011
- 23 Xavier Scruggs, July 2012 23 Patrick Wisdom, June 2015
- 22 Aaron Herr, June 2005
- 22 Shaun Boyd, August 2005
- 22 Steven Hill, April 2010 22 Jose Garcia, July 2011
 - 22 Ruben Gotay, June 2013
 - 22 James Ramsey, July 2013 22 Patrick Wisdom, May 2014
 - 22 John Nogowski, April 2018

Oscar Taveras

CARDINALS SINGLE-SEASON L

BATTING: (2)			
Oscar Taveras	.321	2012	
Luke Voit	.297	2016	
RUNS: (1)			
Colby Rasmus	93	2007	
HITS: (2)			
Charlie Tilson	159	2015	
Luke Voit	143	2016	
RBI: (1)			
Matt Adams	101	2011	

	DOU	BLES: (1)	
2	Oscar Taveras	37	2012
6	TRIP	LES: (1)	
	Charlie Tilson	9	2015
7	HOME	RUNS: (1)	
	Colby Rasmus	29	2007
5 6	SLUGG	ING %: (1)	
b	Dylan Carlson	.518	2019

SIULEN	DASES: (.	<u>4)</u>
Charlie Tilson	46	2015
Oscar Mercado	38	2017
WALI	KS: (1)	
Xavier Scruggs	82	2013
ON-BAS	SE %: (2)	
Aaron Luna	.426	2010
Jermaine Curtis	.416	2012

273

TOP CARDINAL BATTING DUOS AND TRIOS

Duos:

2011 (54) - Matt Adams (32), Eric Duncan (22)

2007 (47) - Colby Rasmus (29), Joe Mather/Juan Richardson (18)

2012 (45) - Oscar Taveras (23), Xavier Scruggs (22)

2013 (45) - Xavier Scruggs (29), Ruben Gotay (16)

Trios:

2011 (73) - Matt Adams (32), Eric Duncan (22), Alex Castellanos (19)

2007 (65) - Colby Rasmus (29), Joe Mather (18), Juan Richardson (18)

2005 (60) - Aaron Herr (21), Travis Hanson (20), Tyler Minges (19)

2013 (60) - Xavier Scruggs (29), Ruben Gotay (16), James Ramsey (15)

RUNS BATTED IN:

Duos:

2012 (185) - Oscar Taveras (94), Xavier Scruggs (91) 2011 (174) - Matt Adams (101), Ryan Jackson (73)

2013 (170) - Ruben Gotay (89), Xavier Scruggs (81)

Trios:

2012 (245) - Oscar Taveras (94), Xavier Scruggs (91), Chris Swauger (60)

2011 (236) - Matt Adams (101), Ryan Jackson (73), Alex Castellanos/Eric Duncan (62)

2010 (221) - Steven Hill (86), Pete Kozma (72), Andrew Brown (63)

CARDINALS SINGLE-SEASON LEAGUE PITCHING LEADERS

Randy Leek	15	2012
Trey Hearne	12**	2009
WINN	IING %*	
Trey Hearne	.800 (12-3)	2009
David Kopp	.750 (12-4)	2010
Kyle Hald	.733 (11-4)	2014
Dakota Hudson	.692 (9-4)	2017

SAVES			
Mark Worrell	27	2006	
Fernando Salas	25	2008	
Josh Lucas	16	2016	
INNINGS			
Randy Leek	185.2	2005	

ERA			
Daniel Hudson	2.53	2017	
Angel Rondon	3.21	2019	
STRIKEOUTS			
None			

**Tied for league lead

HISTORY



TOP CARDINAL PITCHING DUOS AND TRIOS

STRIKEOUTS:

Duos:

2017 (246) - Austin Gomber (140), Sandy Alcantara (106) 2019 (246) - Johan Oviedo (128), Evan Kruczynski (118) 2013 (242) - Tim Cooney (125), Seth Blair (117)

Trios:

2019 (358) - Johan Oviedo (128), Evan Kruczynski (118), Angel Rondon (112)

2017 (341) - Austin Gomber (140), Sandy Alcantara (106), Chris Ellis (95)

2014 (334) - Sam Gaviglio (126), Kyle Hald (105), Kurt Heyer (103)

2021 IMPORTANT DATES		
Opening Day	May 4	
Cardinals Home Opener	May 4	
All-Star Game	None Scheduled	
End of First Half	July 11	
Start of Second Half		
End of Second Half	September 19	
Division Championship Series	None Scheduled	
Division Championship Series	None Scheduled	



	Aı	ward-Winn	ing Cal	rdina	ıls	
TEXAS LEAGUE PLAYE		Mike O'Neill	August	2012	Kolten Wong	May 14-21, 2012
Matt Adams	2011	Tommy Pham	April	2013	Oscar Taveras	June 4-11, 2012
Oscar Taveras	2012	Jonathan Rodriguez	April	2014	Chris Swauger	June 25-July 2, 2012
Dylan Carlson	2019	Patrick Wisdom	June	2015	Xavier Scruggs	August 6-13, 2012
TEXAS LEAGUE PITCHE	D OF THE VEAD	Anthony Garcia	July	2015	Mike O'Neill	August 20-27, 2012
Dakota Hudson	2017	Harrison Bader	April	2016	Mike O'Neill	April 22-28, 2013
Dakota Hudson	2017	Evan Mendoza	May	2018	Xavier Scruggs	April 29-May 5, 2013
ST. LOUIS MILB PLAYE	R OF THE YEAR	Dylan Carlson	May	2019	Ruben Gotay	June 17-23, 2013
Travis Hanson	2005	ST. LOUIS MILB PITC	HED OF THE	MONTH	James Ramsey	April 3-13, 2014
Colby Rasmus	2007	Mark Worrell	July	2006	Jonathan Rodriguez	April 21-27, 2014
Daryl Jones	2008	Fernando Salas	May	2008	Jacob Wilson	May 26-June 1, 2014
Matt Carpenter	2010	Lance Lynn	May	2009	Michael Ohlman	June 1-7, 2015
Matt Adams	2011	Trey Hearne	June	2009	Patrick Wisdom	June 15-21, 2015
Oscar Taveras	2012	Jordan Swagerty	April	2003	Aledmys Diaz	August 10-16, 2015
Carson Kelly	2016	Kevin Thomas	May	2011	Anthony Garcia	May 15-21, 2017
Dylan Carlson	2019	Shelby Miller	June	2011	John Nogowski	April 23-29, 2018
ST. LOUIS MILB PITCHE	R OF THE YEAR	Trevor Rosenthal	May	2012	Victor Roache	April 30-May 6, 2018
Blake Hawksworth	2006	Lee Stoppelman	August	2013	Lane Thomas	June 4-10, 2018
P.J. Walters	2007	Arturo Reyes	June	2015	Chris Chinea	June 24-July 1, 2018
Jess Todd	2008	Andrew Morales	April	2016	Andy Young	July 23-29, 2018
Lance Lynn	2009	Luke Weaver	June	2016	Yariel Gonzalez	July 8-14, 2019
Shelby Miller	2011	Jack Flaherty	April	2017	TEXAS LEAGUE PIT	CHER OF THE WEEK
Seth Maness	2012	Matt Pearce	May	2017	Josh Kinney	April 25-May 1, 2005
Zach Petrick	2013	Austin Gomber	August	2017	Jeremy Cummings	May 30-June 5, 2005
Marco Gonzales	2014	Junior Fernandez	May	2019	Randy Leek	August 8-14, 2005
Alex Reyes	2015				Adam Daniels	June 25-July 2, 2007
Luke Weaver	2016	TEXAS LEAGUE PLA			Mitchell Boggs	Aug. 27-Sept. 4, 2007
Jack Flaherty	2017	Travis Hanson	June 27-July		Clayton Mortensen	May 19-25, 2008
Angel Rondon	2019	Aaron Herr	June 27-July		Jess Todd	May 26-June 1, 2008
TEXAS LEAGUE PLAYER	OF THE MONTH	Rico Washington		16, 2006	Jess Todd	June 23-29, 2008
Rico Washington	May 2006	Josh Pressley	May 15-	21, 2006	Justin Fiske	July 28-Aug. 3, 2008

TEXAS LEAGUE PLAY	ER OF THE N	иоитн
Rico Washington	May	2006
Colby Rasmus	May	2007
Colby Rasmus	August	2007
Jon Jay	June	2008
Oscar Taveras	June	2012
Patrick Wisdom	June	2015
Luke Weaver	June	2016
Luke Voit	August	2016
Jack Flaherty	April	2017
Matt Pearce	May	2017
Austin Gomber	August	2017

Austin Gomber	August	2017
ST. LOUIS MILB PLA	YER OF THE N	ИТИОМ
Tyler Minges	April	2005
Travis Hanson	May	2005
Nick Stavinoha	August	2006
Joe Mather	April	2007
Colby Rasmus	May	2007
Colby Rasmus	August	2007
Shane Robinson	April	2008
Jon Jay	June	2008
Daryl Jones	August	2008
Steven Hill	April	2009
Charlie Cutler	May	2009
Ryan Jackson	April	2011
Zack Cox	August	2011
Oscar Taveras	April	2012

Oscar Taveras

2012

June

	LAYER OF THE WEEK
Travis Hanson	June 27-July 3, 2005
Aaron Herr	June 27-July 3, 2005
Rico Washington	April 6-16, 2006
Josh Pressley	May 15-21, 2006
Rico Washington	May 29-June 4, 2006
Joe Mather	April 5-16, 2007
Sean Danielson	May 7-14, 2007
Colby Rasmus	May 28-June 4, 2007
Joe Mather	June 4-11, 2007
Jarrett Hoffpauir	June 18-25, 2007
Mark Hamilton	July 9-16, 2007
Colby Rasmus	August 13-20, 2007
Colby Rasmus	August 20-27, 2007
Bryan Anderson	April 14-20, 2008
Shane Robinson	May 5-11, 2008
Jon Jay	June 2-8, 2008
Daryl Jones	August 18-24, 2008
Steven Hill	April 20-26, 2009
Pete Kozma	June 8-14, 2009
Tyler Henley	July 13-19, 2009
Andrew Brown	Aug. 24-30, 2009
Andrew Brown	April 8-18, 2010
Pete Kozma	May 3-9, 2010
Aaron Luna	June 14-21, 2010
Steven Hill	July 11-18, 2010
Matt Carpenter	July 19-25, 2010
Matt Carpenter	Aug. 2-8, 2010
Andrew Brown	Aug. 24-30, 2010
Alex Castellanos	April 18-25, 2011
Alex Castellanos	May 16-23, 2011
Ryan Jackson	July 25-Aug. 1, 2011

Julie 24-July 1, 2016
July 23-29, 2018
July 8-14, 2019
TCHER OF THE WEEK
April 25-May 1, 2005
May 30-June 5, 2005
August 8-14, 2005
June 25-July 2, 2007
Aug. 27-Sept. 4, 2007
May 19-25, 2008
May 26-June 1, 2008
June 23-29, 2008
July 28-Aug. 3, 2008
June 22-28, 2009
June 29-July 5, 2009
May 31-June 7, 2010
July 26-Aug. 2, 2010
May 2-9, 2011
Aug. 22-29, 2011
Aug. 5-11, 2013
Aug. 12-18, 2013
May 5-11, 2014
June 9-15, 2014
May 4-10, 2015
June 1-7, 2015
June 8-14, 2015
August 10-16, 2015
April 25-May 1, 2016
May 30-June 5, 2016
July 4-10, 2016
July 11-17, 2016
April 17-23, 2017
May 15-21, 2017
July 10-16, 2017
July 16-22, 2018
July 30-Aug. 5, 2018
May 6-12, 2019
June 10-16, 2019
June 24-30, 2019



SPRINGFIELD ALL-STARS

2005

Mid-Season: P Randy Leek, INF Travis Hanson, C Robinson Cancel, OF Tyler Minges

Post-Season: P Randy Leek, INF Travis Hanson, OF Tyler Minges

วกกร

Mid-Season: P Stuart Pomeranz, P Mark Worrell, OF Reid Gorecki, INF Rico Washington

2007

Mid-Season: P Chris Perez, C Bryan Anderson, OF Colby Rasmus, OF Juan Richardson, P Jaime Garcia, INF Jarrett Hoffpauir, OF Sean Danielson, P Mitchell Boggs Post-Season: P Chris Perez, C Bryan Anderson, OF Colby Rasmus

วกกร

Mid-Season: 3B Allen Craig, SS Tyler Greene, C Brandon Yarbrough, OF Jon Jay, P Jess Todd, P Fernando Salas, P Luke Gregerson, OF Shane Robinson

Post-Season: P Jess Todd, C Fernando Salas, 3B Allen Craig

2009

Mid-Season: INF Daniel Descalso, OF Tyler Henley, INF Pete Kozma, C Steven Hill, OF Daryl Jones, P Trey Hearne, P Lance Lynn, P Francisco Samuel, INF Mark Hamilton Post-Season: INF Daniel Descalso, OF Tyler Henley, P Trey Hearne, P Lance Lynn

2010

Mid-Season: INF Brian Broderick, INF Matt Carpenter, OF Adron Chambers, P Scott Gorgen, C Steven Hill, P Blake King, P David Kopp, OF Aaron Luna, P Adam Reifer, P Eduardo Sanchez, INF Curt Smith Post-Season: INF Matt Carpenter, C Steven Hill, P David Kopp

2011

Mid-Season: INF Matt Adams, P Michael Blazek, OF Alex Castellanos, P Michael Cleto, P Sam Freeman, INF Ryan Jackson Post-Season: INF Matt Adams, INF Ryan Jackson, P Shelby Miller

2012

Mid-Season: INF Kolten Wong, OF Oscar Taveras, INF Jermaine Curtis, C Audrey Perez, P Trevor Rosenthal, P Keith Butler

Post-Season: OF Oscar Taveras, P Trevor Rosenthal, INF Kolten Wong,

2012 Post-Season (cont.): P Keith Butler, P Seth Maness

2013

Mid-Season: INF Ruben Gotay, OF Chris Swauger, P Tim Cooney, P Heath Wyatt, P Kevin Thomas, P Keith Butler, P Deryk Hooker, OF Tommy Pham, OF Mike O'Neill Post-Season: INF Ruben Gotay, OF Mike O'Neill

2014

Mid-Season: C Cody Stanley, INF Jonathan Rodriguez, P Kyle Hald, OF James Ramsey, P Marco Gonzales, P Joey Donofrio Post-Season: C Cody Stanley, OF James Ramsey

2015

Mid-Season: OF Jeremy Hazelbaker, C Michael Ohlman, OF Charlie Tilson, P Kyle Barraclough, P Joey Donofrio, P Arturo Reyes, P Chris Thomas

Post-Season: OF Charlie Tilson, C Michael Ohlman, P Arturo Reyes

2016

Mid-Season: OF Harrison Bader, INF Luke Voit, C Carson Kelly, INF Bruce Caldwell, INF Paul DeJong, P Daniel Ponce De Leon, P Josh Lucas, P Mike Mayers

Post-Season: INF Luke Voit, P Luke Weaver

2017

Mid-Season: P Corey Baker, OF Anthony Garcia, P Dakota Hudson, OF Oscar Mercado, P Matt Pearce, P Jack Flaherty, OF Adolis Garcia, INF Alex Mejia

Post-Season: P Jack Flaherty, OF Anthony Garcia, P Dakota Hudson, P Matt Pearce

2018

Mid-Season: INF Tommy Edman, OF Victor Roache, OF Lane Thomas, P Chris Ellis, P Conner Greene, P Connor Jones, P Jake Woodford, P Ramon Santos, P Yeison Medina Post-Season: OF Lane Thomas

2019

Mid-Season: OF Dylan Carlson, P Austin Warner Post-Season: OF Dylan Carlson

ALL-STAR GAME MVP (1)

Cody Stanley 2014

CARDINALS ALL-STAR HOME RUNS			
Batter	Year	Inn.	MOB
Matt Adams	2011	6	0
Oscar Taveras	2012	4	1
Cody Stanley	2014	4	1
Bruce Caldwell	2016	7	2

All-Time Roster & Jersey Numbers

A
Acevedo, Jhohan (#30)
Bader, Harrison (#33, 5)2016 Baker Corey (#12, 21, 11, 32, 38)
Bader, Harrison (#33, 5)
, , ,
Cabrera, Genesis (#3)
Carter, Eric (#15, 43)2017-18 Castellanos, Hugo (#26)2007 Castillo, Juan (#29)2013 Castillo, Richard (#27, 12, 33)2011-

leto,			Ľ	5110	<u> </u>	ч
	Mailcol	(#41)			20.	11
onlo	Maikei	(#41)	•••••		20.	17
Conte	Jorom	(#33).	١		20.	75
loon,	y Tim	y (#40 /#47))		200	12
oone	y, Kyle Jerem ey, Tim er, Mich lius, Jo	(π+1). #) lacl	38/		20.	17
`orna	line le	nath:	30) m (#	28 29	201	۷ i ス.
JOITIC	1143, 50	matric	111 (112	20, 23,	201	J 15
`orrig	an Chi	ric (#3	2)		2012-	13
ottor	n Nate	(#35)	۷,		2012	15
nx 7	ack (#7	(1100). ')			20	11
raig	Allen (#5 44)	2007	7-08. '	11
resse	e. Brad	(#18.	22)		200	05
ruz.	Jesus	(#40).			201	L9
Cruz. I	Luis (#2	26. 25)		2015-	17
Cruz, T	Fony (#	1Ó, 16	5, 5)		2009-2	10
Cumm	ings, .	Jerem	y (#3	4)	200	05
Curtis	, Jerma	aine (#	‡30, i	21, 5,	22)	
	• • • • • • • • • • • • • • • • • • • •				2010-:	12
Cutler	lius, Jo an, Chin, Nate ack (#7 Allen (e), Brad Jesus (# Jesus (# Tony (# nings,, Jerman, , Jerman,	ie (#16	5, 30,	37)	2010-2	11
		,	,			
Daley,	Gary (ls, Adai lson, S	#44, 3	3, 51)	2009-1	10
)anie	ls, Adai	m (#36	5, 22,	32)	2007-0	98
Janiei	son, S	ean (#	27)		200) (
ayto	n, Patı	rick (#	32).	•••••	201	L9
e La	Cruz, L	uis (#3	30)		20.	TU
Jegeri	man, E us, Ant ug, Pau do, Rar rco, Ma , Nick (aaie (#22)	2)	200	J9
JeJes JeJes	us, And	01110 (1 /#12)	#5, 2	٥)	2009 20	10
JeJon	g, Pau	non (+	+10	IE) 2	20.	10
reigai	JO, IVAI	11011 (7	113, .	10)2	.010-1	12
)oMai	rco Ma	++ (#3)			200	15
)erha	Nick (#23 3	1 21	18)	200	9.
CIDA	lso, Da Josh (#	n 20, 0	-,	, 10,	200	12
)esca	lso Da	niel (±	±10 1	3)	2008-0	79
)ew .	losh (#	19 39)	,	200	าล
Diano	ules. M	ark (#	40)		20	10
Diaz. A	Josh (# ules, M Aledmy	s (#31	. 16.	43)	2014-	16
Diaz	Juan (#	37)		, , , , ,	2005-0	06
Dickso	n, Bra	ndon	(#24)		2008-0	09
Diekro	eger, [Danny	(#30	, 15)	20	17
Oobza	nski, I	Bryan	(#39)	201	L9
Oobza Oonof	nski, I rio, Jo	Bryan ey (#1	(# 3 9 5, 43))	20 1 2014-1	19 16
	Juan (# on, Bra peger, [nnski, I rio, Jo Dennis					
Dove, Doyne Drake,	e, Cory Blake	(#35, (#35, (#26,	38) 23, 2	9)	2005-0 2016-1	06 18
Dove, Doyne Drake,	e, Cory Blake	(#35, (#35, (#26,	38) 23, 2	9)	2005-0 2016-1	06 18
Dove, Doyne Drake,		(#35, (#35, (#26,	38) 23, 2	9)	2005-0 2016-1	06 18
Dove, Doyne Drake, Dryer, Dunca Dykstr	e, Cory , Blake Matt (in, Eric ra, Luk	(#35, (#35, (#26, #40) (#15).e (#37	38) 23, 2)	9)	200 2005-0 2016-1 200 201	06 18 06 11
Dove, Doyne Drake, Dryer, Dunca Dykstr	e, Cory , Blake Matt (in, Eric ra, Luk	(#35, (#35, (#26, #40) (#15).e (#37	38) 23, 2)	9)	200 2005-0 2016-1 200 201	06 18 06 11
Dove, Doyne Drake, Dryer, Dunca Dykstr	e, Cory , Blake Matt (in, Eric ra, Luk	(#35, (#35, (#26, #40) (#15).e (#37	38) 23, 2)	9)	200 2005-0 2016-1 200 201	06 18 06 11
Dove, Doyne Drake, Dryer, Dunca Dykstr	e, Cory , Blake Matt (in, Eric ra, Luk	(#35, (#35, (#26, #40) (#15).e (#37	38) 23, 2)	9)	200 2005-0 2016-1 200 201	06 18 06 11
Dove, Doyne Drake, Dryer, Dunca Dykstr	e, Cory , Blake Matt (in, Eric ra, Luk	(#35, (#35, (#26, #40) (#15).e (#37	38) 23, 2)	9)	200 2005-0 2016-1 200 201	06 18 06 11
Dove, Doyne Drake, Dryer, Dunca Dykstr	e, Cory , Blake Matt (in, Eric ra, Luk	(#35, (#35, (#26, #40) (#15).e (#37	38) 23, 2)	9)	200 2005-0 2016-1 200 201	06 18 06 11
Dove, Doyne Drake, Dryer, Dunca Dykstr	e, Cory , Blake Matt (in, Eric ra, Luk	(#35, (#35, (#26, #40) (#15).e (#37	38) 23, 2)	9)	200 2005-0 2016-1 200 201	06 18 06 11
Dove, Doyne Drake, Dryer, Dunca Dykstr	e, Cory , Blake Matt (in, Eric ra, Luk	(#35, (#35, (#26, #40) (#15).e (#37	38) 23, 2)	9)	200 2005-0 2016-1 200 201	06 18 06 11
Dove, Doyne Drake, Dryer, Dunca Dykstr	e, Cory , Blake Matt (in, Eric ra, Luk	(#35, (#35, (#26, #40) (#15).e (#37	38) 23, 2)	9)	200 2005-0 2016-1 200 201	06 18 06 11
Dove, Doyne Drake, Dryer, Dunca Dykstr	e, Cory , Blake Matt (in, Eric ra, Luk	(#35, (#35, (#26, #40) (#15).e (#37	38) 23, 2)	9)	200 2005-0 2016-1 200 201	06 18 06 11
Dove, Doyne Drake, Dryer, Dunca Dykstr	e, Cory , Blake Matt (in, Eric ra, Luk	(#35, (#35, (#26, #40) (#15).e (#37	38) 23, 2)	9)	200 2005-0 2016-1 200 201	06 18 06 11
Dove, Doyne Drake, Dryer, Dunca Dykstr	e, Cory Blake	(#35, (#35, (#26, #40) (#15).e (#37	38) 23, 2)	9)	200 2005-0 2016-1 200 201	06 18 06 11
Dove,	Tom (formall and the second and the	(#35) (#35, (#26, (#26, (#40) (#15).ee (#37 , Pedrumy (# #36) 40, 7). , Juan in (#8, 0 (#37, (#40, 2)	38) 23, 2) 5 (#40 (#40, 28, 13, 32) (22)	9)2)2	200 2005-(2016-1200201201201201201200 2016-1200 2005-(200	10 18 10 17 18 17 17 17 17 17 17 17
Dove,	Tom (formall and the second and the	(#35) (#35, (#26, (#26, (#40) (#15).ee (#37 , Pedrumy (# #36) 40, 7). , Juan in (#8, 0 (#37, (#40, 2)	38) 23, 2) 5 (#40 (#40, 28, 13, 32) (22)	9)2)2	200 2005-(2016-1200201201201201201201200 2016-1200 2005-(200	10 18 10 17 18 17 17 17 17 17 17 17
Dove,	Tom (formall and the second and the	(#35) (#35, (#26, (#26, (#40) (#15).ee (#37 , Pedrumy (# #36) 40, 7). , Juan in (#8, 0 (#37, (#40, 2)	38) 23, 2) 5 (#40 (#40, 28, 13, 32) (22)	9)2)2	200 2005-(2016-1200201201201201201201200 2016-1200 2005-(200	10 18 10 17 18 17 17 17 17 17 17 17
Dove,	Tom (formall and the second and the	(#35) (#35, (#26, (#26, (#40) (#15).ee (#37 , Pedrumy (# #36) 40, 7). , Juan in (#8, 0 (#37, (#40, 2)	38) 23, 2) 5 (#40 (#40, 28, 13, 32) (22)	9)2)2	200 2005-(2016-1200201201201201201201200 2016-1200 2005-(200	10 18 10 17 18 17 17 17 17 17 17 17
Dove,	Tom (formall and the second and the	(#35) (#35, (#26, (#26, (#40) (#15).ee (#37 , Pedrumy (# #36) 40, 7). , Juan in (#8, 0 (#37, (#40, 2)	38) 23, 2) 5 (#40 (#40, 28, 13, 32) (22)	9)2)2	200 2005-(2016-1200201201201201201201200 2016-1200 2005-(200	10 18 10 17 18 17 17 17 17 17 17 17
oove, each of the control of the con	Tom (chemistry), Blake, Matt (chemistry), Blake, Matt (chemistry), Tom (chemistry), Tom (chemistry), Tom (chemistry), Tom (chemistry), Tom (chemistry), Jacob, Terry de, Alea, John (chemistry), Jacob, Terry de, Alea, John (chemistry), Jacob, Terry a, Anth	(#35, (#36, #40) (#15).e (#37, #33), Pedrimy (#15).b (#37, Juannin (#8, Juannin (#84, 7)., Juannin (#8, 7).	7, 32 (#40, 22) (#40, 32)	9))22) 4 4, 19]	201 2005-(- 2005-(106 118 118 119 117 118 117 118 117 118 119 119 119 119 119 119
oove, each of the control of the con	Tom (chemistry), Blake, Matt (chemistry), Blake, Matt (chemistry), Tom (chemistry), Tom (chemistry), Tom (chemistry), Tom (chemistry), Tom (chemistry), Jacob, Terry de, Alea, John (chemistry), Jacob, Terry de, Alea, John (chemistry), Jacob, Terry a, Anth	(#35, (#36, #40) (#15).e (#37, #33), Pedrimy (#15).b (#37, Juannin (#8, Juannin (#84, 7)., Juannin (#8, 7).	7, 32 (#40, 22) (#40, 32)	9))22) 4 4, 19]	201 2005-(- 2005-(106 118 118 119 117 118 117 118 117 118 119 119 119 119 119 119
oove, ooyne, ooy	Definis , Cory , Blake Matt (in, Erica , Luke Tom (nendia , Tom (nendia , Tom (nendia) Tom (nendia	(#35, (#26, (#37,	38) 223, 22) 00 (#3 221) (#40 28, : 32) 222) 11) 13 , 30 , 14	99) 12) 144, 19	201201201201201201201201201201201201201201201201	106 118 107 118 107 107 107 107 107 107 107 107 107 107
oove, eoore, construction of the construction	Dennis , c, Cory , Blake Matt , car , Luk Tom (nendia , Tom (nendia , Tom de, Ale , Jacob , Terry de, Ale , Ale , Mike (i, Anth Mike (Mike (Mike (Mike (Mike ((#35, (#26, #40) (#15). (#37, #40) (#15). (#15). (#15). (#15). (#15). (#15). (#17). (38) 23, 22 30, 22 30, 22 31, 30 31, 30 32, 30 33, 30 30,	99)	201201201201201201201201201201201	00000000000000000000000000000000000000
oove, ooyne, ooy	Dennis Action of the control of the	(#35, (#26, (#26, #40)	38) 23, 22 30 (#3 221) 7, 32 (#40 28, : 32) 11) 11) 14, 30 14, 30 14, 30	99) 99) 100,		100 100 100 100 100 100 100 100 100 100
oove, ooyne, ooy	Definis , Cory , Blake Matt (in, Erica , Luke Tom (nendia , Tom (nendia , Tom (nendia) Tom (nendia	(#35, (#26, (#26, #40)	38) 23, 22 30 (#3 221) 7, 32 (#40 28, : 32) 11) 11) 14, 30 14, 30 14, 30	99) 99) 190,		100 100 100 100 100 100 100 100 100 100

ipers
Folli, Mike (#8)
Freese, David (#25)
G
Gallen, Zac (#3)2017 Garceau, Shaun (#12)2010 Garcia, Anthony (#44, 21, 15)2015
Garcia, Isaa (#32, 47)
Garcia, Jose (#22, 29)
Goetzman, Granden (#44)2016 Gomber, Austin (#32, 31, 11) 2016-17, '19
Gonzales, Marco (#44, 43)
Greene, Khalil (#36)
Grichuk, Randal (#21)2017 Guerrero, Henry (#36, 7, 24)2007
н
Haberer, Eric (#19)2006-07 Haerther, Cody (#16, 15, 10)2005-
Hald, Kyle (#30, 22)2014-15 Hamilton, Mark (#25, 15)2007-09 Hanson, Travis (#23, 22, 16)2005-
17 Hawkins, Joey (#3)



All-Time Roster & Jersey Numbers

Hernandez, Elvis (#29)2009
Herr, Aaron (#38)2005
Harrara Ivan (#30)2005
Herrera, Ivan (#38)2018
Herrera, Juan (#16)2016
Herrera, Ivan (#38)2018 Herrera, Juan (#16)2016 Herron, Tyler (#24)2008-09
Heyer, Kurt (#26, 31, 32)2014-16 Hill, Steven (#18, 21)2008-11 Hoffpauir, Jarrett (#10)2006-07
Hill. Steven (#18, 21)2008-11
Hoffpauir Jarrett (#10) 2006-07
Holland Grog (#26) 2010
Holland, Greg (#26)2018 Honel, Kris (#27)2008 Hooker, Deryk (#19, 27)2011-13
Honel, Kris (#21)2008
Hooker, Deryk (#19, 27)2011-13
Hudson Dakota (#34) 2016-17
Hurst, Scott (#16, 7)2019
, , , , , , , , , , , , , , , , , , , ,
į –
Ingram D'Marque (#21 21) 2011
Ingram, D'Marcus (#21, 31)2011
Isringhausen, Jason (#41)2008
J
Jackson, Ryan (#23)2011
Jacobs Chris (#44) 2016
Jacobs, Chris (#44)2016 Jaramillo, Milko (#10)2005
Jaiaiiiiiiiiiiiiiiiiiiiiiiiiiiiiiiiiii
Jay, Jon (#23)2007
Jenner, Jesse (#3, 7, 43)2016-17
Jay, Jon (#23)
Jones, Connor (#30, 31, 40, 33)
2017-19
Ionos Dand (#20 4) 2009 11
Johnson, Gabe (#5, 35)2005-06
K
Katz, Mason (#4)2016
Keener Jonathan (#47) 2014
Kelly, Carson (#5)2016 Kelly, Carson (#5)2016
Kelly Ice (#22) 2011
Kelly, Joe (#22)2011
Kelly, Joe (#22)2011 Kiekhefer, Dean (#47, 46, 40)2013-
1/
King, Blake (#27)2009-10
Kinney Josh (#34 33) 2005 '08
Kirtley 7ach (#31, 27) 2019
Kirtley, Zach (#31, 27)2019
Kirtley, Zach (#31, 27)2019 Knizner, Andrew (#27)2017-18
King, Blake (#27)
Kirtley, Zach (#31, 27)2019 Knizner, Andrew (#27)2017-18 Kopp, David (44)2009-11 Kozma, Pete (#11, 27, 5)2009-10
Kirtley, Zach (#31, 27)2019 Knizner, Andrew (#27)2017-18 Kopp, David (44)2009-11 Kozma, Pete (#11, 27, 5)2009-10 Kruczynski, Evan (#31, 35)2018-
Kopp, David (44)2009-11 Kozma, Pete (#11, 27, 5)2009-10 Kruczynski, Evan (#31, 35)2018-
Kopp, David (44)2009-11 Kozma, Pete (#11, 27, 5)2009-10 Kruczynski, Evan (#31, 35)2018-
Kozma, Pete (#11, 27, 5)2009-10 Kruczynski, Evan (#31, 35)2018-
Kopp, David (44)2009-11 Kozma, Pete (#11, 27, 5)2009-10 Kruczynski, Evan (#31, 35)2018-
Kozma, Pete (#11, 27, 5)2009-10 Kruczynski, Evan (#31, 35)2018
Kozma, Pete (#11, 27, 5)2009-10 Kruczynski, Evan (#31, 35)2018
Kozma, Pete (#11, 27, 5)2009-10 Kruczynski, Evan (#31, 35)2018
Kozma, Pete (#11, 27, 5)
Kruczynski, Evan (#31, 35)2018
Kozma, Pete (#11, 27, 5)
Kopin, David (44)
Kopin, David (44)
Kopma, Pete (#11, 27, 5)
Kopma, Pete (#11, 27, 5)
Kozma, Pete (#11, 27, 5)
Kozma, Pete (#11, 27, 5)
Kopma, Pete (#11, 27, 5)
Kozma, Pete (#11, 27, 5)
Kopin, David (44)
Kopma, Pete (#11, 27, 5)
Kopin, David (44)
Kopin, David (44)

e Rostei	r & .	Iers	ey N
Maness, Seth Martin, Brian Martinez, Car Martinez, Daiy	(#22)		2006
Martinez, Jere	mv (#4	0. 15. 8)	2017-
Martinez, Jos	e (#28.	25, 31)	2018-
Martinez, Jos Martini, Nick (e (#46) #5, 47, 3	3, 26, 33	19 2019 , 21)
Mather, Joe (# McClellan, Kyl McCormick, M McCoy, MIke (; McElroy Jr., C. McGregor, Sco	□ (#38)		2007
McGuire, Deck McKinney, Ian McKinght, Bla Mears, Chris (Meaux, Ryan (Medina, Yeison Meisner, Case Mejia, Alex (#1 Melker, Adam Melling, Tyler Mendoza, Eva Mendoza, Eva	(#40, 3) ke (#30) #36) (#43) n (#43) ey (#26, 4) (#26, 4) (#35) an (#35)	, 4)	2016-18 2016-17 2016-17 2005 2007 2018 2018-19 2012-13 2015 2018-19 9)
Mercado, Osca Meyer, Matt (# Miclat, Greg (# Mieses, Johan Mikrut, Jonath Miles, Aaron (: Miller, Shelby Miller, Travis (: Minges, Tyler Miranda, Dann Molina, Yadie Montero, Eleh Morales, Andr	ar (#26) 440) 13) 1415, 1415, 1412) 1426) 1426) 1426) 1426) 1438 144) 145) 146)	41)	2017 2010 2014 2018-19 2008 2010 2011 2015 2005 2013-14
Mortensen, Cl Moss, Brandon Motte, Jason (ayton († 1 (#22). #36, 28	#32) , 18, 32)	2008
Moylan, Dan (; Mulder, Mark (Mulligan, Case Munoz, Yairo (Mura, Kyle (#3	(#36) v (#22	38)	2009-11
Nazario, Iden	N.	47)	2012
Nelson, Dan (Nelson, Joe (# Nielsen, Trey (Nieto, Arquim	#36) 31) #27) edes (#	12, 11, 3	2014-15 2008 2005 2016-17 31)
Nogwoski, Joh Nootbaar, La Norrick, Tyler Nussbeck, Ma	nn (#47, rs (#43 (#26, 29	, 34)) 9)	2010-11 2017-18 2019 2009-10
Olkers D.	0	22) 5	017 116
O'Keefe, Bria O'Neill, Mike (O'Neill, Tyler O'Reilly, Mike Ohlman, Mich	#23, 7, . (#27, 4 0 • (#30. 1	11, 4) 0) 1 8)	2012-15 2019 2 018-19

0-1 Ki (#27 20)	
Ool, Kevin (#27, 30)20 Ortega, Rafael (#5)Osnowitz, Mitchell (#15, 4) Ottavino, Adam (#30) Oviedo, Johan (#44)	2014 .2019 2008
P	
Pagnozzi, Matt (#22, 19, 5)	.2005,
Pals, Jordan (#41)20	07-08 05-06
Parise, Pete (#16)	
Parisi, Mike (#18) Parker, Tyler (#32, 33, 11)	2006
Parker, Tyler (#32, 33, 11)	2005
Parsons, Tommy (#11) Patterson, Jacob (#34)	.2019
Pearce. Josh (#19)	2015
Pearce, Josh (#19) Pearce, Matt (#16, 37, 12, 19, 40)
20 Pena, Brayan (#41, 44)20	16-18
Peralta, Jhonny (#30)	2016 2016
Perdomo, Luis (#19)	2008
Perdomo, Luis (#19)	11-13
Perez, Chris (#35)	2007
Perez, Williams (#21)	2019 2019
Perez, Chris (#35) Perez, Williams (#21) Perri, Michael (#32) Perry, Chris (#33, 29, 34)	2013,
Peterson, Shane (#15)	15-16
Peterson, Shane (#15)	2009
Petrick 7ach (#40, 31)20	114-15 113-14
Petrick, Zach (#32)20 Pham, Tommy (#44, 24, 4, 22, 2 2010-1	7, 16)
2010-1	3, '16
Pina, Leobaldo (#19)	2017
Pina, Leobaldo (#19) Pinder, Chase (#33, 3, 12)20 Piscotty, Stephen (#12, 48)	2013
	'17
Polanco, Jhonny (#44)	
Pomeranz, Stuart (#25)20	2016
Ponce de Leon, Daniel (#23) Popkins, David (#16, 23)	2010
Pressley, Josh (#39)	2006
Pressley, Josh (#39) Pritchard, Neal (#32, 21, 3)20 Pulsipher, Bill (#33)	12-13
Pulsinher Bill (#33)	
Punto Nick (#22)	2005 2011
Punto, Nick (#22)	2005
Punto, Nick (#22)	2011
Punto, Nick (#22)	2011
Punto, Nick (#22)	2011
R Rada, Jose (#36) Radack, Collin (#19) Rahmatulla, Tyler (#29) Ramirez, Roel (#41, 28)20	2011 2011 2016 2013
R Rada, Jose (#36) Radack, Collin (#19) Rahmatulla, Tyler (#29) Ramirez, Roel (#41, 28)20 Ramsey, James (#40, 3, 7, 23).	2011 2011 2016 2013
Rada, Jose (#36)	2011 2011 2016 2013 18-19
Rada, Jose (#36)	2011 2011 2016 2013 18-19
R Rada, Jose (#36)	2011 2011 2016 2013 18-19
R Rada, Jose (#36) Radack, Collin (#19) Rahmatulla, Tyler (#29) Ramirez, Roel (#41, 28)20 Ramsey, James (#40, 3, 7, 23) 20 Rapoport, Jim (#7, 27)20 Rasmus, Casey (#22) Rasmus, Colby (#4) Rauschenberger, Cory (#44) Rauschenberger, Cory (#44)	2011 2011 2016 2013 18-19
R Rada, Jose (#36)	2011 2016 2013 18-19
R Rada, Jose (#36)	2011 2016 2013 18-19
R Rada, Jose (#36) Radack, Collin (#19) Rahmatulla, Tyler (#29) Ramirez, Roel (#41, 28)20 Ramsey, James (#40, 3, 7, 23) 20 Rapoport, Jim (#7, 27) 20 Rasmus, Casey (#22) Rasmus, Colby (#4) Rauschenberger, Cory (#44) 2007-C Rawson, Anthony (#27) Reed, Jimmy (#3, 40)2014-1 Reid, Chase (#35, 11).	2011 2011 2016 2013 18-19 2013 2013 2007 2007
R Rada, Jose (#36) Radack, Collin (#19) Rahmatulla, Tyler (#29) Ramirez, Roel (#41, 28)20 Ramsey, James (#40, 3, 7, 23)	2011 2011 2016 2013 18-19 2013 2013 2013 2007 2005 2005 2012
R Rada, Jose (#36)	2011 2016 2016 2013 18-19 2013 2007 2007 2005 2012 2010 2012
R Rada, Jose (#36) Radack, Collin (#19) Rahmatulla, Tyler (#29) Ramirez, Roel (#41, 28)20 Ramsey, James (#40, 3, 7, 23) 20 Rapoport, Jim (#7, 27) Rasmus, Casey (#22) Rasmus, Colby (#44) Rauschenberger, Cory (#44) 2007-C Rawson, Anthony (#27) Reed, Jimmy (#3, 40)2014-1 Reid, Chase (#35, 11) Reifer, Adam (#26) Reyes, Alex (#19, 26) Reyes, Arturo (#36) Reyes, Arturo (#36) Reyes, Robelys (#26)	2011 2011 2016 2013 18-19
R Rada, Jose (#36)	2011 2011 2016 2013 18-19
R Rada, Jose (#36)	2011 2011 2016 2013 18-19
Rada, Jose (#36)	2011 2013 2013 118-19 2013 2013 2010 2013 2007 2012 2010 2015 2015 2016 2016 2016 2016
Rada, Jose (#36)	2011 2013 2013 118-19 2013 2013 2010 2013 2007 2012 2010 2015 2015 2016 2016 2016 2016
R Rada, Jose (#36) Radack, Collin (#19) Rahmatulla, Tyler (#29) Ramirez, Roel (#41, 28)20 Ramsey, James (#40, 3, 7, 23)	20112011201320132013201320132015201520152016201820192019
R Rada, Jose (#36) Radack, Collin (#19) Rahmatulla, Tyler (#29) Ramirez, Roel (#41, 28)20 Ramsey, James (#40, 3, 7, 23)	20112016201320132013201320132017201220102013201620162016201620162016201620162016201820152016201820152018
R Rada, Jose (#36) Radack, Collin (#19) Rahmatulla, Tyler (#29) Ramirez, Roel (#41, 28)20 Ramsey, James (#40, 3, 7, 23)	20112016201320132013201320132017201220102013201620162016201620162016201620162016201820152016201820152018
R Rada, Jose (#36) Radack, Collin (#19) Rahmatulla, Tyler (#29) Ramirez, Roel (#41, 28)20 Ramsey, James (#40, 3, 7, 23)	20112016201320132013201320132017201220102013201620162016201620162016201620162016201820152016201820152018
R Rada, Jose (#36) Radack, Collin (#19) Rahmatulla, Tyler (#29) Ramirez, Roel (#41, 28)20 Ramsey, James (#40, 3, 7, 23)	20112016201320132013201320132017201220102013201620162016201620162016201620162016201820152016201820152018



All-Time Roster & Jersey Numbers

	AII-TI
Romak, Jamie (#41) Rondon, Angel (#35, 38) Rondon, Jorge (#40, 57)	2012
Rondon, Jorge (#40, 57)	2011-12
Rosario, Alberto (#23)	2015
Rosario Rainel (#29)	2012
Rosenthal, Trevor (#44) Rowland, Robby (#33, 22)	2012
Rowland, Robby (#33, 22)	2015-16
Rowlett, Casey (#11)	2007-08
Rundles, Rich (#44) Russ, Chris (#21, 31)	2006-07
Russell Zach (#19)	2013
Rust, Evan (#39)	2005
Rust, Evan (#39) Ryan, Brendan (#44, 26)	2005-06,
	'08
s	
Sadlowski, Kyle (#19)	2008
Salas, Fernando (#38) Samuel, Francisco (#19)	2008-09
Samuel, Francisco (#19)	2009-11
Sanchez, Danilo (#33)	2007
Sanchez, Eduardo (#29, 2	7)2009-
Santos, Ramon (#46)	
Scalamandre, Rich (#44, 1	2)2005-
	06
Scherer, Matt (#41)	2007-08
Schneider, Scott (#29, 16)	2011-12
Schumacher, Cody (#32)	2015
Schutzenhofer, Andy (#22 Scruggs, Xavier (#39, 15)	2010
Scruggs, Navier (#39, 15)	2010, '12 ₋ 13
Sedbrook, Colt (#11)	2009-10
Seferina, Darren (#19, 8)	2017-18
Shaban, Ronnie (#15, 47).	2014-16
Shaffer, Jake (#31)	2012
Sherriff, Ryan (#38, 37)	2013-15
Sexton, Austin (#7)	2007-08
Shorey, Mark (#40) Siegrist, Kevin (#37, 35, 34	. 44)
	2012-14
Sierra Magnetiris (#29)	2017
Sillman, Mike (#29)	2007
Smith Curt (#29 22 18) 2	2011-12 009-10 '14
Sohn, Andrew (#26, 7, 21)	2015-16
Sillman, Mike (#29) Simpson, Jesse (#16, 39) Smith, Curt (#29, 22, 18)2 Sohn, Andrew (#26, 7, 21) Solano, Donovan (#18, 11	, 3)
Sosa, Edmundo (#28, 23). Spitz, Thomas (#5, 19, 47) Stanley, Cody (#40, 21)	2017-18
Stanley Cody (#40, 21)	2010-16
Station, Allen (#38)	2013 14
Staton, Allen (#38) Stavinoha, Nick (#33)	2006
Stitt Brian (#33)	2007
Stocks, Nick (#30)	2005
Sulbaran I C (#15)	2015-15
Stocks, Nick (#30) Stoppelman, Lee (#39, 48) Sulbaran, J.C. (#15) Swagerty, Jordan (#18, 41)2011
	13, 15
Swauger, Chris (#8, 28, 35,	
	14
T	
Tartamella, Travis (#38, 29	, 12, 4, 27).
Taveras, Oscar (#25)	2011-14
Teiada Ruhen (#16 39)	2012
Tejada, Ruben (#16, 39) Tewes, Sam (#43)	2018
Thomas, Chris (#33, 26, 31	.)2014-16
Thomas, Chris (#33, 26, 31 Thomas, Kevin (#35, 11) Thomas, Lane (#4, 3) Thompson, Nick (#22)	2011-13
Thomas, Lane (#4, 3)	2018
Thompson, NICK (#22) Thomson, Colton (#40)	2016 2018
Thon, Dickie Joe (#35)	2017
Thon, Dickie Joe (#35) Tilson, Charlie (#16, 8)	2014-15

e Roster & Jersey N
T (110T)
Todd, Jess (#27)2008 Toerner, Justin (#18, 37)2019
Triunfel Alberto (#5) 2019
Triunfel, Alberto (#5)2019 Trosclair, Stefan (#15)2018-19
Tuivailala, Sam (#44)2014
Tuivailala, Sam (#44)2014 Turgeon, Casey (#3, 21)2016-17
.,
Urias, Ramon (#3, 28)2018-19
Orias, Ramon (#3, 28)2018-19
V
Valera, Breyvic (#40, 32, 15)2012,
2014 16
Vance, Ross (#41)2017
Vander Weg, Scott (#25)2008
Vance, Ross (#41)
Vasguez, Niko (#7)2011-12
Velazco, Gerwuins (#43)2014
Voit, Luke (#18, 40)2016, '18
W Wacha, Michael (#39, 48, 22)2012,
wacna, Michael (#39, 48, 22)2012,
2008, '18
Walden Jordan (#41) 2015
Wallace, Brett (#23, 25)2008-09
Wallace, Shane (#39)2005
Walter Johnny (#31 39) 2016
Walters P.I. (#33) 2007-08
Walton, Sam (#39)2006
Warner, Austin (#26, 16)2018-19
Washington, David (#30)2015-16
Wallace, Shane (#39)
Weaver, Luke (#3) 2016 Webber, Nick (#39) 2007-08 Wellemeyer, Todd (#35) 2007 Westbrook, Jake (#35) 2013
Wellemeyer, Todd (#35)2007
Westbrook, Jake (#35)2013
Whiting, Boone (#40, 21)2012-13 Whitley, Kodi (#15)2019 Wick, Rowan (#44, 35)2016-17
Wick Rowan (#44 35) 2016-17
Wiley, Brett (#27)2015
Williams, Joe (#44)2009
Wiley, Brett (#27)
Williams Lustin (#7, 35)
Williams, Justin (#7, 25)2019 Williams, Ronnie (#12, 7, 37, 18)
2018-19
Wilson, Jacob (#7, 4, 33)2014-17
2018-19 Wilson, Jacob (#7, 4, 33)2014-17 Wisdom, Patrick (#35, 5)2014-15 Wittels Correct (#40)
Wittels, Garrett (#40)2012 Wong, Kolten (#4, 3)2012, '17
Woodford, Jake (#33)2012, 17
Worrell, Mark (#27)2016
Worrell, Mark (#27)2006 Wright, Justin (#43, 3, 31, 21, 27, 29)2012-16 Wyatt, Heath (#33, 34, 32, 22)2013,
2012-16
Wyatt, Heath (#33, 34, 32, 22)2013,
Y
Yarbrough, Brandon (#12)2008
Yepez, Juan (#5)2019 Young, Andy (#43, 12)2017-18
Young, Andy (#43, 12)2017-18
7
Zawacki Brett (#40, 28) 2011
Zawacki, Brett (#40, 28)2011 Zgardowski, Jason (#47)2018
Zimmerman, Bob (#35)2008
Zoccolillo, Pete (#19)2005 Zuercher, Zack (#22)2007-08
Zuercher, Zack (#22)2007-08



CARDINALS MAJOR LEAGUE DEBUTS

Beginning with Josh Kinney on July 3, 2006, the Springfield Cardinals have seen 115 alumni move through Hammons Field to make their Major League debut with the St. Louis Cardinals. In 2020, eight names were added to that list. The 2019 season saw the 100th alumni debut when Ryan Helsey got the call on April 16, 2019. Additionally, 27 alumni have debuted with 17 other Major League organizations over Springfield's 16 seasons.

seasons.					
PLAYER	YEARS WITH SGF	MLB DEBUT	PLAYER	YEARS WITH SGF	MLB DEBUT
Adams, Matt	2011, '13	May 20, 2012	Greene, Tyler	2007-08	April 30, 2009
Alcantara, Sandy	2007-08	Sept. 3, 2017	Greenwood, Nick	2011, '13	June 16, 2014
Anderson, Bryan	2010	April 15, 2010	Gregerson, Luke	2007-08, '18-19	April 6, 2009
Arozarena, Randy	2017-19	Aug. 14, 2019	Hamilton, Mark	2007-09	Sept. 20, 2010
Bader, Harrison	2016	July, 25, 2017	Harris, Mitch	2014	April 25, 2015
Barraclough, Kyle	2015	Aug. 7, 2015	Hawksworth, Blake	2006	June 6, 2009
Blazek, Michael	2011-13	June 22, 2013	Hazelbaker, Jeremy	2015	April 3, 2016
Boggs, Mitchell	2007	June 6, 2008	Helsley, Ryan~~	2017-18	April 16, 2019
Brebbia, John	2016	May 28, 2017	Hicks, Jordan	2017	March 29, 2018
Broderick, Brian	2009-10	April 11, 2011	Hill, Steven	2008-11	Aug. 15, 2010
Brown, Andrew	2008-10	June 12, 2011	Hoffpauir, Jarrett	2006-07	July 3, 2009
Butler, Keith	2012-13	June 1, 2013	Hudson, Dakota	2017	July 28, 2018
Cabrera, Genesis	2018	May 29, 2019	Hurst, Scott	2019	April 16, 2021
Carlson, Dylan	2019	Aug. 15, 2020	Jackson, Ryan	2011	Aug. 11, 2012
Carpenter, Matt	2010, '12, '16', '19	June 4, 2011	Jay, Jon	2007-08	April 26, 2010
Castellanos, Alex	2011	May 31, 2012	Kelly, Carson	2016	Sept. 5, 2016
Cate, Troy	2006	May 27, 2007	Kelly, Joe	2011	June 10, 2012
Cavazos, Andy	2005-06	June 7, 2007	Kiekhefer, Dean	2013-14	May 14, 2016
Chambers, Adron	2010	Sept 6., 2011	Kinney, Josh**	2005, '08	July 3, 2006
Cleto, Maikel	2011	June 2, 2011	Knizner, Andrew	2017-18	June 2, 2019
Cooney, Tim	2013	April 30, 2015	Kozma, Pete	2009-10	May 18, 2011
Craig, Allen	2007-08, '11	April 8, 2010	Lambert, Chris	2005-07	Aug. 26, 2008
Cruz, Jesus	2019	Aug. 18, 2020	Lucas, Josh	2015-16	Aug. 19, 2017
Cruz, Tony	2009-10, '14	May 24, 2011	Lynn, Lance	2009, '16	June 2, 2011
Curtis, Jermaine	2010-12	April 27, 2013	Lyons, Tyler	2012, '14	May 22, 2013
DeJong, Paul	2016	May 28, 2017	Maness, Seth	2012, '16	May 3, 2013
Descalso, Daniel	2008-09	Sept. 18, 2010	Martinez, Carlos	2012-13, '18-19	May 3, 2013
Diaz, Aledmys	2014-15	April 5, 2016	Martini, Nick	2014-17	June 6, 2018
Dickson, Brandon	2008-09	July 2, 2011	Mather, Joe	2007, '09	May 30, 2008
Dove, Dennis	2006	April 30, 2007	Mayers, Mike	2014-16	July 24, 2016
Doyne, Cory	2005-06	June 16, 2007	McClellan, Kyle	2007	April 1, 2008
Edman, Tommy	2017-18	June 8, 2019	McCoy, Mike	2005-07	Sept. 9, 2009
Elledge, Seth	2018-19	Aug. 16, 2020	Mejia, Alex	2014-17	June 29, 2017
Ellis, Chris	2017-18	March 31, 2019	Mercado, Oscar	2017	May 14, 2019
Evans, Terry	2006	June 17, 2007	Miller, Shelby	2011	Sept. 5, 2012
Fernandez, Junior	2018-19	Aug. 11, 2019	Mortensen, Clayton	2008	June 29, 2009
Fick, C.J.	2009-10	May 26, 2012	Motte, Jason	2005-07, '14	Sept. 3, 2008
Flaherty, Jack	2017	Sept. 1, 2017	Nogowski, John	2017-18	Aug. 16, 2020
Fornataro, Eric	2012	April 1, 2014	Ohlman, Mike	2015-16	May 9, 2017
Freeman, Sam	2009, '11-12	June 1, 2012	Ottavino, Adam	2008	May 29, 2010
Gallen, Zac	2017	June 20, 2019	Oviedo, Johan	2019	Aug. 19, 2020
Garcia, Adolis	2017	Aug. 8, 2018	Pagnozzi, Matt	2005, '07-08	Sept. 29, 2009
Garcia, Greg	2012, '14	April 28, 2014	Parisi, Mike	2006	May 5, 2008
Garcia, Jaime	2007-08, '12, '14, '15	July 11, 2008	Perdomo, Luis	2008	April 15, 2009
Gast, John	2011-12	May 14, 2013	Perez, Audry	2011-13	Sept. 15, 2013
Gaviglio, Sam	2014	May 11, 2017	Perez, Chris	2007	May 16, 2008
Gomber, Austin	2016-17, '19	June 2, 2018	Peterson, Shane	2009	April 16, 2013
Gonzales, Marco	2014-15	June 25, 2014	Pham, Tommy	2010-13, '16	Sept. 9, 2014
Gorecki, Reid	2005-07	Aug. 17, 2009	Piscotty, Stephen	2013, '17	July 21, 2015
,		,		- /	, , ,

Legend for Major League Cardinals: **First to debut with St. Louis ~~100th to debut with St. Louis **Bold Type** - Debuted with St. Louis Regular Type - Debuted with other team



CARDINALS MAJOR LEAGUE DEBUTS (CONTINUED)

UAKUI	NALJ MAL	UK LLAL
PLAYER	YEARS WITH SGF	MLB DEBUT
Pomeranz, Stuart	2005-06	May 7, 2012
Ponce De Leon, Daniel	2016	July 23, 2018
Ramirez, Roel	2018-19	Aug. 16, 2020
Rasmus, Colby	2007	April 7, 2009
Reyes, Alex	2015, '18	Aug. 9, 2016
Robinson, Shane	2008, '11, '13	May 7, 2009
Rondon, Jorge	2011-12	June 29, 2014
Rosario, Alberto	2015	July 9, 2016
Rosenthal, Trevor	2012	July 18, 2012
Rundles, Rich	2006	Sept. 3, 2008
Ryan, Brendan	2005-06, '08	June 2, 2007
Salas, Fernando	2008-09	May 28, 2010
Sanchez, Eduardo	2009-11	April 13, 2011
Scruggs, Xavier	2010, '12-13	Sept. 4, 2014
Sherriff, Ryan	2013-15	Aug. 25, 2017
Siegrist, Kevin	2012-14, '17	June 6, 2013
Sierra, Magneurris	2017	May 7, 2017
Solano, Donovan	2008-09, '11	May 21, 2012
Sosa, Edmundo	2017-18	Sept. 23, 2018
Stanley, Cody	2013-14	April 26, 2015
Stavinoha, Nick	2006	June 22, 2008
Tartamella, Travis	2011-14	Sept. 23, 2015
Taveras, Oscar	2012	May 31, 2014
Tilson, Charlie	2014-15	Aug. 2, 2016
Thomas, Lane	2018	April 17, 2019
Todd, Jess	2008	June 5, 2009
Tuivailala, Sam	2014	Sept. 9, 2014
Urias, Ramon	2018-19	Aug. 22, 2020
Valera, Breyvic	2012, '14-16	Sept. 5, 2017
Vargas, Ildemaro	2014	June 29, 2017
Voit, Luke	2016	June 25, 2017
Wacha, Michael	2012, '14, '18	May 30, 2013
Wallace, Brett	2008-09	July 31, 2010
Walters, P.J.	2007-08	April 17, 2009
Washington, David	2015-16	June 14, 2017
Washington, Rico	2006-07	April 1, 2008
Weaver, Luke	2016	Aug. 13, 2016
Whitley, Kodi	2019	July 26, 2020
Wick, Rowan	2016-17	Aug. 31, 2018
Wisdom, Patrick	2014-15	Aug. 12, 2018
Woodford, Jake	2018	Aug. 15, 2020
Worrell, Mark	2006	June 3, 2008
Wong, Kolten	2012, '17	Aug. 16, 2013
Young, Andy	2017-18	Aug. 1, 2020

NON-ST. LO	JUIS DEE	BUTS BY ORGANIZATION
TEAM	TOTAL	PLAYERS
Baltimore	4	Doyne, Pomeranz, Urias, Washington
Miami	3	Solano, Barraclough, Gallen
San Diego	3	Gregerson, Perdomo, Wick
Arizona	2	Vargas, Young
Cleveland	2	Rundles, Mercado
Oakland	2	Peterson, Martini
Atlanta	1	Gorecki
Chicago (AL)	1	Tilson
Colorado	1	McCoy
Detroit	1	Lambert
Houston	1	Wallace
Kansas City	1	Ellis
Los Angeles (AL)	1	Evans
Los Angeles (NL)	1	Castellanos
Seattle	1	Gaviglio
Toronto	1	Ohlman
Washington	1	Broderick



TEXAS LEAGUE POSTSEASON HISTORY

MOST POSTSEASON AP	PEARANCES	MOST CHAMPIONSHIP A	PPEARANCES
Team	Appearances	Team	Appearances
SAN ANTONIO	30	SAN ANTONIO	15
ARKANSAS	20	ARKANSAS	11
TULSA	19	MIDLAND	9
MIDLAND	14	TULSA	9
FRISCO	8	FRISCO	4
NORTHWEST ARKANSAS	7	NORTHWEST ARKANSAS	4
CORPUS CHRISTI	6	SPRINGFIELD	2
SPRINGFIELD	5	AMARILLO	1
AMARILLO	1	CORPUS CHRISTI	1

MOST TEXAS LEAGUE TITI	LES
Team	Titles
SAN ANTONIO	9
ARKANSAS	7
MIDLAND	7
TULSA	4
AMARILLO	1
CORPUS CHRISTI	1
FRISCO	1
NORTHWEST ARKANSAS	1
SPRINGFIELD	1

CARDINALS SEMIFINALS RESULTS

												(
YEAR	GAME	DATE	W/L	WINNER	LOSER	ATT.	YEAR	GAME	DATE	W/L	WINNER	LOSER	ATT.
2007	1	9/5 at SPR	W. 4-3	Boggs	Thompson	6.136	2012	1	9/5 at TUL	W. 8-6	Fornataro	Woods	2,460
	2	9/6 at SPR	W, 4-3	Scherer	Grube	7,158		2	9/6 at TUL	L, 0-3	Outman	Maness	3,658
	3	9/7 at TUL	W, 16-6	Russ	Lo	1,357		3	9/7 at SPR	W, 4-2	Siegrist	Gardner	3,481
2009	1	9/9 at SPR	L, 0-6	Lerew	Hearne	3,109		4	9/8 at SPR	L, 1-4	Hynick	Gorgen	2,786
	2	9/10 at SPR	L, 7-12	Orvella	Mulligan	3,704		5	9/9 at TUL	W, 3-1	Whiting	Houston	1,729
	3	9/12 at NWA	L, 1-2	Wood	Fick	3,664	2016	1	9/7 at SPR	L, 9-6	Stumpf	Rowland	2,647
2010	1	9/9 at NWA	W, 4-2	Gorgen	Keating	3,927		2	9/8 at SPR	W, 12-11	Wick '	Stumpf	2,598
	2	9/10 at NWA	L, 2-5	Teaford	Kopp	3,642		3	9/9 at NWA	L, 3-8	Stout	Pearce	2,477
	3	9/11 at SPR	W, 13-9	Broderick	Hardy	3,536		4	9/10 at NWA	L, 2-3	Peterson	Lucas	1,710
	4	9/12 at SPR	L, 5-6	Johnson	Gorgén	2,826			•				- 1
	5	9/13 at NWA	l 4-8	Montgomery	Hearne	2 726							

CARDINALS CHAMPIONSHIP SERIES RESULTS

YEAR	GAME	DATE	W/L	WINNER	LOSER	ATT.	YEAR	GAME	DATE	W/L	WINNER	LOSER	ATT.
2007	1	9/11 at SAN	L, 2-6	Geer	Boggs	2,571	2012	1	9/11 at SPR	W, 5-0	Martinez	Buckel	2,935
	2	9/12 at SAN	W, 6-2	Rauschenberger	Ramos	3,247		2	9/12 at SPR	W, 6-4	Hooker	Wolf	3,458
	3	9/14 at SPR	L, 2-3	LeBlanc	Walters	8,703		3	9/14 at FRI	L, 1-5	Loux	Siegrist	4,210
	4	9/15 at SPR	L. 7-11	Ekstrom	Daniels	7.143		4	9/15 at FRI	W. 2-1	Gorgen	Boscan	3.364



Springfield Cardinals All-Time Playoff Stats

BATTERS	AVG	G	AB	R	Н	2B	3B	HR	RBI	ВВ	IBB	SO	SB	CS	OBP	SLG	SF	SAC	НВР	GIDP	Е
Anderson, Bryan	.259	7	27	4	7	1	0	0	5	3	0	3	0	0	.333	.296	0	0	0	1	0
Bader, Harrison	.200	4	15	2	3	1	0	0	0	2	0	5	0	1	.333	.267	0	1	1	0	0
Boggs, Mitchell	.250	2	4	0	1	0	0	0	0	0	0	1	0	0	.250	.250	0	0	0	0	0
Brown, Andrew	.379	8	29	2	11	4	0	0	6	6	0	8	0	0	.486	.517	0	0	0	0	0
Bryan, Vaughn	.182	4	11	3	2	0	1	0	2	1	0	2	0	0	.308	.364	0	1	1	0	1
Caldwell, Bruce	.182	4	11	4	2	0	0	1	2	6	1	6	0	0	.471	.455	0	0	0	0	0
Carpenter, Matt	.400	5	20	6	8	2	0	1	5	2	1	2	0	1	.458	.650	1	0	0	1	0
Cazana Marti, Amaury	.179	7	28	4	5	1	0	1	4	4	0	5	0	0	.281	.321	0	0	0	1	0
Craig, Allen	.208	7	24	4	5	0	0	1	3	4	0	6	0	0	.345	.333	1	0	0	0	3
Cruz, Luis	.556	3	9	0	5	1	0	0	0	1	0	2	0	0	.636	.667	0	0	1	0	1
Cruz, Tony	.200	3	10	1	2	0	0	0	2	1	0	1	0	0	.273	.200	0	0	0	0	0
Curtis, Jermaine	.277	12	47	5	13	1	0	0	4	5	0	7	0	1	.358	.319	0	0	1	0	0
DeJesus, Antone	.286	3	7	1	2	0	1	0	0	2	0	2	0	0	.444	.571	0	1	0	0	1
DeJong, Paul	.176	4	17	2	3	0	0	1	3	0	0	6	0	0	.222	.353	0	0	1	1	0
Derba, Nick	.313	5	16	4	5	2	0	0	3	4	0	5	0	0	.450	.438	0	0	0	0	0
Diaz, Aledmys	.154	3	13	0	2	1	0	0	1	0	0	2	0	0	.143	.231	1	0	0	1	0
Drake, Blake	.000	1	1	1	0	0	0	0	0	0	0	0	0	0	.000	.000	0	0	0	0	0
Garcia, Greg	.241	9	29	4	7	0	0	2	6	3	0	6	0	0	.371	.448	0	0	3	0	6
Garcia, Jose	.111	4	9	0	1	0	0	0	0	1	0	2	0	0	.200	.111	0	0	0	0	0
Gorecki, Reid	.000	5	6	3	0	0	0	0	0	5	0	2	1	0	.455	.000	0	0	0	0	0
Gorgen, Scott	.000	1	1	0	0	0	0	0	0	0	0	1	0	0	.000	.000	0	0	0	0	0
Guerrero, Henry	1.000	1	1	0	1	0	0	0	0	0	0	0	0	0	1.000	1.000	0	0	0	0	0
Haberer, Eric	.000	2	2	1	0	0	0	0	0	0	0	1	0	0	.000	.000	0	1	0	0	0
Haerther, Cody	.476	6	21	5	10	1	0	1	3	2	0	0	0	0	.542	.667	0	0	1	0	0
Hamilton, Mark	.357	7	28	6	10	0	0	4	9	2	0	4	0	0	.400	.786	0	0	0	0	0
Henley, Tyler	.300	3	10	2	3	0	0	0	0	1	0	0	1	0	.364	.300	0	0	0	1	1
Hill, Steven	.083	3	12	0	1	0	0	0	0	0	0	4	0	0	.083	.083	0	0	0	1	0
Jenner, Jesse	.000	3	4	1	0	0	0	0	0	0	0	1	0	0	.000	.000	0	0	0	0	0
Jones, Daryl	.206	8	34	3	7	4	0	0	0	1	0	7	0	0	.229	.324	0	0	0	2	0
Kozma, Peter	.281	8	32	4	9	1	0	2	6	0	0	8	1	1	.324	.500	1	0	1	1	1
Kruml, Raymond	.333	3	3	0	1	0	0	0	0	0	0	1	0	0	.333	.333	0	0	0	0	0
Lucena, Juan	.214	5	14	3	3	0	0	0	0	0	0	1	0	0	.214	.214	0	0	0	0	1
Luna, Aaron	.192	6	26	3	5	1	0	0	1	1	0	11	0	0	.276	.231	0	0	2	1	0
Maness, Seth	.000	1	2	0	0	0	0	0	0	0	0	1	0	0	.000	.000	0	0	0	0	0
Martinez, Carlos	.000	1	1	0	0	0	0	0	0	0	0	0	0	0	.000	.000	0	0	0	0	0
Martinez, Jose	.333	7	27	4	9	1	0	1	5	2	0	0	0	0	.379	.481	0	3	0	0	1
Mather, Joe	.000	3	9	1	0	0	0	0	0	2	0	4	0	1	.182	.000	0	0	0	0	2
Mejia, Alex	.250	2	8	1	2	0	0	0	2	1	0	2	0	0	.333	.250	0	0	0	0	1
Melker, Adam	.118	6	17	1	2	0	0	0	1	0	0	6	0	0	.118	.118	0	0	0	0	0
O'Neill, Mike	.231	8	13	3	3	0	0	1	3	5	0	3	0	1	.444	.462	0	0	0	0	0
Perez, Audry	.176	5	17	1	3	2	0	0	3	0	0	5	0	0	.176	.294	0	0	0	1	0
Rapoport, James	.154	3	13	1	2	1	0	0	0	0	0	3	0	0	.154	.231	0	0	0	0	0
Rasmus, Colby	.250	7	28	4	7	1	0	1	4	4	1	6	0	0	.353	.393	1	0	0	0	0
Rauschenberger, Cory	1.000	1	2	0	2	2	0	0	2	0	0	0	0	0		2.000	0	1	0	0	0
Romak, Jamie	.242	9	33	4	8	2	0	1	2	3	0	12	0	0	.324	.394	0	0	1	0	0
Rowlett, Casey	.125	5	16	2	2	0	0	0	1	1	0	3	0	0	.176	.125	0	1	0	1	1
Russ, Chris	.000	3	1	0	0	0	0	0	0	0	0	0	0	0	.000	.000	0	0	0	0	0
Scherer, Matthew	.000	3	1	0	0	0	0	0	0	0	0	0	0	0	.000	.000	0	0	0	0	0
Scruggs, Xavier	.260	14	50	10	13	2	1	2	9	3	0	21	0	0	.327	.660	2	0	0	0	1
Sedbrook, Colt	.167	2	6	1	1	0	0	0	0	0	0	2	0	0	.167	.167	0	0	0	0	1
Shorey, Mark	.250	4	4	1	1	1	0	0	1	0	0	0	0	0	.250	.500	0	0	0	0	0
Siegrist, Kevin	.000	1	2	0	0	0	0	0	0	0	0	1	0	0	.000	.000	0	0	0	0	1
Staton, Allen	.250	4	16	2	4	1	0	0	2	0	0	5	0	0	.250	.313	0	0	0	0	0
Swauger, Chris	.273	10	33	6	9	3	0	3	6	0	0	7	0	0	.294	.121	1	0	0	2	0
Tartamella, Travis	.071	4	14	0	1	0	0	0	0	0	0	5	0	0		.071	0	0	0	0	0
Taveras, Oscar	.235	9	34	3	8	4	0	0	2	3	0	2	0	1		.353	0	0	1	2	1
Voit, Luke	.500	4	18	6	9	2	0	1	4	1	0	3	0	0		.778	0	0	0	0	0
Walters, P.J.	.200	2	5	0	1	0	0	0	0	0	0	0	0	0	.200	.200	0	0	0	0	0



		ш	ш	ш.			ш.	ш-	$L_{\mathbf{a}}U$		ш	-	ш	yШ	ff S	744	6				
BATTERS (CONT.)	AVG	G	AB	R	Н	2B	3B	HR	RBI	ВВ	IBB	SO	SB	CS	OBP	SLG	SF	SAC	НВР	GIDE	PΕ
Whiting, Boone	.000	1	2	0	0	0	0	0	0	0	0	0	0	0	.000	.000	0	0	0	0	0
Vilson, Jacob	.214	4	14	1	3	2	0	1	5	1	0	2	0	0	.294	.571	1	1	1	0	0
Wong, Kolten	.143	9	35	2	5	0	0	0	1	2	0	4	1	0	.211	.143	0	0	1	0	0
TOTALS	.243	28	942	132	229	45	3	25	118	85	3	209	4	7	.314	.377	9	10	16	17	24
PITCHERS	W		ERA	G	GS	CG	SH	0 9	SV	IP	н	R	F	R	HR	НВ	ВВ	SO	, ,	NP	AV
Additon, Nick	0	0	6.00	1	1	0	0		0	6.0	4	4		4	2	0	1	7		0	.18
Baker, Corey	0	0	***	1	0	0	0		0	0.0	2	1		1	0	1	1	0		0	1.00
Blazek, Michael	0	0	0.00	2	0	0	0		0	3.0	1	0	-)	0	1	0	3		0	.10
Boggs, Mitchell	1	1	5.73	2	2	0	0		0	11.0	12	9		7	2	0	5	5		1	.26
Broderick, Brian	1	0	3.00	1	1	0	0		0	6.0	5	2	;	2	1	0	0	5		0	.21
Butler, Keith	0	0	0.00	5	0	0	0		5	5.0	3	0	()	0	1	1	6		0	.17
Buursma, Jason	0	0	26.95	2	0	0	0		0	1.2	6	5			0	1	0	2		0	.60
Daley, Gary	0	0	0.00	1	0	0	0		0	2.0	1	0)	0	0	1	2		0	.20
Daniels, Adam	0	1	40.60	1	1	0	0		0	1.1	5	7		5	0	0	2	2		0	.50
Delgado, Ramon	0	0	2.45	2	0	0	0		0	3.2	1	1		1	0	0	1	3		0	.08
Dickson, Brandon	0	0	1.29	1	1	0	0		0	7.0	6	1			0	0	2	4		0	.22
Eager, Thomas	0	0	6.75	2	0	0	0		0	4.0	3	3		3	2	1	2	4		1	.21
ick, Chuckie	0	1	0.00	2	0	0	0		0	2.0	2	1)	0	0	1	1		0	.25
iske, Justin	0	0	0.00	2	0	0	0		0	2.1	3	0)	0	0	1	2		0	.33
ornataro, Eric	1	0	1.50	5	0	0	0		0	6.0	5	1		-	1	0	0	5		0	.23
revert, Matt	0	0	3.37 2.08	2	0	0	0		0	2.2 4.1	3 6	2		-	0	0	0	1 8		0	.27
Somber, Austin		_																			.12
Gonzalez, Marco Gorgern, Scott	0 2	2	0.00 2.13	2	0 2	0	0		0	2.1	1 12	0 4) 3	3	0	3	1 12		0	.24
Gregerson, Luke	0	0	6.00	3	0	0	0		1	3.0	3	2		2	0	0	4	12		0	.25
laberer, Eric	0	0	3.68	2	1	0	0		0	7.1	8	3		3	0	0	4	4		0	.28
lawkins, Chandler	0	0	13.50	3	0	0	0		0	2.2	6	4		4	1	0	1	2		1	.46
learne, Trey	0	2	32.34	2	2	0	0		0	1.2	9	10			1	0	4	2		1	.69
Herget, Kevin	0	0	3.00	1	0	0	0		0	3.0	1	1			1	0	0	4		0	.09
Hooker, Deryk	1	0	6.00	3	0	0	0		0	3.0	2	2		2	1	0	1	5		0	.20
ludson, Dakota	0	0	0.00	2	0	0	0		1	1.1	0	0)	0	0	0	1		0	.00
(ing, Blake	0	0	0.00	3	0	0	0		2	2.1	2	0	()	0	0	2	4		0	.22
Kopp, David	0	1	3.38	1	1	0	0		0	5.1	5	3		2	2	0	4	5		0	.27
(ulik, Ryan	0	0	0.00	1	0	0	0		0	2.1	0	0	-)	0	0	2	1		0	.00
ucas, Josh	0	1	9.00	3	0	0	0		0	3.0	7	4		3	0	0	3	4		0	.46
ynn, Lance	0	0	14.55	1	1	0	0		0	4.1	6	7	-	7	2	1	4	5		1	.31
Maness, Seth	0	1	2.08	2	2	0	0		0	13.0	10	5	3	3	1	1	1	8		0	.21
Martinez, Carlos	1	0	4.91	2	2	0	0		0	11.0	11	6	(ŝ	2	1	4	9		2	.25
AcClellan, Kyle	0	0	0.00	4	0	0	0		0	4.2	3	0	()	0	0	1	3		0	.17
AcGregor, Scott	1	0	1.17	1	1	0	0		0	7.2	9	2		1	1	0	1	2		0	.32
Motte, Jason	0	0	12.00	4	0	0	0		0	3.0	6	4		4	1	1	5	3		1	.42
Aulligan, Casey	0	1	10.78	1	0	0	0		0	1.2	2	2		2	1	0	0	0		1	.40
lielsen, Trey	0	0	3.18	2	0	0	0		0	5.2	6	2		2	0	1	2	5		1	.30
Pearce, Matt	0	1	6.75	1	1	0	0		0	4.0	8	3		3	2	1	1	3		0	.42
oncedeleon, Daniel	0	0	18.00	1	1	0	0		0	2.0	4	4		4	0	0	3	1		0	.40
auschenberger, Cory	1	0	1.35	1	1	0	0		0	6.2	5	1		1	0	0	3	6		0	.21
lowland, Robby	0	1	4.50	2	0	0	0		0	2.0	4	2		1	1	0	0	3		0	.36
Russ, Chris	1	0	3.37	3	0	0	0		0	2.2	5	1		1	0	0	1	1		0	.41
anchez, Eduardo	0	0	27.00	1	0	0	0		0	1.0	3	3		3	1	0	0	0		0	.50
cherer, Matthew	1	0	0.00	3	0	0	0		0	4.2	2	0)	0	0	1	3	_	0	.13
haban, Ronnie	0	0	12.00	2	0	0	0		0	3.0	7	4		4	1	0	1	2		0	.43
iegrist, Kevin	1	1	4.22	2	2	0	0		0	10.2	12	6			1	0	4	9		1	.30
ulbaran, J.C.	0	0	19.29	1	1	0	0		0	2.1	7	5		5	3	0	2	1		2	.58
homas, Kevin	0	0	3.24	4	0	0	0		0	8.1	7	3		3	0	1	3	9		2	.22
Vacha, Michael	0	0	0.00	2	0	0	0		0	3.0	2	0)	0	0	0	5		0	.18
/alters, P.J.	0	1	2.57	2	2	0	0		0	14.0	12	4		1	2	0	4	4		0	.24
Vebber, Nicholas	0	0	0.00	1	0	0	0		0	1.2	1	0)	0	0	3	3		0	.16
Whiting, Boone	1	0	1.29	1	1	0	0		0	7.0	1	1			0	0	2	4		1	.04
lick, Rowan	1	0	0.00	2	0	0	0		0	2.0	2	0)	0	0	0	2		0	.28
Vright, Justin	0	0	4.16	3	0	0	0		0	4.1	3	2		2	0	0	0	4		0	.20
luercher, Zachary	0	0	22.50	2	0	0	0		0	2.0	6	5		5	1	0	2	3		1	.50





St. Louis CardinalsMinor League Affiliates



Memphis Redbirds

Triple-A • Pacific Coast League 198 Union Avenue Memphis, TN 38130 Phone: (901) 721-6000 Fax: (901) 328-1102 www.memphisredbirds.com General Manager: Craig Unger Field Manager: Ben Johnson Pitching Coach: Dernier Orozco Hitting Coach: Brandon Allen Trainer: Dan Martin



Springfield Cardinals

Double-A Texas League 955 East Trafficway Street Springfield, MO 65802 Phone: (417) 863-0395 Fax: (417) 863-0388

www.springfieldcardinals.com

General Manager: Dan Reiter Field Manager: Jose Leger Pitching Coach: Darwin Marrero Hitting Coach: Tyger Pederson Trainer: Chris Whitman



Peoria Chiefs

High-A • Midwest League 730 SW Jefferson Peoria, IL 61605 Phone: (309) 680-4000 Fax: (309) 680-4080 www.peoriachiefs.com General Manager: Jason Mott Field Manager: Chris Swauger Pitching Coach: Rick Harig Hitting Coach: Joe Hawkins Trainer: Alex Wolfinger



Palm Beach Cardinals

Low-A • Florida State League 4751 Main Street Jupiter, FL 33458 Phone: (561) 775-1818 Fax: (561) 691-6886

www.palmbeachcardinals.com

General Manager: Mike Bauer Field Manager: Joe Leon Pitching Coach: Dean Kiekhefer Hitting Coach: Daniel Nicolaisen Trainer: Chris Walsh



Memphis Redbirds Triple-A • Pacific Coast League 2019 Record: 69-71 2019 Playoffs: Missed Playoffs

2019 Attendance: 327,753



	AVIO						2	TUI		70		tat				01.0	000				-	
BATTERS Arozarena, Randy	.358	G 64	AB 246	51	88	2B 18	3B 2	HR 12	RBI 38	TB 146	BB 24	SO 48	SB 9	CS 7	.435	.593	OPS 1.030	SF 2	SAC 0	HBP 11	DP 5	0
Bader, Harrison	.317	16	63	23	20	3	0	7	15	44	8	16	3	0	.427	.698	1.130	0	0	4	1	1
Capel, Conner	.433	8	30	5	13	5	0	2	7	24	1	6	1	0	.452	.800	1.250	0	0	0	0	0
Carlson, Dylan	.361	18	72	14	26	4	2	5	9	49	6	18	2	1	.418	.681	1.100	0	0	1	0	1
Carpenter, Matt	.182	4	11	2	2	1	0	0	3	3	3	4	0	0	.357	.273	.630	0	0	0	0	1
Chinea, Chris	.250	6	8	1	2	1	0	0	0	3	0	0	0	0	.250	.375	.625	0	0	0	1	0
Donovan, Brendan	1.000	1	1	0	1	1	0	0	0	2	1	0	0	0	1.000	2.000	3.000	0	0	0	0	0
Edman, Tommy	.305	49 132	197 491	39 96	60 124	12 22	4	7 32	29 96	101 254	15 22	33 159	9	10	.356	.513	.869 .818	2	1	2 13	5	1
García, Jose Adolis Godoy, Jose	.316	27	79	10	25	6	0	2 2	96	254 37	7	159 16	0	0	.368	.468	.836	1	0	0	3	3
Gonzalez, Yariel	.136	7	22	3	3	0	0	3	6	12	3	6	0	0	.240	.545	.785	0	1	0	0	
Hudson, Joe	.223	60	197	24	44	5	1	10	30	81	20	69	0	0	.293	.411	.704	4	0	1	10	2
Knizner, Andrew	.276	66	246	41	68	10	0	12	34	114	24	37	2	0	.357	.463	.821	2	0	8	6	5
Lopez, Irving	.300	21	60	13	18	3	2	1	5	28	9	14	0	1	.386	.467	.852	1	0	0	1	1
Martinez, Jose	.278	42	90	16	25	6	0	3	11	40	12	20	1	0	.369	.444	.813	0	0	1	4	3
Mendoza, Evan	.313	6	16	3	5	1	0	0	1	6	3	2	0	0	.421	.375	.796	0	0	0	0	2
Mieses, Johan	.339	22	62	12	21	1	1	6	17	42	8	11	0	1	.414	.677	1.090	0	0	0	1	0
Molina, Yadier	.250	4	8	2	2	0	0	1	5	5	0	4	0	0	.250	.625	.875	0	2	0	0	0
Muñoz, Yairo	.231	3	13	1	3	0	0	1	2	6	1	4	0	0	.286	.462	.747	0	0	0	1	0
Nogowski, John	.295	117	380	77	112	22	1	15	75	181	69	54	1	2	.413	.476	.889	4	0	10	14	2
O'Neill, Tyler	.265	41 3	151 9	26	40 4	5 1	0	11	26	78 8	14 2	51	0	0	.325	.517	.842 1.470	0	0	1	3	0
Ozuna, Marcell Peña, Francisco	.444	6	18	3	6	2	0	1	6 4	8 11	3	3	0	0	.583	.889	1.470	0	0	0	1	0
Ravelo, Rangel	.299	95	334	50	100	20	1	12	56	158	37	61	0	1	.383	.473	.856	1	0	9	9	5
Robertson, Kramer	.235	66	179	28	42	10	0	5	24	67	27	42	2	4	.344	.374	.719	0	Ō	3	1	12
Robinson, Drew	.265	55	189	28	50	8	2	6	28	80	36	71	10	3	.385	.423	.809	3	3	3	2	8
Schrock, Max	.275	85	265	42	73	20	1	2	31	101	37	49	12	2	.366	.381	.747	0	0	1	5	6
Sosa, Edmundo	.291	118	453	70	132	18	5	17	62	211	17	96	2	3	.335	.466	.801	6	4	16	9	13
Thomas, Lane	.268	75	265	42	71	17	2	10	44	122	32	80	11	6	.352	.460	.812	3	0	4	2	1
Urías, Ramon	.263	96	316	51	83	24	0	9	52	134	44	71	4	1	.369	.424	.793	3	1	11	12	7
Williams, Justin	.353	36	102	20	36	5	0	7	26	62	16	30	0	0	.437	.608	1.040	1	0	0	2	0
TOTALS	.278	140	4731	803	1314	251	30	200	761	2225	509	1166	86	42	.358	.470	.828	36	26	99	105	82
PITCHERS	W	L	ERA	G	GS		SHO	31 3	VO	IP		R ER	HR	HE		SO	BK	WP	DP	WHIP	AVG	HL
Arauz, Harold	7	2	5.93	13	9	0	0	0				10 38	12	7	22	31	0	3	6	1.54	.300	0
Beck, Chris	0	7	6.10	37	0	0	0					31 28	8	1	18	39	1	2	3	1.65	.294	1
Cabrera, Genesis	5	6	5.91	20	18	0	0	-				65	20	5	39	106		4	8	1.47	.276	0
Cervenka, Hunter	1	2	2.95	36	0	0	0	4				l6 14	2	3	23	50	0	6	6	1.27	.211	4
Cruz, Jesus Dobzanski, Bryan	6	6	7.36	50 3	0	0	0	0				14 40 3 3	8	6	41 5	79 4	0	0	6	1.60	.239	7
Elledge, Seth	3	1	4.72	21	3	0	0	0				18 18	3	1	19	32	0	7	2	1.37	.233	
Ellis, Chris	5	5	7.18	40	7	0	0	1				55 63	13	8	47	82	0	11	3	1.84	.299	2
Fasola, John	0	2	8.71	8	0	0	0	2				0 10	1	2	6	6	0	1	3	1.74	.293	2
						0											•	-			.191	2
Fernandez, Junior	2	1	1.48	18	0		0	2	2 2		17	6 4	0	2	11	27	1	1	2	1.15		_
		1	1.48 0.00	18 1	0	0	-	_	_	24.1 1			-		11	27		_	2			0
Gallegos, Giovanny	2		1.48 0.00 2.98		-	-	0 0 1	_	0	24.1 1 1.0	0		0	0			0 0	1 0 1		1.15 0.00 1.28	.000	
Fernandez, Junior Gallegos, Giovanny Gomber, Austin Gonzalez, Edgar	2 0	1	0.00	1	0	0	-	0	0	24.1 1 1.0 45.1 4	0 4 2 1	0 0	0	0	0	1	0	0	0	0.00	.000	0
Gallegos, Giovanny Gomber, Austin Gonzalez, Edgar Gregerson, Luke	2 0 4	1 0 0 0	0.00 2.98 0.00 0.00	1 8 1 2	0 8 0	0 1 0	0 1 0	0 0 0	0 0 4 0	24.1 1 1.0 45.1 4 1.2 2.0	0 42 1 1	0 0 17 15 0 0 0	0 5 0	0 0 1	0 16 1 0	1 52 0 1	0 0 0	0 1 0 0	0 3 0	0.00 1.28 1.20 1.00	.000 .250 .200 .333	0
Gallegos, Giovanny Gomber, Austin Gonzalez, Edgar Gregerson, Luke Hauschild, Mike	2 0 4 0 0	1 0 0 0 0	0.00 2.98 0.00 0.00 7.96	1 8 1 2	0 8 0	0 1 0 0	0 1 0 0	0 0 0 0	0 0 4 0 0 3	24.1 1 1.0 45.1 4 1.2 2.0 37.1	0 42 1 1 2 45 3	0 0 17 15 0 0 0 0 0 0 34 33	0 5 0 0	0 0 1 0	0 16 1 0 25	1 52 0 1 23	0 0 0 0	0 1 0 0	0 3 0 1 6	0.00 1.28 1.20 1.00 1.88	.000 .250 .200 .333 .306	0
Gallegos, Giovanny Gomber, Austin Gonzalez, Edgar Gregerson, Luke Hauschild, Mike Helsley, Ryan	2 0 4 0 0 1 2	1 0 0 0 0 3 3	0.00 2.98 0.00 0.00 7.96 4.58	1 8 1 2 10 17	0 8 0 0 0 7	0 1 0 0 0	0 1 0 0 0	0 0 0 0 0	0	24.1 1 1.0 45.1 4 1.2 2.0 37.1 4 37.1 2	0 42 1 1 2 45 3 29 2	0 0 0 17 15 0 0 0 0 0 0 34 33 20 19	0 5 0 0 5 3	0 0 1 0	0 16 1 0 25 20	1 52 0 1 23 41	0 0 0 0	0 1 0 0 3 3	0 3 0 1 6	0.00 1.28 1.20 1.00 1.88 1.31	.000 .250 .200 .333 .306 .218	0
Gallegos, Giovanny Gomber, Austin Gonzalez, Edgar Gregerson, Luke Hauschild, Mike Helsley, Ryan Jones, Connor	2 0 4 0 0 1 2	1 0 0 0 0 3 3	0.00 2.98 0.00 0.00 7.96 4.58 0.00	1 8 1 2 10 17 1	0 8 0 0 9 7	0 1 0 0 0 0	0 1 0 0 0 0	0 0 0 0 0 0	0	24.1 1 1.0 45.1 4 1.2 2.0 37.1 4 37.1 2	0 1 1 1 2 45 3 29 2 0	0 0 0 17 15 0 0 0 0 0 0 0 19 0 0 0 0 0 0 0 0 0 0 0	0 5 0 0 5 3	0 0 1 0 1 0	0 16 1 0 25 20	1 52 0 1 23 41 1	0 0 0 0 0	0 1 0 0 3 3	0 3 0 1 6 2	0.00 1.28 1.20 1.00 1.88 1.31 0.00	.000 .250 .200 .333 .306 .218	0 0
Gallegos, Giovanny Gomber, Austin Gonzalez, Edgar Gregerson, Luke Hauschild, Mike Helsley, Ryan Jones, Connor Kruczynski, Evan	2 0 4 0 0 0 1 2 0	1 0 0 0 0 3 3 0	0.00 2.98 0.00 0.00 7.96 4.58 0.00 8.01	1 8 1 2 10 17 1 7	0 8 0 0 9 7 0	0 1 0 0 0 0 0	0 1 0 0 0 0 0	0 0 0 0 0 0	0 4 0 0 0 0 0 0 0 0 0 0 0 0 0 0 0 0 0 0	24.1 1 1.0 45.1 4 1.2 2.0 37.1 4 37.1 2 2.0 30.1 4	0 42 1 1 2 45 3 29 2 0	0 0 0 17 15 0 0 0 0 0 0 184 33 120 19 0 0 0 127 27	0 5 0 0 5 3	0 0 1 0 1 0 0	0 16 1 0 25 20 0	1 52 0 1 23 41 1	0 0 0 0 0 0	0 1 0 0 3 3 3 0	0 3 0 1 6 2 0	0.00 1.28 1.20 1.00 1.88 1.31 0.00 2.01	.000 .250 .200 .333 .306 .218 .000	0 0 0
Gallegos, Giovanny Gomber, Austin Gonzalez, Edgar Gregerson, Luke Hauschild, Mike Helsley, Ryan Jones, Connor Kruczynski, Evan Layne, Tommy	2 0 4 0 0 1 2 0 1 3	1 0 0 0 0 3 3 0 2	0.00 2.98 0.00 0.00 7.96 4.58 0.00 8.01 6.45	1 8 1 2 10 17 1 7 34	0 8 0 0 9 7 0 6	0 1 0 0 0 0 0 0	0 1 0 0 0 0 0 0	0 0 0 0 0 1 0	0 4 0 0 0 0 0 0 0 0 0 0 0 0 0 0 0 0 0 0	24.1 1 1.0 45.1 4 1.2 2.0 37.1 4 37.1 2 2.0 30.1 4 37.2 4	0	0 0 0 17 15 0 0 0 0 0 0 0 0 0 0 0 0 0 0 0 0 0 0	0 5 0 0 5 3 0	0 0 1 0 1 0 2 5	0 16 1 0 25 20 0	1 52 0 1 23 41 1 28 37	0 0 0 0 0 0 0 0	0 1 0 0 3 3 0 2	0 3 0 1 6 2 0 4	0.00 1.28 1.20 1.00 1.88 1.31 0.00 2.01 1.65	.000 .250 .200 .333 .306 .218 .000 .346 .291	0 0 0 0 0 0 0 0 0 0 0 0 0 0 0 0 0 0 0 0
Gallegos, Giovanny Gomber, Austin Gonzalez, Edgar Gregerson, Luke Hauschild, Mike Helsley, Ryan Jones, Connor Kruczynski, Evan Layne, Tommy Leone, Dominic	2 0 4 0 0 1 2 0 1 3	1 0 0 0 0 3 3 0 2 1	0.00 2.98 0.00 0.00 7.96 4.58 0.00 8.01 6.45 2.84	1 8 1 2 10 17 1 7 34 23	0 8 0 0 9 7 0 6	0 1 0 0 0 0 0 0	0 1 0 0 0 0 0 0 0	0 0 0 0 0 0 1 0 0	0 4 0 0 0 0 0 0 0 0 0 0 0 0 0 0 0 0 0 0	24.1 1.0 45.1 4 1.2 2.0 37.1 4 2.0 37.1 2 2.0 30.1 4 37.2 4	1 1 2 1 1 2 2 2 2 2 2 2 2 0 0 2 2 2 2 2	0 0 0 17 15 0 0 0 0 0 0 19 0 0 0 0 19 0 0 0 19 0 0 0 19 0 0 19 19 19 19 19 19 19 19 19 19 19 19 19	0 5 0 0 5 3 0 3 8	0 0 1 0 1 0 0 2 5	0 16 1 0 25 20 0 17 18	1 52 0 1 23 41 1 28 37 42	0 0 0 0 0 0 0 0 0	0 1 0 0 3 3 0 2 1	0 3 0 1 6 2 0 4 3	0.00 1.28 1.20 1.00 1.88 1.31 0.00 2.01 1.65 1.07	.000 .250 .200 .333 .306 .218 .000 .346 .291	000000000000000000000000000000000000000
Gallegos, Giovanny Gomber, Austin Gomzelez, Edgar Gregerson, Luke Hauschild, Mike Helsley, Ryan Jones, Connor Kruczynski, Evan Layne, Tommy Layne, Tommy Martínez, Carlos	2 0 4 0 0 1 2 0 1 3 1	1 0 0 0 0 3 3 3 0 2 1 0	0.00 2.98 0.00 0.00 7.96 4.58 0.00 8.01 6.45 2.84 0.00	1 8 1 2 10 17 1 7 34 23 3	0 8 0 0 9 7 0 6 0	0 1 0 0 0 0 0 0 0	0 1 0 0 0 0 0 0 0	0 0 0 0 0 0 1 0 0 0	0	24.1 1.0 45.1 4 1.2 2.0 37.1 4 37.1 2 2.0 30.1 4 37.2 4 31.2 2 3.2	1 1 2 1 2 2 45 3 29 2 29 2 20 0 444 2 244 3 3 1 1 1 1 1 1 1 1 1 1 1 1 1 1 1 1 1	0 0 0 0 0 17 15 0 0 0 0 0 0 0 0 0 0 0 0 0 0 0 0 0 0	0 5 0 0 5 3 0 3 8 3	0 0 1 0 1 0 0 2 5 2	0 16 1 0 25 20 0 17 18 14	1 52 0 1 23 41 1 28 37 42 6	0 0 0 0 0 0 0 0 0	0 1 0 0 3 3 0 2 1 4	0 3 0 1 6 2 0 4 3 2	0.00 1.28 1.20 1.00 1.88 1.31 0.00 2.01 1.65 1.07	.000 .250 .200 .333 .306 .218 .000 .346 .291 .175 .083	() () () () () () () ()
Gallegos, Giovanny Gomber, Austin Gomzalez, Edgar Gregerson, Luke Hauschild, Mike Helsley, Ryan Jones, Connor Kruczynski, Evan Layne, Tommy Leone, Dominic Martínez, Carlos Mayers, Mike	2 0 4 0 0 1 2 0 1 3 1 0	1 0 0 0 0 3 3 3 0 2 1 0 0	0.00 2.98 0.00 0.00 7.96 4.58 0.00 8.01 6.45 2.84 0.00 3.15	1 8 1 2 10 17 1 7 34 23 3 20	0 8 0 0 9 7 0 6 0 0	0 1 0 0 0 0 0 0 0 0	0 1 0 0 0 0 0 0 0 0 0 0	0 0 0 0 0 0 1 0 0 0 0	0	1.0 45.1 1.2 2.0 37.1 37.1	0	0 0 0 0 1.7 15 0 0 0 0 0 0 0 0 0 0 0 0 0 0 0 0 0 0	0 5 0 0 5 3 0 3 8 3	0 0 1 0 1 0 0 2 5 2	0 16 1 0 25 20 0 17 18 14 4	1 52 0 1 23 41 1 28 37 42 6	0 0 0 0 0 0 0 0 0 0	0 1 0 0 3 3 3 0 2 1 4	0 3 0 1 6 2 0 4 3 2 0	0.00 1.28 1.20 1.00 1.88 1.31 0.00 2.01 1.65 1.07 1.36	.000 .250 .200 .333 .306 .218 .000 .346 .291 .175 .083 .266	() () () () () () () () () ()
Gallegos, Giovanny Gomber, Austin Gomzalez, Edgar Gregerson, Luke Hauschild, Mike Helsley, Ryan Jones, Connor Kruczynski, Evan Layne, Tommy Leone, Dominic Martínez, Carlos Mayers, Mike Meisinger, Ryan	2 0 4 0 0 1 2 0 1 3 1 0 0	1 0 0 0 0 3 3 3 0 2 1 0 0	0.00 2.98 0.00 0.00 7.96 4.58 0.00 8.01 6.45 2.84 0.00 3.15 3.09	1 8 1 2 10 17 1 7 34 23 3 20 21	0 8 0 0 9 7 0 6 0 0	0 1 0 0 0 0 0 0 0 0 0	0 1 0 0 0 0 0 0 0 0 0 0	0 0 0 0 0 0 1 0 0 0 0 0	0	1.0 1.0 1.0 1.0 1.2 2.0 37.1 37.1	0	0 0 0 0 0 0 0 0 0 0 0 0 0 0 0 0 0 0 0	0 5 0 0 5 3 0 3 8 3 0 4 5	0 0 1 0 1 0 0 2 5 2 1	0 16 1 0 25 20 0 17 18 14 4 7	1 52 0 1 23 41 1 28 37 42 6	0 0 0 0 0 0 0 0 0 0	0 1 0 0 3 3 0 2 1 4 0	3 0 1 6 2 0 4 3 2 0	0.00 1.28 1.20 1.00 1.88 1.31 0.00 2.01 1.65 1.07 1.36 1.40	.000 .250 .200 .333 .306 .218 .000 .346 .291 .175 .083 .266	(((((((((((((((((((
Gallegos, Giovanny Gomber, Austin Gomber, Austin Gonzalez, Edgar Gregerson, Luke Hauschild, Mike Helsley, Ryan Jones, Connor Kruczynski, Evan Layne, Tommy Leone, Dominic Martínez, Carlos Mayers, Mike Meisinger, Ryan Nogowski, John	2 0 4 0 0 1 2 0 1 3 1 0	1 0 0 0 0 3 3 3 0 2 1 0 0	0.00 2.98 0.00 0.00 7.96 4.58 0.00 8.01 6.45 2.84 0.00 3.15	1 8 1 2 10 17 1 7 34 23 3 20	0 8 0 0 9 7 0 6 0 0	0 1 0 0 0 0 0 0 0 0	0 1 0 0 0 0 0 0 0 0 0 0	0 0 0 0 0 0 1 0 0 0 0 0 0	0	1.0 1.0 1.2 2.0 37.1 2.0 37.1 2.0 380.1 437.2 43	0 0 1 1 1 1 1 1 1 1 1 1 1 1 1 1 1 1 1 1	0 0 0 0 1.7 15 0 0 0 0 0 0 0 0 0 0 0 0 0 0 0 0 0 0	0 5 0 0 5 3 0 3 8 3	0 0 1 0 1 0 0 2 5 2	0 16 1 0 25 20 0 17 18 14 4	1 52 0 1 23 41 1 28 37 42 6	0 0 0 0 0 0 0 0 0 0	0 1 0 0 3 3 3 0 2 1 4	0 3 0 1 6 2 0 4 3 2 0	0.00 1.28 1.20 1.00 1.88 1.31 0.00 2.01 1.65 1.07 1.36	.000 .250 .200 .333 .306 .218 .000 .346 .291 .175 .083 .266	
Gallegos, Giovanny Gomber, Austin Gomzalez, Edgar Gregerson, Luke Hauschild, Mike Helsley, Ryan Jones, Connor Krucynski, Evan Layne, Tommy Leone, Dominic Martínez, Carlos Mayers, Mike Meisinger, Ryan Nogowski, John Parsons, Tommy	2 0 4 0 0 1 2 0 1 3 1 0 0	1 0 0 0 0 3 3 3 0 2 1 0 0 0	0.00 2.98 0.00 0.00 7.96 4.58 0.00 8.01 6.45 2.84 0.00 3.15 3.09 0.00	1 8 1 2 10 17 1 7 34 23 3 20 21 3	0 8 0 0 9 7 0 6 0 0 0	0 1 0 0 0 0 0 0 0 0 0 0	0 1 0 0 0 0 0 0 0 0 0 0 0	0 0 0 0 0 0 1 0 0 0 0 0 0 0 0 0 0 0 0 0	0	24.1 1.0 1.0 45.1 4 1.2 2.0 37.1 4 2.0 37.1 2 2.0 30.1 4 37.2 2 3.2 20.0 2 3.35.0 3.0 5.0	0	0 0 0 0 0 0 0 0 0 0 0 0 0 0 0 0 0 0 0	5 0 0 0 5 3 0 3 8 3 0 4 5	0 0 1 0 1 0 2 5 2 1 0	0 16 1 0 25 20 0 17 18 14 4	1 52 0 1 23 41 1 28 37 42 6 24 42 1 6	0 0 0 0 0 0 0 0 0 0 0 0	0 1 0 0 3 3 3 0 2 1 4 0	3 0 1 6 2 0 4 3 2 0	1.28 1.20 1.00 1.88 1.31 0.00 2.01 1.65 1.07 1.36 1.40 1.31 2.00	.000 .250 .200 .333 .306 .218 .000 .346 .291 .175 .083 .266 .257	0 0 0 0 0 0 0 0 0 0 0 0 0 0 0 0 0 0 0
Gallegos, Giovanny Gomber, Austin Gonzalez, Edgar Gregerson, Luke Hauschild, Mike Helsley, Ryan Jones, Connor Kruczynski, Evan Layne, Tommy Leone, Dominic Martínez, Carlos Mayers, Mike Meisinger, Ryan Nogowski, John Parsons, Tommy Ponce de Leon, Daniel	2 0 4 0 0 1 2 0 1 3 1 0 0 0 0	1 0 0 0 0 3 3 3 0 2 1 0 0 0	0.00 2.98 0.00 7.96 4.58 0.00 8.01 6.45 2.84 0.00 3.15 3.09 0.00 9.00	1 8 1 2 10 17 1 7 34 23 3 20 21 3 1	0 8 0 0 9 7 0 6 0 0 0 0 1 3 0	0 1 0 0 0 0 0 0 0 0 0 0 0	0 1 0 0 0 0 0 0 0 0 0 0 0 0	0 0 0 0 0 0 1 0 0 0 0 0 0 0 0 0 0 0 0 0	0 4 0 0 0 0 0 0 0 0 0 0 0 0 0 0 0 0 0 0	1.0 45.1 1.2 2.0 37.1 2.0 37.1 2.0 30.1 43.1 2.0 37.1 2.0 30.1 43.1 2.0 30.1 43.1 2.0 30.1 43.	0	0 0 0 0 0 0 0 0 0 0 0 0 0 0 0 0 0 0 0	5 0 0 5 3 0 3 8 3 0 4 5 0	0 0 1 0 1 0 2 5 2 1 0	0 16 1 0 25 20 0 17 18 14 4 7	1 52 0 1 23 41 1 28 37 42 6 24 42 1	0 0 0 0 0 0 0 0 0 0 0 0 0 0 0 0 0	0 1 0 0 3 3 3 0 2 1 4 0	0 3 0 1 6 2 0 4 3 2 0	1.28 1.20 1.00 1.88 1.31 0.00 2.01 1.65 1.07 1.36 1.40 1.31 2.00 1.80	.000 .250 .200 .333 .306 .218 .000 .346 .291 .175 .083 .266 .257 .308	0 0 0
Gallegos, Giovanny Gomber, Austin Gomber, Austin Gonzalez, Edgar Gregerson, Luke Hauschild, Mike Helsley, Ryan Jones, Connor Kruczynski, Evan Layne, Tommy Leone, Dominic Martinez, Carlos Mayers, Mike Meisinger, Ryan Nogowski, John Parsons, Tommy Ponce de Leon, Daniel Ramirez, Roel	2 0 4 0 0 1 2 0 1 3 1 0 0 0 0 0 0 0 0 0 0 0 0 0 0 0 0	1 0 0 0 0 0 0 3 3 3 0 2 1 0 0 0 1 0 1 0 1 0 1 1 0 1 1 1 1 1	0.00 2.98 0.00 0.00 7.96 4.58 0.00 8.01 6.45 2.84 0.00 3.15 3.09 0.00 9.00 2.88 0.00	1 8 1 2 10 17 1 7 34 23 3 20 21 3 1 16 2	0 8 0 0 9 7 0 6 0 0 0 0 1 3 0 1 1	0 1 0 0 0 0 0 0 0 0 0 0 0 0 0 0 0 0 0 0	0 1 0 0 0 0 0 0 0 0 0 0 0 0 0 0 0 0 0 0	0 0 0 0 0 0 1 0 0 0 0 0 0 0 0 0 0 0 0 0	0 4 0 0 0 0 0 0 0 0 0 0 0 0 0 0 0 0 0 0	1.0 45.1 1.2 2.0 337.1 4337.1 2.0 30.1 4337.2 4337.2 4337.2 4337.2 4337.2 4337.2 4337.2 4337.2 4337.2 4337.2 4348.3 4357.3	0	0 0 0 0 0 0 0 0 0 0 0 0 0 0 0 0 0 0 0	0 5 0 0 5 3 0 3 8 3 0 4 5 0	0 0 1 0 1 0 0 2 5 2 1 0 1 0 1 0	0 16 1 0 25 20 0 17 18 14 4 7 10 2 2 2	1 52 0 1 23 41 1 28 37 42 6 24 42 1 6 86 5	0 0 0 0 0 0 0 0 0 0 0 0 0 0 0 0 0 0 0	0 1 0 0 3 3 3 0 2 1 4 0 0	0 3 0 1 6 2 0 4 3 2 0 1 0 0	1.20 1.28 1.20 1.88 1.31 0.00 2.01 1.65 1.07 1.36 1.40 1.31 2.00 1.80 1.25 0.33	.000 .250 .200 .333 .306 .218 .000 .346 .291 .175 .083 .266 .257 .308 .318 .203	0 0 0 0 0 0 0 0 0 0 0 0 0 0 0 0 0 0 0
Gallegos, Giovanny Gomber, Austin Gomzalez, Edgar Gregerson, Luke Hauschild, Mike Helsley, Ryan Jones, Connor Krucynski, Evan Layne, Tommy Leone, Dominic Martínez, Carlos Mayers, Mike Meisinger, Ryan Nogowski, John Parsons, Tommy Ponce de Leon, Daniel Reyes, Alex Rewies, Roel Reyes, Alex	2 0 4 0 0 1 2 0 1 3 1 0 0 0 0 0 0 0 0 0 0 0 0 0 0 0 0	1 0 0 0 0 0 3 3 3 0 2 1 0 0 0 1 0 0 1 0 0 1 0 0 1 0 1 0 1	0.00 2.98 0.00 0.00 7.96 4.58 0.00 8.01 6.45 2.84 0.00 3.15 3.09 0.00 9.00 2.88	1 8 1 2 10 17 1 7 34 23 3 20 21 3 1 16	0 8 0 0 9 7 0 6 0 0 0 0 1 3 0 1 1	0 1 0 0 0 0 0 0 0 0 0 0 0 0 0 0 0 0 0 0	0 1 0 0 0 0 0 0 0 0 0 0 0 0 0 0 0 0 0 0	0 0 0 0 0 0 1 0 0 0 0 0 0 0 0 0 0 0 0 0	0 4 0 0 3 1 3 0 3 0 3 0 0 3 0 0 0 0 0 0 0 0	1.0 45.1 1.2 2.0 337.1 4337.1 22.0 337.1 4337.2 4337.2 4337.2 4337.2 4337.2 4337.2 4337.2 4337.2 4337.2 4337.2 4337.2 4348.1 4357.2 4357.	0 0 1 1 1 1 1 1 1 1 1 1 1 1 1 1 1 1 1 1	0 0 0 0 0 0 0 0 0 0 0 0 0 0 0 0 0 0 0	0 5 0 0 5 3 0 3 8 3 0 4 5 0 2 7	0 0 1 0 1 0 0 2 5 2 1 0 1 0 1 0	0 16 1 0 25 20 0 17 18 14 4 7 10 2 2 43	1 52 0 1 23 41 1 28 37 42 6 24 42 1 6 86	0 0 0 0 0 0 0 0 0 0 0 0 0 0 0 0 0 0 0	0 1 0 0 3 3 0 2 1 4 0 1 4 0 0	0 3 0 1 6 2 0 4 3 2 0 1 0 0 0	1.20 1.20 1.88 1.31 0.00 2.01 1.65 1.07 1.36 1.40 1.31 2.00 1.80	.000 .250 .200 .333 .306 .218 .000 .346 .291 .175 .083 .266 .257 .308 .318 .203	
Gallegos, Giovanny Gomber, Austin Gomzalez, Edgar Gregerson, Luke Hauschild, Mike Helsley, Ryan Jones, Connor Kruczynski, Evan Layne, Tommy Leone, Dominic Martínez, Carlos Mayers, Mike Meisinger, Ryan Nogowski, John Parsons, Tommy Ponce de Leon, Daniel Ramirez, Roel Reyes, Alex Rosscup, Zac	2 0 4 0 0 1 2 0 1 3 1 0 0 0 0 0 0 0 0 0 0 0 0 0 0 0 0	1 0 0 0 0 0 3 3 3 0 2 1 0 0 0 1 0 0 1 0 0 1 0 0 1 0 1 0 1	0.00 2.98 0.00 0.00 7.96 4.58 0.00 8.01 6.45 2.84 0.00 3.15 3.09 0.00 9.00 2.88 0.00 7.39	1 8 1 2 10 17 1 7 34 23 3 20 21 3 1 16 2 10	0 8 0 0 9 7 0 6 0 0 0 1 3 0 1 16 0	0 1 0 0 0 0 0 0 0 0 0 0 0 0 0 0 0 0 0 0	0 1 0 0 0 0 0 0 0 0 0 0 0 0 0 0 0 0 0 0	0 0 0 0 0 0 1 0 0 0 0 0 0 0 0 0 0 0 0 0	0	1.0 45.1 1.2 2.0 37.1 2.0 37.1 2.0 337.1 2.0 337.2 2.0 337.2 2.0 337.2 2.0 337.3 2.0 337.1 2.0 337.1 2.0 337.1 2.0 337.1 2.0 337.1 2.0 337.1 2.0 337.1 2.0 337.1 2.0 337.1 2.0 337.1 2.0 337.1 2.0 337.1 2.0 337.1 2.0 337.1 2.0 337.1 2.0 337.1 2.0 337.1 2.0 337.1 2.0 337.0	0 0 1 1 1 1 1 1 1 1 1 1 1 1 1 1 1 1 1 1	0 0 0 0 0 0 0 0 0 0 0 0 0 0 0 0 0 0 0	0 5 0 0 5 3 0 3 8 3 0 4 5 0 2 7 0	0 0 0 1 1 1 0 0 0 0 0 2 2 2 1 1 0 0 0 1 1 0 0 0 1 0 0 0 0	0 16 1 0 25 20 0 17 18 14 4 7 10 2 2 2 43 1	1 522 0 1 23 41 1 28 37 42 6 6 42 42 1 6 6 86 5 38	0 0 0 0 0 0 0 0 0 0 0 0 0 0 0 0 0 0 0	0 1 0 0 3 3 3 0 2 1 4 0 0 1 4 0 0	0 3 0 1 6 2 0 4 3 2 0 0 0 0 0 0 0 0 0 0 0 0 0 0 0 0 0 0	0.00 1.28 1.20 1.00 1.88 1.31 0.00 2.01 1.65 1.07 1.36 1.40 1.31 2.00 1.80 1.25 0.33 1.82	.000 .250 .200 .333 .306 .218 .000 .346 .291 .175 .083 .266 .257 .308 .318 .203 .000	
Gallegos, Giovanny Gomber, Austin Gomzelez, Edgar Gregerson, Luke Hauschild, Mike Helsley, Ryan Jones, Connor Kruczynski, Evan Layne, Tommy Leone, Dominic Martínez, Carlos Mayers, Mike Meisinger, Ryan Nogowski, John Parsons, Tommy Parsons, Tommy Pamariez, Roel Reyes, Alex Rosscup, Zac Shew, Anthony	2 0 4 0 0 1 2 0 1 3 1 0 0 0 0 0 0 0 0 0 0 0 0 0 0 0 0	1 0 0 0 0 0 3 3 3 0 2 1 0 0 0 1 4 0 0	0.00 2.98 0.00 0.00 7.96 4.58 0.00 8.01 6.45 2.84 0.00 3.15 3.09 0.00 9.00 9.00 2.88 0.00 7.39 4.50	1 8 1 2 10 17 1 7 34 23 3 20 21 3 1 16 2 10 8	0 8 0 0 9 7 0 6 0 0 0 0 1 3 0 1 16 0	0 1 1 0 0 0 0 0 0 0 0 0 0 0 0 0 0 0 0 0	0 1 0 0 0 0 0 0 0 0 0 0 0 0 0 0 0 0 0 0	0 0 0 0 0 0 0 0 0 0 0 0 0 0 0 0 0 0 0	0 4 0 0 0 0 0 0 0 0 0 0 0 0 0 0 0 0 0 0	1.0 45.1 1.2 2.0 337.1 2.0 30.1 437.2 2.0 30.1 437.2 2.0 30.1 40.1 30.2 40.3 30.	0 0 1 1 1 1 1 1 1 1 1 1 1 1 1 1 1 1 1 1	0 0 0 0 0 0 0 0 0 0 0 0 0 0 0 0 0 0 0	0 5 0 0 5 3 0 3 8 3 0 4 5 0 2 7 0	0 0 0 0 1 1 1 0 0 0 0 0 0 1 1 0 0 0 0 0	0 16 1 0 25 20 0 17 18 14 4 7 10 2 2 2 4 3	1 522 0 0 1 233 411 1 288 377 422 6 6 244 422 1 6 6 866 5 5 388 9	0 0 0 0 0 0 0 0 0 0 0 0 0 0 0 0 0 0 0	0 1 0 0 3 3 3 0 2 1 4 0 0 0 0 0 3 3 3 0 0 0 0 0 0 0 0 0 0 0	0 3 0 1 6 2 0 4 3 2 0 0 0 0 0 0 0 0 0 0 0 0 0 0 0 0 0 0	0.00 1.28 1.20 1.00 1.88 1.31 0.00 2.01 1.65 1.07 1.36 1.40 1.31 2.00 1.80 1.25 0.33 1.82 2.75	.000 .250 .200 .333 .306 .218 .000 .346 .291 .175 .083 .266 .257 .308 .318 .203 .000 .265 .233	00 00 00 00 00 00 00 00 00 00 00 00 00
Gallegos, Giovanny Gomber, Austin Gomzalez, Edgar Gregerson, Luke Hauschild, Mike Helsley, Ryan Jones, Connor Krucynski, Evan Layne, Tommy Leone, Dominic Martínez, Carlos Mayers, Mike Meisinger, Ryan Nogowski, John Parsons, Tommy Ponce de Leon, Daniel Reyes, Alex Rosscup, Zac Shew, Anthony Shreve, Chasen	2 0 4 0 0 1 2 0 1 3 1 0 0 0 0 0 0 0 0 0 0 0 0 0 0 0 0	1 0 0 0 0 0 3 3 3 0 2 1 0 0 0 1 4 0 0 1 1 4 0 0 1 1 1 4 0 0 1 1 1 1	0.00 2.98 0.00 7.96 4.58 0.00 8.01 6.45 2.84 0.00 3.15 3.09 0.00 9.00 9.00 7.39 4.50 5.58	1 8 1 2 100 177 1 7 344 23 3 3 200 221 3 1 166 2 100 8 100	0 8 0 0 9 7 0 6 0 0 0 0 1 3 0 1 16 0 7	0 1 0 0 0 0 0 0 0 0 0 0 0 0 0 0 0 0 0 0	0 1 0 0 0 0 0 0 0 0 0 0 0 0 0 0 0 0 0 0	0 0 0 0 0 0 1 0 0 0 0 0 0 0 0 0 0 0 0 0	0	244.1 1.0 445.1 4.1.2 2.0 37.1 4.3 37.1 2.0 37.1 4.3 37.2 2.0 3.3 3.0 3.3 3.0 5.0 884.1 6.0 28.0 28.0 40.1 4.6 60.0 4.6 60.0 4.6 60.0 4.6 5.1 5.0 4.6 60.0 4.6 60.0 4.6 5.0 4.6 5.0 4.6 6.0 4.6 6.0 4.6 6.0 4.6 6.0 4.6 6.0 4.6 6.0 4.6 6.0 4.6 6.0 4.6 6.0 4.6 5.0 4.6 6.0 4.6 6.0 4.6 6.0 4.6 6.0 4.6 6.0 4.6 6.0 4.6 6.0 4.6 5.0 4.6 6.0 4.0 4.0 4.0 4.0 4.0 4.0 4.0 4.0 4.0 4	0 0 0 0 0 0 0 0 0 0 0 0 0 0 0 0 0 0 0	0 0 0 0 0 17 150 0 0 0 0 0 0 0 0 0 0 0 0 0 0 0 0 0 0	0 5 0 5 3 0 3 8 3 0 4 5 0 2 7	0 0 0 0 1 1 0 0 0 0 0 0 0 0 0 0 0 0 0 0	0 16 1 0 25 20 0 17 18 14 4 7 10 2 2 2 3 1 1 25 20 0	1 522 0 0 1 233 41 1 288 377 422 6 6 244 42 1 6 6 866 5 388 9 9 43 43	0 0 0 0 0 0 0 0 0 0 0 0 0 0 0 0 0 0 0	0 1 0 0 3 3 3 0 2 1 4 0 0 1 1 4 0 0 0 0 0 0 0 0 0 0 0 0 0	0 3 0 1 6 2 0 4 3 2 0 0 0 0 0 0 0 0 0 0 0 0 0 0 0 0 0 0	0.00 1.28 1.20 1.00 1.88 1.31 0.00 2.01 1.65 1.07 1.36 1.40 1.31 2.00 1.85 0.33 1.82 2.75 1.66	.000 .250 .200 .333 .306 .218 .000 .346 .291 .175 .083 .266 .257 .308 .203 .000 .265 .233 .283	0 0 0 0 0 0 0 0 0 0 0 0 0 0 0 0 0 0 0
Gallegos, Giovanny Gomber, Austin Gomzalez, Edgar Gregerson, Luke Hauschild, Mike Helsley, Ryan Jones, Connor Kruczynski, Evan Layne, Tommy Leone, Dominic Martínez, Carlos Mayers, Mike Meisinger, Ryan Nogowski, John Parsons, Tommy Ponce de Leon, Daniel Ramirez, Roel Reyes, Alex Rosscup, Zac Shew, Anthony Kartine, Austin	2 0 4 0 0 1 2 0 1 3 1 0 0 0 0 0 0 0 0 0 0 0 0 0 0 0 0	1 0 0 0 0 0 3 3 3 0 2 1 0 0 0 1 4 0 0 3 0 0 0 0 0 0 0 0 0 0 0 0 0 0 0 0	0.00 2.98 0.00 7.96 4.58 0.00 8.01 6.45 2.84 0.00 3.15 3.09 0.00 9.00 2.88 0.00 7.39 4.50 5.58 3.45	1 8 1 2 100 17 1 7 1 7 3 34 223 3 20 21 3 1 16 2 10 8 8 10 51	0 8 0 9 7 0 6 0 0 0 1 1 3 0 1 1 6 0 0 8 0 0	0 1 0 0 0 0 0 0 0 0 0 0 0 0 0 0 0 0 0 0	0 1 0 0 0 0 0 0 0 0 0 0 0 0 0 0 0 0 0 0	0 0 0 0 0 0 0 0 0 0 0 0 0 0 0 0 0 0 0	0 4 0 0 0 0 0 0 0 0 0 0 0 0 0 0 0 0 0 0	24.1 1.0 1.0 1.0 1.0 1.0 1.0 1.0 1.0 1.0 1	0 0 0 0 0 0 0 0 0 0 0 0 0 0 0 0 0 0 0	0 0 0 0 0 0 0 0 0 0 0 0 0 0 0 0 0 0 0	0 0 5 0 0 0 5 3 3 0 0 3 8 8 3 3 0 0 4 4 5 0 0 2 2 7 7 0 5 5 0 0 7 6 6	0 0 0 0 1 1 0 0 0 0 0 0 0 0 0 0 0 0 0 0	0 16 1 0 25 20 0 17 18 14 4 7 7 10 2 2 43 1 24 15 20 20 20 20 20 20 20 20 20 20 20 20 20	1 522 0 0 1 233 41 1 288 377 422 6 6 244 42 1 6 6 866 5 5 388 9 9 43 68	0 0 0 0 0 0 0 0 0 0 0 0 0 0 0 0 0 0 0	0 1 0 0 3 3 3 0 2 1 4 0 0 1 1 4 0 0 0 3 3 3 3 0 0 0 0 0 0 0 0 0 0 0 0	0 3 0 1 6 2 0 4 3 2 0 0 0 0 0 0 0 0 0 0 0 0 0 0 0 0 0 0	0.00 1.28 1.20 1.00 1.88 1.31 0.00 2.01 1.65 1.07 1.36 1.40 1.31 2.00 1.80 1.25 0.33 1.82 2.75 1.66 1.18	.000 .250 .200 .333 .306 .218 .000 .346 .257 .308 .318 .203 .000 .265 .233 .283 .208	00 00 00 00 00 00 00 00 00 00 00 00 00
Gallegos, Giovanny Gomber, Austin Gomzalez, Edgar Gregerson, Luke Hauschild, Mike Helsley, Ryan Jones, Connor Kruczynski, Evan Layne, Tommy Leone, Dominic Martínez, Carlos Mayers, Mike Meisinger, Ryan Nogowski, John Parsons, Tommy Ponce de Leon, Daniel	2 0 4 0 0 1 1 2 0 0 1 3 1 0 0 0 0 0 0 0 0 0 0 0 0 0 0 0	1 0 0 0 0 0 3 3 3 0 2 1 0 0 0 1 4 0 0 3 0 0 0 0 0 0 0 0 0 0 0 0 0 0 0 0	0.00 2.98 0.00 7.96 4.58 0.00 8.01 6.45 2.84 0.00 9.00 9.00 2.88 0.00 7.39 4.50 5.58 3.45 5.70	1 8 1 2 10 17 1 7 3 3 3 20 21 3 1 16 2 10 51 11	0 8 0 0 9 7 7 0 6 0 0 0 1 1 1 1 1 6 0 7 7 0 8 8 0 1 1 1	0 1 0 0 0 0 0 0 0 0 0 0 0 0 0 0 0 0 0 0	0 1 0 0 0 0 0 0 0 0 0 0 0 0 0 0 0 0 0 0	0 0 0 0 0 0 0 0 0 0 0 0 0 0 0 0 0 0 0	0 4 0 0 0 0 0 0 0 0 0 0 0 0 0 0 0 0 0 0	24.1 1.0 45.1 1.0 1.0 1.0 1.0 1.0 1.0 1.0 1.0 1.0 1	0 0 0 0 0 0 0 0 0 0 0 0 0 0 0 0 0 0 0	0 0 0 0 0 17 15 0 0 0 0 0 0 0 0 0 0 0 0 0 0 0 0 0 0	0 5 0 0 5 5 3 0 3 8 8 3 0 4 4 5 0 0 2 7 0 0 0 7 0 0 0 0 0 0 0 0 0 0 0 0	0 0 0 0 1 1 0 0 0 0 1 1 0 0 0 1 1 0 0 0 0 1 1 0 0 0 0 0 1 1 0 0 0 0 0 0 1 0	0 166 1 1 0 2 2 5 2 0 0 17 18 14 4 4 4 7 7 10 0 2 2 2 4 3 1 1 2 4 4 1 5 5 0 2 6 6 3 0 0 3 0 1 6 6 6 6 6 6 6 6 6 6 6 6 6 6 6 6 6 6	1 522 0 1 233 41 1 288 377 42 6 6 866 5 38 9 43 688 555	0 0 0 0 0 0 0 0 0 0 0 0 0 0 0 0 0 0 0	0 1 0 0 3 3 3 0 2 1 4 0 0 6 6 0 0 3 3 3 0 0 0 0 0 0 0 0 0 0 0	0 3 0 1 6 2 0 4 3 2 0 0 1 1 0 0 0 0 0 0 0 0 0 0 0 0 0 0 0	0.00 1.28 1.20 1.00 1.88 1.31 0.00 2.01 1.65 1.07 1.36 1.40 1.31 2.00 1.80 1.25 0.33 1.82 2.75 1.66 1.18 1.68	.000 .250 .200 .333 .306 .218 .291 .175 .083 .266 .257 .308 .318 .203 .000 .265 .252 .233 .283 .208 .296	CC
Gallegos, Giovanny Gomber, Austin Gomzalez, Edgar Gregerson, Luke Hauschild, Mike Helsley, Ryan Jones, Connor Kruczynski, Evan Layne, Tommy Leone, Dominic Martínez, Carlos Mayers, Mike Meisinger, Ryan Nogowski, John Parsons, Tommy Ponce de Leon, Daniel Ramirez, Roel Reyes, Alex Rosscup, Zac Shew, Anthony Shreve, Chasen Warner, Austin Webb, Tyler	2 0 4 0 0 1 1 2 0 0 1 3 1 0 0 0 0 0 0 0 0 0 0 0 0 0 0 0	1 0 0 0 0 0 3 3 0 2 1 0 0 0 1 4 0 0 1 4 0 0 3 3 0 0 1 4 0 0 0 0 0 0 0 0 0 0 0 0 0 0 0 0	0.00 2.98 0.00 0.00 7.96 4.58 0.00 8.01 6.45 2.84 0.00 9.00 9.00 2.88 0.00 7.39 4.50 5.34 5.70	1 8 1 2 10 17 1 7 34 23 3 20 21 16 2 10 8 8 10 551 11 5	0 8 0 0 9 7 0 6 0 0 0 1 1 3 0 0 1 1 1 1 6 0 0 7 0 8 8 0 0 1 1 1 0 0	0 1 0 0 0 0 0 0 0 0 0 0 0 0 0 0 0 0 0 0	0 1 0 0 0 0 0 0 0 0 0 0 0 0 0 0 0 0 0 0	0 0 0 0 0 0 1 0 0 0 0 0 0 0 0 0 0 0 0 0	0	224.1 1.0 1.0 1.0 1.0 1.0 1.0 1.0 1.0 1.0 1	0 0 0 0 0 0 0 0 0 0 0 0 0 0 0 0 0 0 0	0 0 0 0 0 0 0 0 0 0 0 0 0 0 0 0 0 0 0	0 5 0 0 0 5 5 3 3 0 4 4 5 5 0 0 2 7 7 0 0 0 7 7 0 0 0 0 0 0 0 0 0 0	0 0 0 1 1 0 0 0 0 1 1 0 0 0 1 1 0 0 0 1 1 0 0 0 1 1 0 0 0 1 1 1 0 0 0 0 1 1 0	0 0 16 1 1 0 2 5 5 20 0 0 17 18 8 144 4 7 7 100 2 2 43 1 1 5 20 6 30 2 2	1 522 0 1 233 41 1 288 377 422 6 6 866 5 5 388 555 5	0 0 0 0 0 0 0 0 0 0 0 0 0 0 0 0 0 0 0	0 1 0 0 3 3 0 2 1 4 0 0 6 0 0 3 3 2 1 4 0 0 3 3 3 1 1 4 1 1 1 1 1 1 1 1 1 1 1 1 1 1	0 3 0 1 6 2 0 4 3 2 0 0 0 0 0 0 0 0 0 0 0 0 0 0 0 0 0 0	0.00 1.28 1.20 1.00 1.88 1.31 0.00 2.01 1.65 1.07 1.36 1.40 1.31 2.00 1.80 2.75 1.66 1.18 1.18 1.18 1.18 1.18 1.18 1.18	.000 .250 .200 .333 .306 .218 .218 .208 .257 .308 .308 .257 .203 .265 .233 .283 .283 .288 .298 .298 .298	00 00 00 00 00 00 00 00 00 00 00 00 00

HISTORY



Peoria Chiefs High-A • Midwest League 2019 Record: 54-85 2019 Playoffs: Missed Playoffs 2019 Attendance: 198,545



					21	019	3	ndi	vic	lu	al :	Sta	Itis	tic	S							
BATTERS	AVG	G	AB	R	н	2B	3B	HR	RBI	ТВ	ВЕ	S SO	SB	cs	ОВР	SLG	OPS	SF	SAC	НВР	DP	
Benson, Brandon	.150	38	133	12	20	3	0	4	12	35	9	49	0	1	.208	.263	.471	1	0	1	1	
Cedeno, Leandro	.270	100	366	35	99	24	2	6	44	145	18	101	4	1	.311	.396	.707	6	0	6	13	
Denton, Bryce	.189	25	90	8	17	4	1	2	11	29	5	25	1	0	.247	.322	.570	0	0	2	1	
Diaz, Imeldo	.316	35	136	11	43	14	0	2	23	63	4	22	0	2	.340	.463	.804	2	1	2	4	
Donovan, Brendan	.266	113	402	70	107	26	3	8	53	163	63	91	4	2	.377	.405	.783	4	0	11	3	
Figuera, Edwin	.222	67	225	28	50	9	1	0	18	61	9	52	3	3	.278	.271	.549	2	1	9	9	
Gorman, Nolan	.241	67	241	41	58	14	3	10	41	108	32	79	2	0	.344	.448	.792	2	0	7	2	
Herrera, Ivan	.286	69	248	41	71	10	0	8	42	105	35	56	1	1	.381	.423	.805	3	0	5	11	
Jackson, Zach	.154	7	26	3	4	1	0	2	2	11	0	11	0	0	.154	.423	.577	0	0	0	0	
Luna, Andres	.267	5	15	2	4	1	0	0	4	5	0	4	0	0	.267	.333	.600	0	0	0	0	
Machado, Jonatan	.272	40	173	19	47	9	0	0	11	56	8	39	1	3	.306	.324	.630	1	0	1	5	
Nootbaar, Lars	.245	29	106	17	26	4	1	5	18	47	16	13	2	1	.344	.443	.788	0	0	0	5	
Nunez, Malcom	.183	21	71	5	13	1	0	0	5	14	5	15	0	0	.247	.197	.444	0	0	1	1	
Perez, Delvin	.269	118	458	64	123	17	3	1	30	149	27	117	22	9	.329	.325	.654	0	7	14	13	- 2
Riley, Brandon	.234	118	411	43	96	20	3	1	35	125		104	14	4	.316	.304	.620	1	0	0	12	
Shaw, Josh	.230	83	274	32	63	13	0	0	19	76	20	39	1	5	.294	.277	.572	0	0	5	6	
Soto Jr., Carlos	.203	20	69	6	14	1	0	1	7	18	6	18	0	0	.282	.261	.543	1	0	2	0	
Torres, Jhon	.167	21	66	4	11	3	0	0	8	14	7	29	0	1	.240	.212	.452	2	0	0	2	
Whalen, Brady	.248	121	435	57	108	30	1	7	81	161			0	5	.335	.370	.705	11	0	6	6	
Wilson, Alexis	.265	53	181	15	48	8	0	4	15	68	14		1	1	.325	.376	.701	2	0	3	5	
Yepez, Juan	.284	25	88	14	25	7	0	4	13	44	11		2	1	.366	.500	.866	1	0	1	3	
Ynfante, Wadye	.219	91	301	36	66	7	1	3	19	84	21	94	12	5	.286	.279	.565	2	0	8	7	
TOTALS	.247	139	4515	563	1113	226	19	68	511	158				45	.319	.350	.669	41	9	84	109	1
PITCHERS	W	L	ERA	G	GS	CG S	НО	SV S	SVO	IP	Н	R	ER H	IR H	в вв	SO	BK	WP	DP	WHIP	AVG	Н
Aker, Cole	0	3	6.17	20	8	0	0	3	4 4	46.2	31	37	32	6 6	46	61	1	3	0	1.65	.190	
Avelino, Rodard	0	3	22.09	9	0	0	0	0	0	7.1	7	22	18	0 2	25	8	0	4	1	4.36	.269	
Baird, Michael	0	1	1.54	4	3	0	0	0	0 1	11.2	11	2	2	0 0	3	14	0	1	0	1.20	.239	
Blanco, Fabian	2	1	7.65	17	0	0	0	0	1 2	20.0	23	17	17	1 3	19	22	1	8	0	2.10	.295	
Brettell, Michael	5	10	5.76	26	21	0	0	0	1 1	20.1	151	89	77 1	.3 3	47	79	0	9	10	1.65	.311	
Casadilla, Franyel	6	4	5.21	27	8	0	0	0	2	76.0	94	50	44 1	.1 4	24	61	3	1	8	1.55	.308	
Cordero, Diego	2	6	3.45	12	12	0	0	0	0	70.1	72	32	27	4 1	22	49	3	3	4	1.34	.263	
Coward, Connor	1	0	3.48	7	0	0	0	1	1 :	10.1	10	4	4	2 3	6	14	0	1	1	1.55	.250	
De Jesus, Noel	0	0	4.15	5	0	0	0	0	1	8.2	9	5	4	2 0	3	8	0	1	2	1.38	.290	
Escobar, Edgar	1	2	1.36	24	0	0	0	5	5 3	33.0	19	10	5	0 1	14	39	1	2	1	1.00	.164	
Figuera, Edwin	0	0	18.00	1	0	0	0	0	0	1.0	3	2	2	0 0	2	0	0	0	0	5.00	.500	
Gragg, Logan	0	3	3.38	9	8	0	0	1	1 3	34.2	37	17	13	3 0	12	35	0	0	1	1.41	.270	
Hunt, Chris	0	0	8.53	3	0	0	0	0	0	6.1	9	7	6	1 4	2	4	0	0	0	1.74	.333	
Kelly, Parker	3	6	4.08	21	9	0	0	0	1 7	75.0	72	41	34	6 3	19	62	1	5	5	1.21	.254	
Kraus, Eli	1	2	5.79	10	0	0	0	0	2	14.0	15	9	9 :	2 2	. 5	13	0	0	2	1.43	.273	
Leahy, Kyle	4	8	3.00	16	16	1	0	0		90.0	78	33	30	4 3	22	81	0	4	7	1.11	.231	
Locey, Tony	1	2	6.00	10	0	0	0	0	0 :	15.0	15	12	10	1 0	10	28	0	3	1	1.67	.259	
Martínez, Carlos	0	0	0.00	1	0	0	0	0	0	1.0	0	0	0	0 0	0	0	0	0	0	0.00	.000	
mai tillez, cai tos	U	4	4.12	41	0	0	0	3	8 5	54.2	38	29	25	0 3	56	90	1	13	2	1.72	.192	
Pacheco, Freddy	1			5	5	1	1	0		35.0	14	1	1	1 0	5	26	0	3	1	0.54	.120	
Pacheco, Freddy Parsons, Tommy	-	0	0.26	3	•				0 .	25.2	21	7	7	0 0	6	28	1	3	0	1.05	.223	
Pacheco, Freddy Parsons, Tommy	1		0.26 2.45	7	0	0	0	0	0 2	Z3.Z							-	-				
Pacheco, Freddy Parsons, Tommy Pereira, Wilfredo Roach, Dalton	1	0	2.45 3.71		0	0	0	0	0 3	34.0	30	16		0 2		34	0	0	1	1.32	.240	
Pacheco, Freddy Parsons, Tommy Pereira, Wilfredo Roach, Dalton Schlesener, Jacob	1 4 1	0	2.45 3.71 12.42	7	0 6 5		0		0 3	34.0 16.2	30 16	26	23	1 6	35	22	1	8	3	3.06	.246	
Pacheco, Freddy Parsons, Tommy Pereira, Wilfredo Roach, Dalton Schlesener, Jacob	1 4 1	0 0	2.45 3.71	7	0	0	0	0	0 3	34.0	30	26	23		35							
Pacheco, Freddy Parsons, Tommy Pereira, Wilfredo Roach, Dalton Schlesener, Jacob Schmid, Colin	1 4 1 1 0	0 0 1 4	2.45 3.71 12.42	7 6 8	0 6 5	0	0	0	0 3 0 1	34.0 16.2	30 16	26 63	23 54	1 6	35 42	22	1	8	3	3.06	.246	
Pacheco, Freddy Parsons, Tommy Pereira, Wilfredo	1 4 1 1 0 6	0 0 1 4 7	2.45 3.71 12.42 4.58	7 6 8 20	0 6 5 20	0 0	0 0	0 0	0 3 0 1 0 1	34.0 16.2 .06.0	30 16 119	26 63	23 54 26	1 6 8 3	35 42 28	22 97	1	8 7	3 14	3.06 1.52	.246 .285	
Pacheco, Freddy Parsons, Tommy Pereira, Wilfredo Roach, Dalton Schlesener, Jacob Schmid, Colin Seijas, Alvaro Shaw, Josh	1 4 1 1 0 6 4	0 0 1 4 7 5	2.45 3.71 12.42 4.58 2.93	7 6 8 20 14	0 6 5 20 14	0 0 0 1	0 0 0	0 0 0 0	0 3 0 2 0 1 0 8	34.0 16.2 .06.0 80.0	30 16 119 73	26 63 30 3	23 54 26 3	1 6 8 3 6 7	35 42 28 0	22 97 71	1 3 0	8 7 7	3 14 9	3.06 1.52 1.26	.246 .285 .246	
Pacheco, Freddy Parsons, Tommy Pereira, Wilfredo Roach, Dalton Schlesener, Jacob Schmid, Colin Sceljas, Alvaro Shaw, Josh Sisk, Evan	1 4 1 1 0 6 4	0 0 1 4 7 5	2.45 3.71 12.42 4.58 2.93 81.00	7 6 8 20 14	0 6 5 20 14 0	0 0 0 1	0 0 0 1	0 0 0 0	0 3 0 1 0 1 0 8 0 8	34.0 16.2 .06.0 80.0 0.1	30 16 119 73 3	26 63 30 3 27	23 54 26 3 22	1 6 8 3 6 7 2 0	35 42 28 0 26	22 97 71 1	1 3 0	8 7 7 0	3 14 9 0	3.06 1.52 1.26 9.00	.246 .285 .246 .750	
Pacheco, Freddy Parsons, Tommy Pereira, Wilfredo Roach, Dalton Schlesener, Jacob Schmid, Colin Seijas, Alvaro Shaw, Josh Sisk, Evan St. Clair, Thomas	1 4 1 1 0 6 4 0 3	0 0 1 4 7 5 0 6	2.45 3.71 12.42 4.58 2.93 81.00 3.25	7 6 8 20 14 1 41	0 6 5 20 14 0	0 0 0 1 0	0 0 0 1 0	0 0 0 0 0	0 3 0 1 0 1 0 8 0 8 0 8	34.0 16.2 .06.0 80.0 0.1 61.0	30 16 119 73 3 59	26 63 30 3 27 34	23 54 26 3 22 34	1 6 8 3 6 7 2 0 3 5	35 42 28 0 26 38	22 97 71 1 56	1 3 0 0	8 7 7 0 5	3 14 9 0 8	3.06 1.52 1.26 9.00 1.39	.246 .285 .246 .750 .260	
Pacheco, Freddy Parsons, Tommy Pereira, Wilfredo Roach, Dalton Schlesener, Jacob Schmid, Colin Seijas, Alvaro Shaw, Josh Sisk, Evan St. Clair, Thomas Tabata, Sebastian	1 4 1 1 0 6 4 0 3	0 0 1 4 7 5 0 6	2.45 3.71 12.42 4.58 2.93 81.00 3.25 9.00	7 6 8 20 14 1 41 24	0 6 5 20 14 0 0	0 0 0 1 0 0	0 0 0 1 0 0	0 0 0 0 0 0 5	0 3 0 1 0 1 0 8 0 8 2 3 8 4	34.0 16.2 .06.0 80.0 0.1 61.0 34.0	30 16 119 73 3 59 37	26 63 30 3 27 34	23 54 26 3 22 34 51	1 6 8 3 6 7 2 0 3 5 3 2	35 42 28 0 26 38	22 97 71 1 56 35	1 3 0 0 0	8 7 7 0 5	3 14 9 0 8 4	3.06 1.52 1.26 9.00 1.39 2.21	.246 .285 .246 .750 .260 .285	
Pacheco, Freddy Parsons, Tommy Pereira, Wilfredo Roach, Dalton Schlesener, Jacob Schmid, Colin Seijas, Alvaro Shaw, Josh Sisk, Evan St. Clair, Thomas Tabata, Sebastian Taveras, Leonardo	1 4 1 1 0 6 4 0 3 2 3	0 0 1 4 7 5 0 6 0	2.45 3.71 12.42 4.58 2.93 81.00 3.25 9.00 9.30	7 6 8 20 14 1 41 24 40	0 6 5 20 14 0 0 0	0 0 0 1 0 0 0	0 0 0 1 0 0 0	0 0 0 0 0 0 5 1	0 3 0 1 0 1 0 8 0 8 2 3 8 4	34.0 16.2 .06.0 80.0 0.1 61.0 34.0	30 16 119 73 3 59 37 50	26 63 30 3 27 34 57 4	23 54 26 3 22 34 51 4	1 6 8 3 6 7 2 0 3 5 3 2 6 8	35 42 28 0 26 38 55 7	22 97 71 1 56 35 49	1 3 0 0 0 0 0	8 7 7 0 5 5	3 14 9 0 8 4	3.06 1.52 1.26 9.00 1.39 2.21 2.13	.246 .285 .246 .750 .260 .285 .269	
Pacheco, Freddy Parsons, Tommy Pereira, Wilfredo Roach, Dalton Schlesener, Jacob Schmid, Colin Seijas, Alvaro	1 4 1 1 0 6 4 0 3 2 3 1	0 0 1 4 7 5 0 6 0 4	2.45 3.71 12.42 4.58 2.93 81.00 3.25 9.00 9.30 4.50	7 6 8 20 14 1 41 24 40 6	0 6 5 20 14 0 0 0	0 0 0 1 0 0 0 0	0 0 0 1 0 0 0 0	0 0 0 0 0 0 5 1 5	0 3 0 1 0 1 0 8 0 8 0 8 2 3 8 4 3 1	34.0 16.2 .06.0 80.0 0.1 51.0 34.0 49.1 8.0	30 16 119 73 3 59 37 50 9	26 63 30 3 27 34 57 4	23 54 26 3 22 34 51 4	1 6 8 3 6 7 2 0 3 5 3 2 6 8 0 1	35 42 28 0 26 38 55 7	22 97 71 1 56 35 49	1 3 0 0 0 0 0 2	8 7 7 0 5 5 13	3 14 9 0 8 4 4	3.06 1.52 1.26 9.00 1.39 2.21 2.13 2.00	.246 .285 .246 .750 .260 .285 .269	
Pacheco, Freddy Parsons, Tommy Pereira, Wilfredo Roach, Dalton Schlesener, Jacob Schmid, Colin Seijas, Alvaro Shaw, Josh Sisk, Evan St. Clair, Thomas Tabata, Sebastian Taveras, Leonardo Thomas, Connor	1 4 1 1 0 6 4 0 3 2 3 1 2	0 0 1 4 7 5 0 6 0 4 0	2.45 3.71 12.42 4.58 2.93 81.00 3.25 9.00 9.30 4.50 3.62	7 6 8 20 14 1 41 24 40 6	0 6 5 20 14 0 0 0 0	0 0 0 1 0 0 0 0	0 0 0 1 0 0 0 0 0	0 0 0 0 0 0 5 1 5 3	0 3 0 1 0 8 0 8 0 8 2 3 8 4 3 1 2	34.0 16.2 .06.0 80.0 0.1 61.0 34.0 49.1 8.0 27.1	30 16 119 73 3 59 37 50 9 25	26 63 30 3 27 34 57 4 12 3	23 54 26 3 22 34 51 4 11 3	1 6 8 3 6 7 2 0 3 5 3 2 6 8 0 1 2 0	35 42 28 0 26 38 55 7 9	22 97 71 1 56 35 49 13	1 3 0 0 0 0 0 2 0	8 7 7 0 5 5 13 1 2	3 14 9 0 8 4 4 0 3	3.06 1.52 1.26 9.00 1.39 2.21 2.13 2.00 1.24	.246 .285 .246 .750 .260 .285 .269 .273 .248	

Palm Beach

Palm Beach Cardinals

Low-A • Florida State League 2019 Record: 57-73 **2019 Playoffs:** Missed Playoffs

2018 Attendance: 57,418

2019 Individual Statistics

						<u>1</u> 715	у ш	ш		1111		ши										
BATTERS	AVG	G	AB	R	Н	2B	3B	HR	RBI			50 S				SLG	OPS	SF	SAC	НВР	DP	Е
Ascanio, Rayder	.259	31	85	11	22	4	0	0	9			21 ()		.347	.306	.653	1	4	0	2	4
Baker, Luken	.244	122	439	47	107	32	1	10	53			112 1	1		.327	.390	.716	2	0	3	9	10
Castillo, Moises	.250	2	4	1	1	0	0	1	2			2 (1.000	1.250	0	0	0	0	0
Denton, Bryce	.202	52	173	13	35	7	0	1	15			60 (.265	.260	.525	1	0	1	10	2
Diaz, Imeldo	.346	24	78	12	27	5	0	0	9			15 1			.386	.410	.796	0	0	0	3	8
Dunn, Nick	.247	104	380	35	94	19	3	3	38			58 2			.292	.337	.629	5	0	2	8	11
Figuera, Edwin	.000	2	4	0	0	0	0	0	0			3 (.000	.000	.000	0	0	0	0	0
Gahagan, Zack	.206	41	126	12	26	5	3	1	9			40 (2 (.279	.317	.596	0	0	0	2	0
Gil, Mateo Gonzalez, Yariel	.260	57	215	17	56	10	0	1	21	•	•	30 2		_	.312	.321	.633	2	0	0	6	3
Gorman, Norman	.256	58	215	24	55	16	3	5	21			73 (.304	.428	.732	0	0	2	3	12
Hernandez, Francisco	.167	2	6	1	1	1	0	0	1		0	3 (.167	.333	.500	0	0	0	0	1
Herrera, Ivan	.276	18	58	7	16	0	0	1	5			16 (.338	.328	.666	1	0	1	1	1
Hurst, Scott	.233	63	223	23	52	4	1	4	20		_	61 1		_	.292	.314	.606	1	1	1	7	1
Kirtley, Zach	.253	45	170	23	43	11	0	4	21			46 (.339	.388	.727	0	3	3	2	9
Kreuter, Cole	.178	18	45	6	8	1	0	1	6			20 ()		.224	.267	.491	1	1	1	0	1
Luna, Adres	.353	6	17	4	6	2	0	2	8			4 ()		.421	.824	1.240	0	0	2	1	0
Martinez, Jose	.209	41	139	14	29	2	2	0	7		10	19 5	5		.258	.252	.510	2	1	0	5	8
Montano, Luis	.125	5	16	0	2	1	0	0	2	3	1	6 ()	0 .	.167	.188	.354	1	0	0	0	0
Nootbaar, Lars	.275	39	142	10	39	3	0	2	17	48	13	20 1	1	2 .	.335	.338	.674	0	0	0	3	0
Ortega, Dennis	.205	58	200	15	41	6	0	1	8		12	39 ()		.257	.250	.507	0	1	2	4	2
Perri, Michael	.235	67	234	26	55	8	0	3	18	72	11 :	32 1	1	0 .	.284	.308	.592	0	2	5	7	15
Pinder, Chase	.202	73	242	31	49	7	0	4	21	68	32	72 1	1	3.	.312	.281	.593	3	4	8	5	2
Plummer, Nick	.176	96	289	35	51	15	2	5	29	85	47 1	119 3			.312	.294	.606	5	3	12	1	1
Reichenborn, Tyler	.400	3	10	2	4	1	0	1	3	8		1 (.455	.800	1.250	0	0	0	0	0
Rodriguez, Julio	.276	71	268	28	74	14	0	7	31			53 (.321	.407	.727	1	0	2	11	10
Soto, Franklin	.167	2	6	1	1	1	0	0	0	2	0	4 ()		.167	.333	.500	0	0	0	0	0
Toerner, Justin	.290	54	193	39	56	5	1	4	29	75		50 4	-		.403	.389	.792	2	2	5	0	1
Urías, Ramon	.200	5	20	5	4	0	0	1	2	7	1	8 (_		.238	.350	.588	0	0	0	0	0
Wilson, Alexis	.409	6	22	2	9	0	0	1	2			4 (.458	.545	1.000	0	1	0	0	0
Yepez, Juan	.275	29	102	16	28	4	0	4	20			21 1		-	.351	.431	.782	0	1	2	2	3
Ynfante, Wadye	.100	11	30	4	3	0	0	0	0	•	3	7 (,		.206	.100	.306	0	0	1	4	1
					994	184	16		427	1411 3	86 1	021 2	3	24 .	.310	.339	.649	29	24	53	96	118
TOTALS	.239	130	4157	464				67														
TOTALS PITCHERS	W	L	ERA	G	GS	CG S	SHO	SV S	VO IP	Н	R	ER 7	HR	НВ	BB	SO	BK	WP	DP	WHIP	AVG	HLD
TOTALS PITCHERS Aker, Cole	W	1	ERA 2.91	G 19	GS	CG 9	0 0	SV S	VO IP 1 21.:	H 2 15	R 10	ER 7	HR 1	HB	BB 7	SO 18	BK 1	WP 1	DP	WHIP 1.02	.197	1
TOTALS PITCHERS Aker, Cole Baird, Michael	1 1	1 3	2.91 2.42	G 19 9	GS 0 4	CG :	0 0	SV S 1 0	1 21.: 0 26.	H 2 15 0 17	10 10	ER 7 7	HR 1	HB 1 1	BB 7 8	18 29	1 0	WP 1	DP 2 2	1.02 0.96	.197 .181	1 0
TOTALS PITCHERS Aker, Cole Baird, Michael Cordero, Diego	1 1 2	1 3 6	2.91 2.42 3.39	G 19 9 11	0 4 11	0 0 0	0 0 0 0	1 0 0	1 21 0 26. 0 58	H 2 15 0 17 1 76	10 10 33	ER 7 7 22	1 1 4	1 1 1	7 8 16	18 29 34	1 0 0	1 1 1	2 2 1	1.02 0.96 1.58	.197 .181 .317	1 0 0
TOTALS PITCHERS Aker, Cole Baird, Michael Cordero, Diego Dayton, Patrick	W 1 1 2 3	1 3 6 2	2.91 2.42 3.39 3.64	9 11 42	0 4 11 0	0 0 0 0	0 0 0 0	1 0 0 4	1 21 0 26 0 58 5 59.	H 2 15 0 17 1 76 1 58	10 10 33 28	7 7 22 24	HR 1 1 4 4	1 1 1 9	8 16 17	18 29 34 60	1 0 0	1 1 1 3	DP 2 2 1 7	1.02 0.96 1.58 1.26	.197 .181 .317 .259	1 0 0
TOTALS PITCHERS Aker, Cole Baird, Michael Cordero, Diego Dayton, Patrick DellaValle, Perry	W 1 1 2 3 5	1 3 6 2 6	2.91 2.42 3.39 3.64 3.22	9 11	0 4 11	0 0 0	0 0 0 0	5V S 1 0 0 4 0	1 21.3 0 26.0 0 58.3 5 59.0	H 2 15 0 17 1 76 1 58 .1 98	10 10 33	ER 7 7 22	1 1 4	1 1 1	7 8 16	18 29 34	1 0 0	1 1 1	2 2 1	1.02 0.96 1.58 1.26 1.14	.197 .181 .317 .259 .250	1 0 0 8 0
TOTALS PITCHERS Aker, Cole Baird, Michael Cordero, Diego Dayton, Patrick DellaValle, Perry Dobzanski, Bryan	W 1 1 2 3	1 3 6 2	2.91 2.42 3.39 3.64	9 11 42 20 19	0 4 11 0 19	0 0 0 0 0	0 0 0 0 0	SV S 1 0 0 4 0 6	1 21 0 26 0 58 5 59.	H 2 15 0 17 1 76 1 58 .1 98 1 9	10 10 33 28 42	7 7 22 24 38	HR 1 4 4 7	HB 1 1 1 9 2	8 16 17 23	18 29 34 60 87	1 0 0 0	1 1 1 3 2	2 2 1 7 11	1.02 0.96 1.58 1.26	.197 .181 .317 .259	1 0 0
TOTALS PITCHIERS Aker, Cole Baird, Michael Cordero, Diego Dayton, Patrick DellaValle, Perry Dobzanski, Bryan Escobar, Edgar	W 1 1 2 3 5 1	1 3 6 2 6 1	2.91 2.42 3.39 3.64 3.22 0.89 4.10	9 11 42 20 19 16	GS 0 4 11 0 19 0	CG 9 0 0 0 0 0 0	0 0 0 0 0 0	SV S 1 0 0 4 0 6 1	1 21 0 26 0 58 5 59 0 106 7 20 1 26	H 2 15 0 17 1 76 1 58 .1 98 1 9	R 10 10 33 28 42 3	7 7 22 24 38 2	HR 1 4 4 7 0 1	HB 1 1 9 2 1 0	8 16 17 23 10 8	\$0 18 29 34 60 87 23 33	8K 1 0 0 0 0 0	1 1 1 3 2 0	DP 2 2 1 7 11 3 3	WHIP 1.02 0.96 1.58 1.26 1.14 0.93 1.10	.197 .181 .317 .259 .250 .132 .212	1 0 0 8 0 1
TOTALS PITCHERS Aker, Cole Baird, Michael Cordero, Diego Dayton, Patrick DellaValle, Perry Dobzanski, Bryan Escobar, Edgar FaGalde, Alex	W 1 1 2 3 5	1 3 6 2 6	2.91 2.42 3.39 3.64 3.22 0.89	9 11 42 20 19	0 4 11 0 19 0	CG 9 0 0 0 0 0	0 0 0 0 0 0 0	SV S 1 0 0 4 0 6	1 21 0 26 0 58 5 59. 0 106. 7 20.	H 2 15 0 17 1 76 1 58 .1 98 1 9 1 21 1 48	10 10 33 28 42 3	7 7 22 24 38 2	HR 1 1 4 4 7 0	HB 1 1 1 9 2	8 16 17 23 10	18 29 34 60 87 23	0 0 0 0 0	1 1 1 3 2 0	DP 2 2 1 7 11 3	WHIP 1.02 0.96 1.58 1.26 1.14 0.93	.197 .181 .317 .259 .250 .132	1 0 0 8 0
TOTALS PITCHERS Aker, Cole Baird, Michael Cordero, Diego Dayton, Patrick DellaValle, Perry Dobzanski, Bryan Escobar, Edgar FaGalde, Alex Fernandez, Junior	W 1 2 3 5 1 1 6	1 3 6 2 6 1 1	2.91 2.42 3.39 3.64 3.22 0.89 4.10 1.99	9 11 42 20 19 16 13	GS 0 4 11 0 19 0 0	CG : 0	0 0 0 0 0 0 0	SV S 1 0 0 4 0 6 1	1 21 0 26 0 58 5 59. 0 106. 7 20 1 26 0 72.	H 2 15 0 17 1 76 1 58 .1 98 1 9 1 21 1 48 2 8	R 10 10 33 28 42 3 12	7 7 22 24 38 2 12	HR 1 4 4 7 0 1 6	HB 1 1 9 2 1 0 3	8 16 17 23 10 8 16	80 18 29 34 60 87 23 33 62	BK 1 0 0 0 0 0 0	WP 1 1 1 3 2 0 1 1	DP 2 2 1 7 11 3 3 3 3	WHIP 1.02 0.96 1.58 1.26 1.14 0.93 1.10 0.88	.197 .181 .317 .259 .250 .132 .212	1 0 0 8 0 1 0
TOTALS PITCHERS Aker, Cole Baird, Michael Cordero, Diego Dayton, Patrick DellaValle, Perry Dobzanski, Bryan Escobar, Edgar FaGalde, Alex Fernandez, Junior Gahagan, Zack	W 1 2 3 5 1 1 6 0	1 3 6 2 6 1 1 3 0	2.91 2.42 3.39 3.64 3.22 0.89 4.10 1.99 1.54	9 11 42 20 19 16 13 9	0 4 11 0 19 0 0 13	CG : 0 0 0 0 0 0 0 0 0 0 0 0 0 0 0 0 0 0	0 0 0 0 0 0 0 0	SV S 1 0 0 4 0 6 1 0 4	1 21 0 26 0 58 5 59. 0 106. 7 20 1 26 0 72 4 11	H 2 15 15 17 17 17 17 18 18 19 19 11 21 11 48 2 8 1 3	R 10 10 33 28 42 3 12 18 2	FR 7 7 22 24 38 2 12 16 2	HR 1 4 4 7 0 1 6 0	HB 1 1 1 9 2 1 0 3 1	8 16 17 23 10 8 16 8	\$0 18 29 34 60 87 23 33 62 11	BK 1 0 0 0 0 0 0 0 0 0 0 0 0 0 0 0 0 0 0	WP 1 1 1 3 2 0 1 1 1	DP 2 2 1 7 111 3 3 3 0 0	WHIP 1.02 0.96 1.58 1.26 1.14 0.93 1.10 0.88 1.37	.197 .181 .317 .259 .250 .132 .212 .188 .190	1 0 0 8 0 1 0 0
TOTALS PITCHERS Aker, Cole Baird, Michael Cordero, Diego Dayton, Patrick DellaValle, Perry Dobzanski, Bryan Escobar, Edgar FaGalde, Alex Fernandez, Junior Gahagan, Zack Gomber, Austin	W 1 2 3 5 1 6 0 0	1 3 6 2 6 1 1 3 0	2.91 2.42 3.39 3.64 3.22 0.89 4.10 1.99 1.54 0.00	9 11 42 20 19 16 13 9	GS 0 4 11 0 19 0 0 13 0 0	CG : 0 0 0 0 0 0 0 0 0 0 0 0 0 0 0 0 0 0	0 0 0 0 0 0 0 0 0	SV S 1 0 0 4 0 6 1 0 4 0	SVO IP 1 21 0 26 0 58 5 59 0 106 7 20 1 26 0 72 4 11 0 2.1	H 2 15 15 16 17 17 17 17 17 18 18 19 19 11 11 148 18 19 11 21 11 148 18 19 11 11 148 18 18 18 18 18 18 18 18 18 18 18 18 18	R 10 10 33 28 42 3 12 18 2	7 7 22 24 38 2 12 16 2 0	HR 1 4 4 7 0 1 6 0	HB 1 1 1 9 2 1 0 3 1	8 16 17 23 10 8 16 8 0	\$0 18 29 34 60 87 23 33 62 11	BK 1 0 0 0 0 0 0 0 0 0 0 0 0 0 0 0 0 0 0	WP 1 1 1 3 2 0 1 1 1 0	DP 2 2 1 7 111 3 3 3 0 0 0	WHIP 1.02 0.96 1.58 1.26 1.14 0.93 1.10 0.88 1.37 1.29	.197 .181 .317 .259 .250 .132 .212 .188 .190 .333	1 0 0 8 0 1 0 0
TOTALS PITCHERS Aker, Cole Baird, Michael Cordero, Diego Dayton, Patrick DellaValle, Perry Dobzanski, Bryan Escobar, Edgar FaGalde, Alex Fernandez, Junior Gahagan, Zack	W 1 1 2 3 5 1 1 6 0 0	1 3 6 2 6 1 1 3 0 0	2.91 2.42 3.39 3.64 3.22 0.89 4.10 1.99 1.54 0.00 81.00	9 11 42 20 19 16 13 9 3	GS 0 4 11 0 19 0 0 13 0 0 1 1	CG	5HO 0 0 0 0 0 0 0 0 0	SV S 1 0 0 4 0 6 1 0 4 0 0	ivo IP 1 21 0 26 0 58 5 59 0 106 7 20 1 26 0 72 4 11 0 2.1 0 0.1	H 2 15 0 17 1 76 1 58 1 98 1 9 1 21 1 48 2 8 1 3 1 2 1 134	R 10 10 33 28 42 3 12 18 2 0 3	7 7 22 24 38 2 12 16 2 0 3	HR 1 4 4 7 0 1 6 0 0	HB 1 1 9 2 1 0 3 1 0 0	8 16 17 23 10 8 16 8 0 2	\$0 18 29 34 60 87 23 33 62 11 1	BK 1 0 0 0 0 0 0 0 0 0 0 0 0 0 0	WP 1 1 1 3 2 0 1 1 1 1 1 1 1 1	DP 2 2 1 7 11 3 3 0 0 0	WHIP 1.02 0.96 1.58 1.26 1.14 0.93 1.10 0.88 1.37 1.29 12.00	.197 .181 .317 .259 .250 .132 .212 .188 .190 .333 .667	1 0 0 8 0 1 0 0 0
TOTALS PITCHERS Aker, Cole Baird, Michael Cordero, Diego Dayton, Patrick DellaValle, Perry Dobzanski, Bryan Escobar, Edgar FaGalde, Alex Fernandez, Junior Gahagan, Zack Gomber, Austin Gonzalez, Edgar	W 1 1 2 3 5 1 1 6 0 0 6	1 3 6 2 6 1 1 3 0 0 1 15	2.91 2.42 3.39 3.64 3.22 0.89 4.10 1.99 1.54 0.00 81.00 5.23	9 11 42 20 19 16 13 9 3 1 25	0 4 11 0 19 0 0 13 0 0 1 1 24	CG	6HO 0 0 0 0 0 0 0 0 0 0	SV S 1 0 0 4 0 6 1 0 4 0 0 4 0 0	SVO IP 1 21 0 26 0 58 5 59 0 106 7 20 1 26 0 72 4 11 0 0.1 1 115	H 2 15 15 16 17 17 17 17 18 18 19 19 11 21 11 48 18 18 18 18 18 18 18 18 18 18 18 18 18	R 10 10 33 28 42 3 12 18 2 0 3 80	ER 7 7 22 24 38 2 12 16 2 0 3 67	HR 1 4 4 7 0 1 6 0 0 6	HB 1 1 9 2 1 0 3 1 0 6	8 16 17 23 10 8 16 8 0 2 65	\$0 18 29 34 60 87 23 33 62 11 1 0	BK 1 0 0 0 0 0 0 0 0 0 0 0 0 0 0 0 0 0	WP 1 1 1 3 2 0 1 1 1 1 1 1 1 1 1 1 1 1 1 1 1 1 1 1	DP 2 2 1 7 111 3 3 3 0 0 0 12	WHIP 1.02 0.96 1.58 1.26 1.14 0.93 1.10 0.88 1.37 1.29 12.00 1.73	.197 .181 .317 .259 .250 .132 .212 .188 .190 .333 .667 .294	1 0 0 8 0 1 0 0 0 0
TOTALS PITCHERS Aker, Cole Baird, Michael Cordero, Diego Dayton, Patrick DellaValle, Perry Dobzanski, Bryan Escobar, Edgar FaGalde, Alex Fernandez, Junior Gahagan, Zack Gomber, Austin Gonzalez, Edgar Gonzalez, Edgar	W 1 2 3 5 1 1 6 0 0 6 1	1 3 6 2 6 1 1 3 0 0 1 15 0	2.91 2.42 3.39 3.64 3.22 0.89 4.10 1.99 1.54 0.00 81.00 5.23 0.00	9 11 42 20 19 16 13 9 3 1 25 2	GS 0 4 11 0 19 0 0 13 0 0 1 1 24 0	CG : 0 0 0 0 0 0 0 0 0 0 0 0 0 0 0 0 0 0	SHO 0 0 0 0 0 0 0 0 0 0 0 0 0 0 0 0 0 0 0	SV S 1 0 0 4 0 6 1 0 4 0 0 0 1	SVO IP 1 21 0 26 0 58 5 59 0 106 7 20 1 26 0 72 4 11 0 0.1 1 115 0 2.0	H 2 15 15 16 17 17 17 17 18 18 18 19 11 21 11 48 18 18 18 18 18 18 18 18 18 18 18 18 18	R 10 10 33 28 42 3 12 18 2 0 3 80	ER 7 7 22 24 38 2 12 16 2 0 3 67 0	HR 1 4 4 7 0 1 6 0 0 0 6	HB 1 1 9 2 1 0 3 1 0 6 0	8 16 17 23 10 8 16 8 0 2 65 1	\$0 18 29 34 60 87 23 33 62 11 1 0	BK 1 0 0 0 0 0 0 0 0 0 0 0 0 0 0 0 0 0 0	WP 1 1 1 3 2 0 1 1 1 1 0 1 18	DP 2 2 1 7 111 3 3 3 0 0 0 12 0	WHIP 1.02 0.96 1.58 1.26 1.14 0.93 1.10 0.88 1.37 1.29 12.00 1.73 1.00	.197 .181 .317 .259 .250 .132 .212 .188 .190 .333 .667 .294	1 0 0 8 0 1 0 0 0 0 0
TOTALS PITCHERS Aker, Cole Baird, Michael Cordero, Diego Dayton, Patrick DellaValle, Perry Dobzanski, Bryan Escobar, Edgar FaGalde, Alex Fernandez, Junior Gahagan, Zack Gomber, Austin Gonzalez, Edgar Gonzalez, Merandy Gregerson, Luke	W 1 2 3 5 1 1 6 0 0 6 1 0	1 3 6 2 6 1 1 3 0 0 1 15 0	2.91 2.42 3.39 3.64 3.22 0.89 4.10 1.99 1.54 0.00 81.00 5.23 0.00 3.00	9 11 42 20 19 16 13 9 3 1 25 2	GS 0 4 11 0 19 0 0 13 0 0 1 24 0 1	CG : 0 0 0 0 0 0 0 0 0 0 0 0 0 0 0 0 0 0	SHO 0 0 0 0 0 0 0 0 0 0 0 0 0 0 0 0 0 0 0	SV S 1 0 0 4 0 6 1 0 4 0 0 1 0 0 1	SVO IP 1 21 0 26 0 58 5 59 0 106 7 20 1 26 0 72 4 11 0 0.1. 1 115 0 2.0. 0 3.0.	H 2 15 15 16 17 17 17 18 18 19 19 11 21 11 48 18 18 18 18 18 18 18 18 18 18 18 18 18	R 10 10 33 28 42 3 12 18 2 0 3 80 0	FR 7 7 22 24 38 2 12 16 2 0 3 67 0 1	HR 1 4 4 7 0 1 6 0 0 0 0	HB 1 1 1 9 2 1 0 3 1 0 0 6 0	8 16 17 23 10 8 16 8 0 2 65 1 0	\$0 18 29 34 60 87 23 33 62 11 1 0 110 2	BK 1 0 0 0 0 0 0 0 0 0 0 0 0 0 0 0 0 0 0	WP 1 1 1 3 2 0 1 1 1 1 0 1 18 0 0	DP 2 2 1 7 111 3 3 3 0 0 0 12 0 0 0	WHIP 1.02 0.96 1.58 1.26 1.14 0.93 1.10 0.88 1.37 1.29 12.00 1.73 1.00 0.67	.197 .181 .317 .259 .250 .132 .212 .188 .190 .333 .667 .294 .143	1 0 0 8 0 1 0 0 0 0 0
TOTALS PITCHERS Aker, Cole Baird, Michael Cordero, Diego Dayton, Patrick DellaValle, Perry Dobzanski, Bryan Escobar, Edgar FaGalde, Alex Fernandez, Junior Gahagan, Zack Gomber, Austin Gonzalez, Edgar Gonzalez, Edgar Gonzalez, Merandy Gregerson, Luke Jimenez, Ludwin	W 1 1 2 3 5 1 1 6 0 0 6 1 0 0	1 3 6 2 6 1 1 3 0 0 1 15 0	2.91 2.42 3.39 3.64 3.22 0.89 4.10 1.99 1.54 0.00 5.23 0.00 3.00 7.71 0.00 6.30	9 11 42 20 19 16 13 9 3 1 25 2 3	0 4 11 0 19 0 0 13 0 0 1 1 224 0 1 0	CG : 0 0 0 0 0 0 0 0 0 0 0 0 0 0 0 0 0 0	6HO 0 0 0 0 0 0 0 0 0 0 0 0 0	SV S 1 0 0 4 0 6 1 0 4 0 0 1 0 0 0 0 0	SVO IP 1 21 0 26 0 58 5 59 0 106 7 20 1 26 0 72 4 11 0 0.1 1 115 0 2.0 0 3.0 0 2.0 0 2.0 0 2.0 0 2.0 0 2.0	H 2 15 15 16 17 18 18 19 18 19 18 18 18 18 18 18 18 18 18 18 18 18 18	R 10 10 33 28 42 3 12 18 2 0 3 80 0 1	FR 7 7 22 24 38 2 12 16 2 0 3 67 0 1 2	HR 1 4 4 7 0 1 6 0 0 0 0 0	HB 1 1 9 2 1 0 3 1 0 0 6 0 0	8 16 17 23 10 8 16 8 0 2 65 1 0 1	\$0 18 29 34 60 87 23 33 62 11 1 0 110 2 2	BK 1 0 0 0 0 0 0 0 0 0 0 0 0 0 0 0 0 0 0	WP 1 1 1 3 2 0 1 1 1 1 0 1 18 0 0 2	DP 2 2 1 7 111 3 3 3 0 0 0 12 0 0 0 0	WHIP 1.02 0.96 1.58 1.26 1.14 0.93 1.10 0.88 1.37 1.29 12.00 1.73 1.00 0.67	.197 .181 .317 .259 .250 .132 .212 .188 .190 .333 .667 .294 .143 .167	1 0 0 8 0 1 0 0 0 0 0 0
TOTALS PITCHERS Aker, Cole Baird, Michael Cordero, Diego Dayton, Patrick DellaValle, Perry Dobzanski, Bryan Escobar, Edgar FaGalde, Alex Fernandez, Junior Gahagan, Zack Gomber, Austin Gonzalez, Edgar Gonzalez, Merandy Gregerson, Luke Jimenez, Ludwin Kraus, Eli	W 1 1 2 3 5 1 1 6 0 0 6 1 0 0	1 3 6 2 6 1 1 3 0 0 0 1 15 0 0	2.91 2.42 3.39 3.64 3.22 0.89 4.10 1.99 1.54 0.00 81.00 5.23 0.00 3.00 7.71 0.00	G 19 9 11 42 20 19 16 13 9 3 1 25 2 3	0	CG : 0 0 0 0 0 0 0 0 0 0 0 0 0 0 0 0 0 0	SHO 0 0 0 0 0 0 0 0 0 0 0 0 0 0 0 0 0 0 0	SV S 1 0 0 4 0 6 1 0 4 0 0 1 0 0 1 1 0 0 1	SVO IP 1 21 1 21 1 21 1 21 1 21 1 21 1 21 1 21 1 21 1 21 1 21 1 21 2 2 2 2 2 2 2 2 2	H 2 15 15 16 17 17 17 17 18 18 19 19 11 11 148 18 18 18 18 18 18 18 18 18 18 18 18 18	R 10 10 33 28 42 3 12 18 2 0 3 80 0 1	FR 7 7 22 24 38 2 12 16 2 0 3 67 0 1 2 0	HR 1 4 4 7 0 1 6 0 0 0 0 0 0 0	HB 1 1 9 2 1 0 3 1 0 0 6 0 0 0	8 16 17 23 10 8 16 8 0 2 65 1 0 0	\$0 18 29 34 60 87 23 33 62 11 1 0 110 2 2 4	BK 1 0 0 0 0 0 0 0 0 0 0 0 0 0 0 0 0 0 0	WP 1 1 3 2 0 1 1 1 1 0 1 18 0 0 2 0	DP 2 2 1 7 11 3 3 0 0 0 12 0 0 0 0	NHIP 1.02 0.96 1.58 1.26 1.14 0.93 1.10 0.88 1.37 1.29 12.00 1.73 1.00 0.67 1.71 0.75	.197 .181 .317 .259 .250 .132 .212 .188 .190 .333 .667 .294 .143 .167 .300 .200 .336 .231	1 0 0 8 0 0 0 0 0 0 0 0 0 0 0 0 0
TOTALS PITCHERS Aker, Cole Baird, Michael Cordero, Diego Dayton, Patrick DellaValle, Perry Dobzanski, Bryan Escobar, Edgar FaGalde, Alex Fernandez, Junior Gahagan, Zack Gomber, Austin Gonzalez, Edgar Gonzalez, Merandy Gregerson, Luke Jimenez, Ludwin Kraus, Eli Leahy, Kyle	W 1 1 2 3 5 1 1 6 0 0 0 6 1 0 0 1	1 3 6 2 6 1 1 1 3 0 0 0 1 1 15 0 0 0 0 5 3 0 0	2.91 2.42 3.39 3.64 3.22 0.89 4.10 1.99 1.54 0.00 5.23 0.00 3.00 7.71 0.00 6.30	9 11 42 20 19 16 13 9 3 1 25 2 3 1 3 6	0 4 11 0 19 0 0 13 0 0 1 1 24 0 0 1 0 0 6	CG : 0 0 0 0 0 0 0 0 0 0 0 0 0 0 0 0 0 0	6HO 0 0 0 0 0 0 0 0 0 0 0 0 0 0	SV S 1 0 0 4 0 6 1 0 4 0 0 1 0 0 0 0 0 0 0	1	H 2 15 0 17 1 76 1 58 1 9 1 21 1 48 2 8 1 2 1 134 0 1 1 30 0 43 0 15 2 29	R 10 10 33 28 42 3 12 18 2 0 3 80 0 1 2 0 27 11 7	FR 7 7 22 24 38 2 12 16 2 0 3 67 0 1 2 0 21	HR 1 1 4 4 7 7 0 1 6 0 0 0 6 0 0 0 0 3	HB 1 1 1 9 2 1 0 3 1 0 0 0 0 0 0 0 0 2	8 16 8 0 2 65 1 0 12	\$0 18 29 34 60 87 23 33 62 11 1 0 1100 2 2 2 4 4 19 20 35	BK 1 0 0 0 0 0 0 0 0 0 0 0 0 0 0 0 0 0 0	WP 1 1 1 3 2 0 1 1 1 1 0 1 18 0 0 0 0	DP 2 2 1 7 111 3 3 3 0 0 0 0 12 0 0 0 0 4 1 3	NHIP 1.02 0.96 1.58 1.26 1.14 0.93 1.10 0.88 1.37 1.29 12.00 1.73 1.00 0.67 1.71 0.75 1.83	.197 .181 .317 .259 .250 .132 .212 .188 .190 .333 .667 .294 .143 .167 .300 .200 .336 .231	1 0 0 8 0 1 0 0 0 0 0 0 1 1 0 0 0 0 0 0
TOTALS PITGHERS Aker, Cole Baird, Michael Cordero, Diego Dayton, Patrick DellaValle, Perry Dobzanski, Bryan Escobar, Edgar FaGalde, Alex Fernandez, Junior Gahagan, Zack Gomber, Austin Gonzalez, Edgar Gonzalez, Merandy Gregerson, Luke Jimenez, Ludwin Kraus, Eli Leahy, Kyle Osnowitz, Mitchell Oviedo, Johan Parsons, Tommy	W 1 1 2 3 5 1 1 6 0 0 0 6 1 0 0 1 1 5 3	1 3 6 2 6 1 1 1 3 0 0 0 1 1 15 0 0 0 0 5 5 3 0 2	2.91 2.42 3.39 3.64 3.22 0.89 4.10 1.99 1.54 0.00 81.00 5.23 0.00 7.71 0.00 6.30 5.29 1.60 2.13	9 11 42 20 19 16 13 9 3 1 25 2 3 1 3 6 15 6	0 4 11 0 19 0 0 13 0 0 1 24 0 1 0 0 5 7	CG : 0 0 0 0 0 0 0 0 0 0 0 0 0 0 0 0 0 0	5HO 0 0 0 0 0 0 0 0 0 0 0 0 0 0 0 0 0 0 0	SV S 1 0 0 4 0 6 1 0 4 0 0 1 0 0 1 0 0 0 1 0 0 0 0 0 0	1	H 2 15 15 17 17 17 18 11 19 11 11 14 14 11 11 11 11 11 11 11 11 11	R 10 10 33 28 42 3 12 18 2 0 3 80 0 1 2 0 27 11 7 14	FR 7 7 22 24 38 2 12 16 2 0 3 67 0 1 2 0 21 10 6 10	HR 1 1 4 4 4 7 0 1 6 0 0 0 0 0 0 0 0 3 3 1 1 1	HB 1 1 1 9 2 1 0 3 1 0 0 0 0 0 0 0 0 0 0 0	8 16 17 23 10 8 16 8 0 2 65 1 0 12 10 12 7	18 29 34 60 87 23 33 62 11 1 0 1100 2 2 4 19 20 35 39	BK 1 0 0 0 0 0 0 0 0 0 0 0 0 0 0 0 0 0 0	WP 1 1 1 1 3 2 0 0 1 1 1 1 8 0 0 0 2 0 0 0 1 1 1 1 1	DP 2 2 1 7 111 3 3 3 0 0 0 0 12 0 0 0 4 1 3 4	WHIP 1.02 0.96 1.58 1.26 1.14 0.93 1.10 0.88 1.37 1.29 12.00 1.73 1.00 0.67 1.71 0.75 1.83 1.47 1.22 1.13	.197 .181 .317 .259 .250 .132 .212 .188 .190 .333 .667 .294 .143 .300 .200 .336 .231 .230 .246	1 0 0 8 0 1 0 0 0 0 0 0 1 1 0 0 0 0 0 0
TOTALS PITCHERS Aker, Cole Baird, Michael Cordero, Diego Dayton, Patrick DellaValle, Perry Dobzanski, Bryan Escobar, Edgar FaGalde, Alex Fernandez, Junior Gahagan, Zack Gomber, Austin Gonzalez, Edgar Gonzalez, Edgar Gonzalez, Ludwin Kraus, Eli Leahy, Kyle Osnowitz, Mitchell Oviedo, Johan Parsons, Tommy Prendergast, Zach	W 1 1 2 3 5 1 1 6 0 0 0 1 1 5 3 3 3	1 3 6 2 6 1 1 3 0 0 1 1 15 0 0 0 0 5 3 0 2 5 5	ERA 2.91 2.42 3.39 3.64 3.22 0.89 4.10 1.99 1.54 0.00 6.30 0.00 6.30 7.71 0.00 6.30 5.23 5.24	9 19 9 11 42 20 19 16 13 9 3 1 25 2 3 1 3 6 7 32	6S 0 4 111 0 119 0 0 0 133 0 0 1 1 0 0 0 6 6 0 0 5 7 3	CG : 0 0 0 0 0 0 0 0 0 0 0 0 0 0 0 0 0 0	5HO 0 0 0 0 0 0 0 0 0 0 0 0 0 0 0 0 0 0 0	SV S 1 0 0 4 4 0 6 6 1 0 0 1 0 0 0 1 0 0 0 0 0 0 0 0 0	1	H 2 15 15 15 16 15 15 15 16 15 15 16 15 16 16 16 16 16 16 16 16 16 16 16 16 16	R 10 10 33 28 42 3 12 18 2 0 3 80 0 1 2 7 11 7 14 43	7 7 22 24 38 2 12 16 2 0 3 67 0 1 2 0 21 10 6 10 39	HR 1 1 4 4 7 0 1 1 6 0 0 0 0 6 0 0 0 0 3 3 3 1 1 5 5	HB 1 1 1 9 2 1 0 3 1 0 0 0 0 0 0 0 0 0 3	8 16 17 23 10 8 16 8 0 2 65 1 0 12 10 12 7 21	\$0 18 29 34 60 87 23 33 62 11 1 0 1100 2 2 4 19 20 35 39 76	BK 1 0 0 0 0 0 0 0 0 0 0 0 0 0 0 0 0 0 0	WP 1 1 1 3 2 2 0 1 1 1 1 8 0 0 0 2 2 0 0 0 1 1 1 3 3	DP 2 2 1 7 111 3 3 3 0 0 0 0 12 0 0 0 4 1 3 4 5	WHIP 1.02 0.96 1.58 1.26 1.14 0.93 1.10 0.88 1.37 1.29 12.00 1.73 0.05 1.71 0.75 1.83 1.47 1.42 1.13	.197 .181 .317 .259 .250 .132 .212 .1188 .190 .333 .667 .294 .143 .167 .300 .200 .200 .231 .231 .230 .246	1 0 0 8 0 0 0 0 0 0 0 0 1 1 0 0 0 0 0 0
TOTALS PITCHERS Aker, Cole Baird, Michael Cordero, Diego Dayton, Patrick DellaValle, Perry Dobzanski, Bryan Escobar, Edgar FaGalde, Alex Fernandez, Junior Gahagan, Zack Gomber, Austin Gonzalez, Edgar Gonzalez, Edgar Gonzalez, Werandy Gregerson, Luke Jimenez, Ludwin Kraus, Eli Leahy, Kyle Osnowitz, Mitchell Oviedo, Johan Parsons, Tommy Prendergast, Zach Pérez, Williams	W 1 1 2 3 5 1 1 1 6 0 0 0 6 1 0 0 0 1 1 5 3 3 0 0	1 3 6 2 6 1 1 1 3 0 0 0 1 1 15 0 0 0 5 5 3 0 0 2 2 5 0 0	ERA 2.91 2.42 3.39 4.10 1.99 1.54 0.00 81.00 6.30 5.29 1.60 2.13 5.24 0.00	9 19 9 11 42 20 19 16 13 9 3 1 25 2 3 1 3 6 7 32 2	6S 0 4 11 0 19 0 0 13 0 0 1 1 24 0 0 1 0 0 0 0 0 0 0 0 0 0 0 0 0	CG : 0 0 0 0 0 0 0 0 0 0 0 0 0 0 0 0 0 0	0 0 0 0 0 0 0 0 0 0 0 0 0 0 0 0 0 0 0	SV S 1 0 0 4 0 6 1 0 0 1 0 0 0 0 1 0 0 0 0 0 0 0 0 0	1	H 2 15 15 16 11 15 18 19 11 11 11 11 11 11 11 11 11 11 11 11	R 10 10 33 28 42 3 12 18 2 0 0 1 2 7 11 7 14 43 0	ER 7 7 7 22 24 38 2 12 16 2 0 3 67 0 1 2 0 21 10 6 10 39 0	HR 1 1 4 4 7 7 0 1 6 0 0 0 6 6 0 0 0 3 3 1 1 1 5 0 0	HB 1 1 1 9 2 1 0 0 0 0 0 0 0 0 0 0 0 0 0 0 0 0 0 0	88 16 17 23 10 8 16 8 0 2 65 1 0 12 10 12 7 21 0	\$0 18 29 34 60 87 23 33 362 11 1 0 1100 2 2 4 4 199 205 359 76 6	BK 1 0 0 0 0 0 0 0 0 0 0 0 0 0 0 0 0 0 0	WP 1 1 1 3 2 2 0 1 1 1 1 1 8 0 0 0 2 2 0 0 1 1 1 1 3 3 0 0 0 0 0 0 0 0 0 0 0 0	DP 2 2 1 7 7 111 3 3 3 3 0 0 0 0 12 0 0 0 0 4 1 1 3 4 5 0 0	WHIP 1.02 0.96 1.58 1.26 1.14 0.93 1.10 0.88 1.37 1.29 12.00 1.73 1.00 0.67 1.71 1.71 1.22 1.13 1.46 0.25	.197 .181 .317 .259 .250 .132 .212 .188 .333 .667 .294 .143 .167 .300 .200 .336 .231 .231 .232 .232 .238 .246 .289	1 0 0 8 0 0 0 0 0 0 0 0 0 1 1 0 0 0 0 0
TOTALS PITCHERS Aker, Cole Baird, Michael Cordero, Diego Dayton, Patrick DellaValle, Perry Dobzanski, Bryan Escobar, Edgar FaGalde, Alex Fernandez, Junior Gahagan, Zack Gomber, Austin Gonzalez, Edgar Gonzalez, Edgar Gonzalez, Merandy Gregerson, Luke Ulmenez, Ludwin Kraus, Eli Leahy, Kyle Osnowitz, Mitchell Oviedo, Johan Parsons, Tommy Prendergast, Zach Pérez, Williams Reyes, Alex	W 1 1 2 3 5 1 1 6 0 0 0 6 1 0 0 1 1 5 3 3 0 0	1 3 6 2 6 1 1 1 3 0 0 0 1 1 15 0 0 0 5 5 3 0 0 2 5 5 0 1	ERA 2.91 2.42 3.39 3.64 3.22 0.89 4.10 1.54 0.00 81.00 7.71 0.00 5.23 0.00 5.29 1.60 2.13 5.24 0.00 1.93	9 11 42 20 19 16 13 9 3 1 25 2 3 6 6 7 7 32 2 2	6S 0 4 111 0 19 0 0 0 133 0 0 1 1 24 0 0 5 7 7 3 3 0 2 2	CG : 0 0 0 0 0 0 0 0 0 0 0 0 0 0 0 0 0 0	0 0 0 0 0 0 0 0 0 0 0 0 0 0 0 0 0 0 0	SV S 1 0 0 4 0 6 1 0 0 1 0 0 1 0 0 0 0 0 0 0 0 0 0 0	1	H 2 15 15 16 16 17 18 18 18 18 18 18 18 18 18 18 18 18 18	R 10 10 33 28 42 3 12 18 2 0 3 80 0 1 2 7 11 7 14 43 0 4	7 7 22 24 38 2 12 16 2 0 3 67 0 1 1 2 10 6 6 10 39 0 2	HR 1 1 4 4 7 7 0 1 1 6 0 0 0 0 0 0 3 3 1 1 1 5 5 0 0 0	HB 1 1 1 9 2 1 0 3 1 0 0 6 0 0 0 0 2 1 0 0 0 0 0 0 0 0 0 0 0 0 0 0	88 16 17 23 10 8 16 8 0 2 10 12 10 12 10 3	\$0 18 29 34 60 87 23 33 362 11 1 0 110 2 2 2 4 119 20 35 39 76 6 11	BK 1 0 0 0 0 0 0 0 0 0 0 0 0 0 0 0 0 0 0	WP 1 1 1 2 2 0 0 1 1 1 1 1 8 0 0 0 1 1 1 1 3 3 0 1 1	DP 2 2 1 7 7 111 3 3 3 0 0 0 0 12 0 0 0 4 4 1 3 4 4 5 0 0 0	WHIP 1.02 0.96 1.58 1.26 1.14 0.93 1.10 0.88 1.37 1.29 12.00 1.73 1.01 0.75 1.83 1.47 1.22 1.13 1.46 0.25 1.29	.197 .181 .317 .259 .250 .132 .212 .188 .190 .333 .667 .294 .143 .300 .200 .336 .231 .230 .246 .231 .236	1 0 0 8 0 0 0 0 0 0 0 0 0 0 0 0 0 0 0 0
TOTALS PITCHERS Aker, Cole Baird, Michael Cordero, Diego Dayton, Patrick DellaValle, Perry Dobzanski, Bryan Escobar, Edgar FaGalde, Alex Fernandez, Junior Gahagan, Zack Gomber, Austin Gonzalez, Edgar Gonzalez, Edgar Gonzalez, Ludwin Kraus, Eli Leahy, Kyle Osnowitz, Mitchell Oviedo, Johan Parsons, Tommy Prendergast, Zach Pérez, Williams Reyes, Alex Roberts, Griffin	W 1 1 2 3 5 1 1 6 0 0 0 0 6 1 1 5 3 3 0 0 0 1 1	1 3 6 2 6 1 1 3 0 0 0 1 15 0 0 0 5 3 0 0 2 5 5 0 0 1 7	ERA 2.91 2.42 3.39 3.64 3.22 0.89 4.10 5.24 0.00 81.00 5.23 3.00 7.71 0.00 6.30 5.24 0.00 6.30 6.34 6.44	9 11 42 20 19 16 13 9 1 25 2 3 1 3 6 7 32 2 2	0 0 4 111 0 119 0 0 0 1 13 0 0 0 1 1 0 0 0 0 1 0 0 0 0	CG	55HO 0 0 0 0 0 0 0 0 0 0 0 0 0 0 0 0 0 0 0	SV S 1 0 0 4 0 6 1 0 4 0 0 0 1 0 0 0 0 0 0 0 0 0 0 0 0 0	1	H 2 2 15 17 1 1 76 1 1 1 1 1 1 1 1 1 1 1 1 1 1 1	R 10 10 33 28 42 3 12 18 2 0 3 80 0 1 2 7 11 7 14 43 0 4 53	7 7 22 24 38 2 112 16 2 0 3 67 0 1 2 0 21 10 6 6 10 39 0 2 2 47	HR 1 1 4 4 7 7 0 1 1 6 0 0 0 0 0 3 3 1 1 1 5 0 0 0 3 3	HB 1 1 1 9 2 1 0 3 1 0 0 0 0 0 0 0 0 17	8 16 8 0 2 65 1 0 12 10 12 7 21 3 3 35	\$0 18 29 34 60 87 23 33 62 11 1 0 1100 2 2 4 19 20 35 39 76 6 11 36	BK 1 0 0 0 0 0 0 0 0 0 0 0 0 0 0 0 0 0 0	WP 1 1 1 3 2 0 0 1 1 1 1 8 0 0 0 1 1 1 1 3 3 0 0 1 1 3 3 0 0 0 0	DP 2 2 1 7 7 111 3 3 3 3 0 0 0 0 12 0 0 0 4 1 3 4 5 0 0 0 11	WHIP 1.02 0.96 1.58 1.14 0.93 1.10 0.88 1.37 1.29 12.00 1.73 1.00 0.67 1.71 0.75 1.83 1.47 1.22 1.13 1.46 0.25 1.74	.197 .181 .317 .259 .250 .132 .212 .188 .190 .336 .667 .294 .143 .167 .300 .336 .231 .230 .246 .289 .077 .250 .305	1 0 0 8 0 1 0 0 0 0 0 0 0 0 0 1 1 0 0 0 0
TOTALS PITCHERS Aker, Cole Baird, Michael Cordero, Diego Dayton, Patrick DellaValle, Perry Dobzanski, Bryan Escobar, Edgar FaGalde, Alex Fernandez, Junior Gahagan, Zack Gomber, Austin Gonzalez, Edgar Gonzalez, Berandy Gregerson, Luke Jimenez, Ludwin Kraus, Eli Leahy, Kyle Osnowitz, Mitchell Oviedo, Johan Parsons, Tommy Prendergast, Zach Perez, Williams Reyes, Alex Roberts, Griffin Rondon, Angel	W 1 1 2 3 5 1 1 6 0 0 0 0 1 1 5 3 3 0 0 1 5	1 3 6 2 6 1 1 3 0 0 0 1 1 5 0 0 0 5 3 0 0 0 0 0 0 0 0 0 0 0 0 0 0	ERA 2.91 2.42 2.42 3.39 3.64 3.22 0.89 1.54 0.00 81.00 6.30 5.29 1.60 0.00 6.30 5.29 1.60 0.00 1.93 5.24 0.00 2.13 5.24 0.00 2.13 5.24 0.00 2.13 5.24 0.00 1.93 6.44 2.20	9 11 42 20 19 16 13 9 3 1 25 2 3 1 3 6 7 32 2 2 2 3 8	6S 0 4 111 0 119 0 0 0 13 0 0 0 1 1 224 0 0 5 5 7 3 0 0 2 2 1 13 8	CG	55HO 0 0 0 0 0 0 0 0 0 0 0 0 0 0 0 0 0 0 0	SV S 1 0 0 4 0 4 0 6 1 1 0 0 1 0 0 0 0 0 0 0 0 0 0 0 0 0	Volume V	H 2 15 1 76 1 78 1 9 1 1 21 1 48 2 8 3 1 2 8 1 2 8 3 8 1 2 9 1 21 1 134 9 2 8 3 1 2 9 1 1 21 1 1 48 9 1 2 1 1 1 1 1 1 1 1 1 1 1 1 1 1 1 1 1	10 10 33 28 42 3 12 18 80 0 0 1 2 0 27 11 7 14 43 0 43 15 13 14 15 15 16 16 17 17 18 18 18 18 18 18 18 18 18 18 18 18 18	7 7 7 22 24 38 2 112 16 2 0 3 67 0 1 2 0 0 21 10 6 10 39 0 2 47 11	HR 1 1 4 4 7 7 0 1 1 6 6 0 0 0 0 0 0 3 3 3 1 1 5 0 0 0 3 3 3 3 3 3	HB 1 1 1 9 2 1 0 3 1 0 0 6 0 0 0 0 2 0 3 0 0 17 2	8 16 8 0 2 65 1 0 12 10 12 7 21 0 3 3 35 17	\$0 18 29 34 600 87 23 33 622 11 1 0 1100 2 2 2 4 19 200 35 39 76 6 11 36 47	BK 1 0 0 0 0 0 0 0 0 0 0 0 0 0 0 0 0 0 0	WP 1 1 1 2 2 0 0 1 1 1 1 1 8 0 0 0 2 2 0 0 0 1 1 1 1 3 3 0 0 1 3 3 3 3	DP 2 2 1 7 111 3 3 3 0 0 0 0 122 0 0 0 4 1 1 3 4 5 5 0 0 111 1 1	WHIP 1.02 0.96 1.58 1.26 1.14 0.93 1.10 0.88 1.37 1.29 12.00 0.67 1.71 1.00 0.75 1.83 1.47 1.22 1.13 1.46 0.25 1.29	.197 .181 .317 .259 .212 .118 .190 .333 .167 .204 .143 .167 .200 .230 .246 .289 .077 .250 .305 .165	1 0 0 8 0 0 0 0 0 0 0 0 0 0 0 0 0 0 0 0
TOTALS PITCHERS Aker, Cole Baird, Michael Cordero, Diego Dayton, Patrick DellaValle, Perry Dobzanski, Bryan Escobar, Edgar FaGalde, Alex Fernandez, Junior Gahagan, Zack Gomber, Austin Gonzalez, Edgar Gonzalez, Edgar Gonzalez, Ludwin Kraus, Eli Leahy, Kyle Osnowitz, Mitchell Oviedo, Johan Parsons, Tommy Prendergast, Zach Perez, Williams Reyes, Alex Roberts, Griffin Rondon, Angel Santos, Rämon	W 1 1 2 3 5 1 1 6 0 0 0 0 1 1 5 3 3 0 0 1 5 1	1 3 6 2 6 1 1 3 0 0 0 1 15 0 0 0 5 5 0 0 1 7 7 1 1 1	ERA 2.91 2.42 2.91 3.64 3.22 0.89 4.10 1.99 1.54 6.00 81.00 6.30 6.30 6.30 6.30 6.30 6.30 6.30 6	9 9 11 42 20 19 16 13 9 3 1 25 2 3 1 3 6 7 32 2 2 2 2 3	6S 0 4 111 0 119 0 0 0 1 13 0 0 0 1 1 0 0 0 5 7 7 3 0 0 2 1 13 8 8 2	CG	55HO 0 0 0 0 0 0 0 0 0 0 0 0 0 0 0 0 0 0 0	SV S 1 0 0 4 0 6 1 1 0 0 1 0 0 1 0 0 0 0 0 0 0 0 0 0	No. No.	H 2 15 17 1 76 1 78 1 9 1 1 21 1 48 2 8 3 1 2 1 3 1 2 1 3 1 3 1 3 1 3 1 3 1 3 1 3 1 3 1 3 1 3	10 10 33 32 8 42 3 12 18 2 0 0 1 2 0 0 27 11 7 14 43 0 4 5 5 3 11 12 11 12 14 14 14 15 16 16 17 17 18 18 18 18 18 18 18 18 18 18 18 18 18	7 7 22 24 38 2 12 16 2 0 3 67 0 1 2 10 6 10 6 10 2 1 10 6 47 11 19	HR 1 1 4 4 4 7 7 0 1 6 0 0 0 0 6 6 0 0 0 0 3 3 1 1 1 5 0 0 0 3 3 3 3 3 3 3 3 3	HB 1 1 1 9 2 1 0 3 1 0 0 0 0 0 0 0 1 7 2 2	8 16 17 23 10 8 16 8 0 2 655 1 0 12 10 3 3 35 17 24	\$0 18 29 34 60 87 23 33 36 62 111 2 2 2 4 19 200 35 9 76 6 111 36 6 47 65	BK 1 0 0 0 0 0 0 0 0 0 0 0 0 0 0 0 0 0 0	WP 1 1 1 3 2 0 0 1 1 1 1 8 0 0 0 1 1 1 3 3 0 1 1 3 3 3 1 1 2	DP 2 2 1 7 111 3 3 3 0 0 0 12 0 0 4 1 3 4 5 0 0 11 1 4	WHIP 1.02 0.96 1.58 1.26 1.14 0.93 1.10 0.88 1.37 1.00 0.73 1.73 1.00 1.73 1.71 1.75 1.83 1.46 0.25 1.29 1.74 0.96 1.32	.197 .181 .317 .259 .250 .132 .212 .188 .190 .333 .667 .294 .143 .300 .200 .336 .231 .230 .246 .289 .077 .250 .165 .245	1 0 0 8 0 0 0 0 0 0 0 0 0 0 1 1 0 0 0 0
TOTALS PITCHERS Aker, Cole Baird, Michael Cordero, Diego Dayton, Patrick DellaValle, Perry Dobzanski, Bryan Escobar, Edgar FaGalde, Alex Fernandez, Junior Gahagan, Zack Gomber, Austin Gonzalez, Edgar Gonzalez, Edgar Gonzalez, Ludwin Kraus, Eli Leahy, Kyle Osnowitz, Mitchell Oviedo, Johan Parsons, Tommy Prendergast, Zach Pérez, Williams Reyes, Alex Roberts, Griffin Rondon, Angel Santos, Ramon Saylor, C.J.	1 1 2 3 5 1 1 1 6 0 0 0 0 6 1 1 5 3 3 3 0 0 1 5 5 1 2	1 3 6 2 6 1 1 3 0 0 0 1 1 5 0 0 0 0 0 0 0 0 0 0 0 0 0 0	ERA 2.91 2.42 3.39 3.64 3.22 0.89 4.10 1.99 1.54 6.23 0.00 81.00 5.23 0.00 7.71 0.00 6.30 5.29 1.60 2.13 5.24 2.20 5.29 5.29 5.29 5.29 5.29 5.29 5.29 5.29	9 11 42 20 19 16 13 9 3 1 25 2 3 1 3 6 15 6 7 3 2 2 2 2 2 2 3 3 4 4 2 2 5 6 7 7 8 7 8 8 7 8 8 7 8 8 8 8 8 8 8 8 8	GS 0 4 111 0 119 0 0 0 13 0 0 1 1 24 0 0 0 5 7 7 3 8 8 2 2 0 0	CG	0 0 0 0 0 0 0 0 0 0 0 0 0 0 0 0 0 0 0	SSV S 1 0 0 4 0 6 6 1 0 0 0 0 1 0 0 0 0 0 0 0 0 0 0 1 1 0		H 2 2 15 7 6 0 17 1 76 1 58 1 1 9 1 1 21 1 48 2 3 1 2 3 1 2 2 3 1 2 3 1 2 3 1 2 3 1 2 3 3 3 3 3 3 3 3 3 3 3 3 3 3 3 3 3 3 3	10 10 33 28 42 3 12 18 2 0 3 80 0 1 2 7 11 7 14 4 3 0 4 5 12 12 12 12 12 12 12 12 12 12 12 12 12	7 7 22 24 38 2 112 16 2 0 3 67 0 0 1 1 2 10 6 6 10 39 0 2 47 11 19 21	HR 1 1 4 4 4 7 7 0 1 6 0 0 0 0 6 6 0 0 0 0 3 3 1 1 1 5 5 0 0 0 3 3 3 3 3 3 3 3 3 3	HB 1 1 1 9 2 1 0 0 6 0 0 0 0 0 17 2 2 3	8 16 8 0 2 65 1 0 12 10 3 3 35 17 24 18	\$0 18 29 34 60 87 23 33 33 36 22 11 1 0 110 2 2 2 4 19 20 35 39 66 6 11 36 66 53 39	BK 1 0 0 0 0 0 0 0 0 0 0 0 0 0 0 0 0 0 0	WP 1 1 1 3 2 0 0 1 1 1 1 8 0 0 0 1 1 1 1 3 3 0 1 1 3 3 3 1 1 2 3	DP 2 2 1 7 11 3 3 0 0 0 0 12 0 0 4 1 3 4 5 0 0 11 1 4 3	WHIP 1.02 0.96 1.58 1.26 1.14 0.93 1.10 0.88 1.37 1.29 1.73 1.00 0.67 1.71 0.75 1.83 1.47 0.25 1.12 1.12 1.13 1.46 0.25 1.74 0.96	.197 .181 .317 .259 .250 .132 .212 .188 .190 .294 .143 .167 .290 .336 .231 .230 .245 .077 .250 .305 .305 .305 .266 .316 .316 .327 .327	1 0 0 8 0 0 0 0 0 0 0 0 1 1 0 0 0 0 0 0
TOTALS PITCHERS Aker, Cole Baird, Michael Cordero, Diego Dayton, Patrick DellaValle, Perry Dobzanski, Bryan Escobar, Edgar FaGalde, Alex Fernandez, Junior Gahagan, Zack Gomber, Austin Gonzalez, Edgar Gonzalez, Begar Gonzalez, Werandy Gregerson, Luke Jimenez, Ludwin Kraus, Eli Leahy, Kyle Osnowitz, Mitchell Oviedo, Johan Parsons, Tommy Prendergast, Zach Perez, Williams Reyes, Alex Roberts, Griffin Rondon, Angel Santos, Ramon Saylor, C.J. Seijas, Alvaro	W 1 1 2 3 5 1 1 6 0 0 0 0 1 1 5 3 3 0 0 1 5 1 2 4	L 1 3 6 1 1 1 3 0 0 1 1 15 0 0 0 5 3 0 2 2 1 7 1 1 3 1	ERA 2.91 2.42 2.42 3.39 3.64 3.22 4.10 1.99 4.10 1.99 6.30 6.30 7.71 0.00 6.30 5.23 1.60 0.00 1.93 5.24 0.00 3.00 7.5 2.9 1.60 6.30 5.25 2.65 6.44 2.20 3.00	9 9 11 442 20 19 16 13 9 3 1 25 2 3 1 3 6 6 7 32 2 2 15 8 4 28 10	GS 0 4 111 0 119 0 0 0 133 0 0 0 1 1 24 0 0 0 5 7 3 0 0 2 1 138 8 2 0 0 10 10	CG	0 0 0 0 0 0 0 0 0 0 0 0 0 0 0 0 0 0 0	SV S 1 0 0 4 0 6 1 0 0 1 0 0 0 0 0 0 0 0 0 0 0 0 0 0	Value Valu	H 2 0 15 2 15 3 17 4 1 58 8 1 9 1 1 2 1 4 8 2 2 8 3 3 1 1 2 8 3 3 1 2 1 4 8 5 1 9 7 1 1 1 1 4 8 1 9 1 2 1 1 1 1 1 1 1 1 1 1 1 1 1 1 1 1 1	R 100 10 33 28 42 3 11 12 0 0 0 1 2 7 14 43 0 4 53 11 12 12 2 14 2 3 15 16 17 17 18 18 18 18 18 18 18 18 18 18 18 18 18	7 7 22 24 38 2 112 16 0 3 67 0 1 1 2 1 10 6 10 39 0 2 11 19 11 19 11 11 16	HR 1 1 4 4 7 0 1 6 0 0 0 0 0 0 3 3 3 1 1 5 0 0 0 3 3 3 3 3 3 3 2	HB 1 1 1 9 2 1 0 3 1 0 0 6 0 0 0 0 0 17 2 2 3 2	8B 16 17 23 10 8 16 8 0 2 65 1 0 1 1 10 12 10 12 7 12 14 18 26	\$0 18 29 34 60 87 23 33 36 2 11 1 0 110 2 2 4 19 20 35 39 76 6 11 36 47 65 39 43	BK 1 0 0 0 0 0 0 0 0 0 0 0 0 0 0 0 0 0 0	WP 1 1 1 2 2 0 0 1 1 1 1 8 0 0 0 1 1 1 1 3 3 3 1 1 2 3 3 4 4	DP 2 2 1 7 111 3 3 0 0 0 12 0 0 4 1 1 3 4 5 0 0 11 1 4 3 5	WHIP 1.02 0.96 1.58 1.26 1.14 0.93 1.10 0.88 1.37 1.29 12.00 1.73 1.00 0.67 1.71 0.75 1.83 1.47 1.22 1.13 1.46 0.25 1.29 1.74 0.96 1.32	.197 .181 .317 .259 .250 .132 .212 .188 .667 .294 .167 .300 .200 .200 .200 .233 .231 .230 .246 .289 .305 .165 .245 .245 .245	1 0 0 8 0 0 0 0 0 0 0 0 0 0 0 0 0 0 0 0
TOTALS PITCHERS Aker, Cole Baird, Michael Cordero, Diego Dayton, Patrick DellaValle, Perry Dobzanski, Bryan Escobar, Edgar FaGalde, Alex Fernandez, Junior Gahagan, Zack Gomber, Austin Gonzalez, Edgar Gonzalez, Edgar Gonzalez, Ludwin Kraus, Eli Leahy, Kyle Osnowitz, Mitchell Oviedo, Johan Parsons, Tommy Prendergast, Zach Perez, Williams Reyes, Alex Roberts, Griffin Rondon, Angel Santos, Ramon Saylor, C.J. Seijas, Alvaro Solano, Enmanuel	W 1 1 2 3 5 1 1 6 0 0 0 6 1 0 0 0 1 1 1 5 3 3 3 0 0 0 1 5 5 1 2 4 4 0 0	L 1 3 6 2 6 1 1 1 3 0 0 0 1 1 5 0 0 0 5 3 0 2 5 0 1 7 1 1 3 1 0	ERA 2.91 2.91 3.39 3.64 4.10 1.99 81.00 6.30 6.30 6.30 6.30 6.30 6.30 6.30 6	9 9 111 42 20 19 16 13 9 3 1 25 2 3 6 15 6 7 32 2 2 15 8 344 28 10 1	6S 0 4 111 0 119 0 0 0 0 133 0 0 0 1 1 24 0 0 1 1 0 0 0 5 7 7 3 0 0 2 1 1 3 8 2 2 0 0 10 0 0 0 0 0 0 0 0 0 0 0 0 0 0	CG	0 0 0 0 0 0 0 0 0 0 0 0 0 0 0 0 0 0 0	SSV S 1 0 0 4 0 6 1 0 0 1 0 0 0 0 0 0 0 0 0 0 0 0 0 0	Value	H 10 11 11 15 11 15 15 11 15 11 15 11 15 15 16 17 17 17 17 17 17 17 17 17	R 100 10 33 28 42 3 12 18 2 0 0 0 1 2 0 0 2 7 11 7 14 4 3 3 80 0 0 4 12 12 12 12 12 12 12 12 12 12 12 12 12	7 7 22 24 38 2 112 16 6 10 39 0 2 47 11 16 0 0	HR 1 1 4 4 7 0 0 1 6 0 0 0 0 0 0 3 3 3 1 1 5 0 0 0 3 3 3 3 3 3 3 2 0 0	HB 1 1 1 9 2 1 0 3 1 0 0 0 0 0 0 0 17 2 2 3 2 0	8 16 17 23 10 8 16 8 0 2 65 1 0 12 10 12 10 3 35 17 24 18 26 0 0	18 29 34 60 87 23 3 33 62 11 1 0 1100 2 2 4 19 20 35 5 6 6 11 36 47 65 39 43 2	BK 1 0 0 0 0 0 0 0 0 0 0 0 0 0 0 0 0 0 0	WP 1 1 1 2 2 0 1 1 1 1 1 1 1 1 1 1 1 1 1 1	DP 2 2 1 7 111 3 3 3 0 0 0 12 0 0 4 1 3 4 5 0 0 111 1 4 3 5 0	WHIP 1.02 0.96 1.58 1.26 1.14 0.93 1.10 0.88 1.37 1.29 12.00 0.67 1.71 1.73 1.00 0.75 1.83 1.47 1.22 1.13 1.46 0.25 1.29 1.74 0.32 1.33 1.47 1.00 0.96	.197 .181 .317 .259 .250 .132 .212 .212 .188 .190 .333 .667 .294 .143 .167 .300 .336 .231 .230 .246 .289 .077 .250 .165 .245 .274	1 0 0 8 0 0 0 0 0 0 0 0 0 0 0 0 0 0 0 0
TOTALS PITCHERS Aker, Cole Baird, Michael Cordero, Diego Dayton, Patrick DellaValle, Perry Dobzanski, Bryan Escobar, Edgar FaGalde, Alex Fernandez, Junior Gahagan, Zack Gomber, Austin Gonzalez, Edgar Gonzalez, Edgar Gonzalez, Edgar Gonzalez, Ludwin Kraus, Eli Leahy, Kyle Osnowitz, Mitchell Oviedo, Johan Parsons, Tommy Prendergast, Zach Pérez, Williams Reyes, Alex Roberts, Griffin Rondon, Angel Santos, Ramon Saylor, C.J. Seijas, Alvaro Solano, Enmanuel Soto, Hector	W 1 2 3 5 1 1 6 0 0 0 6 1 0 0 1 1 5 3 3 0 0 1 5 1 2 4 0 0 0	L 1 3 6 2 6 1 1 1 3 0 0 0 1 15 0 0 0 5 3 0 2 5 0 1 1 7 1 1 3 1 0 0 0 0	ERA 2.91 2.91 3.92 4.10 1.99 4.10 1.99 4.10 1.99 6.30 5.23 0.00 6.30 5.29 6.44 2.20 0.93 6.44 2.20 0.90 5.25 2.65 0.00 9.00	9 9 111 42 20 19 16 13 9 3 1 1 25 2 3 1 3 6 15 6 7 32 2 2 2 1 15 8 34 28 10 1 2	GS 0 4 111 0 119 0 0 0 13 0 0 0 1 1 24 0 0 1 1 0 0 0 6 6 0 5 7 7 3 0 2 2 13 8 2 2 0 0 1 0 0 0 0 0 0 0 0 0 0 0 0 0 0 0	CG	0 0 0 0 0 0 0 0 0 0 0 0 0 0 0 0 0 0 0	SSV S 1 0 0 4 0 0 6 6 1 0 0 0 1 0 0 0 0 0 0 0 0 0 0 0	Value Valu	H 2 15 2 15 3 17 1 1 76 1 54 1 58 1 9 1 21 1 1 48 2 8 3 3 1 2 3 3 1 3 2 1 3 3	R 100 10 33 28 42 3 12 18 2 0 3 80 0 1 1 2 0 2 7 11 7 14 43 0 4 5 3 11 12 12 12 12 12 12 12 14 14 15 16 16 16 16 16 16 16 16 16 16 16 16 16	7 7 22 24 38 2 12 16 2 0 3 67 0 1 2 11 10 6 10 39 0 2 2 47 11 19 21 16 0 5	HR 1 1 4 4 4 7 0 1 1 6 0 0 0 0 0 0 3 3 1 1 1 5 0 0 0 3 3 3 3 3 3 2 0 0 2 2	HB 1 1 1 9 2 1 0 3 1 0 0 0 0 0 0 0 17 2 2 3 2 0 0 0	8B 7 8 16 17 23 10 8 8 0 2 2 10 12 10 12 10 3 3 35 17 24 18 8 26 0 2 2	\$0 18 29 34 60 87 72 33 33 62 111 1 0 2 2 4 9 111 36 64 77 65 39 9 43 2 4	BK 1 0 0 0 0 0 0 0 0 0 0 0 0 0 0 0 0 0 0	WP 1 1 1 2 2 0 1 1 1 1 1 8 0 0 0 2 1 1 1 3 3 3 1 1 2 3 3 4 4 0 0 0 0 0 0 0 0 0 0 0 0 0 0 0 0	DP 2 2 1 7 111 3 3 3 0 0 0 0 12 0 0 4 1 3 4 5 0 0 11 1 4 3 5 0 0 0 0	WHIP 1.02 0.96 1.58 1.26 1.14 0.93 1.10 0.88 1.37 1.29 12.00 0.67 1.71 1.00 0.75 1.83 1.46 0.25 1.13 1.46 0.25 1.31 1.46 0.25 1.32 1.34 1.47 1.00 1.32 1.34	.197 .181 .317 .259 .250 .132 .212 .118 .190 .333 .667 .300 .200 .336 .231 .230 .246 .289 .077 .250 .165 .245 .274 .262	1 0 0 0 0 0 0 0 0 0 0 0 0 0 0 0 0 0 0 0
TOTALS PITCHERS Aker, Cole Baird, Michael Cordero, Diego Dayton, Patrick DellaValle, Perry Dobzanski, Bryan Escobar, Edgar FaGalde, Alex Fernandez, Junior Gahagan, Zack Gomber, Austin Gonzalez, Edgar Gonzalez, Begar Gonzalez, Herandy Gregerson, Luke Jimenez, Ludwin Kraus, Eli Leahy, Kyle Osnowitz, Mitchell Oviedo, Johan Parsons, Tommy Prendergast, Zach Perez, Williams Reyes, Alex Roberts, Griffin Rondon, Angel Santos, Ramon Saylor, C.J. Seijas, Alvaro Solano, Enmanuel Soto, Hector Taveras, Leonardo	W 1 1 2 3 5 1 1 6 0 0 0 6 1 0 0 1 5 3 3 0 0 1 5 1 2 4 0 0 0	L 1 3 6 2 6 1 1 1 3 0 0 0 1 1 5 0 0 0 2 5 3 0 1 7 1 1 3 1 0 0 0 0 0	ERA 2.91 2.91 3.39 3.64 4.10 1.99 4.10 0.00 81.00 5.23 0.00 6.30 5.24 0.00 1.93 1.64 2.20 3.00 3.00 9.00 7.71 9.00 9.00 9.00 9.00 7.71 9.00 9.00 9.00 9.00 7.71	9 9 111 42 20 19 16 13 9 3 1 25 2 3 1 1 3 6 6 7 32 2 2 15 8 8 10 1 2 6 6	GS 0 4 111 0 19 0 0 0 1 13 0 0 0 0 1 1 3 0 0 0 0 5 5 7 3 0 0 2 2 1 0 0 0 0 1 1 0 0 0 0 0 0 0 0 0	CG	0 0 0 0 0 0 0 0 0 0 0 0 0 0 0 0 0 0 0	SSV S 1 0 0 4 0 6 1 0 0 1 0 0 0 0 0 0 0 0 0 0 0 0 0 0	Value Valu	H 1 2 1 1 1 1 1 1 1 1 1 1 1 1 1 1 1 1 1	R 100 10 33 28 42 3 12 18 2 0 3 80 0 1 1 2 2 7 11 7 14 43 0 4 53 11 21 2 21 0 5 6	7 7 22 24 38 2 12 16 2 0 3 67 0 1 1 2 10 6 6 10 19 0 2 2 1 11 19 0 5 6 6	HR 1 4 4 7 7 0 1 1 6 0 0 0 0 0 0 0 0 3 3 1 1 1 5 0 0 0 3 3 3 2 0 0 2 0 0	HB 1 1 1 9 2 1 0 3 1 0 0 0 0 0 0 0 17 2 2 3 2 0 0 3	8B 7 8 16 17 23 3 10 8 8 0 2 65 1 0 0 12 12 10 0 3 3 35 17 24 4 18 26 0 0 2 13	\$0 18 29 34 60 87 23 362 11 1 0 1100 2 2 4 4 19 9 76 6 11 36 47 655 39 43 2 4 13	BK 1 0 0 0 0 0 0 0 0 0 0 0 0 0 0 0 0 0 0	WP 1 1 1 3 2 0 0 1 1 1 1 1 8 0 0 0 1 1 1 1 3 3 0 1 1 2 3 3 4 4 0 0 0 3 3	DP 2 2 1 7 111 3 3 3 0 0 0 12 0 0 4 1 3 4 5 0 0 11 1 4 3 3 5 0 0 0 0 0 0 0 0 0 0 0 0 0 0 0 0 0	WHIP 1.02 0.96 1.58 1.26 1.14 0.93 1.10 0.88 1.37 1.29 12.00 0.67 1.71 0.75 1.83 1.47 1.22 1.13 1.46 0.25 1.29 1.37 1.47 1.22 1.13 1.46 0.25 1.29 1.34 1.46 0.25 1.29 1.34 1.47 1.49 1.40 1.53 1.47 1.00 1.60 1.60 1.60 1.60	.197	1 0 0 8 8 0 0 0 0 0 0 0 0 0 0 0 0 0 0 0
TOTALS PITCHERS Aker, Cole Baird, Michael Cordero, Diego Dayton, Patrick DellaValle, Perry Dobzanski, Bryan Escobar, Edgar FaGalde, Alex Fernandez, Junior Gahagan, Zack Gomber, Austin Gonzalez, Edgar Gonzalez, Edgar Gonzalez, Ledwin Kraus, Eli Leahy, Kyle Osnowitz, Mitchell Oviedo, Johan Parsons, Tommy Prendergast, Zach Pérez, Williams Reyes, Alex Roberts, Griffin Rondon, Angel Santos, Ramon Saylor, C.J. Seijas, Alvaro Sodano, Emmanuel Soto, Hector Taveras, Leonardo Thompson, Zack	W 1 2 3 5 1 1 6 0 0 0 1 1 5 3 3 0 0 0 1 5 1 2 4 0 0 0 0 0 0 0 0 0 0 0 0 0 0 0 0 0 0	L 1 3 6 2 6 1 1 1 5 0 0 0 1 1 5 0 0 0 1 1 1 5 0 0 0 0	ERA 2.91 2.91 3.64 4.10 5.23 0.00 7.71 1.99 1.60 0.00 5.23 0.00 7.71 0.00 5.23 0.00 7.71 0.00 7.71 0.00 7.71 0.00 7.71 0.00 7.71 0.00 7.71 0.00 7.71 0.00 7.71 0.00 7.71 0.00 7.71 0.00 7.71 0.00 9.00 9.00 9.00 9.00 9.00 9.00 9.0	9 9 111 42 20 16 13 9 3 1 25 2 3 1 3 6 6 15 8 34 28 28 10 1 2 6 6 11	GS 0 4 111 0 19 0 0 0 0 13 0 0 0 0 0 5 7 3 0 0 2 13 8 8 2 0 0 0 0 0 0 0 0 0 0 0 0 0 0 0 0 0	CG : 0 0 0 0 0 0 0 0 0 0 0 0 0 0 0 0 0 0	0 0 0 0 0 0 0 0 0 0 0 0 0 0 0 0 0 0 0	SSV S 1 0 0 4 0 0 6 1 0 0 1 0 0 0 0 0 0 0 0 0 0 0 0 0	Value	H 1	R 100 10 33 28 42 3 12 18 2 0 0 0 1 2 0 0 27 11 7 14 43 0 4 43 11 21 22 11 0 0 5 6 6 6	7 7 22 24 38 2 12 16 2 0 3 67 0 1 2 1 10 6 10 39 0 2 47 11 16 0 5 5 6 6 6	HR 1 1 4 4 4 7 7 0 1 1 6 0 0 0 0 0 0 0 3 3 3 1 1 1 5 5 0 0 0 3 3 3 3 2 0 0 2 0 0 0 0 0 0 0 0 0	HB 1 1 1 9 2 1 0 3 1 0 0 6 0 0 0 0 17 2 2 2 0 0 3 3 3 0 0 0 17 2 17 2 0 0 0 0 0 0 0 0 0 0 0 0 0 0 0 0 0 0	8 16 17 23 10 8 16 8 0 2 65 5 1 0 12 10 12 10 12 17 24 18 26 0 0 2 13 4 4	\$0 188 29 344 600 877 23 333 622 111 0 1100 22 2 4 19 20 355 39 9 66 6 111 36 65 39 39 2 4 13 19	BK 1 0 0 0 0 0 0 0 0 0 0 0 0 0 0 0 0 0 0	WP 1 1 1 3 2 0 1 1 1 1 18 0 0 2 0 0 1 1 1 3 3 1 2 0 0 1 1 1 3 3 3 1 2 3 4 0 0 0 3 3 2	DP 2 2 1 7 111 3 3 3 0 0 0 0 122 0 0 0 0 11 1 1 4 4 3 5 0 0 0 0 1 1 1 1 4 4 3 5 0 0 0 0 1 1 1 1 1 1 1 1 1 1 1 1 1 1 1	WHIP 1.02 0.96 1.58 1.26 1.14 0.93 1.10 0.88 1.37 1.29 12.00 0.67 1.71 1.73 1.01 0.75 1.83 1.47 1.22 1.13 1.46 0.96 1.32 1.53 1.47 1.00 1.60 0.96 1.32 1.53	.197 .181 .317 .259 .250 .132 .212 .188 .190 .333 .667 .294 .143 .300 .200 .200 .200 .246 .231 .230 .246 .231 .250 .255 .273 .262 .250 .302	1 0 0 8 8 0 0 0 0 0 0 0 0 0 0 0 0 0 0 0
TOTALS PITCHERS Aker, Cole Baird, Michael Cordero, Diego Dayton, Patrick DellaValle, Perry Dobzanski, Bryan Escobar, Edgar FaGalde, Alex Fernandez, Junior Gahagan, Zack Gomber, Austin Gonzalez, Edgar Gonzalez, Edgar Gonzalez, Ludwin Kraus, Eli Leahy, Kyle Osnowitz, Mitchell Oviedo, Johan Parsons, Tommy Prendergast, Zach Pérez, Williams Revecy, Alex Roberts, Griffin Rondon, Angel Ssantos, Ramon Saylor, C.J. Seijas, Alvaro Solano, Enmanuel Soto, Hector Taveras, Leonardo Thompson, Zack Whitley, Kodi	W 1 2 3 5 1 1 6 0 0 0 6 1 1 5 3 3 0 0 1 5 1 2 4 0 0 0 0 0 0 0 0 0 0 0 0 0 0 0 0 0 0	L 1 3 6 2 6 1 1 3 0 0 1 1 1 5 0 0 0 5 3 0 2 5 0 1 7 1 1 3 1 0 0 0 0 0 0 0	ERA 2.91 2.91 3.39 3.64 4.10 0.00 5.23 0.00 7.71 0.00 5.23 6.30 5.29 1.60 0.00 5.25 2.65 2.00 0.00 9.00 7.71 0.00 0.00 0.00 0.00 0.00 0.00 0	9 9 111 42 20 16 13 9 16 13 1 25 2 3 1 1 3 6 6 7 3 32 2 2 2 1 15 8 34 28 8 10 1 1 2 6 6 11 3	GS 0 4 111 0 119 0 0 0 0 13 3 0 0 0 0 10 0 0 0 0 0 0 0 0	CG	0 0 0 0 0 0 0 0 0 0 0 0 0 0 0 0 0 0 0	SSV S 1 0 0 4 4 0 0 6 1 0 0 1 0 0 0 0 0 0 0 0 0 0 0 0 0	Value Valu	H	R 10 33 28 42 3 12 0 3 80 0 1 2 0 277 11 43 0 4 53 11 21 22 21 0 0 0 0 0 0 0 0 0 0 0 0 0 0	7 7 22 24 38 2 116 2 0 0 1 1 2 0 0 2 1 1 10 6 10 0 2 4 7 11 1 16 0 5 5 6 6 6 0 0	HR 1 1 4 4 4 7 0 0 1 1 6 0 0 0 0 0 0 0 0 0 3 3 3 1 1 1 5 5 0 0 0 0 3 3 3 3 3 2 2 0 0 0 0 0 0 0 0 0	HB 1 1 1 9 2 1 0 3 1 0 0 6 0 0 0 0 17 2 2 3 2 0 0 3 3 0 0	8 16 17 23 10 8 16 8 0 2 655 1 0 12 10 12 10 12 17 24 18 26 0 0 2 2 13 4 2 2	\$0 188 29 344 60 877 23 33 362 111 0 1100 2 2 4 19 20 355 39 976 6 6 111 36 47 65 39 9 43 2 2 4 4 13 19 5	BK 1 0 0 0 0 0 0 0 0 0 0 0 0 0 0 0 0 0 0	WP 1 1 1 3 2 0 1 1 1 1 18 0 0 0 1 1 1 1 3 3 0 1 1 1 3 0 0 1 1 3 0 0 1 1 1 3 0 0 1 1 1 3 0 0 1 1 1 3 0 0 1 1 1 3 0 0 1 1 1 1	DP 2 2 1 7 7 111 3 3 3 0 0 0 0 12 0 0 0 4 4 1 3 4 5 5 0 0 0 111 1 4 3 3 5 5 0 0 0 0 1 1 1 1 1 1 1 1 1 1 1 1 1 1	WHIP 1.02 0.96 1.58 1.26 0.96 1.58 1.26 0.93 1.10 0.88 1.37 1.29 1.73 1.00 1.73 1.075 1.71 1.25 1.47 1.22 1.74 0.96 1.32 1.47 1.53 1.47 0.96 1.32 1.47 0.96 1.32 1.47 0.96 1.32 1.47 0.96 1.32 1.47 0.96 1.32 1.47 0.96 1.50 0.669	.197 .181 .317 .259 .250 .132 .212 .188 .190 .200 .336 .300 .200 .336 .231 .230 .246 .289 .077 .250 .350 .245 .274 .262 .250 .273 .250 .273 .250 .273 .250	1 0 0 8 0 0 0 0 0 0 0 0 0 0 0 0 0 0 0 0
TOTALS PITCHES Aker, Cole Baird, Michael Cordero, Diego Dayton, Patrick DellaValle, Perry Dobzanski, Bryan Escobar, Edgar FaGalde, Alex Fernandez, Junior Gahagan, Zack Gomber, Austin Gonzalez, Edgar Gonzalez, Herandy Gregerson, Luke Jimenez, Ludwin Kraus, Eli Leahy, Kyle Osnowitz, Mitchell Oviedo, Johan Parsons, Tommy Prendergast, Zach Perez, Williams Reyes, Alex Roberts, Griffin Rondon, Angel Santos, Ramon Saylor, C.J. Seijas, Alvaro Solano, Enmanuel Soto, Hector Taveras, Leonardo Thompson, Zack Whitley, Kodi Williams, Ronnie	W 1 2 3 5 1 1 6 0 0 0 6 1 1 5 3 3 0 0 1 1 5 1 2 4 0 0 0 0 0 3	L 1 3 6 6 2 6 1 1 1 3 0 0 1 15 0 0 0 5 3 0 2 5 0 1 7 1 1 3 1 0 0 0 0 0 2 2	ERA 2.91 2.91 3.39 3.64 4.10 1.99 1.54 9.00 3.00 7.71 1.60 2.13 5.24 9.00 9.00 9.00 6.30 5.25 9.25 5.24 9.00 7.71 4.05 9.00 9.00 9.00 9.00 9.00 9.00 9.00 9	G 19 9 111 422 20 119 16 13 9 3 1 25 2 2 3 6 15 6 7 32 2 2 2 1 5 8 1 1 1 1 1 1 1 1 1 1 1 1 1 1 1 1 1	GS 0 4 111 0 19 0 0 0 1 13 0 0 1 1 244 0 0 0 1 1 0 0 0 2 2 1 3 8 2 2 0 0 1 1 0 0 0 0 0 0 0 0 0 0 0 0 0 0	CG : 0 0 0 0 0 0 0 0 0 0 0 0 0 0 0 0 0 0 0	0 0 0 0 0 0 0 0 0 0 0 0 0 0 0 0 0 0 0	SSV S 1 0 0 4 4 0 0 6 1 0 0 0 1 0 0 0 0 0 0 0 0 0 0 0 0	Value Valu	H 2	R 10 33 28 42 3 12 18 80 0 0 1 2 7 11 7 4 43 0 4 43 12 12 11 12 12 12 13 14 12 14 14 14 14 15 16 16 16 16 16 16 16 16 16 16 16 16 16	7 7 22 24 38 2 12 16 2 0 3 3 67 0 1 1 2 0 0 21 10 39 0 2 2 47 11 19 21 16 0 5 5 6 6 6 0 10	HR 1 1 4 4 4 7 0 1 1 6 0 0 0 0 6 0 0 0 0 3 3 3 3 3 2 0 0 2 2 0 0 0 0 3 3	HB 1 1 1 9 2 1 0 3 1 0 0 6 0 0 0 0 1 7 2 2 3 2 0 0 3 3 0 0 1 1 1	8 16 17 23 8 16 8 0 2 5 1 0 12 10 12 10 12 10 12 11 8 26 6 0 0 1 1 12 13 35 17 7 24 18 26 6 0 0 2 13 4 2 8	\$0 188 29 34 60 87 7 10 10 10 10 10 10 10 10 10 10 10 10 10	BK 1 0 0 0 0 0 0 0 0 0 0 0 0 0 0 0 0 0 0	WP 1 1 1 3 2 0 1 1 1 1 0 0 1 1 1 1 8 0 0 0 1 1 1 3 0 1 1 3 0 1 3 3 4 0 0 3 2 0 0 2 0 2	DP 2 2 1 7 111 3 3 3 0 0 0 0 12 0 0 0 0 14 1 3 3 5 0 0 0 0 11 1 1 1 1 1 1 1 1 1 1 1 1 1	WHIP 1.02 0.96 1.58 1.26 0.96 1.58 1.26 0.93 1.10 0.88 1.37 1.29 1.73 1.00 0.75 1.83 1.47 1.29 1.74 1.00 1.60 1.60 1.60 1.60 1.60 1.60 1.60	.197 .181 .317 .259 .250 .132 .212 .188 .190 .333 .667 .294 .300 .336 .231 .230 .305 .165 .250 .305 .255 .274 .262 .250 .302 .273 .250	1 0 0 8 0 0 0 0 0 0 0 1 1 0 0 0 0 0 0 0
TOTALS PITCHERS Aker, Cole Baird, Michael Cordero, Diego Dayton, Patrick DellaValle, Perry Dobzanski, Bryan Escobar, Edgar FaGalde, Alex Fernandez, Junior Gahagan, Zack Gomber, Austin Gonzalez, Edgar Gonzalez, Edgar Gonzalez, Ludwin Kraus, Eil Leahy, Kyle Osnowitz, Mitchell Oviedo, Johan Parsons, Tommy Prendergast, Zach Pérez, Williams Reyes, Alex Roberts, Griffin Rondon, Angel Santos, Ramon Saylor, C.J. Seijas, Alvaro Solano, Enmanuel Soto, Hector Taveras, Leonardo Thompson, Zack Whitley, Kodi Williams, Ronnie Yepez, Juan	1 2 3 5 1 1 6 6 0 0 0 6 1 0 0 0 1 1 5 3 3 3 0 0 0 1 5 5 1 2 4 4 0 0 0 0 0 0 0 3 3 0 0	L 1 3 6 2 6 1 1 1 3 0 0 1 15 0 0 5 3 0 2 5 5 0 1 7 1 1 3 1 0 0 0 0 0 2 0	ERA 2.91 2.91 3.39 3.64 3.39 4.10 1.99 1.54 0.00 7.71 0.00 7.71 0.00 5.23 0.00 5.23 0.00 7.71 0.00 0.00 1.93 6.44 0.00 1.93 6.44 0.00 1.93 6.44 0.00 1.93 6.44 0.00 0.00 0.00 0.00	G 19 9 111 42 20 119 16 13 9 3 1 25 2 3 1 3 6 15 6 7 32 2 2 2 2 15 8 8 10 10 10 10 10 10 10 10 10 10 10 10 10	GS 0 4 111 0 19 0 0 0 0 133 0 0 0 1 1 244 0 0 1 1 0 0 0 6 6 0 0 5 5 7 7 3 0 0 2 2 1 13 8 8 2 0 0 0 0 0 0 0 0 0 0 0 0 0 0 0 0 0	CG : 0 0 0 0 0 0 0 0 0 0 0 0 0 0 0 0 0 0 0	O	SSV S 1 0 0 4 4 0 0 6 1 1 0 0 0 1 0 0 0 0 0 0 0 0 0 0 0	Value	H 1 1 1 1 1 1 1 1 1 1 1 1 1 1 1 1 1 1 1	R 10 33 28 42 3 12 18 2 0 0 1 2 7 11 7 14 4 3 0 4 5 3 11 2 12 11 2 11 11 2 11 2 11 2 11 2	7 7 22 24 38 2 12 16 2 0 3 67 0 1 2 1 10 6 6 10 39 0 2 2 47 11 16 0 0 5 6 6 6 0 0 10 0 0	HR 1 1 4 4 4 7 0 0 1 1 6 0 0 0 0 0 0 0 0 0 0 0 0 0 0 0	HB 1 1 1 9 2 1 0 3 1 0 0 0 0 0 0 0 17 2 2 0 0 3 3 0 0 17 1	8 16 8 0 2 65 1 0 0 12 11 0 3 35 117 24 18 26 0 2 13 4 4 2 2 8 1	\$0 188 29 34 600 87 7 23 33 36 22 4 4 19 9 5 22 1	BK 1 0 0 0 0 0 0 0 0 0 0 0 0 0 0 0 0 0 0	WP 1 1 1 3 2 0 1 1 1 1 0 0 1 1 1 1 8 0 0 0 1 1 1 1 3 0 1 3 3 1 2 0 0 3 2 0 0 2 0	DP 2 2 1 7 111 3 3 3 0 0 0 0 12 0 0 0 0 4 1 3 3 4 5 5 0 0 0 11 1 1 4 4 3 3 5 0 0 0 1 1 1 1 0 0 0 0 0 0 0 0 0 0 0 0	WHIP 1.02 0.96 1.58 1.26 0.96 1.58 1.26 0.98 1.10 0.88 1.37 1.29 1.73 1.00 0.75 1.71 1.07 1.71 1.22 1.74 0.96 1.32 1.53 1.47 1.00 0.69 1.50 0.69 1.50 0.69	.197 .181 .317 .259 .250 .132 .212 .188 .190 .201 .333 .667 .294 .143 .336 .230 .200 .336 .231 .230 .305 .445 .245 .245 .250 .305 .245 .274 .262 .250 .302 .273 .250 .302	1 0 0 8 0 0 0 0 0 0 0 0 0 0 0 0 0 0 0 0
TOTALS PITCHES Aker, Cole Baird, Michael Cordero, Diego Dayton, Patrick DellaValle, Perry Dobzanski, Bryan Escobar, Edgar FaGalde, Alex Fernandez, Junior Gahagan, Zack Gomber, Austin Gonzalez, Edgar Gonzalez, Herandy Gregerson, Luke Jimenez, Ludwin Kraus, Eli Leahy, Kyle Osnowitz, Mitchell Oviedo, Johan Parsons, Tommy Prendergast, Zach Perez, Williams Reyes, Alex Roberts, Griffin Rondon, Angel Santos, Ramon Saylor, C.J. Seijas, Alvaro Solano, Enmanuel Soto, Hector Taveras, Leonardo Thompson, Zack Whitley, Kodi Williams, Ronnie	W 1 2 3 5 1 1 6 0 0 0 6 1 1 5 3 3 0 0 1 1 5 1 2 4 0 0 0 0 0 3	L 1 3 6 6 2 6 1 1 1 3 0 0 1 15 0 0 0 5 3 0 2 5 0 1 7 1 1 3 1 0 0 0 0 0 2 2	ERA 2.91 2.91 3.39 3.64 4.10 1.99 1.54 9.00 3.00 7.71 1.60 2.13 5.24 9.00 9.00 9.00 6.30 5.25 9.25 5.24 9.00 7.71 4.05 9.00 9.00 9.00 9.00 9.00 9.00 9.00 9	G 19 9 111 422 20 119 16 13 9 3 1 25 2 2 3 6 15 6 7 32 2 2 2 1 5 8 1 1 1 1 1 1 1 1 1 1 1 1 1 1 1 1 1	GS 0 4 111 0 19 0 0 0 1 13 0 0 1 1 244 0 0 0 1 1 0 0 0 2 2 1 3 8 2 2 0 0 1 1 0 0 0 0 0 0 0 0 0 0 0 0 0 0	CG : 0 0 0 0 0 0 0 0 0 0 0 0 0 0 0 0 0 0 0	0 0 0 0 0 0 0 0 0 0 0 0 0 0 0 0 0 0 0	SSV S 0 0 0 4 0 0 6 1 0 0 0 0 1 0 0 0 0 0 0 0 0 0 0 0	Value Valu	H 1 1 1 1 1 1 1 1 1 1 1 1 1 1 1 1 1 1 1	R 10 33 28 42 3 11 2 0 0 0 1 1 2 7 11 7 14 43 0 4 53 11 2 12 2 2 1 1 1 2 1 1 1 1 1 1 1 1 1	7 7 22 24 38 2 12 16 2 0 3 3 67 0 1 1 2 0 0 21 10 39 0 2 2 47 11 19 21 16 0 5 5 6 6 6 0 10	HR 1 1 4 4 4 7 0 1 1 6 0 0 0 0 6 0 0 0 0 3 3 3 3 3 2 0 0 2 2 0 0 0 0 3 3	HB 1 1 1 9 2 1 0 3 1 0 0 6 0 0 0 0 1 7 2 2 3 2 0 0 3 3 0 0 1 1 1	8 16 17 23 8 16 8 0 2 5 1 0 12 10 12 10 12 10 12 11 8 26 6 0 0 1 1 12 13 35 17 7 24 18 26 6 0 0 2 13 4 2 8	\$0 188 29 34 60 87 7 10 10 10 10 10 10 10 10 10 10 10 10 10	EK 1 0 0 0 0 0 0 0 0 0 0 0 0 0 0 0 0 0 0	WP 1 1 1 3 2 0 1 1 1 1 0 0 1 1 1 1 8 0 0 0 1 1 1 3 0 1 1 3 0 1 3 3 4 0 0 3 2 0 0 2 0 2	DP 2 2 1 7 111 3 3 3 0 0 0 0 12 0 0 0 0 14 1 3 3 5 0 0 0 0 11 1 1 1 1 1 1 1 1 1 1 1 1 1	WHIP 1.02 0.96 1.58 1.26 0.96 1.58 1.26 0.93 1.10 0.88 1.37 1.29 1.73 1.00 0.75 1.83 1.47 1.29 1.74 1.00 1.60 1.60 1.60 1.60 1.60 1.60 1.60	.197 .181 .317 .259 .250 .132 .212 .188 .190 .333 .667 .294 .300 .336 .231 .230 .305 .165 .250 .305 .255 .274 .262 .250 .302 .273 .250	1 0 0 8 0 0 0 0 0 0 0 0 0 0 0 0 0 0 0 0





Double-A Central **Opponents & Media Contacts**

Minor League Baseball

1641 Commerce Street North St. Petersburg, FL 33761 Media Contact: Jeff Lantz ilantz@milb.com



NORTH

Sprinafield Cardinals

955 E. Trafficway St. Springfield, Mo. 65802 Office Phone: (417) 863-0395 Fax: (417) 863-0388 **Media Contact: Matt Turer**



SOUTH

Amarilla Sad Poodles

821 South Johnson Street Amarillo, Texas 79101 Office Phone: (806) 803-7762

Media Contact: Shane Philipps shanep@sodpoodles.com



Arkansas Travelers

P.O. Box 55066 Little Rock, Ark. 72215 Office Phone: (501) 664-1555

Fax: (501) 664-1834 **Media Contact: Steven Davis** steven@travs.com

Corpus Christi Hooks

734 E. Port Ave. Corpus Christi, Texas 78401 Office Phone: (361) 561-4665 Fax: (361) 561-4666

Media Contact: Michael Coffin mcoffin@cchooks.com



NW Arkansas Naturals

P.O. Box 6817 Springdale, Ark, 72766 Office Phone: (479) 927-4900 Fax: (479) 756-8088

Media Contact: Dustin Dethlefs naturalspr@gmail.com

Frisco RouahRiders 7300 RoughRiders Trail

Frisco, Texas 75034 Office Phone: (972) 334-1925 Fax: (972) 334-1959

Media Contact: Zach Biglev zbiglev@ridersbaseball.com



Tulsa Drillers

4802 East 15th St. Tulsa, Okla, 74112 Office Phone: (918) 744-5998 Fax: (918) 747-3267 Media Contact: Brian Carroll

brian@tulsadrillers.com

Midland RockHounds 5514 N. Champions Dr.

Midland, Texas 79706 Office Phone: (432) 520-2255 Fax: (432) 520-8326

Media Contact: Bob Hards hardshello@aol.com



Wichita Wind Surae

275 S. McLean Blvd. Wichita, Kan. 67213 Office Phone: (316) 221-8100 **Media Contact: Tim Grubbs** timg@windsurge.com



San Antonio Missions

5757 U.S. HWY 90 West San Antonio, Texas 78227 Office Phone: (219) 675-7275 Fax: (210) 670-0001 **Media Contact: Jeremy Sneed**

isneed@samissions.com





Arkansas Travelers Seattle Mariners (2017)



Dickey-Stephens Park P.O. Box 55066 Little Rock, Ar. 72215 Capacity: 7,500 Opened: 2007

Office Phone: (501) 664-1555 Fax: (501) 664-1834 Email: travs@travs.com

Website: www.travs.com

Visiting Club Hotel Crowne Plaza 201 S. Shakelford Rd. Little Rock, Ar. 72211 (501) 223-3000

General Manager			20	21 Schedule
_	1st season with Travelers		SITE	TIMES
Pitching Coach	Alon Leichman	May 11-16	ARK	11:00, 7:10, 7:10, 7:10, 6:10, 2:10
Hitting Coach	Joe Thurston	June 8-13	SPR	6:35, 6:35, 7:05, 7:05, 6:05, 6:05
Trainer	Amanda Lee	July 27-Aug. 1	SPR	6:35, 6:35, 7:05, 7:05, 6:05, 6:05
Media Contact	Steven Davis	Aug. 10-15	ARK	7:10, 7:10, 7:10, 7:10, 6:10, 2:10
Radio Announcer	Steven Davis	Sept. 7-12	SPR	6:35, 6:35, 7:05, 7:05, 6:05, 6:05
Station				

	2019 Recap (12-14 Overall; 9-5 Home; 3-9 Road)												
DATE	H/A	SCORE	W-L	WINNER	LOSER	DATE	H/A	SCORE	W-L	WINNER	LOSER		
5/13	Н	4-1	W	Kruczynski	McCaughan	7/13	Н	1-5	L	Sanchez	Kruczynski		
5/14	Н	3-1	W	Warner	Crismatt	7/14	Н	3-2	W	Patterson	Sheffield		
5/15	Н	2-8	L	Dunn	Arauz	8/1	Α	1-2	L	Delaplane	Williams		
5/23	Α	1-4	L	Gillies	Elledge	8/2	Α	1-6	L	Newsome	Oviedo		
5/24	Α	1-3	L	McCaughan	Warner	8/3	Α	2-1	W	FaGalde	Gilbert		
5/25	Α	1-0	W	Patterson	Crismatt	8/4	Α	2-3	L	Sanchez	Parsons		
5/26	Α	3-6	L	Dunn	Oviedo	8/8	Н	1-6	L	Gilbert	FaGalde		
7/4	Α	0-2	L	Sheffield	FaGalde	8/9	Н	1-8	L	Sanchez	Parsons		
7/5	Α	0-3	L	Crismatt	Rondon	8/10	Н	3-2	W	Gonzalez	Haberer		
7/6	Α	1-2	L	Delaplane	Ramirez	8/11	Н	7-3	W	Dobzanski	Gerber		
7/7	Α	4-0	W	Parsons	Grotz	8/16	Н	5-2	W	Rondon	Sheffield		
7/11	Н	6-4	W	Oviedo	McCaughan	8/17	Н	6-3	W	Osnowitz	Mills		
7/12	Н	9-7	W	Ramirez	Mills	8/18	Н	1-7	L	Gilbert	FaGalde		

Longest Cardinals Winning Streak: 8 (twice), last: July 20-September 1, 2015
Longest Travelers Winning Streak: 10, June 22-August 26, 2014
Last Cardinals Series Sweep at Springfield: August 6-9, 2015 (4 games)
Last Cardinals Series Sweep at Arkansas: July 31-August 2, 2012 (3 games)
Last Travelers Series Sweep at Springfield: July 31-August 3, 2014 (4 games)
Last Travelers Series Sweep at Arkansas: July 11-14, 2018 (4 games)
Most Runs in a Game by Springfield: 20, June 10, 2012 (20-3)
Most Runs in a Game by Arkansas: 18, September 4, 2005 (18-9)
Widest Margin of Victory by Springfield: 17, June 17, 2017 (18-1)
Widest Margin of Victory by Arkansas: 15, August 5, 2005 (15-0)
Highest Attendance at Springfield: 9,716, July 15, 2013
Highest Attendance at Arkansas: 10,258, May 11, 2009

Series Facts

	Year-	By-Yeu	ar
VEAD			
YEAR	HOME	ROAD	TOTALS
2005	7-7	5-9	12-16
2006	9-5	9-5	18-10
2007	8-6	9-5	17-11
2008	11-3	6-8	17-11
2009	8-6	6-8	14-14
2010	10-4	7-7	17-11
2011	6-8	7-7	13-15
2012	9-5	8-6	17-11
2013	8-8	7-9	15-17
2014	8-8	6-10	14-18
2015	9-7	10-6	19-13
2016	8-8	8-8	16-16
2017	9-7	10-6	19-13
2018	6-10	4-12	10-22
2019	9-5	3-9	12-14
2020	NO S	EASON C	OVID-19
TOTALS	125-97	105-115	230-212



NW Arkansas Naturals Kansas City Royals (2008)



Arvest Ballpark 300 Gene George Blvd. Springdale, Ark. Capacity: 6,500 Opened: 2008 **Office:** (479) 927-4900 **Fax:** (479) 756-8088

Email: naturals@nwanaturals.com Website: www.nwanaturals.com Visiting Club Hotel Hampton Inn 1700 S. 48th Springdale, Ark. 72762

(479) 756-3500

1		
General Manager	Justin Cole	
Manager	Scott Thorman	
	304-259 (5 seasons)	ľ
	1st season with Naturals	1
Pitching Coach	Derrick Lewis	
Hitting Coach	Abraham Nunez	ŀ
Trainer	Justin Kemp	9
Media Contact	Dustin Dethlefs	
Radio Announcer		
Station	KOSM 92 1 FM	

		202	?1 Schedule
	DATES	SITE	TIMES
	April 18-23	NWA	6:35, 6:35, 7:05, 7:05, 6:05, 1:35
S	June 29-July 4	SPR	6:35, 6:35, 7:05, 7:05, 6:35, 6:05
	Aug. 24-29	NWA	7:05, 7:05, 7:05, 7:05, 6:05, 2:05
0	Sept. 14-19	NWA	7:05, 7:05, 7:05, 7:05, 6:05, 2:05
c			

2019 Recap (13-17 Overall; 11-4 Home; 2-12 Road)

DATE	H/A	SCORE	W-L	WINNER	LOSER	DATE	H/A	SCORE	W-L	WINNER	LOSER
4/4	Α	1-5	L	Greene	Shew	5/16	Α	10-4	W	Oviedo	Garabito
4/5	Α	7-8	L	Gavin	Jones	5/17	Α	3-9	L	Gomez	Perez
4/6	Α	4-5	L	Terrero	Patterson	5/18	Α	6-7	L	Sotillet	Mendoza
4/7	Α	5-6	L	Gavin	Fasola	5/19	Α	3-4	L	Vines	Warner
4/11	Н	12-11	W	Patterson	Marte	5/31	Н	4-7	L	Marte	Patterson
4/12	Н	11-7	W	Elledge	Terrero	6/1	Н	5-12	L	Singer	Oviedo
4/13	Н	4-3	W	Patterson	Sheller	6/2	Н	6-1	W	Perez	Cloney
4/14	Н	8-6	W	Gonzalez	Gavin	6/7	Α	7-9	L	Gavin	Perez
4/18	Α	5-6	L	Sotillet	Warner	6/7	Α	2-7	L	Cloney	Patterson
4/19	Α	0-1	L	Greene	Shew	6/8	Α	3-7	L	Garabito	Oviedo
4/20	Α	3-5	L	Gavin	Whitley	6/9	Α	10-2	W	Rondon	Gomez
5/9	Н	7-4	W	Warner	Vines	6/27	Н	2-6	L	Singer	Parsons
5/10	Н	1-4	L	Hernandez	Arauz	6/28	Н	7-6	W	Ramirez	Zuber
5/11	Н	6-5	W	Williams	Gavin	6/29	Н	3-1	W	Osnowitz	Gomez
5/12	Н	5-2	W	Perez	Gomez	6/30	Н	3-1	W	Rondon	Kowar

Series Facts

Longest Cardinals Winning Streak: 9, July 12-27, 2012

Longest Naturals Winning Streak: 7, May 6-June 18, 2011
Last Cardinals Series Sweep at Springfield: April 11-14, 2019 (4 games)
Last Cardinals Series Sweep at NW Arkansas: August 19-22, 2014 (4 games)
Last Naturals Series Sweep at Springfield: July 24-27, 2009 (4 games)
Last Naturals Series Sweep at NW Arkansas: April 18-20, 2019 (3 games)
Most Runs in a Game by Springfield: 16, May 6, 2010 (16-8)
Most Runs in a Game by NW Arkansas: 21, August 20, 2013 (21-6)
Widest Margin of Victory by Springfield: 15, July 18, 2006 (16-1, vs. Wichita)
Widest Margin of Victory by NW Arkansas: 15, August 20, 2013 (21-6)
Highest Attendance at Springfield: 10,139, July 1, 2006
Highest Attendance at NW Arkansas: 10,258, May 11, 2009

Year-By-Year

YEAR	HOME	ROAD	TOTALS
2005*	6-8	7-7	13-15
2006*	6-8	3-11	9-19
2007*	8-8	9-7	17-15
2008	8-8	5-11	13-19
2009	7-9	7-9	14-18
2010	9-8	7-8	16-16
2011	7-9	7-9	14-18
2012	13-3	5-11	18-14
2013	8-8	7-9	15-17
2014	8-8	9-7	17-15
2015	9-7	3-13	12-20
2016	11-5	7-9	18-14
2017	13-3	7-9	20-12
2018	11-5	5-11	16-16
2019	11-4	2-12	13-17
2020	NO SE	ASON C	OVID-19
TOTALS	135-101	90-143	225-245

TOTALS 135-101 90-143 225-245 vs. WCH* 20-24 19-25 39-49 vs. NWA 105-77 71-118 176-196 *Wichita Wranglers (2005-07)

DOUBLE-A CENT



Tulsa DrillersLos Angeles Dodgers (2015)



ONEOK Field 201 N. Elgin St. Tulsa, Okla. 74120 Capacity: 8,000 Opened: 2010 Office: (918) 744-5998 Fax: (918) 747-3267 Email: mail@tulsadrillers.com Website: www.tulsadrillers.com Visiting Club Hotel Hyatt Regency 100 E. 2nd St. Tulsa, Okla. 74103 (918) 582-9000

	Mike Melega
aage	179-139 (4 seasons with Tulsa)
Hitting Coach Trainer Media Contact Radio Announcer	Dave Borkowski berkowski bertet Pill Brett Pill Yuya Mukaihara berian Carroll Brian Carroll
Station	KTBZ-1430 AM

a y	2021 Schedule									
)	DATES	SITE	TIMES							
i	June 22-27	TUL	7:05, 7:05, 7:05, 7:05, 7:05, 1:05							
l	July 6-11	SPR	6:35, 6:35, 7:05, 7:05, 6:05, 6:05							
a	Aug. 3-8	SPR	6:35, 6:35, 7:05, 7:05, 6:05, 6:05							
I	Aug. 31-Sept. 5	TUL	7:05, 12:05, 7:05, 7:05, 7:05, 6:05							
c										

2019 Recap (9-19 Overall; 6-6 Home; 3-13 Road)

DATE	H/A	SCORE	W-L	WINNER	LOSER	DATE	H/A	SCORE	W-L	WINNER	LOSER
4/8	Α	1-10	L	Hamilton	Warner	6/5	Α	1-4	L	Gonzalez	Warner
4/9	Α	2-3	L	Kasowski	Gonzalez	7/1	Н	4-6	L	Boyle	Latcham
4/10	Α	6-12	L	Head	Perez	7/2	Н	9-3	W	Parsons	De Fratus
4/15	Н	6-5	W	Perez	De Fratus	7/3	Н	6-5	W	Ramirez	Scrubb
4/16	Н	0-11	L	May	Kruczynski	7/8	Α	4-6	L	Paredes	Kruczynski
4/17	Н	7-10	L	Curry	Meisner	7/9	Α	7-2	W	FaGalde	Curry
5/20	Н	2-5	L	Cabrera	Patterson	7/10	Α	8-4	W	Rondon	Martin
5/21	Н	2-3	L	Kasowski	Whitley	8/5	Α	2-6	L	Uceta	Kruczynski
5/22	Н	7-9	L	Nunn	Gonzalez	8/6	Α	0-10	L	Crawford	Rondon
5/28	Н	7-4	W	Perez	Martin	8/7	Α	3-9	L	Solbach	Oviedo
5/30	Н	5-1	W	Whitley	Gonzalez	8/12	Α	5-2	W	Oviedo	Salow
5/30	Н	6-3	W	Elledge	Bowden	8/13	Α	5-15	L	Moseley	FaGalde
6/3	Α	1-5	L	Long	Ramirez	8/14	Α	4-5	L	Allie	Osnowitz
6/4	Α	5-7	L	Kasowski	Fernandez	8/15	Α	1-7	L	Uceta	Kruczynski

Series Facts

Longest Cardinals Winning Streak: 6, May 19-June 20, 2008
Longest Drillers Winning Streak: 6 (twice), last: May 17-June 13, 2017
Last Cardinals Series Sweep at Springfield: May 28-30, 2019 (3 games)
Last Cardinals Series Sweep at Tulsa: July 23-25, 2018 (3 games)
Last Drillers Series Sweep at Springfield: May 20-22, 2019 (3 games)
Last Drillers Series Sweep at Tulsa: August 5-7, 2019 (3 games)
Most Runs in a Game by Springfield: 20, April 4, 2008 (20-5)
Most Runs in a Game by Tulsa: 15 (twice), last: August 13, 2019 (15-5)
Widest Margin of Victory by Springfield: 15, April 4, 2008 (20-5)
Widest Margin of Victory by Tulsa: 11 (twice), last: July 31, 2017 (12-1)
Highest Attendance at Springfield: 9,799, August 31, 2013
Highest Attendance at Tulsa: 8,707, June 8, 2012

Year-By-Year

YEAR	НОМЕ	ROAD	TOTALS
2005	6-8	7-7	13-15
2006	6-8	3-11	9-19
2007	8-8	9-7	17-15
2008	8-8	13-3	21-11
2009	11-5	6-10	17-15
2010	8-8	8-8	16-16
2011	6-10	8-8	14-18
2012	7-8	8-8	15-16
2013	7-5	6-8	13-13
2014	6-8	8-6	14-14
2015	4-10	8-6	12-16
2016	9-5	9-5	18-10
2017	6-8	3-11	9-19
2018	6-9	8-5	14-14
2019	6-6	3-13	9-19
2020	NO SE	ASON C	OVID-19
TOTALC	104 114	107 116	211 220



Wichita Wind Surge Minnesota Twins (2021)



Riverfront Stadium 275 S. McLean Blvd. Wichita, Kansas 67213 Capacity: 10,025 Opened: 2021

Office: (316) 221-8100 Email: info@windsurge.com Website: www.windsurge.com Visiting Club Hotel Hyatt Regency Wichita 400 W. Waterman St. Wichita, Kan. 67202 (316) 293-1234

Jared Forma
Ramon Borrego
426-390 (11 seasons)
1st season with Wichita
Virgil Vasquez, Luis Ramirez
Ryan Smith
Chris McNeely
Tim Grubbs
Tim Grubbs
KGSO-1410 AM

2021 Schedule							
DATES	SITE	TIMES					
May 4-9	SPR	6:35, 6:35, 7:05, 7:05, 6:05, 6:05					
May 25-30	WCH	7:05, 7:05, 7:05, 7:05, 6:05, 1:05					
June 15-20	WCH	7:05, 7:05, 7:05, 7:05, 6:05, 1:05					
Aug. 17-22	SPR	6:35, 6:35, 7:05, 7:05, 6:05, 5:05					



Amarillo Sod Poodles Arizona Diamondbacks (2021)



HODGETOWN 821 S. Johnson Street Amarillo, Texas 79101

Opened: 2019

Capacity: 7,000+

Office: (806) 803-7762

DATES

Email: info@sodpoodles.com

Website: www.sodpoodles.com

8251 W. Amarillo Blvd. Amarillo, Texas

(806) 803-7777

Home2 Suites

Visiting Club Hotel

General Manager.....Tony Ensore Manager.....Shawn Roof 175-113 (3 seasons) 1st season with Amarillo Pitching Coach......Doug Drabek Hitting Coach.....Travis Denker Media Contact.....Shane Philipps Radio Announcer......Sam Levitt

2021 Schedule						
SITE	TIMES					
DO NOT PI	ΔV					

2019 Recap (6-7 Overall; 3-4 Home; 3-3 Road)

DATE	H/A	SCORE	W-L	WINNER	LOSER	DATE	H/A	SCORE	W-L	WINNER	LOSER	
4/22	Н	13-7	W	Ramirez	Morejon	7/16	Α	4-10	L	Bachar	Rondon	
4/23	Н	6-9	L	McGrath	Meisner	7/17	Α	5-2	W	Oviedo	Margevicius	
4/24	Н	2-4	L	Radke	Elledge	7/18	Α	10-9	W	Dobzanski	Miller	
4/25	Н	8-0	W	Shew	Ramirez	7/24	Н	12-1	W	Parsons	Bolanos	
5/1	Α	9-6	W	Perez	Ramirez	7/25	Н	1-3	L	Lloyd	Kruczysnki	
5/2	Α	0-1	L	Lawson	Kruczynski	7/26	Н	1-2	L	Gore	Rondon	
5/3	Α	5-6	L	Makita	Elledge							

Series Facts

Longest Cardinals Winning Streak: 3, July 17-24, 2019 Longest Sod Poodles Winning Streak: 3, May 2-July 16, 2019

Last Cardinals Series Sweep at Springfield: N/A Last Cardinals Series Sweep at Amarillo: N/A

Last Sod Poodles Series Sweep at Springfield: N/A Last Sod Poodles Series Sweep at Amarillo: N/A

Most Runs in a Game by Springfield: 23, April 22, 2019 (13-7) Most Runs in a Game by Amarillo: 10, July 16, 2019 (10-4)

Widest Margin of Victory by Springfield: 11, July 24, 2019 (12-1) Widest Margin of Victory by Amarillo: 6, July 16, 2019 (10-4)

Highest Attendance at Springfield: 6,786, July 26, 2019

Highest Attendance at Amarillo: 7,137, July 17, 2019

Year-By-Year

YEAR	HOME	ROAD	TOTALS
2019	3-4	3-3	6-7
2020	NO SE	EASON C	OVID-19
TOTALS	3-4	3-3	6-7



Corpus Christi Hooks

Houston Astros (2005)



Whataburger Field 734 E. Port Ave. Corpus Christi, TX 78401 Capacity: 5,314 Opened: 2005 **Office:** (361) 561-4665 **Fax:** (361) 561-4666

Email: info@cchooks.com
Website: www.cchooks.com

Visiting Club Hotel Holiday Inn Marina 707 N. Shoreline Dr. Corpus Christi, TX 78401 (361) 882-1700

General Manager	
Manager	Gregorio Petit
	1st season with Hooks
Pitching Coach	Graham Johnson
Hitting Coach	
Trainer	Nate Stewart
Media Contact	Michael Coffin
Radio Announcer	Michael Coffin
Station	KKTX-1360 AM

2021 Schedule					
ΓES	SITE	TIMES			
	DO NOT P	PLAY			

2019 Recap (9-6 Overall; 5-2 Home; 4-4 Road)											
DATE	H/A	SCORE	W-L	WINNER	LOSER	DATE	H/A	SCORE	W-L	WINNER	LOSER
6/14	Н	4-2	W	Ramirez	Morejon	7/20	Α	5-2	W	Patterson	Duncan
6/15	Н	6-3	W	Parsons	Adcock	7/21	Α	3-2	W	Williams	Pinales
6/16	Н	8-6	W	Warner	Paredes	7/22	Α	6-2	W	Oviedo	Donato
6/20	Α	2-10	L	Javier	Parsons	7/27	Н	3-1	W	Oviedo	Hernandez
6/21	Α	0-3	L	Paredes	Warner	7/28	Н	6-5	W	Jones	Callado
6/22	Α	4-6	L	Bailey	Whitley	7/29	Н	6-7	L	Pinales	Dobzanski
6/23	Α	12-5	W	Ramirez	Ramiréz	7/30	Н	4-11	L	Hernandez	Patterson
7/19	Α	2-3	L	Abreu	Williams						

DAT

Series Facts

Longest Cardinals Winning Streak: 8, August 12, 2010-June 1, 2011
Longest Hooks Winning Streak: 5 (twice), last: April 9-17, 2015
Last Cardinals Series Sweep at Springfield: June 14-16, 2019 (3 games)
Last Cardinals Series Sweep at Corpus: August 11-13, 2017 (3 games)
Last Hooks Series Sweep at Springfield: May 29-31, 2018 (3 games)
Last Hooks Series Sweep at Corpus: July 11-13, 2015 (3 games)
Most Runs in a Game by Springfield: 17, August 19, 2007 (17-10)
Most Runs in a Game by Corpus: 13, June 26, 2013 (13-1)
Widest Margin of Victory by Springfield: 10, July 1, 2016 (11-1)
Widest Margin of Victory by Corpus: 12 (twice), last: June 26, 2013 (13-1)

Highest Attendance at Springfield: 11,818, July 4, 2013 Highest Attendance at Corpus: 8,313, April 29, 2006

Year-Bv-Year

		_,	
YEAR	HOME	ROAD	TOTALS
2005	4-3	4-3	8-6
2006	4-2	1-6	5-8
2007	3-3	1-5	4-8
2008	5-1	4-2	9-3
2009	4-2	1-5	5-7
2010	3-3	4-2	7-5
2011	4-2	3-3	7-5
2012	2-4	3-3	5-7
2013	3-3	2-4	5-7
2014	2-4	2-4	4-8
2015	3-3	1-5	4-8
2016	2-4	4-2	6-6
2017	4-2	4-2	8-4
2018	2-4	2-4	4-8
2019	5-2	4-4	9-6
2020	NO SE	EASON C	OVID-19
TOTALS	50-42	40-54	90-96

HISTORY



Frisco RoughRiders Texas Rangers (2003)



Dr. Pepper Ballpark 7300 RoughRiders Trail Frisco, TX 75034 Capacity: 8,600 Opened: 2003

Office: (972) 731-9200 Fax: (972) 731-5355 Email: info@ridersbaseball.com

Web: www.ridersbaseball.com

Visiting Club Hotel Comfort Suites at Frisco Square 9700 Dallas Parkway Frisco, TX 75033 (972) 668-9700

General Manager	Jason Dambach
	Jason Danibach
manager	1st season with RoughRiders
Pitching Coach	Jeff Andrews
Hitting Coach	Josue Perez
Trainer	Alex Rodriguez
Media Contact	Zach Bigley
	Zach Bigley
Station	RidersBaseball.com

	2021	Schedule
DATES	SITE	TIMES
July 13-18	FRI	7:05, 7:05, 7:05, 7:05, 7:05, 6:05

				2019 R	ecap (8-7 Ove	erall; 3	-5 H	ome; 5	-2 R	oad)	
DATE	H/A	SCORE	W-L	WINNER	LOSER	DATE	H/A	SCORE	W-L	WINNER	LOSER
4/26	Н	3-2	W	Patterson	Bass	8/20	Α	0-5	L	Phillips	Parsons
4/27	Н	7-10	L	Arredondo	Kruczynski	8/21	Α	4-3	W	Kruczynski	Pena
4/28	Н	4-6	L	Weickel	Meisner	8/22	Α	8-4	W	Rondon	Pelham
4/29	Н	2-9	L	Payano	Arauz	8/26	Н	7-10	L	Espinal	Ramirez
5/4	Α	1-10	L	Arredondo	Arauz	8/27	Н	2-5	L	Pena	Rondon
5/5	Α	8-6	W	Elledge	Clase	8/28	Н	3-1	W	Oviedo	Volquez
5/6	Α	5-0	W	Perez	Vasquez	8/29	Н	13-9	W	FaGalde	Bass
5/7	Α	9-2	W	Kruczynski	Medina						

Series Facts
Longest Cardinals Winning Streak: 5 (twice), last: May 30-August 13, 2013
Longest RoughRiders Winning Streak: 5 (twice), last: June 28-July 5, 2018
Last Cardinals Series Sweep at Springfield: April 15-17, 2018 (3 games)
Last Cardinals Series Sweep at Frisco: N/A
Last RoughRiders Series Sweep at Springfield: April 3-5, 2008 (3 games)
Last RoughRiders Series Sweep at Frisco: June 28-30, 2018 (3 games)
Most Runs in a Game by Springfield: 16 (twice), last: August 9, 2016 (16-4)
Most Runs in a Game by Frisco: 18, July 4, 2009 (18-4)
Widest Margin of Victory by Springfield: 14, August 10, 2005 (15-1)
Widest Margin of Victory by Frisco: 14, July 4, 2009 (18-4)
Highest Attendance at Springfield: 8,614, August 11, 2006
Highest Attendance at Frisco: 11,666, April 9, 2011

	Year-l	By-Yel	ar
YEAR	НОМЕ	ROAD	TOTALS
2005	6-1	3-4	9-5
2006	4-3	2-5	6-8
2007	3-3	3-3	6-6
2008	1-5	2-4	3-9
2009	3-3	3-3	6-6
2010	4-2	2-4	6-6
2011	3-3	2-4	5-7
2012	4-2	1-5	5-7
2013	4-2	3-3	7-5
2014	4-2	3-3	7-5
2015	3-3	2-4	5-7
2016	5-1	2-4	7-5
2017	3-3	3-3	6-6
2018	4-2	1-5	5-7
2019	3-5	5-2	8-7
2020	NO SE	EASON C	OVID-19
TOTALS	54-40	37-56	91-96



Midland RockHounds **Dakland Athletics (1999)**



Security Bank Ballpark 5514 N. Champion Dr. Midland, TX 79706 Capacity: 4,669 Opened: 2002

Office: (432) 520-2255 Fax: (432) 520-8326 Email: rockhounds@nwol.net Web: www.midlandrockhounds.org **Visiting Club Hotel** SpringHill Suites 5716 Deauville Blvd. Midland, TX 79706 (432) 695-6870

General Manager	Monty Hoppel
Manager	
	680-743 (12 seasons)

• • • • •	bobby Crosby	
	680-743 (12 seasons)	
st	season with RockHounds	

	1st season with RockHounds
Pitching Coach	Steve Connelly
Hitting Coach	Kevin Kouzmanoff
Trainer	Shane Zdebiak
Media Contact	Bob Hards
Radio Announcer	Bob Hards
Station	KFZX 102.1 FM

2021 Schedule

DATES	SITE	TIMES
	DO NOT PI	LAY

2019 Recap (3-10 Overall; 2-5 Home; 1-5 Road)

DATE	H/A	SCORE	W-L	WINNER	LOSER	DATE	H/A	SCORE	W-L	WINNER	LOSER	
6/11	Н	4-1	W	Warner	Howard	8/24	Α	1-6	L	Howard	FaGalde	
6/12	Н	5-9	L	Erwin	Gonzalez	8/25	Α	2-7	L	Friedrichs	Parsons	
6/13	Н	9-8	W	Fernandez	Gorman	8/30	Н	4-5	L	Martinez	Williams	
6/17	Α	3-0	W	FaGalde	Friedrichs	8/31	Н	3-4	L	Alexander	Latcham	
6/18	Α	2-4	L	Holmes	Oviedo	9/1	Н	0-4	L	Naile	Rondon	
6/19	Α	4-5	L	Gorman	Whitley	9/2	Н	6-11	L	Charles	Oviedo	
8/23	Δ	5-7	- 1	Milhurn	Oviedo	•						

Series Facts

Longest Cardinals Winning Streak: 6 (multiple), last: April 20-July 13, 2009 Longest RockHounds Winning Streak: 9, June 18-Sept. 2, 2019 (ongoing) Last Cardinals Series Sweep at Springfield: May 5-7, 2015 (3 games) Last Cardinals Series Sweep at Midland: May 31-June 2, 2013 (3 games) Last RockHounds Series Sweep at SPR: Aug. 30-Sept. 2, 2019 (4 games) Last RockHounds Series Sweep at Midland: Aug. 23-25, 2019 (3 games) Most Runs in a Game by Springfield: 15, May 31, 2013 (15-5) Most Runs in a Game by Midland: 18, April 15, 2012 (18-4) Widest Margin of Victory by Springfield: 13, April 18, 2010 (13-0) Widest Margin of Victory by Midland: 14, April 15, 2012 (18-4) Highest Attendance at Springfield: 10,795, July 4, 2012 Highest Attendance at Midland: 8,031, July 4, 2011

Year-By-Year

		_	
YEAR	HOME	ROAD	TOTALS
2005	5-2	3-4	8-6
2006	3-4	1-6	4-10
2007	3-1	3-2	6-3
2008	2-4	4-2	6-6
2009	3-3	3-3	6-6
2010	3-3	4-2	7-5
2011	3-3	3-3	6-6
2012	4-2	4-1	8-3
2013	2-4	4-2	6-6
2014	3-3	4-2	7-5
2015	4-2	2-4	6-6
2016	2-4	1-5	3-9
2017	4-2	4-2	8-4
2018	4-2	1-5	5-7
2019	2-5	1-5	3-10
2020		ASON C	
TOTALS	47-44	42-48	89-92



San Antonio Missions San Diego Padres (2021)



Nelson W. Wolff Municipal Stadium 5757 Highway 90 W.

5757 Highway 90 W. San Antonio, Texas 782 Capacity: 6,200 Opened: 1994 Office: (210) 675-7275 Fax: (210) 670-0001

5757 Highway 90 W.
San Antonio, Texas 78227

Web: www.milb.com/san-antonio

Visiting Club Hotel Holiday Inn NW/Sea World 10135 State Hwy 151 San Antonio, Texas 78251

(210) 520-2508

| Concern | Conc

Longest Cardinals Winning Streak: 4 (multiple), last: Aug. 15, 2012-April 7, 2013
Longest Missions Winning Streak: 4 (multiple), last: April 12-June 30, 2014
Last Cardinals Series Sweep at Springfield: Aug. 14-15, 2018 (2 games)
Last Cardinals Series Sweep at San Antonio: May 25-27, 2018 (3 games)
Last Missions Series Sweep at SPR: June 29-30, 2014 (3 games)
Last Missions Series Sweep at San Antonio: June 29-July 1, 2013 (3 games)
Most Runs in a Game by Springfield: 12 (multiple), last: Aug. 14, 2010 (12-8)
Most Runs in a Game by San Antonio: 15, April 14, 2013 (15-9)
Widest Margin of Victory by Springfield: 8 (multiple), last: April 15, 2013 (9-1)
Widest Margin of Victory by San Antonio: 10 (multiple), last: June 6, 2011

Series Facts

Widest Margin of Victory by Springfield: 8 (multiple), I Widest Margin of Victory by San Antonio: 10 (multiple) (11-1) Highest Attendance at Springfield: 8,571, June 2, 2018 Highest Attendance at San Antonio:

Radio Announcer......Stu Paul Station.....KFZX 102.1 FM

Year-By-Year						
YEAR	НОМЕ	ROAD	TOTALS			
2005	3-4	3-4	6-8			
2006	4-2	3-4	7-6			
2007	3-3	3-3	6-6			
2008	3-3	4-2	7-5			
2009	4-2	3-3	7-5			
2010	5-1	3-3	8-4			
2011	2-4	1-5	3-9			
2012	5-1	4-2	9-3			
2013	3-3	1-5	4-8			
2014	2-4	3-3	5-7			
2015	2-4	4-2	6-6			
2016	3-3	4-2	7-5			
2017	4-2	3-3	7-5			
2018	1-4	5-1	6-5			
2020	NO SEASON COVID-19					
TOTALS	44-40	44-42	88-82			

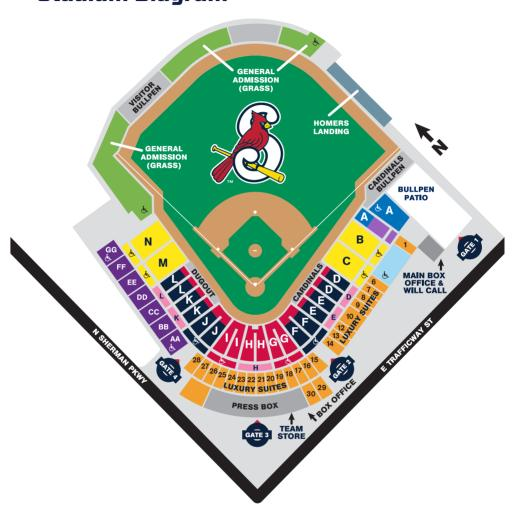




2018 MLB ALL-STAR FUTURES GAME SELECTION



Hammons Field Stadium Diagram



Hammons Field Quick Facts

Location: Downtown Springfield at 955 E. Trafficway

Seating Capacity: 6,750 **Ground Breaking:** July 7, 2002

First Event: Southern Illinois vs Missouri State, April 2, 2004

First Springfield Exhibition Game: Versus St. Louis Cardinals, April 2, 2005 First Springfield Regular Season Game: Versus Tulsa Drillers, April 12, 2005

Surface: Natural Grass

Stadium Dimensions Left Field Line: 315 ft Left Center Field: 365 ft Center Field: 400 ft Right Center Field: 365 ft Right Field Line: 330 ft Wall Height: 8 ft





Ground Rules

Charles dia the arrandator dear beth and a fleath diameter	I. DI.
Steps Leading to grandstand on both sends of both dugouts	in Play
Ball hitting gate located at top of steps and remaining fair	In Play
Ball staying on top of step of ledge below green railings extending whole length of dugout	In Play
Ball completely penetrating green railing and ledge	Dead
Initial concrete facing of the dugout	In Play
Concrete facing recessed back into dugout	

Left Field Foul Territory

Fly Ball landing above padded wall (i.e. chain linked fence)	Out of Play
Ball resting on wall or pad	Dead

Outfield Wall in Fair Territory

Fly ball going above the wall	Home Run
Fly ball striking green chain linked fence in outfield territor	yHome Run
Ball bouncing over the wall, hitting the green chain linked f	ence, and then bouncing back in playTwo Bases

Tarp.......Player may lean on, but not put feet on the tarp

Yearly Attendance Figures

	rourly Attorium 100 right 00							
YEAR	HOME DATES	TOTAL HOME ATTENDANCE	HOME AVERAGE	SINGLE GAME HIGH-HOME	ROAD DATES	TOTAL ROAD ATTENDANCE	ROAD AVERAGE	
2005	70	526,630	7,523	9,720 - Aug 16 vs TUL	70	299,895	4,284	
2006	67	492,372	7,349	10,139 - July 1 vs Wichita	70	318,940	4,556	
2007	65	460,063	7,078	9,561 - July 21 vs Wichita	69	322,236	5,034	
2008	69	461,020	6,681	9,372 - Aug 29 vs TUL	70	379,695	5,583	
2009	69	402,618	5,835	8,084- Sept 7 vs ARK	70	344,998	4,929	
2010	67	357,336	5,333	8,484 - July 31 vs NWA	70	359,651	5,137	
2011	66	337,166	5,109	9,554 - Sept 5 vs ARK	69	355,688	5,155	
2012	69	352,674	5,111	10,795 - July 4 vs MID	69	365,638	5,299	
2013	65	338,345	5,205	11,818 - July 4 vs CC	70	328,109	4,687	
2014	69	354,227	5,134	9,138 - Aug 29 vs ARK	70	362,179	5,174	
2015	68	337,519	4,964	8,385 - Sept 6 vs TUL	70	347,158	4,959	
2016	67	316,990	4,731	9,187 - Aug 27 vs TUL	70	346,868	4,955	
2017	70	331,259	4,801	8,989 - July 16 vs NWA	70	324,414	4,634	
2018	67	326,362	4,871	8,571 - June 2 vs SA	70	327,394	4,677	
2019	69	328,217	4,757	7,640 - Aug. 30 vs MID	69	340,673	4,937	
2020		MINO	OR LEAGUE S	EASON CANCELLED COVI	D-19 PANI	DEMIC		
Totals Yearly	1,017	5,722,798 385,859	5,627		1046	5,123,536 341,633	4,898	

Top 10 Regular Season Crowds

ATTENDANCE	OPPONENT	DATE	DAY	W-L
11,818	Corpus Christi Hooks	July 4, 2013	Thursday	Win
10,795	Midland Rock Hounds	July 4, 2012	Wednesday	Win
10,139	Wichita Wranglers	July 1, 2006	Saturday	Loss
9,799	Tulsa Drillers	August 31, 2013	Saturday	Loss
9,720	Tulsa Drillers	August 26, 2005	Friday	Win
9,716	Arkansas Travelers	July 15, 2013	Monday	Loss
9,561	Wichita Wranglers	July 21, 2007	Saturday	Win
9,555	Tulsa Drillers	July 29, 2006	Saturday	Loss
9,554	Arkansas Travelers	September 5, 2011	Monday	Loss
9,509	NW Arkansas Naturals	August 23, 2013	Friday	Loss



Logos & Uniforms



PRIMARY LOGO









HAT LOGOS

ALTERNATE LOGOS



GAME JERSEYS



MON-FRI HOME GAMES



ROAD ALL ROAD GAMES



ALTERNATE 1 SATURDAY HOME GAMES



ALTERNATE 2 SUNDAY HOME GAMES

GAME HATS



2021 SCHEDULE



SPRINGFIELDCARDINALS.COM

AWAY GAMES

SAN ANTONIO MISSIONS (SA)

San Diego Padres