
A

V



BOWIE BAYSOX (24-32) VS. RICHMOND FLYING SQUIRRELS (25-32)

RHP MYCHAL GIVENS (MLB REHAB) VS. RHP MASON BLACK (0-4, 5.31 ERA) RHP JUSTIN ARMBRUESTER (3-1, 2.45 ERA) VS. RHP KAI-WEI TENG (0-3, 5.31 ERA) JUNE 14, 2023 • 5:35 P.M. • PRINCE GEORGE'S STADIUM • BOWIE, MD GAME #57 & 58 • HOME GAME #31 & 32 • WNAV 1430AM • BAYSOX.COM/LISTEN • BALLY LIVE • MILB.TV

STANDINGS

Sou	Kr m W-L GB Stk % 1 ALT 30-26 - L1 .536 2 ERI 31-27 - W2 .534 3 AKR 29-28 1.5 W1 .509 4 HBG 28-29 2.5 L2 .491 5 RIC 25-32 5.5 L2 .491 6 BOW 24-32 6.0 W1 .429 6 BOW 24-32 6.0 W1 .429 Nemerast W-L CB Stk % NC Tm W-L GB Stk A DOP 36 22 W2 .601														
300	Weil GB Stk % 1 ALT 30-26 - L1 536 2 ERI 31-27 - W2 534 3 AKR 29-28 1.5 W1 509 4 HBG 28-29 2.5 L2 491 5 RIC 25-32 5.5 L3 100 6.4 6 BOW 24-32 6.0 W1 4.29 L10 6.4 6 BOW 24-32 6.0 W1 4.29 Extras 2.3 0remeasr Weil Weil 8.9 N.8 8.9 1 POR 36-22 - W2 6.21 2 SOM 35-22 0.5 % 18-24 3 NH 30-27 5.5 L1 .526														
Rk	Tm	W-L	GB	Stk	%		W-L								
1	1 ALT 30-26 - L1 .536 2 ERI 31-27 - W2 .534 Road 13-13 3 AKR 29-28 1.5 W1 .509 Vs. LH SP 5-10 4 HBG 28-29 2.5 L2 .491 Vs. RH SP 18-22 5 RIC 25-32 5.5 L2 .491 Vs. RH SP 18-22 6 BOW 24-32 6.0 W1 .429 One Run 8-9 NomTHEAST K Tm W.L GB Stk % Vs. W Rec 20-27														
2	Rk Tm W-L GB Stk % W-L 1 ALT 30-26 - L1 .536 2 ERI 31-27 - W2.534 Road 13-13 3 AKR 29-28 1.5 W1.509 Vs. LH SP 5-10 4 HBG 28-29 2.5 L2 .491 Vs. RH SP 18-22 5 RIC 25-32 5.5 L2 .439 L10 6-4 6 BOW 24-32 6.0 W1 .429 Mor Run 8-9 NorrHEAST W2 C07 Mor Run 8-9 vs. W Rec 20-27 Day 5-8 C02-27 Day 5-8 Night 18-24 3 NH 30-27 5.5 L1 .526 Night 18-24 4 BNG 28-29 7.5 L1 .491 5-421														
3	1 ALT 30-26 L1 .536 2 ERI 31-27 W2 .534 Road 13-13 3 AKR 29-28 1.5 W1 .509 Vs. LH SP 5-10 4 HBG 28-29 2.5 L2 .491 Vs. RH SP 18-22 5 RIC 25-32 5.5 L2 .491 Vs. RH SP 18-22 5 RIC 25-32 5.5 L2 .491 Vs. RH SP 18-22 6 BOW 24-32 6.0 W1 .429 One Run 8-9 NomTHEAST One Run 8-9 vs. W Rec 20-27 Day 5-8 1 POR 36-22 W2 .621 H32 H32 Day 5-8														
4	3 AKR 29-28 1.5 W1 .509 Vs. LH SP 5-10 4 HBG 28-29 2.5 L2 .491 Vs. RH SP 18-22 5 RIC 25-32 5.5 L2 .491 Vs. RH SP 18-22 6 BOW 24-32 6.0 W1 .429 Extras 2-3 One Run 8-9 vs. W Rec 20-27 vs. W Rec 20-27														
5	5 RIC 25-32 5.5 L2 .439 L10 6-4 6 BOW 24-32 6.0 W1 .429 Extras 2.3 NORTHEAST One Run 8-9 VOR 20-27														
6	6 BOW 24-32 6.0 W1 .429 Extras 2-3 NORTHEAST One Run 8-9 VS W Rec 20-27														
Nor	THEAST					One Run	8-9								
DI	6 BOW 24-32 6.0 W1 .429 Northeast Rk Tm W-L GB Stk % 1 DOP 36 22 W/2 621 Bay 5-8														
	6 BOW 24-32 6.0 W1 .429 <u>Norтнеаst</u> <u>Rk Tm W-L GB Stk %</u> 1 POR 36-22 - W2 .621 Ninht 18,24														
			-				18-24								
2	SOM	35-22	0.5	W5	.614	rugin	10 24								
3	NH	30-27	5.5	L1	.526										
4	BNG	28-29	7.5	L1	.491										
5	HFD	24-33	11.5	L5	.421										
6	REA	22-35	13.5	W1	.386										
Qu	иск (Сомр.		L	EAGUI	E BATTING LEA	DERS								

LEAGUE BATTING LEADERS Stats BOW ERI Stat Rk Player 55 56 AV/G Prieto 360 AVG .250 .234 AVG 3 Kierstad .310 OPS 735 .695 OPS Kjerstad .959 R 246 255 H 1 Prieto 76 HR 51 53 2B Mavo 20 2B 102 84 K 3 Mayo 63 3B 11 q SO 495 506 BB 203 211 **LEAGUE PITCHING LEADERS** SB 40 60 385 LOB Stat Rk Player 379 ERA 2 Armbruester 2.45 ERA 4 McDermott 2.56 ERA 4.30 3.95 WHIP 1.37 1.35 IP 481.1 485.0 WHIP 5 Armbruester 1.15 523 541 L 2 McDermott 5 BB 240 228 2 Povich 5 K/BB 2.18 2.37 K 1 Povich 69 McDermott HR 69 50 5 2 65 BB SV 12 12 McDermott 33 2 Opp 16 23 HR Roth HEAD-TO-HEAD RESULTS

Date	Time	Орр	Final	H2H Rec
4/25	11:05AM	RIC	L/4-2	0-1
4/26	6:35PM	RIC	L/9-3	0-2
4/27	6:35PM	RIC	L/7-2	0-3
4/28	7:05PM	RIC		PPD
4/29	5:35PM	RIC	W / 1-0	1-3
4/29	5:40PM	RIC	L/6-4	1-4
4/30	1:05PM	RIC		PPD
6/13	6:35PM	RIC	W / 7-5	2-4
6/14	5:35PM	RIC		
6/14	5:40PM	RIC		
6/15	6:35PM	RIC		
6/16	7:05PM	RIC		
6/17	6:35PM	RIC		
6/18	1:05PM	RIC		
7/4	6:35PM	@ RIC		
7/5	6:35PM	@ RIC		
7/6	6:35PM	@ RIC		
7/7	6:35PM	@ RIC		
7/8	6:05PM	@ RIC		
7/9	1:35PM	@ RIC		
8/8	6:35PM	@ RIC		
8/9	6:35PM	@ RIC		
8/10	6:35PM	@ RIC		
8/11	6:35PM	@ RIC		
8/12	6:05PM	@ RIC		
8/13	1:35PM	@ RIC		

UPCOMING SCHEDULE AND PROBABLE STARTERS

-	6/15	vs. RIC	6:35 PM	LHP Cade Povich (4-5, 5.55 ERA) vs. RHP Ryan Murphy (1-2, 5.18 ERA)
	6/16	vs. RIC	7:05 PM	RHP Garrett Stallings (3-2, 4.15 ERA) vs. RHP Carson Seymour (0-1, 3.35 ERA)
	6/17	vs. RIC	6:35 PM	RHP Chayce McDermott (4-5, 2.56 ERA) vs. RHP Landen Roupp (0-0, 1.83 ERA)

LAST GAME

The Baysox won their fifth-consecutive series opener on Tuesday night, as they came from behind to take down the Richmond Flying Squirrels, 7-5. Bowie fell behind 4-0 early, as Richmond plated three in the top of the first, including a leadoff home run from Shane Matheny. The Flying Squirrels added another on a solo blast from Carter Aldrete in the third inning, as Baysox starter Carlos Tavera was only able to go three frames on the night. Bowie bounced back with four in the bottom of the fourth. A two-out, two-run single from Zach Watson got the Baysox on the board before Billy Cook launched a two-run home run to tie the game and chase Richmond starter Carson Whisenhunt. Houston Roth took over on the mound for the Baysox, allowing just one run across three frames via a bases loaded walk in the fifth, before Bowie took the lead in the bottom half of the sixth on a two-out, bases clearing triple from Coby Mayo, giving the Baysox a 7-5 lead. The bullpen would hold steady in the final three frames, after two scoreless innings from Kade Strowd and a scoreless ninth from Wandisson Charles secured the victory.

TODAY'S OPPONENT

The Richmond Flying Squirrels enter today with a record of 25-32 - fifth place in the Southwest division and only a half-game ahead of the Baysox. Since entering their series in Bowie against the Baysox in late April atop the division standings, the Flying Squirrels are 12-25, having lost three of their series, while splitting the other three, and dropping 5.5 games out of first place in the process. Richmond has the second-fewest errors (41) in the Eastern League and the fewest home runs hit away from home (21) of any team in Double-A, but are going against a Baysox team with the second-most errors (56) and home runs allowed at home (58) in the league. The Flying Squirrels roster includes 10 of the Giants' top 30 prospects (via MLB Pipeline) - INF Marco Luciano (No. 2 SF/No. 18 overall), OF Vaun Brown (No. 5 SF), LHP Carson Whisenhunt (No. 8 SF), RHP Mason Black (No. 10 SF), RHP Landen Roupp (No. 13 SF), RHP Carson Seymour (No. 17 SF), RHP Randy Rodriguez (No. 25 SF), RHP Ryan Murphy (No. 26 SF), Carson Seymour (No. 29 SF), and OF Wade Meckler (No. 30 SF).

TODAY'S OPPOSING STARTER

Richmond will begin game one of today's double-header by sending right-hander Mason Black to the mound. The No. 10 prospect in the Giants' system, per MLB Pipeline, has allowed seven home runs through 40.2 innings this season - second most on the staff, but has struck out 51 batters, compared to just 15 walks. Black last pitched on Thursday, where he tossed four shutout innings, striking out as against Altoona. He threw four innings against Bowie back on 4/27, striking out a season-high eight batters and allowing two runs in the process. A third round pick for the Giants in 2021 out of Lehigh University, in his home state of Pennsylvania, Black features a fastball that sits mid-90s, but can touch 98. He also uses a mid-80s slider with sweep and depth, in addition to a low-80s fading changeup. Game two's projected starter for Richmond is right-hander Kai-Wei Teng, who started the front end of a doubleheader against the Baysox back on 4/29. In that game, Teng went 3.2 innings, allowing a run on four hits with two walks and five strikeouts. In six career starts against Bowie, Teng owns a 6.12 ERA, but just a 2.37 ERA in four starts at the hitter-friendly Prince George's Stadium (5 ER in 19 IP). The Taiwan native, who was accquired by the Giants in the Sam Dyson trade with the Twins in July of 2019 features a mid-90s fastball, along with a changeup, slider, and curveball.

DOUBLE THE MAYO!

INF Coby Mayo has been a balanced mix of power, patience, and run production at the plate for the Baysox. After a pair of extra-base hits last night, including a go-ahead, bases-clearing triple in the sixth inning, Mayo leads the Double-A level with 20 doubles and is second with 30 extra-base hits. The No. 8 Orioles'/ No. 99 overall prospect, per MLB Pipeline, also has 10 walks in his last nine contests and nine multi-walk games this season. Mayo leads the Baysox with 35 walks, 29 RBI, and a .936 OPS. He is in the midst of a 26-game on-base streak - third-longest by a member of the Baysox this season (John Rhodes - 29 [Active], Heston Kjerstad - 29) and the fourth-longest such streak in the Eastern League.

HAIL CESAR

INF Cesar Prieto continues to pace the Eastern League with 76 hits and a .360 average. The No. 16 Orioles' prospect went 11-for-23 with 9 RBI last week in Erie, with at least three-hits in three of the five games, including his second four-hit performance of 2023 this past Thursday. Prieto has nine contests on the season with at least three knocks through his first 52 games. In addition, Prieto sits fifth in the Eastern League with his .409 on-base percentage.

TWO OUT MAGIC

The Baysox won their sixth game in their last seven last night, scoring all seven of their runs with two outs. Two out magic has been synonymous during this run for Bowie. In this current seven-game stretch, the Baysox are averaging seven runs per contest (49 runs total). Out of the 49 runs scored, 22 of them have been plated with two outs, accounting for 45% of the offensive production for the Baysox. Bowie is hitting .252 as a team this season with two outs, tied for the second-highest average in the Eastern League.

TODAY'S STARTING PITCHER

*Relief Appearance Res W IP HR WP ERA 0.00 R ER BB Pit/Stl Н K BF 18 2.00 1.26 1.40 76/45 76/52 4.0 3 ň 19 21 19 22 19 22 20 20 20 20 L 0 5.1 5.0 2 5 0 79/50 L W 1.88 1.86 1.54 1.58 1.40 4.2 0 89/55 6 3 4.2 5.0 6.0 5.0 5.0 5.0 0 83/56 68/53 82/56 Ĺ 34

24

CAREER STATISTICS

GAME LOGS

Game 4/6 @ HFD 4/13 v AKR 4/20 @ ALT 4/27 v RIC 5/4 v ERI

5/4 V ERI 5/10 @ HBG 5/16 v ALT 5/21 v ALT 5/27 @ AKR 6/2 v HBG 6/8 @ ERI

Dec W

L

W

Ŵ

5.08 6

1

02 0

1 2

4

Yr	Tm	G/S	W-L	Sv/O	ERA	IP	Н	R	ER	К	BB	HR	WHIP
2021	TOTAL	8/1	0-0	0/0	1.93	9.1	4	2	2	16	6	1	1.07
2021	ORIO	1/1	0-0	0/0	0.00	2.0	1	0	0	3	2	0	1.50
2021	DEL	7/0	0-0	0/0	2.45	7.1	3	2	2	13	4	1	0.95
2022	TOTAL	26/22	6-2	2/2	3.85	117.0	91	54	50	126	34	21	1.07
2022	ABD	12/12	2-1	0/0	4.02	53.2	42	25	24	63	18	8	1.12
2022	BOW	14/10	4-1	2/2	3.69	63.1	49	29	26	63	16	13	1.03
2023	BOW	11/11	3-1	0/0	2.45	55.0	45	19	15	40	18	5	1.15
	CAREER	45/34	9-3	2/2	3.33	181.1	140	75	67	182	58	27	1.09

0

0

84/50

80/54

CAREER VS. THIS ORGANIZATION

Date	Gm	W-L	IP	Н	R	ER	K	BB	HR	CAR
6/28/2022	BOW vs. RIC*		4.0	3	0	0	4	0	0	
7/3/2022	BOW vs. RIC*		4.0	4	1	1	8	0	0	•
7/24/2022	BOW @ RIC		4.0	4	3	3	4	2	1	
9/7/2022	BOW vs. RIC		5.0	1	1	1	3	4	1	
4/27/2023	BOW vs. RIC		5.0	2	1	1	5	2	1	•

CAREER VS. THIS TEAM

Player	Н	AB	2B	3B	HR	RBI	K	BB	GIDP	
Carter Áldrete	0	4	0	0	0	0	2	0	0	•
Hayden Cantrelle	0	2	0	0	0	0	2	0	0	
Řiley Mahan	0	2	0	0	0	0	0	0	1	
Brandon Martorano	0	2	0	0	0	0	2	0	0	
Shane Matheny	2	8	0	0	0	0	2	0	0	
Andy Thomas	1	1	0	0	0	0	0	1	0	
Simon Whiteman	0	2	0	0	0	0	1	0	0	
Carter Williams	0	2	0	0	0	0	0	0	0	٨

SPLIT STATISTICS

Split	GP/S	Rec	ERA	IP	K	BB	HR	WHIP	Split	BAA	WHIP	Κ	BB	HR	
Home Games	6/6	1-1	2.43	29.2	17	10	3	1.11	Scoring Position	.250	1.59	7	7	2	4/13
Away Games	5/5	2-0	2.49	25.1	23	8	2	1.18	Leading Off	.235	1.34	12	5	1	.,
Day Games	1/1	1-0	1.80	5.0	1	2	1	1.20	vs Right	.219	1.14	19	9	2	
Night Games	10/10	2-1	2.52	50.0	39	16	4	1.14	vs Left	.222	1.19	21	9	3	4/20
April	4/4	1-1	1.40	19.1	16	8	1	1.14							
May	5/5	2-0	1.40	25.2	19	7	3	1.05							4/27
June	2/2	0-0	7.20	10.0	5	3	1	1.40							4/21
Starter	11/11	3-1	2.45	55.0	40	18	5	1.15							

STATISTICS BY INNING

Split	1	2	3	4	5	6	7	8	9	5/10
R/ER	6/6	2/2	0/0	3/3	5/4	3/0				
ERA	4.91	1.64	0.00	2.45	3.72	0.00				5/16
WHIP	1.73	0.73	0.64	0.91	1.55	3.00				5/10
HR	3	0	0	1	0	1				

ADVANCED STATISTICS (PER FANGRAPHS)

BABIP	GB/FB	HR/FB	LD%	Pull%	Cent%	Oppo%	SwStr%	Pitches/IP	
.246	0.86	0.18	26.4%	44.8%	22.5%	32.7%	14.3%	16.1	5/27
	Sereen	Hieros			CAREER	Urene			6/2

	SEASON	I H IGHS		CAREER	MIGHS		-
Stat	Stat	Game	Dec/Res	Stat	Game	Dec/Res	
IP	6.0	5/16 v ALT	ND/W	6.0	5/16/23 v ALT	ND / W	6/8
Н	8	6/8 @ ERI	ND / W	8	6/8/23 @ ERI	ND/W	
R	6	6/8 @ ERI	ND / W	6	6/8/23 @ ERI	ND/W	
ER	6	6/8 @ ERI	ND / W	6	6/8/23 @ ERI	ND / W	
HR	1	6/8 @ ERI	ND / W	2	9/14/22 @ AKR	ND / W	
K	7	5/10 @ HBG	ND/L	8	8/26/22 v ALT	ND / W	D
BB	3	4/13 v AKR	L/L	4	9/7/22 v RIC	ND / L	Reli
Pitches	89	5/4 v ERI	ND / W	90	8/20/22 v SOM	W / W	
Strikes	56	6/8 @ ERI	ND / W	60	6/22/22 @ ERI	ND / L	

ACTIVE ROTATION

Pitcher	W	L	ERA	WHIP	G	GS	IP	ER	R	Κ	BB	HR	BAA	GIDP	HBP	WP	PO
Justin Armbruester	3	1	2.45	1.15	11	11	55.0	15	19	40	18	5	.221	5	2	2	1
Chayce McDermott	4	5	2.56	1.20	12	10	52.2	15	17	65	33	5	.164	4	1	3	1
Cade Povich	4	5	5.55	1.53	11	11	47.0	29	31	69	24	5	.262	3	2	1	2
Carlos Tavera	1	3	5.24	1.54	10	5	34.1	20	26	38	22	7	.233	1	2	7	1
Peter Van Loon	0	3	7.06	1.80	9	5	21.2	17	18	30	15	5	.286	1	2	0	0

QUALIFIED PITCHING LEADERS

Player	W	Player	L	Player	SV	Player	ERA	Player	IP	Starters	-	Relievers
Chayce McDermott	4	Chayce McDermott	5	Wandisson Charles	3	Justin Armbruester	2.45	Justin Armbruester	55.0	13-18	W-L	10-14
Cade Povich	4	Cade Povich	5	Connor Gillispie	2	Chayce McDermott	2.56	Chayce McDermott	52.2	3.70	ERA	5.04
Justin Armbruester	3	Carlos Tavera	3	Ofreidy Gomez	2	Garrett Stallings	4.15	Garrett Stallings	47.2	238.1	I IP	243.0
Garrett Stallings	3	Peter Van Loon	3	Nolan Hoffman	2	Cade Povich	5.55	Cade Povich	47.0	238.1 256 107	K BB	267 133
Wandisson Charles	2	Houston Roth	2	Jensen Elliott	1			Connor Gillispie	39.2	29	HR	40
Player	WHIP	Player	K	Player	BB	Player	HR	Player	Н	.218	BAA	.243
Justin Armbruester	1.15	Cade Povich	69	Chayce McDermott	33	Houston Roth	12	Cade Povich	48	1.25	WHIP	1.49
Garrett Stallings	1.17	Chayce McDermott	65	Carlos Tavera	26	Carlos Tavera	9	Justin Armbruester	45	.610	Strk%	.610
Chayce McDermott	1.20	Garrett Stallings	47	Cade Povich	24	Garrett Stallings	7	Garrett Stallings	43	0.78	GO/AO	1.11
Cade Povich	1.53	Carlos Tavera	43	Houston Roth	23	Justin Armbruester	5	Houston Roth	38	2.39	K/BB	2.01
		Houston Roth	41	Kade Strowd	19	Chayce McDermott	5	Carlos Tavera	35	7.21	H/9	8.44

STATISTICS WITH BOWIE ONLY

JUSTIN ARMBRUEST

DRAFT - 12TH ROUND 2021 (UNIV OF NEW MEXICO) QUICK HITS Made 12 starts with High-A Aberdeen before being promoted to Bowie on 6/21/22. Split starting and relief roles in Bowie 1 $2\;$ First minor league season was spent mostly as a reliever, all seven appearances with Low-A Delmarva were in relief Attended Division 3 Pacific Lutheran University for two years before transferring to New Mexico 3 Went 6-2 in 17 career starts at New Mexico with a 3.01 ERA along with 125 strikeouts and only 24 walks. 4 Younger brother Will also pitched at New Mexico, Sophomore reliever went 0-2 with a 10.09 ERA in 19 appearances in 2022, transferred to Arizona State ahead of 2023 5 4 SEAM (94-96) | CURVEBALL (78-82) | SLIDER (81-84) | CUTTER (87-90) ACTIVE SCORELESS STREAK LONGEST SCORELESS STREAK

11.0 5/21-5/27 8H, 5BB, 12K

R/R | 6'4" | 235 LBS | 10/21/1998

REER NOTES

W

Ŵ

WW

1.62 2.45

4th most strikeouts (126), 3rd most innings (117.0), and 2nd most starts (22) across the Orioles' system in 2022.

Named an Orioles Organization All-Star in 2022 after successful stints in High-A Aberdeen and Bowie. Pitched to a 3.69 ERA in 14 appearances/10 starts across 63.1 innings for the Baysox, including a 2.08 ERA in August with a .137 BAA. Named Moutain West Pitcher of the Year in 2021.

Nearly quit baseball before when only team offering him a roster spot out of high school was Division III Pacific Lutheran, "I honestly almost gave up baseball at the end of my high school career, I didn't really know if I loved it, but then I got that one opportunity ... and kind of found this new passion toward baseball."

NOTES BY OUTING

4/6

5/4

5/21

	Baysox Opening Day starter. Allowed two singles in the first inning, and was saved from allowing a run with an outfield assist. Allowed one base hit in every inning besides the third, but never worked with multiple runners on base.
3	Allowed first run of the season in the fourth inning after a double and a single. Walked the first two batters of the fifth inning and was lifted.
)	Allowed runners into scoring position in three different innings, but none reached third base. Mixed six flyouts and four groundouts.
7	Third pitch thrown was hit for a solo home run. Walked and hit a batter later in the frame, but did not see another runner in scoring position. Left game tied at one, bullpen allowed six runs.
	Allowed three consecutive batters to reach in the first inning, and again in the second. An error and a walk lead to another run in the fifth inning.
)	Allowed a solo home run to the third batter of the game. Only other runner to reach scoring position was a stolen base with two outs in the fifth.
6	Second pitch thrown went for a double, but faced the minimum over the next 17 batters. With two outs in the sixth, a double, error, and three-run home run cost him the shutout performance
1	Gave up a leadoff single, but stranded two runners in the first, followed by two perfect innings. Allowed a solo home run in the fourth, and had a runner thrown out at home in the fifth.
7	Only allowed five baserunners, and only allowed two in an inning once.
	Allowed a run three batters into the game on a single and double. Allowed a leadoff single in the second inning that scored on a wild pitch, but only other baserunner across five innings was an error.
	Gave up a two-rup home rup to the fourth batter of the game after Bowie had scored

Gave up a two-run home run to the fourth batter of the game after Bowie had scored twice in the top of the first. Allowed four-straight to reach safely in the fifth. Career highs in hits and earned runs.

Reliever Miscellaneous

Pitcher	1st Batter Faced/Retired (HR/K/BB)	C1/	SVO	Sv%	IR	IRS	%
		- 31	300	3170		ING	
Tyler Burch	13/8 (1 / 1 / 3)	0	0		4	2	50%
Wandisson Charles	11/10 (0 / 8 / 1)	2	2	100%	6	0	0%
Jensen Elliott	10/8 (Ò / 2 / 2)́	1	1	100%	7	0	0%
Connor Gillispie	11/7 (0 / 2 / 2)	2	2	100%	3	2	67%
Nolan Hoffman	12/6 (0 / 3 / 0)	2	2	100%	8	5	63%
Conner Loeprich	13/10 (0 / 4 / 3)	0	2	0%	7	3	43%
Xavier Moore	12/7 (Ò / 4 / 2)́	0	0		6	4	67%
Houston Roth	10/4 (1 / 1 / 1)	1	1	100%	0	0	
Garrett Stallings	11/9 (0 / 2 / 1)	0	0		0	0	
Kade Strowd	13/8 (2 / 2 / 2)	0	0		7	3	43%

SPLITS

PITCHING INFORMATION

TYLER BURCH

	La	ast Five G						1	Splits (V		
Date	Dec	IP(Pit)	R/ER		′ K/I		/S	Split	BAÁ	HR	K/BB
5-21 v ALT	Н	0.1(11)	0/0	0/0	1/		/0	Home		3	1.4
5-28 @ AKR	ND	0.2(5)	0/0	2/0	0/		/2	Away		0	3
6-1 v HBG	ND*	1.0(21)	0/0	1/0	1/	0 0	/0	VLHP		3	1.3
6-3 v HBG	ND	2.0(36)	0/0	0/0	2/		/0	VRHF		0	1.8
6-9 @ ERI	Н	1.2(45)	1/1	3/1	3/	2 0	/0	RISP	.118	0	3.5
_				С	areer S						
Yr	W-L	Sv/O/H	ERA	GP/S/F			BB	R/ER	H/HR	WHIP	HBP/WP
2019	4-1	1/1/1	1.51	12/4/2			1/6	8/6	29/2	0.98	1/1
2021	5-3	7/9/7	4.12	35/0/23	3 43	.2 64	/14	26/20	37/8	1.17	2/6
2022	0-5	2/4/1	5.40	33/0/12	2 45	.0 45	/17	33/27	45/10	1.38	3/4
2023	0-1	0/0/3	2.87	13/0/4	15	.2 16	/10	5/5	14/4	1.53	1/0
Career	9-10	10/14/12	3.73	93/4/41	1 140	0.0 159	9/47	72/58	125/24	1.23	7/11
					Highs	3					
	IP			R	ER	HR		K	BB	Pit	Stk
Season	2.0(2	2x) 3(1)	<) :	2(2x)	2(2x)	2(1x)	3	(2x)	2(2x)	45(1x)	25(1x)
Season	6-3	3 6-9) í	4-25	4-25	4-25		6-9 [°]	6-9	6-9	6-9
Career	5.0(1x) 5(1)	<) ·	4(2x)	4(1x)	2(2x)	6	(2x)	2(8x)	65(1x)	43(1x)
Career	8-24	-19 5-26-	<u>22</u> 6	6-2-22 6	5-2-22	4-25-23	8-2	29-19	6-9-23	7-31-19	7-31-19
		Scorele	ss Stre	eaks					Adv. S	Stats	
Active									GB/FB	LD%	HR/FB
Longest	12.	0	4/20-		8H, 8E	B, 11K	9	.2%	1.3	28.9%	0.3
					Quick I	Hit:					

R/R | 6'2" | 190 LBS | 9/2/1997

TRADE - 2021 (PHI)

Quick Htt: Opponents hit .388 against him with RISP in 2022. Finished final two months of the season with a 2.75 ERA in 16.1 IP but missed the last series of the 2022 season due to injury. Walked off in his first series against the Phillies' organization after being traded - Allowed a one-out two-RBI single in the 11th inning on 5/13, and a leadoff solo home run by Logan O'Hoppe in the seventh inning on 5/15 @ Reading. // In 2021, appeared for four different Minor League teams between two organizations. He made nine appearances with Bowle, three appearances with Aberdeen, eight appearances with Jersey Shore, (High-A, PHI) and 15 appearances with Clearwater (Low-A, PHI) // Traded to Baltimore on July 30, 2021, in exchange for SS Freddy Galvis. // In 2019, was the final pitcher for a combined no-hitter with the GCL Phillies West, throwing a perfect ninth inning to complete the 5-0 win against the GCL Phillies East, his own teammates. // Initially signed by the Phillies as a Non-Drafted Free Agent in 2019 out of Lewis-Clark State College in his home state of Idano.

WAND	DIS	SON	Cŀ	IAF	RLI	ES			1	R/R 6'4		9/7/1996 B FA - 2022
	La	st Five G	ames	(^GS /	*GF)					Splits (V	Vith BO	N)
Date	Dec	IP(Pit)	R/ER			K/BE	3 IR	/S	Split	BAÀ	HR	K/BB
5-27 @ AKR	ND*	0.2(10)	1/1	1/0)	0/1	0/	0	Home	.167	2	4.3
6-4 v HBG	ND	2.0(39)	3/3	3/2		2/1	0/		Away	.091	0	5
6-8 @ ERI	W*	2.0(21)	0/0	0/0)	3/0			VLHĚ		1	3
6-11 @ ERI	ND*	1.0(14)	0/0	0/0		2/0			VRHF		1	11
6-13 v RIC	Sv*	1.0(18)	0/0	0/0		4/0		0	RISF	.050	1	00
						er Sta						
Yr	W-L	Sv/O/H	ERA	GP/S		IP	K/E		R/EF		WHIP	HBP/WP
2015	1-5	0/0/0	4.12	12/1:		39.1			23/18		1.75	3/11
2016	5-1	2/4/1	7.12	14/0		36.2			31/29		1.96	1/19
2017	2-0	5/6/0	3.43	15/0		21.0			10/8	15/1	1.57	1/8
2018	0-0	0/1/2	4.91	12/1		11.0			7/6	6/1	2.27	1/4
2019	4-0	2/4/5	2.89	40/0		62.1			28/20		1.25	4/15
2022	2-0	0/1/4	11.43	30/0/		37.0			51/47		2.57	1/5
2023	2-1	3/3/0	2.51	12/0		14.1			5/4	7/2	0.84	2/2
Career	16-7	12/19/12	5.36	135/1		221.	2 283/	194	155/13	2 190/13	1.73	13/64
					ł	lighs						
	IP			R		R	HR		K	BB	Pit	Stk
Season	2.0(2			3(1x)	3(*		2(1x)		(1x)	1(5x)	39(1x)	24(1x)
0003011	6-8			6-4	6-		6-4		-13	6-4	6-4	6-4
Career	5.0(3			6(1x)	6(*		2(1x)		(4x)	6(1x)	50(1x)	31(1x)
	7-22-			21-22	4-21	1-22	6-4-23	8-2	28-16	7-14-16	5-9-19	6-23-16
		Scorele		eaks					-	Adv. S		
Active	4.0		6/8-			H, OBE			Str%	GB/FB	LD%	HR/FB
Longest	4.2		/26-5/		2	H, 3BE		19	9.2%	1.2	14.3%	0.2
Arsena	al:		n		Splitt	ter		Sink	er	SI	ider	

 Arsenal:
 4 Seam
 Splitter
 Sinker
 Slider

 Signed by the Orioles as an MiLB free agent on 12/19/22 after electing free agency from the Oakland Athletics organization on 11/10/22. // Highest ERA in the A's system with at least 30 innings last season. Oposing average was also second highest in the A's system with at least 30 innings last season. A Waked 18.8% of batters faced. // Had not pitched in MiLB in previous two seasons due to injury (2021) and the COVID cancelled season (2020). Threw 2.1 innings combined in the Dominican Winter League across those two seasons for foros del Este. // Split time eventy in 2019 between Advanced-A Stockton and Single-A Beloit, before being called up to Double-A Midland on 7/27/19, allowing just three earned runs in 14.1 innings. // Pitched 11 innings season. // Signed by the A's as an international free agent on 4/24/15, pitching his first professional season in the Dominican Summer League. Worked primarily as a starter in the DSL before transitioning to a relief role beginning in 2016.

IENCE				-					R,	/R 6'6"	231 LBS	4/8/1997
<u>JENSE</u>							[Draf	т - 19т	H ROUND 2	019 (Окь	анома St.
	La	st Five G	ames	(^GS / '	'GF)						Vith BOV	
Date	Dec	IP(Pit)	R/ER	H/H	RK	/BB	IR/		Split		HR	´K/BB
5-4 v ERI	ND	0.1(6)	0/0	0/0		1/0	1/0		Hom		0	3
5-6 v ERI	ND*	2.1(38)	0/0	1/0		1/1	1/0		Away		1	1
5-13 @ HBG	ND	2.0(35)	0/0	0/0) ()/2	0/0)	VLHF	P.125	0	1.3
6-6 @ ERI	ND*	1.0(21)	1/1	1/1		1/0	0/0)	vRHI	P.154	1	1.5
6-10 @ ERI	ND	0.1(2)	0/0	0/0) (0/0	2/0)	RISF	.273	0	0.5
_					Career		;					
Yr	W-L	Sv/O/H	ERA	GP/S	S/F	IP	K/B	В	R/EF	R H/HR	WHIP	HBP/WP
2019	0-0	0/0/2	1.40	10/7	/0 2	5.2	25/1	10	4/4	16/0	1.01	0/3
2021	4-2	0/1/0	4.65	22/6	/4 5	0.1	39/1	13	35/26	65/4	1.55	4/5
2022	7-3	2/7/6	4.26	36/0/		3.1	48/1	15	35/30	0 80/9	1.50	3/3
2023	0-1	1/1/0	0.66	10/0	/5 1	3.2	7/5	5	2/1	6/1	0.80	0/1
Career	11-6	3/9/8	3.59	78/13	/20 15	53.0	119/	43	76/6	1 167/14	1.37	7/12
					High	าร						
	IP	Н		R	ER	ł	HR		K	BB	Pit	Stk
Cassan	3.0(1	x) 2(1	x)	1(2x)	1(1x)	1	(1x)	2	(1x)	2(1x)	38(1x)	24(1x)
Season	4-2 ⁻	1´ 4-2	:1´	6-6´	6-6´	6	ŝ-6´	4	-21´	5-13	5-6	4-21
Career	5.0(1	x) 9(1	x) :	5(1x)	4(3x)	2	(1x)	6	(3x)	3(2x)	69(1x)	42(1x)
Career	9-1 4 -			-4-22	5-4-22	9-1	Ì8-22	4-1	5- 22	7-29-19	9-14-21	9-14-21
		Scorele	ss Stre	eaks						Adv.	Stats	
Active								Sw	Str%	GB/FB	LD%	HR/FB
Longest	10.2	2 4	/15-5/	13	4H, 4	BB,	5K	11	.3%	1.7	11.8%	0.1
4 Seam/9			nker/91		Chan	je/80)-83		Slider/			/86-88
Third-most appe Aberdeen. // Ma	earance ide four	s across O appearanc	rioles' s es with	ystem in the IronE	2022. // J Birds, goir	oined 1g 1-0	Bowie while a	on 5 allow	/4 after ing four	starting the earned run	season w s in 12 inr	ith High-A iings of

Inition appearances actors aspearances with the ironBirds going 1-0 while allowing four earned runs in 12 innings of work, while three earned runs were limited to just one outing. Also struck out 12 batters and walked one. // In 2021, made most of his appearances with Low-A Delmarva, but missed most of June with injury before a short rehab stim in the Florida Complex League. // With Delmarva in 2021, he went 4-1 with a 4.37 ERA, striking out 34 and only walking nine in 45.1 innings. // Spent four seasons pitching at Oklahoma State University but missed most recently played in the Toronto organization, appeared with New Hampshire in 2022. Had signed to play with Atlanta in 2023, but elected retirement.

CONNOR GILLISPIE

R/R | 5'11" | 185 LBS | 11/10/1997 DRAFT - 9TH ROUND 2019 (VCU)

	La	st Five G			*GF)					Splits (\	Vith BO	N)
Date	Dec	IP(Pit)	R/ER	` H/H	R K	BΒ	IR/	s	Spli		HR	K/BB
5-17 v ALT	ND	3.0(63)	6/3	6/0) 2	2/2	0/0)	Hom		2	2.5
5-23 @ AKR	Sv*	4.0(56)	0/0	2/0		5/1	0/0)	Awa		0	1.8
5-28 @ AKR	ND*	3.0(41)	0/0	2/0		2/1	0/0		VLH		2	3
6-2 v HBG	ND	4.0(57)	0/0	2/0		/2	0/0		vRH		0	1.7
6-8 @ ERI	ND	3.0(44)	2/2	3/0		/1	0/0)	RISE	<u>.214</u>	1	4
					Career							
Yr	W-L	Sv/O/H	ERA	GP/S		Р	K/B		R/EF			HBP/WP
2019	0-0	4/5/0	1.77	14/0/		0.1	21/		4/4	13/0	0.89	1/0
2021	4-8	2/3/1	4.97	21/12		9.2	78/2		46/4			2/4
2022	8-5	0/1/0	3.79	25/14		7.1	113/		47/4			8/6
2023	2-1	2/2/0	2.50	11/2		9.2	35/1		15/1		1.26	3/1
Career	14-14	8/11/1	3.80	71/28		7.0	247/	98	112/1	<u>)0 189/3</u>	5 1.21	14/11
					High							
	IP	H		R	ER		IR		K	BB	Pit	Stk
Season	4.0(6			6(1x)	4(1x)		2x)		1x)	2(6x)	67(1x)	42(1x)
Couson	6-2			5-17	4-26		-26		5-2	6-2	5-11	5-17
Career	6.0(5			7(2x)	7(1x)		2x)		2x)	6(1x)	91(1x)	58(1x)
Guicei	7-4-2			-20-21	6-20-21	6-2	9-22	<u>5-1</u>	9-22	5-31-22	7-4-22	6-29-22
		Scorele	ss Stre	eaks						Adv.		
Active									Str%	GB/FB	LD%	HR/FB
Longest	11.0) 5/23-	6/2	61	I, 4BB, 1			10	.6%	1.1	20.6%	0.1
					Quick	Hit:						

Sixth-most strikeouts and innings across the Orioles' system in 2022, along with the third-most wins. Held opponents to a .183 average with runners in scoring position. // Threw four, one-hit, shutout innings and picked up a save for Aberdeen in the South Atlantic League pitvision Series vs Broklyn. // Named South Atlantic League pitcher of the Week on May 15, after twirling six shutout innings with eight strikeouts against Hudson Valley. Part of a month where he pitched to a 1.64 ERA and held opponents to a .116 average. // Spent all three seasons in Aberdeen, but due to the reclassification of minor league baseball, advanced to High-A from Single-A short season in between 2019 and 2021. // Spent three seasons starting games for VCU. Was first-team all-conference as a senior, posting a 2.50 ERA through 20 starts and 86.1 innings. His 118 strikeouts in 2019 are fourth-most in program history.

OFRIE	DY	GO/	ИЕ	Ζ					R	?∕R 6′3		7/6/1995 B FA - 2022
	La	st Five G	ames	(^GS /	*GF)					Splits (V	Vith BO	N)
Date	Dec	IP(Pit)	R/ER	H/H	IR	K/BB	IR/	S	Split	BAÀ	HR	K/BB
5-26 @ MEM	ND	0.2(31)	2/0	1/)	1/3	0/0)	Awav	.143	0	00
5-31 v GWN	ND*	1.0(14)	1/1	1/	1	0/0	0/0)	vLHÝ	.333	0	0
6-2 v GWN	ND	1.1(56)	4/4	2/)	2/5	0/0)	VRHP	.000	0	00
6-7 @ ERI	Sv*	2.0(32)	0/0	1/)	1/0	0/0)	RISP	.000	0	00
6-9 @ ERI	Sv*	1.1(18)	0/0	0/0)	1/0	2/0)				
		. ,			Care	er Stat	s					
Yr	W-L	Sv/O/H	ERA	GP/S		IP	K/B		R/ER	H/HR	WHIP	HBP/WP
2013	3-0	0/0/1	2.35	10/0		23.0	17/1		13/6	15/0	1.26	6/6
2014	0-4	1/1/0	6.17	12/4		35.0	35/2		33/24	35/1	1.57	6/15
2015	0-4	2/2/0	3.04	14/1		50.1	42/1		22/17	44/1	1.21	11/9
2016	5-4	0/0/0	5.20	12/1		55.1	44/2		35/32	46/4	1.32	8/9
2017	7-12	1/4/0	5.18	28/2		137.1	108/		92/79	162/12		13/19
2018	6-10	1/1/0	3.40	27/2		135.0	104/		65/51	134/13		11/13
2019	7-11	0/1/0	4.33	28/2		129.0	119/		72/62	131/14		16/11
2021	5-3	2/3/2	5.01	31/5		50.1	59/3		28/28	34/3	1.31	8/11
2022	1-3	2/5/4	5.19	38/3		43.1	55/3		30/25	43/3	1.75	4/17
2023	0-0	2/2/1	5.00	7/0		9.0	6/1		7/5	6/1	1.89	1/1
Career	34-51	11/19/8	4.43	207/10)1/31	667.2	589/3	319	397/32	9 650/52	2 1.45	84/111
					H	lighs						
	IP	н		R	EF	٦	HR		K	BB	Pit	Stk
Season	2.0(2			4(1x)	4(1		1(1x)	2	(1x)	5(1x)	56(1x)	27(1x)
Season	6-7			6-2´	6-		5-31		5-2	6-2	6-2	6-2
Career	8.0(1		x)	8(2x)	8(2	x) 2	2(6x)	10)(1x)	6(1x)	102(1x)	67(1x)
Carcer	8-2-1			3-8-17	8-8-	<u>17 7</u>	-7-22	9-	<u>1-16 4</u>	-12-18	8-2-19	6-9-19
		Scorele		eaks						Adv. S		
Active	3.1		6/7-		11	H, 0BB,	2K			GB/FB	LD%	HR/FB
Longest								8	.6%	1.6	12.5%	0.1
Arsena	al:											

Arsenal: Began season in Triple-A Norfolk. Did not make first appearance of the season until 5/20, due to an injured list stint that began on 3/31. Walked 5 batters on 6/2 against Gwinnett – the second-highest total of his 11-year professional career. // Signed by Baltimore as a minor league free agent in December of 2022. Elected free agency in November of 2022 after spending season in the Philliles organization. // Began 2022 with Double-A Reading, making his Philles' system debut on 5/10 against the Baysox. In total, pitched five innings across three appearances gainst Bowie that week, picking up the win on 5/15. Pitched to a 1.35 EFA across 20 innings (14 appearances) for Reading, before being promoted to Triple-A Lehigh Valley on 6/25. Posted an 8.49 ERA in 23.1 innings with Lehigh Valley to close the season. Returned to Triges del Licey for a fourth campaign with the team in the Dominican Winter League (2021, 2019, 2018), tossing a scoreless 3.2 innings. Orginally signed with Philadelphia in April of 2022 as a minor league free agent after electing free agency from the White Sox or ganization in November of 2021. // Split 2021 season between Triple-A Charlotte (8.20 EFA in 18.2 innings) and Double-A Birmingham (3.13 ERA in 31.2 innings, including free starts). Toriginally signed by the White Sox as a minor league free agent in December of 2020. // Split 2021 season between Double-A Notthwest Arkanass (4.6 ERA in 115.1 IP) and Triple-A Omaha (6.75 ERA in 13.1 innings) after promotion to Triple-A on 8/10. Threw 135 innings for Advanced-A Wilmington (3.40 ERA) in 2018, after 137.1 innings for Full-A Lenkington (5.18 ERA) in 2017. Spent 2013-2016 in rookie-level Bul-with the first three seasons spent in the Dominican Summer League, before pitching for rookie-level Burlington in 2016. // Signed by the Royals as an international free agent out of the Dominican Republic in November of 2012.

PITCHING INFORMATION

NOLAN HOFFMAN

	La	ist Five G	ames (^GS / *	GF)						With BO	N)
Date	Dec	IP(Pit)	R/ER	H/HF	RK	/BB	IR/	S	Spli			K/BB
5-14 @ HBG	ND	1.0(31)	1/1	3/0	2	2/1	0/0)	Hom	e .219) 1	4.5
5-19 v ALT	ND	2.0(25)	0/0	0/0	5	5/0	0/0		Awa	y .500	0 (4
5-27 @ AKR	Н	0.2(8)	0/0	0/0	1	1/0	1/0		VLH	5 .370) 1	7
5-31 v HBG	ND	1.1(29)	0/0	1/0	(D/1	0/0)	vRH	P .310	0 (3
6-11 @ ERI	ND	0.2(12)	1/1	3/0	(0/0	2/2	2	RISE	P.481	1	4
_					Career							
Yr	W-L	Sv/O/H	ERA	GP/S		IP	K/B		R/EF			
2018	2-3	4/5/3	2.16	21/0/		5.0	23/		10/6			4/5
2019	0-1	4/4/0	1.08	9/0/7		3.1	7/4		2/1	4/0		0/0
2021	1-2	6/7/2	3.53	37/2/2		1.0	55/1		21/2			2/2
2022	2-2	0/2/1	3.62	20/0/		7.1	25/		15/1			3/1
2023	0-1	2/2/2	6.08	12/0/		3.1	13/		10/9			1/2
Career	5-9	16/20/8	3.38	99/2/		25.0	123/	38	58/4	7 111/4	1.19	10/10
					High							
	IP			R	ER		IR		<	BB	Pit	Stk
Season	2.0(2			3(1x)	3(1x)		1x)		1x)	1(3x)	31(1x)	20(1x)
0003011	5-1			4-21	4-21		-16		19	5-31	5-14	5-14
Career	3.0(1			6(1x)	5(1x)	1(4x)	5(2	2x)	2(7x)	41(1x)	29(1x)
	9-15-			-7-22	9-8-21	4-1	6-23	5-19	9-23	<u>9-16-22</u>	8-17-21	8-17-21
		Scorele	ss Stre	aks							Stats	
Active		. ,							Str%	GB/FB	LD%	HR/FB
Longest	4.0		5/19-5/3			1BB, 6			1%	2.2	25.6%	0.1
Arsena	al:	4 S	eam/8	8-90	Chang	ge/86	-88	S	lider/	75-77	Cutte	r/83-85

Arsenal: 4 Seam/88-90 Change/86-88 Slider//5-/7 Cutter/83-85 Assisted in the fifth nine-inning no-hitter in team history on 5/19. Fired a perfect 6th and 7th innings, while striking out five batters. // Has missed 191 games between two seasons of injury. // Pitched for Scottsdale in the 2022 Arizona Fail League. Allowed 5 ER in 12.1 IP, with 17 strikeouts compared to just 2 walks. // Missed 71 games on the Injured List stint that began on May 31st. Activated on 8/23, finishing the season with scoreless performances in 5 of his final 6 outings, despite allowing 6 runs (4 ER) in an inning to Richmond on 9/7. Did not throw more than 10 innings in a month (May) all season. // Selected as the first overall pick in the Minor League portion of the Rule 5 draft in December 2021. // In 2021, appeared in 13 games for High-A Everett, and 24 games for Low-A Modesto. // His 37 appearances were the sixth-most in the Seattle organization, while his 25 games finished were the most in the system. // Only made nine appearances in 2019 before being shut down at the end of April and requiring Tommy John surgery. // Initially drafted by Seattle in the 5th round of the 2018 draft out of Texas A&M.

CONNER I OFPRICH

R/R | 6'3" | 215 LBS | 9/13/1997

R/R | 6'4" | 190 LBS | 8/9/1997

MILB RULE 5 DRAFT - 1ST ROUND 2021 (SEA)

CONIN	LN	LUL									TRADE -	2020 (PIT)
	La	st Five G	ames	(^GS /	*GF)					Splits (\	Vith BOV	N)
Date	Dec	IP(Pit)	R/ER			<td>IR/</td> <td></td> <td>Split</td> <td>BAA</td> <td>HR</td> <td>K/BB</td>	IR/		Split	BAA	HR	K/BB
5-20 v ALT	ND*	1.1(30)	2/1	2/	1	3/1	0/0		Home		2	3.2
5-30 v HBG	ND	0.2(8)	0/0	0/0		0/0	1/0)	Away		0	1.3
6-3 v HBG	ND	2.0(43)	4/4	3/		1/0	2/0		vLHÞ	.143	1	1.6
6-6 @ ERI	ND	1.2(39)	2/2	1/0		2/2	0/0)	vRHP		1	2.6
6-11 @ ERI	ND	1.1(36)	2/2	2/0		1/1	0/0		RISP	.273	1	2
_					Career							
Yr	W-L	Sv/O/H	ERA	GP/S		IP	K/B	В	R/ER	H/HR	WHIP	HBP/WP
2018	1-4	7/7/1	2.83	22/0		28.2	31/1		12/9	18/1	1.12	1/2
2019	5-4	1/2/6	3.94	33/8		96.0	95/2	25	51/42	112/6		5/10
2021	2-5	0/0/0	5.63	14/1		56.0	57/1		35/35			1/9
2022	3-1	6/6/4	4.50	32/3		72.0	77/2		36/36			0/10
2023	0-1	0/2/0	4.96	13/0		16.1	21/1		14/9	16/2	1.59	2/3
Career	11-15	14/17/11	4.38	114/2	3/43 2	69.0	281/	92	148/13	1 280/30) 1.38	9/34
					Hig	hs						
	IP			R	ER		HR		K	BB	Pit	Stk
Season	2.0(3			4(1x)	4(1x)		(2x)		(2x)	2(2x)	43(1x)	30(1x)
Season	6-3			6-3	6-3		6-3		-20	6-6	6-3	6-3
Career	6.0(3		x)	7(1x)	7(1x)	3	(1x)	10	(1x)	4(1x)	91(1x)	62(1x)
Oarcor	8-27-			-16-21	7-16-2	1 4-	12-22	7-	<u>5-19</u> 8	3-28-21	<u>9-15-21</u>	8-27-19
		Scorele	ss Stre	eaks						Adv. S		
Active										GB/FB	LD%	HR/FB
Longest	4.2		4/27-5		2H,	3BB,	7K	9.	7%	0.7	25.0%	0.1
4 Seam/92-95 Change/85-87 Curve/80 Slider/80-83 Cutter/87										r/87-90		

4 Seam/92-95 Change/85-87 Curve/80 Silder/80-83 Cutter/87-90 Let the Bayex in save tast season with iterarking 6th in the Orioles' system. Also had the 4th-most strikeouts and provide the bayex in save tast season with iterarking 6th in the Orioles' system. Also had the 4th-most strikeouts and to baye the save against Harrisburg on 6/7. After pitching to a 10.61 ERA in April and May, revenued with a 1.71 ERA through the momth of August. Pitchead to a 0.90 ERA in 20 JP during day games, as opposed to a 5.88 ERA in 52 IP during night games. // In 2021, made 11 appearances for High-Aberdeen, and three for FOL Orioles. // Made six appearances (four starts) with the Mess Solar Sox in the Arzona Fall League to 2021, 2-1 / 8.38 ERA / 15 K / 16 BB / 19.1 IP // Traded to Battimore on September 20, 2020 from Pittsburgh in exchange for cash and International bonus pool capacity. // Tom meniscus in his left knee kept him from making his start in 2021 until late June // Return to High-A after recovering from his tom meniscus was tough, allowed 17 earned runs over eight innings, including five home runs. Allowed only 18 earned runs over his following 38 innings to complete the season. // After initially being drafted as a reliever, began the transition into more starting roles in May 2019. Made 33 appearances out of the bullgen before making his first career start. // Initially drafted in the 2011 more starts in 38 career gapearances. Played with 2021 NL Cy Young Award Winner Corbin Burnes during his freshman season at Saint appearances. Played with 2021 NL Cy Young Award Winner Corbin Burnes during his freshman season at Saint Mary's. -----

XAVIE	DA	100	DE	1				R	?∕R 6′2″	175 LBS	5 1/7/1999
NAVIE	КΛ	100	KE							TRADE -	2019 (TEX)
	La	st Five G	ames	(^GS / '	'GF)				Splits (V	Vith BOV	N)
Date	Dec	IP(Pit)	R/ER				r/s	Split		HR	K/BB
5-25 @ AKR	ND*	1.0(10)	0/0	0/0			/0	Hom		0	2
5-31 v HBG	ND*	1.0(14)	0/0	0/0			/0	Away		1	1
6-3 v HBG	ND*	2.0(42)	3/3	2/0			/0	VLHF		0	2
6-6 @ ERI	ND	1.1(15)	0/0	0/0			/0	VRH		1	1.2
6-11 @ ERI	ND	1.0(30)	0/0	0/0			/0	RISF	.300	1	0.8
					Career S		_				
Yr	W-L	Sv/O/H	ERA	GP/S			BB	R/EF			HBP/WP
2017	0-0	2/2/0	3.60	12/0			7/8	8/6	15/0	1.53	2/3
2018	0-1	0/1/0	5.30	13/0			/10	12/11		1.61	1/4
2019	2-1	0/0/0	5.59	9/4/			6/11	13/12		1.50	1/4
2021	2-4	0/0/3	5.97	21/3			/25	29/25		1.38	4/5
2022	2-4	10/10/1	1.36	30/0/			/15	11/5		1.00	2/8
2023	0-0	0/0/0	6.28	12/0			/15	10/10		1.88	1/4
Career	6-10	12/13/4	4.50	97/7/			5/84	83/69	9 110/12	2 1.41	11/28
	10			-	High	S		14		D'1	011
	IP			R	ER	HR	0	K	BB	Pit	Stk
Season	2.0(2			4(1x)	4(1x)	1(1x)		(4x)	3(3x)	42(1x)	26(1x)
	6-3			4-18	4-18	4-18		6-3	6-11	6-3	4-11
Career	4.0(4			5(3x)	5(2x)	3(1x)		(1x)	5(1x) 7-25-21	66(1x)	39(2x)
	5-20-			-20-21	7-20-21	7-20-2	1 5-	14-21		5-26-21	5-26-21
Active	2.1	Scorele	ss Stre 6/6-	aks	01 3	BB, 2K	C.	vStr%	Adv. S GB/FB	LD%	HR/FB
Longest	5.1		5/2-			BB, 7K		5.2%	1.2	16.1%	0.1
Arsen			Seam/9	3.05		e/80-83		Slider/8		10.170	0.1
Alsen	aı.	4 3	caill/9	0-30	Unang	C/UU-03		Judel/0	00-00		

Arsenal: 4 Seam/3-95 Change/80-83 ERA and BAA was lowest and 15 82 K/9 was highest through Orloies' system among players with at least 30 innings in 2022. Had the second-most saves across the Orloies' system. // Was a part of a combined no-hitter with Daniel Lloyd and Peter Van Loon on 61/8/2022 where he contributed a scoreless ninth inning. Did not allow an earned run in 16 of final 17 appearances (18.1 innings) in 2022, after recording two shutout innings and a save in postseason action for first-half champion High-A Aberdeen. Named SAL 2022 Postseason All-Star. // Began 2021 vitik Single-A Delmarva, posting a 2.89 ERA through 18.2 innings, before promotion to Aberdeen on 6/25/2021. Allowed GCL Orloles. // Acquired by the Orloles in March of 2019 from the Minnesota Twins for international signing bonus slot money. Never appeared for Twins organization but pitched in 25 games in the Texas Rangers organization across the Arizona Complex League and Single-A short season Spokane after being selected by Texas in the 16th round in the 2017 draft.

HOUSTON ROTH

R/R | 6'3" | 220 LBS | 3/9/1998 DRAFT - 29TH ROUND 2019 (MISSISSIPPI)

				-									
	La	st Five G	ames	(^GS / 3	*GF)							ith BOV	
Date	Dec	IP(Pit)	R/ER	` H/H		K/BB	IR/		Spli			HR	K/BB
5-20 v ALT	L^	4.0(75)	4/4	5/2	2	6/3	0/0)	Hom	e .25	59	5	1.7
5-26 @ AKR		4.0(69)	2/2	4/1		7/2	0/0)	Awa	y .25	50	7	1.8
6-1 v HBG	ND^	4.0(81)	2/2	4/0)	4/2	0/0		VLHI	Р27	76	6	1.3
6-7 @ ERI	W	3.0(63)	4/4	5/3	3	3/1	0/0)	vRH	P .23	33	6	2.3
6-13 v RIC	W	3.0(66)	1/1	3/0)	3/4	0/0)	RIS	P.11	14	3	2
					Caree	er Stat	ts						
Yr	W-L	Sv/O/H	ERA	GP/S	S/F	IP	K/B	В	R/EF	R H/F	IR	WHIP	HBP/WP
2019	4-0	0/0/1	1.42	10/4	/0	31.2	39/1	13	5/5	19	/1	1.01	0/0
2021	8-4	2/2/0	4.54	23/10)/5	81.1	77/3	31	48/4	1 69	/8	1.23	4/7
2022	10-5	0/0/0	4.49	26/16	6/1	100.1	108/	42	53/5	0 93/	10	1.35	4/5
2023	2-2	1/1/1	6.13	11/4	/1	39.2	41/2	23	27/2	7 38/	12	1.54	3/2
Career	24-11	3/3/2	4.38	70/34	4/7	253.0	265/	109	133/1	23 219	/31	1.30	11/14
					Hi	ghs							
	IP	Н		R	ER	Ŭ	HR		K	BB		Pit	Stk
Saaaan	4.0(7	x) 5(2	x) 4	4(3x)	4(3x	() (i	3(1x)	7((1x)	4(1x)		81(1x)	47(1x)
Season	6-1	6-7	7	6-7´	6-7		6-7´	5	-26	6-13		6-1	6-1
Coroor	5.2(1			6(4x)	6(4)	() (i	3(1x)	8	(1x)	4(3x)		86(1x)	54(1x)
Career	5-11-			21-22	6-21-	<u> 22 6</u>	5-7-23	6-1	5-22	<u>6-13-2</u>		<u>5-17-22</u>	5-17-22
		Scorele	ss Stre	aks						Ad	v. St	tats	
Active									Str%	GB/FE		LD%	HR/FB
Longest								13	.3%	1.0		13.9%	0.3
4 Seam/9	90-93	Cha	ange/7	8-81	Cu	rve/70)-73		Slider/	80-82		Cutter	/83-86
Season Career Active Longest	IP 4.0(7 6-1 5.2(1 5-11-	H (x) 5(2 6-7 (x) 7(2 22 5-22 Scorele	x) 4 7 x) (- <u>22 6-</u> ss Stre	R 4(3x) 6-7 6(4x) 21-22 eaks	Hi ER 4(3x 6-7 6(4x 6-21-	ghs () : 22 6	HR 3(1x) 6-7 3(1x) 5-7-23	7(5 8(6-1 Sw 13	K (1x) -26 (1x) 5-22 Str% 5.3%	BB 4(1x) 6-13 4(3x) <u>6-13-2</u> Adr GB/FE 1.0	3 5 v. Si	Pit 81(1x) 6-1 86(1x) 5-17-22 tats LD% 13.9%	Stk 47(1x) 6-1 54(1x) 5-17-22 HR/FB 0.3

A Searn's0-s3 Centerford and the search of t

GARRETT STALLINGS

R/R | 6'2" | 200 LBS | 8/8/1997 TRADE - 2020 (LAA)

U ANNI		51								IRADE - 2	2020 (LAA)
	La	st Five G	ames	(^GS / 3	*GF)				Splits (With BOV	(V)
Date	Dec	IP(Pit)	R/ER	` H/H	R′K/I		R/S	Spli			K/BB
5-18 v ALT	ND*	5.0(91)	4/4	6/1			0/0	Hom			5.4
5-24 @ AKR	W^	5.0(71)	0/0	5/0			0/0	Awa			2.5
5-30 v HBG	W*	5.0(59)	0/0	1/0			0/0	VLH			4.8
6-4 v HBG	ND^	4.0(77)	3/3	5/1			0/0	vRH			2.8
6-10 @ ERI	W*	5.0(73)	0/0	2/0) 4/	4	0/0	RISI	P .313	2	3
					Career S						
Yr	W-L	Sv/O/H	ERA	GP/S			/BB	R/EI			HBP/WP
2021	10-6	0/1/0	4.67	23/19			6/20	59/5			3/2
2022	6-10	0/0/0	6.28	26/22			24/29	90/8			3/7
2023	3-2	0/0/0	4.15	11/6			7/13	22/2			0/4
Career	19-18	0/1/0	5.28	60/47	7/8 27:	2.2 26	67/62	171/1	60 294/5	3 1.31	6/13
					High						
	IP	Н		R	ER	HR		K	BB	Pit	Stk
Season	6.0(1			6(1x)	6(1x)	2(1x)		3(1x)	4(1x)	91(1x)	58(1x)
Season	4-16			5-6	5-6	4-23		5-18	6-10	5-18	5-18
Career	7.0(2			l0(1x)	10(1x)	3(4x)		0(1x)	4(3x)	98(1x)	66(1x)
Career	9-16-			<u>-26-22</u>	6-26-22	6-26-2	2 7	-2-22	6-10-23	9-16-22	9-16-22
		Scorele	ss Stre	eaks					Adv.		
Active								vStr%	GB/FB	LD%	HR/FB
Longest	14.0) <u>5/18-</u>	-6/4	61	I, 2BB, 1	<u>3K</u>	1	3.2%	1.4	23.1%	0.2
					Quick I	Hit:					

Quick Hit: Set a franchise record in 2022 for most home runs allowed (27). // Record the fifth-most strikeouts and the second-most starts in the Oriole' system in 2022, all while throwing the second-most innings and giving up the most hits. Also gave up the second-highest batting average and slugging percentage amongst Baysox arms with at least 30 innings. I/ Stats told the story of a very mixed bag in 2022. Was part of the 11th no-hitter in Baysox franchise history on 5/8 against Harrisburg, alongside Morgan McSweeney – pitched six of the seven innings in what was the front end of a doubleheader, allowing just two walks. Shifted to the bullpen in July from the rotation after allowing 43 runs in 17 innings from 5/27-6/26. Proceed to win Orioles Minor League Pitcher of the Month in July, pitching to a 1.46 ERA in 5 appearances (1 start), which included a career-high 10 strikeouts in 4 unings against Richmond on 7/2. // Held right-handed hitters to a .236 average, as opposed to a .345 average for right-handers. Held opponents to a .176 average in 19 innings as a reliever. // Began 2021 season in High-A Aberdeen with a 4.39 ERA in 80 innings before being promoted to Bowie on 8/17. // Traded to the Orioles in December of 2020 in the Jose Iglesias deal alongside fellow Baysox arm Jaen Pinto. // Never made an appearance for the Angels' organization after being draft but was taken earlier by the Angels. // Throw two complete game shutouts in his junior season at Tennessee. He earmed two SEC Pitcher of the Week awards, and was also named to the 2019 SEC All-Defensive team

KADE	ST	ROV	VD				,				9/17/1997 T Virginia)
	-	st Five G		(^GS /)	*GF)		-			Nith BO	
Date	Dec	IP(Pit)	R/ER	H/H		BB IR	/S	Spli			K/BB
5-25 @ AKR	ND	1.1(41)	2/2	4/1	1 2	/1 0	0	Hom		2	1.2
6-2 v HBG	W*	1.0(17)	0/0	0/0) 2	/1 0	0	Awa	y .184	1	0.8
6-4 v HBG	ND	1.1(27)	3/3	2/0) 1	/1 0	0	VLH		2	0.8
6-9 @ ERI	W	2.0(30)	0/0	2/0) 2	/1 0	0	VRH	P.244	1	1.5
6-13 v RIC	Н	2.0(39)	0/0	1/0) 4	2 0	0	RISE	P .265	1	1.5
					Career S	Stats					
Yr	W-L	Sv/O/H	ERA	GP/S	S/F II	P K/	BB	R/EF	R H/HR	WHIP	HBP/WP
2019	2-0	3/3/1	0.00	13/1/			9/7	1/0		1.06	0/3
2021	0-3	1/3/4	8.05	21/1			/15	34/34		1.63	2/6
2022	2-1	1/1/2	1.06	13/1			/6	6/2		0.94	1/1
2023	2-1	0/0/2	7.29	14/0			/19	23/1		1.95	1/1
Career	6-5	5/7/9	5.13	61/3/			3/47	64/5	<u>3 90/11</u>	1.47	4/11
					High						
	IP	Н		R	ER	HR		K	BB	Pit	Stk
Season	3.0(1			5(2x)	5(2x)	1(3x)		(2x)	2(5x)	42(1x)	25(1x)
ocason	4-18			5-18	5-18	5-25		-13	6-13	5-6	5-25
Career	3.0(3			6(1x)	6(1x)	2(1x)		(1x)	3(3x)	57(1x)	41(1x)
Guicol	4-18-			16-21	7-16-21	5-18-21	7-	16-21	4-15-22	7-16-21	7-16-21
		Scorele		eaks					Adv.		
Active	4.0		6/9-			BB, 6K		/Str%	GB/FB	LD%	HR/FB
Longest	5.0		/13-4/			BB, 2K	9	.2%	2.0	16.4%	0.2
Arsena	al:		4 Sear	n	Cha	ange		Cur	ve	SI	ider

Arisettati. 4 Seatifi Charge Curve Silder 2023 Spring Training NR-Allowed an earned run with four walks and two strikeouts in two-thrides of an inning against Detroit on 226. // Limited to 17 regular season innings in 2022 due to injury. Placed on the IL on 5/21 after eight innings and just one earned run allowed to start the season for High-A Aberdeen. Sent on a rehab assignment on 8/12 to the FCL Onoles, before being sent back to Aberdeen four days later. Pitched 11 innings to close out the season for the fronBirds, including four innings of postseason action, which ended with him allowing three earned runs in the seventh inning of game three in the South Atlantic League Championship Series – a game the ironBirds would lose 4-0. // Saw 2021 season end in late August, also due to injury in Aberdeen. His ERA and BAA were both a team worst for any pitcher with at least 20 innings. // Pitched for the IronBirds in 2019 as the A-SS affiliate for the Orioles in 2019. // Bayed three seasons for West Virginia – two as a full-time starter. His 36 career starts are eighth in school history.

BATTING INFORMATION

QUALIFIED BATTING LEADERS

Player	AVG	Player	HR	Player	RBI	Player	SB	Player	OPS
Cesar Prieto	.360	Heston Kjerstad	11	Coby Mayo	29	Billy Čook	7	Heston Kjerstad	.959
Heston Kjerstad	.310	Coby Mayo	8	Cesar Prieto	28	Donta' Williams	7	Coby Mayo	.936
Coby Mayo	.284	Zach Watson	6	John Rhodes	27	Zach Watson	6	Cesar Prieto	.885
John Rhodes	.255	Billy Cook	5	Billy Cook	25	Cesar Prieto	5	John Rhodes	.775
Billy Cook	.225	Cesar Prieto	4	Heston Kjerstad	23	John Rhodes	5	Billy Cook	.683
Player	2B	Player	3B	Player	XBH	Player	K	Player	BB
Coby Mayo	20	Heston Kjerstad	3	Coby Mayo	30	Coby Mayo	63	Coby Mayo	35
Cesar Prieto	11	Coby Mayo	2	Heston Kjerstad	24	John Rhodes	54	Donta' Williams	23
Billy Cook	10	John Rhodes	2	Billy Cook	16	Billy Cook	52	John Rhodes	22
Heston Kjerstad	10	Billy Cook	1	Cesar Prieto	16	Donta' Williams	49	Billy Cook	17
John Rhodes	10	Cesar Prieto	1	John Rhodes	16	Anthony Servideo	45	Heston Kjerstad	15

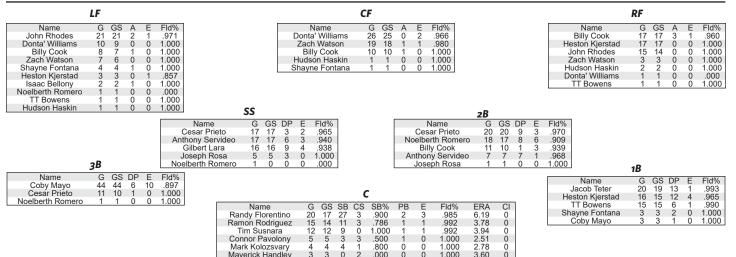
Player	GP	H-AB	HR	RBI	R	K/BB	SB-CS	LOE
TT Bowens	1	0-4	0	0	0	3/0	0-0	3
Billy Cook	1	2-4	1	2	1	0/0	0-0	1
Shayne Fontana	1	1-3	0	0	1	1/1	1-0	2
Coby Mayo	1	2-4	0	3	0	2/1	0-0	2 2 2 3
Cesar Prieto	1	1-4	0	0	0	2/0	0-0	2
John Rhodes	1	0-3	0	0	1	1/1	0-0	3
Ramon Rodriguez	1	1-3	0	0	1	0/1	0-0	1
Joseph Rosa	1	0-4	0	0	1	3/1	0-0	2
Zach Watson	1	1-3	0	2	2	0/1	1-0	1

GAMES BY LINEUP POSITION (OPS)

MULTI-HIT G	MULTI-RBI G	Home Run Tracker

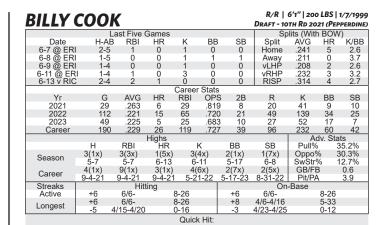
Player	1st	2nd	3rd	4th	5th	6th	7th	8th	9th	2	3	4+	Tot	2	3	4+	Tot	Solo	2R	3R	GS	Tot	GA Tie	e Last
Isaac Bellony						2 (.661)	1 (1.000)			2			2				0					0		
TT Bowens				3 (.595)	5 (.616)	3 (1.288)	6 (1.147)	2 (.900)	1 (.000)	2	2		4	1	1		2	2	1			3	1	5/27 @ AKR
Billy Cook	6 (.507)			4 (.732)	4 (.435)	11 (.811)	13 (.738)	5 (.600)	4 (.321)	7	1		8	3	4		7		4	1		5	2 1	6/13 v RIC
Randy Florentino					1 (.000)	1 (1.000)	2 (.167)	6 (.581)	11 (.188)		1		1				0					0		
Shayne Fontana				2 (1.143)	7 (.758)		2 (.873)	1 (1.000)		5			5		3		3	1	1			2	1	6/10 @ ERI
Maverick Handley						2 (.425)	1 (1.666)		1 (1.250)	1			1	1			1		1			1	1	6/6 @ ERI
Hudson Haskin			3 (.398)	2 (1.223)						1	1		2	1			1					0		
Heston Kjerstad	22 (.853)	17 (1.116)								12	4		16	3	1		4	11				11	4 1	6/2 v HBG
Mark Kolozsvary			1 (.750)	1 (.500)	3 (.705)								0	1			1		1			1	1	5/16 v ALT
Gilbert Lara					1 (1.750)	1 (.000)	4 (.867)	2 (.250)	8 (.452)	4	1		5	2	1		3			1		1	1	5/7 v ERI
Coby Mayo	1 (.400)	37 (.937)	14 (.952)	1 (.200)						12	6		18	3	3	1	7	5	3			8	3	6/8 @ ERI
Connor Pavolony								4 (.250)	1 (.000)				0				0					0		-
Erison Placencia								1 (.500)	1 (.333)				0				0					0		
Cesar Prieto	14 (.763)	2 (.429)	24 (.983)	11 (.899)				1 (1.000)		12	7	2	21	2	2	2	6	2	1		1	4	2	5/18 v ALT
John Rhodes			4 (.635)	17 (.984)	18 (.606)	3 (.899)				7	3		10	6	1		7	1	3			4	2 1	6/8 @ ERI
Ramon Rodriguez			1 (2.083)	1 (2.333)	3 (.091)		4 (.393)	5 (.801)	2 (1.000)	2	1		3				0					0		-
Noelberth Romero				1 (.000)			3 (.350)	2 (.286)	14 (.439)	1			1				0	1				1		5/13 @ HBG
Joseph Rosa	6 (1.054)									1	1		2		1		1	1	1			2	1	6/8 @ ERI
Anthony Servideo						1 (.000)	4 (.364)	8 (.787)	11 (.329)	5			5	1			1					0		-
Tim Šusnara							1 (.000)	7 (.390)	4 (.857)	1			1	1			1	1				1		6/3 v HBG
Jacob Teter				1 (1.000)		3 (.666)	9 (.268)	9 (.531)	1 (.500)	3			3				0					0		
Zach Watson	5 (.768)		1 (.250)	10 (.696)	5 (1.034)	8 (.283)	2 (1.786)	2 (.334)	1 (1.250)	8			8	3	3	1	7	2	4			6	2	6/9 @ ERI
Donta' Williams	1 (.000)		. ,	3 (1.042)	9`(.702)	21 (.587)	4`(.795)́	3 (.523)	. ,	2	2		4	1	3	1	5		1	1		2	1	5/28 @ AKR
Team Totals										88	30	2	120	29	23	5	57	27	21	3	1	52	21 4	

FIELDING STATISTICS



TT BO	1 <i>1/E</i> N	IC						4" 235 L		
IIDU	VVEN	13				NDFA -	2020 (CEN1			
		Last Five (lits (With		
Date	H-A		HR	K	BB	SB	Split	AVG	HR	K/BB
6-6 @ ERI			0	1	2	0	Home	.316	1	3
6-7 @ ERI	1-3		0	2	1	0	Away	.212	2	1.7
6-10 @ ER	1-3	0	0	1	1	0	VLHP	.200	1	3
6-11 @ ER			0	2	1	0	VRHP	.304	2	1.7
6-13 v RIC	; 0-4	0	0	3	0	0	RISP	.167	0	3
			(Stats					
Yr	G	AVG	HR	RBI	OPS	S 2B	R	K	BB	SB
2021	93	.244	18	55	.781	17	61	114	34	4
2022	106	.248	7	45	.768	3 20	51	126	66	3
2023	26	.253	4	9	.833	8 8	15	32	12	0
Career	225	.247	29	109	.782	2 45	127	272	112	7
			Highs						v. Sta	
	н	RBI	ЪНК		<	BB	SB	Pull%		3.6%
Season	3(2x)	3(2x)	1(4x)		1x)	2(2x)	0(26x)	Oppo%		30.9%
Jeason	5-23	5-18	5-27	6-	13	6-6	6-13	SwStr%	61	7.7%
Career	4(2x)	4(1x)	1(29x)	4(3	3x)	3(3x)	2(1x)	GB/FB		1.3
Gareer	4-8-22	6-25-21	5-27-23	5-19	9-22	7-24-22	8-4-21	Pit/PA		3.8
Streaks		Hitt	ing					-Base		
Active	-2	6/11-	Ŭ ()-7		-1	6/13-		0-4	
Longest	+6	5/16-5/23	11	-21		+8	5/16-5/25		12-28	
Longest	-2	6/1-6/3	()-4		-1	6/1		0-1	
				Quick	Hit:					

Quick Hit: Began the season on the Bowie Injured List, and made his season debut with High-AAberdeen on a rehab assignment, going 3-for-16 at the plate with a home run and three RBI. // Entered 2023 with a career .325 average against left-handed pitching. // Had the third-most triples and fourth-most strikeouts across the Orioles system in 2022. // Went 4-for-8 with a home run and four runs batted in last postseason after winning the first-half tille with High-AAberdeen. // Began 2021 season in Single-A Delmarva, where he slashed .237/.320/.466 in 64 games, with 1 home runs and 46 runs batted in. Made debut for Aberdeen on August 7, before returning to Delmarva for a week, then joining Aberdeen for the remainder of the season on August 7, before returning to and slashed .259/.325/.446 with five home runs and ine runs batted in for the IronBirds. // Signed for Orioles as an undrafted free agent after the shortened draft in 2020. // Worked out with current Orioles hitting coach and former minor league hitting coach Ryan Fuller in months leading up to his draft selection. //Played collegiately as Central Connecticut State, where he was part of two conference championship teams, coming back from ACL tears in both leag/ 1 Name dop por prospect in the New England Collegiate Baseball League in 2019, where he set a league record with 53 runs batted in, and led the league with 16 home runs.



Quick Hit: Finished with the second-most triples, fourth-most stolen bases, and sixth most strikeouts across the Orioles' system in 2022, Also finished with the seventh-most extra-base hits, eighth-most home runs and RBI, and ninthmost doubles, all with the seventh-most games played across the system. // Had best month of the season in August, where he hit .305 with five home runs, 21 RBI, seven stolen bases, and a .977 OPS. // Hit .263 (5-for-19) with a double, four RBI and three stolen bases in postseason action with High-A Aberdeen. // Began 2021 season with seven games in the Florida Complex League before being promoted to Single-A Delmarva on August 17. Batted .258 for the Shorebirds across 22 games with six home runs, 25 RBI and seven steals. Had a historic three home run, nine RBI performance, which included two grand slams, for the Shorebirds on September 4, 2021, against the Carolina Mudcats. // Regular starter all four years at Pepperdine, where he finished ninth in program history with 26 home runs, including a conference-leading 17 as a senior in 2021. Had a three-home run performance on May 22 against BYU.

BOWIE BAYSOX GAME NOTES

BATTING INFORMATION

SHAYNE FONTANA

DRAFT - 23RD ROOND 2019 (LTNN ONIVERSITY											
		Last Five	Games				Sp	lits (Wit	h BOW	/)	
Date	H-A		HR	K	BB	SB	Split	AVG	HR	K/BB	
6-7 @ ER	1 2-5	5 3	0	0	0	0	Home	.250	0	0.2	
6-8 @ ER	I 1-5		0	0	1	1	Away	.300	2	3	
6-9 @ ER	I 2-4		1	1	0	0	VLHP	.313	1	2.5	
6-10 @ ER			1	1	0	1	VRHP	.267	1	0.5	
6-13 v RIC	2 1-3	0	0	1	1	1	RISP	.333	0	0.7	
					r Stats						
Yr	G	AVG	HR	RBI	OPS		R	K	BB	SB	
2019	51	.275	2	19	.780		34	33	21	15	
2021	96		8	37	.717		54	99	53	6 5	
2022	72		10	39	.783		42	81	39		
2023	45		4	26	.800		23	32	21	12	
Career	264	1.249	24	121	.761	1 38	153	245	134	38	
			Highs						dv. Sta		
	Н	RBI	HR		K	BB	SB	Pull%		7.9%	
Season	2(11x)	3(6x)	1(4x)		(5x)	2(2x)	2(1x)	Oppo		24.8%	
Season	6-10	6-10	6-10		5-4	6-1	5-9	SwStr		8.0%	
Career	4(1x)	5(1x)	2(1x)		12x)	3(3x)	2(4x)	GB/FI		1.2	
-	6-6-21	7-2-22	7-2-22	7-2	24-22	4-27-22	5-9-23	Pit/P/	۹	3.8	
Streaks			tting					-Base			
Active	+5	6/7-		3-22		+6	6/6-		8-26		
Longest	+5	6/7-		3-22		+6	6/6-		8-26		
Longest	-3	4/13-6/6)-10		-1	4/15		0-3		
				Quic	k Hit:						

Quick Hit: Made 2023 season debut on 4/1 for Triple-A Norolok before joining Bowie. // Played for RA12 in the 2022-23 Puerto Rican Winter League. Hit .222 in 18 games. // Played between four different levele in 2022, starting in Bowie for the first two months of the season, where he hit .294 with four home runs. before missing 45 games on the IL after fracturing his wrist making a leaping catch in center field. Had a successful rehab stint from late june to early July between the FCL Oricles and High-Aberdeen, then rejoined Bowie for 14 games before being promoted to Norok at the beginning of August, Returned to the injured list on 8/30 through the remainder of the season for the Tdes. // 6 triples in 2021 were tied for the most in the Oricles organization. Began 2021 with 76 games in Aberdeen before promotion to Bowie on 8/10. Hit just. 156 in 20 games for the Baysox, but three of his nine hits were homer runs. // Bopted an .857 OPS in home games, but just a. 582 mark in road games. // Played 17 games for Low-A Delmarva in 2019, as well as 19 games for Short-Season Aberdeen, and 15 games for the GCL Orioles. // Began collegiate career at Kean University as a freshman, before joining County College of Morris his sophomore year, and spending his final two years at Lynn University. **Part Larder**

MAVERICK HANDLEY

R/R | 5'10" | 210 LBS | 3/10/1998 DRAFT - 6TH RD 2019 (STANFORD)

L/L | 6'1 | 195 LBS | 6/21/1997

DRAFT - 23RD ROUND 2019 (LYNN UNIVERSITY)

	L	ast Five	Games			Splits (With BOW)						
Date	H-AB	RBI	HR	K	BB	SB	Split	AVG	HR	K/BB		
5-18 v SYF		1	0	0	0	0	Away	.267	1	4		
6-6 @ ERI		2	1	1	0	0	vLHP	.375	1	00		
6-8 @ ERI	I 0-4	0	0	3	2	0	VRHP	.143	0	2		
6-10 @ ER		1	0	2	0	1	RISP	.250	0	3		
6-11 @ ER	1-4	0	0	2	0	0						
_					r Stats							
Yr	G	AVG	HR	RBI	OPS		R	K	BB	SB		
2019	41	.202	0	4	.535		20	47	11	2		
2021	60	.201	5	39	.653		24	71	27	12		
2022	78	.236	11	45	.769		43	64	36	6		
2023	26	.238	1	9	.700		13	31	16	4		
Career	205	.220	17	97	.685	29	100	213	90	24		
			Highs						v. Sta			
	Н	RBI	HR		K	BB	SB	Pull%		52.8%		
Season	4(1x)	3(1x)	1(1x)		1x)	3(1x)	1(4x)	Oppo%		32.1%		
Jeason	4-8	4-8	6-6		-13	4-2	6-10	SwStr%		11.4%		
Career	4(2x)	4(2x)	1(17x)		1x)	3(3x)	2(3x)	GB/FB		1.4		
	4-8-23	8-3-21	6-6-23	5-1	3-23	4-2-23	6-6-21	Pit/PA		4		
Streaks			ting					-Base				
Active	+2	6/10-		3-8		+4	6/6-		4-15			
Longest	+2	6/10-		3-8								
209001	-1	6/8		0-4								

Quick Hit:

Quick Hit: Began 2023 season in Triple-A Norfolk. Matched a career best with four hits, including a pair of doubles, on 4/8 vs Gwinnett. // 4-for-15 with an RBI for the Orioles in 2023 Spring Training action. // HR and RBI were both second-most by a catcher in the Orioles' organization, and 5th-best on the Baysox in 2022. Bounced back from a 3-for-31 start to the season in April, by hitting. 300 across May and June with a 408 OBF. First hit of the season was a two-run home run on 4/19 v AKR, part of an eight-run first inning for Bowie. Had a short IL sith from 8/24-9/2. // 2023 and 2022 NRI. // Spent 2021 splitting the catching duties at High-A Aberdeen, never playing more than 17 games in a single month. Had a tough June, hitting only. 158 with a .566 OPS and nine RBI, but followed with a July where he hit .314 with an .899 OPS and 14 RBI. // Pac-12 Co-Defensive Player of the Year at Stanford in his final season (2019), alongside former Baysox catcher and current Orioles catcher Adley Rutschman. In 2019, only conceded 3 PB in 59 games, while throwing out 13/20 attempted seasis. // College teammates with former Baysox infielder Andrew Daschbach, along with former Baysox OF and current Orioles of Kyle Stowers. They are the first trio of Orioles draft picks to be from the same class and the same school since 2010. Also played with Stowers on the Falmouth Commodores in the Cape Cod collegiate summer league in 2018 and with Daschbach on the PUF Caps in the Golden State Collegiate league during the summer league in 2018 and with Daschbach on the Falmouth Commodores in the Cape Cod collegiate summer league in 2018 and with Daschbach on the PUF Caps in the Golden State Collegiate league during the summer of 2016.

COBY	лл лу	2					R/R 6'	5" 215 L	BS 12/	/10/2001
LUDI	IVIAT	U		Dra	FT - 4T	н RD 2020	(MARJORY	STONEMA	AN DOU	GLAS HS)
		Last Five	Games				Sp	lits (With	n BOW)
Date	H-Al	3 RBI	HR	K	BB	SB	Split	AÙG	HR	K/BB
6-7 @ ER			0	2	1	0	Home	.286	1	2.2
6-8 @ ER		1	1	3	1	0	Away	.283	7	1.5
6-10 @ ER			0	2	2	0	VLHP	.220	3	2.3
6-11 @ ER			0	0	0	0	VRHP	.312	5	1.6
6-13 v RIC	2-4	3	0	2	1	0	RISP	.333	0	1.6
					r Stats					
Yr	G	AVG		RBI	OPS		R	K	BB	SB
2021	53	.319	9	41	.981		46	40	29	11
2022	104	.247	19	69	.782	2 20	72	114	40	5
2023	54	.284	8	29	.936	6 20	30	63	35	0
Career	211	.274	36	139	.870) 54	148	217	104	16
			Highs						dv. Sta	ts
	н	RBI	THR		K	BB	SB	Pull%	5 4	8.5%
Season	3(2x)	4(1x)	1(8x)		5x)	2(9x)	0(54x)	Oppo		6.9%
Jeason	5-24	5-24	6-8		-8	6-10	6-13	SwStr		0.6%
Career	3(10x)	6(1x)	2(3x)		2x)	3(2x)	2(2x)	GB/FI		1
	5-24-23	9-15-22	5-19-22	9-6	3-22	9-11-22	8-6-21	Pit/PA	4	4.3
Streaks			ing					-Base		
Active	+2	6/11-		3-7		+26	5/13-		29-97	
Longest	+7	5/26-6/2		-28		+26	5/13-		29-97	
Longest	-3	4/11-4/13	0-1-	<u>4, 3K</u>		-2	4/11-4/12	(<u>)-9, 2K</u>	
				Quic	k Hit:					

Quick Hit: 5 for 18 with 3 doubles for the Orioles in 2023 Spring Training, including multiple balls with an exit velo above 109 mph – one of only two Orioles to do so on record this spring. // Enters 2023 season as the 10th overall Orioles prospect and the sho. 9 Unit be supproved to the bastball, per Must Refine. // Finisht-most 2022 test of the overall Orioles 36 games. Also had the system's eighth-best slugging percentage last season. 71 – errors were fifth-most in the Orioles' system. His 7 errors for Bowie were third-most on the Baysox. // Promoted to Bowie on 6/28, but only featured in three games before being put on the IL. on 711 through 80/9 due to back spasms. Had a career-high 6 RBI against Akron on 9/15 – had two hits on the night, including a grand slam. // Began the season with High-A Aberdeen, slashing .250/326/479 in 63 games with 13 home runs and 42 RBI. Half of his hits (32 of 64) were for extra bases. // Split time in 2021 between the FCL Orioles and 31 average. // Attended Majory Stoneman Deimarva, finding his power swing with 14 XBH and 26 RBI off a .311 average. // Attended Majory Stoneman Douglas HS in Florida, the same school that three-time All-Star Anthrony Rizzo attended, in addition to Martins starting pitcher Jesus Luzardo. Mayo was originally committed to play at the University of Florida before signing.

CESAR PRIETO

L/R | 5'9" | 175 LBS | 5/10/1999 INTERNATIONAL FREE AGENT - 2022

R/R | 6'0" | 210 LBS | 10/30/1998

MILB FA - 2021



Enters the 2023 season as the No. 18 overall prospect in the Orioles' system, per MLB Pipeline. // 2023 NRI – 3-for-14 in game action. // Hit .189 in 10 games for Scottsdale in the 2022 Arizona Fail League, with five of his ten hits being for extra bases. // Tenth in Orioles' system in overall average and fifth in doubles. // 22 doubles for Bowie was thind-highest total on Baysox in 2022. / Hit. 221 overall vs LHP and .285 vs RHP. // Spent nine days on the Injured List in early May with a Grade 1 Hamstring Sprain. // 2022 was his professional season in America. Opened the year with High-A Aberdeen, and slashed .340/.381/.619 with seven home runs and 20 RBI in 25 games. Finished his stint in High-A with a 10-game hit streak. Upon promotion, saw his average drop each of his four months in Bowie starting in June, going from. 281 to hitting, 163 in September, but maintained steady power numbers, despite being heralded as more of a contact hitter prior to signing with the Orioles. // Played for parts of four seasons in the Cuban National Series, the primary professional league in the country. He played most of his career with Elefantes de Cienfuegos in his hometown. In his complete foreign career, he slashed .370/.433/.520 with 11 home runs and 29 runs driven in over 157 games. He was amid a league-ecord 44 game hitting streak when his career in Cuba ended upon defecting. // Played with the Cuban National Team Grow seasons, before defecting on May 27th, 2021, when the Cuban National Team arrived in Miami to complete the 2021 Olympic Baseball Qualifiers. // Upon arriving in the United States, trained with 10-year MLB vet Andres Blanco as a fielding coach.

RAMON RODRIGUEZ

Splits (With BOW) Last Five Game Date H-AB BB SB Split HR K/BB AVG 6-7 v DE 2-4 0 0 0 0 Home .313 0 0.5 6-8 v DF 1-4 n 0 Ω 0 Away 176 0 0 0.2 0.8 0.3 6-10 v DE 1-4 õ õ Ő VLHP õ 0 111 6-11 v DE 1-4 vRHF .161 0 0 0 0 0 6-13 v RIC 1-3 0 0 RISF Caree RBI Stats HR OPS 2B SB G AVG R BB 2016 .000 02 0 .000 0 0 0 10 0 0 .315 2017 32 24 837 17 2018 2019 .230 .582 .791 70 36 26 16 9 9 22 11 22 12 30 0 25 2021 54 .253 29 27 .688 10 39 13 07 5 2022 63 3 676 5 26 27 15 2023 265 õ .697 10 103 278 126 46 145 Career .263 14 .690 82 8 Highs HR Adv Stats 27.4% Pull% RB BB SB 0(22x) 2(1x) 4-14 Oppo% SwStr% 43.5% 3(1x) 2(1x) 6-11 2(2x) 4-16 1(1x) 4-25 Season 6-13 2(1x) 6.9% 4(1x)4(3x)3(2x)3(2x) 2(1x)GB/FB 15 <u>-10-22 | ...</u> On-Base Career 7-9-22 Pit/PA 7-24-2 9-3-2 7-26-1 Hitting Streaks 6/13-6/13-+1 Active 1-3 +1 1-3 +2 5/5-5/9 5-6 +44/25-5/3 4-10 Longest 4/14-4/16 0-7 -3 -1 5/10 0-4 Quick Hit:

Quick Hit: Stats overall for the Baysox: 5-for-24, 3 doubles, RBI // 2023 Spring Training NRI – 1-for-3 at the plate in Grapefruit League action. // Participated in the Puerto Rican Winter League for the second straight season in 2022-23. Hit 148 in 26 games en route to a league championship with Indios de Mayaquez. // Had a brief stint in Triple-A Norfolk in the beginning of September, going 10-for-17 with a home run and 6 RBI in five games, but ended 2022 with a two-game came on Bowie, where he hit a pair of doubles in seven at-bats. Began the season with High-A Aberdeen, slashing .257/.320/.361 in 31 games, hitting one home run and collecting 13 RBI. // Speat 2021 mostly split between Low-A Delmarva and High-A Aberdeen but made three separate two-game sints with Bowie in July, August, and September, going a combined 3-for-17 with a double and an RBI. // Originally drafted by the Los Angeles Dodgers in the 30th round of the 2016 draft from the Puerto Ricco Baseball Academy, the sam academy as Carlos Correa. // Has not played in more than 70 games in a single season in his career.

BATTING INFORMATION

JOSEPH ROSA

MILB FREE AGENT - 2023 Splits (With BOW) Last Five Games Date 6-8 @ ERI 6-9 @ ERI 6-10 @ ERI 6-11 @ ERI K/BB H-AB RBI HR BB SB Split AÙG .000 .346 .125 Home 0 2 0 0 0 1-4 2-5 000 Away vLHP 0 0 0 1-4 0-4 500 1.6 1.5 0 6-13 V RIC ñ RISE Caree RBI Stats OPS G AVG HR 2B R BB SB Yr 2015 2016 2017 69 47 54 114 .789 .789 .835 .584 20 24 28 22 10 7 17 63 19 35 61 29 9 27 46 .310 .305 02 36 21 12 31 49 117 .276 .217 6 6 20 2018 2019 2021 118 .271 .253 47 752 26 20 60 51 98 50 90 9 43 86 38 22 .893 19 .333 .268 24 29 6 Caree 511 193 741 93 302 441 205 90 Stats 57.4% Adv Highs HF SB 1(1x) 6-1 RB K 3(2x) BB Pull% 3(2x) 2(1x) 6-8 3(1x) 6-8 2(1x) 6-8 Oppo% SwStr% 20.4% Season **6-8** 6-1310.3% 4(1x) 6-15-18 GB/FB Pit/PA 1.4 4 4(1x) 4(1x) 2(1x) 3(5x 4(1x) Caree 8-13-16 7-15-16 6-8-23 7-11-21 7-4-15 Streaks Hitting On Base 6/13 6/6 Active +7 9-31 -1 0-4 +6 6/6-6/11 9-27 Longest

S/R | 5'10" | 165 LBS | 3/6/1997

Quick Hit:

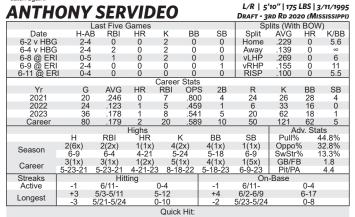
 Quick Hit:

 Began 2023 season in Triple-A Norfolk, where he had six multi-hit games in his first 12 contests, including six doubles. // Signed by the Drioles on 5/24, after playing for two separate sides in the independent Mexican League (Otnecas de Tabasco and Mariachis de Guadajara) through April and Mary Hit a combined 269 with a pair of home runs in 23 Mexican League contests. // Played for Leones del Escogido to 2022-23 Dominican Winter 12 and the season and Mariachis de Guadajara) through April and Mariachi 249 with a pair of home runs in 23 Mexican League contests. // Played for Leones del Escogido to 2022-23 Dominican Winter 12 and pames. // Played for the Gastonia Homey Hunde of the independent Mariantic League 1022. Vinter her thit 308 in 124 dames, with a 406 on-base percentage. 21 home runs and 92 RBI. // Spent 2015-2012 seasons as a member of the Seattle Mariners organization. Spent majority of 2021 with High-A Evert 12052 runs and 22 RBI. Vinter 24 season and electing free agency. // Split 2019 season between Full-A West Virginia (268 average in 80 games with 15 doubles) and Advanced-A Modesto (277 average in 38 games). With Spent all of 2018 season in Full-A Clinton. // Bounced between four levels in 2017, spending most of the season with Thripe-A Tacoma and electing free agency. // Split 2017, spending most of the season with Short-A Everett (268 average in 44 games), but also appeared at the Full-A. Double-A, and Triple-A Levels. // Hu. 306 in 43 games in the AZ.

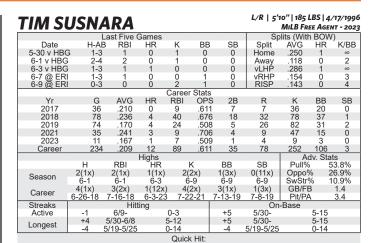
 Mariners in 2016 with 12 stolen bases. // Hit. 30 in 69 games for the Dominican Summer League Mariners in 2015. // Initially signed by 95 settle in July of 2014 as an international free agency uot of the Dominican Republic at a ga for the AZ.

JOHN	RHO	DES	5 1					0" 200 LI 3RD RD 20		
		Last Five C	Sames				Sp	lits (With	BOW)
Date	H-A		HR	K	BB	SB	Split	AÙG	HR	K/BB
6-8 @ ER	I 1-6	5 2	1	3	0	0	Home	.278	1	2.5
6-9 @ ER			0	3	1	0	Away	.231	3	2.4
6-10 @ ER	3-4	1	0	1	1	1	VLHP	.298	2	2.2
6-11 @ ER	2-3		0	0	1	2	VRHP	.236	2	2.5
6-13 v RIC	; 0-3	6 0	0	1	1	0	RISP	.275	0	1
			(Caree	r Stats					
Yr	G	AVG	HR	RBI	OPS	5 2B	R	K	BB	SB
2021	29	.259	2	23	.702	2 4	23	19	12	6
2022	83	.237	5	44	.737	7 18	55	72	47	16
2023	43	.255	4	27	.775	5 10	27	54	22	5
Career	155	5 .246	11	94	.741	32	105	145	81	27
			Highs					Ad	v. Sta	ts
	н	RBI	ЪНR		K	BB	SB	Pull%		8.1%
Season	3(3x)	3(1x)	1(4x)	4	(1x)	2(2x)	2(1x)	Oppo%	2	9.8%
Season	6-10	4-14	6-8	4	-21	5-26	6-11	SwStr%	5 1	2.7%
Career	4(1x)	5(1x)	1(11x)		(1x)	3(1x)	2(6x)	GB/FB		1.1
Career	7-31-22	8-19-21	6-8-23	4-2	21-23	5-13-22	6-11-23	Pit/PA		4
Streaks		Hitt	ing				On	-Base		
Active	-1	6/9-		0-3		+29	4/27-		0-105	
Longest	+6	5/18-5/24	8	-23		+29	4/27-	3	0-105	
Longest	-4	4/19-4/23	C)-15		-3	4/20-		0-12	
				Quic	k Hit:					

Quick Hit: Hit the Injured List over the first half of May after falling a ball off of his thigh. // Ranked as the No. 21 overall prospect in the Orioles' system entering the 2023 season, per MLB Pipeline. // Went 17-for-90 (189) with 9 RBI tor the Baysox in 25 games to close last season. First Double-A hit was an RBI triple. // Promoted from High-A Aberdeen haed of August after slashing. 259/389/428 in 58 games, hitting five homer uns, 35 RBI, and going 16-for-16 in stolen base attempts. // Roommates with Colton Cowser at High-A Aberdeen, nevealed to Orioles reporters that Cowser was taking up the entire kitchen table while constructing a Lego Millenium Flacton from Star Wars. // Spent two seasons at the University of Kentucky, and slashed. 294/4177.548 in 69 games with 12 home runs and 55 RBI. // Was eligible for the draft after just two collegiate seasons when MLB moved the 2021 Draft from June to July, allowing his birthday to come before the 8/27 cutoff point. // National Co-Freshman of the Yeagain.



Began season in Single-A Delmarva. // Last season, was promoted to Delmarva on 6/21/22 but was placed on injured list after just nine Single-A games on 7/16 with a groin strain. Activated on 8/9 but spent remainder of season with FCL Croices. // Spent all of 2021 with Single-A Delmarva but was limited to 20 games after being placed on the 7-day injured list on 6/5 and transferred to the 60-day injured list on 7/28 after being placed on the 7-day injured list on 6/5 and transferred to the 60-day injured list on 7/28 after aving sports hernia surgery - ending his season. // Drafted by the Orioles out of 00e Miss, where he was two-year collegiate teammates with Baysox pitcher Houston Roth. 2020 Second Team AlI-American after ranking top-10 nationally with 24 walks (2nd) and a. 575 on-base percentage (9th). 2018 SEC AlI-Freshman Team selection. // Played on 2019 Hyannis Harbor Hawks in the Cape Cod Collegiate Summer League with fellow Orioles prospect Jordan Westburg. // Grandfather, Curt Blefary, had 8-year NLB career that included a 1965 AL Rookie of the Year award and 1966 World Series championship with the Baltimore Orioles.



First game caught in Orioles organization (and first game caught since 2021) was Bowie's 12th no-hitter. // Had not played in MiLB since a stint with the Cubs organization, when he was signed in June of 2021 as a minor league free agent and finished out the season at Double-A Tennessee. Committed three errors and allowed five passed balls in 30 games, while catching 11 of 42 attempted steals against him. // Prior to signing with Chicago, spent three seasons with the Diamondbacks organization from 2017-2019. // Split time between Advanced-A Visalia and Full-A Kane County in 2019, hitting .172 with four home runs and 20 RBI in 61 Advanced-A contests. // Spent all of 2018 with Full-A Kane County and 2017 with Short A-Hillsboro. // Originally drafted by Arzona in th 8th round of the 2017 draft out of Oregon. // Started the majority of his three seasons for the Ducks with a .248 career average with 25 doubles, seven home runs, and a .346 on-base percentage. // Was drafted in the 34th round of the 2014 draft by the San Francisco Giants, but elected to attend Oregon.

ZACH WATSON

R/R | 6'0" | 160 LBS | 6/25/1997 DRAFT - 3RD RD 2019 (LSU)

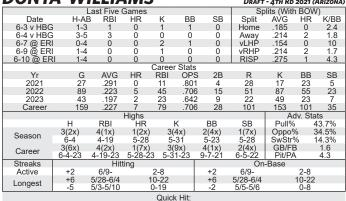
		Last Five C	Sames				Sp	lits (With	BOW	/)
Date	H-A		HR	K	BB		Split	AVG	HR	K/BB
6-8 @ ER			0	1	0	0	Home	.190	3	3.1
6-9 @ ER	I 2-3		2	0	1	1	Away	.262	3	5.6
6-10 @ EF			0	2	0	0	VLHP	.146	1	7
6-11 @ ER			0	3	0	0	VRHP	.264	5	3.1
6-13 v RIC	<u>) 1-3</u>	2	0	0	1	1	RISP	.235	1	6
					r Stats					
Yr	G	AVG	HR	RBI	OPS		R	K	BB	SB
2019	36		5	17	.726		26	30	10	5
2021	105		21	66	.762		63	122	22	24
2022	95		8	32	.57		40	123	20	5
2023	35		6	22	.726		19	36	9	6
Career	271		40	137	.690) 46	148	311	61	40
			Highs						v. Sta	
	н	RBI	ЪНR		K	BB	SB	Pull%		61.7%
Season	2(8x)	4(1x)	2(1x)		(2x)	1(9x)	1(6x)	Oppo%		18.1%
Couson	6-9	6-9	6-9		-11	6-13	6-13	SwStr%		15.5%
Career	3(9x)	6(1x)	2(3x)		18x)	2(2x)	3(1x)	GB/FB		0.9
	9-15-22	8-31-22	6-9-23	6-1	1-23	5-21-22	7-7-21	Pit/PA		3.6
Streaks		Hitt	ing					-Base		
Active	+1	6/13-		1-3		+1	6/13-		1-3	
Longest	+6	4/18-4/26		3, HR		+7	4/18-4/26		9-27	
Longoot	-4	5/13-5-17)-11		-2	6/10-6/11		0-9	
	(Juick Lite 2	40/ 1/ D	ata in	2022	250/ 00 4	2002			

Quick Hit: 34% K Rate in 2022, 25% so far in 2023

Quick Hit: 34% K Rate in 2022, 25% so far in 2023 Second-most strikeouts on the Baysox and the eighth-most across the Orioles' system in 2022. // Hit a season-high. 290 in the month of September to close the season and hit. 269 with a .333 OBP against left-handed pitching, versus a .186 average and .235 OBP vs right-handers. // Had a brief IL stirt In late Maylearly June and a brief developmental list stirt from 8/17-8/30. Went on an 0-for-21 skid from 5/3 to 5/13, broke out of it on 5/13 when he began a stretch of five at bats where he hit for the cycle. Went 3-for-5 on 5/13 with the first three legs, including an RBI tripie in the tenh timing of a Bowle loss, and hit a solo home run of his first abt of the following game on 5/15. // Listed as the best defensive outfielder in the Orioles' organization and Paritot. Domer runs in 2021 ranked fourth in the Orioles system, behind only Kyle Stowers, Adley Rutschman, and Paritot. Dorinan. Despite the high home run number, his .766 OPS was only good for 38th in the organization. //When one first since Di Sewart 10217. // First selected to Bohorn in e 40th roum of the 2016 sent to leader of to sign. // Played 40 games in Bowle, 56 in Aberdeen. In 2019, played 16 games in Delmarat, 20 in Aberdeen. // Two-time ABCA Gold Glove Team and SEC ALI-Defensive Team (2018, 2019) at LSU. Also was named to 2017 College World Series AII-Tournament Team, as he went 9-for-26 (.346) with LSU losing in the Finals to Florida. // Played infield before arriving at LSU and was heralded as the fastest player in the state of Louisiana in high school.

DONTA' WILLIAMS

L/L | 5'10" | 185 LBS | 6/30/1999 DRAFT - 4TH RD 2021 (ARIZONA)



Fifth-most steals across the Orioles' system in 2022. // Promoted to Bowie on September 16 from High-A Aberdeen. Homered to right-center field on the very first pitch he saw in Double-A and drew a season-high three walks in the same game. Also doubled the final game of the regular season. Spent his first 86 games with High-A Aberdeen, slashing. 222/349/342 with four home runs and 42 RBI. Also stole 23 bases in 28 attempts. // Appeared in 21 games with Single-A Delmarva in his draft year, slashing. 286/434/.364 // Three-year starter at the University of Arizona, named an ABCA First Team All-American in his final season after hitting. 342 in 62 games with eight home runs and 49 RBI, while also drawing 50 walks and striking out only 40 times. Two-time Pac-12 All-Defensive Team (2019, 2021).

MISCELLANEOUS STATISTICS

SINGLE-GAME HIGHS - TEAM

5/16 ALT W/1 4-3

6/2 HBG W/2 3-2

		Ovr	Home	Away				Bov	vie		Opponent									Teams Combined						
	<3R Scored	2-17	2-7	0-10				Away			at	PGS				Away			at PGS							
	3-9R Scored	19-13	8-10	11-3		Runs	12 (1)	x 5-04 vERI)	11	(1x 5-11 vl	HBG	i) 1	14 (1x 6	6-04 v	HBG)	8 (3x I	6-08	vERI)	24 (2	x 6-04 vl	IBG)	18	(1x 6-	-08 vE	ERI)
	>9R Scored	3-2	1-2	2-0		Hits	17 (1x	(6-04 vHBG)	15	(1x 5-11 vl	HBG	í ·	16 (1x ł	5-18 v	ALT)	, 1 1	11 (3x	6-09	vERÍ)	30 (1	x 6-04 vl	HBG)	24	(2x 6-	-08 vE	ERI)
	<10 Hits	15-27	8-14	7-13		Fewest Hits	4 (2x	4-29 vRIC)	2 (1x 5-14 vł	IBG		0 (1x 5	i-19 v/	ALT)	4	4 (3x 5	5-26 \	/AKR)	6 (1	k 4-29 vF	RIC)	8	(1x 4-	18 vA	LT)
	≥10 Hits	9-5	3-5	6-0		Doubles	5 (2x	6-04 vHBG)	5	(1x 6-07 v	ERI)		5 (2x 5	i-17 v	ALT)		4 (1x)	6-08	vERI)	9 (1)	6-04 v⊦	BG)	8	(1x 6-	07 vE	RI)
SE	W/o a HR	4-17	3-9	1-8		Triples	1 (4x	6-13 vRIC)	4 (1x 5-11 vH	BG))	1 (5x 5	-31 vH	HBG)		1 (2x 4	4-21	vALT)	1 (9	k 6-13 vF	RIC)	4 (1x 5-1	1 vH	BG)
OFFENSE	With a HR	20-15	8-10	12-5		Home Runs	2 (7x	6-02 vHBG)	4	(1x 6-08 v	ERI)		5 (1x 6	-04 vH	HBG)		4 (1x)	6-07	vERI)	5 (4)	6-04 v⊦	BG)	5	(2x 6-	09 vE	RI)
E.	<10 Strikeouts	9-19	6-11	3-8		GIDP	3 (1x	(5-05 vERI)	2	(5x 6-06 v	ERI)		3 (1x 5	5-07 v	ERI)	3	3 (1x 5	5-13 v	/HBG)	3 (2	x 5-07 vi	ERI)	4 (1x 5-1	3 vH	BG)
0	≥10 Strikeouts	15-13	5-8	10-5		K, Batters	14 (2)	x 4-27 vRIC)	15	(2x 6-11 v	ERI)	16 (1x (6-13 v	(RIC)	1	3 (2x	5-24	vAKR)	28 (1	x 6-13 v	RIC)	28	(1x 5-	24 vA	KR)
BOWIE	<5 Walks	14-26	8-14	6-12	F	ewest K, Batters	3 (1x	5-20 vALT)	3 (2x 5-25 v/	AKR))	3 (1x 5	i-16 v	ALT)	1	5 (1x 4	4-20	vALT)	10 (*	x 5-04 v	ERI)	9	(1x 4-	23 vA	LT)
≥	≥5 Walks	10-6	3-5	7-1		BB, Batters		6-02 vHBG)	10	(1x 4-19 v	ALT)	10 (1x (6-13 v	(RIC)	ę	9 (1x 5	5-14 v	/HBG)	16 (1	x 6-13 v	RIC)	16	(1x 4-	19 v/	ALT)
Bo	W/o a SB	9-23	4-15	5-8	F	ewest BB, Batters	1 (5x	5-31 vHBG)	1 (2x 5-13 vH	IBG)	1 (3x 5	i-16 v	ALT)	:	2 (1x 4	4-21	vALT)	2 (1	(4-11 vA	KR)	4	(1x 4-:	21 vA	LT)
	With a SB	15-9	7-4	8-5		HBP	1 (16x	(6-04 vHBG)	3 (1x 4-06 vł	HFD)) :	3 (1x 6	-03 vH	HBG)		2 (3x)	6-10	vERI)	3 (1)	6-03 v⊦	BG)	3 ((2x 4-0)8 vH	FD)
	W/o an E	11-10	4-5	7-5		Stolen Bases	3 (1x	4-25 vRIC)	4	(1x 6-10 v	ERI)		4 (1x 6	-04 vH	HBG)	4	4 (2x 5	5-10 v	/HBG)	4 (3	k 6-13 vF	RIC)		(1x 4-:		
	With an E	13-22	7-14	6-8		Caught Stealing	6-01 vHBG)	1 (10x 6-11 v	ERI)	1 (2x 5	5-06 v	ERI)	2	2 (1x 4	1-07 \	/HFD)	2 (3)	6-01 v⊦	BG)	2 (2 (4x 5-09 vHBG)			
	<3R Scored												3 (2x 5	5-02 v	ERI)		2 (4x)	6-08	vERI)	5 (2	k 4-29 vł	RIC)	4 ((1x 5-2	24 vA	KR)
		9R Scored 0-6 0-6 0-0 LONGEST HIT STREAKS																								
	>9R Scored	0-6	0-6	0-0																						
OFFENSE		21-18		10-9	G	PLAYER	DATES	STATS		RUNS B	y In	NING														
5	≥10 Hits	3-14		3-4	12	Heston Kjerstad	5/11-5/25	-5/25 19-49/2 HR/7 RBI																		
H	W/o a HR	10-7		5-5	11	Cesar Prieto	4/7-4/20	20-45/1 HR/7 F	RBI	Inning		st	2nd	3r		4th		5th	6th	7th	8th		Oth	10th		Total
		14-25		8-8	10	Cesar Prieto	5/2-5/12	20-40/2 HR/5 F	RBI	Opp Bowie		27 37	26 27	32		31 36		40 24	51 45	31 26	23 24		12 14	4		273 250
Z	<10 Strikeouts			6-9	7	Cesar Prieto	5/16-5/24	9-19/1 HR/5 R	BI	Diff		0	1	-1		<u> </u>		24 •16	-6	<u></u>	24		2	-1		-23
NE	≥10 Strikeouts			7-4	6	Zach Watson	4/18-4/25	9-23/1 HR/7 R	BI			0		- 1	5	5		10	-0	-0			2	-1		-20
ō		19-15		10-4																						
OPPONENT	≥5 Walks	5-17		3-9						C			.													
0		13-12		9-3	LONG	SEST SCORELESS S	REAKS			STATIST	ICS	BYIN	ONTH													
	With a SB	11-20		4-10	IP	PLAYER	DATES	S STATS			G	AVG	OPS	R	HR	Κ	BB \$	SB	Rec Sv	O EF	A WHI	ΡK	BB	HR	SB	BAA
	W/a an E	9-22 15-10		5-11	14.0	Garrett Stallings	5/18-6/	4 6H, 2BB, 18	3K	Overall		.250							3-32 12/					69	54	.231
~		19-14		8-2 11-6	13.0	J				APR	19	.213	.637						6-13 4/					20	18	.216
	Outhit Opp Outhit by Opp			2-7				, ,		MAY JUN	26 10	.255	.751 .859						1-15 6/ 6-4 2/				122 45	29 20	25 11	.229
Š	3R Games	2-10 1-4	1-2	0-2	12.0	Tyler Burch	4/20-6/	9 8H, 8BB, 1	1K	JUL/22	23	.299	.778	111			83		15-8 8/1					20	17	.200
MB	2R Games	5-7	1-2	4-0	11.0	Connor Gillispie	5/13-6/	2 6H, 4BB, 12	2K			.265	.790						7-10 9/1					32	22	.226
COMBINED	1R Games	5-7 8-9	6-2	4-0 2-7	9.0	Justin Armbruest	er 5/10-5/1	16 4H, 1BB, 6	K			.218							6-10 3/				45	21	12	.242
-																										

Comeback Wins in Last Two Innings	Shutouts				Single-Game Highs - Individuals								
DATE OPP DOWN FINAL HOW	DATE OPP W/L FINAL	PITCHERS (V	VP BOLD)			Stat	Player	Date	Орр				
6/2 HBG 2-1/M8 3-2 Kierstad GT HR in 8th	4/6 HFD W/1 8-0	Armbruester,	McDermott		Hits	4 (2x)	Cesar Prieto	6/8	ERI				
······	4/29 RIC W/2 1-0	Povich Give	ns Elliott		2B	2 (9x)	John Rhodes	6/7	ERI				
6/8 ERI 8-4/T8 10-8 Rhodes GT HR in 9th, 2R in 10th		Povich, Givens, Elliott Rutledge, Pena			3B	1 (12x)	Coby Mayo	6/13	RIC				
	5/14 HBG L/1 8-0				HR	2 (2x)	Zach Watson	6/9	ERI				
	5/19 ALT W/3 4-0	McDermott, Hoffman, Lucas			BB	4 (1x)	Anthony Servideo	5/18	ALT				
	5/24 AKR W/4 9-0	Stallings, V	Van Loon		K	4 (4x)	Anthony Servideo	5/24	AKR				
	0/21 / 44(14) 1 0 0	otannigo, v			SB	2 (1x)	John Rhodes	6/11	ERI				
					R	3 (6x)	Joseph Rosa	6/8	ERI				
							Cesar Prieto	5/18	ALT				
BLOWN GAMES IN LAST TWO INNINGS	WALK-OFF PLAYS				TB	9 (2x)	Joseph Rosa	6/8	ERI				
DATE OPP LED FINAL HOW	DATE OPP W/L FINAL	Batter/Run	Pitcher	Play		Stat	Player	Date	Орр				
4/8 HFD 5-3/M8 6-5/10 2 UER in 8th. Walk-Off Loss in 10	4/8 HFD L/1 6-5/10	Palma/Goodman	Elliott	1B	IP	6.0 (2x)	Justin Armbruester	5/16	ALT				
4/0 HFD 5-5/1010 0-5/10 2 UER III 0011, Walk-OII LUSS III 10			EIIIOU		BB	6 (1x)	Chayce McDermott	5/25	AKR				
	4/23 ALT L/2 5-4	Sanchez/Macias	Strowd	SF8	K	10 (3x)	Carlos Tavera	6/1	HBG				
	5/13 HBG L/3 3-2	Antuna/Cluff	Charles	E5	HR	3 (2x)	Houston Roth	6/7	ERI				

Rhodes/Prieto

Romero/Cook

Pitches

Strikes

WP

1B

Minaya

Sinclair

94 (1x)

59 (1x)

Largest Crowd 9469 ERI

Longest Game 3:14 HBG 6/2

Chayce McDermott

Carlos Tavera

5/6

Stat Opp Date

THE LA	st Тімі	е іт На	PPENED

Baysox Complete Game (9 innings)	Michael Baumann vs. RIC, 8/14/19	Opponent's Three Home Run Game	Dylan Cozens (REA), 8/3/16
Opponent's Complete Game (9 innings)	Sean Brady (ALT), 8/23/19	Baysox Back-to-Back Home Runs	Joseph Rosa (Solo) and Coby Mayo @ ERI, 6/8/23
Baysox CG Shutout	Michael Baumann vs. RIC, 8/14/19	Opponent's Back-to-Back Home Runs	Elehuris Montero and Coco Montes vs. HFD, 7/25/21
Opponent's CG Shutout	Chance Kirby (ERI), 5/27/22 (5 Innings)	Baysox Back-to-Back-to-Back Home Runs	Hudson Haskin (GS), Shayne Fontana, and Dylan Harris vs. AKR, 4/19/22
Both teams score 10+, Game	6/4/23 vs HBG (L, 14-10)	Baysox Walk-Off Home Run	Colton Cowser vs. Altoona, 8/28/22
Baysox No-Hitter	Michael Baumann vs. Harrisburg, 7/16/19	Opponent's Walk-Off Home Run	Logan O'Hoppe @ REA, 5/15/22
Opponent's No-Hitter	Jimmy Journell (New Haven), 9/2/01 - G1	Baysox Leadoff Home Run	Joseph Rosa @ ERI, 6/8/23
Baysox No-Hitter, Combined	Chayce McDermott, Nolan Hoffman, Easton Lucas vs. ALT 5/19/23	Opponent's Leadoff Home Run	Liover Peguero (ALT), 5/20/23
Opponent's No-Hitter, Combined	L. Severino, S. Semple, R. Marinaccio @ SOM, 8/8/21	Baysox Pinch Hit Home Run	Malquin Canelo @ RIC, 7/30/21
Baysox CG One-Hitter	Brandon Erbe vs. HBG, 9/5/09 - G1	Opponent's Pinch Hit Home Run	Kevin Mahar (REA), 6/24/10
Opponent's CG One-Hitter	Mitch Keller (ALT), 9/7/17	Baysox Five-Hit Game	Cedric Mullins @ HBG, 9/7/19 (WDCS Game 4)
Baysox CG Two-Hitter	Terry Doyle @ AKR, 7/3/15	Opponent's Five-Hit Game	Joey Terdoslavich (BNG), 7/25/18
Opponent's CG Two-Hitter	Chance Kirby (ERI), 5/27/22 (5 Innings)	Baysox Triple Play	vs. HBG, 6/29/00 (7th)
Baysox Hit for the Cycle	Cedric Mullins @ HBG, 9/7/19 (WDCS Game 4)	Opponent's Triple Play	AKR, 7/3/09 (4th)
Opponent's Hit for the Cycle	Josh Satin (BNG), 6/24/11	Six-Game Sweep, Home	vs. REA, 5/11 - 5/16/21
Baysox Two Home Run Game	Zach Watson @ ERI, 6/9/23	Six-Game Sweep, Road	@ HBG 8/2 - 8/7/22
Opponent's Two Home Run Game	Julio Rodriguez (ERI), 5/3/23	Opponent Six-Game Sweep, Home	None
Baysox Three Home Run Game	Hudson Haskin vs. RIC 4/10/22	Opponent Six-Game Sweep, Road	None

ERI

HBG

6/6

6/1

TEAM INFORMATION

TRAN	SACTIONS				161 IN 2022
#	Date	First Half Transactions	# Date	Second Half Transactions	
1	4/14 Add RHP Ky 4/16 Add C Rand	le Bradish (Major League Rehab Assignment)			
23	4/16 Remove C C	y Florentino from Single-A Delmarva			
4	4/18 Add INF Not	alberth Romero from High-A Aberdeen			
5	4/18 Remove OF	Shavne Fontana to Triple-A Norfolk			
6	4/19 Remove RH	P Kyle Bradish (Rehab Returned to Baltimore Orioles)			
7	4/24 Remove INF	Gilbert Lara to Triple-A Norfolk			
8	4/24 Add INF Antl	nony Servideo from Single-A Delmarva			
9 10	4/25 Remove LHF 4/25 Add RHP Wa	P Antonio Velez (Development List) Indisson Charles from the Development List			
11	4/27 Add RHP Ma	rchal Givens (Major League Rehab Assignment)			
12	4/27 Add RHP Di	Ion Tate (Major League Rehab Assignment)			
13	5/4 Add INF Gilb	ert Lara from Triple-A Norfolk			
14	5/4 Remove OF	John Rhodes (Injured List) Noelberth Romero to Single-A Delmarva			
15	5/9 Remove INF	Noelberth Romero to Single-A Delmarva			
16 17	5/9 Add INF Eris 5/10 Add INF Noe	on Placencia from High-A Aberdeen Iberth Romero from Single-A Delmarva			
18	5/10 Remove INF	Gilbert Lara to Triple-A Norfolk			
19		P Dillon Tate Rehab transferred to Triple-A Norfolk			
20	5/11 Add C Mark	Kolozsvarv from Triple-A Norfolk			
21	5/11 Remove C R	tamon Rodriguez (Injured List)			
22	5/13 Remove INF 5/13 Add OF John	Erison Placencia (Triple-A Norfolk)			
23 24	5/16 Remove RH	n Rhodes from the Injured List P Mychal Givens (Rehab transferred to Triple-A Norfolk)			
25	5/16 Remove INF	Jacob Teter (High-A Aberdeen)			
26	5/16 Add INF TT	Bowens from the Injured List			
27	5/18 Add C Tim S	usnara (Signed MiLB FA Contract)			
28	5/18 Remove C N	fark Kolozsvary (Triple-A Norfolk) P Jensen Elliott (Injured List)			
29 30	5/19 Remove RH 5/19 Add LHP Ant	P Jensen Elliott (Injured List) tonio Velez from the Development List			
31	5/20 Remove OF	Zach Watson (Injured List)			
32	5/23 Add OF Isaa	c Bellony from Triple-A Norfolk			
33	5/26 Remove INF	Anthony Servideo (Temporary Inactive List)			
34	5/26 Add INF Erin	Ison Placencia from High-A Aberdeen			
35 36	5/30 Add RHP Ni 5/30 Add OF Hud	son Haskin from Triple-A Norfolk			
37	5/30 Add INF Ant	hony Servideo (Reinstated from Temporary Inactive)			
38	5/30 Remove INF	Erinson Placencia (Single-A Delmarva)			
39		Isaac Bellony (Single-A Delmarva)			
40 41	5/30 Remove LHF	P Antonio Velez (High-A Aberdeen)			
41	6/2 Remove RH 6/6 Add C Mave	P Nick Richmond (Înjured List) rick Handley from Triple-A Norfolk			
43	6/6 Add INF Jos	eph Rosa from Triple-A Norfolk			
44	6/6 Add OF Sha	yne Fontana from Triple-A Norfolk reidy Gomez from High-A Aberdeen			
45	6/6 Add RHP Of	reidy Gomez from High-A Aberdeen			
46 47	6/6 Add OF Zacl 6/6 Add RHP Je	h Watson from Injured List nsen Elliott from Injured List			
47	6/6 Remove OF	Heston Kjerstad (Triple-A Norfolk)			
40	6/6 Remove LHF	P Easton Lucas (Triple-A Norfolk)			
50	6/6 Remove OF	P Easton Lucas (Triple-A Norfolk) ́ Hudson Haskin (Triple-A Norfolk)			
51	6/6 Remove RH	P Nolan Hoffman (High-A Aberdeen)			
52	6/6 Remove INF	Noelberth Romero (Single-A Delmarva) P Connor Gillispie (High-A Aberdeen)			
53 54		P Connor Gillispie (High-A Aberdeen) Ian Hoffman from High-A Aberdeen			
55	6/13 Add RHP Co	nnor Gillispie from High-A Aberdeen			
56	6/13 Add C Ramo	n Rodriguez from Injured List			
57		laverick Handley (Triple-A Norfolk)			
58	6/13 Remove C R	tandy Florentino (Single-A Delmarva)			

Award Winners				EJECTIONS											
PLAYER	AWARD	DATE	STATS	DATE	PERSONNEL	UMPIRE	REASON								
Cade Povich	EL Pitcher OTW	4/24	5.0 IP / 1 H / 0 R / 2 BB / 10 K	4/21	Zach Watson	Willie Traynor	Arguing Called Strike Three								
Heston Kjerstad	BAL MiLB Player OTM	April	.284/.392/.612	4/21	Kyle Moore	Willie Traynor	Arguing Watson Ejection								
Cade Povich	EL Pitcher OTW	5/8	5.0 IP / 3 H / 0 R / 1 BB / 10 K	4/23	Kyle Moore	Willie Traynor	Arguing Out Call at First Base								
Carlos Tavera	EL Pitcher OTW	5/22	5.0 IP / 0 H / 0 R / 2 BB / 5 K	5/7	Coby Mayo	Justin Juska	Arguing Balls and Strikes								

COACHING STAFF

Manager - Kyle Moore

2023 will be Kyle Moore's second season as the manager of the Baysox, and his 14th within the Orioles' organization. After leading Bowie to a division-best 14-28 through the back half of last season, Moore continues to display consistency at the heim of recent successful teams throughout the Orioles sys-tem. Moore led Class-A Delmarva to a minor league-best 90 wins as manager in 2019. The Shorebirds were named MiLB.com's Team of the Year and Moore won South Atlanic Manager of the Year honors. Moore's career managerial record sits at 254-216 (.540) entering the 2023 season. Prior to his managerial career, Moore also spent three seasons as a player/coach in the Orioles managerial career, Moore also spent three seasons as a player/coach in the Orioles system (2013 Frederick Keys, 2014 Bowie Baysox, 2015 Delmarva Shorebirds). He then took a position as the Shorebirds hitting coach in 2016, before joining the Keys in the same role in 2017. Moore played collegiately at Alabama, before signing with Baltimore as an undrafted free agent in 2010. He currently resides in Sarasota alongside his wife Whitney, and his two daughters, Madilyn and Cameron. Hitting Coach - Sherman Johnson

Sherman Johnson makes his coaching debut, as he joins the Baysox staff as the hitting coach in 2023. Johnson had a brief stint in the major leagues with the Los Angeles Angels back in 2018 and spent parts of nine minor league seasons across the Angels, Reds and Minnesota Twins organizations. Johnson's Japlaying career most recently landed him in independent ball this past season with the Kane County Cougars. Johnson also played two seasons collegiately at Florida State.

Pitching Coach - Forrest Herrmann

Priching Coach - Forrest Herrmann Forrest Hermann joins the Bowie Baysox coaching staff in his second season with the Orioles organization. He served as the pitch-ing coach of the Aberdeen IronBirds during the 2022 season, helping Aberdeen clinch a first-half division title and make it all the way to game three of the South Atlantic League Championship Series. Hermann guided one of the best staffs in the SAL last season, which led the league in strikeouts. Prior to joining the Orioles organization, Hermann spent two seasons as a pitching coach within the Cincinnati Reds organization, Hermann also served as a pitching strategist in 2019 for the Seattle Mariners organization at their facility in Peoria. Hermann also worked with current Orioles left-hander John Means at P3 Premier Pitching Performance center in Missouri. He pitched for three seasons at the University of Evansville prior to his coaching career.

Fundamentals Coach - Tim DeJohn

Tim DeJohn returns to the Baysox in 2023 for a second season as Fundamentals coach. However, DeJohn also received a promotion this season and will also serve as the Minor League Infield Coordinator at all levels. DeJohn has been a part of the Orioles' staff since November 2019. Prior to joining the organization, DeJohn had an extensive background in the college ranks. He served as an assistant coach at the University of Memphis between 2017 and 2019 and was an assistant at the University of Hartford the two seasons prior. DeJohn played at Western Connecticut State from 2003-2008.

Development Coach - Ryan Goll

Ryan Goll, much like pitching coach Forrest Hermann, is making a jump from High-A in 2023. Goll serves as the Baysox develo-other filling the same role for Aberdean last season. Goll has also been promoted to Offseason Camp Coordinator entering 2023. Goll first served as a Player Development Intern for the Orioles organization in 2020, before joining the minor league staff full-time n 2021. Goll attended the University of Minnesota, where he began as a bullpen catcher and Head Student Manager from 2015-2018, before moving on to be a Student Undergraduate Assistant Coach in September of 2018.

GAME-BY-GAME

Date T	Time	Орр	Final	WP	LP	SV	Rec	TOG	Att St	k .50) Plc	GB N		ate	Time	Орр	Final V	VP	LP	SV	Rec	TOG	Att	Stk 50	0 Pic Gi	B Note
			W/8-0	Armbruester	Williams	McDermott			5625 +						6:35	SOM					1100	100	7.00			D 11010
			W/5-3	Lucas	Quezada	Hoffman			4413 +2						6:35	SOM										
4/8 1	1:10	@HFD	L/6-5	Kitchen	Elliott		2-1	2:49	5706 -1	+1	T2	1.0 1			7:05	SOM										
4/11 6	6:35	AKR	L/7-4	Daniels	Velez	Smith	2-2	2:31	3504 -2	0	T2	2.0	7.	/1	6:35	SOM										
	6:35	AKR	W/2-1	McDermott	Leftwich	Hoffman	3-2		1144 +				7.	/2	6:35	SOM										
	6:35	AKR	L/3-2	Williams	Armbruester	Sharpe	3-3		1322 -1				7.	/3	6:05	SOM										
	7:05	AKR AKR	L/7-5	Hanner	Bradish	Smith	3-4		3885 -2				7.	/4	6:35	@RIC										
	6:35 1:05	AKR	W/6-2 L/4-2	Povich Hanner	Stanley Hoffman	Smith	4-4 4-5		4271 + ² 3198 -1				10		6:35	@RIC										
4/18 6		@ALT	L/6-1	Nicolas	McDermott	Onnar	4-6		2474 -2						6:35	@RIC										
4/19 11			W/9-3	Gillispie	Meis		5-6	2:35	2637 +	-1	Т3	2.0			6:35	@RIC										
4/20 6	6:00	@ALT	L/2-1	MacGregor	Loeprich	Toribio	5-7	2:19	3183 -1	-2	Т3	3.0			6:05 1:35	@RIC										
4/21 6	6:00	@ALT	L/8-1	Junker	Povich		5-8	2:25	4091 -2	-3	6	3.5			7:05	@RIC AKR										
4/22 4		@ALT											PD		6:35	AKR										
4/23 1		-	L/5-4	Thomas	Strowd				3432 -3				^		1:05	AKR										
4/25 11		RIC RIC	L/4-2	Sanchez	Burch	Burgos			3573 -4						6:35	HBG										
	6:35 6:35	RIC	L/9-3 L/7-2	Frisbee Rodriguez	Gillispie Tate				1309 -5 1574 -6				7/	19	6:35	HBG										
	7:05	RIC	2/1 2	riounguoz	lato		0.2	2.20			0		PD 7/	20	6:35	HBG										
	5:35	RIC	W/1-0	Povich	Teng	Elliott	6-12	1:33	0 +	-6	6				7:05	HBG										
4/29 5	5:40	RIC	L/6-4	Sanchez	Stallings	Miller	6-13	2:08	9172 -1	-7	6	6.5	7 7/	22	6:35	HBG										
4/30 1	1:05	RIC										P	PD 7/	23	1:05	HBG										
5/2 11	1:05a	ERI	L/6-2	Hurter	McDermott		6-14	2:21	5840 -2	-8	6	7.5	7/:	25		@SOM										
	6:35		L/12-7	Lescher	Tavera				1177 -3							@SOM										
	6:35		W/12-4	Gillispie	Higginbotham				1306 +							@SOM										
	7:05 6:35	ERI ERI	L/7-4 L/10-4	Gipson-Long Flores	Povich	De Jesus			5089 -1 9469 -2							@SOM										
	1:05	ERI	W/7-6	McDermott	Stallings Hurter	Charles			2884 +							@SOM										
		@HBG	L/5-1	Rutledge	Roth	Willingham			1875 -1						5:05 6:35	@SOM POR										
		-	L/3-2	Parker	Givens	Ribalta			3858 -2						12:05	POR										
5/11 11	1:00a	@HBG	W/11-2	Povich	Troop	Gillispie	9-19	2:40	6291 +	-10) 6	6.5			6:35	POR										
5/12 7		-	L/3-2	Schaller	Van Loon	Willingham	9-20	2:31	6846 -1	-11	6	6.5			7:05	POR										
5/13 6		@HBG	L/3-2	Cate	Charles		9-21	2:42	4965 -2	-12	6	7.0 1	10^ 8	/5	6:35	POR										
		-	L/8-0	Rutledge	Tavera	Pena			3256 -3				. 8	/6	1:05	POR										
	6:35	ALT	W/4-3 L/11-2	Charles	Minaya				1390 + 1254 -1				8	/8	6:35	@RIC										
	6:35 6:35		L/13-11	Sullivan Shortridge	Povich Van Loon	Garcia			1802 -2				8	/9	6:35	@RIC										
	7:05	ALT	W/4-0	McDermott	Nicolas				7883 +				8/	10	6:35	@RIC										
5/20 6	6:35	ALT	L/6-4	Meis	Roth		11-25	1:43	8094 -1	-14	6	8.0	6 8/	'11	6:35	@RIC										
5/21 1	1:05	ALT	W/5-2	Armbruester	Jones	Charles	12-25	2:32	3137 +	-13	6	7.5			6:05	@RIC										
5/23 11	1:05a	@AKR	W/7-2	Povich	Leftwich	Gillispie	13-25	2:20	7997 +2	2 -12	6	7.0			1:35	@RIC										
5/24 6		@AKR		Stallings	Nikhazy	Van Loon			2065 +3						6:35 6:35	ALT ALT										
5/25 6		-	L/4-1	Stanley	McDermott	Labaut			2202 -1						6:35	ALT										
5/26 7 5/27 7		@AKR		Tavera Armbruester	Arias Burns	Roth			4137 + 5433 +2						7:05	ALT										
		@AKR	L/5-4	Leftwich	Povich	Smith			4588 -1			7.0			6:35	ALT										
	6:35	HBG	W/3-2	Stallings	Cuevas				1462 +			7.0			1:05	ALT										
5/31 6	6:35	HBG	L/3-1	Hernandez	McDermott	Peguero	17-28	2:28	1657 -1	-11	6	8.0	8/	22	6:05	@ERI										
6/1 6	6:35	HBG	L/6-5	Rutledge	Tavera	Peguero	17-29	2:54	2446 -2	-12	6	9.0	8/3	23	6:05	@ERI										
	7:05	HBG	W/3-2	Strowd	Sinclair				3184 +				10! 8/:	24	6:05	@ERI										
	6:35		L/13-4	Troop	Povich	Javier			7143 -1				8/3	25	6:35	@ERI										
	1:05		L/14-10	Alston	Van Loon				4288 -2 1532 +1						6:05	@ERI										
	6:05 6:05	-	W/9-4 W/8-7	McDermott Roth	Hurter Montero	Gomez			2114 +2						1:35	@ERI										
	6:05	@ERI		Charles	Chentouf	C			3157 +3				10			@AKR										
	6:35		W/7-5	Strowd	Gipson-Long	Gomez			2450 +4				0/.			@AKR @AKR										
6/10 6	6:05	@ERI	W/6-2	Stallings	Flores		23-31	2:37	3754 +	i -8	6	6.0				@AKR										
6/11 1	1:35	@ERI	L/5-2	Petit	McDermott	Magno			2012 -1							@AKR										
	6:35	RIC	W/7-5	Roth	Zwack	Charles	24-32	2:54	1479 +	-8	6	6.0				@AKR										
	5:35	RIC													6:35	NH										
6/14 5 6/15 6	5:40 6:35	RIC RIC											9,	/6	6:35	NH										
	0:35 7:05	RIC											9,	/7	6:35	NH										
	6:35	RIC											9	/8	7:05	NH										
6/18 1		RIC											9,	/9	6:35	NH										
6/20 6	6:00	@ALT													1:05	NH										
6/21 4	4:30	@ALT														@HBG										
6/21 4		@ALT														@HBG										
6/22 6		@ALT														@HBG										
6/23 6		@ALT														@HBG										
6124 0		@ALT											3/	10	1:00	@HBG										
6/24 6 6/25 6		@ALT											0/	17	1:00	@HBG										

- Innings Played Other Than 9 | PPD - Postponed | CLD - Canceled | * - Game Completed Early | ! - Walk-Off Win | ^ - Walk-Off Loss