

## **GAME NOTES** NORTHWEST ARKANSAS NATURALS

### 3000 GENE GEORGE BLVD • SPRINGDALE. AR 72762 • PH: 479.927.4900 • FAX: 479.756.8088

### WWW.NWANATURALS.COM 🕇 /NATURALS 🞯 NWANATURALS 😏 @NWANATURALS

#### NORTHWEST ARKANSAS NATURALS (3-3) vs. WICHITA WIND SURGE (1-5)



LHP Anthony Veneziano (0-1, 27.00 ERA) vs. RHP Simeon Woods-Richardson (0-0, 0.00 ERA)

Friday, April 15th, 2022 • 7:05 PM • Arvest Ballpark • Springdale, Arkansas

Game 7 of 138 • Home Game 4 of 69 • Home Record: 2-1 • Night Game Record: 3-2 • North Division Record: 3-3

Streak: L1 • Last 5: 2-3 • Last 10: 3-3 • Road Record: 1-2 • Day Game Record: 0-1 • South Division Record: 0-0

Listen: www.milb.com/northwest-arkansas/fans/audio-listen-live • Watch: MiLB.tv



.....2-1 .....1-2

.....3-2 .....0-1

..3-3

...1-2

...2-1

.....1-0 .....0-1 .....1-0 .....0-1 .....0-1

.....2-1 .. (.255) .....0 .....5.7 .....6.00 .....37 .....0/0

						MES & PITCHING PROBABLES	HOME/AWAY
Saturday, April 16, 2			WICHITA		6:05 p.m. CT	LHP Angel Zerpa (0-1, 31.50 ERA) vs. RHP Chris Vallimont (0-1, 67.50 ERA)	
Sunday, April 17, 20			WICHITA		2:05 p.m. CT	LHP Asa Lacy (0-0, 6.75 ERA) vs. RHP Brandon Lawson (0-1, ERA)	Home Games
Tuesday, April 19, 2	022	@ F	risco		6:35 p.m. CT	TBD vs. TBD	Away Games
	BY	THE NU	IMBERS			Wichita Surges Ahead in 1st	TIME OF DAY
(Вол	d Indicates Do	JBLE <b>-A L</b> eader, /	TALICS INDICATES DO	UBLE-A WOR			TIME OF DAY
X			X			1         2         3         4         5         6         7         8         9         R         H         E         L0           Wichita         1         0         2         0         0         4         0         0         0         7         7         0         7	Night Games
.285 (3rd) <	AVG .1	82 (10th)	8.31 (10th)	ERA	> 4.08 (2nd)	Withit         I <td>Day Games</td>	Day Games
44 (2nd) <	R	27 (10th)	1.73 (9th)	WHIP	> 1.43 (3rd)	With Rainsas         0         0         0         0         0         0         0         1         0         1         5         0         7           Win: Varland (1-0)         Loss: Parrish (0-1)         Save: None         Sa	
59 (3rd) <			.254 (T-5th)		> .230 (4th)		MONTH
		····	52.0 (T-9th)	IP	> 53.0 (T-7th)	The Northwest Arkansas Naturals fell behind in the first inning and could not climb back Thursday night,	April
31 (5th) <		25 (7th)	53 (6th)	H	> 47 (3rd)	<ul> <li>falling 7-1 to the Wichita Wind Surge.</li> <li>At the top of the order, shortstop Maikel Garcia went 2-for-4, with the Naturals' first two hits of the</li> </ul>	Мау
54 (T-2nd) < 7 (T-3rd) <			<i>50 (10th)</i> 9 (T-9th)		> 32 (5th) > 1 (1st)	game, singles in the fourth and sixth innings. Sebastian Rivero reached base three times, walking	June
7 (T-3rd) < .376 (3rd) < (			37 (10th)	HR BR	> 29 (T-5th)	twice, and scoring the team's only run, also adding the only Northwest Arkansas extra-base hit, a double	July
.377 (7th) <			48 (10th)	K		in the ninth.	
.753 (5th) <				- SHO	- 0 (T-2nd)	• Robbie Glendinning drove in the Naturals' only run, singling across Rivero in the seventh when the	August
	<b>C</b> 1		CTODY			Naturals' first three batters of the inning reached base.	September
	2	RIES HI	ISTORY			<ul> <li>Starter Drew Parrish struck out three across 5.0 innings, allowing one run in the first and two in the</li> </ul>	
NWA ALL-TIME vs. V	Wind Surge.				12-9 (.571)	third, all coming against Wichita's Spencer Steer.	<b>OPPONENT</b>
NWA ALL-TIME in Sp	pringdale				5-4 (.556)	<ul> <li>After the Wind Surge struck Zach Haake for four runs in the sixth, Jonah Dipoto and Stephen Woods Jr. combined for three scoreless innings and five strikeouts to finish off the game and try to keep</li> </ul>	vs. Amarillo
NWA ALL-TIME in W	/ichita				7-5 (.583)	Northwest Arkansas within a chance to come back.	vs. Arkansas
						<ul> <li>After allowing seven runs, the Naturals' team ERA jumped up to 8.31, which currently ranks as the highest</li> </ul>	vs. Corpus Christi
2022 vs. Wind Surge						in the Minors, just ahead of the Asheville Tourists' 8.29.	vs. Frisco
2022 in Springdale.							vs. Midland
2022 in Wichita						NATURALS HITTING LEADERS NATURALS PITCHING LEADERS	
DATE H/R S	CORE	WIN	LOS		SAVE	GAMES Garcia & Rave (6) WINS Three Tied (1)	vs. San Antonio
	W, 8-6	D. Biasi	B. Law	/son	Á. Sotillet	AT-BATSMichael Massey (25) LOSSES	vs. Springfield
	W, 8-5	C. Cosby	A. Sch	erff mich	-	RUNS	vs. Tulsa
4/14/22 H					-	HITS	vs. Wichita
4/16/22 H						TOTAL BASES	
4/17/22 H						DOUBLES	DAY OF THE WEEK
5/10/22 H						TRIPLES T* Bradley & Glendinning (1) SHUTOUTS	on Monday
5/11/22 H 5/12/22 H						GAMES FINISHEDSotillet & Willeman (2)	on Tuesday
5/13/22 H						SAVES	on Wednesday
5/14/22 H						INNINGS	
5/15/22 H						nii S Diew raitisi (o)	on Thursday
7/26/22 R 7/27/22 R							on Friday
7/27/22 R 7/28/22 R						STOLEN BASES	on Saturday
7/29/22 R						ON-BASE %	on Sunday
7/30/22 R						SLUGGING %Jake Means (.433) WALKSJonah Dipoto (6)	
7/31/22 R						OPS	THIS HOMESTAND
9/6/22 R 9/7/22 R						*INDICATES LEAGUE LEADER // ^ INDICATES DOUBLE-A LEADER	Record
9/8/22 R							Team Batting Average
9/9/22 R						This Day in Naturals History	Home Runs
9/10/22 R						The Naturals are 2-7 all-time when playing on April 15	
9/11/22 R						On <u>April 15, 2011</u> , the Northwest Arkansas Naturals lost 26-5 to the San Antonio Missions at Nelson W. Wolff Municipal Stadium, though managed to set several records in the process. 26 runs, 26 hits, seven home runs,	Runs/Runs Per Game
			IT • NATURAL		AIL.COM	16 extra-base hits and 56 total bases all still stand as the most given up in a single game by the Naturals. 21	Team ERA
Dustin Dethlefs – Dir					muanaturale com	runs is the largest losing margin ever for the Naturals. 31 combined runs and 35 combined hits between the	Strikeouts
Nicholas Badders – Adam Annaratone –						two teams also still stand as single-game records in Naturals franchise history. The Missions only scored in five of the eight innings where they hit, but scored at least five runs in four of those innings.	Saves/Opportunities
Kelsey Chanler – Ma						inve of the eight minings where they mit, but scored at least five runs in four of those innings.	

Kelsey Chanler — Marketing and <i>Creative Services Assistant</i> — <u>kelse</u>	<u>y@nwanaturals.com</u>				_		
THIS WEEK IN	Monday	TUESDAY	Wednesday	Thursday	Friday	Saturday	Sunday
NATURALS BASEBALL	<b>4/11</b> OFF	<b>4/12</b> vs. Wichita W, 8-6	<b>4/13</b> vs. Wichita W, 8-5	<b>4/14</b> vs. Wichita L, 7-1	4/15 vs. Wichita 7:05 PM	4/16 vs. Wichita 6:05 PM	<b>4/17</b> vs. Wichita 2:05 PM



**NUMERICAL QUICK ROSTER** 

### **THE CHAMPS ARE HERE!**

Of the 28-man roster the Naturals rolled out for the Double-A Central Championship Series in 2021, seven players are on the Naturals' 2022 active roster, with a total of 10 returning players with the Naturals this season.

- Pitchers Yefri Del Rosario, Drew Parrish, Andrés Sotillet, Stephen Woods Jr. and Angel Zerpa were all a part of the championship celebration last year, as was catcher Tyler Cropley and outfielder Seuly Matias.
- Additionally, development list player Holden Capps was on the Naturals' championship Series roster, while development list player Gavin Stupienski and pitcher Alec Marsh both played for the Naturals in 2021.

### Follow The Leader

Manager Chris Widger enters his first season at the helm of the Naturals, after previous stops in Advanced Rookie Burlington (2019) and High-A Quad Cities (2021) managing Royals affiliates.

- 19 of the Naturals' 28 active players played for Widger with the Quad Cities River Bandits last season.
- 10 of the Naturals' 28 active players played under Widger with the . Burlington Royals, then in Quad Cities and now in Northwest Arkansas: Dante Biasi, Jonah Dipoto, Maikel Garcia, Michael Massey, Jake Means, Drew Parrish, Zack Phillips, Logan Porter, John Rave and Angel Zerpa.

#### **STAR-STUDDED ROTATION**

All five of the Naturals starting pitchers to open the season are consensus top prospects in the Royals' organization, with all five listed in MLB Pipeline's Top-30 rankings for Kansas City.

- LHP Drew Parrish started yesterday for the Naturals ... MLB Pipeline lists him at No. 29 in the system, while Baseball America has him at No. 38.
- LHP Anthony Veneziano starts today for the Naturals ... MLB Pipeline lists him at No. 17 in the system, while Baseball America has him at No. 21.
- LHP Angel Zerpa starts Saturday, April 16th for the Naturals ... MLB Pipeline lists him at No. 13 in the system, while Baseball America has him at No. 20.
- LHP Asa Lacy started the home opener on Tuesday and will go ahead on Sunday, April 17th for the Naturals ... MLB Pipeline lists him No. 72 overall in baseball, No. 4 in the system and the No. 5 left-handed pitching prospect, while Baseball America has him at No. 4 in the Royals' minor league system, the No. 4 left-handed pitching prospect.
- RHP Alec Marsh started yesterday, Wednesday, April 13th for the Naturals ... MLB Pipeline lists him at No. 12 in the system, while *Baseball America* has him at No. 11.

#### **TOOLSY TEAM**

Six active Naturals players were listed in Baseball America's 2022 Best Tools Survey of the Kansas City Royals' organization.

- CF Nick Loftin is rated as having the <u>"Best Strike-Zone Discipline"</u> in the system.
- C Sebastian Rivero is rated as being the "Best Defensive Catcher" in the system.
- SS Maikel Garcia is rated as having the "Best Infield Arm" in the system.
- RF Seuly Matias is rated as having the "Best Outfield Arm" in the system.
- LHP Asa Lacy is rated as having the <u>"Best Slider"</u> in the system. .
- LHP Angel Zerpa is rated as having the <u>"Best Control"</u> in the system.

### WALK THIS WAY

**NOTES** 

Shortstop Maikel Garcia has drawn 10 walks through the season's first five games, which is not just the most in the Texas League and all of Double-A, but tied for the third-most among ALL Minor League hitters as well.

- Garcia drew at least one walk in each of the first five games he played, while walking twice or more four times. He collected his first three-walk game on Wednesday 4/13 in the Naturals' 8-5 win over Wichita.
- In 27 plate appearances, the Venezuelan has reached base times, for a cool .593 on-base percentage (6 hits + 10 walks) ... his OBP ranks fourth in the league and is the best among gualified Naturals hitters ... he is the only Natural that has reached base in all six games this season.

Last Saturday, right-handed pitcher Collin Snider made his Major League

- Snider is one of 16 former Naturals on the Royals' 28-man Opening Day roster, one of 15 that has made their MLB debut after playing in Northwest Arkansas.
- Snider's first MLB appearance was a high-leverage situation, as he came on to pitch the 10th inning of a game tied 0-0 at Kauffman Stadium against Cleveland. He kept the Guardians off the board, with some defensive help from fellow 2021 Natural and 2022 debutante Bobby Witt Jr. and after the Royals walked it off in the bottom of the 10th for a 1-0 win, Snider was awarded his first MLB win in his debut.
- The full list of former Naturals on the Royals' active roster is: Scott Barlow, Jake Brentz, Dylan Coleman, Hunter Dozier, Cam Gallagher, Jackson Kowar, Nicky Lopez, Whit Merrifield, Adalberto Mondesi, Ryan O'Hearn, Salvador Perez, Brady Singer, Collin Snider, Gabe Speier, Josh Staumont and Bobby Witt Jr. ... note that Barlow pitched in MLB before he played for the Naturals.

### FALL LEAGUE PHENOMS

The Kansas City Royals sent nine players to the Arizona Fall League in 2021 to play for the Surprise Saguaros ... of those nine, seven are on the Naturals roster.

- Zach Haake pitched in six games (five starts) and went 1-1 with a 6.61 ERA (12 ER in 16.1 IP) and 14 strikeouts ... Asa Lacy made four starts and went 2-0 with a 2.35 ERA (2 ER in 7.2 IP) and 15 strikeouts ... Alec Marsh made one start and went 1-0 with a 27.00 ERA (4 ER in 1.1 IP) and three strikeouts ... Stephen Woods Jr. pitched in 10 games (one start) and went 0-0 with a 4.67 ERA (9 ER in 17.1 IP) with 17 strikeouts.
- Nate Eaton played in 20 games, hitting .317 (26-for-82) with a .815 OPS and 13 runs batted in, he finished fourth on the team with 38 total bases ... Seuly Matias played in 22 games, hitting .188 (15-for-80) with a .712 OPS, six home runs and 20 runs batted in, both of which were tied for the team lead ... Jake Means played in 19 games, hitting .171 (12-for-70) with a .515 OPS and five runs batted in.

PLAYER	POS	B/T
Rave, John	OF	L/L
Cropley, Tyler	C	R/R
Rivero, Sebastian	C	R/R
Grotjohn, Ryan	INF/OF	L/R
Garcia, Maikel	INF	R/R
Means, Jake	INF	R/R
Porter, Logan	C	R/R
Bradley, Tucker	OF	L/L
Loftin, Nick	INF/OF	R/R
Capps, Holden (DEV)	LHP	R/L
Marsh, Alec	RHP	R/R
Glendinning, Robbie	INF	R/R
Phillips, Zack	LHP	L/L
Eaton, Nathan	INF/OF	R/R
Lacy, Asa	LHP	L/L
Woods Jr., Stephen	RHP	R/R
Matias, Seuly	OF	R/R
Massey, Michael	INF	L/R
Parrish, Drew	LHP	L/L
Willeman, Zach	RHP	R/R
Veneziano, Anthony	LHP	L/L
Cosby, Christian	RHP	R/R
Webb, Nathan (7-IL)	RHP	R/R
Biasi, Dante	LHP	L/L
Sotillet, Ándres	RHP	R/R
Haake, Zach	RHP	R/R
Stupienski, Gavin (DEV)	INF/C	L/R
Del Rosario, Yefri	RHP	R/R
Zerpa, Angel	LHP	L/L
Dipoto, Jonah	RHP	R/R

21 22

25

26 28

29

32

34 35

38

39 41

44 45

53 55

38

12 14

34

45

55 19

8

16 4 41

21

13

15

26

25

28

17 11

29 22 53

9

2

### ALPHABETICAL QUICK ROSTER

ALFRADETICAL Q		JIEN
PLAYER	POS	B/T
Biasi, Dante	LHP	L/L
Bradley, Tucker	OF	L/L
Capps, Holden (DEV)	LHP	R/L
Cosby, Christian	RHP	R/R
Cropley, Tyler	C	R/R
Del Rosario, Yefri	RHP	R/R
Dipoto, Jonah	RHP	R/R
Eaton, Nathan	INF/OF	R/R
Garcia, Maikel	INF	R/R
Glendinning, Robbie	INF	R/R
Grotjohn, Ryan	INF/OF	L/R
Haake, Zach	RHP	R/R
Lacy, Asa	LHP	L/L
Loftin, Nick	INF/OF	R/R
Marsh, Alec	RHP	R/R
Massey, Michael	INF	L/R
Matias, Seuly	OF	R/R
Means, Jake	INF	R/R
Parrish, Drew	LHP	L/L
Phillips, Zack	LHP	L/L
Porter, Logan	C	R/R
Rave, John	OF	L/L
Rivero, Sebastian	C	R/R
Sotillet, Ándres	RHP	R/R
Stupienski, Gavin (DEV)	INF/C	L/R
Veneziano, Anthony	LHP	L/L
Webb, Nathann (7-IL)	RHP	R/R
Willeman, Zach	RHP	R/R
Woods Jr., Stephen	RHP	R/R
Zerpa, Angel	LHP	L/L
D	-	

BATTING	
LEFTIES	
RIGHTIES	
SWITCH	(
Pitching	
PITCHING	C

#### **PRO-NUN-SEE-AY-SHUNS**

2 TYLER CROPLEY (crop-lee) 21 ASA LACY (AY-suh) **39** ÁNDRES SOTILLET (ahn-DRACE soh-tee-YAY) 55 JONAH DIPOTO (dih-POH-to)

4 RYAN GROTJOHN (GROET-john) 29 ZACH WILLEMAN (will-eh-men) 41 ZACH HAAKE (hockey) BENCH COACH 23: MIKE JIRSCHLE (jursh-LEE) 8 MAIKEL GARCIA (my-KELL gar-SEE-uh) 32 ANTHONY VENEZIANO (va-neez-ee-ah-no) 45 YEFRI DEL ROSARIO (Jeffry)

25 SEULY MATIAS (soo-lee mah-TEE-as) 38 DANTE BIASI (bee-AH-zee) 53 ANGEL ZERPA (AHN-hel SAIR-pah)

11 12 13 14 15 16 17 19

### **SNIDER DEBUTS AND EARNS THE DUB!**

debut for the Kansas City Royals, the 111th Naturals alum to reach the Majors.

### NOTES

3



### 🟆 Naturals Hardware Shelf 🏆

Players of the Month

∗ TBD

#### **Pitchers of the Month**

\* TBD

#### Players of the Week

∗ TBD

#### Pitchers of the Week

∗ TBD

<b>ROYALS MONTHLY AWARDS (DOUBLE-A)</b>								
		NWA Naturals Player of the Month	NWA Naturals Pitcher of the Month					
	APRIL							
	MAY							
	JUNE							
	JULY							
ſ	AUGUST							

QUICK FACTS							
Colors	Navy Blue, Burgundy, Gold and White						
League							
	Rich Entertainment Group						
General Manager	Justin Cole (9th Season)						
Home Ballpark (Capacity)	Arvest Ballpark (7,350, 6,500 seats)						
Dimensions	<b>LF</b> - 327 <b>LCF</b> - 377 <b>CF</b> - 400 <b>RCF</b> - 378 <b>RF</b> - 325						
Wall Heights							

### **Roster Breakdown**

Age 200	Native of Australia1
Age 210	Native of Dominican Republic2
Age 224	Native of United States23
Age 236	Native of Venezuela4
Age 246	Acquired via Free Agency12
Age 255	(International F.A.)5 (MiLB F.A.)7
Age 267	Acquired via Trade2
Age 271	Acquired via First Year Player Draft 16
Age 281	(High School)1 (Rounds 1-5)5
Age 290	(2nd Year/College)0 (Rounds 6-10)5
Average Age 24 Years 146 Days	(3rd Year/College)12 (Rounds 11-20)1
Median Age 24	(4th+ Year/College)3 (Rounds 21-40)5

### **ROYALS TOP-30 PROSPECTS** (RANKING ACCORDING TO MLB PIPELINE)

#	PLAYERS (Position)	OVERALL RANKING	BASEBALL AMERICA RANKING
4	Asa Lacy (LHP)	72nd Overall /4th LHP	Royals 4 <sup>th</sup>
6	Nick Loftin (OF)		Royals 12 <sup>th</sup>
12	Alec Marsh (RHP)		Royals 11 <sup>th</sup>
13	Angel Zerpa (LHP)		Royals 20 <sup>th</sup>
17	Anthony Veneziano (LHP)		Royals 21 <sup>st</sup>
21	Maikel Garcia (SS)		Royals 28 <sup>th</sup>
23	Michael Massey (2B)		Royals 15 <sup>th</sup>
29	Drew Parrish (LHP)		Royals 38 <sup>th</sup>
30	Nate Webb (RHP)		Royals 26 <sup>th</sup>
_	Zach Haake (LHP)		Royals 27 <sup>th</sup>
-	Seuly Matias (OF)		Royals 31 <sup>st</sup>
-	Nate Eaton (3B/OF)		Royals 35 <sup>th</sup>



#### pecialty/Theme Uniforms: 2-2 **NATURALS IN-SEASON BIRTHDAYS** JUNE (2) APRIL (2) MAY (2) JULY (2) AUGUST (1) SEPTEMBER (6) 5/6 - Tucker Bradley (24) 6/2 – Asa Lacy (23) 7/11 – Zack Phillips (24) 8/20 – Nathan Webb (25) 9/1 – Anthony Veneziano (25) 4/14 – Jake Means (26) 5/14 – Alec Marsh (24) 6/10 - Stephen Woods Jr. (27) 7/12 - Logan Porter (27) 9/3 – Jonah Dipoto (26) 4/25 - Ryan Grotjohn (27) 9/4 - Seuly Matias (24) 9/23 - Yefri Del Rosario (23) 9/25 - Nick Loftin (24) 9/27 – Angel Zerpa (23)



### **N**ATURALS **T**RANSACTIONS

### **2022 BREAKING ROSTER**

**Pitchers (16):** LHP Dante Biasi, LHP Holden Capps, RHP Christian Cosby, RHP Yefri Del Rosario, RHP Jonah Dipoto, RHP Zach Haake, LHP Asa Lacy, RHP Alec Marsh, LHP Drew Parrish, LHP Zack Phillips, RHP Ándres Sotillet, LHP Anthony Veneziano, RHP Nathan Webb, RHP Zach Willeman, RHP Stephen Woods Jr. and LHP Angel Zerpa.

Catchers (3): Tyler Cropley, Sebastian Rivero, Logan Porter

Infielders (7): Nathan Eaton, Maikel Garcia, Robbie Glendinning, Ryan Grotjohn, Michael Massey, Jake Means, Gavin Stupienski

Outfielders (4): Tucker Bradley, Nick Loftin, Seuly Matias, John Rave

- 4/4 Kansas City Royals announce Breaking Roster
- 4/8 LHP **Holden Capps** placed on the development list INF **Gavin Stupienski** placed on the development list
- 4/12 RHP Nate Webb placed on the 7-day injured list







### **#36 CHRIS WIDGER • MANAGER**

- Chris Widger will manage the Naturals after guiding the River Bandits to a High-A Central championship in their first season as a Kansas City affiliate in 2021. In doing so, he was named the Minor League Manager of the Year by *Baseball America* following the 2021 season.
- 2022 marks Widger's seventh year in the Royals' organization, as he was slated to manage Advanced-A Wilmington in 2020 and led Burlington to the Appalachian League Championship Series in his first season as Manager in 2019. Prior to that, he was Wilmington's Bench Coach from 2016-18.
- Before joining the Royals organization, he managed the Independent League Camden Riversharks in 2015 and was their Pitching Coach from 2012-14.
- A third-round pick by Seattle in the 1992 Draft, Widger played in parts of 10 seasons in the Majors with the Mariners (1995-96, 2000), Expos (1997-2000), Yankees (2002), Cardinals (2003), White Sox (2005-06) and Orioles (2006), winning a World Series with Chicago in 2005.
- Widger and his wife, Whitney, reside in Pennsville, N.J., with their children: C.J., Ashlynn and Skylar.

### **#43 DERRICK LEWIS • PITCHING COACH**

- Derrick Lewis is in his third season with the Royals' organization and second as pitching coach at Northwest Arkansas.
- He spent the previous 16 seasons in the Atlanta Braves' organization, the first 14 as a Minor League pitching coach and the last two as the Pitching Coordinator.
- Pitching coach timeline: 2004-07: GCL Braves (Gulf Coast League, RK)... 2008-10: Danville Braves (Appalachian League, RK)... 2011-13: Rome Braves (South Atlantic League, A)... 2014: Lynchburg Hillcats (Carolina League, A+)... 2015-2016: Carolina Mudcats (Carolina League, A+)... 2017: Mississippi Braves (Southern League, AA)
- He played seven seasons in the Braves' organization from 1997-2003, after being selected in the 20th round of the 1997 draft.
  - Lewis and his wife, Roslyn, reside in Charlotte, North Carolina, with their daughter, Skye and Son, Lake.



### **#6 ABRAHAM NÚÑEZ • HITTING COACH**

- Abraham Núñez enters his fourth season as Northwest Arkansas' hitting coach after serving in the same capacity with High-A Wilmington (2015-2018), Class-A Lexington (2014), Rookie Advanced Burlington (2013) and the Dominican Royals (2012).
- Núñez played for parts of 12 seasons in the Majors with the Pirates (1997-2004), Cardinals (2005), Phillies (2006-2007) and Mets (2008). A switch-hitter, he owns a career average of .242 as a utility
  infielder in the big leagues, primarily playing third base, but could play all four infield positions.
- His best season came in 2005 when he batted .285 in 139 games for the National League Champion St. Louis Cardinals.
- Lifetime .346 (9-for-28) hitter in the postseason, including the 2005 National League Championship Series with St. Louis when he hit .385, though did not play in the World Series.
- Born in Santo Domingo, Dominican Republic, he now resides in Hudson, Massachusetts.

### **#27 CHRISTIAN COLÓN • Assistant Hitting Coach**

- Christian Colón returns to the organization as the Naturals Assistant Hitting Coach in 2022, following a 12-year professional career.
- He was the Royals first-round pick in the 2010 MLB Draft, scored the winning run in the 2014 AL Wild Card game and had the game-winning hit in the title-clinching Game 5 of the 2015 World Series.
   After being drafted in 2010, Colón ascended to Northwest Arkansas by 2011 and between 2011, 2012 and 2014, played 202 games for the Naturals ... in 2011, Colón led the Texas League in sacrifices
- (21), while leading the team in at-bats (491) and hits (126). His 21 sacrifices that season are the most a Naturals player has ever recorded in a single season, while 28 overall are tied for the club record. During his playing career, he made stops in Miami (2017) and Cincinnati (2019-20) ... spent 2021 with the Rich Baseball-owned Buffalo Bisons (Triple-A, Toronto) before announcing his retirement.
- He also played in parts of four seasons in the Puerto Rican Winter League.
  - Christian lives in Cave Springs, Ark. (15 minutes North of Arvest Ballpark) with his wife, Kayla, and three daughters, Marley, Mia and Lucy.

### #23 MIKE JIRSCHLE • BENCH COACH

- Mike Jirschele enters his first season as the Bench Coach for Northwest Arkansas after spending last season in the same role for Manager Chris Widger in Quad Cities.
- He served as a Special Assistant to the General Manager in 2020 and was on the Royals coaching staff as the Third Base Coach from 2014-19 and won the World Series in 2015.
- Jirschele previously managed the Triple-A Omaha franchise for 11 seasons (2003-13), leading the team to four division titles, three-straight trips to the Pacific Coast League championship round (2011-13), two PCL titles (2011, 2013) and a Triple-A Championship in 2013.
- He earned the 2011 Mike Coolbaugh Award for outstanding baseball work ethic, knowledge of the game and skill in mentoring young players on the field.
- Prior to his 11-year stint with Omaha, he served as the Royals Minor League Infield Coordinator for four years (1998-2002), while he held managerial positions with Omaha (1995-97), Wilmington (1994), Rockford (1993) and the Gulf Coast Royals (1992).
  - Jirschele was originally selected by the Texas Rangers in the fifth round of the 1977 MLB Draft and played in 999 minor league games over 13-plus seasons in the Rangers and Royals systems.

### DANNY ACCOLA • Certified Athletic Trainer

- Danny Accola is entering his seventh season with the Royals organization and first as the certified athletic trainer with the Naturals, after serving in the same role with the Quad Cities in 2021.
- He was slated to serve in that role with Wilmington in 2020 and previously filled those roles with Lexington in 2019, Burlington from 2017-18 and with Surprise in 2016.
- Accola graduated from the University of Central Missouri in 2014 and previously held an athletic training internship with the Denver Broncos in 2013.



### J. MIKKELSEN • STRENGTH & CONDITIONING COACH

- C.J. Mikkelsen will serve as the Northwest Arkansas Strength & Conditioning Coach for the second consecutive season, after being slated to fill that same role at Idaho Falls in 2020.
- He graduated in December 2019 with a master's degree in sports physiology from Texas A&M University, where he also worked as a Sports Performance Graduate
  Intern.
- Mikkelsen earned his bachelor's degree in exercise and wellness from Arizona State University in 2016. He resides in Desert Hills, Arizona.







Northwest Arkansas Naturals

6

#### Anthony Veneziano - Pitching - Stat Splits - 2022 - Regular Season

Split	Team	WL	ERA	G	GS	CG	SHO	sv	IP	HR	ER	HF	НВ	BB	IBB	SO	WHIP	AVG	AB	WP	BK	GIDP	TBF	NP-S
Away Games	NWA	01	27.00	1	1	0	0	0	0.2	0 2	2	2 0	0	) 5	0	0	7.50	.000	2	0	0	0	7	37 - 16
Night Games	NWA	01	27.00	1	1	0	0	0	0.2	0 2	2	2 0	0	) 5	0	0	7.50	.000	2	0	0	0	7	37 - 16
On Grass	NWA	01	27.00	1	1	0	0	0	0.2	0 2	2	2 0	0	) 5	0	0	7.50	.000	2	0	0	0	7	37 - 16
April	NWA	01	27.00	1	1	0	0	0	0.2	0 2	2	2 0	0	) 5	0	0	7.50	.000	2	0	0	0	7	37 - 16
On Saturdays	NWA	01	27.00	1	1	0	0	0	0.2	0 2	2	2 0	0	) 5	0	0	7.50	.000	2	0	0	0	7	37 - 16
In games following a win	NWA	01	27.00	1	1	0	0	0	0.2	0 2	2	2 0	0	) 5	0	0	7.50	.000	2	0	0	0	7	37 - 16
Starter	NWA	01	27.00	1	1	0	0	0	0.2	0 2	2	2 0	0	) 5	0	0	7.50	.000	2	0	0	0	7	37 - 16

#### Anthony Veneziano - Opposing Hitting - Stat Splits - 2022 - Regular Season

vs Left         NWA         .000         1         0         0         0         0         1         2         0         0         1.000         .000         1.000         0.00         1.000         0.00         1.000         0.00         0.000
Team is behind       NWA       .000       1       0       0       1       1       0       0       1.000       .000       1.000       <
Score is tied       NWA       .000       1       2       0       0       0       1       4       0       0       .667       .000       .667       0       0       0       0         Batting First       NWA       .000       1       1       0       0       0       0       0       .000 <td< td=""></td<>
Batting First       NWA       .000       1       1       0       0       0       0       0       0       0       0       0.000       1.000       0.000
Batting Second         NWA         .000         1         0         0         0         1         0         0         1         0         0         1         0         0         1         0         0         1         0
Batting Third       NWA       .000       1       1       0
Batting Furth       NWA       .000       1       0       0       0       1       0       0       1       000       1       000       0       0       0       0       1       000       1       000       1       000       1       000       1       000       1       000       1       000       1       000       1       000       1       000       1       000       1       000       1       000       1       000       0       000       0       000       0       000       0       000       0       000       0       000       0       000       0       000       0       000       0       000       0
Batting Sirth       NWA       .000       1       0       0       0       0       1       0       0       1.000       .000       1.000       0.000       1.000       0       0       0       0       0       0       0       0       0       1       1       0       0       1.000       .000       1.000       0.000       1.000       0
Batting Sixth         NWA         .000         1         0         0         1         1         0         0         1         0         0         1         0         0         1         0         0         1         0         0         1         0         0         1         0         0         1         0         0         1         0         0         1         0         0         1         0         0         1         0         0         1         0
Batting Seventh       NWA       .000       1       1       0       0       1       1       0       0       1       1       0
Leading Off       NWA       .000       1       1       0       0       0       0       0       0       0       0       0.000       .000       .000       .000       0       0       0       0       0       0       0       0       0.000       .
First Ining       NWA       .000       1       2       2       0       0       0       2       5       0       0       1       0       .714       0       0       0       0       0         Bases Empty       NWA       .000       1       1       0       0       0       0       1       0       0       .500       .000       .500       .000       .500       0
Bases Empty       NWA       .000       1       1       0       0       0       1       0       0       1       0       0       1       0       0       1       0       0       1       0       0       1       0       0       1       0       0       1       0       0       1       0       0       1       0       0       1       0       0       1       0       0       1       0
Runner at 1st       NWA       .000       1       1       0       0       0       1       0       0       1       0       0       .500       .000       .500       0       0       0       0         Runners at 1st & 2nd       NWA       .000       0
Runners at 1st & 2nd       NWA       .000       0<
Runners at 1st & 3rd       NWA       .000       1       0       0       0       0       0       0       1       0       0       1.000       .000       1.000       0
Bases Loaded       NWA       .000       1       0       0       0       0       2       2       0       0       1.000       .000       1.000       0       0       0       0       0       2       2       0       0       1.000       .000       1.000       0       0       0       0       0       0       2       2       0       0       1.000       .000       1.000       0       0       0       0       0       0       0       0       0       0       0       0       2       2       0       0       1.000       .000       1.000       0
Runners On       NWA       .000       1       1       0       0       0       2       4       0       0       .800       .000       1.800       0       0       0       0         Scoring Position       NWA       .000       1       0       0       0       2       3       0       0       1.000       .000       1.000       0       0       0       0         No Outs       NWA       .000       1       1       0
Scoring Position         NWA         .000         1         0         0         0         2         3         0         0         1.000         .000         1.000         0         0         0         0         0         0         2         3         0         0         1.000         .000         1.000         0
No Outs         NWA         .000         1         1         0 </td
One Out         NWA         .000         1         1         0         0         0         1         0         0         1         0         0         1         0         0         1         0         0         0         1         0         0         0         1         0         0         1         0         0         1         0         0         0         1         0         0         1         0         0         1         0         0         1         0         0         1         0         0         0         1         0         0         0         2         4         0         0         1.000         .000         1.000         0
Two Outs         NWA         .000         1         0         0         0         0         2         4         0         0         1.000         .000         1.000         0
Ahead in Count         NWA         .000         1         2         0
Behind in Count         NWA         .000         1         0         0         0         0         2         5         0         1.000         .000         1.000         0 <t< td=""></t<>
0-1 Count NWA .000 0 0 0 0 0 0 0 0 0 0 0 0 0 0 0 0 0
0-2 Count NWA .000 1 1 0 0 0 0 0 0 0 0 0 .000 .000 0 0 0
1-0 Count NWA .000 0 0 0 0 0 0 0 0 0 0 0 0 0 0 0 0 0
1-1 Count NWA .000 0 0 0 0 0 0 0 0 0 0 0 0 0 0 0 0 0
1-2 Count         NWA         .000         1         1         0
2-0 Count NWA .000 0 0 0 0 0 0 0 0 0 0 0 0 0 0 0 0 0
2-1 Count NWA .000 0 0 0 0 0 0 0 0 0 0 0 0 0 0 0 0 0
2-2 Count NWA .000 0 0 0 0 0 0 0 0 0 0 0 0 0 0 0 0 0
3-0 Count NWA .000 1 0 0 0 0 0 1 1 0 0 1.000 .000 1.000 0 0 0
3-1 Count NWA .000 1 0 0 0 0 1 2 0 0 1.000 .000 1.000 0 0 0
3-2 Count NWA .000 1 0 0 0 0 0 0 2 0 0 1.000 .000 1.000 0 0 0 0
Pitcher         NWA         .000         1         2         0         0         0         2         5         0         0         .714         .000         .714         0         0         0         0







### **#32 ANTHONY VENEZIANO**

Born: Sept. 1, 1997 in Hackettstown, NJ (Age 24)

HEIGHT/WEIGHT: 6-5/205 lbs

Season with Naturals: 1st Season

**DRAFT:** Round 10 - 2019 (Kansas City Royals)

**COLLEGE:** Coastal Carolina University (Conway, SC)

**HIGH SCHOOL:** Warren Hills Regional HS (Washington, NJ)

#### **SCOUTING REPORT**

Ranked by Baseball America as the No. 21 Royals prospect Ranked by MLB Pipeline as the No. 17 Royals prospect

Deceptive on the mound with a three-quarters arm slot with a good, repeatable motion ... had some kinks in his delivery to work out last season (not dropping his front arm and staying loaded in his back leg so he could drive through the baseball) FASTBALL: Elevates the pitch ... saw a burst in velocity over last season, averaging 94-95 mph with late life and at times hitting 98-100 mph.

<u>SLIDER:</u> Above average pitch with slurvey motion that gets swings and misses, but he commands inconsistently. <u>CHANGEUP:</u> Average pitch with some tumble and fade that is a major focus for improvement this season.

#### 2022 SEASON

• Could not pitch out of the first inning on 4/9 @ SPR, walked 5 and allowed two runs on 37 pitches, faced 7 batters.

#### CAREER NOTES

#### 2021

- Spent the entire year with Quad Cities (A+), were he was named the River Bandits' Pitcher of the Year ... across 22 starts, went 6-4 with a 3.75 ERA (39 ER in 93.2 IP), while striking out 127 and walking just 37 ... appeared twice in the High-A Central All-Star team, recognized as the league's Pitcher of the Year, as well as the left-handed starting pitcher representative on the All-Star team.
- His 127 strikeouts ranked as the most in the Royals' organization, while 22 games started was tied for second and 93.2 innings ranked seventh ... among Royals minor league pitchers who threw at least 90.0 innings, ranked first with 12.20 K/9 and a 32.3% K% ... his 3.75 ERA was fourth, while a .220 opponents' batting average and 1.21 WHIP both placed third in the system.
- Among all pitchers at High-A in 2021, only one struck out more batters.
- Tied for the High-A Central lead in strikeouts, tied for third in games started ... also ranked first in the league in K/9, K% and placed 13th in innings pitched.
- Went at least 5.0 innings in nine of his 22 starts, including five of his last eight.
- Struck out five or more batters in 16 of 22 starts, including 13 straight between 6/13 and 8/22.
- Allowed two runs or less in 15 of 22 starts, with five scoreless starts (all 5.0 innings or more).
- Started Game 2 of the High-A Central Championship Series on 9/22 against Cedar Rapids for the River Bandits ...
- threw 3.2 scoreless innings, allowing just two hits and one walk while striking out four in a 6-0 win over the Kernels.
- Entered 2021 as an unranked prospect, ended the year ranked by Baseball America as the No. 30 Royals prospect 2019

#### 2019

- Spent his first season in pro ball with Idaho Falls (R) in the Pioneer League ... pitched in 13 games (11 starts) and went 3-4 with a 5.59 ERA (29 ER in 46.2 IP), while striking out 44 batters.
- Did not allow an earned run in the first four games (11.0 innings) of his career, a four-outing (two start) span between 6/17 and 7/3, striking out nine batters along the way.
- Pitched twice for the Chukars in the Pioneer League playoffs, including 4.0 scoreless, no-hit innings of relief to earn the win in Game 2 of the Pioneer League Championship Series on 9/14 at Ogden.

#### COLLEGE (COASTAL CAROLINA, 2017-2019)

- Attended Coastal Carolina University, where he pitched in 49 games (35 starts) across three seasons with the Chanticleers (Sun Belt Conference) and went 14-6 with a 5.04 ERA (99 ER in 176.2 IP) with 187 strikeouts.
- Held opponents to a .258 batting average for his career, which ranks 25th all-time in CCU's career record books ... his
  career average of 9.53 strikeouts per nine innings ranks eighth all-time and his 14 career wins are tied for the 31st
  most wins in school history.
- JUNIOR (2019): Went 5-3 with 85 strikeouts in 78.0 innings (9.8 K/9) over 21 appearances (14 starts) ... ranked seventh in the Sun Belt and first on the team with his 85 strikeouts on the season.

#### MISCELLANEOUS

- Full name is <u>Anthony James Veneziano</u> ... resides in Hackettstown, New Jersey during the offseason.
- Graduated from Warren Hills High School (N.J.) in 2016, where he had a 0.74 ERA and 64 strikeouts in 47.1 innings as a senior ... threw 9.0 no-hit innings with 16 strikeouts in a game that year, but got a no-decision in his school's 1-0 loss in 11 innings.

Season / Career Highs									
SE/	ASON		CARE	AREER					
4/9/22 @ Springfield	0.2	INNINGS PITCHED	6.0, <i>2x</i>	Last: 7/30/21 vs. South Bend					
	-	HITS ALLOWED	12	7/29/19 vs. Missoula					
4/9/22 @ Springfield	2	<b>RUNS ALLOWED</b>	9	7/29/19 vs. Missoula					
4/9/22 @ Springfield	2	EARNED RUNS ALLOWED	8	7/29/19 vs. Missoula					
	-	HOME RUNS ALLOWED	4	7/24/21 vs. Peoria					
4/9/22 @ Springfield	5	WALKS ALLOWED	3, 7x	Last: 7/7/21 @ Wisconsin					
	-	STRIKEOUTS	10	7/30/21 vs. South Bend					
4/9/22 @ Springfield	7	BATTERS FACED	24, <i>3x</i>	Last: 6/19/21 vs. Wisconsin					
4/9/22 @ Springfield	37	PITCHES THROWN	86	7/30/21 vs. South Bend					
	-	SCORELESS STREAK	14.0 IP	8/17/21 to 9/4/21					

VEN	IEZIAI	NO 2	202	2 Ru	N Su	PPOF	<b>кт (S</b>	TART	s On	ILY)	
RUNS SCORED	0	1	2	3	4	5	6	7	8	9	10+
Games	1										
PLAYER W-L	0-1										
Team W-L	0-1										

		2022	GAME-	-By-Game (	Nor	TH	WES	5T /	Ari	KAN	ISA	s, I	AA	)	
DA	TE	<b>OPPONENT</b>	RES	LEFT GAME	DEC	IP	Η	R	ER	HR	HB	BB	<b>SO</b>	BF	NP-S
4/9	/22	@ Springfield	L, 14-11	Top 1st, losing 2-0	L	0.2	0	2	2	0	0	5	0	7	37 - 10
•															

#### VENEZIANO vs. WICHITA IN 2022

W L ERA G GS CG SHO GF HLD SV SVO IP H R ER HR HB BB IBB SO AVG WHIP

#### VENEZIANO vs. Wichita Hitters in 2022 R AVG AB H 2B 3B HR RBI BB S0 PLAYER AVG AB H 2B 3B HR RBI BB S0

# PLAYER AVG AB H 2B 3B HR RBI BB SO PLAYER AVG AB H 2B 3B HR RBI BB SO

										Mı	NOR	Le	AGU	E C	ARE	ER											
SEASON	TEAM	W	L	ERA	G	GS	CG	SHO	SV	SV	IP	Н	R	ER	HR	HB	BB	IBB	<b>SO</b>	WHIP	AVG	AB	WP	BK	GIDP	TBF	NP-S
2019	Idaho Falls (R)	3	4	5.59	13	11	0	0	1	1	46.2	65	35	29	6	3	13	0	44	1.67	.323	201	4	0	3	219	822-516
2020											Did	not pla	ay (no n	ninor lea	igue sei	ason)											
2021	Quad Cities (A+)	6	4	3.75	22	22	0	0	0	0	93.2	76	46	39	11	10	37	0	127	1.21	.222	342	9	0	7	393	1577 - 1027
2022	NW Arkansas (AA)	0	1	27.00	1	1	0	0	0	0	0.2	0	2	2	0	0	5	0	0	7.50	.000	2	0	0	0	7	37 - 16
	TOTAL	9	9	4.47	36	34	0	0	1	1	141.0	141	83	70	17	13	55	0	171	1.39	.259	545	13	0	10	619	2436-1559



### **BULLPEN BRIEFS**



1.00	NATURALS		
	PLAYER	QUICK NOTES	<b>CAREER HIGHS</b>
	LHP-R/L+6'1" +194 + 3/24/1995 (27) 2017 MLB Draft – Round 8 (U. of Central Oklahoma)	<ul> <li>2021: Began the season on the Naturals' 60-Day IL and split the season between the Arizona Complex League, Quad Cities (A+) and NW Arkansas combined between three levels, went 4-2 across 22 games (three starts) with a 5.79 ERA (24 ER in 37.1 IP) and 36 strikeouts.</li> <li>2019: Split the season between Wilmington (A+) and NW Arkansas (AA), pitching in 39 games out of the bullpen for the Blue Rocks and Naturals with a combined 2.61 ERA (15 ER in 51.2 IP) and 55 strikeouts.</li> </ul>	IP         5.0         (5x) Last: 9/3/17 vs. Orem           K         7         (2x) Last: 7/1/18 vs. Asheville           BB         3.7/725/17         Missoula           H         8         (3x) Last: 9/3/17 vs. Orem           R         7         9/9/17         0 gden           VD         6/07/04         0 gden
	Born/Resides: Lawton, Oklahoma <b>177</b> ZACK <b>PHILLIPS</b> LHP-L/L-6'1" • 170 • 7/11/1998 (23) 2019 MLB Draft – Round 27 (Ole Miss) Born: Sierra Vista, Arizona • Resides: Texarkana, Arkansas	CONSECUTIVE BATTERS RETIRED:         SCORELESS STREAK:           • 2021: Split the season between Columbia (A) and Quad Cities (A+), combining to pitch in 25 games out of the bullpen with an 0-4 record, but three saves and a 2.06 ERA (11 EN in 48.0 IP) while walking just 13 and striking out 51 16 of his 25 total appearances were scoreless.           • 2019: After being drafted, was assigned to Burlington (R) in the Appalachian League and pitched in 20 games out of the bullpen for the B-Royals, going 4-1 with two saves and a 2.15 ERA (9 ER in 37.2 IP), while striking out 29.           CONSECUTIVE BATTERS RETIRED: 0         SCORELESS STREAK: 0.0 IP	NP         95         (8/28/17 @ Ogden           IP         4.0         (2x) Last: 9/18/21 vs. South Bend           K         6         7/13/21 @ Myrtle Beach           BB         4         4/9/22 @ Springfield           H         6         (2x) Last: 9/18/21 vs. South Bend           R         8         4/9/22 @ Springfield           NP         60         4/9/22 @ Springfield
Ő	<b>18</b> ALEC MARSH RHP • R/R • 6'3" • 220 • 5/14/1998 (23) 2019 MLB Draft – Round 2, 70th Overall (Arizona State) Born: Waukesha, Wisc. • Resides: Milwaukee, Wisc.	Ranked as the No. 11 prospect in the Royals' minor league system, according to <i>Baseball America</i> the No. 12 prospect in the Royals' organization according to MLB Pipeline.     2021: Broke camp with NW Arkansas (AA) and made six starts for the Naturals, before missing the rest of the year with an injury went 1-3 with a 4.97 ERA (14 ER in 25.1 IP) with 42 strikeouts (14.92 K/9) over his first 8.1 Double-A innings: 8.1 hitless and scoreless innings.     CONSECUTIVE BATTERS RETIRED: 0     SCORELESS STREAK: 3.0 IP (4/13/2022)	IP         6.0         5/14/21 vs. Tulsa           K         11         5/14/21 vs. Tulsa           BB         4         5/28/21 vs. San Antonio           H         9         5/21/21 as Springfield           R         4         (3x) Last: 6/3/21 vs. Tulsa           NP         85         5/8/21 @ Arkansas
	21 ASA LHP • L/R • 6'4" • 215 • 6/2/1999 (22) 2020 MLB Draft – Round 1, 4th Overall (Texas A&M) Born: Bryan, Texas - Resides: Kerryille, Texas	Ranked as the No. 2 prospect in the Royals' minor league system, according to <i>Baseball America</i> , also BA's No. 4 left-handed pitching prospect the No. 72 overall prospect, No. 4 prospect in the Royals' organization and No. 5 left-handed pitching prospect according to <i>MLB Pipeline</i> listed as having the "Best Silder" among KC's prospects in the 2021 AND 2022 Best Tools survey from Baseball America. <b>2021</b> : Spent his first professional season with Quad Cities (A+) and made 14 starts with the River Bandits, going 2-5 with a 5.19 ERA (30 ER in 52.0 IP) and 79 strikeouts, before being placed on the Injured List on 7/27 and missed the rest of the season. <b>CONSECUTIVE BATTERS RETIRED:</b> 1 (4/12/2022) <b>SCORELESS STREAK</b> : 0.1 IP (4/12/2022)	IP         6.0         7/3/21 vs. Cedar Rapids           K         9         (3) Last: /3/21 vs. Cedar Rapids           BB         6         5/12/21 vs. Cedar Rapids           H         6 6/22/21 @ Beloit           R         5 /5/30/21 @ Dayton           NP         83         7/8/21 @ Wisconsin
	Born: New Hyde Park, N.Y • Resides: Huntington Station, N.Y.	<ul> <li>2021: Spent the entire season with NW Arkansas (AA), beginning the season as a starting pitcher and finishing the year as a reliever in 22 games (7 starts, 15 relief appearances), went 5-7 with a 7.42 ERA (39 ER in 47.11P), while walking 45 and striking out 48.</li> <li>2018-19: Missed 2018 due to injury, went 9-3 in 2019 selected by Kanasas (try with the fourth overall pick in the Rule 5 Draft (12/12/2019).</li> <li>2016-17: Played two seasons in the Giants organization, reaching Class-A, traded to Tampa Bay December 20 in the 3B Evan Longoria deal.</li> <li>CONSECUTIVE BATTERS RETIRED: 3</li> <li>SCORELESS STREAK: 1.0 IP (4/14/2022)</li> </ul>	R         7         6/18/21 @ San Antonio           NP         96         6/12/17 vs. Greenville
	28 DREW DARRISH LHP · L/L · 5'11" · 195 · 12/8/1997 (24) 2019 MLB Draft – Round 8 (Florida State) Bom: Cape Canaveral, Florida · Resides: Rockledge, Florida		IP         7.0         (2x) Last: 8/27/21 vs. Springfield           K         9         (2x) Last: 7/10/21 @ Wichita           BB         5         82/1/21 @ Wichita           H         7         9/12/21 @ Wichita           R         5         6/10/21 @ Frisco           NP         91         8/27/21 vs. Springfield
	29 ZACH RHP • R/R • 6'3" • 215 • 3/27/1996 (26) Traded from Los Angeles (NL) as PIBNL – 10/20/2021 Born/Resides: Napoleon, Ohio	<ul> <li>2021: Joined the Royals as the Player to be Named Later in the deal that originally sent LHP Danny Duffy from the KC to LA on 7/30 spent the entire 2021 season with Tulsa (AA), going 3-2 with three saves across 33 relief appearances with a 3.78 ERA (20 ER in 47.2 IP) while striking out 59 28.2% K% and 11.14 K/9 both ranked 14th in the Dodgers organization among pitchers who threw at least 45.0 innings.</li> <li>2019: Pitched in 21 games (6 starts) for Great Lakes (A) and went 4-7 with two saves and a 5.38 ERA (48 ER in 80.1 IP) and 55 strikeouts.</li> <li>CONSECUTIVE BATTERS RETIRED: 1 (4/13/2022)</li> </ul>	IP         6.0         8/31/19 @ Lake County           K         7         (2x) Last: 7/3/19 vs. Lansing           BB         5         7/14/19 @ Peoria           H         11         5/19/19 @ West Michigan           R         8         5/19/19 @ West Michigan           NP         69         8/15/19 @ West Michigan
	<b>32</b> ANTHONY VENEZIANO LHP·L/L+66°-200-9/1/1997 (24) 2019 MLB Drdt - Round 10 (Costal Carolina) Born/Resides: Hackettstown, New Jersey	Ranked as the No. 21 prospect in the Royals' minor league system, according to Baseball America the No. 17 prospect in the Royals' organization according to MLB Pipeline.     2021: Named Quad Cities (A+) Pitcher of the Year across 22 starts, went 6-4 with a 3.75 ERA (39 ER in 93.2 IP), while striking out an organization-best 127 and walking just 37 named the High-A Central Pitcher of the Year and All-Star left-handed starting pitcher.     CONSECUTIVE BATTERS RETIRED: 0     SCORELESS STREAK: 0.0 IP	IP         6.0         (2x) Last: 7/30/21 vs. South Bend           K         10         7/30/21 vs. South Bend           BB         5         4/9/22 @ Springfield           H         12         7/29/19 vs. Missoula           R         9         7/29/19 vs. Missoula           NP         86         (7/30/21 vs. South Bend
	<b>34</b> CHRISTIAN RHP-R/R-65" • 215 • 12/21/1996 (25) 2018 MLB Draft - Round 14 (Chapman University) Born/Resides: Placentia, California	<ul> <li>2021: After pitching five games in May with Columbia (A), was promoted to Quad Cities (A+) on 6/3, where he remained through the end of the season across 25 combined games (10 starts), went 5-4 with a 4.15 ERA (40 EK in 86.2 IP) while striking out 104 and walking just 23 among Royals Minor League pitchers who threw at least 80.0 innings, ranked first with a 2.39 B8/9 and 4.52 K/BB, fifth with a 10.80 K/9 and 29.1% (%) also ranked third among that group of pitchers in WHIP (1.17), fourth in BABIP (.299) and sixth in ERA (4.15).</li> <li>CONSECUTIVE BATTERS RETIRED: 2 (4/13/2022)</li> </ul>	K         8         6/15/21 Vs. Wisconsin           BB         4         7/10/19 vs. Ogden           H         10         7/22/19 @ Missoula           R         9         7/22/19 @ Missoula           NP         87         9/7/21 vs. Peoria
	ATE         Z-DAY INJURED LIST           RHP - RR • 62" • 215 • 10(6)1995 (26)         2016 MLB Draft - Round 34 (Lee's Summit North HS)           Born: Kansas (ity, MO - Resides: Lee's Summit, MO         Image: Summit North HS)	Ranked as the No. 26 prospect in the Royals' minor league system, according to Baseball America.     2021: Between Columbia (A) and Quad Cities (A+), went 4-3 across 35 games with a 3.94 ERA (26 ER in 59.1 IP) and 89 strikeouts his five saves were tied for sixth in the system, while 37.7% K% ranked 3rd (min. 50 IP) added to Kansas City's 40-man roster on Nov. 19, 2021.     MISC: Was on the Kansas City Royals grounds crew as a high schooler in 2014 and 2015, and was given a World Series ring.     CONSECUTIVE BATTERS RETIRED: SCORELESS STREAK:	IP         7.0         (2x) Last: 8/2/19 vs. Billings           K         10         (3x) Last: 8/2/19 vs. Billings           BB         5         6/24/18 @ 0rem           H         10         8/20/17 @ Bluefield           R         11         8/20/17 @ Bluefield           NP         03         7/8/17 @ Danville
	<b>38</b> DANTE BIASI LHP-L/L-6'0' • 200 • 12/22/1996 (25) 2019 MLB Draft - Round 6 (Penn State) Born: Wilkes Barre, Penn. • Resides: Hazleton, Penn.	<ul> <li>2021: Spent the entire season with Quad Cities (A+), going 5-2 with two saves across 24 games (six starts) with a 3.77 ERA (30 ER in 71.2 IP) and 84 strikeouts first 16 appearances of the year all came in relief, six of his last eight were starts, including four straight to end the year.</li> <li>2019: Pitched in seven games for Burlington (R), going 1-0 with a 2.50 ERA (5 ER in 18.0 IP) and 24 strikeouts to just three walks.</li> <li>COLLEGE: Across 28 games (27 starts) at Penn State, went 6-12 with a 3.76 ERA (57 ER in 136.1 IP) while striking out 153 and walking just 69.</li> <li>CONSECUTIVE BATTERS RETIRED: 6 (4/12/2022)</li> </ul>	IP         5:0         6/5/21 vs. Beloit           K         7         (3x) Last; 8/26/21 vs. Wisconsin           BB         5         (2y)21 vs. Cedar Rapids           H         5         (2x) Last; 8/26/21 vs. Wisconsin           R         5         (2x) Last; 5/30/21 @ Dayton           NP         75         8/26/21 vs. Visconsin
Ô	<b>39</b> Signed 7/4/2015 as an International Free Agent Born: Cumana, Venezuela - Resides: Surce, Venezuela	His 55 career games pitched for Northwest Arkansas are the most among active pitchers.     2021: Began the season with Omaha (AAA) and split the season between the Storm Chasers and NW Arkansas (AA), pitching in 34 games (1 start) with a 5.5 LERA (28 EI in 45.2 IP) pitched for Vienezuela in the WBSC Baseball Americas Olympic Qualifying event May 31 to June 5.     2019: Spent the entire year with NW Arkansas (AA), going G-1 across 34 games (four starts) with a 3.35 ERA (28 ER in 75.1 IP) his six victories ranked tied for third in the Texas League among pitchers who started five games or fewer.     CONSECUTIVE BATTERS RETIRED: 1 (4/12/2022) SCORELESS STREAK: 4.2 IP (4/8/2022 to 4/12/2022)	IP         9.0         7/7/18 vs. Greensboro           K         10         7/7/18 vs. Greensboro           BB         4         9/2/18 vs. Greensboro           H         11         (3x) Last: 6/21/18 vs. Charleston           R         9         6/21/18 vs. Charleston           NP         115         7/7/18 vs. Greensboro
	<b>4</b> <b>RHP</b> • LRR • 6'4" • 186 • 10/8/1996 (25) 2018 MLB Draft – Round 6 (University of Kentucky)	Ranked as the No. 27 prospect in the Royals' minor league system, according to <i>Baseball America</i> .     2021: Assigned to Quad Cities (A+) to begin the season and pitched for the River Bandits for the first two months, before missing six weeks with an oblique injury in 15 games (14 starts), went 4-1 with a 3.35 ERA (20 ER in 53.2 IP), striking out 58 assigned to the Surprise Saguaros of the Arizona Fall League and pitched in six games (five starts) and went 1-1 with a 6.61 ERA (12 ER in 16.1 IP) while striking out 14. CONSECUTIVE BATTERS RETIRED: 1 (4/14/2022)     SCORELESS STREAK: 0.1 IP (4/14/2022)	IP         6.0         (3x) Last: 6/18/21 vs. Wisconsin           K         12         4/27/19 vs. Greenville           BB         6         6/23/19 vs. Greenville           H         9         5/26/21 @ Dayton           R         6         8/12/19 vs. Hickory           NP         95         4/27/19 vs. Greenville
	45 YEFRI DEL ROSARIO RHP-R/R-6'2" • 180 • 9/23/1999 (22) Signed 12/5/2017 as a Minor League Free Agent Bom/Resides: Miches, Dominican Republic	<ul> <li>2021: Spent the entire season with Northwest Arkansas, pitching in 26 games (11 starts) and going 2-4 with a 5.99 ERA (47 ER in 70.2 IP ranked third on the Naturals pitching staff in strikeouts (78) and innings pitched (70.2), and fifth in both games pitched and games started.</li> <li>2019: Did not pitch due to injury had a nerve issue in his right bicep, only treatment was rest.</li> <li>2017: Posted a 3.62 ERA in 37.1 IP between the DSL &amp; GCL Braves granted free agency on 11/21/2017 after MLB investigation into the Braves.</li> <li>CONSECUTIVE BATTERS RETIRED: 2 (4/9/2022)</li> <li>SCORELESS STREAK: 0.2 IP (4/9/2022)</li> </ul>	NP 95 6/22/18 vs. Asheville
	<b>53</b> ANGEL <b>LHP</b> -L/L-6'0" • 220 • 9/27/1999 (22) Signed 6/26/2016 as an International Free Agent Bom: Valle De La Pascua, Venz. • Resides: Anaco, Venz.	Ranked as the No. 20 prospect in the Royals' minor league system, according to Baseball America the No. 13 prospect in the Royals' organization according to MLB Pipeline listed as having the "Best Control" among Royals' pitching prospects in the 2022 Best Tools survey from BA.     2021: Began the season in Quad Cities (A+) and after stops with NW Arkansas (AA) and Omaha (AAA), made his Major League debut on Sept. 30 vs. Cleveland, pitching 5.0 innings and allowing two runs with four strikeouts 108 strikeouts between the three MiLB levels ranked Bth among Royals minor pitchers, as did 88.1 innings pitched.     CONSECUTIVE BATTERS RETIRED: 5 (4/10/2022)     SCORELESS STREAK: 0.1 IP (4/10/2022)	K107/20/17 @ DSL Astros Blue BB4(2x) Last: 8/18/18 @ AZL Mariners
	<b>55</b> JONAH DIPOTO RHP • R/R • 6'1" • 225 • 9/3/1996 (25) 2019 MLB Draft – Round 35 (University of San Diego) Born: Queens, New York • Resides: San Diego, California	<ul> <li>2022: Pitched a scoreless Cactus League inning with a strikeout on 3/29 against his dad's Seattle Mariners.</li> <li>2021: Pitched 22 games for Quad Cities, went 1-0 with eight saves (in 10 chances) and a 3.19 ERA (11 ER in 31.0 IP) and 39 strikeouts eight saves ranked tied second in the Royals' system 15 of his 22 outings were scoreless, only allowing more than one run three times.</li> <li>MISC: Full name is Jonah Seaver Dipoto, after Tom Seaver father Jerry Dipoto is currently the General Manager of the Seattle Mariners.</li> <li>CONSECUTIVE BATTERS RETIRED: 3</li> </ul>	IP         3.0         (4x) Last: 5/16/21 vs. Cedar Rapids           K         6         5/16/21 vs. Cedar Rapids           BB         4         (2x) Last: 4/8/22 @ Springfield           H         4         6/25/19 @ AZL Padres 1           R         3         (4x) Last: 7/30/21 vs. South Bend           NP         44         (2x) Last: 5/16/21 vs. Cedar Rapids





WHIP

AVG

1.74

.271

1.71

.224

NATURAL	S <b>R</b> ELIEVERS	Entra	NCE SIT	UATION		NNI	NG	En	TER	ING	Тн	e G	AM	3	INHER	ited <b>R</b> ui	NNERS	1-2	2-3 <b>I</b> NNI	INGS
PITCHER	LAST APPEARANCE	LEAD	TRAIL	TIED	1	2	3	4	5	6	7	8	9	10+	BR INHER.	<b>BR SCORE</b>	% SCORE	TOTAL	POSSIBLE	% 1-2-3
38 Biasi, Dante	4/12 vs. Wichita (3.0 IP)	1	-	-	-	-	-	-	1	-	-	-	-	-	-	-	-	1	3	33.3%
34 Cosby, Christian	4/13 vs. Wichita (2.1 IP)	-	1	1	-	-	-	1	1	-	-	-	-	-	3	2	66.7%	1	4	25.0%
45 Del Rosario, Yefri	4/9 @ Springfield (2.1 IP)	-	1	-	-	-	1	-	-	-	-	-	-	-	3	3	100.0%	0	2	0.0%
55 Dipoto, Jonah	4/14 vs. Wichita (2.0 IP)	-	2	-	-	-	-	-	-	1	1	-	-	-	-	-	-	0	2	0.0%
41 Haake, Zach	4/14 vs. Wichita (1.0 IP)	-	2	-	-	-	1	-	-	1	-	-	-	-	-	-	-	2	5	40.0%
17 Phillips, Zack	4/9 @ Springfield (2.0 IP)	-	1	-	1	-	-	-	-	-	-	-	-	-	3	0	0.0%	0	1	0.0%
39 Sotillet, Andres	4/12 vs. Wichita (2.0 IP)	1	-	1	-	-	-	-	-	-	1	1	-	-	2	0	0.0%	3	4	75.0%
29 Willeman, Zach	4/13 vs. Wichita (2.0 IP)	1	1	-	-	-	-	-	-	-	-	2	-	-	-	-	-	1	4	25.0%
22 Woods Jr., Stephen	4/14 vs. Wichita (1.0 IP)	-	2	-	-	-	-	-	-	1	-	-	1	-	-	-	-	1	3	33.3%
		-	-	-	-	-	-	-	-	-	-	-	-	-	-	-	-	-	-	-
		-	-	-	-	-	-	-	-	-	-	-	-	-	-	-	-	-	-	-
		3	10	2	1	0	2	1	2	3	2	3	1	0	11	5	45.5%	9	28	32.1%

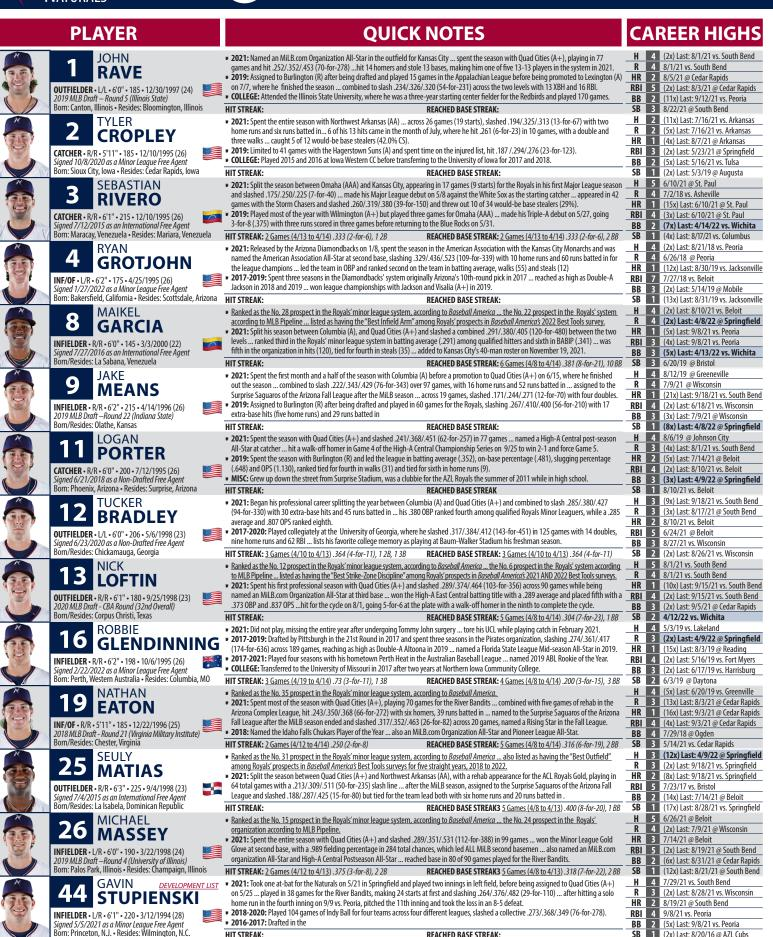
	S <sup>.</sup>	TART	ing P	ITCHER	Splits		1sт P	итсн S	TRIKES	1-2	2-3 Inni	NGS	NATURALS S	TARTERS V	s. Relievers
	PITCHER	GS	W-L	TEAM W-L	<b>R SUPPORT</b>	SUPPORT/START	FPS	TBF	% <b>FPS</b>	TOTAL	POSSIBLE	% 1-2-3	STARTERS		RELIEVERS
29	Parrish, Drew	2	0-1	1-1	2	1.00	22	38	57.9%	3	8	37.5%	0-3	W-L	3-0
32	Veneziano, Anthony	1	0-1	0-1	0	0.00	3	7	<b>42.9</b> %	0	0	-			
53	Zerpa, Angel	1	0-1	0-1	2	2.00	9	15	60.0%	0	2	0.0%	9.31	ERA	7.71
21	Lacy, Asa	1	0-0	1-0	8	2.00	6	19	31.6%	1	4	25.0%	19.1	INNINGS	32.2
18	Marsh, Alec	1	0-0	1-0	2	2.00	12	18	66.7%	2	4	50.0%	l ———		
													17 (5)	HITS (HR)	36 (4)
		6			14	2.33	52	97	<b>53.6</b> %	6	18	33.3%	20 (20)	R (ER)	30 (28)
													16	BB	21
													21 (9.78)	K (K/9)	27 (7.44)

					NATUR	als <b>P</b> itch	IER	PICKOFF L	_OG				
	DATE	INNING	PITCHER	RUNNER	BASE	OUT #		DATE	INNING	PITCHER	RUNNER	BASE	OUT #
_													



### HITTER HIGHLIGHTS







11





AT-BAT LOG

RESULT

Walk

BATTER

So Nice, They Did it	Mu	ILTI-	Ніт	Gan	NES	Mυ	LTI-İ	Run	GA	MES	Μu	ILTI-	RBI	Gan	MES	Μι	JLTI-	BB	Gan	NES	Μ	ULTI	-K (	Gam	ES	Μι	JLTI-	SB	Gam	ES
Twice (Or More)	2	3	4	5+	Т	2	3	4	5+	Т	2	3	4	5+	Т	2	3	4	5+	Т	2	3	4	5+	T	2	3	4	5+	T
12 Bradley, Tucker	1	-	-	-	1	1	-	-	-	1	-	-	-	-	-	-	-	-	-	-	-	-	-	-	-	-	-	-	-	-
2 Cropley, Tyler	-	-	-	-	-	-	-	-	-	-	-	-	-	-	-	-	-	-	-	-	-	-	-	-	-	-	-	-	-	-
19 Eaton, Nathan	2	-	-	-	2	-	-	-	-	-	-	-	-	-	-	-	-	-	-	-	-	-	-	-	-	-	-	-	-	-
7 Garcia, Maikel	3	-	-	-	3	-	-	1	-	1	-	-	-	-	-	3	1	-	-	4	-	-	-	-	-	-	-	-	-	-
16 Glendinning, Robbie	-	-	-	-	-	-	1	-	-	1	-	1	-	-	1	1	-	-	-	1	1	2	-	-	3	-	-	-	-	-
4 Grotjohn, Ryan	-	-	-	-	-	-	-	-	-	-	-	-	-	-	-	-	-	-	-	-	1	1	-	-	2	-	-	-	-	-
13 Loftin, Nick	1	1	-	-	2	-	2	-	-	2	-	-	-	-	-	-	-	-	-	-	-	-	-	-	-	1	-	-	-	1
26 Massey, Michael	1	1	-	-	2	-	-	-	-	-	-	-	-	-	-	-	-	-	-	-	1	-	-	-	1	-	-	-	-	-
25 Matias, Seuly	2	1	-	-	3	-	-	-	-	-	1	1	-	-	2	-	-	-	-	-	2	-	-	-	2	-	-	-	-	-
9 Means, Jake	1	-	-	-	1	-	-	-	-	-	1	1	-	-	2	-	-	-	-	-	-	1	-	-	1	-	-	-	-	-
11 Porter, Logan	1	-	-	-	1	-	-	-	-	-	-	-	-	-	-	-	1	-	-	1	2	-	-	-	2	-	-	-	-	•
1 Rave, John	1	-	-	-	1	1	-	-	-	1	1	1	-	-	2	-	-	-	-	-	4	-	-	-	4	-	-	-	-	-
3 Rivero, Sebastian	-	-	-	-	-	-	-	-	-	-	-	-	-	-	-	2	-	-	-	2	-	-	-	-	-	-	-	-	-	-
44 Stupienski, Gavin	-	-	-	-	-	-	-	-	-	-	-	-	-	-	-	-	-	-	-	-	-	-	-	-	-	-	-	-	-	-
	13	3	0	0	16	2	3	1	0	6	3	4	0	0	7	6	2	0	0	8	11	4	0	0	15	1	0	0	0	1

			Нітті	NG S	STRE	EAKS								DN-B	ASE	STF	REAKS					
PLAYER	CURRENT	LONGEST	START	END		DATES/F	RESUI 2B	LTS 3B	HR	RBI	OPS	CURRENT	LONGEST	START	END	1	DATES/RE Avg	SULT 2B	'S HR	BB	HBP	OBP
12 Bradley, Tucker	3	3	4/10	4/13	.364	(4 - 11)	1	1	0	0	1.000	3	3	4/10	4/13	.364	(4 - 11)	1	0	0	0	.364
2 Cropley, Tyler	-	-	-	-		(-)						-	-	-	-		(-)					
19 Eaton, Nathan	2	2 (2x)	4/12	4/14	.250	(2 - 8)	0	0	0	1	.500	5	5	4/8	4/14	.316	(6 - 19)	0	0	2	0	.364
7 Garcia, Maikel	-	4	4/8	4/12	.400	(6 - 15)	2	0	0	1	1.124	6	6	4/8	4/14	.381	(8 - 21)	2	0	10	0	.581
16 Glendinning, Robbie	3	3	4/9	4/14	.273	(3 - 11)	0	1	0	3	.840	4	4	4/8	4/14	.200	(3 - 15)	0	0	3	0	.333
4 Grotjohn, Ryan	-	-	-	-		(-)						-	-		-		(-)					
13 Loftin, Nick	-	4	4/8	4/13	.350	(7 - 20)	0	0	0	3	.714	5	5	4/8	4/14	.304	(7 - 23)	0	0	1	1	.346
26 Massey, Michael	2	2 (2x)	4/12	4/13	.375	(3 - 8)	2	0	0	2	1.069	5	5	4/8	4/13	.318	(7 - 22)	3	0	2	0	.360
25 Matias, Seuly	-	3	4/8	4/10	.500	(7 - 14)	1	0	0	5	1.071	5	5	4/8	4/13	.400	(8 - 20)	1	0	1	0	.409
9 Means, Jake	-	3	4/8	4/12	.363	(4 - 11)	1	0	1	6	1.189	-	3	4/8	4/12	.374	(4 - 11)	0	1	2	0	.556
11 Porter, Logan	-	-		-		(-)						-	2	4/9	4/13	.400	(2 - 5)	1	0	4	0	.667
1 Rave, John	-	2 (2x)	4/12	4/13	.286	(2 - 7)	0	0	0	0	.661	-	2 (2x)	4/12	4/13	.286	(2 - 7)	0	0	1	0	.375
3 Rivero, Sebastian	2	2 (2x)	4/13	4/14	.333	(2 - 6)	1	0	0	1	1.000	2	2 (2x)	4/13	4/14	.333	(2 - 6)	1	0	2	0	.500
44 Stupienski, Gavin	-	-	-	-		(-)						-	-	-	-		(-)					
		<b>BOLD</b> indica	tos lonas	oct ctro:	ak in 2	077 am/	<b>n</b> a 20	-tivo n	lavore			Italics indicates lo	napet noreanal et	roak is acti	ive							

BOLD indicates longest streak in 2022 among active players

Italics indicates longest personal streak is active

4/10

Рітснея	/PLATE	Арре	ARAN	CE & PLAT	ie A	ΡΡΕ	ARANCE <b>D</b> E	РТН
PLAYER	AVG. P/PA	TOTAL PA	TOTAL P	LONGEST PA (#)	DATE	INN.	PITCHER	RESULT
12 Bradley, Tucker	4.00	12	48	7	April 13	▼7	Alex Scherff (WCH)	Strikeout Swinging
2 Cropley, Tyler	3.75	4	15	5 (2x)	April 10	▲ 7	Sean Kealey (SPR)	Flyout (F8)
19 Eaton, Nathan	3.68	22	81	6 (3x)	April 10	<b>A</b> 2	Kyle Leahy (SPR)	Walk
7 Garcia, Maikel	4.77	31	148	8 (2x)	April 13	▼ 6	Ben Gross (WCH)	Walk
16 Glendinning, Robbie	4.78	18	86	8	April 9	▲ 2	Dalton Roach (SPR)	Strikeout Looking
4 Grotjohn, Ryan	4.71	7	33	9	April 10	<b>A</b> 6	Michael Brettell (SPR)	Walk
13 Loftin, Nick	3.42	26	89	7 (2x)	April 13	▼ 2	Matt Canterino (WCH)	Popout (P4)
26 Massey, Michael	4.00	25	100	10	April 10	▲ 7	Sean Kealey (SPR)	Walk
25 Matias, Seuly	3.50	22	77	6 (2x)	April 12	▼ 4	Steven Cruz (WCH)	Flyout (F8)
9 Means, Jake	3.94	17	67	8	April 8	▲ 7	Michael Brettell (SPR)	RBI Walk
11 Porter, Logan	5.00	13	65	9	April 9	<b>4</b>	Dalton Roach (SPR)	Walk
1 Rave, John	4.22	27	114	8	April 13	▼7	Alex Scherff (WCH)	Strikeout Swinging
3 Rivero, Sebastian	4.09	22	90	8 (2x)	April 14	▼7	Zach Featherstone (WCH)	Walk
44 Stupienski, Gavin								

NATURALS 10-PITCH

10

**P**ITCHER

Sean Kealey (SPR) Michael Massey

DATE INNING PITCHES

▲ 7

7.12 240 1,013	4.12	246	1,013
----------------	------	-----	-------

PINCH HITTING LOG										
Date	Inning	Pinch Hitter	Hitting For	Result						



LONG BALL LOG



HR#	PLAYER (SEASON NO.)	GM # – DATE	OPPONENT	DIRECTION	ON BASE	INNING	OUTS	COUNT	SCORE	FINAL
1	Jake Means (1)	3 – 4/10/2021	@ Springfield	RCF	1	2	2	1-1	2-3	L, 10-5
	1									





	Home Run Breakdown																					
							OUTS				NNERS (			DIR					L	.AST		
PLAYER	2022 TOTAL	HOME	ROAD	RHP	LHP	0	1	2	SOLO	2-RUN	3-RUN	<b>GRAND SLAM</b>	LF	LCF	CF	RCF	RF	DATE	OPP	KIND	INN	<b>AB SINCE</b>
Jake Means	1	-	1	1	-	-	-	1	-	1	-	-		-				Apr. 10	@ Springfield	2-Run	▲ 2	2
																						_
	1	0	1	1	0	0	0	1	0	1	0	0	0	0	0	1	0					

1st Inning 2nd Inning 3rd Inning 4th Inning 5th Inning 6th Inning 7th Inni	ing 8th Inning	9th Inning	10th Inning	11th Inning							
0 1 0 0 0 0 0	0	0	0	0							

BACK-TO-BACK HOMERS (0)	2-HOMER GAMES (0)	3-HOMER GAMES (0)	GRAND SLAMS (0)			
PLAYERS DATE/OPPONENT (II	N.) PLAYER (CAREER NO.) DATE/OPPONENT	PLAYER (CAREER NO.) DATE/OPPONENT	PLAYER (CAREER NO.) DATE/OPPONENT (INN.)			

LEADOFF H	DMERS (0)	INSIDE-THE PA	RK HOMERS (0)	PINCH-HIT I	IOMERS (0)	WALK-OFF HOMERS (0)			
PLAYER (CAREER NO.)	DATE/OPPONENT	PLAYER (CAREER NO.)	DATE/OPPONENT (INN.)	PLAYER (CAREER NO.)	DATE/OPPONENT (INN.)	PLAYER (CAREER NO.)	DATE/OPPONENT		

HOME RUN SITUATION	# OF	DATE OF LAST	BATTER ('21 HR #)	PITCHER	COUNT	OUTS	INNING	SCORE @ HR	FINAL
GO-AHEAD HOME RUN									
GAME-TYING HOME RUN									



August

SEPTEMBER TOTAL



Afte	R-INNIN	ig <b>R</b> ecor	DS					Scor	RE <b>B</b> Y	Ιννιν	GS					
	LEADING	TRAILING	TIED			1	2	3	4	5	6	7	8	9	10+	TOTAL
After 1 Inning	3-0	0-3	0-0	Na	turals	11	3	2	1	5	1	10	7	4	0	44
After 2 Innings	1-0	0-3	2-0	Орр	onents	6	10	9	4	7	10	2	2	0	0	50
After 3 Innings	1-0	1-3	1-0	Diff	erence	5	-7	-7	-3	-2	-9	8	5	4	0	-6
After 4 Innings	1-0	1-3	1-0													
After 5 Innings	2-0	1-3	0-0	vs.	WICHITA	1	2	3	4	5	6	7	8	9	10+	TOTAL
After 6 Innings	2-0	1-3	0-0	Na	turals	9	1	0	0	2	0	5	0	0	0	17
After 7 Innings	2-0	0-3	1-0	Win	d Surge	1	2	2	3	3	4	2	1	0	0	18
AFTER 8 INNINGS	3-0	0-3	0-0		a Differenc	.e 8	-1	-2	-3	-1	-4	3	-1	0	0	-1
Νατι	JRALS <b>B</b>	IG INNIN	GS	Multi-R	Run Innings	2	3	4	5	6	7	8	9	1	0+	TOTAL
DATE		INNING	RUNS	Na	turals	6	-	2	1	-	-	1	-		-	10
<b>1.</b> 4/12 vs. Wichi	ita	1st Inning	8	Opp	onents	6	6	2	-	1	-	-	-		-	15
2. 4/9 @ Springf	ield	8th Inning	5													
3. 4/13 vs. Wichi	ita	7th Inning	4			Re	CORD	By R	luns s	Score	ED/AI	LLOW	ED			
4/8 @ Springf	ield	7th Inning	4	RUNS	0	1	2	3	4	5	6	7	8	9	10	11+
5.			-	SCORED	0-0	0-1	0-0	0-0	0-0	0-1	0-0	0-0	2-0	0-0	0-0	1-1
6.				ALLOWE	<b>D</b> 0-0	0-0	0-0	0-0	0-0	1-0	1-0	0-1	1-0	0-0	0-1	0-1
7.						_						/>				
8.						RECO	ord <b>B</b> y	r Ma	RGIN	OF VI	CTOR	Y/DE	FEAT			
9.				1 Run	2 Runs	3 Runs	4 Runs	5 F	Runs	6 Runs	7 Ru	ins 8	8 Runs	9 Ru	ins 10	)+ Runs
10.				0-0	1-0	2-1	0-0	(	0-1	0-1	0-0	)	0-0	0-0	0	0-0
				2022	2 WAL	K-OF	F TRA	CK	ER _							
GAME # DA	TE OI	PPONENT	FINAL (INN		PLAYER		NING RUN		PITCH	ER		HO\	N		OUTS	COUNT

	Bold Indicates Naturals Walk-off																						
							20	22	NAT	'UR/	ALS	EJE	CTI	ON:	S								
	DATE			INN	NING		WHO					WHY						UMPIRE					
						20	22 N		URA	<b>LS</b>	MO	NTF	I BY	MC	DNT	H							
										HIT	TING												
MONTH	AVG	G	AB	R	H	TB	2B	3B	HR	RBI	SB	CS	<b>SO</b>	BB	IBB	HBP	SAC	SF	GIDP	OBP	SLG	OPS	
April	.285	6	207	44	59	78	12	2	1	37	7	1	54	31	0	2	1	5	7	.376	.377	.753	
May																							
JUNE																							
JULY																							
AUGUST																							
SEPTEMBER	205		207	4.4	50	70	10	-		27	-		54	24	•	2		-	-	274	277	750	
TOTAL	.285	6	207	44	59	78	12	2		37	/		54	31	0	2		5	7	.376	.377	.753	
										PIT	HING	I											
MONTH	ERA	W	L	G	SHO	SV	IP	H	R	ER	BB	<b>SO</b>	2B	3B	HR	WP	HBP	BK	GIDP	TBF	AVG	WHIP	
April	8.31	3	3	6	0	1	52.0	53	50	48	37	48	13	1	9	8	6	0	3	252	.254	1.73	
May																							
JUNE																							
JULY																							

8.31 3 3 6 0 1 52.0 53 50 48 37 48 13 1 9 8 6 0 3 252 .254 1.73



1-7

1-2

.2-1

.1-0

1-0

.0-1

.1-0

0-1

0-1

.3-3

.2-3

1-0

.1-0

2-1

.0-2

.0-1 .0-1

.2-0

.1-1

1-0

.2-1 .0-2

.3-0

.0-3

3-0

.0-3

0-1

.1-1

.2-1

.3-1

.0-2

.3-2

.0-1

.1-0

.0-2

.2-0

.0-1

.3-1

0-2

.2-2

.1-1

3-1

.0-2

.0-1 .0-1

.3-1



#### **HOME/AWAY** lome Game: Away Games. MONTH April .. May. June July August.. September .. **OPPONENT** vs. Amarillo vs. Arkansas vs. Corpus Christi .. vs. Frisco.... vs. Midland. vs. San Antonio vs. Springfield. vs. Tulsa ... vs. Wichita.. DAY OF THE WEEK on Monday.. on Tuesday on Wednesday. on Thursday... on Friday ... on Saturday on Sunday PITCHING vs. Left-Handed Starter vs. Right-Handed Starter.. WITH Left-Handed Starter.. WITH Right-Handed Starter SCORING 1-Run Games 2-Run Games 3-4-Run Games 5+ Run Games Extra Innings Shutouts Doubleheaders. Scoring 0-2 Runs. 3-5 Runs . 6-9 Runs 10+ Runs. Opponent 0-2 Runs. 3-5 Runs . 6-9 Runs . 10+ Runs. Scored in 1st Inning.. Opponent scored in 1st.. Scores first..... Opponent scores first.. HITTING Naturals 0-5 hits. 6-9 hits ... 10+ hits. Opponent 0-5 hits. 6-9 hits ... 10+ hits. Hit 0 home runs.. 1 home run. 2 home runs 3+ home runs.. Opponent hit 0 home runs ... 1 home run .... 2 home runs. 3+ home runs. Out-hit opponent .. Out-hit by opponent .. Hits are tied. Leave 0-5 runners on base... 6-9 on base... 10+ on base .. FIELDING Made 0 errors. 1 error .... 2+ errors ... Opponent made 0 errors .. 1 error ... 2+ errors

### **TEAM HIGHS**

15

<u></u>		
LONGEST WIN STREAK	2 Games	April 12-13 
LONGEST LOSING STREAK	2 Games	Àpril 9 -10
LONGEST HOME WINNING STREAK	2 Games	April 12-13
LONGEST HOME LOSING STREAK		
LONGEST ROAD WINNING STREAK		
LONGEST ROAD LOSING STREAK	2 Games	April 9 -10
LARGEST MARGIN OF VICTORY	3 Runs (2x)	Last: April 13 vs. Wichita, 8-5 W
LARGEST MARGIN OF DEFEAT	6 Runs	Last: April 13 vs. Wichita, 8-5 W April 14 vs. Wichita, 7-1 L
LONGEST GAME, INNINGS	9 (6x)	Last: April 14 vs. Wichita, 7-1 L
LONGEST GAME, TIME	3:55	Last: April 14 vs. Wichita, 7-1 L April 8 @ Springfield, 11-8 W
LONGEST Q-ININING GAME TIME	3.55	April 8 @ Springfield 11-8 W
SHORTEST 9-INNING GAME, TIME	2:43	April 10 @ Springfield,10-5 L
SHORTEST GAME, TIME	2:43	April 9 @ 9pringfield, 10-5 L April 10 @ Springfield, 10-5 L April 9 @ Springfield, 14-11 L Most recently: After the 6th inning, April 8 @ Springfield, 11-8 W
LARGEST COMEBACK WIN	4 Runs	Most recently: After the 6th inning, April 8 @ Springfield,11-8 W
I ARGEST MARGIN OF I FAD SURRENDERED		
MOST ERRORS, TEAM	2 (2x)	last: April 10 @ Springfield,10-5 L
MOST ERRORS, PLAYER	1 (4x)	last: April 10 @ Springfield,10-5 L Last: Grotjohn & Means, April 10 @ Springfield,10-5 L April 12 vs. Wichita, 8-6 W
LARGEST CROWD, HOME	4,032	April 12 vs. Wichita, 8-6 W
SMALLEST CROWD, HOME		April 13 vs. Wichita, 8-5 W
WARMEST FIRST PITCH	79°	
COLDEST FIRST PITCH	42°	

### **OFFENSIVE HIGHS**

MOST RUNS SCORED, GAME:1	11 (2x)Last: April 9 @ Springfield, 14-11 L 8
MOST RUNS SCORED, INNING8	8 1st inning, April 12 vs. Wichita, 8-6 W
FEWEST HITS, GAME5	5 April 14 vs. Wichita, 7-1 L
MOST HITS, GAME1	15April 9 @ Springfield, 14-11 L
MOST DOUBLES, GAME	3 April 13 vs. Wichita, 8-5 W
MOST TRIPLES, GAME1	1 (2x)Last: April 13 vs. Wichita, 8-5 W
MOST HOME RUNS, GAME1	1 April 10 @ Springfield, 10-5 L
	9 (2x)Last: April 9 @ Springfield,14-11 L
MOST RUNNERS LOB, GAME1	10 (2x)Last: April 9 @ Springfield, 14-11 L
MOST TOTAL BASES, GAME1	17 (2x)Last: April 13 vs. Wichita, 8-5 W
MOST WALKS, GAME8	8 April 8 @ Sprinafield.11-8 W
MOST STRIKEOUTS, GAME1	15 April 14 vs. Wichita, 7-1 L
FEWEST STRIKEOUTS, GAME7	7April 12 vs. Wichita, 8-6 W
MOST STOLEN BASES, GAME	3 (2x)Last: April 12 vs. Wichita, 8-6 W
	1April 10 @ Springfield, 10-5 L

### INDIVIDUAL OFFENSIVE HIGHS

MOST RUNS, GAME	4, Maikel Garcia ^	April 8 @ Springfield, 11-8 W
MOST HITS, GAME	3 (3x)	Last: Nick Loftin, April 13 vs. Wichita, 8-5 W
MOST DOUBLES, GAME	2, Michael Massey	
		Last: Robbie Glendinning, April 13 vs. Wichita, 8-5 W
MOST HOME RUNS, GAME	1, Jake Means	Åpril 10 @ Springfield, 10-5 L
MOST RBI, GAME	3 (2x)	Last: John Rave, April 9 @ Springfield, 14-11 L
MOST WALKS, GAME	3 (2x)	Last: Maikel Garcia, April 13 vs. Wichita, 8-5 W
MOST STRIKEOUTS, GAME	3 (4x)	Last: Means, Glendinning & Grotjohn, April 14 vs. Wichita, 7-1 L
MOST STOLEN BASES, GAME	2, Nick Loftin	April 12 vs. Wichita, 8-6 W
MOST HIT BY PITCHES, GAME	1, Tyler Cropley	April 10 @ Springfield,10-5 L

### **PITCHING HIGHS**

MOST RUNS ALLOWED, GAME		April 9 @ Springfield, 14-11 L
MOST RUNS ALLOWED, INNING	6	3rd inning, April 9 @ Springfield, 14-11 L
MOST HITS ALLOWED, GAME		
		April 10 @ Springfield, 10-5 L
FEWEST WALKS ALLOWED, GAME		Last: April 13 vs. Wichita, 8-5 W
		April 10 @ Springfield,10-5 L

### **INDIVIDUAL PITCHING HIGHS**

MOST RUNS ALLOWED, GAME	.8, Zack Phillips	April 9 @ Springfield, 14-11 L
MOST EARNED RUNS ALLOWED, GAME	.8, Zack Phillips	April 9 @ Springfield, 14-11 L
FEWEST HITS ALLOWED, GAME (STARTER)	.0, Anthony Veneziano (0.2 IP)	April 9 @ Springfield, 14-11 L
MOST HITS ALLOWED, GAME	.6, Angel Zerpa	April 10 @ Springfield, 10-5 L
MOST HOME RUNS ALLOWED, GAME	.2, Angel Zerpa	April 10 @ Springfield, 10-5 L
MOST STRIKEOUTS	.9, Alec Marsh	April 13 vs. Wichita, 8-5 W
MOST WALKS ALLOWED, GAME	.5, Anthony Veneziano	April 9 @ Springfield, 14-11 L
MOST INNINGS PITCHED, STARTER	.4.2, Alec Marsh	April 13 vs. Wichita, 8-5 W
MOST PITCHES THROWN, STARTER	.80, Asa Lacy	April 12 vs. Wichita, 8-6 W
MOST INNINGS PITCHED, RELIEVER	.4.0, Zach Haake	April 10 @ Springfield, 10-5 L
MOST PITCHES THROWN, RELIEVER	.65, Dante Biasi	April 12 vs. Wichita, 8-6 W
^ Indicates All-Time Naturals	Record Tied	* Indicates All-Time Naturals Record Set








### **GAME-BY-GAME STARTERS (BY POSITION)**










17

### GAME-BY-GAME STARTERS (BY LINEUP)







1	2	3	4	5	6	7	8	9
Maikel Garcia, 6 (3-3)	Nick Loftin, 5 (3-2) John Rave, 1 (0-1)	Michael Massey, 5 (3-2) John Rave, 1 (0-1)	Seuly Matias, 5 (3-2) Nate Eaton, 1 (0-1)	Sebastian Rivero, 5 (3-2) Nate Eaton, 1 (0-1)		Nate Eaton, 3 (2-1) Robbie Glendinning, 2 (1-1) Jake Means, 1 (0-1)	Logan Porter, 3 (1-2) Jake Means, 2 (2-0) Tyler Cropley, 1 (0-1)	Tucker Bradley, 3 (2-1) John Rave, 2 (1-1) Ryan Grotjohn, 1 (0-1)





					P	DSI	τις	N					E	BAT	TIP	١G	OR	DE	R	
PLAYER	GS	c	1B	2B	3B	SS	LF	CF	RF	0F	DH	1sт	<b>2</b> ND	3rd	<b>4</b> th	5тн	<b>6</b> th	7тн	<b>8</b> th	<b>9</b> th
Maikel Garcia	6					6						6								
John Rave	6						4	1		5	1		1	1			2			2
Michael Massey	5			4							1			5						
Seuly Matias	5								4	4	1				5					
Vate Eaton	5				4				1	1						1	1	3		
Nick Loftin	5							5		5			5							
ebastian Rivero	5	5														5				
ake Means	4		3		1										1			1	2	
obbie Glendinning	4		2		1						1						2	2		
cker Bradley	3						2		1	3										3
ogan Porter	3		1								2								3	
van Grotjohn	2			2													1			1
/ler Cropley	1	1																	1	

	CATCHER PITCHING STATS																							
CATCHERS	W	L	ERA	GS	SV	IP	Η	R	ER	HR	HB	BB	IBB	<b>SO</b>	WHIP	AVG	WP	GDP	TBF	SB	CS	ATT	% <b>CS</b>	PB
Sebastian Rivero	3	2	7.77	5	1	44.0	41	40	38	6	5	34	0	48	1.70	.237	6	3	212	6	0	6	0.0%	1
Tyler Cropley	0	1	11.25	1	0	8.0	12	10	10	3	1	3	0	0	1.88	.300	2	0	40	0	0	0		0







### GAME-BY-GAME RESULTS



GM #         APRIL           1         4/8           2         4/9           3         4/10           4         4/12           5         4/13           6         4/14           7         4/15           8         4/16           9         4/17           10         4/19           11         4/20           12         4/21           13         4/22           14         4/23           15         4/24           16         4/26           17         4/29           19         4/29           19         4/29           20         Jost	OPPONENT at Springfield at Springfield WICHITA WICHITA WICHITA WICHITA WICHITA WICHITA WICHITA at Frisco at Frisco AMARILLO AMARILLO AMARILLO AMARILLO	Score W, 11-8 L, 14-11 L, 10-5 W, 8-6 W, 8-5 L, 7-1	RECORD           1 - 0           1 - 1           1 - 2           2 - 2           3 - 2           3 - 3	Pos./G+/- T-1st/+1.0 T-2nd/-1.0 T-3rd/-2.0 T-3rd/-1.0 3rd/-1.0	Win           Á. Sotillet (1-0)           J. Quezada (1-0)           M. Brettell (1-0)           D. Biasi (1-0)           C. Cosby (1-0)           L. Varland (1-0)	Loss G. Black (0-1) A. Veneziano (0-1) A. Zerpa (0-1) B. Lawson (0-1) A. Scherff (0-1) D. Parrish (0-1)	Save - F. Pacheco (1) - Á. Sotillet (1) - -	TEMP.           42°           63°           79°           72°           53°           64°	<b>1st Pirce</b> <b>6:41 PM</b> 5:37 PM 1:38 PM <b>7:04 PM</b> 7:04 PM	Time           3:55           3:47           2:43           3:04           2:48           3:03	Атт. 3,682 3,037 2,760 4,032 2,590 2,655	Номе Атт. 4,032 6,622 9,277	<b>R</b> 11 11 5 <b>8</b> <b>8</b> 8 1	12 15 7 8 12	E LO 10 2 10 2 6 0 6 0 7 0 7	R 8 14 10 6 5 7	0PP01 H 8 13 12 6 7 7	E LC 4 10 2 10 1 6 2 9 2 4 0 7
2         4/9           3         4/10           4         4/12           5         4/13           6         4/14           7         4/15           8         4/16           9         4/17           10         4/19           11         4/20           12         4/21           13         4/22           14         4/23           15         4/24           16         4/26           17         4/27           18         4/28           19         4/29           20         4/30	at Springfield at Springfield WICHITA WICHITA WICHITA WICHITA WICHITA at Frisco at Frisco at Frisco at Frisco at Frisco at Frisco at Frisco AMARILLO AMARILLO AMARILLO AMARILLO AMARILLO AMARILLO	L, 14-11 L, 10-5 <b>W, 8-6</b> <b>W, 8-5</b> L, 7-1	1 - 1 1 - 2 <b>2 - 2</b> <b>3 - 2</b>	T-2nd/-1.0 T-3rd/-2.0 <b>T-3rd/-1.0</b> 2nd/-1.0	J. Quezada (1-0) M. Brettell (1-0) <b>D. Biasi (1-0) C. Cosby (1-0)</b>	A. Veneziano (0-1) A. Zerpa (0-1) <b>B. Lawson (0-1) A. Scherff (0-1)</b>	F. Pacheco (1) - <b>Á. Sotillet (1)</b> -	63° 79° 72° 53°	5:37 PM 1:38 PM <b>7:04 PM</b> <b>7:05 PM</b>	3:47 2:43 <b>3:04</b> <b>2:48</b>	3,037 2,760 <b>4,032</b> <b>2,590</b>	6,622	11 5 8 8	15 7 <b>8</b> 12	2 10 2 6 0 6 0 7	14 10 6 5	13 12 6 7	2 10 1 6 2 9 2 4
3         4/10           4         4/12           5         4/13           6         4/14           7         4/15           8         4/16           9         4/17           10         4/19           11         4/20           12         4/21           13         4/22           14         4/23           15         4/24           16         4/26           17         4/27           18         4/28           19         4/29           20         4/30           U         4/30	at Springfield WICHITA WICHITA WICHITA WICHITA WICHITA at Frisco at Frisco at Frisco at Frisco at Frisco at Frisco AMARILLO AMARILLO AMARILLO AMARILLO AMARILLO	L, 10-5 W, 8-6 W, 8-5 L, 7-1	1 - 2 <b>2 - 2</b> <b>3 - 2</b>	T-3rd/-2.0 T-3rd/-1.0 2nd/-1.0	M. Brettell (1-0) D. Biasi (1-0) C. Cosby (1-0)	A. Zerpa (0-1) B. Lawson (0-1) A. Scherff (0-1)	Á. Sotillet (1) -	79° 72° 53°	1:38 PM 7:04 PM 7:05 PM	2:43 3:04 2:48	2,760 <b>4,032</b> <b>2,590</b>	6,622	5 8 8	7 8 12	2 6 <b>) 6</b> <b>) 7</b>	10 6 5	12 6 7	1 6 2 9 2 4
4         4/12           5         4/13           6         4/14           7         4/15           8         4/16           9         4/17           10         4/19           11         4/20           12         4/21           13         4/22           14         4/23           15         4/24           16         4/26           17         4/27           18         4/28           19         4/29           20         4/30	WICHITA WICHITA WICHITA WICHITA WICHITA at Frisco at Frisco at Frisco at Frisco at Frisco at Frisco at Frisco AMARILLO AMARILLO AMARILLO AMARILLO	W, 8-6 W, 8-5 L, 7-1	2 - 2 3 - 2	T-3rd/-1.0 2nd/-1.0	D. Biasi (1-0) C. Cosby (1-0)	B. Lawson (0-1) A. Scherff (0-1)	-	72° 53°	7:04 PM 7:05 PM	3:04 2:48	4,032 2,590	6,622	8 8	8 12	) 6 ) 7	6 5	6 7	2 9 2 4
5         4/13           6         4/14           7         4/15           8         4/16           9         4/17           10         4/19           11         4/20           12         4/21           13         4/22           14         4/23           15         4/24           16         4/26           17         4/27           18         4/28           19         4/29           20         4/30	WICHITA WICHITA WICHITA WICHITA at Frisco at Frisco at Frisco at Frisco at Frisco at Frisco AMARILLO AMARILLO AMARILLO AMARILLO AMARILLO	<b>W, 8-5</b> L, 7-1	3 - 2	2nd/-1.0	C. Cosby (1-0)	A. Scherff (0-1)	-	53°	7:05 PM	2:48	2,590	6,622	8	12	) 7	5	7	2 4
6         4/14           7         4/15           8         4/16           9         4/17           10         4/19           11         4/20           12         4/21           13         4/22           14         4/23           15         4/24           16         4/26           17         4/27           18         4/28           19         4/29           20         4/30              GM # MAY           21         5/1	WICHITA WICHITA WICHITA at Frisco at Frisco at Frisco at Frisco at Frisco at Frisco AMARILO AMARILLO AMARILLO AMARILLO AMARILLO AMARILLO	L, 7-1																
8         4/16           9         4/17           10         4/19           11         4/20           12         4/21           13         4/22           14         4/23           15         4/24           16         4/26           17         4/27           18         4/28           19         4/29           20         4/30	WICHITA WICHITA at Frisco at Frisco at Frisco at Frisco at Frisco AMARILLO AMARILLO AMARILLO AMARILLO AMARILLO AMARILLO AMARILLO																	
9         4/17           10         4/19           11         4/20           12         4/21           13         4/22           14         4/23           15         4/24           16         4/26           17         4/27           18         4/28           19         4/29           20         4/30	WICHITA at Frisco at Frisco at Frisco at Frisco at Frisco AMARILLO AMARILLO AMARILLO AMARILLO AMARILLO AMARILLO AMARILLO																	
10         4/19           11         4/20           12         4/21           13         4/22           14         4/23           15         4/24           16         4/26           17         4/27           18         4/28           19         4/29           20         4/30	at Frisco at Frisco at Frisco at Frisco at Frisco AMARILLO AMARILLO AMARILLO AMARILLO AMARILLO																	
11         4/20           12         4/21           13         4/22           14         4/23           15         4/24           16         4/26           17         4/27           18         4/28           19         4/29           20         4/30	at Frisco at Frisco at Frisco at Frisco AMARILLO AMARILLO AMARILLO AMARILLO AMARILLO																	
12         4/21           13         4/22           14         4/23           15         4/24           16         4/26           17         4/27           18         4/28           19         4/29           20         4/30	at Frisco at Frisco at Frisco AMARILLO AMARILLO AMARILLO AMARILLO OPPONENT																	
13         4/22           14         4/23           15         4/24           16         4/26           17         4/27           18         4/28           19         4/29           20         4/30	at Frisco at Frisco at Frisco AMARILLO AMARILLO AMARILLO AMARILLO OPPONENT																	
14         4/23           15         4/24           16         4/26           17         4/27           18         4/28           19         4/29           20         4/30	at Frisco at Frisco AMARILLO AMARILLO AMARILLO AMARILLO AMARILLO OPPONENT																	
15         4/24           16         4/26           17         4/27           18         4/28           19         4/29           20         4/30           Image: Second	at Frisco AMARILLO AMARILLO AMARILLO AMARILLO AMARILLO OPPONENT																	
17         4/27           18         4/28           19         4/29           20         4/30             GM #         MAY           21         5/1	AMARILLO AMARILLO AMARILLO AMARILLO Opponent																	
18         4/28           19         4/29           20         4/30         GM #     MAY           21         5/1	AMARILLO AMARILLO AMARILLO Opponent																	
19 4/29 20 4/30 GM # MAY 21 5/1	AMARILLO AMARILLO Opponent																	
20 4/30 GM # MAY 21 5/1	AMARILLO Opponent																	
<b>GM # MAY</b> 21 5/1	Opponent																	
21 5/1					API	RIL Hitting Results: TBD //	/ APRIL Pitching Res	ults: TBD										
21 5/1		Scone	RECORD	Pos./G+/-	WIN	Loss	Save	Темр.	1st Pitch	TIME	Att.	Номе Атт.	R	NATUR/ H	LS E LO	P	OPPOI	NENT E LO
		SCORE	NECOKD	1 034/ UT*/*	VVIN	LU33	JAVE	i EmP.	13rT HUI	E IME	A	HUME PITT.	n			n n		
22 5/3	at Springfield																	
23 5/4	at Springfield																	
24 5/5	at Springfield																	
25 5/6 26 5/7	at Springfield at Springfield																	
27 5/8	at Springfield																	
28 5/10	WICHITA																	
29 5/11	WICHITA																	
30 5/12	WICHITA																	
31 5/13	WICHITA																	
32 5/14 33 5/15	WICHITA WICHITA																	
34 5/17	at Arkansas																	
35 5/18	at Arkansas																	
36 5/19	at Arkansas																	
37 5/20	at Arkansas																	
38 5/21	at Arkansas																	
39 5/22	at Arkansas																	
40 5/24 41 5/25	at Midland at Midland																	
42 5/26	at Midland																	
43 5/27	at Midland																	
44 5/28	at Midland																	
45 5/29	at Midland																	
46 5/31	CORPUS CHRISTI				Ν	AY Hitting Results: TBD //	/ MAY Pitching Resul	Its: TBD										
														NATURA			OPPO	
GM # JUNE		SCORE	RECORD	Pos./G+/-	WIN	Loss	Save	TEMP.	1st Pitch	Тіме	Att.	HOME ATT.	R	H	E LO	R	H	E LO
47 6/1 48 6/2	CORPUS CHRISTI CORPUS CHRISTI																	
40 0/2 49 6/3	CORPUS CHRISTI																	
50 6/4	CORPUS CHRISTI																	
51 6/5	CORPUS CHRISTI																	
52 6/7	at Tulsa																	
53 6/8	at Tulsa																	
54 6/9 55 6/10	at Tulsa at Tulsa																	
55 6/10	at Tulsa at Tulsa																	
57 6/12	at Tulsa																	
58 6/14	ARKANSAS																	
59 6/15	ARKANSAS																	
60 6/16	ARKANSAS																	
61 6/17 62 6/18	ARKANSAS ARKANSAS																	
62 6/18 63 6/19	ARKANSAS																	
64 6/21	SPRINGFIELD																	
65 6/22	SPRINGFIELD																	
66 6/23	SPRINGFIELD																	
67 6/24	SPRINGFIELD																	
68 6/25 69 6/26	SPRINGFIELD SPRINGFIELD																	
69 6/26	OF NINGFIELD											1				1		



### GAME-BY-GAME RESULTS



	1																
<b>C</b> 11 #	UINE	•			D /C . /					1 0					NATURALS		OPPONENT
<b>GM #</b> 70	JUNE 6/28	OPPONENT at Amarillo	SCORE	RECORD	Pos./G+/-	WIN	Loss	Save	TEMP.	1st Pitch	Time	Att.	Номе Атт.	R	H E LO	к	H E LO
70	6/29	at Amarillo															
72	6/30	at Amarillo															
						IUL	<b>IE Hitting Results:</b> TBD //	JUNE Pitching Resu	ults: TBD								
<b>C</b> 11 #		•			D /C . /					1 0					NATURALS		OPPONENT
<b>GM #</b> 73	JULY 7/1	<b>O</b> PPONENT at Amarillo	SCORE	RECORD	Pos./G+/-	WIN	Loss	Save	Темр.	1st Pitch	Тіме	Att.	HOME ATT.	R	H E LO	к	H E LO
74	7/2	at Amarillo															
75	7/3	at Amarillo															
76	7/4	TULSA															
77	7/6	TULSA															
78	7/7	TULSA															
79	7/8	TULSA															
80	7/9	TULSA															
81 82	7/10 7/12	TULSA at Corpus Christi															
83	7/13	at Corpus Christi															
84	7/14	at Corpus Christi															
85	7/15	at Corpus Christi															
86	7/16	at Corpus Christi															
87	7/17	at Corpus Christi															
88	7/22	SPRINGFIELD															
89 90	7/23 7/24	SPRINGFIELD															
90 91	7/24 7/26	SPRINGFIELD at Wichita															
92	7/27	at Wichita															
93	7/28	at Wichita															
94	7/29	at Wichita															
95	7/30	at Wichita															
96	7/31	at Wichita					LY Hitting Results: TBD //	IIIIV Ditching Pocu	Ite. TPD								
						10	Er meting Results: 10077	Joer Preeding Kesu	100						NATURALS		OPPONENT
	AUGUST	OPPONENT	SCORE	RECORD	Pos./G+/-	WIN	Loss	SAVE	TEMP.	1st Pitch	Тіме	Att.	Номе Атт.	R	H E LO	R	
97	8/2	TULSA															
98	8/3	TULSA															
99 100	8/4 8/5	TULSA TULSA															
100	8/6	TULSA															
102	8/7	TULSA															
103	8/9	at Arkansas															
104	8/10	at Arkansas															
105	8/11	at Arkansas															
106	8/12	at Arkansas															
107 108	8/13 8/14	at Arkansas at Arkansas															
100	8/16	SAN ANTONIO															
110	8/17	SAN ANTONIO															
111	8/18	SAN ANTONIO															
112	8/19	SAN ANTONIO															
113	8/20	SAN ANTONIO															
114 115	8/21 8/23	SAN ANTONIO SPRINGFIELD															
116	8/24	SPRINGFIELD															
117	8/25	SPRINGFIELD															
118	8/26	SPRINGFIELD															
119	8/27	SPRINGFIELD															
120	8/28	SPRINGFIELD															
121 122	8/30 8/31	at Tulsa at Tulsa															
122	5/51	at fund				AUGU	ST Hitting Results: TBD //	AUGUST Pitching R	lesults: TBD								
CN # C	EDTEMPER	0.000	C	D	Dec /C · /	Mus	Lass	C	Terre	1 ca Duran	Tuur	A	Haus Are		NATURALS		OPPONENT
<b>GM # S</b> 123	EPTEMBEF 9/1	at Tulsa	SCORE	RECORD	Pos./G+/-	Win	Loss	Save	TEMP.	1st Pitch	Тіме	Att.	Номе Атт.	R	H E LO	R	H E LO
123	9/2	at Tulsa															
125	9/3	at Tulsa															
126	9/4	at Tulsa															
127	9/6	at Wichita															
128	9/7	at Wichita															
129 130	9/8 9/9	at Wichita at Wichita															
130	9/9 9/10	at Wichita at Wichita															
131	9/10 9/11	at Wichita															
133	9/13	FRISCO															
134	9/14	FRISCO															
135	9/15	FRISCO															
136	9/16	FRISCO															
137 138	9/17 9/18	FRISCO FRISCO															
100	<i>)</i> /10	muco				SEPTE <u>MB</u>	R Hitting Results: TBD //	SEPTEMB <u>ER Pitchi</u> i	ng Res <u>ults:</u> T	BD							
						2ND HA	LF Hitting Results: TBD //	2ND HALF Pitching	Results: TBD	)							



## Northwest Arkansas (22) Naturals



### **GAME-BY-GAME PITCHING**



DATE	OPPONENT	RESULT	IP	Н	R	ER	BB	S0	2B	3B	HR	AVG	WHIP	WP	BK	HB	GIDP	IBB	TBF	sv	ERA (SEASON)
4/8	at Springfield	W, 11-8	9.0	8	8	8	9	6	3	0	2	(.229)	(1.89)	2	0	1	0	0	45	0	8.00
4/9	at Springfield	L, 14-11	8.0	13	14	12	12	5	2	0	1	(.361)	(3.13)	1	0	0	2	0	48	0	10.59
4/10	at Springfield	L, 10-5	8.0	12	10	10	3	0	3	0	3	(.333)	(1.88)	2	0	1	0	0	40	0	10.80
4/12	WICHITA	W, 8-6	9.0	6	6	6	5	13	0	0	0	(.171)	(1.22)	2	0	2	0	0	42	1	9.53
4/13	WICHITA	W, 8-5	9.0	7	5	5	3	15	2	0	2	(.212)	(1.11)	1	0	0	1	0	36	0	8.58
4/14	WICHITA	L, 7-1	9.0	7	7	7	5	9	3	1	1	(.206)	(1.33)	0	0	2	0	0	41	0	8.31
4/15	WICHITA																				
4/16	WICHITA																				
4/17 4/19	WICHITA																				
4/19 4/20	at Frisco at Frisco																				
4/20	at Frisco																				
4/22	at Frisco																				
4/23	at Frisco																				
4/24	at Frisco																				
4/26	AMARILLO																				
4/27	AMARILLO																				
4/28	AMARILLO																				
4/29	AMARILLO																				
4/30	AMARILLO																				
5/1	AMARILLO																				
5/3 5/4	at Springfield at Springfield																				
5/4 5/5	at Springfield																				
5/6	at Springfield																				
5/7	at Springfield																				
5/8	at Springfield																				
5/10	WICHITA																				
5/11	WICHITA																				
5/12	WICHITA																				
5/13	WICHITA																				
5/14	WICHITA																				
5/15 5/17	WICHITA at Arkansas																				
5/17	at Arkansas																				
5/19	at Arkansas																				
5/20	at Arkansas																				
5/21	at Arkansas																				
5/22	at Arkansas																				
5/24	at Midland																				
5/25	at Midland																				
5/26	at Midland																				
5/27	at Midland																				
5/28 5/29	at Midland at Midland																				
5/31	CORPUS CHRISTI																				
6/1	CORPUS CHRISTI																				
6/2	CORPUS CHRISTI																				
6/3	CORPUS CHRISTI																				
6/4	CORPUS CHRIST																				
6/5	CORPUS CHRIST																				
6/7	at Tulsa																				
6/8	at Tulsa																				
6/9 6/10	at Tulsa at Tulsa																				
6/11	at Tulsa																				
6/12	at Tulsa																				
6/14	ARKANSAS																				
6/15	ARKANSAS																				
6/16	ARKANSAS																				
6/17	ARKANSAS																				
6/18	ARKANSAS																				
6/19	ARKANSAS																				
6/21	SPRINGFIELD																				
6/22	SPRINGFIELD																				
6/23																					
6/24 6/25	SPRINGFIELD SPRINGFIELD																				
6/26	SPRINGFIELD																				
5/20	2GI ILLV																				



## Northwest Arkansas 23 Naturals



### **GAME-BY-GAME HITTING**



DATE	OPPONENT	RESULT	AB	R	Н	RBI	2B	3B	HR	TB	BB	S0	IBB	SB	cs	HBP	SAC	SF	GIDP	LOB	AVG (SEASON)
4/8	at Springfield	W, 11-8	40	11	12	9	2	0	0	14	8	8	0	3	0	0	0	0	2	10	.300
4/9	at Springfield	L, 14-11	39	11	15	9	2	0	0	17	7	8	0	0	1	0	0	2	1	10	.342
4/10	at Springfield	L, 10-5	30	5	7	5	2	0	1	12	5	8	0	0	0	1	0	2	3	6	.312
4/12	WICHITA	W, 8-6	34	8	8	6	2	1	0	12	4	7	0	3	0	0	0	0	1	6	.294
4/13	WICHITA	W, 8-5	32	8	12	7	3	1	0	17	5	8	0	0	0	0	1	1	0	7	.309
4/14	WICHITA	L, 7-1	32	1	5	1	1	0	0	6	2	15	0	1	0	1	0	0	0	7	.285
4/15 4/16	WICHITA																				
4/17	WICHITA																				
4/19	at Frisco																				
4/20	at Frisco																				
4/21	at Frisco																				
4/22	at Frisco																				
4/23	at Frisco																				
4/24	at Frisco																				
4/26 4/27	AMARILLO AMARILLO																				
4/27	AMARILLO																				
4/29	AMARILLO																				
4/30	AMARILLO																				
5/1	AMARILLO																				
5/3	at Springfield																				
5/4	at Springfield																				
5/5	at Springfield																				
5/6 5/7	at Springfield																				
5/7 5/8	at Springfield at Springfield																				
5/10	WICHITA																				
5/11	WICHITA																				
5/12	WICHITA																				
5/13	WICHITA																				
5/14	WICHITA																				
5/15	WICHITA																				
5/17 5/18	at Arkansas at Arkansas																				
5/18 5/19	at Arkansas																				
5/20	at Arkansas																				
5/21	at Arkansas																				
5/22	at Arkansas																				
5/24	at Midland																				
5/25	at Midland																				
5/26	at Midland																				
5/27 5/28	at Midland at Midland																				
5/28 5/29	at Midland																				
5/31	CORPUS CHRISTI																				
6/1	CORPUS CHRISTI																				
6/2	CORPUS CHRISTI																				
6/3	CORPUS CHRISTI																				
6/4	CORPUS CHRISTI																				
6/5	CORPUS CHRISTI																				
6/7 6/8	at Tulsa at Tulsa																				
6/8 6/9	at Tulsa																				
6/10	at Tulsa																				
6/11	at Tulsa																				
6/12	at Tulsa																				
6/14	ARKANSAS																				
6/15	ARKANSAS																				
6/16	ARKANSAS																				
6/17 6/18	ARKANSAS ARKANSAS																				
6/18 6/19	ARKANSAS																				
6/21	SPRINGFIELD																				
6/22	SPRINGFIELD																				
6/23	SPRINGFIELD																				
6/24	SPRINGFIELD																				
6/25	SPRINGFIELD																				
6/26	SPRINGFIELD																				





<b>Northwes</b> Naturals	THE LAS	T TIME IT HAPPENED	<b>US B</b>
THE LAS	ST TIME THE NATURALS	THE LAST TIME A NA	TURALS HITTER
THREW A 9-INNING NO-HITTER	N/A Brooks Pounders, 6/27/2013 vs. Midland Brooks Pounders, 6/27/2013 vs. Midland Grog Holland, Chris Dwyer, Brandon Lafferty & Kendal Volz, 5/10/2012 vs. Springfield	HAD 6 HITS IN ONE GAME HAD 5 HITS IN ONE GAME HAD 4 HITS IN ONE GAME HAD 3 HITS IN ONE GAME	Ed Lucas,7/21/2008 @ SpringfieldDairon Blanco, 7/13/2021 vs. Arkansas Clay Dungan, 9/4/2021 vs. Corpus Christi
THREW A COMBINED 1-HITTER (9 Innings) THREW A COMBINED 1-HITTER (7 Innings) THREW A COMBINED 2-HITTER (9 Innings) THREW A COMBINED 2-HITTER (7 Innings)	N/A Jonathan Heasley & Robert Garcia, 5/28/2021 vs. San Antonio (Game 2) Jonathan Heasley, Derrick Adams & Josh Dye, 7/8/2021 @ Wichita Nolan Watson, Yefri Del Rosario & Robert Garcia, 8/27/2021 vs. Springfield (Game 1)	HT 3 HOME RUNS IN ONE GAME HT 2 HOME RUNS IN ONE GAME HT 2 TRIPLES IN ONE GAME HT 3 DOUBLES IN ONE GAME HT 3 DOUBLES IN ONE GAME	Seuly Matias, 9/18/2021 vs. Springfield 
GOT NO-HIT (LESS THAN 9 INNINGS) GOT 1-HIT GOT 2-HIT. THREW A COMBINED 9-INNING SHUTOUT THREW BACK-TO-BACK SHUTOUTS		HIT A GRAND SLAM HIT AN INSIDE-THE PARK HOME RUN LED OFF A HOME GAME WITH A HOME RUN LED OFF A HOAD GAME WITH A HOME RUN HIT A PINCH-HIT HOME RUN HIT A PINCH-HIT HOME RUN HIT FOR THE CYCLE	Brewer Hicklen, 9/24/2021 @ Wichita (AA-C CS) Brewer Hicklen, 7/15/2021 vs. Arkansas Clay Dungan, 7/18/2021 vs. Arkansas Clay Dungan, 7/24/2021 vs. Grups Christi Frank Schwindel, 8/21/2015 @ Corpus Christi Gabriel Cancel, 4/20/2019 vs. Springfield
GOT SHUT OUT IN BACK-TO-BACK GAMES GOT SHUT OUT IN 3 STRAIGHT GAMES GOT SHUT OUT (LESS THAN 9 INNINGS) WON 11 GAMES IN A ROW	August 12 & 13, 2019 @ Arkansas July 10 vs. Frisco, July 11 & 12, 2015 vs. Midland 	HAD 7 RBI IN ONE GAME HAD 6 RBI IN ONE GAME HAD 5 RBI IN ONE GAME HAD 4 RBI IN ONE GAME	Nick Pratto, 5/21/2021 @ Springfield Brewer Hicklen & Freddy Fermin, 8/24/2021 vs. Springfield
WON 7 GAMES IN A ROW	June 14 - June 20, 2017 May 16 - May 22, 2015 August 2 - August 8, 2018	SCORED 4 RUNS IN ONE GAME SCORED 3 RUNS IN ONE GAME	Maikel Garcia, 4/8/2022 @ Springfield Nick Loftin, 4/13/2021 vs. Wichita
LOST 9 GAMES IN A ROW LOST 8 GAMES IN A ROW	April 6 - April 6, 2014 April 8 - April 16, 2014 July 2 - July 9, 2012	WALKED 4 TIMES IN ONE GAME WALKED 3 TIMES IN ONE GAME WALKED 2 TIMES IN ONE GAME	
LOST 6 GAMES IN A ROW		STOLE 4 BASES IN ONE GAME STOLE 3 BASES IN ONE GAME STOLE 2 BASES IN ONE GAME	Brewer Hicklen, 8/12/2021 vs. Frisco
STRUCK OUT 17+ OPPOSING HITTERS STRUCK OUT 15+ OPPOSING HITTERS		STRUCK OUT S TIMES IN ONE GAME	Dairon Blanco, 5/12/2021 vs. Tulsa Meibrys Viloria, 9/4/2021 vs. Corpus Christi Means, Glendinning & Grotjohn, 4/14/2021 vs. Wichita
SCORED 15+ RUNS IN ONE GAME SCORED 10+ RUNS IN ONE GAME ALLOWED 25+ RUNS IN ONE GAME		REACHED BASE 6 TIMES IN ONE GAME REACHED BASE 5 TIMES IN ONE GAME REACHED BASE 4 TIMES IN ONE GAME	Travis Jones, 6/29/2021 @ Springfield Clay Dungan, 9/4/2021 vs. Corpus Christi Maikel Garcia, 4/8/2022 @ Springfield
ALLOWED 15+ RUNS IN ONE GAME ALLOWED 10+ RUNS IN ONE GAME		REACHED BASE IN EVERY TRIP TO THE PLATE (6 PA) Reached base in every trip to the plate (5 PA) Reached base in every trip to the plate (4 PA)	Johnny Giavotella, 7/22/2010 @ Arkansas Clay Dungan, 9/4/2021 vs. Corpus Christi Vinnie Pasquantino, 9/8/2021 @ Wichita
HAD 20+ HITS IN ONE GAME HAD 15+ HITS IN ONE GAME		REACHED 2 TIMES IN THE SAME INNING	
ALLOWED 25+ HITS IN ONE GAME ALLOWED 20+ HITS IN ONE GAME ALLOWED 15+ HITS IN ONE GAME		SAV 16 PTICHES IN A SINGLE PLATE APPEARANCE	Dennicher Carrasco, 7/18/2021 vs. Arkansas Jordan George 8/27/2019 vs. Midland
WALKED 10+ TIMES IN ONE GAME WALKED 8+ TIMES IN ONE GAME ALLOWED 13+ WALKS IN ONE GAME ALLOWED 10+ WALKS IN ONE GAME		HIT HOME RUNS IN BOTH GAMES OF A DOUBLEHEADER HIT HOME RUNS IN BACK-TO-BACK GAMES. HIT HOME RUNS IN 3 STRAIGHT GAMES HIT HOME RUNS IN 4 STRAIGHT GAMES HIT HOME RUNS IN 5 STRAIGHT GAMES	
HIT 7+ HOME RUNS IN A GAME HIT 5+ HOME RUNS IN A GAME HIT 3+ HOME RUNS IN A GAME		HAD 2+ HITS IN 8 STRAIGHT GAMES	Jeff Bianchi, July 20 to July 27, 2009 Anderson Miller, May 14 to May 19, 2019
ALLOWED 5+ HOME RUNS IN A GAME ALLOWED 3+ HOME RUNS IN A GAME		HAD A 20+ GAME HITTING STREAK HAD A 18+ GAME HITTING STREAK HAD A 16+ GAME HITTING STREAK HAD A 14+ GAME HITTING STREAK	
HIT BACK-TO-BACK HOME RUNS HIT 3 STRAIGHT HOME RUNS SCORED 10+ RUNS IN AN INNING SCORED 7+ RUNS IN AN INNING	Hunter Dozier & Bubba Starling, 4/10/2016 vs. Midland Freddy Fermin & Brewer Hicklen, 8/24/2021 vs. Springfield Bobby Witt Jr., Nick Pratto & MJ Melendez, 5/30/2021 vs. San Antonio 2nd Inning, 9/9/2021 @ Wichita (10) Tst Inning, 4/12/2022 vs. Wichita (8)	HAD A 12+ GAME HITTING STREAK HAD A 30+ GAME HITTING STREAK HAD A 25+ GAME HITTING STREAK HAD A 20+ GAME HITTING STREAK	
SCORED 5+ RUNS IN AN INNING SCORED 5+ RUNS IN AN EXTRA INNING ALLOWED 10+ RUNS IN AN INNING ALLOWED 7+ RUNS IN AN INNING ALLOWED 5+ RUNS IN AN INNING	15t Inning, 4/12/2022 vs. Wichita (8)          10th Inning, 6/2/2012 vs. Friso (5)          726/2019 vs. Corpus Christi (11)          7126/2019 vs. Corpus Christi (11)	THE LAST TIME A NAT THREW A1-HITER (9 Inning). THREW A1-HITER (7 Inning). THREW A2-HITER (9 Inning).	URALS PITCHER

2021 @ Tulsa (7) @ Springfield (6) 8 vs. Midland (5)	THREW A 1-HITTER (7 Innings)	
21 vs. Springfield	THREW A 2-HITTER (7 Innings) THREW A 2-HITTER (7 Innings)	
21 vs. Springfield 25/2021 @ Tulsa /2021 vs. Wichita	THREW A 7-INNING COMPLETE GAME SHUTOUT	Corey Ray, 6/8/2017 vs. Springfield Drew Parrish, 8/27/2021 vs. Springfield Danny Duffy, 9/2/2010 vs. Arkansas
(@ Frisco), 2015 22 @ Springfield /2021 @ Wichita /2018 @ Midland	THREW AN 8-INNING COMPLETE GAME THREW A 7-INNING COMPLETE GAME	Scott Blewett, 8/10/2018 vs. Frisco. Offeidy Gomez, 8/2/2019 @ Tulsa. Drew Parrish, 8/27/2021 vs. Springfield Sugar Ray Marimon, 5/26/2013 @ San Antonio
5 @ San Antonio 121 @ Wichita (4) 31/2016 vs. Tulsa 16 vs. Springfield	STRUCK OUT 12 IN A GAME STRUCK OUT 11 IN A GAME	Danny Duffy, July 17, 2013 @ Tulsa Josh Staumont, 9/4/2016 vs. Arkanas Alec Marsh, 5/14/2021 vs. Tulsa Jonathan Bowlan, 5/5/2021 @ Arkansas
2019 vs. Midland 1 vs. San Antonio '2021 @ Tulsa (3) 21 @ Springfield	WALKED 7 IN A GAME	
21 @ Springfield 21 @ Springfield 21 ws. Springfield	ALLOWED 3 HOME RUNS IN A GAME	Franco Terrero, 4/22/2018 @ Tulsa Jonathan Heasley, 7/20/2021 @ Tulsa .Angel Zerpa, 4/10/2022 @ Springfield
vs. Corpus Christi '20/2021 @ Tulsa vs. Corpus Christi ngfield (8-0, 4-1)	THREW 100+ PITCHES IN A GAME THREW 95+ PITCHES IN A GAME	Andy Ferguson, 8/9/2014 vs. San Antonio (116) Brady Singer, 8/31/2019 vs. Frisco (105) Gerson Graphito, 9/1/2019 vs. Frisco (96) Drew Parrish, 8/27/2021 vs. Springfield (91)
Frisco (1-0, 10-0) ansas (7-4, 10-7)	WON HIS NATURALS DEBUT Threw A an Immaculate Inning	

# COMMITTED 9 ENRORS. 5/2/02/U COMMITTED 3 + ERRORS. 8/17/20 WON BOTH GAMES OF A DOUBLEHEADER WON BOTH GAMES OF A DUUBLEHEADER .072472221 15. Jpningtreu (vo., ±-1) PICHEDE SHITOTIS NB OTH GAMES OF A DUUBLEHEADER .8/14/2021 vs. Arkansas (7-4, 10-7) LOST BOTH GAMES OF A DUUBLEHEADER .5/30/2019 vs. Arkansas (7-4, 10-7)