

				1 1	
2023 a	t Wei	rner Park			0-0 ()
DATE		SCORE	WIN	LOSS	2-2 (.500) SAVE
5/23	R	W, 6-1	D. Lynch		-
5/24	R	L, 6-5	· · · · · · · · · · · · · · · · · · ·	B. Kriske	-
5/25	R	L, 8-6	R. Henriquez	A. Núñez	P. Murphy
5/26	R	W, 6-4	D. Parrish	C. Sadzeck	D. Coleman
5/27	R				
5/28	R				
7/18	Н				
7/19	Н				
7/20	Н				
7/21	Н				
7/22	Н				
7/23	Н				
8/22	Н				
8/23	Н				
8/24	Н				
8/25	Н				
8/26	Н				

MEMPHIS

MEMPHIS

 \bigcirc

5.45 (т15тн)

1.59 (15тн)

.280 (20TH)

454 (т17тн)

278 (14тн)

65 (т16тн)

403 (17тн)

.771 (14тн) 1 (^т11тн) – SHO –

416.1 (10тн) < **IP**

210 (^тбтн) < **ВВ**

THE MATCHUP

(UNDERLINE = MILB LEADER) (BOLD = TRIPLE-A LEADER) (ITALICS = TRIPLE-A WORST)

S

.247 (18тн)

239 (16тн)

382 (20тн)

55 (12TH)

210 (17тн)

509 (19TH)

54 (т7тн)

.347 (16тн)

.424 (15тн)

7:05 p.m. CT

7:05 p.m. CT

X)

410.2 (17тн)

48 (3RD) 218 (т10тн)

1 (^т11тн)

ERA > 4.54 (6TH)

WHIP> 1.49 (^т6тн)

AVG > .251 (8TH)

Н > 393 (6тн) > 238 (4тн)

К > 456 (4тн)

R HR > σ

5

Omaha

St. Paul

Wednesday, May 31

Thursday, June 1

.259 (11тн) < AVG

262 (11тн) < R

412 (12тн) < Н

57 (^т10тн) < **Н**R

215 (^т13тн) < ВВ

406 (6тн) < К

.354 (10тн) < ОВР

.440 (7th) < **SLG**

.794 (^т8тн) < OPS

ALL-TIME vs. Saints......

< SB

96 (1st)

 \bigcirc


STORM CHASERS ON THE RISE

6 Omaha players that appea	r on a Top-30 Royals p	prospects ranking
PLAYER (Position)	MLB PIPELINE	B ASEBALL A MERICA
Nick Loftin (INF/OF)	Royals No. 4	Royals No. 8
Tyler Gentry (OF)	Royals No. 8	Royals No. 7
Samad Taylor (INF/OF)	Royals No. 21	Royals No. 24
Tucker Bradley (OF)	Royals No. 28	-
Jackson Kowar (RHP)	-	Royals No. 17
Max Castillo (RHP)	-	Royals No. 18

STORM CHASERS PRESS BOX Game Notes compiled by Nicholas Badders

Credential Requests: nicholasb@omahastormchasers.com

Omaha Storm Chasers gameday information, as well as the 2023 Storm Chasers Media Guide can be found at milb.com/omaha/ballpark/media or by scanning the QR code to the right. 回時認



LHP Austin Cox (2-0, 3.13 ERA) vs. TBD

YESTERDAY'S GAME

LHP Drew Parrish (2-2, 4.46 ERA) vs. TBD

1 2 3 4 5 6 7 8 9 R H

2 2 0 0 1 0 0 1 **6 8 1 8**

0 0 0 0 0 2 0 1 1 **4 8 1 9**

E LO

WHITE HOT

While he of course is one of the fastest players in Royals system and International League,
 Dairon Blanco has been getting on base at a torrid pace, helping his 20 steals in May.
 Blanco's .567 on-base percentage is the best among ALL qualified Minor League hitters this month, while ranking 4th in the Minors this month with a .108 average and 11th with a 1.179 OPS.
 Along with 20 hits this month, Blanco has drawn 14 walks, 2nd on the team behind Samad Taylor's 16 and has been hit by a team-leading four pitches this month.

SLICK NICK

Nick Loftin has turned things around at the plate in May after a slow start in April and has been one of the International League's best run producers this month.
 In May, Loftin is slashing 321/392/336 (27-for-84) with 23 runs batted ... this month, he leads Omaha with 23 RBI, 27 hits and 45 total bases, tied 4th in the league in RBI.
 Loftin enters today's game on a 10-game hitting streak and 14-game on base streak, both are Omaha's longest this season ... he's hitting 390 (16-for-41) on the hitting streak (since May 16) and has a .403 OBP in his on-base streak (since May 10).

EATON IT UP

Nate Eaton has made the most of his games with Omaha, hitting 9-for-27 (.333 over 7 games with the Storm Chasers, despite hitting just 3-for-52 (.058) with Kansas City.
 Eaton has hits in 5 of 7 games with the Chasers this year, including four 2-hit games.
 After being optioned to Omaha in April, he went 2-for-4 with a homer in his first at-bat back and hits in his first two at-bats ... in his first two plate appearances yesterday after being optioned, he walked and stole three bases, then doubled in two runs.

CHALLENGING THE SYSTEM

- Omaha challenged five pitches in vesterday's ABS Challenge game and were 2-for-5, with all five challenges being made by catcher **Jakson Reetz**. As a team, Omaha is 16-for-39 (41%) in challenges this season, Reetz alone has made over half of those, is 10-for-23 (43%)... the rest of the team combined is 6-for-16 (38%). The Chasers have 2 or more successful challenges in 4 of 11 games, including 3 straight.

🖉 AT A GLANCE
RECENT (W1)
Last 5 Games 3-2
Last 10 Games6-4
Last 20 Games11-9
HOME/AWAY
Home Games9-16
Away Games12-10
TIME OF DAY
Night Games12-16
Day Games9-10
MONTH
March1-0
April9-15
May11-11
June
July
August
September
OPPONENT
vs. Columbus
vs. Gwinnett 1-5
vs. Indianapolis 3-0
vs. Iowa 2-2
vs. Louisville 2-4
vs. Memphis
vs. Nashville2-4
vs. Rochester
vs. Scranton/WB3-3
vs. St. Paul 2-2
vs. Toledo 6-6
DAY OF THE WEEK
on Monday
on Tuesday1-7
on Wednesday 2-6
on Thursday 3-5
on Friday
on Saturday
on Sunday5-2 THIS WEEK'S SERIES
Record2-2
Batting Average(.277)
Runs/Per Game 23/5.75
Home Runs
Strikeouts (K/9)32 (8.47)
Saves/Opportunities 1/2



O

Founded Colors.

League

Ownership . General Manager

Dimensions..

Home Ballpark (Capacity)

CHASERS NOTES

Ó

2011 (1969-2010: Omaha Royals)

..International League (Since 2021)

..Werner Park (9,023, 6,254 fixed seats)

...Alliance Baseball Omaha LLC

..Laurie Schlender (4th Year)

..... LF- 310 CF- 402 RF- 315

...... Royal Blue, Twister Gold, Blackout Black

STORM CHASERS @ SAINTS | MAY 27, 2023 AT

PRO-NUN-SEE-AY-SHUNS

FLATERS	
0 SAMAD TAYLOR	(suh-mod)
2 RYAN GOINS	(GO-ins)
6 CLAY DUNGAN	(duhn-ginn)
12 JOHAN CAMARGO	
16 DAIRON BLANCO	(DYE-rone)
17 ANGELO CASTELLANO	(kass-tay-AH-noh)
36 DANIEL MENGDEN	(MING-den)
37 JACKSON KOWAR	(coh-wahr)
38 GREYSON JENISTA	
41 ANDRÉS NÚÑEZ	(ahn-drez NOON-yez)
50 MAX CASTILLO	(ca-STEE-уо)
55 JONAH DIPOTO	(dih-POH-to)
56 ANTHONY VENEZIANO	
58 BROOKS KRISKE	(KRISS-kee)

COACHES

23 MIKE JIRSCHELE	(jursh-LEE)
33 DAVID NOWORYTA	
52 BIJAN RADEMACHER	(bee-ZHON RAH-de-moch-err)



QUICK FACTS

Age 230	Native of Cuba		I
Age 244	Native of Panama		1
Age 254	Native of United States	5	
Age 2612	Native of Venezuela		2
Age 275	Acquired by Royals v	ia Free Agency	9
Age 281	(International)1	(Minor League) 5	(Undrafted)3
Age 292	Acquired by Royals v	ia Trade	7
Age 302	Acquired by Royals v	ia First Year Play	er Draft 14
Age 310	(High School)0	(Rounds 1-5)5	(2015-17 Drafts) 2
Age 320	(2nd Year/College)1	(Rounds 6-10)4	(2018 Draft)6
Average Age26 Years 110 Days	(3rd Year/College) 10	(Rounds 11-20)2	(2019 Draft)4
Median Age 26	(4th+Year/College)3	(Rounds 21-40)3	(2020 Draft)2

UNIFORM RECORDS



RECENT TRANSACTIONS 2023 BREAKING ROSTER

Pitchers (15): RHP Max Castillo, LHP Austin Cox, RHP Jonathan Heasley, RHP Jackson Kowar, RHP Brooks Kriske, LHP Marcelo Martinez, RHP Mike Mayers, RHP Andrés Núñez, LHP Drew Parrish, LHP Evan Sisk, RHP Collin Snider, RHP Josh Staumont, LHP Josh Taylor, RHP Ryan Weiss, **RHP Nick Wittgren**

Catchers (3): Freddy Fermin, Logan Porter, Jakson Reetz

Infielders (6): CJ Alexander, Angelo Castellano, Maikel Garcia, Nick Loftin, Nick Pratto, Samad Taylor Outfielders (3): Dairon Blanco, Tucker Bradley, Brewer Hicklen

11. 4	/28	1B Nick Pratto recalled by KANSAS CITY from Omaha	31.	RHP James McArthur optioned to Omaha
12. 4	1/29	C <u>Freddy Fermin</u> optioned to Omaha (AAA)	32.	OF Franmil Reyes designated for assignment.
13. 5	5/2	INF Maikel Garcia recalled by KANSAS CITY from Omaha	33. 5/9	OF Drew Waters sent on a rehab assignment to Omaha
14.		C Freddy Fermin recalled by KANSAS CITY from Omaha	34. 5/12	RHP Brett de Geus assigned to Omaha and placed on the Development List
15.		LHP Josh Dye released	35. 5/16	INF Nicky Lopez sent on a rehab assignment to Omaha
16. 5	5/3	RHP Jonah Dipoto transferred to Omaha from NW Arkansas (AA)	36.	INF Johan Camargo activated from the 7-Day Injured List
17.		LHP Walter Pennington transferred to Omaha from NW Arkansas (AA)	37.	RHP Max Castillo optioned to Omaha
18.		LHP Austin Cox selected by Kansas City from Omaha	38.	RHP Jackson Kowar recalled by KANSAS CITY from Omaha
19.		RHP Jose Cuas optioned to Omaha	39. 5/17	RHP Mike Mayers selected by KANSAS CITY from Omaha
20. 5	5/4	LHP Marcelo Martinez played on the Development List	40. 5/19	LHP Anthony Veneziano transferred to Omaha from NW Arkansas (AA)
21.		OF <u>Franmil Reyes</u> optioned to Omaha	41.	RHP Max Castillo recalled by KANSAS CITY from Omaha
22.		INF Clay Dungan activated from the 7-Day Injured List	42. 5/20	RHP Jackson Kowar optioned to Omaha
23.		LHP Austin Cox optioned to Omaha	43.	RHP <u>Ryan Weiss</u> released
24. 5	5/5	RHP Jonathan Heasley recalled by KANSAS CITY from Omaha	44. 5/22	INF Nicky Lopez returned to KANSAS CITY from rehab assignment to Omaha
25.		OF Nate Eaton recalled by KANSAS CITY from Omaha	45. 5/23	INF Greyson Jenista activated by Omaha
26. 5	5/6	RHP Daniel Mengden activated from the Development List	46.	INF CJ Alexander placed on the 7-Day Injured List
27. 5	5/7	LHP Daniel Lynch 's rehab assignment transferred to Omaha	47.	RHP Nick Wittgren selected by KANSAS CITY from Omaha
28.		RHP Jonathan Heasley optioned to Omaha	48.	RHP Max Castillo optioned to Omaha
29.		RHP Max Castillo recalled by KANSAS CITY from Omaha	49. 5/24	OF <u>Nate Eaton</u> optioned to Omaha
30. 5	5/8	RHP Jose Cuas recalled by KANSAS CITY from Omaha	50. 5/26	OF Drew Waters returned to KANSAS CITY from rehab assignment



MANAGER: Mike Jirschele • #23

- Mike Jirschele returns for his 15th season as Omaha's manager, his 18th season managing in Minor League Baseball and 32nd season overall with the Royals organization, named to the position of Storm Chasers manager on January 13, 2023, after previously managing Triple-A Omaha from 1995-97 and 2003-13.
- Jirschele served on the Kansas City Royals coaching staff as the Third Base Coach from 2014-19 and won the World Series in 2015. Jirschele most recently served as the bench coach under manager Chris Widger during the 2022 season with the Double-A Northwest Arkansas Naturals. He spent the 2021 season as Widger's bench coach for the High-A Central champion Quad Cities River Bandits and served as Special Assistant to the General Manager in 2020.
- In his second stint as Omaha's manager, over 11 years from 2003 to 2013, he led the team to four division titles, three consecutive trips to the Pacific Coast League Championship Series (2011-2013), two PCL titles (2011, 2013) and the team's first of two Triple-A National Championships in 2013.
 He earned the 2011 Mike Coolbaugh Award for outstanding baseball work ethic, knowledge of the game and skill in mentoring young players on the field and he is
- a four-time recipient of the Dick Howser Award (1992, 1994, 2005, 2011), recognizing outstanding work in player development within the Royals organization.
 Prior to his time with Omaha and Kansas City, he served as the Royals Minor League Infield Coordinator for four years, from 1998-2002, and he held
- managerial positions with Wilmington (1994), Rockford (1993) and the Gulf Coast Royals (1992).
- F He appeared 999 games in the Minor Leagues across 13 years, between 1977 and 1990, including 22 games with the Omaha Royals between 1988 and 1989.



PITCHING COACH: Dane Johnson • #59

- Dane Johnson enters his fourth year in the Royals organization and as the Storm Chasers pitching coach, after joining Kansas City ahead of the 2020 season. 2023 marks his 24th season coaching overall.
- He previously spent one season in the Miami Marlins organization (2019) as a Pitching Consultant and 19 seasons with the Toronto Blue Jays as a Minor League Pitching Coach from 2000-03, Pitching Coordinator from 2004-14 and Major League Bullpen Coach from 2015-18.
- Prior to entering coaching, spent 15 years as a player, including over 280 games in the Minor Leagues and parts of three seasons in the Majors with the Chicago White Sox (1994), Blue Jays (1996) and Oakland Athletics (1997), also playing two seasons (1990-1991) in the Chinese Professional Baseball League.
- Johnson and his wife, Gina, reside in Palm Harbor, Florida. They have two children: a daughter, Madison (31), and son, Cobi (27).



HITTING COACH: BIJAN RADEMACHER • #52

- Bijan Rademacher (bi-ZHON RAH-de-moch-err) joins the Royals as the Omaha Storm Chasers Hitting Coach this year after spending the last two years with the Arizona Diamondbacks as their Minor League Hitting Coordinator (2021) and ACL Hitting Coach (2022).
- Prior to coaching, he spent eight years playing professionally (2012-2019), spanning seven seasons in the Chicago Cubs organization (2012-18) and slashed .280/.361/.402 over 702 career MiLB games, reaching as high as Triple-A. He also played one season in independent baseball (2019) with the New Britain Bees in the Atlantic League, in addition to an offseason in the Mexican Pacific Winter League.
- Over 243 career Triple-A games with the lowa Cubs, he played 11 games at Werner Park and was a .378 hitter (14-for-37) with one homer and 5 runs batted in while playing in Omaha.

🔊 Rademacher lives in Tempe, Arizona with his wife Melissa.



BENCH COACH: David Noworyta • #33 (3rd Base Coach)

- David Noworyta (Nova-REE-tah) enters his second year in the Royals organization and first as Omaha's Bench Coach, after making his coaching debut in 2022 as the Assistant Hitting Coach for the River Bandits Kansas City's High-A affiliate.
- Prior to coaching, he spent four years playing professionally (2018-21), including three minor league seasons in the Detroit Tigers organization (2018-20), and one with the Independent Pioneer League's Billings Mustangs in 2021. Before signing with Detroit in 2018, Noworyta graduated from the University of Hawaii with a bachelor's degree in communications and journalism, and played in parts of three seasons for their baseball team.
- S Noworyta attended Holy Cross Academy (N.J.), where he played baseball and basketball, and was selected by the Royals in the 37th round of the 2014 MLB Draft. He resides in Hainesport, N.J. in the offseason.



CERTIFIED ATHLETIC TRAINER: JAMES STONE

- James Stone is entering his fifth season as the Certified Athletic Trainer for the Storm Chasers after serving the previous seven seasons with the Wilmington Blue Rocks (Royals High-A), including the 2015 season, in which he was named Carolina League Athletic Trainer of the Year.
- F He joined the Kansas City organization in 2010 as the athletic trainer for the Class-A Burlington Bees. He came to the Royals after spending one season with the Central Valley Coyotes (Fresno, California) in Arena Football 2.
- Stone worked three seasons in the Florida Marlins organization, with stops in Jupiter (2008), Greensboro (2007) and Jamestown (2006), winning New York-Penn League Trainer of the Year honors in 2006.
- P He was the Strength and Conditioning Coach for the Baltimore Orioles Class-A affiliate, the Delmarva Shorebirds, in 2005.
- 🔊 Stone graduated with a bachelor's of science in kinesiology from Cal State-Northridge. He resides in Simi Valley, California with his dog, Ozzie.



STRENGTH & CONDITIONING COACH: YANNICK PLANTE

- Yannick Plante is entering his third season as the Strength & Conditioning Coach for the Storm Chasers, after being slated to serve in that role with Northwest Arkansas in 2020.
- He began with the Kansas City Organization in 2019 as the athletic trainer for the Burlington Royals (Advanced Rookie, Appalachian League. He was then a staff member of the Surprise Saguaros of the Arizona Fall League in the fall of 2019.
- Plante has a master's degree in kinesiology from the University of Calgary and a bachelor's degree in human kinetics with specialization in biophysics from the University of Ottawa. He currently lives in Ottawa, Ontario.



BEN NICHOLAS Player Development Trainee

JEREMY OWENS Player Development Trainee

TODAY'S STARTING PITCHER

								Jonath	nan He	aslev - I	Pitchin	ng - Stat	Splits	- 2023	3 - Rea	ular Sea	son									
Split	Team	W	L	ERA	G	GS	CG	SHO	sv	IP	н	R	ĒR	HR	НВ	BB	IBB	SO	WHIP	AVG	AB	WP	BK	GIDP	TBF	NP-S
Home Games	OMA	1	2	6.33	4	4	0	0	0	21.1	31	15	15	6	1	4	0	17	1.64	.341	91	1	0	2	96	345 - 223
Away Games	OMA	0	2	10.57	5	5	0	0	0	23.0	31	27	27	5	1	11	0	19	1.83	.330	94	1	0	2	109	434 - 277
Day Games	OMA	0	1	6.06	3	3	0	0	0	16.1	18	11	11	3	1	4	0	16	1.35	.286	63	1	0	2	69	268 - 170
Night Games	OMA	1	3	9.96	6	6	0	0	0	28.0	44	31	31	8	1	11	0	20	1.96	.361	122	1	0	2	136	511 - 330
On Grass	OMA	1	4	8.53	9	9	0	0	0	44.1	62	42	42	11	2	15	0	36	1.74	.335	185	2	0	4	205	779 - 500
April	OMA	1	3	9.00	6	6	0	0	0	31.0	41	31	31	7	1	10	0	25	1.65	.320	128	1	0	2	142	535 - 347
May	OMA	0	1	7.43	3	3	0	0	0	13.1	21	11	11	4	1	5	0	11	1.95	.368	57	1	0	2	63	244 - 153
On Tuesdays	OMA	0	2	11.32	2	2	0	0	0	10.1	15	13	13	3	0	2	0	5	1.65	.341	44	1	0	0	48	176 - 116
On Wednesdays	OMA	0	1	3.86	1	1	0	0	0	7.0	7	3	3	1	0	0	0	7	1.00	.269	26	0	0	1	26	95 - 60
On Thursdays	OMA	0	1	14.73	2	2	0	0	0	7.1	12	12	12	2	0	6	0	8	2.45	.375	32	0	0	1	38	157 - 95
On Fridays	OMA	1	0	3.00	1	1	0	0	0	6.0	6	2	2	1	0	2	0	5	1.33	.250	24	0	0	0	26	92 - 61
On Sundays	OMA	0	0	7.90	3	3	0	0	0	13.2	22	12	12	4	2	5	0	11	1.98	.373	59	1	0	2	67	259 - 168
In games following a win	OMA	0	3	14.58	4	4	0	0	0	16.2	29	27	27	6	0	8	0	11	2.22	.382	76	1	0	1	86	326 - 206
In games following a loss	OMA	1	1	4.88	5	5	0	0	0	27.2	33	15	15	5	2	7	0	25	1.45	.303	109	1	0	3	119	453 - 294
Starter	OMA	1	4	8.53	9	9	0	0	0	44.1	62	42	42	11	2	15	0	36	1.74	.335	185	2	0	4	205	779 - 500
							Jor	hathan H	leasley	Onn	nsina k	litting -	Stat Sr	nlite -	2023 -	Regular	Season									
Split	Team	A١	G /G	G	AB	R			2B	3B	HR	RBI	B		IBB	SO	SB	CS	6 OE	BP :	SLG	OPS	HBP	SAC	s	F GIDP
vs Left	OMA	.3		9	88			30	9	2	4	17	1		0	17			.4		.625	1.035	0	0	1	
vs Right	OMA	.3		9	97			32	9	1	7	21	4		0	19					.660	1.022	2	0	2	
Team is ahead	OMA		36	4	35			10	1	0	3	6	2		0	7			.3		.571	.895	0	0	0	
Team is behind	OMA		92	9	106			31	13	1	4	21	1		0	22			.34		.547	.894	0	0	2	
Score is tied	OMA	.4		9	44			21	4	2	4	11	3		0	7			.5		.932	1.452	2	0	1	
Batting First	OMA		22	9	23			12	3	1	2	4	5		0	6			.6		1.000	1.607	0	0	0	
Batting Second	OMA	.3		9	22			8	2	1	2	9	1		0	6			.4		.818	1.235	1	0	0	
Batting Third	OMA		38	9	21			5	3	0	0	4	1		0	3			.20		.381	.642	0	0	1	
Batting Fourth	OMA	.2		9	22			5	0	0	1	4	0		0	3			.2		.364	.581	0	0	. 1	-
Batting Fifth	OMA		18	9	22			7	2	0	3	6	0		0	5			.3		.818	1.122	0	0	. 1	
Batting Sixth	OMA	.3		9	20			6	2	0	1	2	2		0	2			.3		.550	.941	1	0	0	
Batting Seventh	OMA		58	9	19			3	0	0	0	1	2		0	4			.2		.158	.396	0	0	0	
Batting Eighth	OMA	.4		9	19			9	3	0	2	3	2		0	4			.5		.947	1.471	0	0	0	
Batting Ninth	OMA		12	9	17			7	3	1	0	5	2		0	3			.4		.706	1.180	0	0	0	
Leading Off	OMA		12	9	43			19	7	1	3	3	4		0	7			.48		.860	1.349	0	0	0	
First Inning	OMA	.3		9	37	9		13	3	2	2	8	3		0	6	0	0	.39		.703	1.098	1	0	2	
Second Inning	OMA		12	9	43	18		19	6	1	6	18	g		0	10	1	0	.5		1.047	1.585	0	0	0	
Third Inning	OMA	.4		9	32	4		8	4	0	1	4	0		0	4	0	0			.469	.719	0	0	0	
Fourth Inning	OMA)3	8	33	2		10	2	0	0	1	0		0	8	2	1	.3		.364	.667	0	0	0	
Fifth Inning	OMA	.3		6	21	5		7	1	0	1	5	3		0	3	2	1			.524	.947	1	0	1	
Sixth Inning	OMA	.2		4	13	3		3	0	0	1	2	0		0	3	0	0			.462	.693	0	0	0	
Seventh Inning	OMA	.3		2	6	1		2	2	0	0	0	0		0	2	0	0	.2		.667	1.000	0	0	0	
Bases Empty	OMA	.3		9	96			34	10	1	7	7	g		0	16	0	0	.4		.698	1.108	0	0	0	· •
Runner at 1st	OMA		33	9	33			11	3	1	1	5	1		0	8			.3		.576	.965	2	0	0	
Runner at 2nd	OMA		59	8	27			7	2	0	2	9	1		0	5			.28		.556	.842	0	0	0	
Runner at 3rd	OMA		75	7	8			3	1	0	0	3	2		0	4			.4		.500	.955	0	0	1	
Runners at 1st & 2nd	OMA		00	6	10			4	1	1	1	6	0		0	0			.40		1.000	1.400	0	0	0	-
Runners at 1st & 3rd	OMA	.10		5	6			1	0	0	0	2	0		0	2			.14		.167	.310	0	0	1	
Runners at 2nd & 3rd	OMA	.2		4	4			1	0	0	0	2	1		0	1			.40		.250	.650	0	0	0	
Bases Loaded	OMA	1.0		2	1			1	1	0	0	4	1		0	0			.60		2.000	2.667	0	0	1	
Runners On	OMA		15	9	89			28	8	2	4	31	6		0	20			.30		.584	.944	2	0	3	
Scoring Position	OMA	.3		9	56			17	5	1	3	26	5		0	12			.34		.589	.933	0	0	3	
No Outs	OMA		75	9	72			27	9	2	3	9	7		0	11			.4		.681	1.113	1	0	1	
One Out	OMA	.3		9	59			21	5	1	4	18	5		0	9			.4		.678	1.081	1	0	2	
Two Outs	OMA		59	9	54			14	4	0	4	11	3		0	16			.29		.556	.854	0	0	0	
Late / Close	OMA		50	1	4			1	1	0	-	0	0		0	2					.500	.750	0	0	0	
Ahead in Count	OMA	.2		9	63			18	3	1	3	12	0		0	15			.20		.508	.792	1	0	3	
Behind in Count	OMA	.4		9	51			22	6	0	4	14	1		0	8			.5		.784	1.345	0	0	0	
0-0 Count	OMA	.4		9	27			11	3	2	2	6	0		0	0			.4		.889	1.296	0	0	0	
0-1 Count	OMA	.3		9	21			8	1	0	1	3	0		0	0			.40		.571	.980	1	0	0	
0-2 Count	OMA	.3		9	15			5	1	1	1	4	0		0	4			.3			1.046	0	0	1	
1-0 Count	OMA	.5		9	11			6	3	0	1	5	0		0	0			.54			1.636	0	0	0	
1-1 Count	OMA	.4		9	20			8	6	0	2	5	C		0	0			.4			1.400	0	0	0	
1-2 Count	OMA	.1		9	20			5	1	0	1	5	0		0	11			.1		.333	.505	0	0	2	
2-0 Count	OMA	.6		8	5			3	1	0	0	0	0		0	0			.60			1.400	0	0	0	
2-1 Count	OMA	.0		9	9			4	1	0	0	3	0		0	0			.44		.556	1.000	0	0	0	
2-1 Count 2-2 Count	OMA	.1		9	24			3	0	0	0	1	0		0	13			.1		.125	.285	1	0	0	
000m	OMA	.0		6	1			0	0	0	0	0	2		0	0			.60		.000	.667	0	0	0	
3-0 Count				~																				0	0	
3-0 Count 3-1 Count				9	4			2	0	0	2	.3	4	-	0	0			71	50 2	2.000	2.750	0	0	0) ()
3-0 Count 3-1 Count 3-2 Count	OMA OMA	.5		9 9	4 21			2 7	0	0	2	3	4		0	0			.7			2.750 1.057	0	0	0	

TODAY'S STARTING PITCHER

STORM CHASERS @ SAINTS | MAY 27, 2023 AT



#60 JONATHAN HEASLEY

RIGHT-HANDED PITCHER BORN: January 27, 1997 in Plano, Texas (Age 26) HOMETOWN: Plano, Texas **RESIDES:** Dallas, Texas HEIGHT/WEIGHT: 6'3" / 225 LBS DRAFTED: 2018 MLB Draft - Round 13 (392ND Overall) **COLLEGE:** Oklahoma State University (Stillwater, Oklahoma) HIGH SCHOOL: Prestonwood Christian Academy (Plano, Texas) MLB SERVICE TIME: 143 Days SEASON WITH STORM CHASERS: 2nd Season

SCOUTING REPORT (4SFB, CB, SL, CH)

FASTBALL: Sits 92–94 mph, averaging 93.2... Last outing: Threw it 33% of the time (28/86 pitches), season usage: 45%, 17/36 strikeouts (47%), CURVEBALL: Sits 79–83 mph, averaging 80.4... Last outing: Threw it 24% of the time (21/86 pitches), season usage: 22%, 8/36 strikeouts (22%) SLIDER: Sits 82–85 mph, averaging 83.0... Last outing: Threw it 22% of the time (19/86 pitches), season usage: 16%, 6/36 strikeouts (10%) CHANGEUP; Sits 84–86 mph, averaging 83.0... Last outing: Threw it 22% of the time (18/86 pitches), season usage: 16%, 6/36 strikeouts (10%)

LAST OUTING: SUNDAY, MAY 21 VS. TOLEDO

In his second start of the week, allowed a career-high 11 hits, including extra-base hits to lead off every inning: doubles in the 1st, 3rd, 4th and 5th innings and a homer to lead off the 2nd ... stranded the leadoff runner in the 1st and 3rd, but it scored in the 4th and 5th ... allowed two homers in the 2nd ... exited after hitting a batter with one out in the fifth, both runners the reliever inherited were stranded.

2023 SEASON (5-4 IN GAMES HEASLEY STARTS)

- Leads Omaha pitchers in innings pitched (44.1) and strikeouts (36), tied for the team lead in starts (9). Made six starts with Triple-A Omaha before being recalled by Kansas City on 5/5, pitched in that game and optioned back to OMA on 5/7. Two off first four starts were quality starts: **4/7 vs. TO**U (6.01P, 2ER) and **4/19 vs. GWN** (7.01P, 3 ER)... earned win and loss, respectively. Has allowed 4+ runs in 5 of 9 starts, including of of last 5 with Omaha. After walking 8 across his first three starts and 12,11P (5.8 BB/9), has walked 6 in his last 5 Omaha starts and 28.0 IP (1.6 K/BB). 0 0
- a a a

- a a a
- After walking 8 across his hrst three starts and 12.11P (5.8 BB/9), has walked 6 in his last 5 Umaha starts and 28.01P (1.6 KBB). Pitched twice last week vs. Toledo, combined to allow 10 runs on 18 his owner 8.11P, with flour homers and just five strikeouts. **4/13** @ **Iowa**: Allowed a career-high 11 runs (all earned) and tied a career-high with 9 hits, only got 1 out in the 2nd inning. **4/19 ws. Gwinnett:** 2nd quality start (3 EK in 7.01P), tied career-high in innings, didn't walk a batter and struck out season-high 7 ... retired 9 straight between the 4th and 6th, 12 of his last 13 ... struck out his last two, three wu behand the mound in between Ks, 3rd time in his career. First Royals outing of 2023 was **5/5 vs. OAKLAND**, his first Major League relief appearance (first 24 MLB appearances were starts) ... entered in the top of the 5th behind Brad Keller, allowed 3 straight his to score 3 runs (1 inherited) ... threw scoreless 6th and 7th, retired 7 of his last 8. **5/11 @ Scranton/WB**: Allowed a single and RB double to open the bottom of the 1st, struck out his next three to end the inning and kept the RailRiders scoreless over his final four innings, allowed just double and three walks the rest of the way. ø ø

CAREER NOTES

- **2022**
- Det Spit the season between Kansas City and Omaha (AAA), making 21 starts over four stints with the Royals and 9 starts with the Storm Chasers ... 21 starts ranked 7th among Major League rookies.
 Opened the year in Triple-A, with six of his nine Chasers starts coming before his first call-up to Kansas City on 5/12 ... across his nine outings with Omaha, struck out 45 in 39.1 innings (10.3 K/9) ... made one start with Omaha in July and two in August ... at the time of his promotion in May, his 0.95 WHIP was Sth-Inwest in the International League, while a. 198 (19-67-96) opponents average was tied for ofth. First stimt with the Royals came from May 12 to July 10, when he was placed on the Injured List with right shoulder tendinitis, made one rehab start with the Storm Chasers and was activated July 30, but optioned a day later ... recalled August 9 and optioned August 10, then recalled again August 23 and remained with the Royals through the end of the season.
 Over his first two stints with Kansas City, went 1-6 with a 5.82 ERA (36 ER in 55.2 IP), then went 3-4 with a 4.66 ERA (25 ER in 48.1 IP) over his last two stints and for the second straight year, ended the season with the big league dub.
 Produced three scoreless starts for the Royals, including a pair of games where he pitched into the 7th ... on 6/10 vs. Baltimore, threw a career-best 7.0 scoreless innings with 11, 0BB, and 7 K ... on 9/16 @ Boston, threw 6.21P scorels with 21 Ado 5 K, following that up in his next start of Settember 22 @ Minnesota with 6.0 innings of one-run baschal, again allowing just two hits.
 Dating back to 2021, made each of his first 11 career starts against new opponents, the first pitcher in Royals history to begin his career with his first 11 starts all coming against different teams, according to Elias. đ
- đ
- 2021

- **O21** Spent much of the season with NW Arkansas (AA) before making his Major League debut with Kansas City on September 17 and finishing the year with the Royals ... made his first 22 appearances (21 starts) of the season in Double-A with the Naturals and went 7-3 with a 3.33 ERA (39 ER in 105.1 IP) and 120 strikeouts (10.3 K/9) ... honored as the Northwest Arkansas Pitcher of the Year. Upon his NLB debut, became fifth member of Royals' 2018 draft (Jass to make a start in 2021, the first instance of an organization having five pitchers from the same draft make a start in the same season in MLB history. 2nd among Royals farnhands with 105.1 innings, tied 3rd with 7 wins and 4th with 120 strikeouts ... 2nd in the Double-A Central league and 3rd among all Double-A pitchers in ERA (3.33) ... finished 6 points behind Midland's lared Koenig (3.26) for the league ERA title. 0 n8/14 [G1] vs. Frisco (FX), threw a 7.0-inning, complete-game shutout and struck out five, allowing five hits ... vonited behind the mound before delivering 3-2 pitch with two outs to record final out in a 1-0 win for the Naturals. Was called up straight from Double-A to the Major Leagues to make his MLB debut on 9/17 vs. Seattle, allowing 4 R on 6 H (2 HR) with 2 K in 4.0 IP ... in his second start with the Royals, pitched 5.1 shutout innings on 9/25 @ Detroit, striking out three and walking two ... earned his first MLB win in his third start on 10/1 vs. Minnesota, allowing 4 R on 6 H in 5.1 IP. **020**
- đ
- Ø
- ø 2020
- A late addition to the Alt Site in Kansas City, Kansas and participated in the Royals' postseason camp at Kauffman Stadium in October. 2019 Ø Spe
- Spent the entire year with Lexington (A), named the club's Pitcher of the Year and a South Atlantic League Mid-Season All-Star ... 3rd among League's qualified starters in ERA (3.12) and opponents' average (.222) ... tied 4th among Royals Minor League pitchers in W (8), 7th in K (120). 2018

 2018
 Spent his first pro season with Idaho Falls (R) of the Pioneer League and made 12 appearances (11 starts) and struck out 35 in 50.2 IP. Across his last five starts with the Chukars, pitched to a 3.28 ERA (9 ER in 24.2 IP) and a .208 opponents batting average (20-for-96).
 COLLEGE: OKLAHOMA STATE (2017-18)
 Pitched for two years at Oklahoma State University, combining to go 6-10 with a 5.19 ERA (68 ER in 18.0 IP) and 110 strikeouts.
 SOPHOMORE (2018): Was the Convolves Opening day starting pitcher and led them to a second-place finish in the Big-12 ... recorded his first complete game in the 2018 NCAA Regionals, striking out seven in a 6-1 win over USF on June 3.
 FRESHMAN (2017): Made 22 appearances (five starts), tied for team lead with three saves, helped lead OSU to a Big 12 championship. MISCELLANEOUS

SCELLANEOUS 2016: Graduated from Prestonwood Christian Academy High School in Plano, Texas, where he went 29-3 with a 1.47 ERA ... went 13-0 with a 0.33 ERA (4 ER in 65.0 IP) as a senior and was named to Dallas Morning News All-Area First Team after earning third-team honors as a junior ... also an all-state performer in football.

										CA	RE	ERI	Ν	CHI	NG												
SEASON	TEAM	W	L	ERA	G	GS	CG	SHO	SV	SVO	IP	H	R	ER	HR	HB	BB	IBB	SO	WHIP	AVG	AB	WP	BK	GIDP	TBF	NP-S
2018	Idaho Falls (R)	1	3	5.15	12	11	0	0	0	0	50.2	55	38	29	4	1	16	0	35	1.40	.264	208	4	0	3	227	763 - 515
2019	Lexington (A)	8	5	3.12	25	20	0	0	0	1	112.2	93	47	39	11	8	34	0	120	1.13	.222	419	10	0	4	467	1869 - 1180
2020																											
2021	NW Arkansas (AA)	7	3	3.33	22	21	1	1	0	1	105.1	95	42	39	18	7	34	0	120	1.22	.244	390	4	0	7	433	1676 - 1073
	KANSAS CITY	1	1	4.91	3	3	0	0	0	0	14.2	15	8	8	3	2	3	0	6	1.23	.278	54	0	0	3	59	250 - 148
2022	Omaha (AAA)	1	2	4.35	9	9	0	0	0	0	39.1	35	22	19	7	0	10	0	45	1.14	.236	148	3	0	2	160	654 - 425
	KANSAS CITY	4	10	5.28	21	21	0	0	0	0	104.0	108	67	61	19	6	47	0	70	1.49	.267	404	9	0	10	465	1796 - 1093
2023	Omaha (AAA)	1	4	8.53	9	9	0	0	0	0	44.1	62	42	42	11	2	15	0	36	1.74	.335	185	2	0	4	205	779 - 500
	KANSAS CITY	0	0	6.75	1	0	0	0	0	0	2.2	4	2	2	0	0	0	0	1	1.50	.333	12	0	0	0	12	38 - 25
MAJOR	LEAGUE TOTALS (3 Seasons)	5	11	5.27	25	24	0	0	0	0	121.1	127	77	71	22	8	50	0	77	1.46	.270	470	9	0	13	536	2084 - 1266
Minor	League Totals (5 Seasons)	18	17	4.29	77	70	1	1	0	2	352.1	340	191	168	51	18	109	0	356	1.27	.252	1350	23	0	20	1492	5741 - 3693

	Se	ASON / CAREER HIG	GHS								
SE	ASON		CAREER								
<u>4/19/2023 vs. Gwinnett</u>	7.0	INNINGS PITCHED	7.0 (4x)	Last: <u>4/19/2023 vs. Gwinnett</u>							
<u>5/21/2023 vs. Toledo</u>	11	HITS ALLOWED	11	5/21/2023 vs. Toledo							
<u>4/13/2023 @ lowa</u>	11	RUNS ALLOWED	11	<u>4/13/2023 @ lowa</u>							
<u>4/13/2023 @ lowa</u>	11	EARNED RUNS ALLOWED	11	<u>4/13/2023 @ lowa</u>							
Last: <u>5/21/2023 vs. Toledo</u>	2 <i>(3x)</i>	HOME RUNS ALLOWED	3 (3x)	Last: <u>5/6/2022 vs. Columbus</u>							
Last: 5/11/2023 @ Scranton/WB	3 <i>(3x)</i>	WALKS ALLOWED	6 (2x)	Last: 5/25/2022 @ ARIZONA							
4/19/2023 vs. Gwinnett	7	STRIKEOUTS	12	6/25/2019 vs. Columbia							
4/25/2023 @ Nashville	28	BATTERS FACED	30	<u>9/3/2022 @ DETROIT</u>							
<u>4/25/2023 @ Nashville</u>	104	PITCHES THROWN	108	<u>9/3/2022 @ DETROIT</u>							
4/7/2023 to 4/13/2023	5.1 IP	SCORELESS STREAK	14.0 IP	8/6/2021 to 8/19/2021							

2023 Run Support (Omaha Starts Only)														
RUNS SCORED	0	1	2	3	4	5	6	7	8	9	10+			
GAMES	1	2	2	1	1		1			1				
PLAYER W-L	0-1	1 0-0	0-2	0-1	0-0		0-0			1-0				
Team W-L	0-1	1 2-0	0-2	0-1	1-0		1-0			1-0				

		20	23 GAME-B	Y-0	GA	N	E							
DATE	OPPONENT	RES	LEFT GAME	DEC	IP	H	R	ER	HR	HB	BB	SO	BF	NP-S
4/2	@ Indianapolis	W, 8-3	Middle 5th, losing 3-1	-	4.0	5	3	3	1	0	3	4	19	79 - 46
4/7	vs. Toledo <i>(Q)</i>	W, 9-4	End 6th, winning 9-2	W	6.0	6	2	2	1	0	2	5	26	92 - 61
4/13	@ lowa	L, 14-1	Bottom 3rd, losing 11-0	L	2.1	9	11	11	2	0	3	2	19	71 - 44
4/19	vs. Gwinnett (Q)	L, 6-2	End 7th, losing 3-2	L	7.0	7	3	3	1	0	0	7	26	95 - 60
4/25	@ Nashville	L, 8-3	Bottom 7th, losing 6-3	L	6.1	8	7	7	1	0	1	2	28	104 - 72
4/30	@ Nashville	W, 10-6	Bottom 6th, winning 6-4	-	5.1	6	5	5	1	1	1	5	24	94 - 64
5/5 *	OAKLAND	L, 12-8	END 7TH, LOSING 9-8	-	2.2	4	2	2	0	0	0	1	12	38 - 25
5/11	@ Scranton/WB	W, 4-3 (11)	Middle 6th, tied 1-1	-	5.0	3	1	1	0	0	3	6	19	86 - 51
5/16	vs. Toledo	L, 9-2	End 4th, losing 6-2	L	4.0	7	6	6	2	0	1	3	20	72 - 44
5/21	vs. Toledo	W, 8-4	Top 5th, tied 4-4	-	4.1	11	4	4	2	1	1	2	24	86 - 58

(0) Indicates Quality Start

*Indicates Relief Appearance INDICATES GAME WITH KANSAS CITY

	20)23 B	ATTED	BALL	STATIS	TICS (WITH	Оман	A)	
BABIP	GB/FB	LD%	GB%	FB%	IFFB%	HR/FB	Pull%	Cent%	Oppo%	SwStr%
362	1.05	23.0%	39.5%	37.5%	12.3%	19.3%	40.1%	33.6%	26.3%	11.0%

vs. St. Paul in 2023

W L ERA G GS CG SHO GF HLD SV SVO IP H R ER HR HB BB IBB SO WHIP AVG

vs. St. Paul Hitters in 2023



PLAYER

CASTILLO 50 **RHP** • R/R • 6'2" • 285 lbs • 5/4/1999 (23)

Traded from Toronto – 8/2/2022 Born/Resides: Caracas, Venezuela

DYLAN COLEMAN

RHP • R/R • 6'5" • 235 lbs • 9/16/1996 (26) *Traded from San Diego – 11/5/2020* Born: Potosi, Missouri • Resides: Mineral Point, Missouri

AUSTIN COX

LHP • L/L • 6'4" • 235 lbs • 3/28/1997 (26) 2018 MLB Draft –Round 5 (Mercer) Born: Macon, Georgia • Resides: Kansas City, Missouri

JONAH DIPOTO 55

RHP • R/R • 6'1" • 225 lbs • 9/3/1996 (26) 2019 MLB Draft -Round 35 (UC San Diego) Born: Queens, N.Y.• Resides: San Diego, Calif.

JONATHAN HEASLEY 60

RHP • R/R • 6'3" • 235 lbs • 1/27/1997 (26) 2018 MLB Draft – Round 13 (Oklahoma State) Born: Plano, Texas • Resides: Dallas, Texas

JACKSON KOWAR

RHP • R/R • 6'5" • 215 lbs • 10/4/1996 (26) 2018 MLB Draft – Round 1/33rd Overall (Florida) Born: Weddington, N.C. • Resides: Charlotte, N.C.

58 BROOKS KRISKE

RHP • R/R • 6'3" • 210 lbs • 2/3/1994 (29) Signed 12/14/2022 as a Minor League Free Agent Born/Resides: Scottsdale, Arizona

48 MCARTHUR

RHP • R/R • 6'7" • 230 lbs • 12/11/1996 (26) *Traded from Philadelphia – 5/8/2023* Born/Resides: New Braunfels, Texas

36 MENGDEN

RHP • R/R • 6'1" • 215 lbs • 2/19/1993 (30) Signed 3/29/2023 as a Minor League Free Agent Born/Resides: Houston, Texas

ANDRÉS 41 NÚÑEZ

RHP • R/R • 6'4" • 265 lbs • 9/20/1995 (27) 2018 MLB Draft - Round 29 (Florida International) Born/Resides: Southwest Ranches, Florida

53 DREW PARRISH

LHP • L/L • 5'11" • 1195 lbs • 2/8/1997 (25) 2019 MLB Draft - Round 8 (Florida State, Born: Cape Canaveral, Fla. • Resides: Tallahassee Fla

WALTER PENNINGTON 40

LHP • L/L • 6'2" • 205 lbs • 4/14/1998 (25) Signed 8/19/2020 as an Undrafted Free Agent (Colo. School of Mines) Born: Englewood, Colo. • Resides: Broomfield, Colo.

EVAN 47 SISK

LHP • L/L • 6'2" • 195 lbs • 4/23/1997 (26) Traded from Minnesota – 1/24/2023 Born: Pineville, N.C. • Resides: Chester, S.C.

COLLIN SNIDER **RHP** • R/R • 6'4" • 205 • 10/10/1995 (27) 2017 MLB Draft – Round 12 (Vanderbilt) Born/Resides: Murfreesboro, Tennessee

56 VENEZIANO LHP • L/L • 6'6" • 200 • 9/1/1997 (25) 2019 MLB Draft –Round 10 (Coastal Carolina)

Born/Resides: Hackettstown, New Jersey

CAREER HIGH QUICK NOTES Ranked by Baseball America as the No. 18 Royals prospect 2023: Appeared in 4 Cactus League games for the Royals and went 2-0 with a 11.12 ERA (7 ER in 5.2 IP) and 7 K ... opened the season with Omaha and went 0-5 with a 6.66 ERA cross 5 starts, was recalled by K con 5/7 and pitched in 3 games, allowed 3 ER in 9.0 IP (2.89 ERA), optioned to OMA on 5/16. 2022: Begon the 2022 season in the Blue Jays organization and made 20 appearances (11 in NilB and 9 in MLB) before being traded to Knass Givon 8/2 with Samad Taylor in exchange for Whit Merrifield ... had three stints with the Royals ... in three stints with Omaha, pitched in 7 games (6 starts) with 22 strikeouts in 21.1 innings. 2021: Spent the entire season with New Hampshire (AA), appearing in 21 games (20 starts) while going 11-4 with a 4.85 ERA (55 ER In 102.01P) and 89 strikeouts. 7.0 (3x) Last: 5/20/22 vs. Syracus K Η ER 4SFB (90-92), CH, SL **CONSECUTIVE BATTERS RETIRED:** 0 SCORELESS STREAK: 0.0 IP 2023: Made his second consecutive Opening Day Roster with the Royals, but allowed 10 ER in 5.0 IP (18.00 ERA) in 5 games with 7 H, 7 B8 & 5 K, ... has allowed 2 EK in 8.0 IP (2.25 EKA) with Omaria ... optioned to Omaha on 4/14, appeared in his first game 5/2 vs. LOU ... 20 of 31 outs he's recorded with Omaha this second and the second and the second and the second and the second and 1.78 (21 EK in 68.0 IP) and 71 strikeouts (9 on 45F8 & 11 On Sweeper). 2022: Spent nearly the entire season in Kansa City, pitching in 68 games for the Royals with a 5-2 creat and 2.78 (21 EK in 68.0 IP) and 71 strikeouts ... 2nd-most appearate samofit gonker relievers, 8th in ERA, and 9th in strikeouts... (add not allow at HR over the final 26.0 Inings of the season ... pitched 1 game for Omaha on May 24. 2021: Opened the season in NW Arkansas (AA) and assigned to Omaha on 7/8 ... earned his first MLB call-up on 9/20 and pitched in 5 games for Kansas City with 7 K in 6.1 IP. H 5 ER 4SFB (95-97), SW, SL CONSECUTIVE BATTERS RETIRED: 2 (5/26) SCORELESS STREAK: 0.1 IP (5/26) 2023; As a non-roster invitee, appeared in 4 Cactus League games for the Royals and went 0-1 with a 2.08 ERA (1 ER in 4.1 IP) and 8 K ... 2 of 4 starts were scoreless (1/1 0 M) and 4/27 (0 NAS)... contract selected by Kansas City on 5/3, threw 2.08 scoreless innings in MLB Debut vs. BAL 5/4, optioned 5/2 appearances (24 starts) for the Source Sour Н ER 4SFB (90-92), CH, CB, CUT, SL CONSECUTIVE BATTERS RETIRED: 1 (5/25) SCORELESS STREAK: 3.1 IP (5/25) 4 J DG (50-52), Cerry, C H ER SNK (92-94), SL, CB CONSECUTIVE BATTERS RETIRED: 2 (5/24) SCORELESS STREAK: 2.2 IP (5/17 to 5/24) NP 2023: Appeared in 4 Cactus League games for the Royals (2 starts) and went 0-1 with a 17.36 ERA (18 ER in 9.1 IP) and 7 K ..., 2 of first 4 starts were guality starts, 47 vs. ToL and 471 9 vs. GWN ..., called up 5/5 and threw 2.2 IP on 5/5 vs. Ohw starts and with 4 H & 2 ER, optioned pack Omaha on 5/7. 2022: Solution and Solutio K H ER 4SFB (92-94), CB, SL, CH, SNK CONSECUTIVE BATTERS RETIRED: 0 SCORFLESS STREAK: 5.0 JP (5/11) NP 2023: After a scoreless season debut on April 2@ND, allowed at least 3 runs in 3 straight outings (1 start) ... first 4 outings were 2.0 IP -... 13 of 14 outings w BB H ER 4SFB (95-98), SL, CH CONSECUTIVE BATTERS RETIRED: 2 (5/25) SCORELESS STREAK: 1.2 IP (5/25) 2023:8 of 17 appearances with Omaha have been scoreless, including a perfect 1.2 innings on 5/11 @ SWB ... 15.43 K/9 (32 K in 18.2 IP) ranks 2nd in the organization among Royals minor league pitchers with at least 15.0 IP. ... 25 strikeouts on the splitter is the most of any Chasers pitcher with one pitch. 2022: Singed with the Yokonan DeVA Royals minor league pitchers with at least 15.0 IP. ... 25 strikeouts on the splitter is the most of any Chasers pitcher with one pitch. 2022: Singed with the Yokonan DeVA Royals minor league strike a score in the splitter is the most of any Chasers pitcher with one pitch. 2022: Singed with the Yokonan DeVA Royals minor leagues in the Second With the Solid V and V and Solid V and Solid V and Solid V and V and V and Solid V and V and Solid V and V and V K BB Н ER CONSECUTIVE BATTERS RETIRED: 0 4SFB (93-95), SPL, SL SCORELESS STREAK: 0.0 IP 2023: Traded by the Phillies to the Royals on 5/8 in exchange for 0F Junjor Marin and cash ... made 5 appearances (4 starts) with Lehigh Valley (AAA) and went 0-2 with a 7.31 ERA (13 ER in 16.01P) with 15 strikeouts and 7 walks ... threw 2 scoreless innings in his Royals organization debut on 5/12 @ SWB, struck out three and regired his last for Reading (AA) and went 0-2 with a 7.31 ERA (13 ER in 16.01P) with 15 strikeouts and 7 walks ... threw 2 scoreless innings in his Royals organization debut on 5/12 @ SWB, struck out three and regired his last for Reading (AA) and went 2-6 with a 5.05 ERA ... splaced on the Lon 6/22 with a right posterior elbow impingement, reinstated on 6/29, recalled by the Phillies and placed on the 0-day II. for the remainder of the season with a right costerior elbow stress reaction. 2021: Selected to Philadelphias 40-man roster in November, recored a 4.25 ERA (37 ER in 78.1P) with 83 K in 20 games (15 starts) between Jersey Shore (A+) and Reading (AA). H ER SNK (92-94), CB, CH, CUT CONSECUTIVE BATTERS RETIRED: 0 SCORELESS STREAK: 2 2 IP (5/24) NP 2023: Re-signed with Kansas City as a Minor League Free Agent on March 29 ... opened the season on the Development List for Omaha, activated May 6 for his first appearance of the season and allowed 5 R on 7 H in 3,0 IP, rebounded with 4.2 scoreless IP on 5/19 vs. TOL. 2022: Signed with Kansas City as a minor league Free Agent on March 10, 2022 and appeared in 5 games (1 start) for the Koyals, going 0-1 with 1 save and a 5.14 ERA (4 ER in 7.0 IP). ... begin the season with Umaha and spent most of the year with the Chaeres, appearing in 25 games (2) start for the Koyals, going 0-1 with 1 save and a 5.14 ERA (4 ER in 7.0 IP). ... begin in 25 games (2) start with a 7.7 record and 5.20 ERA. 2021: Played overseas for the Kia Tigers of the Korean Baseball Organization ... went 8-3 in 21 starts with a 3.60 ERA (48 ER in 120.0 IP) and 104 K (20.7% of batters faced). Η ER 4SFB (91-93), CUT, CH, CB CONSECUTIVE BATTERS RETIRED: 1 (5/6) SCORELESS STREAK: 0.1 IP (5/6) 2023: Has allowed just 1 of 9 inherited runners to score ... 8 of his last 10 appearances were scoreless, with a 1.54 ERA (2 ER in 11.2 IP) over 9 games 2022: Second V/26 and V/21 ... opened the year with a 9.72 ERA (9 ER in 8.1 IP) over his first 7 games. 2022: Second V/26 and V/21 ... opened the year with a 9.72 ERA (9 ER in 8.1 IP) over his first 7 games. 2022: Second V/26 and V/21 ... opened the year with a 9.72 ERA (9 ER in 8.1 IP) over his first 7 games. 2022: Second V/26 and V/21 ... opened the year with a 1.54 ERA (2 ER in 11.2 IP) over 9 games 2022: Second V/26 and V K 6 BB 3 H ER SNK (90-93), SW, CUT, CH CONSECUTIVE BATTERS RETIRED: 1 (5/25) SCORELESS STREAK: 0.1 IP (5/25) NP SNK (90-93), SW, CO1, CH (ONSECUTIVE BATTERS RETIRED: 1(5/25) SOBRELESS STREAR: 0. 1P (5/25) 2023: 3 of his 9 starts this year have been scoreless, including each of hist last 2 ... opened the season with 3.0 hitless and scoreless frames 4/1 @ IND, has only started since. 2022: Began the season with NW Arkansa (AA), made 10 starts before being assigned to Omaha on 6/3, where he finished the season, pitchd in 17 games (15 starts) for Omaha and went 3-8 with a 5.62 ERA (46 ERIn 73.2 JP)... with the Naturals, was pared the lexas League Pitcher of the Week back-to-back, op 5/9 and 5/16, did not allowed an earned run in 28.2 innings between 5/1 and 5/26... was the lexas League SM and YIL the season between 104 of Chympic Baseball Qualifiers ... named an MilB.com Organization All-Star... among qualified MilB pitchers (96.0 IP), ranked 14th in WHIP, 14th in opponents average (198) and 16th in ERA (283). SNK (88-91), CH, CB (ONSECUTIVE BATTERS RETIRED: 1 (5/26) SCORELESS STREARE: 9.1 IP (5/14 to 5/26) K 9 Н ER NP K BB H 5 ER 6 SNK (92-93), SL, CH, 4SFB CONSECUTIVE BATTERS RETIRED: 1 (5/26) SCORELESS STREAK: 0.0 IP NP 2023: Spith first full escont in the farmal source of the spith at the Н 5 ER SNK (89-92), SL, 4SFB, CH | CONSECUTIVE BATTERS RETIRED: 0 SCORELESS STREAK: 0.0 IP SNK (89-92), SL, 4SFB, CH | CONSECUTIVE BATTERS RETIRED: 0 SCORELESS STREAK: 0.0 IP 2023: Appeared in 7 Cactus League games for the Royals and went 1-0 with a 3.52 ERA (3 ER in 7.2 IP) and 10 K to just 1 BB ... 8 of 17 appearances have been scoreless, including 5 straight between May 1 Oand 19 ... has allowed more than 1 run just twice this year. 2022: Made the Opening Day Roster and his MLB Debut with Kansas (try ... in his first season in the big leagues, started and ended the season with Kansas (try ... pitched in 42 games across hive stims with the Royals goin 9-2 with 6.55 ERA (2 BR In 34.1 IP)... began his career with 5.1 scoreless minings over 6 games, and pitched in 27 of KS. 2021: Somes during his first stim trom Opening Day through 6/9 ... also appeared in 20 games with oneaha (AAA) with a 5.40 ERA (13 ER in 21.2 IP) and 12 scoreless outings. 2021: Somes during his first stim tom Opening Day through 6/9 ... also appeared in 20 games with a scareer high 45 stime ween his Areadiss... jourdel with score his howen his Areadiss... (A and Here Store) and the season between Haven haven as the allowed more hand and and and a scareer high 45 stime out the season between high ansas. (A and Omaha, making a chreer-high 44 stime out have out score here throm the score here the score here high a store strate out the season between high and the store haven K SNK (93-95), SL

BULLPEN BRIEFS

CONSECUTIVE BATTERS RETIRED: 1 (5/26) SCORELESS STREAK: 1.0 IP (5/26) 2023: Sast the Opening Day starter for NW Arkansas (AA) and made 8 starts for the Naturals, going 5-1 with a 2.13 ERA 10 ER [17:07]
 2023: Sast the Opening Day starter for NW Arkansas (AA) and made 8 starts for the Naturals, going 5-1 with a 2.13 ERA 10 ER [17:07]
 2022: Spent the entire season with 1W Arkansas (AA) and went 6-9 over 26 outings (25 starts) with a 5.7 ERA 178 ER [18:07]
 2022: Spent the entire season with 1W Arkansas (AA) and went 6-9 over 26 outings (25 starts) with a 5.7 ERA 178 ER [18:07]
 2022: Spent the entire season with 1W Arkansas (AA) and went 6-9 over 26 outings (25 starts) with a 5.7 ERA 178 ER [18:07]
 2022: Spent the entire season with 1W Arkansas (AA) and went 6-9 over 26 outings (25 starts) with a 5.7 ERA 178 ER [18:07]
 2022: Spent the entire season with 1W Arkansas (AA) and went 6-9 over 26 outings (25 starts) with a 5.7 ERA 178 ER [18:07]
 2021: Anneed Uad (18:07)
 <li

4SFB (93-96), CH, CL CONSECUTIVE BATTERS RETIRED: 1 (5/24) SCORELESS STREAK: 0.1 IP (5/24)

K 9 5/30/18 vs. Lake County BB 4 (6x) Last: 9/25/22 vs. SEATTLE 10 (2x) Last: 8/7/21 vs. Hartford 8 (2x) Last: 6/10/18 @ Fort Wayne NP 97 7/30/18@Dayton IP 3.0 8/31/19 vs. Lansing K 4 (4x) Last: 9/12/21 @ St. Paul BB 4 4/10/23 @ TEXAS 7/4/21@Springfield 6 4/10/23@TEXAS NP 38 8/22/18 @ Great Lakes IP 8.0 6/14/19@Columbia K 10 7/23/19 vs. Potomac BB 5 (2x) Last: 5/7/22 vs. Columbus 10 6/29/22 @ St. Paul 5 (6x) Last: 8/2/22 vs. St. Paul NP 119 6/14/19@Columbia IP 3.0 (4x) Last: 5/16/21 vs. Cedar Rapids K 6 5/16/21 vs. Cedar Rapids BB 4 (2x) Last: 4/8/22 @ Springfield 5 8/24/22 vs. Springfield 4 8/24/22 vs. Springfield 50 8/24/22 vs. Springfield IP 7.0 (4x) Last: 4/19/23 vs. Gwinnett 12 6/25/19 vs. Columbia BB 6 (2x) Last: 5/25/22 @ ARIZONA 11 5/21/23 vs. Toledo 11 4/13/23 @ lowa 108 9/3/22 @ DETROIT IP 8.0 (2x) Last: 8/24/19 @ Frisco K 10 (2x) Last: 7/3/21 @ St. Paul BB 5 (3x) Last: 5/31/22 vs. Indianapolis 11 (2x) Last: 6/14/22 @ lowa ER 9 6/14/22@lowa NP 107 6/8/19 vs. Fayetteville IP 3.1 8/1/18 vs. Aberdeen 6 8/8/18 vs. Lowell 5 9/12/21 vs. Rochester 5 7/2/18 vs. Brooklyn 5 (2x) Last: 9/6/21 vs. TORONTO NP 53 8/8/18 vs. Lowel IP 7.0 8/28/19 vs. Lakeland K 10 8/13/21 vs. Akron BB 6 6/9/21 vs. Hartford 8 (2x) Last: 4/27/22 @ New Hampshire 6 (2x) Last: 4/27/22 @ New Hampshire 98 6/15/22 vs. Portland IP 9.0 (2x) Last: 5/26/18 vs. ARIZONA K 9 (4x) Last: 5/1/22 vs. St. Paul BB 5 (4x) Last: 6/9/22 vs. Lehigh Valley 12 6/13/15 @ Lake Elsinore 8 (3x) Last: 9/20/22 vs. lowa NP 118 9/15/17 @ PHILADELPHIA IP 5.0 6/23/19 vs. Greenville 7/16/19 @ Rome (2x) Last: 6/13/21 @ Frisco (5x) Last: 4/8/23 vs. Toledo 9/11/21@St. Paul 60 6/23/19 vs. Greenville IP 7.0 (4x) Last: 5/13/22 vs. Wichita (3x) Last: 5/13/22 vs. Wichita BB 6 6/22/22 vs. Columbus 10 5/4/23 vs. Louisville 9 5/4/23 vs. Louisville 5/4/23 vs. Louisville 100 (2x) Last: 7/8/22 vs. Toledo IP 3.2 7/16/21@Myrtle Beach 5 (2x) Last: 4/15/22 vs. Cedar Ra 4 (3x) 8/17/22 vs. San Antonio (2x) Last: 4/15/22 vs. Cedar Rapids (4x) Last: 8/13/22 @ Arkansas 8/17/22 vs. San Antonio 58 6/22/22 vs. Springfield IP 3.0 (5x) Last: 6/18/21@Wichita K 5 (4x) Last: 8/20/21 @ Springfield BB 3 (3x) Last: 7/22/22 @ Indianapolis (3x) Last: 8/12/2<u>1 @ Tulsa</u> 4 8/12/21@Tulsa NP 55 8/20/21@Springfield IP 6.0 4/8/18 vs. Charleston 5 (2x) Last: 6/30/21 @ Springfield 3 (2x) Last: 8/7/22 vs. St. Paul BB 3 (2x) Last: 8/7/22 vs. St. Paul H 11 9/2/18 @ Greenville ER 7 5/14/21 @ Columbus NP 90 4/13/18 @ Augusta IP 7.0 6/9/22@Tulsa K 10 (3x) Last: 7/23/22 vs. Springfield BB 5 (3) Last: 8/25/22 vs. Springfield H 12 7/29/19 vs. Missoula ER 8 (2x) Last: 7/2/22 @ Amarillo NP 99 (2x) Last: 8/31/22 @ Tulsa

BULLPEN BRIEFS

OM	IAHA RELIEVERS	Entra	NCE SIT	UATION	IN	ININ	g E	NT	ERII	NG	Тн	e G	AM	E	INHERITE	d R	UNNERS	1-2	2-3 IN	NINGS
PITCHER	LAST OMA RELIEF APPEARANCE (IP)	LEAD	TRAIL	TIED	1	2	3	4	5	6	7	8	9	10+	BRINHER. B	R SCOR	E % SCORE	TOTAL	POSSIBLI	E %1-2-3
57 Coleman, Dyl	an FRI 5/26 @ St. Paul (1.1 IP, SV)	5	4		-	-	-	-	-	2	1	6	-	-	2	1	50.0%	3	10	30.0%
31 Cox, Austin	TUE 5/9 @ Scranton/WB (3.0 IP)	-	1	1	-	-	2	-	-	-	-	-	-	-	5	3	60.0%	0	4	0.0%
55 Dipoto, Jonah		2	3	1	-		1	1	-	.1	.1	1	1		1	0	0.0%	2		28.6%
31 Kowar, Jackso		6	7			-	-		4	4	1	4			10	5	50.0%	0	16	0.0%
58 Kriske, Brook		8	8	1			-		2	2	6	3	.4		8	3	37.5%		16	25.0%
46 Martinez, Mar		2	3	.			2	. 1			2				3	3	100.0%	5	10	50.0%
48 McAthur, Jam		1	2	1			-	.1	2	.1					-		#VALUE!	1	7	14.3%
41 Núñez, André		5	8	4	-		-	2	4	5	3	2	-	1	11	1	9.1%	4	16	25.0%
53 Parrish, Drew	SAT 4/1 @ Indianapolis (3.0 IP)	1			-	-	-	1	-			-	-				#VALUE!	2	3	66.7%
40 Pennington,	Walter FRI 5/26 @ St. Paul (1.0 IP)	4	3					.1		4	2				5		40.0%	5	9	55.6%
47 Sisk, Evan	THU 5/23 @ St. Paul (0.2 IP)	6	10	3	-	-	-		1	6	6	3	2	1	5	3	60.0%	4	14	28.6%
43 Snider, Collin		9	7	1			-		-	3	3	9	2	-	5	3	60.0%	2	13	15.4%
Cuas, Jose	SAT 5/6 vs. Louisville (1.0 IP)	1	-	-	-	-	-	-	-	-	-	-	1	-	-	-	-	0	1	0.0%
Dye, Josh	FRI 4/28 @ Nashville (0.2 IP, L)	-	2	1			1				1		1		1	. 1	100.0%	1	3	33.3%
Staumont, Jos	n WED 4/12 @ Iowa (1.0 IP)	2	2			-	-						4					1		25.0%
Taylor, Josh	WED 4/12 @ Iowa (1.0 IP)	3	2	-	-	-	-		-	.1	2	.1	.1	-	2	2	100.0%	1	5	20.0%
Weiss, Ryan	TUE 5/16 vs. Toledo (1.0 IP)	4	8	-	-	-	-	-	-	-	4	4	4	-	-		-	1	11	9.1%
Wittgren, Nick	SUN 5/21 vs. Toledo (2.0 IP, W)	13	3	1	-	-	-	-	1	2	1	5	8	-	9	3	33.3%	8	19	42.1%
		72	73	14	0	0	6	7	14	31	33	38	28	2	67	30	44.8%	44	168	26.2%

BULLPEN BUDGET: Reliever Pitch Counts (Last Three Weeks) SAT SUN MON 5/15 TUE WED THU FRI 5/16 5/17 5/18 5/19 SAT SUN MON 5/20 5/21 5/22 TUE WED THU FRI SAT SUN 5/23 5/24 5/25 5/26 5/27 5/28 **DAY OF WEEK** TUE WED THU FRI 5/14 5/21 5/24 DATE 5/9 5/10 5/11 5/12 5/13 5/16 5/18 5/26 57 Coleman, Dylan 30 42 22 18 12 13 30 22 44 10 55 Dipoto, Jonah 21 45 27 38 (кс) 34 37 Kowar, Jackson 58 Kriske, Brooks 21 15 24 35 11 48 McArthur, James 40 39 48 49 41 Núñez, Andrés 21 13 22 8 29 40 Pennington, Walter (L) 41 32 23 41 17 16 32 14 5 14 47 Sisk, Evan (L) 28 35 13 15 24 17 43 Snider, Collin 27 31

OMAHA S	STAF	RTIN	IG PIT	CHER S	PLITS	1sт P	ітсн S	TRIKES	1-2	2-3 Inni	NGS	Omaha St	ARTERS VS.	Relievers
PITCHER	GS	W-L	TEAM W-L	R SUPPORT	SUPPORT/START	FPS	TBF	% FPS	TOTAL	POSSIBLE	% 1-2-3	CTADTEDC		DELIEVEDS
60 Heasley, Jonathan	9	1-4	5-4	28	3.11	128	205	62.4%	12	43	27.9%	JIANIENJ		RELIEVENS
53 Parrish, Drew	9	1-2	4-5	31	3.44	89	166	53.6%	9	37	24.3%	8-14	W-L	13-12
Mayers, Mike	8	2-1	3-5	15	1.88	99	160	61.9%	9	34	26.5%	6.03	ERA	4.87
31 Cox, Austin	7	2-0	4-3	18	3.00	69	124	55.6%	12	32	37.5%	207.1	INNINGS	209.0
50 Castillo, Max	5	0-5	0-5	5	1.00	75	114	65.8%	6	22	27.3%	238 (40)	HITS (HR)	216 (25)
52 Lynch, Daniel	4	2-0	3-1	15	3.75	43	75	57.3%	6	17	35.3%	145 (139)	R (ER)	133 (113)
36 Mengden, Daniel	2	0-0	2-0	6	3.00	13	36	36.1%	1	4	25.0%	145 (159)		
46 Martinez, Marcelo	1	0-1	0-1	1	1.00	13	22	59.1%	2	5	40.0%	95	BB	115
37 Kowar, Jackson	1	0-1	0-1	1	1.00	9	14	64.3%	0	2	0.0%	166	K	237
58 Veneziano, Anthony	1	0-0	0-1	0	0.00	11	13	84.6%	0	2	0.0%	1.61	WHIP	1.58
	47			120	2.55	549	929	59.1 %	57	198	28.8 %	.292	AVG	.268

						C	DN	A	H/	\ S 1	AR	TIP	١G	Ρ	IT	CH	IER	/C/	TC	H	ER	Μ	IATC	HUF	PS									
				LOGAI	N POR	TER					JAKSO	N RE	ETZ				F	REDD	/ FER	MIN										T	DTALS			
	PITCHER	GS	W-L	ERA	IP	ER	BB	SO	GS	W-L	ERA	IP	ER	BB	SO	GS	W - L	ERA	IP	ER	BB	SO	GS W-L	ERA	IP	ER	BB SC	GS	W - L	ERA	IP	ER	BB	SO
60	Heasley, Jonathan	4	0-3	6.85	22.1	17	5	18	1	0-0	8.37	4.1	4	1	2	4	1-1	10.20	17.2	21	9	16	-					9	1 - 4	8.53	44.1	42	15	36
53	Parrish, Drew	4	0 - 2	7.50	18.0	15	9	12	3	1 - 0	1.46	12.1	2	12	10	2	0 - 0	3.86	7.0	3	3	11	-					9	0 - 2	4.82	37.1	20	24	33
	Mayers, Mike		-						5	2 - 0	4.91	22.0	12	11	20	3	0 - 1	10.50	12	14	6	9	-					8	2 - 1	6.88	34.0	26	17	29
31	Cox, Austin	5	1-0	2.57	21.0	6	9	20	2	1 - 0	0.82	11.0	1	6	9								-					7	2 - 0	1.97	32.0	7	15	29
50	Castillo, Max	2	0 - 2	4.66	9.2	6	2	2	1	0 - 1	8.44	5.1	5	3	3	2	0 - 2	7.71	9.1	8	5	4	-					5	0 - 5	6.66	24.1	18	10	9
52	Lynch, Daniel	1	1 - 0	0.00	6.0	0	0	5	3	1 - 0	5.25	12.0	7	3	13		-						-					4	2 - 0	3.50	18.0	7	3	18
36	Mengden, Daniel	2	0 - 0	5.87	7.2	5	4	5		-							-						-					2	0 - 0	5.87	7.2	5	4	5
46	Martinez, Marcelo	1	0 - 1	9.00	5.0	5	1	3		-							-						-					1	0 1	9.00	5.0	5	1	3
37	Kowar, Jackson		-							-						1	0 - 1	13.50	2.2	4	4	3	-					1	0 - 1	13.50	2.2	4	4	3
58	Veneziano, Anthony		-						1	0 - 0	22.50	2.0	5	2	1		-						-					1	0-0	22.50	2.0	5	2	1
	Relievers	-	5 - 5	5.56	79.1	61	43	90	-	3-6	4.06	75.1	34	41	90	-	5 - 1	4.97	54.1	30	31	57						-	13 - 12	4.87	209.0	113	115	237
	TOTALS	19	7 - 13	5.43	169.0	102	73	155	15	7-7	4.39	135.1	66	72	141	12	6-6	6.99	103.0	80	58	100	-					47	21-2	5.45	416.	252	210	403
		C	S/ATT	8	/29	PCT	28.	57%	C	S/ATT	3/	18	PCT	16.6	57%	CS	/ATT	3/	10	PCT	30.0	00%	CS/ATT	/		PCT	0.0%	C	S/ATT	1	4/57	PCT	24.5	6%

							C)MA	NHA	CA	TCł	IER	PI1	ſCH	ING	G STA	TS								
	CATCHERS W L ERA GS SV IP H R ER HR HB BB IBB SO WHIP AVG WP GDP TBF SB CS ATT %CS PB																								
14	Logan Porter 7 13 5.43 19 1 169.0 188 116 102 32 14 73 2 155 1.54 .287 7 26 746 21 8 29 27.59% 2																								
25	Jakson Reetz	8	7	4.36	16	6	144.1	147	77	70	16	10	79	0	148	1.57	.265	12	12	651	15	3	18	16.67%	0
4	Freddy Fermin	6	6	6.99	12	2	103.0	119	85	80	17	8	58	1	100	1.72	.288	9	8	488	7	3	10	30.00%	2

PITCH TIMER VIOLATIONS CALLED ON OMAHA PITCHERS (12)

Date	PITCHER (# IN '23)	INNING	UMPIRE	COUNT AT CALL	BATTER RESULT (COUNT)	DATE	PITCHER (# IN '23)	INNING	UMPIRE	COUNT AT CALL	BATTER RESULT (COUNT)
1. April 4 vs. Toledo	Marcelo Martinez (1)	▲ 7	Dane Poncsak	0-0	Strikeout Swinging (1-2)						
2. April 7 vs. Toledo	Ryan Weiss (1)	▲ 9	Matt Bates	1-0	Walk (3-0)						
April 9 vs. Toledo	Max Castillo (1)	▲ 3	Cody Oakes	0-0	Strikeout Swinging (3-2)						
4. April 18 vs. Gwinnett	Mike Mayers (1)	▲ 5	Takahito Matsuda	0-0	Flyout, F7 (1-0)						
April 20 vs. Gwinnett	Max Castillo (2)	4	Ben Phillips	0-0	Walk (3-1)						
6. April 22 vs. Gwinnett	Drew Parrish (1)	▲ 5	Jose Navas	0-0	Walk (3-1)						
April 23 vs. Gwinnett	Evan Sisk (1)	▲ 7	Ben Phillips (2)	0-0	Lineout (1-1)						
8. April 27 @ Nashville	Austin Cox (1)	▼ 3	Mark Bass	1-2	Strikeout Swinging (2-2)						
9. April 30 @ Nashville	Andrés Núñez (1)	▲ 9	Mark Bass (2)	2-0	Walk (3-0)						
10. May 4 vs. Louisville	Drew Parrish (2)	▲ 3	Randy Rosenberg	1-1	Walk (3-2)						
11. May 6 vs. Louisville	Daniel Mengden (1)	▲ 3	Louie Krupa	0-0	RBI Single (1-1)						
12. May 10 @ Scranton/WB	Mike Mayers (2)	▼ 3	Raul Moreno	1-1	Strikeout Looking (3-2)						

PLAYER

8

HITTER HIGHLIGHTS

DAIRON 6 **BLANCO**

OUTFIELDER • R/R • 6'0" • 200 • 4/26/1993 (30) *Traded from Oakland – 7/27/2019* Born: Florida, Cuba • Resides: Miami, Florida

TUCKER BRADLEY

OUTFIELDER • L/L • 6'0" • 195 • 5/6/1998 (24) Signed 6/23/2020 as an Undrafted Free Agent (Georgia) Born/Resides: Chickamauga, Georgia

JOHAN 12 **CAMARGO**

INFIELDER • S/R • 6'0" • 205 • 12/13/1993 (30) Signed 1/25/2023 as a Minor League Free Agent Born/Resides: Panama City, Panama

ANGELO CASTELLANO

INFIELDER • R/R • 6'0" • 165 • 1/13/1995 (28) Signed 7/16/2011 as an International Free Agent Born/Resides: San Diego, Venezuela



INFIELDER • L/R • 6'1" • 195 • 6/2/1996 (26) 2019 MLB Draft – Round 9 (Indiana State) Born: Muncie, Indiana • Resides: Alexandria, Indiana

NATE 24 EATON

INFIELD/OUTFIELD • R/R • 5'11" • 200 • 12/22/1996 (26) 2018 MLB Draft – Round 21 (VMI) Born/Resides: Chester, Virginia



OUTFIELDER • R/R • 6'2" • 215 • 2/1/1999 (24) 2020 MLB Draft – Round 3 (Alabama) Born: Memphis. Tenn. • Resides: Arlington, Tenn.

BREWER 18 **HICKLEN**

OUTFIELDER • R/R • 6'2" • 220 • 2/9/1996 (27) 2017 MLB Draft – Round 7 (Alabama at Birmingham) Born/Resides: Huntsville, Alabama

GREYSON 38 JENISTA

INFIELD/OUTFIELD - L/R - 6'2" - 210 - 12/7/1996 (26) Signed 5/13/2023 as a Minor League Free Agent Drafted by Atlanta — 2018, 2nd Round (Wichita State) Born: Lawrence, Kansas - Resides: Cypress, Texas



INFIELD/OUTFIELD • R/R • 6'1" • 200 • 10/6/1995 (26) 2020 MLB Draft -Round 1/32ND OVERALL (Baylor) Born: Corpus Christi, Texas • Resides: Surprise, Ariz



CATCHER/INFIELD • R/R • 6'0" • 200 • 7/12/1995 (27) Sianed 6/21/2018 as an Undrafted Free Agent (Dixie State) Born: Phoenix, Texas • Resides: Surprise, Arizona



CATCHER • R/R • 6'0" • 215 • 1/3/1996 (27) Signed 12/12/2022 as a Minor League Free Agent Drafted by Washington — 2014, 3rd Reund (Norris HS) Born: Hickman, Nebraska • Resides: Elkhorn, Nebraska



INFIELD/OUTFIELD - R/R • 5'10" • 160 • 7/11/1998 (24) Traded from Joronto – 8/2/2022 Drafted by Cleveland – 2013, 70th Round (Corona HS) Born: Corona, California • Resides: Sioux Falls, South Dakota

HIT STREAK:



PINEAR: 50 dills (1/23 w 1/20) (1/2) (1/4) (1/4) (1/4) (2/2) (1/10) (1/2) (

BB 4 4/16/22 @ Rochester ON-BASE BASE STREAK: 13 Games (5/12 to 5/26).327 (17-for-52), 10 BB, 2 HBP SB 4 (2x) Last: 5/4/23 vs. Louisville

R

HR

H 4 (4x) Last: 6/15/22 @ Lehigh Valley

2 (4x) Last: 6/21/22 vs. St. Paul

RBI 5 (2x) Last: 6/21/22 vs. St. Paul

4 6/8/21 @ Portland

STORM CHASERS @ SAINTS | MAY 27, 2023 AT

HITTER HIGHLIGHTS

Ű

6. 7.

So Nice, They Did it	Μι	JLTI-	Ηп	Ga	MES	Μι	ILTI-İ	Run	I GA	MES	Μι	JLTI-	RBI	GAI	MES	М	JLTI-	BB	Gan	IES	Μ	ULTI	-K (Gam	ES	Μι	JLTI-	SB	Gan	IES
Twice (Or More)	2	3	4	5+	T	2	3	4	5+	T	2	3	4	5+	T	2	3	4	5+	Т	2	3	4	5+	T	2	3	4	5+	T
19 Alexander, CJ	5	2	-	-	7	3	1	-	-	4	2	-	-	-	2	-	-	-	-	-	11	1	-	-	12	-	-	-	-	-
16 Blanco, Dairon	6	4	-	-	10	8	-	-	-	8	2	-	-	-	2	4	1	-	-	5	2	2	-	-	4	5	1	1	-	7
3 Bradley, Tucker	4	2	-	-	6	3	1	-	-	4	2	2	-	-	4	4	-	-	-	4	1	-	1	-	2	2	-	-	-	2
12 Camargo, Johan	1	-	-	-	1	-	-	-	-	-	-	-	-	-	-	-	-	-	-	-	-	-	-	-	-	-	-	-	-	-
17 Castellano, Angelo	4	-	-	-	4	4	-	-	-	4	3	1	-	-	4	2	1	-	-	3	4	1	-	-	5	-	-	-	-	-
6 Dungan, Clay	1	-	-	-	1	-	1	-	-	1	1	-	-	-	1	1	-	-	-	1	2	-	-	-	2	-	-	-	-	-
24 Eaton, Nate	4	-	-	-	4	-	1	-	-	1	2	-	-	-	2	-	-	-	-	-	2	-	-	-	2	1	1	-	-	2
Fermin, Freddy	1	1	1	-	3	3	1	-	-	4	2	1	-	1	4	2	1	-	-	3	2	-	-	-	2	-	-	-	-	-
Garcia, Maikel	4	1	-	-	5	2	-	-	-	2	2	2	-	-	4	3	1	-	-	4	2	1	-	-	3	-	-	-	-	-
28 Gentry, Tyler	10	1	-	-	11	2	1	-	-	3	2	2	-	-	4	2	1	-	-	3	5	4	-	-	9	-	-	-	-	-
18 Hicklen, Brewer	4	-	-	-	4	2	-	-	-	2	1	1	-	-	2	2	-	-	-	2	6	-	-	-	6	-	-	-	-	-
38 Jenista, Greyson	-	-	-	-	-	-	-	-	-	-	-	-	-	-	-	-	-	-	-	-	-	1	-	-	1	-	-	-	-	-
13 Loftin, Nick	10	2	1	-	13	3	-	-	-	3	2	7	1	-	10	-	-	-	-	-	4	-	-	-	4	-	-	-	-	-
Lopez, Nicky	1	-	-	-	1	-	-	-	-	-	-	-	-	-	-	1	-	-	-	1	-	-	-	-	-	-	-	-	-	-
14 Porter, Logan	8	2	-	-	10	4	-	-	-	4	3	1	-	-	4	3	1	-	-	4	11	5	-	-	16	-	-	-	-	-
Pratto, Nick	-	1	-	-	1	1	-	-	-	1	2	-	-	-	2	3	-	-	-	3	2	1	-	-	3	-	-	-	-	-
25 Reetz, Jakson	3	1	-	-	4	-	-	-	-	-	1	-	-	1	2	2	-	-	-	2	3	2	1	-	6	-	-	-	-	-
Reyes, Franmil	1	-	-	-	1	1	-	-	-	1	1	-	-	-	1	-	-	-	-	-	1	1	-	-	2	-	-	-	-	-
0 Taylor, Samad	16	3	-		19	7	2		-	9	7	2			9	4	1	-	-	5	11	1	-		12	2	2	1	-	5
Waters, Drew	1	-	3	-	4	2	2	-	-	4	1	1	-	-	2	1	-	-	-	1	1	2	-	-	3	-	-	-	-	-
· · ·	84	20	5	0	109	45	10	0	0	55	36	20	1	2	59	34	7	0	0	41	70	22	2	0	94	10	4	2	0	16

			Нітті	NG S	TREAKS								On-B	ASE	Sti	REAKS					
PLAYER	CURRENT	LONGEST			DATES/	RESU	LTS				CURRENT	LONGEST				DATES/RE	SULT	S			
T EATER	CONNENT	LUNGLUI	START	END	AVG	2B	3B	HR	RBI	OPS	CONNENT	LONGLOT	START	END		AVG	2B	HR	BB	HBP	OBP
16 Blanco, Dairon	4	5 (2x)	5/5	5/11	.471 (8 - 17)	1	1	1	2	1.374	9	9	5/13	5/26	.444	(12 - 27)	1	1	10	2	.615
3 Bradley, Tucker	2	3	4/6	4/8	.500 (4-8)	0	1	0	0	1.417	2	5	4/6	4/12	.364	(8 - 22)	3	3	1	0	.391
17 Castellano, Angelo	-	3 (3x)	5/16	5/19	.455 (5 - 11)	1	0	1	4	1.356	-	9	4/1	4/19	.320	(8 - 25)	2	2	6	0	.438
6 Dungan, Clay	-	3	5/12	5/17	.444 (4-9)	1	0	0	2	1.171	3	6	5/5	5/17	.313	(5 - 16)	1	1	6	1	.522
24 Eaton, Nate	-	3	4/29	5/2	.417 (5 - 12)	2	0	0	1	1.083	-	5	4/27	5/2	.368	(7 - 19)	2	1	3	0	.455
28 Gentry, Tyler	2	5	4/5	4/9	.350 (7 - 20)	1	0	1	6	.967	3	9 (2x)	4/12	4/23	.167	(5 - 30)	1	1	9	2	.390
18 Hicklen, Brewer	-	3	5/13	5/18	.455 (5 - 11)	1	0	2	5	1.591	3	6	4/30	5/7	.190	(4 - 21)	2	0	5	0	.346
38 Jenista, Greyson	-	-			-						-	-				-					
13 Loftin, Nick	10	10	5/16	5/26	.390 (16-41)	3	0	2	14	1.068	14	14	5/10	5/26	.321	(18 - 56)	4	2	9	0	.403
14 Porter, Logan	3	7	4/1	4/12	.370 (10-27)	2	0	4	7	1.268	3	11	4/1	4/20	.333	(13 - 39)	4	5	6	0	.413
25 Reetz, Jakson	3	6	4/23	5/7	.350 (7 - 20)	4	0	2	4	1.285	3	6	4/23	5/7	.350	(7 - 20)	4	2	2	1	.435
0 Taylor, Samad	-	7	5/12	5/19	.400 (12 - 30)	3	0	2	8	1.186	13	14	4/7	4/26	.328	(19 - 58)	4	1	6	1	.400
		BOLD indica	ates longe	est strea	ak in 2023 am	ong a	ctive p	layers			Italics indicates lo	ongest personal st	reak is acti	ive							

Рітсні	es/Pl <i>f</i>		PEAR	ANCE & P		APP	EARANCE C	ертн		ΡιΝ	сн-Н	ITTING	Log (8)	
PLAYER	AVG. P/PA	TOTAL PA	TOTAL P	LONGEST PA (#)	DATE	INN.	PITCHER	RESULT	#	DATE	INNING	PINCH HITTER	HITTING FOR	RESULT
16 Blanco, Dairon	3.68	151	555	10 (2x)	5/13 @ SWB	A 2	Tanner Tully	Walk	1.	4/5 vs. Toledo	▼ 9	CJ Alexander	Angelo Castellano	Fielder's Choice (4-6)
3 Bradley, Tucker	3.93	96	377	10	4/29 @ NAS	A 3	Robert Stock	Groundout (4-3)	2.	4/14 @ lowa	A 8	Tucker Bradley	Angelo Castellano	2-RBI Double
12 Camargo, Johan	5.00	5	25	7	5/16 vs. TOL	▼ 3	Layne Henderson	Single	3.	4/18 vs. Gwinnett	▼ 9	Tucker Bradley	Angelo Castellano	Strikeout Looking
17 Castellano, Angelo	4.12	132	544	10	4/18 vs. GWN	▼ 3	Michael Soroka	Strikeout Swinging	4.	4/29 @ Nashville	▲ 8	Logan Porter	CJ Alexander	Strikeout Swinging
6 Dungan, Clay	4.46	39	174	9 (2x)	5/17 vs. TOL	▼ 3	Seth Elledge	Walk	5.	5/7 vs. Louisville	▼ 9	CJ Alexander	Angelo Castellano	Groundout (4-3)
24 Eaton, Nate	4.28	32	137	10	4/29 @ NAS	▲ 7	Pedro Fernandez	Flyout (F9)	6.	5/10 @ Scranton/WB	▲ 8	CJ Alexander	Angelo Castellano	Strikeout Swinging
28 Gentry, Tyler	4.19	203	850	9	5/5 vs. LOU	▼7	Hunter Strickland	Flyout (F8)	7.	5/12 @ Scranton/WB	▲ 8	Brewer Hicklen	Tucker Bradley	Flyout (F9)
18 Hicklen, Brewer	3.81	79	301	7 (5x)	5/25 @ STP	▲ 8	Oliver Ortega	Walk	8.	5/20 vs. Toledo	▼ 9	Tucker Bradley	Angelo Castellano	Strikeout Swinging
38 Jenista, Greyson	3.90	10	39	6 (3x)	5/25 @ STP	A 6	Aaron Sanchez	Lineout (L8)	9.					
13 Loftin, Nick	3.34	188	628	8 (2x)	4/14 @ IOW	▲ 8	Manuel Rodriguez	Groundout (3-1)	10					
14 Porter, Logan	4.19	154	645	8 (8x)	5/24@STP	A 3	Brent Headrick	Walk	11					
25 Reetz, Jakson	4.04	78	315	13	4/21 vs. GWN	▼ 2	Allan Winans	Strikeout Swinging	12					
0 Taylor, Samad	3.92	225	883	9	4/25 @ NAS	1	Robert Gasser	Strikeout Looking	13					
•	3.93	1,392	5,473	1				2		<u>Oma</u> Most-llsed P			3, 2B, 2 RBI, 4 K Most Frequently P	inch-Hit For:

 Omaha Pinch Hitters: 1-for-8, 2B, 2 RBI, 4 K

 Most-Used Pinch Hitter:
 Most Frequently Pinch-Hit For:

 CJ Alexander & Tucker Bradley (3x)
 Angelo Castellano (6x)

P	ITCH TIMER	VIOLA	TIONS	ALLED ON	NOMAH/	A HITTERS (1)
	DATE	INNING	UMPIRE	HITTER	COUNT AT CALL	BATTER RESULT (COUNT)
1.	April 12 @ Iowa	A 9	Tom Hanahan	Samad Taylor (1)	0-1	Single (0-2)
2.						
3.						
4.						
5.						

HR#	PLAYER (SEASON #)	GM # – DATE	OPPONENT	PITCHER	PITCH TYPE	DIRECTION ON	I BASE	INNING	OUTS	COUNT	SCORI	E FINAL	DISTANCE	EXIT VELO	LAUNCH ANGLE
1.	Logan Porter (1)	2 – April 1	@ Indianapolis	Caleb Smith (L)	4-seam FB	LF	0	▲ 4	1	2-2	3-0	W, 12-1	417 ft	106.6 mph	32°
2.	Jakson Reetz (1)	2 – April 1	@ Indianapolis	Caleb Smith (L)	Slider	LF	3	▲ 5	2	2-1	8-0	W, 12-1	408 ft	103.9 mph	25°
3.	Dairon Blanco (1)	3 – April 2	@ Indianapolis	Mike Burrows	4-seam FB	LCF	0	▲5	2	3-2	1-3	W, 8-3	411 ft	105.2 mph	23°
4.	Samad Taylor (1)	3 – April 2	@ Indianapolis	J.C. Flowers	4-seam FB	LF	0	▲8	0	2-1	2-3	W, 8-3	334 ft	104.5 mph	22°
5.	Nick Loftin (1)	3 – April 2	@ Indianapolis	Daniel Zamora (L)	4-seam FB	LF	2	▲8	1	1-2	5-3	W, 8-3	362 ft	97.2 mph	29°
6.	Maikel Garcia (1)	4 – April 4	vs. Toledo	Alex Faedo	4-seam FB	RF	0	▼1	1	2-1	1-0	L, 9-2	349 ft	94.3 mph	35°
7.	Tyler Gentry (1)	5 – April 5	vs. Toledo	Tyler Holton (L)	Cutter	CF	2	▼6	0	2-0	3-1	L, 7-6	417 ft	106.5 mph	27°
8.	Logan Porter (2)	5 – April 5	vs. Toledo	Tyler Holton (L)	Slider	LF	0	▼6	0	3-1	4-1	L, 7-6	346 ft	103.3 mph	37°
9.	Logan Porter (3)	5 – April 5	vs. Toledo	Matt Wisler	4-seam FB	RCF	0	▼8	0	2-2	5-6	L, 7-6	364 ft	94.7 mph	34°
10.	Nick Loftin (2)	6 – April 6	vs. Toledo	Brenan Hanifee	Slider	LCF	0	▼2	0	2-2	1-1	L, 8-5	401 ft	101.8 mph	32°
	CJ Alexander (1)		vs. Toledo	Brenan Hanifee	Sinker	CF			1			L, 8-5			32 35°
11.		6 – April 6				LF	0	▼4	1	2-2	3-6		409 ft	101.1 mph	55 45°
12.	Logan Porter (4)	7 – April 7	vs. Toledo	Reese Olson	4-seam FB		0	▼3	0	3-2	5-2	W, 9-4	395 ft	104.3 mph	
13.	Freddy Fermin (1)	8 – April 8	vs. Toledo	Will Vest	Slider	CF	3	▼3	2	0-0	6-1	W, 13-8	401 ft	102.1 mph	42°
14.	Angelo Castellano (1)	8 – April 8	vs. Toledo	Will Vest	4-seam FB	LCF	1	▼4	0	2-0	8-1	W, 13-8	401 ft	102.8 mph	33°
15.	Freddy Fermin (2)	8 – April 8	vs. Toledo	Ashton Goudeau	Changeup	CF	1	▼5	0	1-1	10-1	W, 13-8	428 ft	105.9 mph	28°
	CJ Alexander (2)	8 — April 8	vs. Toledo	Ashton Goudeau	Changeup	LF	0	₹7	0	1-0	11-8	W, 13-8	351 ft	92.4 mph	43°
17.	Angelo Castellano (2)	9 – April 9	vs. Toledo	Alex Faedo	4-seam FB	LF	0	▼3	1	0-0	1-0	L, 8-2	373 ft	98.0 mph	25°
18.	Samad Taylor (2)	10 – April 11	@ lowa	Roenis Elías (L)	4-seam FB	CF	2	▲5	2	0-2	3-9	L, 9-6	405 ft	100.9 mph	25°
19.	Freddy Fermin (3)	10 – April 11	@ lowa	Brandon Hughes (L)	4-seam FB	LF	1	▲6	2	0-1	6-9	L, 9-6	398 ft	100.3 mph	33°
20.	CJ Alexander (3)	11 – April 12	@ lowa	Riley Thompson	Changeup	RF	0	▲2	0	1-0	2-1	W, 10-6	394 ft	104.3 mph	24°
21.	Tyler Gentry (2)	11 – April 12	@ lowa	Riley Thompson	Slider	LF	0	▲3	2	1-2	3-1	W, 10-6	393 ft	103.3 mph	26°
22.	Tucker Bradley (1)	11 – April 12	@ lowa	Rowan Wick	4-seam FB	RCF	1	▲6	2	1-1	7-3	W, 10-6	392 ft	98.2 mph	29°
23.	Nick Loftin (3)	11 – April 12	@ lowa	Anthony Kay (L)	Slider	CF	0	▲8	0	2-1	8-6	W, 10-6	420 ft	104.3 mph	28°
24.	Nick Loftin (4)	12 – April 13	@ lowa	Nick Neidert	4-seam FB	LF	0	4	2	3-2	1-11	L, 14-1	370 ft	100.4 mph	38°
25.	Nick Pratto (1)	15 – April 19	vs. Gwinnett	Beau Burrows	Slider	CF	0	₹2	0	1-2	1-1	L, 6-2	399 ft	100.2 mph	26°
26.	Logan Porter (5)	15 – April 19	vs. Gwinnett	Beau Burrows	Slider	LF	0	▼4	1	1-2	2-3	L, 6-2	350 ft	94.9 mph	50°
	CJ Alexander (4)	17 – April 21	vs. Gwinnett	Allan Winans	Changeup	RF	0	▼ 2	2	0-0	1-1	L, 0-2 L, 7-3	395 ft	96.2 mph	37°
	Nick Pratto (2)					RF	1		2						
28.		18 – April 22	vs. Gwinnett	Dylan Dodd (L)	Changeup		1	▼1	2	3-1	2-0	L, 5-2	350 ft	88.4 mph	39°
29.	Nate Eaton (1)	22 – April 27	@ Nashville	Janson Junk	Sweeper	LF	0	▲2	2	2-2	1-0	W, 2-1	403 ft	103.0 mph	32°
30.	Freddy Fermin (4)	24 – April 29	@ Nashville	Robert Stock	4-seam FB	RCF	2	1	<u> </u>	3-1	4-0	L, 6-5 (10)	381 ft	104.3 mph	23°
31.	Tyler Gentry (3)	25 – April 30	@ Nashville	Robert Gasser (L)	4-seam FB	LF	1	▲3	2	1-0	2-1	W, 10-6	391 ft	100.6 mph	33°
32.	Logan Porter (6)	25 – April 30	@ Nashville	Robert Gasser (L)	Slider	LF	0	▲4	0	2-1	3-1	W, 10-6	389 ft	102.3 mph	29°
33.	Freddy Fermin (5)	25 – April 30	@ Nashville	Robert Gasser (L)	Changeup	LF	0	▲5	1	2-0	5-1	W, 10-6	368 ft	94.8 mph	35°
34.	Nick Loftin (5)	28 – May 4	vs. Louisville	Silvino Bracho	Slider	LF	0	▼7	0	0-0	8-11	L, 12-10	365 ft	101.1 mph	19°
35.	Jakson Reetz (2)	29 – May 5	vs. Louisville	Brandon Williamson (L)	4-seam FB	LF	1	₹2	1	0-0	2-1	W, 6-2	346 ft	100.2 mph	27°
36.	Nick Loftin (6)	29 – May 5	vs. Louisville	Brandon Williamson (L)	Slider	CF	0	▼6	0	0-0	3-1	W, 6-2	395 ft	105.6 mph	24°
37.	Angelo Castellano (3)	30 – May 6	vs. Louisville	Ryan Nutof	Curveball	LF	1	₹7	2	2-2	8-8	W, 11-9	376 ft	95.2 mph	29°
38.	Jakson Reetz (3)	31 – May 7	vs. Louisville	Andrew Abbott (L)	Changeup	LF	0	▼4	1	2-0	1-0	L, 4-3	426 ft	104.4 mph	32°
39.	Franmil Reyes (1)	31 – May 7	vs. Louisville	Andrew Abbott (L)	Curveball	LCF	1	▼5	2	3-2	3-0	L, 4-3	389 ft	100.8 mph	29°
	Clay Dungan (1)	32 – May 9	@ Scranton/WB	Mitch Spence	4-seam FB	RCF	0	▲3	0	1-00	2-2	L, 14-2	388 ft	104.0 mph	28°
41.	Dairon Blanco (2)	33 – May 10	@ Scranton/WB	Luis Severino	Changeup	LF	0	▲3	0	0-1	1-1	L, 4-3	377 ft	99.6 mph	24°
42.	CJ Alexander (5)	34 – May 11	@ Scranton/WB	Colten Brewer	Slider	CF	0	A 9	ñ	1-1	3-1	W, 4-3 (11)		106.4 mph	23°
43.	CJ Alexander (6)	36 – May 13	@ Scranton/WB	Greg Weissert	Sweeper	RF	0	A 6	1	0-0	4-3	L, 8-6	377 ft	100.4 mph	25 39°
44.	CJ Alexander (7)	30 – May 13 37 – May 14	@ Scranton/WB	Mitch Spence	4-seam FB	RCF	0	▲ 0 ▲ 2	0	3-2		L, 0-0 W, 6-3	416 ft		24°
			···· · ······						0		1-1			109.9 mph	
45.	Brewer Hicklen (1)	37 – May 14	@ Scranton/WB	D.J. Snelten (L)	Changeup	LF	0	▲ 9	0	2-1	4-3	W, 6-3	344 ft	109.5 mph	25°
46.	Samad Taylor (3)	37 – May 14	@ Scranton/WB	D.J. Snelten (L)	4-seam FB	RCF	1	4 9	2	3-1	6-3	W, 6-3	346 ft	95.2 mph	29°
47.	Samad Taylor (4)	39 – May 17	vs. Toledo	Zach Logue (L)	4-seam FB	RCF		▼1	0	0-1	2-1	W, 16-8	372 ft	100.0 mph	30°
	Logan Porter (7)	39 – May 17	vs. Toledo	Zach Logue (L)	4-seam FB	LF	1		0	0-0	4-1	W, 16-8	401 ft	102.3 mph	38°
	Angelo Castellano (4)	39 – May 17	vs. Toledo	Miguel Del Pozo (L)	4-seam FB	LF	1	▼5	2	1-0	10-5		385 ft	99.2 mph	26°
	Brewer Hicklen (2)	40 – May 18	vs. Toledo	Miguel Díaz	Sinker	LCF	2	▼8	0	2-0	9-0	W, 9-0	443 ft	108.4 mph	32°
	Drew Waters (1)	43 – May 21	vs. Toledo	Ashton Goudeau	4-seam FB	RCF	0	▼3	0	1-1	1-2	W, 8-4	408 ft	108.7 mph	29°
52.	Drew Waters (2)	43 – May 21	vs. Toledo	Ashton Goudeau	Changeup	LCF	1	▼4	1	2-0	4-3	W, 8-4	366 ft	99.5 mph	32°
53.	Tucker Bradley (2)	43 – May 21	vs. Toledo	Seth Elledge	Sinker	LCF	1	▼6	0	1-1	6-4	W, 8-4	388 ft	100.5 mph	28°
	Jakson Reetz (4)	43 – May 21	vs. Toledo	Braden Bristo	Sweeper	LF	0	▼7	0	2-1	8-4	W, 8-4	412 ft	104.1 mph	36°
	Dairon Blanco (3)	44 – May 23	@ St. Paul	Simeon Woods Richardson		CF	0	4	1	1-1	4-0	W, 6-1	455 ft	104.5 mph	28°
	Nick Loftin (7)	45 – May 24	@ St. Paul	Brent Headrick (L)	Changeup	IF		A 3	1	2-2	3-5	L, 6-5	433 ft	103.7 mph	20 24°
	Nick Loftin (8)	46 – May 24	@ St. Paul	Cody Laweryson	Sweeper	LF LF	2 2	▲ J ▲7	0	1-2		L, 8-6	357 ft	97.3 mph	24 22°
57												L, U U	1 22/10		





HOME RUN BREAKDOWN																										
PLAYER	2023 TOTAL	HOME	ROAD	RHP	LHP	0)UT 9 1	2	RUI 0	NNE 1	RS OI 2 3	N TIEI GAN			DIF	EC1 CF	rioi RCF	-	BE FT	STS MPH	DATE	OPPONENT	LAST PITCHER	KIND	INN	PA SINCI
Nick Loftin	8	3	5	4	4	5	2	1	5	-	3 -	2	1	5	1	2	-	-	433	105.6	5/25	@ St. Paul	C. Laweryson	3-Run	▲ 7	6
Logan Porter	7	5	2	3	4	5	2	-	6	1		-	-	6	-	-	1	-	417	106.6	5/17	vs. Toledo	Z. Logue	2-Run	▼1	19
CJ Alexander	7	3	4	7	-	4	2	1	7	-		2	2	1	-	2	1	3	422	109.9	5/14	@ Scranton/WB	M. Spence	Solo	▲ 2	20
Freddy Fermin	5	2	3	3	2	1	2	2	1	2	1 1	-	-	2	-	2	1	-	428	105.9	4/30	@ Nashville	R. Gasser	Solo	▲ 5	2
Jakson Reetz	4	3	1	1	3	1	2	1	2	1	- 1	-	2	4	-	-	-	-	426	104.4	5/21	vs. Toledo	B. Bristo	Solo	▼7	8
Angelo Castellano	4	4	-	3	1	1	1	2	1	3		1	1	3	1	-	-	-	401	102.8	5/17	vs. Toledo	M. Del Pozo	2-Run	▼ 5	30
Samad Taylor	4	1	3	1	3	2	-	2	1	2	1 -	-	1	1	-	1	2	-	405	104.5	5/17	vs. Toledo	Z. Logue	2-Run	▼1	49
Dairon Blanco	3	-	3	3	-	1	1	1	3	-		-	1	1	1	1	-	-	455	105.2	5/23	@ St. Paul	S. Woods Richardson	Solo	4	16
Tyler Gentry	3	1	2	1	2	1	-	2	1	1	1 -	-	2	2	-	1	-	-	417	106.5	4/30	@ Nashville	R. Gasser	2-Run	▲ 3	14
Tucker Bradley	2	1	1	2	-	1	-	1	-	2		-	1	-	1	-	1	-	392	100.5	5/21	vs. Toledo	S. Elledge	2-Run	▼ 6	6
Drew Waters	2	2	-	2	-	1	1	-	1	1		-	1	-	1	-	1	-	408	108.7	5/21	vs. Toledo	A. Goudeau	2-Run	▼ 4	12
Brewer Hicklen	2	1	1	1	1	2	-	-	1	-	1 -	-	1	1	1	-	-	-	443	109.5	5/18	vs. Toledo	M. Díaz	3-Run	▼ 8	15
Nick Pratto	2	2	-	1	1	1	-	1	1	1		1	1	-	-	1	-	1	399	100.2	4/22	@ Scranton/WB	D. Dodd	2-Run	▼1	19
Clay Dungan	1	-	1	1	-	1	-	-	1	-		1	-	-	-	-	1	-	388	104.0	5/9	@ Scranton/WB	M. Spence	Solo	▲ 3	35
Franmil Reyes	1	1	-	-	1	-	-	1	-	1		-	-	-	1	-	-	-	389	100.8	5/7	vs. Louisville	A. Abbott	2-Run	▼ 5	1
Nate Eaton	1	-	1	1	-	-	-	1	1	-		-	1	1	-	-	-	-	403	103.0	4/27	@ Nashville	J. Junk	Solo	A 2	31
Maikel Garcia	1	1	-	1	-	-	1	-	1	-		-	1	-	-	-	-	1	349	94.3	4/4	vs. Toledo	A. Faedo	Solo	▼1	94
	57	30	27	35	22	27	14	16	33	15	72	7	16	27	7	10	8	5								

				ΙΝΝΙ	NG D ISTRIE	BUTION				
1st Inning	2nd Inning	3rd Inning	4th Inning	5th Inning	6th Inning	7th Inning	8th Inning	9th Inning	10th Inning	11th Inning
5	7	9	9	7	7	5	5	3	-	-

		Νοταε	BLE STORM C	HASERS HOME	Runs		
BACK-TO-BAC	K HOMERS (1)	2-HOMER G	AMES (3)	3-HOMER G	AMES (0)	GRAND S	LAMS (2)
PLAYERS	DATE/OPPONENT (INN.)	PLAYER (CAREER NO.)	DATE/OPPONENT	PLAYER (CAREER NO.)	DATE/OPPONENT	PLAYER (CAREER NO.)	DATE/OPPONENT (INN.)
Tyler Gentry & Logan Porter	4/5 vs. Toledo (6th)	Logan Porter (3rd) Freddy Fermin (4th)	4/5 vs. Toledo 4/8 vs. Toledo			Jakson Reetz (1st) Freddy Fermin (3rd)	4/1 @ Indianapolis (5th) 4/8 vs. Toledo (3rd)
		Drew Waters (3rd)	5/21 vs. Toledo				., o 151 loicub (514)

LEADOFF HOMERS (0)	INSIDE-THE PA	RK HOMERS (0)	PINCH-HIT H	IOMERS (0)	WALK-OFF	HOMERS (0)
PLAYER (CAREER NO.) DATE/OPPONENT	PLAYER (CAREER NO.)	DATE/OPPONENT (INN.)	PLAYER (CAREER NO.)	DATE/OPPONENT (INN.)	PLAYER	DATE/OPPONENT

HOME RUN SITUATION	# OF	DATE	OF LAST	BATTER ('23 HR #)		PITCHER	COUNT	RUNNERS ON	OUTS	INNING	SCORE @ HR	FINAL
GO-AHEAD HOME RUN	16	May 21	vs. Toledo	Tucker Bradley (2)		Seth Elledge	1-1	1	0	▼ 6	6-4	W, 8-4
GAME-TYING HOME RUN	/ING HOME RUN 7 May 25 @ St. Paul Nick Loftin (8)					ody Laweryson	1-2	2	0	▲ 7	4-4	L, 8-6
BACK-TO-BACK	(HOMERS (1)	2-	NOTABLE (HOMER GAMES (1)	Ορρος	ING HOME	Runs 1er game	S (1)		GRA	ND SLAMS (2)	
PLAYERS				EER NO.) DATE/OP	PONENT	PLAYER (CAREER N	0.) [DATE/OPPONENT		PLAYER	DATE/OPP	ONENT (INN.)
Encarnacion-Strand & Benson	5/4 vs Loui	sville (1st)	Jermaine Pala	acios (5) 5/17 vs.	. Toledo	Christian Encarnacion-St	rand (1)	5/4 vs. Louisville		Andy Ibáñez ndrés Chaparro		. Toledo (3rd) anton/WB (7th

LEADOFF H	IOMERS (4)	INSIDE-THE I	PARK HOMERS (0)	PINCH-H	IT HOMERS (0)	WALK-OFF H	IOMERS (2)
PLAYER	DATE/OPPONENT	PLAYER	DATE/OPPONENT (INN.)	PLAYER	DATE/OPPONENT (INN.)	PLAYER	DATE/OPPONENT
Christopher Morel	4/14 @ lowa					Michael Hermosillo	5/10 @ Scranton/WB
Forrest Wall	4/19 vs. Gwinnett					Ben Rortvedt	5/13 @ Scranton/WB
Michael Siani	5/3 vs. Louisville						
Michael Siani	5/5 vs. Louisville						

GAMES SUMMARY

Агте	R-INNIN	IG RECOR	DS
	LEADING	TRAILING	TIED
After 1 Inning	5 - 6	6 - 9	10 - 11
After 2 Innings	11 - 6	8 - 10	2 - 10
After 3 Innings	14 - 7	4 - 13	3 - 6
AFTER 4 INNINGS	16 - 5	3 - 17	2 - 4
After 5 Innings	15 - 3	4 - 20	2 - 3
After 6 Innings	16 - 5	4 - 21	1 - 0
After 7 Innings	16 - 5	4 - 19	1 - 2
AFTER 8 INNINGS	18 - 1	2 - 23	1 - 2

STORM CHASERS BIG INNINGS

			Sco	dre B	Y IN	NING	s					
	1	2	3	4	5	6	7	8	9	10	11+	TOTAL
Omaha	34	23	29	23	36	26	27	35	28	0	1	262
Opponents	35	40	30	20	27	42	23	37	23	1	0	278
Difference	-1	-17	-1	3	9	-16	4	-2	5	-1	1	-16
SCORE BY INNINGS V. ST. PAUL	1	2	3	4	5	6	7	8	9	10	11+	TOTAL
Omaha	3	4	3	2	2	0	4	2	3	0	0	23
St. Paul	1	5	0	0	2	3	0	5	3	0	0	19
vs. St. Paul Difference	2	-1	3	2	0	-3	4	-3	0	0	0	4

		N	ULTI-	RUN	INNIN	GS				
	2	3	4	5	6	7	8	9	10+	TOTAL
Storm Chasers	32	16	8	2	2	2	-	-	-	62
Opponents	31	20	7	5	4	-	-	-	-	67

			Onn	onents	31	-	20	7	5	Δ		_	_	_	_		67
DATE	INNING	RUNS	орр	JICIUS	1		20	1	J	т							07
1. May 17 vs. Toledo	1st	7			R	FCOR	R R	v Ri		Scor			WED				
April 2 @ Indianapolis	8th	7	RUNS	0	1	2	3	4	5	6	7	8	9	10	11	12	13+
3. May 18 vs Toledo	8th	6	SCORED	0 - 1	0 - 3	1-6	1-6	1-2	1-3	4 - 4	0 - 0	3 - 0	3 - 0	2 - 1	2 - 0	1-0	2 - 0
April 8 vs. Toledo	3rd	б	ALLOWED	1 - 0	2 - 0	3 - 0	4 - 0	2 - 5	0 - 2	3 - 3	0 - 3	3 - 5	1 - 4	0 - 1	0 - 0	0 - 1	0 - 2
5.													_				
6.					REC	ORD	BY	Mar	RGIN	OF V	ІСТО	ry/C)efe/	AT			
7.			1 Run	2 Runs	3 Runs	4 R	luns	5 Ru	ins	6 Runs	7 F	Runs	8 Ru	ns	9 Runs	10-	+ Runs
8.			3 - 6	4 - 3	2 - 6	4	- 2	4 -	2	0 - 3	0	- 2	2 - (0	1 - 0		1 - 2

2023 STORM CHASERS MONTH BY MONTH

										I	HITTI	NG											
MONTH	AVG	G	AB	R	H	TB	2B	3B	HR	RBI	BB	IBB	SO	SB	CS	OBP	SLG	OPS	SAC	SF	HBP	GIDP	LOB
March	.300	1	40	8	12	16	2	1	0	8	9	0	12	5	0	.429	.400	.829	0	0	0	0	14
April	.250	24	799	124	200	352	49	2	33	118	99	0	204	38	8	.337	.441	.778	1	11	11	24	156
ΜΑΥ	.266	22	752	130	200	332	48	6	24	117	107	0	190	53	9	.367	.441	.808	1	6	16	18	172
JUNE																							
JULY																							
SEPTEMBER								-				-							-				
TOTAL	.259	47	1591	262	412	700	99	9	57	243	215	0	406	96	17	.354	.440	.794	2	17	27	42	342
										P	ITCH	ING											
MONTH		-		-			CUA	CE		CV	CUO	10		D	ED.	110	110	DD	60	1110	D 1/	WILLID	AVIC
MONIH	W	L	ERA	G	GS	CG	SHO	GF	HLD	SV	SVO	IP	H	ĸ	ER	HR	HB	BB	SO	WP	BK	WHIP	AVG
MONTH	<u>W</u> 1	L 0	ERA 6.00	<u>G</u> 1	<u>us</u> 1	0	0	<u>ur</u> 1	0	<u> </u>	<u> </u>	9.0	H 11	K 6	EK 6	<u>нк</u> 1	<u>нв</u> 1	2	7	<u>0</u>	BK	1,44	AVG ,297
April	<u>W</u> 1 9	0 15	6.00 5.65	G 1 24	<u>GS</u> 1 24	0 0	0 0	1 24	0 11	3	<u> </u>	9.0 212.0	H 11 238	6 149	6 133	1 30	<u>нв</u> 1 17	2 104	7 198	0 16	BK 1 2	1.44 1.61	AVG .297 .284
April May	W 1 9 11	11	6.00	22	1 24 22	0 0	0 0 1	1 24 22	0 11 14	1 3 5	1 7 10	9,0 212.0 195.1	11 238 205	6 149 123	6	1	нв 1 17 14	2	7	0 16 12	BK 1 2 1	1.44 1.61 1.58	AVG .297 .284 .274
April May	11	11	6.00 5.65 5.21	22	1 24 22	0 0 0	0 0 1	1 24 22	0 11 14	1 3 5	1 7 10	195.1	205	123	6 133 113	1 30 34	1 17 14	2 104 104	7 198 198	0 16 12	1 2 1	1.58	.274
April May June Iuiy	11	11	6.00 5.65 5.21	22	1 24 22	0 0 0	0 0 1	1 24 22	0 11 14	1 3 5	1 7 10	195.1	205	123	6 133 113	1 30 34	1 17 14	2 104 104	7 198 198	0 16 12	1 2 1	1.58	.274
April May June July August	11	.11	6.00 5.65 5.21	22	1 24 22	0 0 0	0 0 1	1 24 22	0 11 14	1 3 5	1 7 10	195.1	205	123	6 133 113	1 30 34	1 17 14	2 104 104	7 198 198	0 16 12	1 2 1	1.58	.274
April May June July August	11	.11	6.00 5.65 5.21	22	1 24 22	0 0 0	0 0 1	1 24 22	0 11 14	1 3 5	1 7 10	195.1	205	123	6 133 113	1 30 34	1 17 14	2 104 104	7 198 198	0 16 12	1 2 1	1.58	.274
April May June July August	11	.11	6.00 5.65 5.21	22	1 24 22	0 0 0	0 0 1	1 24 22	0 11 14	1 3 5	1 7 10	195.1	205	123	6 133 113	1 30 34	1 17 14	2 104 104	7 198 198	0 16 12	1 2 1	1.58	.274

			2023 WA	LK-OFF TR	ACKER (0	for , 5 agai	nst)		
GAME #	DATE	OPPONENT	FINAL (INN.)	PLAYER	WINNING RUN	PITCHER	HOW	OUTS	COUNT
23	April 28	@ Nashville	L, 4-3 (9)	Brian Navarreto	Skye Bolt	Josh Dye	Throwing error by 3B Maikel Garcia	2	1-0
24	April 29	@ Nashville	L, 6-5 (10)	Keston Hiura	Eddy Alvarez	Evan Sisk	Infield single to SS Angelo Castellano	1	2-1
33	May 10	@ Scranton/WB	L, 4-3 (9)	Michael Hermosillo	Michael Hermosillo	Dylan Coleman	Solo home run to LF	0	2-1
36	May 13	@ Scranton/WB	L, 8-6 (9)	Ben Rortvedt	Estevan Florial	Brooks Kriske	3-run home run to RCF	1	2-2
45	May 24	@ Toledo	L, 6-5 (9)	Jose Miranda	Andrew Stevenson	Brooks Kriske	RBI single to LF	0	1-1

Bold Indicates Omaha Walk-Off Win

2023 STORM CHASERS EJECTIONS (4) DATE INNING WHO (POSITION) / # IN 2023 WHY **UMPIRE (POSITION)** Mike Jirschele (Manager) / 1st Dane Johnson (Pitching Coach) / 1st ▼ 6 Balls/Strikes Takahito Matsuda (Home Plate) April 21 vs. Gwinnett 1 April 21 vs. Gwinnett April 21 vs. Gwinnett ▲ 7 ▼ 8 Balk Takahito Matsuda (Home Plate) CJ Alexander (Designated Hitter) / 1st Balls/Strikes Takahito Matsuda (Home Plate) ▼ 9 May 11 @ Scranton/WB Mike Jirschele (Manager) / 2nd Hit By Pitch Robert Nunez (Home Plate)



	ABS CHALLENGE TRACKER (16-FOR-39 / 41.0%)									
#	GM # – DATE	OPPONENT	PLAYER CHALLENGING	POSITION	INNING	CALL (COUNT)	OVERTURNED?	PLAY RESULT (COUNT)	OPPONENT	UMPIRE
1.	23 – April 28	@ Nashville	Logan Porter	Catcher	▼ 6	Ball (0-0)	No	Lineout, L9 (1-1)	Thomas Pannone (P)	Paul Clemons
2.	23 – April 28	@ Nashville	Maikel Garcia	Batter	▲ 8	Strike (1-0)	No	Groundout, 5-4 (1-1)	Thomas Pannone (P)	Paul Clemons
3.	29 – May 5	vs. Louisville	Jakson Reetz	Catcher	▲ 8	Ball (0-0)	No	Walk (3-0)	Chuckie Robinson (C)	Tyler Jones
4.	29 – May 5	vs. Louisville	Jakson Reetz	Catcher	▲ 9	Ball (1-0)	No	Strikeout Looking (2-2)	T.J. Hopkins (LF)	Tyler Jones
5.	31 – May 7	vs. Louisville	Dairon Blanco	Batter	▼ 2	Strike (3-2)	No	Strikeout Looking (3-2)	Andrew Abbott (P)	Randy Rosenberg
6.	31 – May 7	vs. Louisville	Brewer Hicklen	Batter	▼ 3	Strike (3-2)	YES	Walk (3-2)	Andrew Abbott (P)	Randy Rosenberg
7.	31 – May 7	vs. Louisville	Jakson Reetz	Catcher	4	Ball (3-2)	No	Walk (3-2)	Nick Martini (RF)	Randy Rosenberg
8.	31 – May 7	vs. Louisville	Logan Porter	Batter	▼ 5	Strike (3-2)	No	Strikeout Looking (3-2)	Andrew Abbott (P)	Randy Rosenberg
9.	35 – May 12	@ Scranton/WB	Jakson Reetz	Catcher	▼ 5	Ball (0-0)	YES	Lineout, L9 (0-2)	Carlos Narvaez (C)	Dillon Wilson
10.	35 – May 12	@ Scranton/WB	Jakson Reetz	Catcher	▼ 7	Ball (2-1)	YES	Strikeout Looking (2-2)	Jamie Westbrook (2B)	Dillon Wilson
11.	35 — May 12	@ Scranton/WB	Jakson Reetz	Batter	▲ 8	Strike (1-1)	No	Strikeout Swinging (1-2)	Matt Bowman (P)	Dillon Wilson
12.	35 – May 12	@ Scranton/WB	Nick Wittgren	Pitcher	▼ 9	Ball (2-1)	No	Walk (3-2)	Jesus Bastidas (SS)	Dillon Wilson
13.	36 — May 13	@ Scranton/WB	Jackson Kowar	Pitcher	▼ 9	Ball (3-2)	No	Walk (3-2)	Billy McKinney (CF)	Raul Moreno
14.	36 – May 13	@ Scranton/WB	Logan Porter	Catcher	▼ 9	Ball (0-0)	No	Home Run (2-2)	Ben Rortvedt (C)	Raul Moreno
15.	37 – May 14	@ Scranton/WB	Jakson Reetz	Catcher	▼ 3	Ball (3-2)	No	Walk (3-2)	Andrés Chaparro (3B)	Robert Nunez
16.	37 – May 14	@ Scranton/WB	Jakson Reetz	Catcher	▼ 5	Ball (3-2)	No	Walk (3-2)	Elijah Dunham (LF)	Robert Nunez
17.	37 – May 14	@ Scranton/WB	Jakson Reetz	Catcher	▼ 7	Ball (2-2)	YES	Strikeout Looking (2-2)	Franchy Cordero (RF)	Robert Nunez
18.	37 – May 14	@ Scranton/WB	Jakson Reetz	Catcher	▼ 8	Ball (1-1)	No	Single (2-1)	Estevan Florial (CF)	Robert Nunez
19.	41 – May 19	vs. Toledo	Daniel Mengden	Pitcher	▲ 5	Ball (1-0)	No	Flyout, F8 (2-0)	Corey Joyce (SS)	John Bacon
20.	42 – May 20	vs. Toledo	Jakson Reetz	Catcher	▲ 2	Ball (2-2)	YES	Strikeout Looking (2-2)	Donny Sands (C)	Jhonatan Biarreta
21.	42 – May 20	vs. Toledo	Jakson Reetz	Catcher	▲ 3	Ball (1-1)	YES	Groundout, 5-3 (1-2)	Justyn-Henry Malloy (3B)	Jhonatan Biarreta
22.	42 – May 20	vs. Toledo	Jakson Reetz	Batter	▼ 3	Strike (2-2)	No	Strikeout Looking (2-2)	Reese Olson (P)	Jhonatan Biarreta
23.	42 – May 20	vs. Toledo	Jakson Reetz	Catcher	A 6	Ball (2-0)	No	RBI Walk (3-2)	Justyn-Henry Malloy (3B)	Jhonatan Biarreta
24.	42 – May 20	vs. Toledo	Jakson Reetz	Catcher	A 6	Ball (3-0)	YES	RBI Walk (3-2)	Justyn-Henry Malloy (3B)	Jhonatan Biarreta
25.	42 – May 20	vs. Toledo	Jakson Reetz	Catcher	▲ 7	Ball (0-0)	No	Single (3-1)	Andre Lipcius (LF)	Jhonatan Biarreta
26.	43 – May 21	vs. Toledo	Jakson Reetz	Catcher	▲ 2	Ball (0-1)	YES	Walk (3-2)	Donny Sands (C)	Kelvis Velez
27.	43 – May 21	vs. Toledo	Angelo Castellano	Batter	▼ 4	Strike (0-1)	YES	Flyout, F8 (2-2)	Ashton Goudeau (P)	Kelvis Velez
28.	43 – May 21	vs. Toledo	Jakson Reetz	Catcher	▲ 5	Ball (0-1)	No	Hit By Pitch (2-2)	Donny Sands (C)	Kelvis Velez
29.	43 – May 21	vs. Toledo	Brewer Hicklen	Batter	▼ 5	Strike (1-0)	YES	Lineout, L7 (2-1)	Seth Elledge (P)	Kelvis Velez
30.	43 – May 21	vs. Toledo	Jakson Reetz	Catcher	A 6	Ball (1-1)	No	Lineout, L6 (2-2)	Justyn-Henry Malloy (DH)	Kelvis Velez
31.	43 – May 21	vs. Toledo	Dairon Blanco	Batter	▼ 6	Strike (3-2)	YES	Walk (3-2)	Seth Elledge (P)	Kelvis Velez
32.	43 – May 21	vs. Toledo	Drew Waters	Batter	▼ 6	Strike (0-2)	YES	Double (1-2)	Seth Elledge (P)	Kelvis Velez
33.	43 – May 21	vs. Toledo	Logan Porter	Batter	▼ 6	Strike (1-1)	YES	Walk (3-2)	Braden Bristo (P)	Kelvis Velez
34.	43 – May 21	vs. Toledo	Jakson Reetz	Catcher	A 9	Ball (1-0)	YES	Double Play, 5-4-3 (2-2)	Donny Sands (C)	Kelvis Velez
35.	47 – May 26	@ St. Paul	Jakson Reetz	Catcher	▼ 4	Ball (0-1)	No	Lineout, L5 (1-1)	Chris Ŵilliams (DH)	Derek Thomas
36.	47 – May 26	@ St. Paul	Jakson Reetz	Catcher	▼ 6	Ball (3-1)	YES	Strikeout Swinging (3-2)		Derek Thomas
37.	47 – May 26	@ St. Paul	Jakson Reetz	Catcher	▼ 6	Ball (0-0)	YES	Groundout, 1-3 (0-1)	Andrew Bechtold (3B)	Derek Thomas
38.	47 – May 26	@ St. Paul	Jakson Reetz	Catcher	▼ 8	Ball (2-2)	No	Walk (3-2)	Hernan Perez (LF)	Derek Thomas
39.	47 – May 26	@ St. Paul	Jakson Reetz	Catcher	▼ 9	Ball (0-0)	No	Double (2-0)	Andrew Stevenson (CF)	Derek Thomas

ABS CHALLENGES BY PLAYER			
HITTERS – 55 % (6-FOR-11)	TOTAL CHALLENGES	SUCCESSFUL CHALLENGES	SUCCESS RATE (%)
Dairon Blanco	2	1	50%
Angelo Castellano	1	1	100%
Maikel Garcia	1	0	0%
Brewer Hicklen	2	2	100%
Logan Porter	2	1	50%
Jakson Reetz	2	0	0%
Drew Waters	1		100%
CATCHERS – 40% (10-FOR-25)	TOTAL CHALLENGES	SUCCESSFUL CHALLENGES	SUCCESS RATE (%)
Logan Porter	2	A N	0%
Jakson Reetz	23	10	43%
PITCHERS – 0% (0-FOR-3)	TOTAL CHALLENGES	SUCCESSFUL CHALLENGES	SUCCESS RATE (%)
Jackson Kowar	1	0	0%
Daniel Mengden	1	0	0%
Nick Wittgren	1	0	0%

	ABS CHALLENGES BY GAME						
DATE	TOTAL	SUCCESSFUL	SUCCESS RATE (%)	DATE	TOTAL	SUCCESSFUL	SUCCESS RATE (%)
April 28	2	0	0%				
May 5	2	0	0%				
May 6	0	0	-				
May 7	4	1	25%				
May 12	4	2	50%				
May 13	2	0	0%				
May 14	4	1	25%				
May 19	1	0	0%				
May 20	6	3	50%				
May 21	9	7	78%				
May 26	5	2	40%				
May 27							
May 28							

ABS CHALLENGES BY COUNT				
COUNT	TOTAL CHALLENGES	SUCCESSFUL CHALLENGES	SUCCESS RATE (%)	
0-0 Count	7	1	14%	
0-1 Count	4	2	50%	
0-2 Count	1	1	100%	
1-0 Count	5	2	40%	
1-1 Count	5	3	60%	
1-2 Count	0		-	
2-0 Count	1	0	0%	
2-1 Count	2	1	50%	
2-2 Count	4	2	50%	
3-0 Count	1	1	100%	
3-1 Count	1	1	100%	
3-2 Count	8	2	25%	

ABS CHALLENGES BY INNING					
INNING	CHALLENGES	SUCCESSFUL CHALLENGES	SUCCESS RATE (%)		
1st Inning	0	-	-		
2nd Inning	3	2	67%		
3rd Inning	4	2	50%		
4th Inning	3	1	33%		
5th Inning	6	2	33%		
6th Inning	9	6	67%		
7th Inning	3	2	67%		
8th Inning	5	0	0%		
9th Inning	6	1	17%		
Extras	0	-	-		

HIGHS AND LOWS

STORM CHASERS @ SAINTS | MAY 27, 2023 AT 5

PITCHING
vs. Left-Handed Starter
WITH Left-Handed Starter10-11 WITH Right-Handed Starter11-15
0-4 strikeouts0-1
5-9 strikeouts14-17 10+ strikeouts
0 runs of support0-10 1-4 runs of support14-14 5-9 runs of support7-2
5-9 runs of support
SCORING 1-Run Games
2-Run Games
5+ Run Games
Extra Innings1-1 Shutouts1-1 Doubleheaders
Scoring 0-2 Runs1-10 3-5 Runs3-11
6-9 Runs10-4 10+ Runs
Opponent 0-2 Runs
6-9 Runs7-15 10+ Runs0-4
Scored in 1st Inning 7-8 Opponent scored in 1st 10-12 Scores first 9-10 Opponent scores first 12-16
Scores first9-10 Opponent scores first12-16
HITTING Omaha 0-5 hits
6-9 hits
Opponent 0-5 hits
6-9 hits12-5 10+ hits7-19
Out-hit opponent
Hit 0 home runs
2 home runs 2-4 3+ home runs
Opponent hit 0 home runs
2 home runs 5-5 3+ home runs 1-7
Leave 0-5 runners on base
Opponent leaves 0-5 runners on base2-4 6-9 on base12-17 10+ on base
Steals 0 bases4-10
1 base
Opponent steals 0 bases
1 base
FIELDING
Made 0 errors15-10 1 error
2 errors
Opponent made 0 errors6-12 1 error7-9
2 errors

LONGEST WIN STREAK
LONGEST LOSING STREAK
LONGEST HOME WINNING STREAK
LONGEST HOME LOSING STREAK
LONGEST ROAD WINNING STREAK
LONGEST ROAD LOSING STREAK
LARGEST MARGIN OF VICTORY
LARGEST MARGIN OF DEFEAT
LONGEST GAME, INNINGS
LONGEST GAME, TIME
LONGEST 9-INNING GAME, TIME
SHORTEST 9-INNING GAME, TIME
SHORTEST GAME, TIME
LARGEST COMEBACK WIN
LARGEST MARGIN OF LEAD SURRENDERED (LOSS)
MOST ERRORS, TEAM
MOST ERRORS, PLAYER
LARGEST CROWD, HOME
LARGEST CROWD, ROAD
WARMEST FIRST PITCH
COLDEST FIRST PITCH

MOST RUNS SCORED, GAME
MOST RUNS SCORED, INNING MOST CONSECUTIVE INNINGS SCORED
MOST CONSECUTIVE INNINGS SCORED
FEWEST HITS, GAME
MOST HITS, GAME
MOST DOUBLES, GAME
MOST TRIPLES, GAME
MOST HOME RUNS, GAME MOST EXTRA-BASE HITS, GAME
MOST EXTRA-BASE HITS, GAME
MOST RBI, GAME
MOST RUNNERS LOB, GAME
MOST TOTAL BASES, GAME
MOST WALKS, GAME
MOST STRIKEOUTS, GAME
FEWEST STRIKEOUTS, GAME
MOST STOLEN BASES, GAME
MOST HIT BY PITCHES

MOST RUNS, GAME
MOST HITS, GAME
MOST DOUBLES, GAME
MOST TRIPLES, GAME
MOST HOME RUNS, GAME
MOST RBI, GAME
MOST WALKS, GAME
MOST STRIKEOUTS, GAME
MOST STOLEN BASES, GAME ^
MOST HIT BY PITCHES, GAME

PITO MOST RUNS ALLOWED, GAME MOST RUNS ALLOWED, INNING FEWEST HITS ALLOWED, GAME MOST HITS ALLOWED, GAME FEWEST STRIKEOUTS, GAME FEWEST WALKS ALLOWED, GAME MOST WALKS ALLOWED, GAME MOST HOME RUNS ALLOWED, GAME

TEAM HIGHS

3 Games (2x)	Last: May17 - May 19
5 Games	April 18 - April 22
2 Games (2x)	Last: May17 - May 19
3 Games	April 4 - April 6
5 Games	April 18 - April 22
2 Games (2x)	Last: April 28 - April 29
11 Runs	
13 Runs	4/13 @ lowa (14-1 loss)
11 Innings	5/11 @ Scranton/Wilkes-Barre (4-3 Win)
3:16	
3:16	
2:14 (2x)	Last: 5/5 vs. Louisville (6-2 Win)
2:14 (2x)	Last: 5/5 vs. Louisville (6-2 Win)
6 Runs, After 4th	
	4/29 @ Nashville (6-5 Loss, 10 Innings)
3 (3x)	Last: 4/23 vs. Gwinnett (5-3 Win)
2, Maikel Garcia	
6,882	
9,833	4/29 @ Nashville (6-5 Loss, 10 Innings)
83 Degrees	5/17 vs. Toledo (16-8 Win)
35 Degrees	

OFFENSIVE HIGHS

	Last: 1st Inning, 5/17 vs. Toledo (16-8 Win)
5 (2x)	Last: 4th-8th Innings, 5/17 vs. Toledo (16-8 Win)
	5/17 vs. Toledo (16-8 Win)
1 (9x)	Last: 5/21 vs. Toledo (8-6 Win)
4 (3x)	Last: 5/21 vs. Toledo (8-6 Win)
7	
4	

INDIVIDUAL OFFENSIVE HIGHS

3	(8x)	Last: Taylor and Dungan, 5/17 vs. Toledo (16-8 Win)
		Last: Drew Waters, 5/23 @ St. Paul (6-1 Win)
		Last: Drew Waters, 5/23 @ St. Paul (6-1 Win)
		Last: Drew Waters, 5/21 vs. Toledo (8-6 Win)
2	(3x	Last: Drew Waters, 5/21 vs. Toledo (8-6 Win)
6,	Fre	ddy Fermin 4/8 vs. Toledo (13-8 Win)
		Last: Samad Taylor, 5/26 @ St. Paul (6-4 Win)
4	(2x)	Last: Tucker Bradley, 5/25 @ St. Paul (8-6 Loss)
4	(2x)Last: Dairon Blanco, 5/25 @ St. Paul (8-6 Loss)
		Last: Dairon Blanco, 5/25 @ St. Paul (8-6 Loss)

PITCHING HIGHS

 Last: 5/9 @ Scranton/Wilkes-Barre (14-2 Loss)
Last: 2nd Inning, 4/13 @ Iowa (14-1 Loss)
5/11 @ Scranton/Wilkes-Barre (4-3 Win, 11 Innings)
Last: 5/21 vs. Toledo (8-6 Win)
 Last: 5/20 vs. Toledo (4-1 Loss)

INDIVIDUAL PITCHING HIGHS

11, Jonathan Heasley	
11, Jonathan Heasley	
11, Jonathan Heasley 1 (4x)1 (4x)	(4.0 IP), 5/20 vs. Toledo (4-1 Loss)
11, Jónathan Heasley	
5, Drew Parrish	
8, Daniel Lynch	
3 (9x)Last: Brooks Kriske, 5/11 @ Scranto	on/Wilkes-Barre (4-3 Win, 11 Innings)
5, Drew Parrish	
2 (3x)Last: James Mo	Arthur, 5/20 vs. Toledo (4-1 Loss)
7.Ò, Jonathan Heasley	
104, Jonathan Heasléy	
104, Jonathan Heasléy 3.2, Marcelo Martinez	@ Nashville (6-5 Loss, 10 innings)
65, Austin Cox	

^ Indicates All-Time Storm Chasers Record Tied

* Indicates All-Time Storm Chasers Record Set

	STATCAST LEADERS														
LONGEST	MEASURED HOMER DISTAN	ICE (TOP 5)	HIGHEST	BATTED BALL EXIT VELOCI	TY (TOP 5)	HIG	HEST PITCH VELOCITY (TO	P 5)	HI	GHEST PITCH SPIN RATE (TO	P 5)				
Player	Distance (Pitcher)	Date	Player	Exit Velo (Batted Ball Type)	Date	Player	Pitch Velo (Pitch Result)	Date	Player	Spin Rate (Pitch Type)	Date				
Dairon Blanco	455 (Solo off Simeon Woods Richardson)) 5/23 @ STP	CJ Alexander	115.3 (Double vs. Reese Olson)	4/7 vs. TOL	Jackson Kowar	99.3 (Justin Dean, Ball)	4/18 vs. GWN	Josh Dye	3,329 (81.2мPH Changeup vs. Joe Hudson)	4/21 vs. GWN				
Brewer Hicklen	443 (3-Run off Miguel Díaz)	5/18 vs. TOL	Drew Waters	111.8 (Double vs. Sam Clay)	5/19 vs. TOL	Josh Staumont	99.1 (Jermaine Palacios, Strikeout)	4/9 vs. TOL	Mike Mayers	3,238 (82.1 MPH Slider vs. Yolmer Sánchez)	4/23 vs. GWN				
Nick Loftin	433 (3-Run off Brent Headrick)	5/24 @ STP	Brewer Hicklen	110.4 (Double vs. Robert Gasser)	4/30 @ NAS	Jackson Kowar	99.0 (Justin Dean, Walk)	4/18 vs. GWN	Jonathan Heasley	3,090 (93.8мгн 45-Fastball vs. Abraham Toro)	4/30 @ NAS				
Freddy Fermin	428 (2-Run off Ashton Goudeau)	4/8 vs. TOL	CJ Alexander	109.9 (Home Run vs. Mitch Spence)	5/14 @ SWB	Josh Staumont	98.9 (Jermaine Palacios, Foul Ball)	4/9 vs. TOL	Josh Staumon	t 3,058 (81.0мрн Curveball vs. Miguel Andujar)	3/31 @ IND				
Jakson Reetz	426 (Solo off Andrew Abbott)	5/7 vs. LOU	Dairon Blanco	109.6 (Double Play vs. Kervin Castro) 4/7 vs. TOL	Josh Staumont	98.8 (Michael Papierski, Ball)	4/9 vs. TOL	Drew Parrish	3,000 (89.9мрн Sinker vs. Michael Siani)	5/4 vs. LOU				

THE LAST TIME OMAHA	THE LAST TIME AN OMAHA HITTER
THREW A PERFECT GAME	HAD 6 HITS IN ONE GAME
THREW A COMBINED 1-HITTER (9 Innings)	HIT 3 HOME RUNS IN ONE GAME
THREW A COMBINED 1-HITTER (9 Innings)	HIT 3 HOME RUNS IN ONE GAME
GOT NO-HIT (LESS THAN 9 INNINGS)	HIT 2 SACHIPLE PLIES IN ONE GAME CAME CAME CAME CAME CAME CAME CAME C
THREW A COMBINED 9-INNING SHUTOUT 5/18/2023 vs. Toledo (9-0 Win)	LED OFF A HOME GAME WITH A HOME RUN Drew Waters, 8/13/2022 % Louisville LED OFF A ROAD GAME WITH A HOME RUN Drew Waters, 8/13/2022 @ Louisville HIT A PINCH-HIT HOME RUN Elier Hemández, 5/22/2019 vs. lowa HIT A WALK-OFF FHOME RUN NATURAL STATUS VS. Columbus HIT A WALK-OFF FINCH-HIT HOME RUN Character Status VS. Columbus HIT A WALK-OFF FINCH-HIT HOME RUN Character VS. Columbus
THREW BACK-TO-BACK SUPPORT 8/7 2010 vs. 3alt Law and 8/3 and 8	HIT FOR THE CYCLE
WON 10 CAMES IN A DOW	HAD 11 RBI IN ONE GAME Mike Moustakas, 8/30/2010 vs. Round Rock HAD 9 RBI IN ONE GAME Brett Eibner, 4/9/2014 vs. Memphis HAD 8 RBI IN ONE GAME Jimmy Paredes, 5/12/2014 vs. New Orleans Rad 7 RBI IN ONE GAME Rett Haves 4/14/2013 vs. Nashville
WON 9 GAMES IN A ROW. May 22 to June 1, 2021 WON 8 GAMES IN A ROW. May 22 to June 1, 2021 WON 8 GAMES IN A ROW. May 23 to May 30, 2010 WON 6 GAMES IN A ROW. July 21 to July 26, 2015 WON 6 GAMES IN A ROW. August 25 to August 31, 2021	HAD 7 RBI IN ONE GAME Brett Hayes, 4/14/2013 vs. Nashvile HAD 6 RBI IN ONE GAME Freday Frenday Freday Fermin, 4/8/2023 vs. Toledo HAD 5 RBI IN ONE GAME Brett Hayes, 4/14/2013 vs. Toledo HAD 5 RBI IN ONE GAME Brett Hayes, 4/14/2013 vs. Toledo HAD 5 RBI IN ONE GAME State
LOST 10 GAMES IN A ROW August 6 to August 16, 2006 LOST 8 GAMES IN A ROW June 6 to June 14, 2016 LOST 7 GAMES IN A ROW April 20 to April 28, 2019 LOST 6 GAMES IN A ROW May 4 to May 9, 2018	SCORED 5 RUNS IN ONE GAMEBrett Eibner, 5/12/2014 vs. New Orleans SCORED 4 RUNS IN ONE GAMEMaikel Garcia, 9/15/2022 @ Columbus SCORED 3 RUNS IN ONE GAMEDrew Waters, 5/19/2023 vs. Toledo
STRUCK OUT 19+ OPPOSING HITTERS	WALKED 4 TIMES IN ONE GAME MULTICAL AND A CONTRACT
	STOLE 4 BASES IN ONE GAME
SCORED 20+ RUNS IN ONE GAME .7/4/2022 vs. Toledo (20) SCORED 15+ RUNS IN ONE GAME .7/4/2022 vs. Toledo (20) SCORED 10+ RUNS IN ONE GAME .5/4/2023 vs. Toledo (20) ALLOWED 20+ RUNS IN ONE GAME .9/11/2021 @ St. Paul (21) ALLOWED 10+ RUNS IN ONE GAME .9/11/2022 vs. Indianapolis (19) ALLOWED 10+ RUNS IN ONE GAME .5/9/2023 @ Scranton/Wilkes-Barre (14)	STRUCK OUT 5 TIMES IN ONE GAME
ALLOWED 101 RUNS IN ONE GAME	REACHED BASE 6 TIMES IN ONE GAME
HAD 15+ HITS IN ONE GAME	REACHED BASE IN EVERY TRIP TO THE PLATE (6 PA)Brett Eibner, 4/9/2014 vs. Memphis REACHED BASE IN EVERY TRIP TO THE PLATE (5 PA)Dairon Blanco, 5/125/2023 @ St. Paul REACHED BASE IN EVERY TRIP TO THE PLATE (4 PA)Dairon Blanco, 5/13/2023 @ Scranton/Wilkes-Barre
ALLOWED 22+ HITS IN ONE GAME	HAD 2 HOME RUNS IN THE SAME INNING Brett Eibner: 5th inning, 5/12/2015 vs. Memphis HAD 2 DOUBLES IN THE SAME INNING Clay Dungan: 6th inning, 6/26/2022 vs. Columbus HAD 2 HITS IN THE SAME INNING Drew Waters: 1st Inning, 5/17/2023 vs. Toledo REACHED 2 TIMES IN THE SAME INNING Drew Waters: 1st Inning, 5/17/2023 vs. Toledo SCORED 2 TUNES IN THE SAME INNING Brewer Hicklen: 6th Inning, 8/2/7022 vs. Scranton/WB
WALKED 14+ TIMES IN ONE GAME 4/14/2022 vs. Louisville (14) WALKED 10+ TIMES IN ONE GAME 4/20/2023 vs. Gwinnett (11) WALKED 8+ TIMES IN ONE GAME 5/26/2023 ws. Braul (8) ALLOWED 13+ WALKS IN ONE GAME 5/8/2007 vs. Sacramento (13) ALLOWED 10+ WALKED SIN ONE GAME 9/21/2022 vs. lovg (11)	SCORED 2 RUNS IN THE SAME INNINGBrewer Hicklen: 6th inning, 8/26/2022 vs. Scranton/WB HIT HOME RUNS IN 6 STRAIGHT GAMESSteve Sicco, June 13 to June 21, 1998 HIT HOME RUNS IN 5 STRAIGHT GAMES
ALLOWED 8+ WALKS IN ONE GAME	HIT HOME RUNS IN 6 STRAIGHT GAMES Steve Sisco, June 13 to June 21, 1998 HIT HOME RUNS IN 5 STRAIGHT GAMES Cory Aldridge, July 27 to August 8, 2009 HIT HOME RUNS IN 3 STRAIGHT GAMES Nick Pratto, August 29, 2021 HIT HOME RUNS IN 3 STRAIGHT GAMES Brent Rooker, September 23 to September 26, 2022 HIT HOME RUNS IN BACK-To-BACK GAMES Nick Loftin, May 24 and May 25, 2023 HIT HOME RUNS IN BOTH GAMES OF A DOUBLEHEADER Nick Pratto, 47/2022 @ Indianapolis HIT HOME RUNS IN BOTH GAMES OF A DOUBLEHEADER Tim Raines Jr, 8/20/2009 @ Tacoma HIT HOME RUNS IN BOTH GAMES OF A DOUBLEHEADER Tim Raines Jr, 8/20/2009 @ Tacoma HIT HOME RUNS IN BOTH GAMES OF A DOUBLEHEADER Tim Raines Jr, 8/20/2009 @ Tacoma HIT HOME RUNS IN BOTH GAMES OF A DOUBLEHEADER Tim Raines Jr, 8/20/2009 @ Tacoma HIT HOME RUNS IN BOTH GAMES OF A DOUBLEHEADER Steve Size Scranton/WB [G1]
HIT 7+ HOME RUNS IN A GAME 7/3/2022 vs. Toledo (9) HIT 5+ HOME RUNS IN A GAME 7/3/2022 vs. Toledo (9) HIT 3+ HOME RUNS IN A GAME 7/3/2022 vs. Toledo (9) HIT 3+ HOME RUNS IN A GAME 5/21/2023 vs. Toledo (4) ALLOWED 7+ HOME RUNS IN A GAME 9/5/2021 vs. Toledo (7) ALLOWED 5+ HOME RUNS IN A GAME 5/12/2023 vs. Louisville (6) ALLOWED 3+ HOME RUNS IN A GAME 5/17/2023 vs. Toledo (3)	HIT HOME RUNS FROM BOTH SIDES OF THE PLATE, GAME
ALLOWED 5+ HOME RUNS IN A GAME 5/4/2023 vs. Louisville (6) ALLOWED 3+ HOME RUNS IN A GAME 5/17/2023 vs. Toledo (3) HAD 2 PLAYERS HIT 2 HOME RUNS IN A GAME	HAD 2+ HITS IN 7 STRAIGHT GAMES Johnny Giavotella, August 3 to August 14, 2014 HAD 2+ HITS IN 6 STRAIGHT GAMES Dairon Blanco, September 10 to September 17, 2022 HAD 2+ HITS IN 5 STRAIGHT GAMES JOHNNE CONTRACT SEPTEMBER 25 to October 2, 2021
HAD 2 PLAYERS HIT 2 HOME RUNS IN A GAME	HAD A 20+ GAME HITTING STREAK Frank Schwindel, 20 Games: July 22 to August 13, 2018 HAD A 18+ GAME HITTING STREAK Frank Schwindel, 20 Games: July 22 to August 13, 2018 HAD A 16+ GAME HITTING STREAK Frank Schwindel, 20 Games: July 22 to August 13, 2018 HAD A 14+ GAME HITTING STREAK Frank Schwindel, 20 Games: July 22 to August 13, 2018 HAD A 14+ GAME HITTING STREAK Dairon Blanco, 15 Games: May 15 to July 10, 2022 HAD A 12+ GAME HITTING STREAK Dairon Blanco, 15 Games: May 15 to July 10, 2022
SCORED 10+ RUNS IN AN INNING	HAD A 40+ GAME REACHED BASE STREAK. Shance Costa, 46 Games: May 15 to 340, 202 HAD A 35+ GAME REACHED BASE STREAK. Freddy Fermin, 33 Games: August 3 to September 15, 2022 HAD A 35+ GAME REACHED BASE STREAK. Freddy Fermin, 33 Games: August 3 to September 15, 2022
ALLOWED 5+ RUNS IN AN EXTRA INNING 6 10 Runs, 6th Inning - 7/16/2012 v Oklahoma (tty 116-6 loss) ALLOWED 7+ RUNS IN AN INNING 8 Runs, 6th Inning - 7/16/2012 v: Oklahoma (tty 116-6 loss) ALLOWED 5+ RUNS IN AN INNING 5 Runs, 7 Runs, 7 and Inning - 5/24/2023 @ 5t. Paul (6-5 Loss)	HAD A 20+ GAME REACHED BASE STREAK Freddy Fermin, 33 Games: August 3 to September 15, 2022
SCORED 10+ RUNS IN AN INNING 12 Runs, 2nd Inning – 4/8/2019 @ Memphis (14-3 win) SCORED 7+ RUNS IN AN INNING 7 Runs, 1st Inning – 5/17/2023 vs. Toledo (16-8 win) SCORED 5+ RUNS IN AN INNING 6 Runs, 8th Inning – 5/18/2023 vs. Toledo (16-8 win) SCORED 5+ RUNS IN AN INNING 6 Runs, 8th Inning – 7/18/2023 vs. Toledo (16-0 win) SCORED 5+ RUNS IN AN EXTRA INNING 6 Runs, 11th Inning – 7/18/2023 vs. Toledo (16-0 ks) ALLOWED 10+ RUNSIN AN INNING 10 Runs, 6th Inning – 7/18/2012 vs. Oklahoma City (16-6 loss) ALLOWED 7+ RUNS IN AN INNING 8 Runs, 4th Inning – 7/18/2012 vs. Oklahoma City (16-6 loss) ALLOWED 5+ RUNS IN AN INNING 8 Runs, 2nd Inning – 5/2/2023 vs. Toleado (19-9 loss) ALLOWED 5+ RUNS IN AN INNING 8 Runs, 2nd Inning – 7/12/202 vs. Indianapolis (19-9 loss) MON A GAME BY 15+ RUNS 11 Runs – 4/1/2023 vs. Indianapolis (12-9 win) WON A GAME BY 10+ RUNS 11 Runs – 9/11/2022 vs. Indianapolis (12-1 win) UOST A GAME BY 10+ RUNS 12 Runs – 5/9/2023 @ Scranton/Wilkes-Barre (14-2 loss) LOST A GAME BY 10+ RUNS 12 Runs – 5/9/2023 @ Scranton/Wilkes-Barre (14-2 loss)	THE LAST TIME AN OMAHA PITCHER THREW A 1-HITTER (9 Innings) Luis Mendoza, 7/18/2011 @ Memphis THREW A 1-HITTER (7 Innings) Jeff Suppan, 6/21/2011 @ Nashville THREW A 2-HITTER (7 Innings) Arnaldo Hernandez, 7/21/2018 vs. Round Rock [G1'
SCORED 12+ RUNS IN CONSECUTIVE GAMES	THREW A 2-HITTER (7 Innings)
SCORED 12+ RUNS IN CONSECUTIVE GAMES9/25/2021 and 9/26/2021 vs. Indianapolis (12-3 Win & 17-12 loss) SCORED 10+ RUNS IN CONSECUTIVE GAMES6/26/2022 vs. Columbus & 6/28/2022 @ St. Paul (17-4 Win, 11-2 win) SCORED JUST ONE RUN WITHOUT AN RBI	THREW A 9-INNING COMPLETE GAME SHUTOUTLuis Mendoza, 7/18/2011 @ Memphis THREW A 7-INNING COMPLETE GAME SHUTOUTJake Kalish, 7/2/2018 vs. Nashville [G1] THREW A 5-INNING COMPLETE GAME SHUTOUTAnthony Lerew, 8/31/2010 vs. Round Rock
TURNED 6 DOUBLE PLAYS IN ONE GAME 8/25/08 vs. New Orleans TURNED 5 DOUBLE PLAYS IN ONE GAME 4/1/2023 @ Indianapolis TURNED 4 DOUBLE PLAYS IN ONE GAME 5/9/2023 @ Scranton.Wilkes-Barre TURNED 3 + DOUBLE PLAYS IN ONE GAME 5/26/2023 @ Scranton.Wilkes-Barre TURNED 3 + DOUBLE PLAYS IN ONE GAME 5/26/2023 @ Scranton.Wilkes-Barre 5/26/2023 @ St. Paul (3) 5/26/2023 @ St. Paul (3) TURNED A TRIPLE PLAY 5/3/1992 @ Denver, 1st Inning (3-2 win) HIT INTO A TRIPLE PLAY 4/1/2015 vs. New Orleans, Cheslor Cuthbert, 1st Inning (5-3 loss) S-34.65.3 [Eielders: Derek District to 1 utils must to Scott Stremore to Minuel Rajas to Beart for Baurt to Scott Stremore to Minuel Rajas to Beart for Baurt to Scott Stremore to Minuel Rajas to Beart for Baurt to Scott Stremore to Minuel Rajas to Beart for Baurt to Scott Stremore to Minuel Rajas to Beart for Baurt to Scott Stremore to Minuel Rajas to Beart for Baurt to Scott Stremore to Minuel Rajas to Beart for Baurt to Scott Stremore to Minuel Rajas to Beart for Baurt to Scott Stremore to Minuel Rajas to Beart for Baurt to Scott Stremore to Minuel Rajas to Beart for Baurt to Scott Stremore to Minuel Rajas to Beart for Baurt to Scott Stremore to Minuel Rajas to Beart for Baurt to Scott Stremore to Minuel Rajas to Baurt Baure Stremore to Minuel Rajas to Baurt Baure Stremore to Minuel Rajas to Baurt Baure Stremore to Minuel Rajas to Baure Stremore St	THREW A 9-INNING COMPLETE GAME Arnaldo Hernandez, 8/15/2018 vs. Oklahoma City THREW AN 8-INNING COMPLETE GAME John Lannan, 6/16/2016 @ Oklahoma City THREW A 7-INNING COMPLETE GAME Austin Cox, 8/28/2022 vs. Scranton/WB [G1] THREW A 6-INNING COMPLETE GAME Matt Wright, 8/8/2008 @ Nashville [G2] THREW A 5-INNING COMPLETE GAME Trevor Oaks, 8/6/2018 vs. Salt Lake
	STRUCK OUT 12 IN A GAMEJakob Junis, 5/26/2017 @ Nashville STRUCK OUT 11 IN A GAMEJohn Lamb, 7/9/2014 vs. Iowa STRUCK OUT 10 IN A GAMEJackson Kowar, 7/3/2021 @ St. Paul
COMMITTED 6 ERRORS	WALKED 7 IN A GAME Josh Staumont, 5/2/2021 @ St. radi WALKED 6 IN A GAME Josh Staumont, 5/2/2017 @ Nashville WALKED 6 IN A GAME Drew Parrish, 6/22/2022 vs. Columbus WALKED 5 IN A GAME
EVERY STORM CHASER IN THE STARTING LINEUP HAD A HIT5/17/2023 vs. Toledo EVERY STORM CHASER IN THE STARTING LINEUP SCORED A RUN4/1/2023 vs. Indianapolis EVERY STORM CHASER IN THE STARTING LINEUP HAD A HIT AND SCORED A RUN LINEUP BATTED AROUND TWICE IN ONE GAME	ALLOWED 5 HOME RUNS IN A GAME
WON ON THE LAST AT-BAT OF THE GAME (WALK-OFF WIN)	ALLOWED 2 HOME RUNS IN A GAME Joint and Health and Heal
WON BOTH GAMES OF A DOUBLEHEADER	THREW 120+ PITCHES IN A GAME Brett Tomko, 5/8/2014 @ Round Rock (127) THREW 115+ PITCHES IN A GAME Luke Farrell, 6/8/2017 vs. Nashville (116) THREW 110+ PITCHES IN A GAME Christian Binford, 9/3/2017 vs. lova (110) THREW 100+ PITCHES IN A GAME Jonathan Heasley, 4/25/2023 @ Nashville (104) THREW 100+ PITCHES IN A GAME Austin Cox, 4/27/2023 @ Nashville (104) THREW 90+ PITCHES IN A GAME Max Castillo, 5/2/2023 ws. Louisville (99)
SHUT OUT IN BOTH GAMES OF A DOUBLEHEADER	THREW 90+ PITCHES IN A GAME

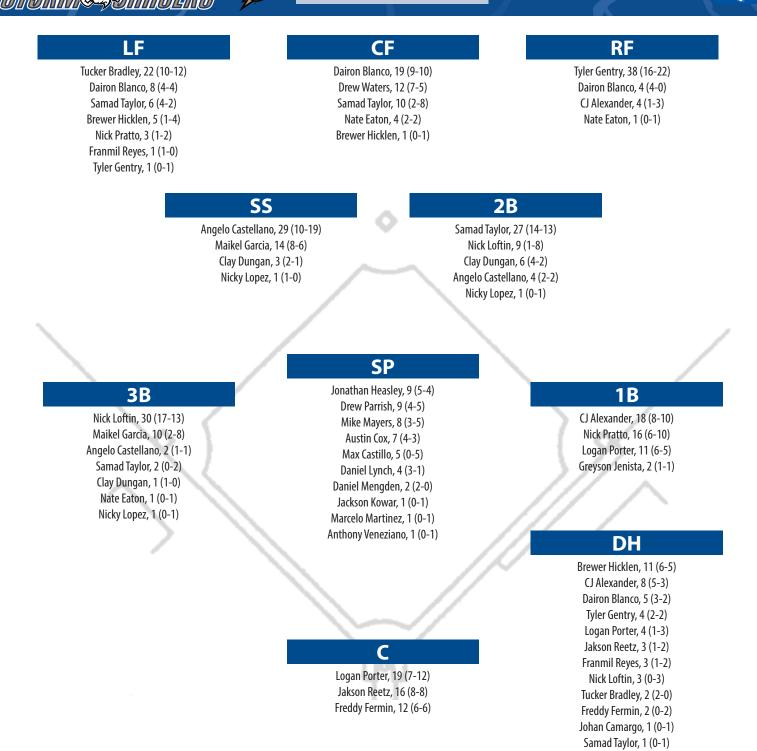
(15)

GAME-BY-GAME RESULTS

GM #	MARCH	Opponent	SCORE	RECORD	STANDINGS	WIN	Loss	Save	Темр.	1 st Р ітсн	Тіме	Атт.	Номе Атт.	ST R	ORM C	HASER	S LO	R	OPPON H	NENT E LO
1.	3/31	@ Indianapolis	W, 8-6	1-0	™1st +0.5	C. Snider (1-0)	Y. De Los Santos (0-1)		66°	7:05 PM	2:54	8,095		ST		HASER	_		OPPON	
GM #	APRIL 4/1	OPPONENT @ Indianapolis	Score W, 12-1	RECORD 2 - 0	STANDINGS ^T 1st +1.0	WIN D. Parrish (1-0)	Loss C. Smith (0-1)	Save -	Темр. 42°	1st Рітсн 1:37 РМ	TIME 2:26	Атт. 4,012	Номе Атт.	R 12	H 16	0	L0 11	R 1	H 5	E L0 2 3
3. 4.	4/2 4/4	@ Indianapolis TOLEDO	W, 8-3 L, 9-2	3 - 0 3 - 1	^T1st +1.0 2nd -0.5	J. Kowar (1-0) B. White (1-0)	D. Zamora (0-1) M. Castillo (0-1)	-	49° 55°	1:36 PM 6:42 PM	2:53 2:27	4,240 3,200	3,200	8 2	12 6	0 0	9 6	3 9	11 12	2 10 0 5
5.	4/5	TOLEDO	L, 7-6	3 - 2	¹ 2nd -1.0	T. Holton (1-0)	R. Weiss (0-1)	M. Díaz (2)	35°	12:07 PM	2:40	1,405	4,605	6	8	2	6	7	12	19
6. 7.	4/6 4/7	TOLEDO TOLEDO	L, 8-5 W, 9-4	3 - 3 4 - 3	[™] 3rd -2.0 ™ 2nd -1.0	J. Fry (1-0) J. Heasley (1-0)	J. Kowar (1-1) R. Olson (0-2)	M. Del Pozo (1)	45° 70 °	12:06 PM 6:35 PM	2:48 2:35	1,607 1,968	6,212 8,180	5 9	7 12	1 0	4 6	8 4	10 9	29 011
8.	4/8	TOLEDO	W, 13-8	5-3	¹ 2nd -0.5	M. Martinez (1-0)	M. Lorenzen (0-1)		71°	2:05 PM	2:49	2,070	10,250	13	12	3	4	8	13	0 12
9.	4/9	TOLEDO	L, 8-2	5-4	¹ 2nd -1.5	T. Holton (2-0)	M. Castillo (0-2)	- M. Dodríguez (1)	73°	2:11 PM	2:57	2,119	12,369	2	6		12	8	13	0 11
10. 11.	4/11 4/12	@ lowa @ lowa	L, 9-6 W, 10-6	5 - 5 6 - 5	¹ 5th -2.5 1 5th -1.5	R. Elías (1-0) J. Kowar (2-0)	M. Mayers (0-1) R. Thompson (0-1)	M. Rodríguez (1) -	79° 77 °	6:38 PM 12:09 PM	2:34 2:26	3,557 4,085		6 10	10 12	0 0	6 5	9 6	7 8	1 6 0 4
12.	4/13	@ lowa	L, 14-1	6 - 6	™6th -2.5	N. Neidert (1-1)	J. Heasley (1-1)	-	81°	6:38 PM	2:18	3,647		1	6	1	4	14	15	0 8
13.	4/14 4/15	@ lowa @ lowa	W, 11-8 PPD/Rain (1	7 - 6 To be made up	¹ 6th -2.0	C. Snider (2-0)	M. Rodríguez (1-1)	N. Wittgren (1)	79 °	7:09 PM	3:16	6,257		11	11	2	10	8	11	3 10
14.	4/16 G1	@ lowa	Cancelled/Si	now .	<i>April 10)</i>															
15.	4/16 G2	@ lowa	Cancelled/Si		IC41 2.0	T Time (2, 0)	L ((auras (2, 2))	V D(as (1)	709	(-20 DM	2.24	1 700	14.072	1	7	1				0 0
14. 15.	4/18 4/19	GWINNETT GWINNETT	L, 4-1 L, 6-2	7 - 7 7 - 8	[™] 5th -3.0 [™] 5th -4.0	T. Tice (2-0) B. Burrows (1-0)	J. Kowar (2-2) J. Heasley (1-2)	Y. Ríos (1)	70° 70°	6:39 PM 12:05 PM	2:24 2:15	1,703 6,641	14,072 20,713	1	6	1 0	8 5	4 6	6 10	0 8 0 3
16.	4/20	GWINNETT	L, 9-3	7 - 9	™6th -4.5	B. Moran (1-0)	M. Castillo (0-3)	-	56°	6:37 PM	2:47	2,026	22,739	3	3	1	10	9	10	15
17. 18.	4/21 4/22	GWINNETT GWINNETT	L, 7-3 L, 5-2	7 - 10 7 - 11	7th -6.0 ™6th -7.0	A. Winans (1-2) D. Dodd (1-0)	E. Sisk (0-1) A. Núñez (0-1)	- Y. Ríos (2)	44° 42°	6:36 PM 2:06 PM	3:01 2:27	2,041 3,025	24,780 27,805	3 2	9 4	2 1	9 2	7 5	11 10	0 8 0 10
19.	4/23	GWINNETT	W, 5-3	8 - 11	¹ 6th -6.0	M. Mayers (1-1)	N. Kingham (0-3)	N. Wittgren (2)	49°	2:06 PM	2:23	2,046	29,851	5	12	3	6	3	8	0 9
20.	4/25	@ Nashville	L, 8-3	8 - 12	^T 6th -7.0	R. Gasser (1-0)	J. Heasley (1-3)	-	67°	6:39 PM	2:14	4,127		3 0	5	1	3	8	11	0 6
21. 22.	4/26 4/27	 @ Nashville @ Nashville 	L, 5-0 W, 2-1	8 - 13 9 - 13	¹ 7th -8.0 7th -7.0	C. Boushley (1-1) A. Cox (1-0)	M. Castillo (0-4) J. Junk (2-1)	- N. Wittgren (3)	68° 61 °	6:37 PM 7:19 PM	2:27 2:28 (:44)	5,455 3,507		2 0	4 8	0 0	5 7	5 1	11 6	1 8 1 8
23.	4/28	@ Nashville	L, 4-3	9 - 14	7th -7.0	J. Bukauskas (1-0)	J. Dye (0-1)	-	69°	6:37 PM	2:26	6,707		3	5	1	3	4	7	1 4
24. 25.	4/29 4/30	@ Nashville @ Nashville	L, 6-5 (10) W, 10-6	9 - 15 10 - 15	¹ 8th -8.0 7th -7.0	L. Erceg (3-0) A. Núñez (1-1)	E. Sisk (0-2) J. Bukauskas (1-1)		70° 61 °	6:39 PM	2:58 3:00 (1:03)	9,833 9,469		5 10	8 11	0 1	6 9	6 6	13 9	1 15 3 9
25.	-7/30						R, 99 BB, 38 SB // APRIL Pitch	ing Results: 9-15, 5.					R, 104 BB, 19					Ū		, ,
GM #	MAV		SCORE	RECORD	Craupunce	WIN	Loss	Save	True	1st P itch	Tuur	A++	Номе Атт.	ST R	ORM C	HASER	S LO	R	OPPON	E LO
26.	MAY 5/2	Opponent LOUISVILLE	L, 10-4	10 - 16	Standings T8th -8.0	A. Abbott (1-0)	M. Castillo (0-5)	JAVE -	Темр. 57°	12:06 PM	Тіме 2:57	Атт. 2,024	31,875	4	6		10	n 10	n 14	2 8
27.	5/3	LOUISVILLE	L, 7-4	10 - 17	10th -9.0	B. Lively (4-0)	M. Martinez (1-1)	-	60°	11:07 AM	2:20	3,364	35,239	4	10	1	5	7	11	0 7
28. 29.	5/4 5/5	LOUISVILLE LOUISVILLE	L, 12-10 W, 6-2	10 - 18 11 - 18	10th -9.0 10th -8.0	R. Wynne (1-1) M. Mayers (2-1)	D. Parrish (1-1) B. Williamson (1-4)	J. Kowar (1)	77° 63°	6:36 PM 6:36 PM	2:45 2:14	3,333 5,735	38,572 44,307	10 6	11 5	1 0	9 3	12 2	13 7	4 4 1 7
30.	5/6	LOUISVILLE	W, 11-9	12 - 18	8th -7.5	E. Sisk (1-2)	J. Kuhnel (0-1)	J. Cuas (1)	78°	6:37 PM	2:57	3,872	48,179	11	12	ŏ	8	9	13	1 6
31. 32.	5/7		L, 4-3	12 - 19	9th -7.0 9th -8.0	Z. Brown (1-1)	B. Kriske (0-1)	A. Busenitz (3)	82° 68°	2:07 PM 6:06 PM	2:46 2:20	2,469	50,648	3	8	0	7 2	4 14	6 18	0 8 1 7
33.	5/9 5/10	@ Scranton/WB @ Scranton/WB	L, 14-2 L, 4-3	12 - 20 12 - 21	9th -8.0 10th -8.5	M. Spence (3-2) A. McGarity (3-0)	D. Parrish (1-2) D. Coleman (0-1)	-	60°	11:05 AM	2:20	3,053 5,829		3	4 5	0	2 9	4	4	1 6
34.	5/11	@ Scranton/WB	W, 4-3 (11)	13 - 21	9th -8.5	A. Núñez (2-1)	D. Snelten (0-2)	-	76°	6:37 PM	3:02	3,691		4	4	0	6	3	8	2 10
35. 36.	5/12 5/13	@ Scranton/WB @ Scranton/WB	W, 3-2 L, 8-6	14 - 21 14 - 22	9th -8.5 10th -9.0	D. Lynch (1-0) A. McGarity (4-0)	R. Vásquez (0-5) B. Kriske (0-2)	N. Wittgren (4)	79° 76°	6:35 PM 4:05 PM	2:22 2:32	4,142 5,027		3 6	8 14	0 0	5 6	2 8	4 10	1 6 0 5
37.	5/14	@ Scranton/WB	W, 6-3	15 - 22	9th -8.0	J. Dipoto (1-0)	D. Snelten (0-3)	N. Wittgren (5)	75°	1:06 PM	3:02	3,058		6	7	0	6	3	9	1 11
38.	5/16	TOLEDO TOLEDO	L, 9-2	15 - 23	10th -8.0 10th -7.5	H. Hembree (4-1)	J. Heasley (1-4)	-	77° 83°	6:36 PM	2:45	2,001	52,649	2	9		15 8	9	12 14	0 6 2 3
39. 40.	5/17 5/18	TOLEDO	W, 16-8 W, 9-0	16 - 23 17 - 23	10th -7.5	W. Pennington (1-0) A. Cox (2-0)	Z. Logue (1-3) B. Hanifee (0-3)	-	ەم 78°	6:37 PM 6:37 PM	2:54 2:31	2,218 3,529	54,867 58,396	16 9	18 14	0 0	о 8	8 0	3	23 06
41.	5/19	TOLEDO	W, 9-1	18 - 23	10th -6.0	A. Núñez (3-1)	A. Bergner (1-1)	-	66 °	6:36 PM	2:41	5,058	63,454	9	12	1	9	1	6	1 8
42. 43.	5/20 5/21	TOLEDO TOLEDO	L, 4-1 W, 8-4	18 - 24 19 - 24	10th -7.5 10th -6.5	R. Olson (2-3) N. Wittgren (1-0)	J. McArthur (0–1) S. Elledge (0-1)	M. Díaz (7)	75° 81 °	6:38 PM 5:07 PM	2:47 2:50	6,882 3,995	70,336 74,331	1 8	2 12	0 0	8 9	4 4	5 15	1 8 2 11
44.	5/23	@ St. Paul	W, 6-1	20 - 24	10th -6.5	D. Lynch (2-0)	S. Woods Richardson (0-5)	-	76°	11:09 AM	2:24	7,436	.,	6	10		10	1	6	0 7
45. 46.	5/24 5/25	@ St. Paul @ St. Paul	L, 6-5 L, 8-6	20 - 25 20 - 26	10th -6.5 10th -7.5	0. Ortega (2-0) R. Henriquez (1-0)	B. Kriske (0-3) A. Núñez (3-2)	- P. Murphy (2)	68° 74°	7:08 PM 7:09 PM	3:00 2:50	4,222 7,218		5 6	11 10		12 12	6 8	9 10	2 9 2 6
40. 47.	5/25 5/26	@ St. Paul	W, 6-4	20 - 20 21 - 26	9th -6.5	D. Parrish (2-2)	C. Sadzeck (1-3)	D. Coleman (1)	74 77°	7:09 PM	2:50 2:59	6,080		6	8	1	8	° 4	8	1 9
48.	5/27	@ St. Paul																		
49. 50.	5/28 5/30	@ St. Paul MEMPHIS																		
51.	5/31	MEMPHIS													_					
							MAY Hitting Results: // N	MAY Pitching Result	s:					CT	ORMC	HASER	s I		OPPON	JENT
GM #	JUNE	OPPONENT	SCORE	RECORD	STANDINGS	WIN	Loss	Save	TEMP.	1st Pitch	Тіме	Att.	Номе Атт.	-	H				H	E LO
52. 53.	6/1 6/2	MEMPHIS MEMPHIS																		
54.	6/3	MEMPHIS																		
55.	6/4	MEMPHIS																		
56. 57.	6/6 6/7	@ Indianapolis @ Indianapolis																		
58.	6/8	@ Indianapolis																		
59. 60.	6/9 6/10	@ Indianapolis @ Indianapolis																		
60. 61.	6/10 6/11	@ Indianapolis @ Indianapolis																		
62.	6/13	COLUMBUS																		
63. 64.	6/14 6/15	COLUMBUS COLUMBUS																		
65.	6/16	COLUMBUS																		
66.	6/17	COLUMBUS																		
67. 68.	6/18 6/20	COLUMBUS @ Rochester																		
69.	6/21	@ Rochester																		
70. 71.	6/22 6/23	@ Rochester @ Rochester																		
72.	6/24	@ Rochester																		
73.	6/25	@ Rochester				46	「HALF Hitting Results: . // `	1ST HALF Ditching	oculter											
						13	main meeting results. //	Ter nati Pitting P	iesuns:											

GAME-BY-GAME RESULTS

													STORM CHASERS	OPPONENT
GM #	JUNE	OPPONENT	SCORE	RECORD	STANDINGS	WIN	Loss	SAVE	TEMP.	1st Pitch	Тіме	тт. Номе		
75 76	6/28 6/29	IOWA IOWA												
77	6/30	IOWA												
						JUN	E Hitting Results: TBD// JU	JNE Pitching Resu	Its: TBD				STORM CHASERS	OPPONENT
GM #	JULY	OPPONENT	SCORE	RECORD	STANDINGS	WIN	Loss	SAVE	TEMP.	1 эт Рітсн	Тіме /	тт. Номе		
78 79	7/1 7/2	IOWA IOWA												
80	7/3	IOWA												
81	7/4	@ Gwinnett												
82 83	7/5 7/6	@ Gwinnett @ Gwinnett												
84	7/7	@ Gwinnett												
85 86	7/8 7/9	@ Gwinnett @ Gwinnett												
87	7/14	INDIANAPOLIS												
88	7/15	INDIANAPOLIS												
89 90	7/16 7/18	INDIANAPOLIS ST. PAUL												
91	7/19	ST. PAUL												
92 93	7/20 7/21	ST. PAUL ST. PAUL												
94	7/22	ST. PAUL												
95 96	7/23 7/25	ST. PAUL @ Columbus												
97	7/26	@ Columbus												
98 99	7/27 7/28	@ Columbus @ Columbus												
100	7/29	@ Columbus												
102	7/30	@ Columbus					Y Hitting Results: TBD // JU	IIV Ditching Pocu						
													STORM CHASERS	OPPONENT
	AUGUST 8/1	OPPONENT	SCORE	RECORD	STANDINGS	Win	Loss	SAVE	TEMP.	1st Pitch	Тіме	тт. Номе	ATT. R H E LO	R H E LO
101 102	8/1 8/2	@ Louisville @ Louisville												
103	8/3	@ Louisville												
104 105	8/4 8/5	@ Louisville @ Louisville												
106	8/6	@ Louisville												
107 108	8/8 8/9	IOWA IOWA												
109	8/10	IOWA												
110 111	8/11 8/12	IOWA IOWA												
112	8/12	IOWA												
113	8/15	@ Toledo												
114 115	8/16 8/17	@ Toledo @ Toledo												
116	8/18	@ Toledo												
117 118	8/19 8/20	@ Toledo @ Toledo												
119	8/22	ST. PAUL												
120 121	8/23 8/24	ST. PAUL ST. PAUL												
121	8/25	ST. PAUL												
123	8/26	ST. PAUL												
124 125	8/27 8/29	ST. PAUL LOUISVILLE												
126	8/30	LOUISVILLE												
127	8/31	LOUISVILLE				AUGUS	T Hitting Results: TBD // A	UGUST Pitching R	esults: TBD					
CN # C	DTEMPER	0	Sur-	Derver	STANDINGS					1 on Duran	Turr		STORM CHASERS	OPPONENT
GM # S 128	9/1	OPPONENT LOUISVILLE	SCORE	RECORD	STANDINGS	Win	Loss	Save	TEMP.	1st Pitch	Тіме	тт. Номе.	Атт. R H E LO	R H E LO
129	9/2	LOUISVILLE												
130 131	9/3 9/5	LOUISVILLE @ lowa												
132	9/6	@ lowa												
133 134	9/7 9/8	@ lowa @ lowa												
135	9/9	@ lowa												
136 137	9/10 9/12	@ lowa INDIANAPOLIS												
137	9/12 9/13	INDIANAPOLIS												
139	9/14	INDIANAPOLIS												
140 141	9/15 9/16	INDIANAPOLIS INDIANAPOLIS												
142	9/17	INDIANAPOLIS												
143 144	9/19 9/20	@ Columbus @ Columbus												
145	9/21	@ Columbus												
146 147	9/22 9/23	@ Columbus @ Columbus												
147	9/23 9/24	@ Columbus @ Columbus												
						SEPTEMBEI	R Hitting Results: TBD // S F Hitting Results: TBD // 2	EPTEMBER Pitchin	g Results: TBD)				
						2ND HAL	CONTRACTOR SERVICES	NULTRALE PERCHING	DESCRIPTION AND A DESCRIPTION OF A DESCR					



STARTER SUMMARY

1	2	3	4	5	6	7	8	9
Samad Taylor, 34 (13-21) Drew Waters, 12 (7-5) Dairon Blanco, 1 (1-0)	Maikel Garcia, 24 (10-14) Samad Taylor, 9 (6-3) Nick Loftin, 7 (3-4) Nate Eaton, 3 (1-2) Nicky Lopez, 3 (1-2) CJ Alexander, 1 (0-1)	Tyler Gentry, 34 (13-21) Nick Loftin, 5 (3-2) Nick Pratto, 4 (3-1) Samad Taylor, 3 (1-2) Nate Eaton, 1 (0-1)	Logan Porter, 14 (5-9) Nick Pratto, 14 (5-9) Tyler Gentry, 9 (5-4) CJ Alexander, 4 (3-1) Franmil Reyes, 4 (2-2) Freddy Fermin, 1 (1-0) Nick Loftin, 1 (0-1)	Nick Loftin, 25 (9-16) CJ Alexander, 6 (5-1) Logan Porter, 6 (3-3) Brewer Hicklen, 3 (2-1) Jakson Reetz, 2 (2-0) Johan Camargo, 1 (0-1) Nate Eaton, 1 (0-1) Freddy Fermin, 1 (0-1) Greyson Jenista, 1 (0-1) Nick Pratto, 1 (0-1)	CJ Alexander, 14 (5-9) Logan Porter, 10 (3-7) Jakson Reetz, 7 (2-5) Brewer Hicklen, 5 (3-2) Nick Loftin, 4 (2-2) Freddy Fermin, 2 (2-0) Dairon Blanco, 2 (1-1) Tucker Bradley, 1 (1-0) Nate Eaton, 1 (1-0) Greyson Jenista, 1 (1-0)	Dairon Blanco, 16 (9-7) Freddy Fermin, 10 (3-7) Jakson Reetz, 7 (4-3) Brewer Hicklen, 6 (0-6) Logan Porter, 4 (2-2) CJ Alexander, 2 (1-1) Tucker Bradley, 1 (1-0) Nate Eaton, 1 (1-0)	Dairon Blanco, 16 (8-8) Tucker Bradley, 11 (5-6) Clay Dungan, 7 (5-2) Brewer Hicklen, 4 (2-2) Jakson Reetz, 3 (1-2) CJ Alexander, 3 (0-3) Angelo Castellano, 3 (0-3)	Angelo Castellano, 32 (13-19) Tucker Bradley, 10 (4-6) Clay Dungan, 3 (2-1) Dairon Blanco, 2 (2-0)

STARTER SUMMARY

STORM CHASERS @ SAINTS | MAY 27, 2023 AT

					Ρ	DSI	τις	DN					E	BAT	TIN	١G	OR	DE	R		# OF LI	NEUP CC	OMBOS
PLAYER	GS	С	1B	2B	3B	SS	LF	CF	RF	OF	DH	1sт	2 _{ND}	3RD	4тн	5тн	бтн	7тн	8тн	9 тн		47 Games	
Samad Taylor	46			27	2		6	10		16	1	34	9	3							46 Unique l	ineup Combin	ations Used
Tyler Gentry	43						1		38	39	4			34	9						Most	JSED LINE	ID (2 V)
Nick Loftin	42			9	30						3		7	5	1	25	4						
Dairon Blanco	36						8	19	4	31	5	1					2	16	15	2	PLAYE		Pos.
Logan Porter	35	19	12								4				15	6	10	4			1. Samad	Taylor	2B
Angelo Castellano	35			4	2	29													3	32	2. Maikel	Garcia	SS
CJ Alexander	30		18						4	4	8		1		4	6	14	2	3		3. Nick Pr	atto	1B
Maikel Garcia	24				10	14							24								4. Tyler G	entry	RF
Tucker Bradley	24						22			22	2						1	1	12	10	5. Nick Lo	ftin	3B
Jakson Reetz	19	16									3					2	7	7	3		6. CJ Alex		DH
Nick Pratto	18		15				3			3				4	13	1					7. Freddy		
Brewer Hicklen	18						6	1		7	11					3	5	6	4				(
Freddy Fermin	14	12									2				1	1	2	10			8. Dairon		CF
Drew Waters	12							12		12		12									9. Tucker	Bradley	LF
Clay Dungan	10			6	1	3													7	3			
Nate Eaton	7				1			5	1	6			3	1		1	1	1					
Franmil Reyes	4						1			1	3				4								
Nicky Lopez	3			1	1	1							3										
Greyson Jenista	2		2													1	1						
Johan Camargo	1										1					1							

		S	ΓOF	RM	Сн	AS	ERS	5 P (OSI	τιο	n P	RO	DU	сті	ON				Sī	OR	M	Сн	AS
	AVG	AB	Н	TB	2B	3B	HR	RBI	BB	SO	OBP	SLG	OPS	SAC	SF	HBP	GIDP		AVG	AB	H	TB	2B
C	.279	172	48	88	13	0	9	27	23	51	.371	.512	.883	0	0	2	5	1st	.316	193	61	98	14
1B	.200	185	37	79	8	2	10	23	17	59	.266	.427	.693	0	4	1	4	2nd	.247	190	47	73	14
2B	.239	184	44	70	7	2	5	32	22	38	.325	.380	.705	0	3	3	3	3rd	.250	184	46	72	10
3B	.308	185	57	90	12	0	7	38	23	27	.382	.486	.868	0	3	1	9	4th	.231	186	43	80	8
SS	.242	165	40	66	11	0	5	31	25	41	.339	.400	.739	0	2	0	1	5th	.247	190	47	83	9
LF	.212	156	33	55	8	1	4	21	33	47	.367	.353	.720	0	1	6	5	6th	.296	179	53	106	17
CF	.337	178	60	96	15	3	5	18	25	41	.433	.539	.972	1	1	6	8	7th	.228	162	37	63	9
RF	.232	185	43	65	11	1	3	21	24	47	.332	.351	.683	0	3	5	4	8th	.273	143	39	58	10
DH	.282	174	49	89	13	0	9	30	23	51	.375	.511	.886	1	0	3	3	9th	.238	164	39	67	8

	St	OR	м	Сн	ASE	RS	B/	۱TT	NG	0	RDE	r F	RO	DU	СТ	ION	
	AVG	AB	н	TB	2B	3B	HR	RBI	BB	SO	OBP	SLG	OPS	SAC	SF	HBP	GIDP
1st	.316	193	61	98	14	4	5	29	28	39	.400	.508	.908	0	3	1	5
2nd	.247	190	47	73	14	0	4	35	28	46	.347	.384	.731	0	2	2	4
3rd	.250	184	46	72	10	2	4	30	27	44	.360	.391	.751	0	4	7	6
4th	.231	186	43	80	8	1	9	23	21	55	.305	.430	.735	0	5	1	7
5th	.247	190	47	83	9	0	9	28	13	47	.304	.437	.741	0	1	3	7
6th	.296	179	53	106	17	0	12	27	15	47	.360	.592	.952	0	0	3	4
7th	.228	162	37	63	9	1	5	25	25	42	.346	.389	.735	1	0	4	4
8th	.273	143	39	58	10	0	3	17	39	43	.444	.406	.850	1	1	6	2
9th	.238	164	39	67	8	1	6	29	19	43	.315	.409	.724	0	1	0	3

				OU	JTF	IELD A	SSIST LO	DG (13)		BY PLAYE	R	
# (DUTFIELDER	Pos.	GAME	INNING	BASE	PITCHER	BATTER	RUNNER OUT	PLAY		LF	1
1.	Fucker Bradley	LF	4/4 vs. Toledo	A 6	3rd	Brooks Kriske	Akil Baddoo	Akil Baddoo	Baddoo 3-RBI double, out at 3rd (7-6-5)	DALDON DI ANCO (A)		2
2.	Tyler Gentry	RF	4/14 @ lowa	▼ 5	Home	Andrés Núñez	Matt Mervis	Christopher Morel	Mervis double, Morel out at home (9-4-2)	DAIRON BLANCO (4)	CF	2
3.	Dairon Blanco	CF	4/19 vs. Gwinnett	▲ 3	2nd	Jonathan Heasley	Hendrik Clementina	Hendrik Clementina	Clementina RBI single, out at 2nd (8-4)		RF	1
4.	Samad Taylor	CF	4/26 @ Nashville	▼ 5	2nd	Max Castillo	Andruw Monasterio	Andruw Monasterio	Monasterio single, out at 2nd (8-5-3-5)	TUCKER BRADLEY (2)	LF	2
5.	Nate Eaton	CF	4/27 @ Nashville	▼1	Home	Austin Cox	Keston Hiura	Andruw Monasterio	Hiura single, Monasterio out at home (8-2)			<u>۲</u>
6.	Dairon Blanco	LF	4/28 @ Nashville	▼ 8	2nd	Jackson Kowar	Keston Hiura	Keston Hiura	Hiura 2-RBI single, out at 2nd (7-2-4)	NATE EATON (1)	CF	1
7.	Brewer Hicklen	LF	5/2 vs. Louisville	▲ 5	2nd	Max Castillo	Matt McLain	Matt McLain	McLain 2-RBI single, out at 2nd (7-5-4-3-5)	TYLER GENTRY (2)	RF	2
8.	Dairon Blanco	CF	5/5 vs. Louisville	4	Home	Mike Mayers	Nick Martini	Will Benson	Martini flies out to CF, Benson out at home (8-2)		15	1
9.	Franmil Reyes	RF	5/6 vs. Louisville	A 6	2nd	Collin Snider	Matt McLain	Matt McLain	McLain RBI double, out at 2nd (7-6-4-5)	BREWER HICKLEN (1)	LF	I
10.	Tyler Gentry	RF	5/11 @ Scranton/WB	▼9	Home	Nick Wittgren	Billy McKinney	Michael Hermosillo	McKinney RBI single, Hermosillo out at home (9-5-2)	FRANMIL REYES (1)	LF	1
11.	Drew Waters	CF	5/20 vs. Toledo	A 6	3rd	Walter Pennington		Jermaine Palacios	Meadows sacrifice fly DP, Palacios out at 3rd (8-6)	SAMAD TAYLOR (1)	CF	1
12.	Fucker Bradley	LF	5/25 @ St. Paul	▼ 5	2nd	Jackson Kowar	Chris Williams	Chris Williams	Williams RBI single, out at 2nd (7-5-3-4-3)		<u> </u>	
13.	Dairon Blanco	RF	5/26 @ St. Paul	▼ 3	2nd	Drew Parrish	Andrew Stevenson	Tony Wolters	Stevenson flies into a double play, Wolters out at 2nd (9-6)	DREW WATERS (1)	CF	1

GAME-BY-GAME STARTERS

DATE 3/31 4/1 4/2 4/4 4/4 4/6 4/7 4/8 4/9 4/11 4/12 4/13 4/13 4/14 4/15	OPPONENT Indianapolis Indian	RESULT W 8-6 W 12-1 L 7-6 L 7-6 V 9-4 W 13-8 L 9-6 L 10-6 L 11-8 W 11-8 W 11-8 W 11-8 W 11-8 W 11-8 W 11-8 W 11-8 W 11-8 W 10-6 L 14-1 W 11-8 W 10-6 W 10-6 W 10-6 W 10-6 W 10-6 W 10-6 W 10-6 W 10-6 W 10-7 W 10-6 W 10-7 W 1	SP Mike Mayers Austin Cox Jonathan Heasley Max Castillo Mike Mayers Jonathan Heasley Drew Parrish Max Castillo Mike Mayers Austin Cox Jonathan Heasley Drew Parrish	C Freddy Fermin Logan Porter Freddy Fermin Freddy Fermin Freddy Fermin Logan Porter Freddy Fermin Logan Porter Freddy Fermin Freddy Fermin Freddy Fermin	1B Nick Pratto Nick Pratto Nick Pratto Logan Porter J Alexander Ugan Porter Nick Pratto Nick Pratto Nick Pratto Nick Pratto Nick Aratto Nick Aratto	2B Samad Taylor Angelo Castellano Samad Taylor Samad Taylor Samad Taylor Samad Taylor Samad Taylor Samad Taylor Samad Taylor Samad Taylor Samad Taylor Angelo Castellano Angelo Castellano	3B Nick Loftin Nick Loftin Nick Loftin Nick Loftin Nick Loftin Makel Garcia Angelo Garcia Angelo Garcia Nick Loftin Nick Loftin Nick Loftin Nick Loftin Nick Loftin	SS Maikel Garcia Maikel Garcia Maikel Garcia Maikel Garcia Maikel Garcia Angelo Castellano Maikel Garcia Maikel Garcia Maikel Garcia Maikel Garcia Maikel Garcia	LF Jucker Bradley Dairon Blanco Jucker Bradley Tucker Bradley Jucker Bradley Jucker Bradley Jucker Bradley Jucker Bradley Jucker Bradley Jucker Bradley Jucker Bradley Jucker Blance	CF Dairon Blanco Samad Taylor Dairon Blanco Dairon Blanco Dairon Blanco Dairon Blanco Dairon Blanco Dairon Blanco Dairon Blanco Dairon Blanco Samad Iaylor Samad Iaylor	RF Lyler Gentry Uver Gentry Uver Gentry Uver Gentry Uver Gentry O Alexander Uver Gentry O Alexander Uver Gentry Uver Gentry Uver Gentry	DH C) Alexander Jakson Neetz C) Alexander C)
4/12 4/13 4/14 4/14 4/15 4/16 6/2 4/16 4/15 4/16 4/15 4/16 4/15 4/16 4/12 4/12 4/12 4/12 4/12 4/12 4/12 4/12	ê fowa Gwinnett Gwinnett Gwinnett Gwinnett Gwinnett Gwinnett Gwinnett Gwinnett @ Nastwile @ Nastwile @ Nastwile @ Nastwile OUISVILE IOUISVILE	Controlled Show Cancelled Show L 4-1 L 6-2 L 9-3 L 7-3 L 5-2 W 5-3 L 8-3 L 8-3 L 8-3 L 8-3 L 8-3 L 9-0 W, 2-1 L 4-3 L 6-2 (10)	Mike Mayers Jonathan Heasley Max Castillo Austin Cox Drew Parrish Mike Mayers Jonathan Heasley Max Castillo Austin Cox Mike Mayers Jonathan Heasley Max Castillo Marcio Martinez	Freddy Fermin Logan Porter Freddy Fermin Jakson Reetz Logan Porter Jakson Reetz Logan Porter Jakson Reetz Logan Porter Jakson Reetz Freddy Fermin Jakson Reetz Logan Porter	Logan Porter Nick Pratto Nick Pratto O Alexander Nick Pratto Nick Pratto O Alexander O Alexander O Alexander Logan Porter Logan Porter O Alexander	Nick Loftin Samad Taylor Nick Loftin Samad Taylor Nick Loftin Nick Loftin Nick Loftin Samad Taylor Samad Taylor Samad Taylor Samad Taylor Samad Taylor Samad Taylor Samad Taylor Samad Taylor	Maikel Garcia Nick Loftin Maikel Garcia Maikel Garcia Maikel Garcia Maikel Garcia Nick Loftin Maikel Garcia Maikel Garcia Nick Loftin Nate Eaton Nick Loftin	Angelo Castellano Angelo Castellano Angelo Castellano Angelo Castellano Angelo Castellano Angelo Castellano Angelo Castellano Maikel Garcia Angelo Castellano Maikel Garcia Angelo Castellano Maikel Garcia Angelo Castellano Maikel Garcia	Nick Pratto Jucker Bradley Dairon Blanco Tucker Bradley Nick Pratto Tucker Bradley Tucker Bradley Brewer Hicklen Nick Pratto Dairon Blanco Tucker Bradley Erewer Hicklen Jucker Bradley	Samad Taylor Dairon Blánco Samad Taylor Dairon Blánco Dairon Blánco Samad Taylor Nate Eaton Nate Eaton Nate Eaton Nate Eaton Dairon Blánco Dairon Blánco	CJ Alexander Tyler Gentry Tyler Gentry Tyler Gentry Tyler Gentry Tyler Gentry Dairon Blanco Tyler Gentry Nate Laton Tyler Gentry Uter Gentry Tyler Gentry	Tyler Gentry Jakson Reetz Logan Porter Clakesander Nick Loftin Clakesander Dairon Blanco Clakesander Tyler Gentry Brewer Hicklen Brewer Hicklen Nick Loftin Brewer Hicklen
5/4 5/5 5/7 5/9 5/10 5/12 5/13 5/14 5/14 5/16 5/18 5/20 5/20	LUDISVILLE © Scranton/WB © Scranton/WB © Scranton/WB © Scranton/WB © Scranton/WB © Scranton/WB TOLEDO TOLEDO TOLEDO TOLEDO TOLEDO	$ \begin{array}{c} w, 10-6\\ L, 10-4\\ L, 7-2 \\ L, 7-2 \\ W, 6-1-9\\ W, 6-1-9\\ W, 4-3\\ W, 5-2\\ W, 16-8\\ W, 9-0\\ W, 9-0\\ W, 9-0\\ W, 9-0\\ L, 4-1\\ W, 8-4\\ \end{array} $	Drew Parish Mike Mayers Daniel Meridden Daniel Lynch Drew Parish Mike Mayers Jonathan Heasley Daniel Lynch Austin Cox Drew Parish Jonathan Heasley Daniel Lynch Austin Cox Drew Parish Jonathan Heasley	Loĝan Porter Jakson Reetz Logan Porter Jakson Reetz Jakson Reetz	C Alexander Logan Porter C Alexander Logan Porter C Alexander C Al	Samad Taylor Samad Taylor Samad Taylor Samad Taylor Samad Taylor Clay Dungan Samad Taylor Samad Taylor Samad Taylor Samad Taylor Nicky Lopez Clay Dungan Samad Taylor Clay Dungan Clay Dungan Samad Taylor Clay Dungan Samad Taylor	Nick Loftin Nick Loftin	Angelo Castellano Clay Dungan Angelo Castellano Cay Dungan Angelo Castellano Cay Dungan Angelo Castellano Angelo Castellano Angelo Castellano Clay Dungan Angelo Castellano Micky Lopez Angelo Castellano Micky Lopez Angelo Castellano Angelo Castellano Angelo Castellano Angelo Castellano	Tucker Bradleý Brewer Hicklen Franmi Reyes Brewer Hicklen Tucker Bradley Brewer Hicklen Tucker Bradley Dairon Blanco Brewer Hicklen Tucker Bradley Samad Taylor Samad Taylor Samad Taylor Samad Taylor Samad Taylor Jander Jaylor	Brewer Hicklen Dairon Blanco Dairon Blanco Drew Waters Daron Blanco Drew Waters Drew Waters	Tyler Gentrý Tyler Gentry Uver Gentry Uver Gentry Uver Gentry Dairon Blanco Tyler Gentry Uver Gentry	Franmil Reyes Franmil Reyes Jucker Bradley Franmil Reyes Brewer Hicklen Samad Jaylor Brewer Hicklen Johan Camargo Dairon Blanco Brewer Hicklen Dairon Blanco Brewer Hicklen Dairon Blanco Nick Loftin Brewer Hicklen
5/23 5/24 5/26 5/26 5/28 5/30 5/31 6/1 6/2 6/3 6/4 6/6 6/7 6/8	© 31. Faul © 51. Faul © 51. Faul © 51. Faul © 51. Faul © 51. Faul © 51. Faul MEMPHIS MEMPHIS MEMPHIS MEMPHIS MEMPHIS @ Indianapolis @ Indianapolis	₩6-1 -6-5 -8-6 ₩,6-4	Daniel Lynch Anthony Veneziano Austin Cox Drew Parrish	Logan Porter Jakson Reetz Logan Porter Jakson Reetz	Gregison Jenista Logan Porter Gregison Jenista Logan Porter	Clay Dundan Wick Loftin Nick Loftin Clay Dungan	Nick Loftin Samad Taylor Nick Loftin	Angelo Castellano Angelo Castellano Angelo Castellano Angelo Castellano Angelo Castellano	Samad Taylor Dairon Blaco Tucker Bradley Samad Taylor	Drew Waters Drew Waters Dairon Blanco Nate Eaton	Tyler Gentrý Tyler Gentry Tyler Gentry Dáron Blanco	Dairon Blanco Brewer Hicklen Brewer Hicklen Brewer Hicklen
6/9 6/10 6/13 6/14 6/15 6/16 6/16 6/17 6/18 6/20 6/21 6/22 6/23 6/25 6/28	Indianapolis Indianapolis Indianapolis Indianapolis CULVMBUS GOAchester Rochester Rochester Rochester Rochester Rochester Rochester Mochester Thyva											
6/10 6/11 6/14 6/14 6/14 6/16 6/16 6/18 6/20 6/21 6/22 6/23 6/23 6/23 6/23 6/23 6/23 6/23	OWA OWA OWA OWA OWA OWA OWA @ winnett @ winnett @ winnett @ winnett @ winnett @ winnett WolANAPOLIS ST PAUL ST PAUL ST PAUL ST PAUL ST PAUL ST PAUL											
7/23	Columbus Columbus Columbus Columbus Columbus Columbus Columbus Columbus Columbus Louisville Louisville Louisville Louisville											
1/25 7/27 7/28 7/29 7/29 8/2 8/2 8/2 8/2 8/2 8/2 8/2 8/2 8/2 8/2	@ Louisville @ Louisville 10WA 10WA 10WA 10WA 10WA 10WA 10WA 10WA											
8/23 8/25 8/26 8/26 8/27 8/29 8/30 8/31 9/1 9/2 9/3 9/2 9/3 9/5 9/6 9/7 9/7 9/8	© lowa @ lowa @ lowa @ lowa @ lowa @ lowa											
9/9 9/10 9/12 9/13 9/14 9/15 9/16 9/17 9/19 9/20 9/20 9/20 9/21 9/22 9/23 9/24	@ lowa lowa NDIANAPOLIS INDIANAPOLIS INDIANAPOLIS INDIANAPOLIS INDIANAPOLIS INDIANAPOLIS @ Columbus @ Columbus @ Columbus @ Columbus @ Columbus @ Columbus @ Columbus											

GAME-BY-GAME STARTERS

MEMPHIS @ Indianapolis @ Indianapolis @ Indianapolis @ Indianapolis @ Indianapolis @ Indianapolis COLUMBUS COLUMBUS COLUMBUS COLUMBUS @ Rochester @ R


IOWA IOWA IOWA IOWA IOWA IOWA

Gwinnett Gwinnett Gwinnett Gwinnett Gwinnett Gwinnett MDIANAPOLI MDIANAPOLI MDIANAPOLI MDIANAPOLI ST FAUL ST FAUL ST FAUL ST FAUL ST FAUL Golumbus Golumbus Columbus
© Louisville @ Louisville OWA IOWA IOWA IOWA IOWA 00WA 00W

@ lowa @ lowa @ lowa

iowa
 iowa
 iowa
 iowa
 inDiANAPOLI
 iNDIANAPOLI
 iNDIANAPOLI
 iNDIANAPOLI
 iNDIANAPOLI
 iNDIANAPOLI
 Columbus
 Columbus
 Columbus
 Columbus
 Columbus
 Columbus
 Columbus

(21)



GAME-BY-GAME PITCHING

DATE	OPPONENT	RESULT	IP	Н	R	ER	BB	SO	2B	3B	HR	TB	AVG	WHIP	WP	BK	HB	GIDP	IBB	TBF	SV	SVO	ERA (SEASON)
3/31	@ Indianapolis	W, 8-6	9.0	11	6	6	2	7	4	0	1	18	(.297)	(1.44)	0	1	1	1	0	40	1	1	6.00
4/1	@ Indianapolis	W, 12-1	9.0	5	1	1	2	8	1	0	0	6	(.185)	(0.78)	0	0	2	5	0	31	0	0	3.50
4/2 4/4	@ Indianapolis TOLEDO	W, 8-3 L, 9-2	9.0 9.0	11 12	3	3	5	10 8	6	1 0	1 3	17 27	(.314) (.324)	(1.78) (1.78)	0	0	0	3	0	40 41	0	0	3.33 4.75
4/5	TOLEDO	L, 7-6	9.0	12	7	6	5	10	3	0	1	18	(.316)	(1.89)	1	0	0	2	0	43	0	1	5.00
4/6	TOLEDO	L, 8-5	9.0	10	8	8	8	12	3	0	3	22	(.286)	(2.00)	0	0	0	1	0	44	0	0	5.50
4/7	TOLEDO	W, 9-4	9.0	9	4	4	5	8	0	2	1	16	(.250)	(1.56)	1	0	1	0	0	42	0	0	5.29
4/8	TOLEDO	W, 13-8	9.0	13	8	7	4	8	2	0	0	15	(.317)	(1.89)	0	1	2	1	0	47	0	0	5.50
4/9 4/11	TOLEDO @ lowa	L, 8-2 L, 9-6	9.0 8.0	13	8	6 9	4	10 10	2	0	3	24 16	(.317)	(1.89) (1.75)	0	0	1	1 0	0	46 39	0	0	5.56 5.97
4/12	@ lowa	Ľ,)=0 W, 10-6	9.0	8	6	6	2	10	2	1	2	18	(.225)	(1.11)	0	0	1	1	0	37	0	0	5.97
4/13	@ lowa	L, 14-1	8.0	15	14	12	4	8	7	0	2	28	(.375)	(2.38)	0	0	2	0	0	46	0	0	6.54
4/14	@ lowa	W, 11-8	9.0	11	8	7	4	14	2	0	2	19	(.297)	(1.67)	1	0	2	0	1	45	1	1	6.57
4/15	@ lowa	PPD/Rain																					
4/16 G1 4/16 G2	@lowa @lowa	Cancelled/Sno Cancelled/Sno																					
4/18	GWINNETT	L, 4-1	9.0	6	4	4	6	3	0	1	0	8	(.207)	(1.33)	2	0	0	0	0	39	0	0	6.39
4/19	GWINNETT	L, 6-2	9.0	10	6	6	1	9	3	0	2	19	(.286)	(1.22)	0	0	0	1	0	36	0	0	6.36
4/20	GWINNETT	L, 9-3	9.0	10	9	6	5	7	1	1	1	16	(.286)	(1.67)	2	0	0	1	0	41	0	0	6.34
4/21 4/22	GWINNETT	L, 7-3 L, 5-2	9.0 9.0	11	7 5	4	4 5	8 5	4	0 0	1	18 14	(.297)	(1.67)	4	1 0	0	2	0	42 42	0 0	0 0	6.20 6.08
4/22	GWINNETT	L, 5-2 W, 5-3	9.0	10 8	3	3	3	7	2	0	0	14	(.294)	(1.67) (1.22)	2	0	2	1	0	42 39	1	1	5.91
4/25	@ Nashville	L, 8-3	8.0	11	8	8	3	5	2	1	2	21	(.333)	(1.75)	0	0	0	0	0	38	0	0	6.05
4/26	@ Nashville	L, 5-0	8.0	11	5	5	3	5	3	0	1	17	(.333)	(1.75)	0	0	0	0	0	37	0	0	6.03
4/27	@ Nashville	W, 2-1	9.0	6	1	1	5	10	1	0	0	7	(.200)	(1.22)	0	0	1	1	0	36	1	1	5.80
4/28 4/29	@ Nashville @ Nashville	L, 4-3 L, 6-5 (10)	8.2 9.1	7 13	4 6	3 5	4 6	7	1	0 0	0	8 18	(.233) (.325)	(1.27) (2.04)	0	0	0	3 0	0	34 48	0 0	1	5.68 5.65
4/29	@ Nashville	U, 0-5 (10) W, 10-6	9.1	9	6	6	5	9	1	0	1	18	(.325)	(2.04)	3	0	1	0	0	48	0	1	5.66
5/2	LOUISVILLE	L, 10-4	9.0	14	10	10	5	8	1	0	1	18	(.368)	(2.11)	3	0	0	0	0	45	0	0	5.83
5/3	LOUISVILLE	L, 7-4	9.0	11	7	6	4	10	0	0	3	20	(.306)	(1.67)	0	0	1	1	0	41	0	0	5.84
5/4	LOUISVILLE	L, 12-10	9.0	13	12	10	4	8	1	1	6	34	(.333)	(1.89)	0	0	0	1	0	43	0	0	5.99
5/5 5/6	LOUISVILLE	W, 6-2 W, 11-9	9.0 9.0	7 13	2 9	2 9	3	8 9	4	0 0	2	11 23	(.219)	(1.11) (1.78)	0	0 0	0	0 0	0	36 42	1	1	5.85 5.95
5/7	LOUISVILLE	L, 4-3	9.0	6	4	4	7	10	2	0	1	11	(.188)	(1.44)	1	1	0	0	0	39	0	1	5.89
5/9		, L, 14-2	8.0	18	14	13	5	6	4	0	4	34	(.486)	(2.88)	1	0	2	4	0	45	0	0	6.14
5/10	@ Scranton/WB	L, 4-3	8.0	4	4	4	8	9	1	0	1	8	(.160)	(1.50)	0	0	1	2	0	34	0	0	6.09
5/11	@ Scranton/WB	W, 4-3 (11)	11.0	8	3	3	6	15	3	0	0	11	(.216)	(1.27)	1	0	1	1	2	44	0	1	5.96
5/12 5/13	@ Scranton/WB @ Scranton/WB	W, 3-2 L, 8-6	9.0 8.1	4 10	8	8	5 7	8 7	1	0	2	7 17	(.133)	(1.00) (2.04)	0	0	0	0 2	0	35 38	0	1	5.85 5.92
5/14	@ Scranton/WB	W, 6-3	9.0	9	3	3	5	13	1	0	2	16	(.250)	(1.56)	0	0	0	0	0	41	1	2	5.84
5/16	TOLEDO	L, 9-2	9.0	12	9	7	3	11	3	0	3	24	(.308)	(1.67)	2	0	0	1	0	42	0	0	5.87
5/17	TOLEDO	W, 16-8	9.0	14	8	8	2	14	2	0	3	25	(.341)	(1.78)	1	0	0	0	0	43	0	0	5.92
5/18	TOLEDO	W, 9-0	9.0	3	0	0	4	9 7	1	0	0	4	(.107)	(0.78)	1	0	1	2	0	33	0	0	5.70
5/19 5/20	TOLEDO TOLEDO	W, 9-1 L, 4-1	9.0 9.0	6 5	4	0 4	8	8	0	0	0 0	8 5	(.188) (.179)	(1.11) (1.44)	0	0 0	0	1	0	36 39	0	0	5.63 5.59
5/21	TOLEDO	W, 8-4	9.0	15	4	4	1	6	6	0	2	27	(.385)	(1.78)	0	0	2	2	0	42	0	0	5.56
5/23	@ St. Paul	W, 6-1	9.0	6	1	1	2	7	1	0	0	7	(.182)	(0.89)	0	0	0	0	0	35	0	0	5.45
5/24	@ St. Paul	L, 6-5	8.0	9	6	6	6	13	2	0	0	11	(.273)	(1.88)	0	0	0	0	0	39	0	0	5.48
5/25 5/26	@ St. Paul @ St. Paul	L, 8-6 W, 6-4	8.0 9.0	10 8	8	5	5	5	3	0	1	18 12	(.313) (.250)	(1.88) (1.67)	0	0	1	1	0	38 40	0	1	5.48 5.45
5/27	@ St. Paul	11,0 4	2.0		т	т			'		····'	12	(.230)	(1.07)				'		U U	····'		5.45
5/28	@ St. Paul																						
5/30	MEMPHIS																						
5/31 6/1	MEMPHIS																						
6/2	MEMPHIS																						
6/3	MEMPHIS																						
6/4	MEMPHIS																						
	@ Indianapolis																						
	@ Indianapolis @ Indianapolis																						
6/9	@ Indianapolis																						
6/10	@ Indianapolis																						
	@ Indianapolis																						
6/13 6/14	COLUMBUS																						
6/15	COLUMBUS																						
	COLUMBUS																						
6/17	COLUMBUS																						
	COLUMBUS @ Pochostor																						
	@ Rochester @ Rochester																						
	@ Rochester																						
	@ Rochester																						
	@ Rochester																						
6/25	@ Rochester																						

GAME-BY-GAME HITTING

DATE	OPPONENT	RESULT	AB	R	H	TB	2B	3B	HR	XBH	RBI	BB	IBB	SO	SB	cs	HBP	SAC	SF	GIDP	LOB	AVG (SEASON)
3/31	@ Indianapolis	W, 8-6	40	8	12	16	2	1	0	3	8	9	0	12	5	0	0	0	0	0	14	.300
4/1	@ Indianapolis	W, 12-1	42	12	16	24	2	0	2	4	12	6	0	10	3	0	0	0	2	0	11	.341
4/2 4/4	@ Indianapolis TOLEDO	W, 8-3 L, 9-2	39 29	8	12 6	22 12	1	0	3	4	8	4	0	5	2	0	1 0	0	0	0	9 6	.331 .307
4/5	TOLEDO	L, 7-6	34	6	8	18	1	0	3	4	6	4	0	10	- 1	1	1	0	0	1	6	.293
4/6	TOLEDO	L, 8-5	32	5	7	15	0	1	2	3	3	3	0	12	2	1	0	0	1	1	4	.282
4/7	TOLEDO	W, 9-4	34	9	12	18	3	0	1	4	8	4	0	11 9	0	0	0	0	1	1	6	.292
4/8 4/9	TOLEDO TOLEDO	W, 13-8 L, 8-2	36 33	13 2	12 6	26 11	2	0	4	6	13 2	5 6	0	12	0	0	0 2	0	0	0	4 12	.297 .285
4/11	@ lowa	L, 9-6	38	6	10	20	4	0	2	6	6	1	0	6	0	0	0	0	0	0	6	.283
4/12	@ lowa	W, 10-6	38	10	12	29	5	0	4	9	10	3	0	9	1	1	1	0	0	0	5	.286
4/13	@ lowa	L, 14-1	31	1	6	12	3	0	1	4	1	1	0	4	0	0	0	0	0	1	4	.279
4/14 4/15	@ lowa @ lowa	W, 11-8 PPD/Rain	38	11	11	14	3	0	0	3	10	7	0	7	5	1	2	0	1	0	10	.280
4/16-61	@lowa	Cancelled/Snov	₩																			
4/16 G2		Cancelled/Snow																				
4/18	GWINNETT	L, 4-1	31	1	7	10	3	0	0	3	1	3	0	10	0	1	1	0	1	1	8	.277
4/19 4/20	GWINNETT	L, 6-2 L, 9-3	31 27	2 3	6 3	14 4	2	0 0	2 0	4	2	3 11	0	7 10	2	0 0	0 0	0 0	0	1	5 10	.272 .264
4/20	GWINNETT	L, 7-3	35	3	9	13	1	0	1	2	3	4	0	8	2	0	0	0	0	1	9	.264
4/22	GWINNETT	L, 5-2	27	2	4	8	1	0	1	2	2	4	0	8	0	1	0	0	0	3	2	.259
4/23	GWINNETT	W, 5-3	31	5	12	15	3	0	0	3	5	4	0	7	6	1	0	0	0	0	6	.265
4/25	@ Nashville @ Nashville	L, 8-3	29	3	5	6	1	0	0	1	3	3	0	12 7	0	0	1	0	0	2	3	.261
4/26 4/27	@ Nashville @ Nashville	L, 5-0 W, 2-1	30 33	0 2	4 8	5 13	2	0 0	0	3	0 2	2	0	11	3 2	0 0	0	0	0	2	5 7	.255 .255
4/28	@ Nashville	L, 4-3	30	3	5	5	0	0	0	0	2	3	0	9	3	1	0	0	0	1	3	.255
4/29	@ Nashville	L, 6-5 (10)	37	5	8	15	4	0	1	5	4	3	0	6	0	0	0	0	0	2	6	.250
4/30	@ Nashville	W, 10-6	34	10	11	23	3	0	3	6	10	7	0	7	3	0	1	1	3	1	9	.253
5/2 5/3	LOUISVILLE	L, 10-4 L, 7-4	33 34	4	6 10	9 13	1 3	1	0	2	4	7	0	10 6	0	1	1 0	0	0	1 3	10 5	.250 .252
5/3 5/4	LOUISVILLE	L, 12-10	40	10	10	17	3	0	1	4	8	4	0	6	6	0	1	0	1	0	9	.253
5/5	LOUISVILLE	W, 6-2	30	6	5	12	1	0	2	3	6	3	0	10	3	0	0	0	0	0	3	.250
5/6	LOUISVILLE	W, 11-9	31	11	12	16	1	0	1	2	10	6	0	6	2	1	4	1	1	0	8	.254
5/7	LOUISVILLE	L, 4-3	35	3	8	17	1	1	2	4	3	2	0	10	2	0	0	0	0	0	7	.253
5/9 5/10		L, 14-2 L, 4-3	31 30	2	4 5	8 11	1	0	1	2	1	0 7	0	5	0	0	0	0	0	1 0	2 9	.250 .248
5/11	@ Scranton/WB	W, 4-3 (11)	36	4	4	8	1	0	1	2	2	4	0	9	3	0	1	0	0	2	6	.243
5/12	@ Scranton/WB	W, 3-2	32	3	8	10	2	0	0	2	3	2	0	7	1	1	0	0	1	0	5	.243
5/13		L, 8-6	37	6	14	21	4	0	1	5	6	1	0	8	3	1	1	0	0	0	6	.248
5/14 5/16	@ Scranton/WB TOLEDO	W, 6-3 L, 9-2	33 36	6 2	9	20 10	2	0	3 0	6 1	5 2	6 8	0	13 12	2	0	0	0	0	0	6 15	.247 .247
5/17	TOLEDO	W, 16-8	41	16	18	34	7	0	3	10	15	5	0	9	3	0	2	0	0	1	8	.253
5/18	TOLEDO	W, 9-0	36	9	14	20	3	0	1	4	9	4	0	6	0	0	1	0	0	2	8	.256
5/19	TOLEDO	W, 9-1	32	9	12	18	4	1	0	5	8	8	0	7	5	1	1	0	1	1	9	.259
5/20	TOLEDO TOLEDO	L, 4-1 W, 8-4	29	1	2	2	0	0	0	0	1	7	0	16	2	0	0	0	0	0	8	.255 .257
5/21 5/23	@ St. Paul	W, 6-1	35 35	8 6	12 10	28 18	2	0	4	6	6	6 4	0	6 11	2	0	0	0	1	2	9 7	.257
5/24	@ St. Paul	L, 6-5	38	5	11	15	1	0	1	2	5	6	0	12	1	1	0	0	0	1	12	.259
		L, 8-6	36	6	10	16	3	0	1	4	6	7	0	6	6	0	2	0	0	1	12	.259
	@ St. Paul	W, 6-4	32	6	8	9	1	0	0	1	3	8	0	7	7	1	1	0	0	2	8	.259
5/27 5/28	@ St. Paul @ St. Paul																					
5/30	MEMPHIS																					
5/31	MEMPHIS																					
6/1	MEMPHIS																					
6/2 6/3	MEMPHIS MEMPHIS																					
6/4	MEMPHIS																					
6/6	@ Indianapolis																					
6/7	@ Indianapolis																					
6/8 6/9	@ Indianapolis @ Indianapolis																					
6/10	@ Indianapolis																					
	@ Indianapolis																					
6/13	COLUMBUS																					
	COLUMBUS																					
6/15 6/16	COLUMBUS COLUMBUS																					
6/17	COLUMBUS																					
6/18	COLUMBUS																					
6/20	@ Rochester																					
6/21 6/22	@ Rochester @ Rochester																					
	@ Rochester @ Rochester																					
6/24	@ Rochester																					
6/25	@ Rochester																					

SERIES-BY-SERIES STATS

b

24

									H	TTI	NG														
SERIES	OPPONENT	DATES	AVG	G	AB	R	H	TB	2B	3B	HR	RBI	BB	IBB	SO	SB	CS	OBP	SLG	OPS	PA	SAC	SF	HBP	GIDP
Series 1	@ Indianapolis	3/31 - 4/2	.331	3	121	28	40	62	5	1	5	28	19	0	27	10	0	.420	.512	.932	143	0	2	1	0
SERIES 2	TOLEDO	4/4 - 4/9	.258	6	198	37	51	100	9	2	12	34	28	0	61	5	2	.355	.505	.860	231	0	2	3	7
SERIES 3	@ lowa	4/11 - 4/16	.269	4	145	28	39	75	15	0	7	27	12	0	26	6	2	.335	.517	.852	161	0	1	3	1
SERIES 4	GWINNETT	4/18 - 4/23	.225	6	182	16	41	64	11	0	4	16	29	0	50	11	3	.330	.352	.682	215	0	3	1	7
SERIES 5	@ Nashville	4/25 - 4/30	.212	6	193	23	41	67	11	0	5	21	20	0	52	11	1	.292	.347	.639	220	1	3	3	9
SERIES 6	LOUISVILLE	5/2 - 5/7	.256	6	203	38	52	84	10	2	6	35	24	0	48	13	2	.349	.414	.763	236	1	2	6	4
SERIES 7	@ Scranton/WB	5/9 - 5/14	.211	6	199	24	42	78	11	2	7	20	20	0	50	12	4	.290	.392	.682	224	0	2	3	3
SERIES 8	TOLEDO	5/16 - 5/21	.321	6	209	45	67	112	17	2	8	42	38	0	56	14	1	.433	.536	.969	252	0	1	4	5
SERIES 9	@ St. Paul	5/23 - 5/28																							
SERIES 10	MEMPHIS	5/30 - 6/4																							
SERIES 11	@ Indianapolis	6/6 - 6/11																							
SERIES 12	COLUMBUS	6/13 - 6/18																							
SERIES 13	@ Rochester	6/20 - 6/25																							
SERIES 14	IOWA	6/28 - 7/3																							
SERIES 15	@ Gwinnett	7/4 - 7/9																							
SERIES 16	INDIANAPOLIS	7/14 - 7/16																							
SERIES 17	ST. PAUL	7/18 - 7/23																							
SERIES 18	@ Columbus	7/25 - 7/30																							
SERIES 19	@ Louisville	8/1 - 8/6																							
SERIES 20	IOWA	8/8 - 8/13																							
SERIES 21	@ Toledo	8/15 - 8/20																							
SERIES 22	ST. PAUL	8/22 - 8/27																							
SERIES 23	LOUISVILLE	8/29 - 9/3																							
SERIES 24	@ lowa	9/5 - 9/10																							
Series 25	INDIANAPOLIS	9/12 - 9/17																							
Series 26	@ Columbus	9/19 - 9/24																							

										PI.	TCH	ING														
SERIES	OPPONENT	DATES	W	L	ERA	G	GS	CG	SHO	GF	HLD	SV	SVO	IP	H	R	ER	HR	HB	BB	IBB	SO	AVG	WP	BK	GIDP
Series 1	@ Indianapolis	3/31 - 4/2	3	0	3.33	3	3	0	0	3	0	1	1	27.0	27	10	10	2	3	9	0	25	.273	0	1	9
SERIES 2	TOLEDO	4/4 - 4/9	2	4	6.67	6	6	0	0	6	0	0	1	54.0	69	44	40	11	4	30	0	56	.303	2	1	6
SERIES 3	@ lowa	4/11 - 4/16	2	2	9.00	4	4	0	0	4	2	1	1	34.0	41	37	34	8	6	17	1	42	.289	1	0	1
SERIES 4	GWINNETT	4/18 - 4/23	1	5	4.50	6	6	0	0	6	3	1	1	54.0	55	34	27	5	2	24	0	39	.268	10	1	6
Series 5	@ Nashville	4/25 - 4/30	2	4	4.85	6	6	0	0	6	6	1	4	52.0	57	30	28	5	3	26	0	43	.284	3	0	4
SERIES 6	LOUISVILLE	5/2 - 5/7	2	4	6.83	6	6	0	0	6	3	2	3	54.0	64	44	41	14	2	26	0	53	.298	4	1	2
Series 7	@ Scranton/WB	5/9 - 5/14	3	3	5.57	6	6	0	0	6	7	2	5	53.1	53	34	33	10	5	36	2	58	.272	3	0	9
SERIES 8	TOLEDO	5/16 - 5/21	4	2	3.83	6	6	0	1	6	3	0	0	54.0	55	26	23	8	5	22	0	55	.266	5	0	7
Series 9	@ St. Paul	5/23 - 5/28																								
SERIES 10	MEMPHIS	5/30 - 6/4																								
SERIES 11	@ Indianapolis	6/6 - 6/11																								
SERIES 12	COLUMBUS	6/13 - 6/18																								
SERIES 13	@ Rochester	6/20 - 6/25																								
SERIES 14	IOWA	6/28 - 7/3																								
SERIES 15	@ Gwinnett	7/4 - 7/9																								
SERIES 16	INDIANAPOLIS	7/14 - 7/16																								
SERIES 17	ST. PAUL	7/18 - 7/23																								
SERIES 18	@ Columbus	7/25 - 7/30																								
SERIES 19	@ Louisville	8/1 - 8/6																								
SERIES 20	IOWA	8/8 - 8/13																								
SERIES 21	@ Toledo	8/15 - 8/20																								
SERIES 22	ST. PAUL	8/22 - 8/27																								
SERIES 23	LOUISVILLE	8/29 - 9/3																								
SERIES 24	@ lowa	9/5 - 9/10																								
Series 25	INDIANAPOLIS	9/12 - 9/17																								
Series 26	@ Columbus	9/19 - 9/24																								

SERIES WINS: <u>2</u> (1 at home 1 on Road) SERIES LOSSES: <u>4</u> (3 at Home, 1 on Road) SERIES SPLITS: <u>2</u> (2 on Road)