
A

(O)



BOWIE BAYSOX (9-20) VS. HARRISBURG SENATORS (14-16)

RHP CHAYCE MCDERMOTT (2-2, 2.84 ERA) VS. LHP ALEMAO HERNANDEZ (DOUBLE-A DEBUT)

MAY 13, 2023 • 6:00 P.M. • FNB FIELD • HARRISBURG, PA GAME #30 • ROAD GAME #13 • WNAV 1430AM • BAYSOX.COM/LISTEN • BALLY LIVE • MILB.TV

STANDINGS

Sou	THWEST					Splits	
Rk	Tm	W-L	GB	Stk	%		W-L
1	RIC	16-14	-	L4	.533	Home	5-12
2	ERI	16-15	0.5	W4	.516	Road	4-8
3	AKR	15-15	1.0	L1	.500	Vs. LH SP	2-5
4	ALT	14-15	1.5	W1	.483	Vs. RH SP	7-15
5	HBG	14-16	2.0	W1	.467	L10	3-7
6	BOW	9-20	6.5	L1	.310	Extras	0-2
Nor	THEAST					One Run	3-6
DL	Ture	W-L	GB	Stk	%	vs. W Rec	7-13
<u>Rk</u>			GD	_		Day	3-5
<u> </u>		21-10	-	W1	.677	Night	6-15
2		19-11	1.5	L1	.633	Ū	
3	HFD	16-14	4.5	W2	.533		
4	NH	16-14	4.5	W2	.533		
5	BNG	13-17	7.5	L2	.433		
6	REA	11-19	9.5	L2	.367		

QUICK COMP. LEAGUE BATTING LEADERS Stats HBG BOW Stat Rk Player # 30 AVG Prieto .405 .211 AVG .239 OPS 2 Kjerstad 1.048 OPS .651 .706 OPS 3 Prieto 1.017 R OPS 5 Mayo 108 119 .905 Kjerstad Prieto HR 18 25 HR 9 2B 34 49 н 1 47 3B 5 2B Mayo 3 9 292 146 4 SO 238 2B Prieto 8 BB 102 SB 36 21 LOB 220 203 ERA 4.11 4.14 WHIP 1.41 1.33 IP 247.1 252.1 LEAGUE PITCHING LEADERS ĸ 233 277 BB 136 120 Stat Rk Player ERA 2 Armbruester 1.86 WHIP 5 McDermott 1.07 K/BB 2.31 1.71 19 HR 36 sv 10 W Povich 14 10 Κ 1 Povich 44 Opp

HEAD-TO-HEAD RESULTS

Date	Time	Орр	Final	H2H Rec
5/9	6:30PM	@ HBG	L / 5-1	0-1
5/10	6:05PM	@ HBG	L/3-2	0-2
5/11	11:00AM	@ HBG	W / 11-2	1-2
5/12	7:00PM	@ HBG	L/3-2	1-3
5/13	6:00PM	@ HBG		
5/14	1:00PM	@ HBG		
5/30	6:35PM	HBG		
5/31	6:35PM	HBG		
6/1	6:35PM	HBG		
6/2	7:05PM	HBG		
6/3	6:35PM	HBG		
6/4	1:05PM	HBG		
7/18	6:35PM	HBG		
7/19	6:35PM	HBG		
7/20	6:35PM	HBG		
7/21	7:05PM	HBG		
7/22	6:35PM	HBG		
7/23	1:05PM	HBG		
9/12	6:30PM	@ HBG		
9/13	6:30PM	@ HBG		
9/14	6:30PM	@ HBG		
9/15	7:00PM	@ HBG		
9/16	1:00PM	@ HBG		
9/17	1:00PM	@ HBG		

UPCOMING SCHEDULE AND PROBABLE STARTERS

-	5/14	@ HBG	1:00 PM	RHP Houston Roth (0-1, 4.82 ERA) vs. RHP Jackson Rutledge (3-1, 3.21 ERA)
	5/16	vs. ALT	6:35 PM	TBA vs. TBA
l	5/17	vs. ALT	6:35 PM	TBA vs. TBA

LAST GAME

The Bowie Baysox dropped their third game of four to the Harrisburg Senators by a 3-2 final on Friday night. Things started out promising for the Baysox, who took a 1-0 lead in the top of the second. After consecutive singles from Zach Watson and Donta' Williams put runners at the corners with no one out. Jacob Teter would bounce into a double play, but the ground ball pushed Watson home from third to score the game's first run. Teter then walked in the fifth inning, before he was doubled home by Heston Kjerstad, extending Bowie's lead to 2-0. Right-handed starter Garrett Stallings fired five exceptional shutout innings on the mound, allowing just two hits and striking out five. However, in the sixth the Senators' offense found life against right-hander Peter Van Loon. Robert Hassell led off the inning with a double. Then, with two outs, Frankie Tostado hit a two-run home run to right field, tying the game at two. Harrisburg would take the lead on Van Loon and Bowie in the sixth, as it loaded the bases with nobody out, before Hassell delivered an RBI single to give the Senators the lead. Harrisburg's bullpen would hold the Baysox in check, with Bowie stranding seven runners on base in the defeat.

TODAY'S OPPONENT

The Harrisburg Senators enter tonight at a record of 14-16. The Double-A affiliate of the Washington Nationals, the Senators currently occupy 5th place in the Southwest division, but are just two games behind first place Richmond. Harrisburg has a .211 team average and has hit the fewest home runs (18) of any team in the Eastern League, but has also allowed the second-fewest (19) to go along with a 4.11 staff ERA. The Senators' roster is highlighted by the No. 2 Nationals prospect and No. 30 overall prospect, per MLB Pipeline, Robert Hassell III, who recently returned from the injured list. He is one of five Top 30 Nationals prospects on the Harrisburg roster, including right-handed pitchers Jackson Rutledge (No. 11 WSH) and Certrardo Carrillo (No. 28 WSH), along with left-hander Mitchell Parker (No. 24 WSH) and catcher Drew Millas (No. 30 WSH). The Senators are led by first-year manager Delino DeShields, who has prior coaching and management experience through the various levels of the Reds' organization, in addition to be a former player for the Orioles' organization and playing for the Baysox in 1999.

TODAY'S OPPOSING STARTER

Harrisburg's projected starter this evening is left-hander Alemao Hernandez. Hernandez has a small sample size in this season inparticular, with just 10 innings over four appearances for High-A Wilmington, before getting the call up to Double-A Harrisburg. At High-A, Hernandez allowed 10 runs on 14 hits, but he walked only one batter and struck out eight. Hernandez has pitched in the Mexican Pacific Winter League since 2021, also representing his country of Mexico in the Carribean Series, prior to being signed by the Nationals' organization in March. He last pitched in the minor leagues in 2019, when he was a member of the Dodgers' organization for three seasons after being signed in July of 2016. He posted a career 3.32 ERA as a member of the Dodgers' farm, but never appeared in a game at a level above rookie ball.

TANDEM TROUBLES

Bowie's abundance of starting pitching experience is leading to a statistical split based on when each pitcher enters the game. Bowie has had eight different pitchers start multiple games this season, and those pitchers sport a 3.00 ERA with 145 strikeouts in 126 innings when they start their respective games. When those same pitchers enter games as relievers, they sport a collective 6.34 ERA, with only 43 strikeouts in 48 innings.

HESTON IS BESTON

OF/1B Heston Kjerstad has shown out as one of the top bats in the Eastern League so far this season. Kjerstad launched his ninth home run of the season Thursday, as he currently sits second in the Eastern League in that category. Beyond the home runs, the Orioles' No. 5 prospect has also demonstrated plenty offensive consistency - sitting second in the Eastern League in slugging percentage (.660) and OPS (1.048) among qualifiers, while also ranking second in extra-base hits (17) and total bases (70), and sitting tied for the league lead with three triples. Kjerstad is in the midst of a 17-game on-base streak - one game shy of tying the longest streak in the Eastern League this season. He has reached base safely in 26 of his first 27 Double-A contests.

HAIL CESAR

INF Cesar Prieto continues to pace the Eastern League with his 46 hits and a .405 batting average - 76 points above the next-highest qualified average. Prieto is currently riding a 10-game hitting streak, while registering multiple hits in his past seven starts. Prieto now has 15 multi-hit contests in his first 29 games of 2023. Prieto has shown recent pop as well, with six extra-base hits in his past six games, increasing his slugging percentage (.569) to fourth in the league and his OPS (1.017) to third, with an on-base percentage (.448) already second in the league. Prieto already put together an 11-game hitting streak last month, which stands as the second-longest in the Eastern League this season and is also the longest streak for any Orioles minor leaguer. Prieto's leads the Baltimore farm in both average and hits as well.

TODAY'S STARTING PITCHER

GAME LOGS *Relief Appearance Game 4/6 @ HFD* 4/12 v AKR 4/18 @ ALT 4/25 v RIC* 5/2 v ERI 5/7 v ERI K HR WP 6 0 0 6 0 0 5 0 0 3 0 0 7 2 1 9 1 0 Dec IP H Sv 4.0 0 W 5.0 3 L 4.1 2 3.0 5 L 4.0 3 W 5.0 2 Pit/Stk 62/41 77/44 76/44 65/40 80/42 75/45 R ER BB 0 0 2 0 0 2 2 1 3 2 2 2 3 3 2 2 2 1 ERA 0.00 0.00 0.68 1.65 2.66 2.84 Res W W BF 15 19 19 16 17 17 L L W

CAREER STATISTICS

Yr	Tm	G/S	W-L	Sv/O	ERA	IP	Н	R	ER	К	BB	HR	WHIP
2021	TOTAL	7/4	0-0	0/0	2.95	21.1	12	8	7	40	11	3	1.08
2021	AST	1/0	0-0	0/0	0.00	3.0	1	0	0	7	1	0	0.67
2021	FAY	6/4	0-0	0/0	3.44	18.1	11	8	7	33	10	3	1.15
2022	TOTAL	27/18	7-3	0/1	5.56	103.2	77	68	64	160	64	17	1.36
2022	ASH	19/10	6-1	0/1	5.50	72.0	57	48	44	114	43	9	1.39
2022	ABD	2/2	0-1	0/0	3.60	5.0	3	2	2	10	1	1	0.80
2022	TOTAL	21/12	6-2	0/1	5.38	77.0	60	50	46	124	44	10	1.35
2022	BOW	6/6	1-1	0/0	6.08	26.2	17	18	18	36	20	7	1.39
2023	BOW	6/4	2-2	1/1	2.84	25.1	15	9	8	36	12	3	1.07
	CAREER	40/26	9-5	1/2	4.73	150.1	104	85	79	236	87	23	1.27

CAREER VS. THIS ORGANIZATION

CAREER VS	. THIS O	RGANIZATIO								reer Notes
Date 8/5/2022	AB	Gm D vs. WIL	W-L	IP H 1.0 0		<u>ER</u> 0	<u>К</u> 3	BB HR 0 0	- •	Pitched to a 6.08 ERA in Bowie across 6 starts and 26.2 innings last seaso
										Held opponents to a .179 average but struggled with 20 walks and 7 home
										given up in a Baysox uniform. Made his Double-A debut for Bowie on 8/17 after making two brief appeara
Career vs	. Tнıs T	EAMÎ								with High-A - his first two in the Orioles system. Surrendered 14 earned run
F	Player	Н	AB	2B 3E	3 HR	RBI	К	BB GID	Ρ	his first two starts (8 IP) for Bowie, before finishing the season by allowing 4 in his final 4 starts (18.2 IP).
									•	Played two-plus seasons at Ball State. Originally drafted by the Houston As the 4th round of the 2021 draft.
Split Stat	ristics^								_ •	Struck out 199 batters for Ball State in two seasons, across 139 innings.
Split		Rec ERA		HRWHIP		Split		HIP K BB		Redshirted his first season at Ball State in 2018 while recovering from Tomr
Home Gam Away Gam	es 2/1	0-1 1.08	17.0 25 7 8.1 11 5		Bases	Position Loaded	.333 1	1.31 5 4 1.50 0 0	0	John Surgery. Comes from a long legacy of Indiana basketball. Older brother Sean, playe
Day Game Night Gam		1-1 5.25 1-1 0.68	12.0 19 5 13.1 17 7		Lead vs	ling Off Right	.227 1	.59 10 4 .20 14 5	0	the NBA for the Memphis Grizzlies during the 2020-21 season, and collegia
April May	4/2 2/2	1-1 1.65 1-1 5.00				Left	.151 (0.98 22 7	3	at Butler. Mother, Kim, played at Indiana State. Grandfather, Alan Darner, w
May	212	11 0.00	0.0 10 0	0 0.00						a high school basketball coach who won two Indiana state titles, also in the
										Indiana Basketball Hall of Fame. Uncles, Linc and Tige, played at Purdue a Appalachian State, respectively. Uncle Linc was head men's basketball coa
STATISTICS	BY INNI	NG								D2 Florida Southern and won a national championship in 2015 - also coach
Split	1	2 3	3 4	5	6	7	8	3 9	_	Wisconsin-Green Bay and reached the March Madness tournament in 2016
R/ER	3/3 6.75	2/2 0/ 4.50 0.0	0/0	3/2	0/0	1/1	0 /	0 0/0		was Associate Head Coach at Ball State in 2022.
WHIP	1.50	0.75 0.7	75 0.75	1.80	0.50	2.00	0.0	0 1.00		ites by Outing^
HR	2	1 () 0	0	0	0	C) 0	_	
									4/1	12 Allowed a leadoff single in the first inning, but worked a double play. Allowed two doubles, but did not allow any runners to third base. After an efficient opening, 25
	STATIS	TICS (PER FA	NGRAPHS)							pitches in the fifth inning kept him from going further.
BABIP	GB/FB	HR/FB		Pull%	Cent%	Oppo%	SwStr	% Pitches	4/1	18 Labored over 21 pitches and two baserunners in the first inning, but retired eight consecutive batters into the fourth. Struck out five over four innings, but an error h
.200	0.96	0.32		4.8%	23.9%	31.3%	17.19			cut his fifth inning short, and a reliever allowed two inherited runners to score.
									4/2	25 Relieved Houston Roth in tandem, allowed a triple to the first batter he faced, and double to the same batter later (Tyler Fitzgerald) Both runs came from the same batter
	Season	Нисис		·	AREER H	licus			5/2	
			D //	-				D /D	-	later in the inning. 28 pitch first inning followed by six strikeouts over the next thre scoreless innings.
Stat IP	Stat 5.0	Game 5/7 v ERI	Dec/F W / V		Stat 6.0	Gam 6/7/22 @	GVL	Dec/Res W / W	5/7	
H R	5 3	4/25 v RIC 5/2 v ERI	ND /		7 8	4/26/22 \ 8/17/22 v	/ WS SOM	L/L ND/L		allow any more hits while Bowie used two three-run home runs to win.
ER	3 2	5/2 v ERI 5/2 v ERI	L/I	_	8	8/17/22 v 8/17/22 v	SOM	ND / L ND / L		
HR K	9	5/7 v ERI	W / V	N	10	6/7/22 @ 8/17/22 v	GVL	W/W		
BB Pitches	3 80	4/18 @ ALT 5/2 v ERI	· L/I L/I		6 93	8/17/22 v 9/9/22 v	SOM RIC	ND / L ND / L	REI	liever Miscellaneous [^]
Strikes	45	5/7 v ERI	W / V	N	58	6/7/22 @	GVL	W / W		Pitcher 1st Batter Faced/Retired (HR/K/BB) Sv SVO Sv% IR IRS

ACTIVE ROTATION

Pitcher	W	L	ERA	WHIP	G	GS	IP	ER	R	Κ	BB	HR	BAA	GIDP	HBP	WP	PO
Justin Armbruester	1	1	1.86	1.17	6	6	29.0	6	7	26	11	2	.219	4	2	1	1
Chayce McDermott	2	2	2.84	1.07	6	4	25.1	8	9	36	12	3	.165	2	0	1	0
Cade Povich	3	2	3.38	1.16	6	6	26.2	10	11	44	10	1	.210	1	0	1	2
Houston Roth	0	1	4.82	1.18	5	2	18.2	10	10	15	8	5	.215	2	2	1	0
Garrett Stallings	0	2	5.70	1.23	6	4	23.2	15	15	18	5	5	.261	1	0	2	1

QUALIFIED PITCHING LEADERS

Player	W	Player	L	Player	SV	Player	ERA	Player	IP	Starters	-	Relievers
Cade Povich	3	Chayce McDermott	2	Nolan Hoffman	2	Justin Armbruester	1.86	Justin Armbruester	29.0	6-9	W-L	3-11
Connor Gillispie	2	Cade Povich	2	Wandisson Charles	1	Chayce McDermott	2.84	Cade Povich	26.2	3.00	ERA	5.56
Chayce McDermott	2	Garrett Stallings	2	Jensen Elliott	1	Cade Povich	3.38	Chayce McDermott	25.1	126.0	I IP	126.1
Justin Armbruester	1	Justin Armbruester	1	Connor Gillispie	1	Garrett Stallings	5.70	Garrett Stallings	23.2	145	BB	132
Easton Lucas	1	Kyle Bradish	1	Chayce McDermott	1	5		Connor Gillispie	22.2	15	HR	21
Player	WHIP	Player	K	Player	BB	Player	HR	Player	Н	.193	BAA	.261
Chayce McDermott	1.07	Cade Povich	44	Chayce McDermott	12	Houston Roth	5	Garrett Stallings	24	1.04	WHIP	1.62
Cade Povich	1.16	Chayce McDermott	36	Carlos Tavera	12	Garrett Stallings	5	Justin Armbruester	23	.620	Strk%	.600
Justin Armbruester	1.17	Justin Armbruester	26	Justin Armbruester	11	Tyler Burch	3	Cade Povich	21	1.03	GO/AO	1.21
Garrett Stallings	1.23	Connor Gillispie	18	Cade Povich	10	Chayce McDermott	3	Connor Gillispie	19	3.37	K/BB	1.71
Ĵ.		Garrett Stallings	18	Kade Strowd	10	Carlos Tavera	3	Carlos Tavera	16	6.29	H/9	9.12

^STATISTICS WITH BOWIE ONLY

BOWIE BAYSOX GAME NOTES

L/R | 6'3" | 197 LBS | 8/22/1998 TRADE - 2022 (HOU)

T

				10	-DL 2022 (1100
	9	QUICK HITS			
	20	Opened the s 1 currently the season.	eason with 1 longest score	3 consecutive seless streak for	scoreless innings, a Baysox pitcher this
	3	2 Ranked as th MLB Pipeline	e 19th overa , entering the	ll prospect in th 2023 season.	e Orioles' system, per
		3 Mancini trade	. Final start a	is past July as as an Astros far ould join four da	a part of the Trey mhand was against iys later.
	Pulling a	Older brother during the 20	Sean played 20-21 seaso	l in the NBA for າ	the Memphis Grizzlie
	G				
		4 SEAM CURVEBALL		HANGFUP	
Active S	CORELESS ST		• •	T SCORELESS	Streak [^]
3.0	5/7-	0H, 1BB, 5K	13.0	4/6-4/18	4H, 7BB, 17K

CHAYCE MCDERMOT

on. e runs

ances uns in 4 ER

ed in iately was ıe and bach at ched 16. Linc

helped

nd a batter me run ree

Pitcher	1st Batter Faced/Retired (HR/K/BB)	Sv	SVO	Sv%	IR	IRS	%
Tyler Burch	7/5 (1 / 1 / 1)	0	0		0	0	
Jensen Elliott	7/6 (0/2/1)	1	1	100%	5	0	0%
Connor Gillispie	6/4 (0 / 2 / 1)	1	1	100%	3	2	67%
Nolan Hoffman	7/2 (0 / 2 / 0)	2	2	100%	5	3	60%
Conner Loeprich	7/4 (0 / 2 / 3)	0	2	0%	4	3	75%
Easton Lucas	7/4 (1 / 1 / 1)	0	0		5	0	0%
Xavier Moore	5/2 (0 / 2 / 1)	0	0		5	4	80%
Kade Strowd	7/5 (1 / 1 / 0)	0	0		4	3	75%
Carlos Tavera	5/3 (0 / 2 / 2)	0	0		0	0	
Peter Van Loon	4/1 (0 / 1 / 1)	0	1	0%	0	0	
Antonio Velez	3/1 (2/0/0)	0	1	0%	0	0	

-	
SPLITS	

Starters	-	Relievers
6-9	W-L	3-11
3.00	ERA	5.56
126.0	IP	126.1
145	K	132
43	BB	77
15	HR	21
.193	BAA	.261
1.04	WHIP	1.62
.620	Strk%	.600
1.03	GO/AO	1.21
3.37	K/BB	1.71
6.29	H/9	9.12

Astros in

PITCHING INFORMATION

TYLER BURCH

	La	st Five G	ames	(^GS / *0	GF)				Splits (V	Vith BOV	V)
Date	Dec	IP(Pit)	R/ER	H/HR		3B IF	r/s	Split	' BAÀ	HR	΄K/BΒ
4-20 @ ALT	ND*	1.0(17)	0/0	0/0	0/	0 0	/0	Home	.250	3	1.5
4-25 v RIC	L	1.0(15)	2/2	2/2	1/	0 0	/0	Away	.091	0	3
4-29 v RIC	ND*	1.0(23)	0/0	0/0	3/	1 0	/0	VLHŘ	.357	3	1
5-5 v ERI	ND*	2.0(38)	0/0	2/0	1/	2 0	/0	VRHF		0	3
5-10 @ HBG	ND	1.1(25)	0/0	0/0	1/	1 0	/0	RISP	.000	0	00
_				(Career S	Stats					
Yr	W-L	Sv/O/H	ERA	GP/S/			BB	R/ER	H/HR	WHIP	HBP/WP
2019	4-1	1/1/1	1.51	12/4/2			4/6	8/6	29/2	0.98	1/1
2021	5-3	7/9/7	4.12	35/0/2	3 43	.2 64	/14	26/20	37/8	1.17	2/6
2022	0-5	2/4/1	5.40	33/0/1	2 45	.0 45	/17	33/27	45/10	1.38	3/4
2023	0-1	0/0/1	4.32	7/0/3	8	1 9	/5	4/4	6/3	1.32	1/0
Career	9-10	10/14/10	3.87	87/4/4	0 13	2.2 15	2/42	71/57	117/23	3 1.20	7/11
					High	S					
	IP			R	ER	HR		K	BB	Pit	Stk
Season	2.0(1x) 2(2)	<) 1	2(2x)	2(2x)	2(1x)	3	(1x)	2(1x)	38(1x)	24(1x)
Season	5-5	5 5-5	5´	4-25	4-25	4-25	4	-29	5-5	5-5	5-5
Career	5.0(1	1x) 5(1)	() 4	4(2x)	4(1x)	2(2x)	6	(2x)	2(7x)	65(1x)	43(1x)
Career	8-24	-19 5-26-	<u>22</u> 6	-2-22	6-2-22	4-25-23	3 8-2	29-19	5-5-23	7-31-19	7-31-19
		Scorele							Adv. S		
Active	5.1		4/20-			3B, 5K		/Str%	GB/FB	LD%	HR/FB
Longest	5.1		4/20-		2H, 4I	<u>3B, 5K</u>	11	.9%	0.9	31.6%	0.4
					Quick I	Hit:					

R/R | 6'2" | 190 LBS | 9/2/1997

P/P 6'4 250 185 0/7/1006

TRADE - 2021 (PHI)

Quick Hit: Opponents hit. 388 against him with RISP in 2022. Finished final two months of the season with a 2.75 ERA in 16.11P but missed the last series of the 2022 season due to injury. Walked off in his first series against the Phillies' organization after being traded - Allowed a one-out two-RBI single in the 11th inning on 513, and a leadoff solo home run by Logan O'Hoope in the seventh inning on 5/15 @ Reading, // In 2021, appeared for four different Minor League teams between two organizations. He made nine appearances with Neoretaences with Aberdeen, eight appearances with Jersey Shore, (High-A, PHI) and 15 appearances with Clearwater (Low-A, PHI) // Traded to Baltimore on July 30, 2021, in exchange for SS Freddy Galvis, // In 2019, was the final pitcher for a combined no-hitter with the GCL Phillies West, throwing a perfect ninth inning to complete the 5-0 win against the GCL Phillies East, his own tearmmates. // Initially signed by the Phillies as a Non-Drafted Free Agent in 2019 out of Lewis-Clark State College in his home state of Idaho.

WAND	NC	SUN	CL	IΛC		C				R/R 6'4		9/7/1996
TANE						<u>.</u>						3 FA - 2022
		st Five G								Splits (V		
Date	Dec	IP(Pit)	R/ER			K/BB			Split		HR	K/BB
4-26 v RIC	ND	1.1(18)	0/0	1/0		3/1	2/0		Home		0	2.5
5-3 v ERI	ND*	1.0(17)	0/0	0/0		1/1	0/0		Away		0	3
5-7 v ERI	Sv*	0.1(5)	0/0	0/0		1/0	2/0		VLHÉ		0	2.5
5-10 @ HBG	ND*	1.0(17)	0/0	1/0)	3/1	0/0)	VRHF		0	3
									RISF	.000	0	00
						er Sta		_				
Yr	W-L	Sv/O/H	ERA	GP/S		IP	K/B		R/EF		WHIP	HBP/WP
2015	1-5	0/0/0	4.12	12/1		39.1	37/3		23/18		1.75	3/11
2016	5-1	2/4/1	7.12	14/0		36.2	48/3		31/29		1.96	1/19
2017	2-0	5/6/0	3.43	15/0		21.0	29/		10/8		1.57	1/8
2018	0-0	0/1/2	4.91	12/1		11.0	19/1		7/6	6/1	2.27	1/4
2019	4-0	2/4/5	2.89	40/0		62.1	93/4		28/20		1.25	4/15
2022	2-0	0/1/4	11.43	30/0		37.0	34/3		51/47		2.57	1/5
2023	0-0	1/1/0	0.00	4/0		3.2	8/3		0/0	2/0	1.36	0/0
Career	14-6	10/17/12	5.46	127/1		211.0	268/	192	150/12	28 185/11	1.79	11/62
	10				H	ighs					D.1	011
	IP	H		R	EF		HR		K	BB	Pit	Stk
Season	1.1(1			D(4x)	0(4		0(4x)	3	(2x)	1(3x)	18(1x)	14(1x)
	4-2			5-10	5-1		5-10		-10	5-10	4-26	4-26
Career	5.0(3			6(1x)	6(1		1(11x)		(4x)	6(1x)	50(1x)	31(1x)
	7-22-15 0-23-			21-22	4-21	-22 8	-26-22	8-2	8-16	7-14-16	5-9-19	6-23-16
A	0.0	Scorele			01		01/	0.	01-0/	Adv. S		
	Active 3.2		4/26-			I, 3BB			Str%	GB/FB	LD%	HR/FB
Longest	3.2		4/26-			I, 3BB		120	0.0%	2.0	25.0%	0.0
Arsena	al:		4 Sear	n		Splitte	er		Sink	er	SI	ider

 Arsenal:
 4 Seam
 Splitter
 Sinker
 Slider

 Signed by the Orioles as an MiLB free agent on 12/19/22 after electing free agency from the Oakland Athletics organization on 11/10/22. // Highest ERA in the A's system with at least 30 innings last season. Oposing average was also second highest in the A's organization (min. 30 IP). Allowed a .403 average with runners in scoring position last season. Walked 18.8% of batters faced. // Had not pitched in MiLB in previous two seasons due to injury (2021) and the COVID cancelled season (2020). Threw 2.1 innings combined in the Dominican Winter League across those two seasons for foros del Este. // Split time eventy in 2019 between Advanced A Stockton and Single-A Beloit, before being called up to Double-A Midland on 7/27/19, allowing just three earned runs in 14.1 innings. // Pitched 11 innings is single-A Beloit in 2018 after being promoted on 6/21 and suffering an IL stint on 8/4 for the remainder of the 2018 season. // Signed by the A's as an international free agent on 4/24/15, pitching his first professional season in the Dominican Summer League. Worked primarily as a starter in the DSL before transitioning to a relief role beginning in 2016.

JENSE	N E	ELIC)T 1	Γ			Ľ	DRAF		•		4/8/1997 анома St.)
	La	st Five G	ames	(^GS / *	GF)					Splits (V	Vith BO	N)
Date	Dec	IP(Pit)	R/ER	`Η/Η		<td>IR/</td> <td>S</td> <td>Split</td> <td>BAÀ</td> <td>HR</td> <td>K/BB</td>	IR/	S	Split	BAÀ	HR	K/BB
4-19 @ ALT	ND	0.2(13)	0/0	1/0)	0/1	1/0)	Hom	e .067	0	3
4-21 @ ALT	ND	3.0(32)	0/0	2/0		2/0	0/0)	Away	.235	0	1.5
4-29 v RIC	Sv*	1.0(9)	0/0	0/0)	0/0	0/0)	VLHÉ	.167	0	3
5-4 v ERI	ND	0.1(6)	0/0	0/0		1/0	1/0)	VRH	.150 P	0	1.5
5-6 v ERI	ND*	2.1(38)	0/0	1/0		1/1	1/0)	RISF	.375	0	1
					Career							
Yr	W-L	Sv/O/H	ERA	GP/S		IP	K/B		R/EF			HBP/WP
2019	0-0	0/0/2	1.40	10/7	/0 :	25.2	25/1	10	4/4	16/0	1.01	0/3
2021	4-2	0/1/0	4.65	22/6	/4 !	50.1	39/1	13	35/26	65/4	1.55	4/5
2022	7-3	2/7/6	4.26	36/0/	11 (63.1	48/1	15	35/30) 80/9	1.50	3/3
2023	0-1	1/1/0	0.00	7/0/		10.1	6/3		1/0	5/0	0.77	0/1
Career	11-6	3/9/8	3.61	75/13	/19 1	49.2	118/	41	75/60) 166/13	3 1.38	7/12
					Hig	hs						
	IP	Н		R	ER	H	IR		K	BB	Pit	Stk
Season	3.0(1	x) 2(1)	x) ′	1(1x)	0(7x)	0(7x)	2	(1x)	1(3x)	38(1x)	24(1x)
Season	4-2	1 4-2	1	4-8	5-6	5	-6	4	-21	5-6	5-6	4-21
Career	5.0(1			5(1x)	4(3x)		1x)	6	(3x)	3(2x)	69(1x)	42(1x)
Garcer	9-14-			-4-22	5-4-2	2 9-1	8-22	4-1	5-22	7-29-19	9-14-21	9-14-21
		Scorele								Adv. S		
Active	8.2				H, 2BB				Str%	GB/FB	LD%	HR/FB
Longest	8.2				1, 2BB				.9%	1.1	15.0%	0.0
4 Seam/9			nker/91			nge/80-			Slider/7			r/86-88
Third-most app Aberdeen. // Ma	earance ade four	s across O appearanc	rioles' s es with	ystem in the IronE	2022. // Birds, go	Joined I	Bowie while a	on 5 allowi	/4 after ing four	starting the earned run	season w s in 12 inr	rith High-A nings of

Aberdeen. // Made four appearances with the IronBirds going 1-0 while allowing four earned runs in 12022, in unings of work, while three earned runs were limited to just one outing. Also struck out 12 batters and walked one. // In 2021, made most of his appearances with Low-A Delmarva, but missed most of June with hinguy before a short rehab stint in the Florida Complex League. // With Delmarva in 2021, he went 4-1 with a 4.37 ERA, striking out 34 and only walking nine in 45.1 innings. // Spent four seasons pitching at Oklahoma State University but missed most played in the majority of two seasons due to Tommy John Surgery. // Brother Jake was drafted by the Chicago While Sox, and most recently played in the Toronto organization, appeared with New Hampshire in 2022. Had signed to play with Atlanta in 2023, but elected retirement.

CONNOR GILLISPIE

R/R | 5'11" | 185 LBS | 11/10/1997 DRAFT - 9TH ROUND 2019 (VCU)

$\begin{array}{c c c c c c c c c c c c c c c c c c c $														
4-13 w AKR ND* 4.0(56) 1/1 1/1 5/1 0/0 Home 209 2 3 4-19 @ ALT W* 4.0(56) 1/1 3/0 2/2 0/0 Away .250 0 1.5 4-26 v RIC L^ 4.0(59) 4/4 7/1 2/0 0/0 wHP .186 2 2.5 5-4 v ERI W* 4.0(49) 1/0 1/0 2/2 0/0 wRHP .275 0 1.6 5-11 @ HBG Sv* 3.2(67) 0/0 4/0 3/2 3/2 RISP 2/1 1 5 Yr W-L Sv/0/H ERA GP/S/F IP K/BB R/ER H/HR WHIP BP/WP 2021 4-8 2/3/1 4.97 21/12/2 79.2 78/29 46/44 70/16 1.24 2/4 2022 8-5 0/1/0 3.78 62/2/20 22.0 230/91 10/9/55 174/36		La	st Five G	ames	^GS / 1	*GF)					Splits (V			
4-19 @ALT W* 4.0(57) 1/1 3/0 2/2 0/0 Away 250 0 1.5 4-26 v RIC L^A 4.0(59) 4/4 7/1 2/0 0/0 vLHP .186 2 2.5 5-4 v ER W* 4.0(49) 1/0 1/0 2/2 0/0 vLHP .186 2 2.5 5-11 @HBG Sv* 3.2(67) 0/0 4/0 3/2 3/2 RISP 2.17 1 5 Career Stats Career Stats Career Stats K/BB R/ER H/HR WHP 2.13 8/16 0.89 1/0 2019 0-0 4/5/0 1.77 1/1/0/2 2.3 78/29 46/44 70/16 1.24 2/4 2022 8-5 0/1/10 3.78 66/28/20 220.0 230/91 10/4/95 174/36 1.24 3/0 Career 14-14 7/10/1 3.86 66/28/20 220.0 230/91<										Spli				
4-26 V RIC L. ¹ 4.0[59] 4/4 7/1 2/0 0/0 vLH ² 186 2 2.5 5-4 v ERI W* 4.0[49] 1/0 1/0 2/2 0/0 vRHP 2.75 0 1.6 5-11 @ HBG Sv* 3.2[67] 0/0 4/0 3/2 3/2 RISP 2.17 1 5 Career Stats Yr W-L Sv/0/H ERA GP/S/F IP K/BB R/ER H/HR WHP 217 1 5 2019 0-0 4/50 1.77 14/0/10 20.1 21/5 4/4 13/0 0.89 1/0 2021 4-8 2/3/1 4.97 21/1/2/2 79.2 78/29 46/44 70.16 1.23 8/6 2023 2-1 1/1/0 2.38 6/2/4 22.2 18/9 7/6 19/2 1.24 3/0 Career 14-14 7/10/1 3.89 6/2	4-13 v AKR		4.0(56)		1/1		5/1	0/0)	Hom	e .209		3	
5-4 v ERI W* 4.0(49) 1/0 1/0 2/2 0/0 vRHP 275 0 1.6 5-11 @ HBG Sv* 3.2(67) 0/0 4/0 3/2 RISP .217 1 5 Yr W-L Sv/O/H ERA GP/S/F IP K/BB R/ER H/HR WHIP HBP/WP 2019 0-0 4/5/0 1.77 14/010 20.1 21/5 4/4 13/0 0.89 1/0 2021 4.8 2/3/1 4.97 21/12/2 79.2 78/29 46/44 70/16 1.24 2/4 2022 8-5 0/1/0 3.79 25/14/4 97.1 113/48 47/41 72/18 1.23 8/6 2023 2-1 1/1/10 2.38 6/2/2/2 22.0 230/91 104/95 17/45 1.20 14/10 Career 14/14 7/10/1 3.89 6/2/2/2 20.0 230/91 104/95 17/4/36	4-19 @ ALT		4.0(57)	1/1	3/0			0/0)	Awa	y .250		1.5	
5-11 @ HBG Sv* 3.2(67) 0/0 4/0 3/2 3/2 RISP .217 1 5 Yr W-L Sv/O/H ERA GP/S/F IP K/BB R/ER H/HR WHIP HBP/WP 2019 0-0 4/5/0 1.77 14/0/10 20.1 21/5 4/4 13/0 0.89 1/0 2021 4-8 2/3/1 4.97 21/12 79.2 78/29 46/44 70/16 1.24 2/4 2022 8-5 0/1/0 3.79 25/14/4 97.1 113/48 47/41 72/18 1.23 8/6 2023 2-1 1/1/0 2.38 6/2/4 22.2 18/9 7/6 19/2 1.24 3/0 Career 14-14 7/10/1 3.89 66/28/20 220.0 230/91 104/95 174/36 1.20 14/10 Season 4.0(4x) 7(1x) 4(1x) 1(2x) 5(1x) 2(4x) 67(1x) </td <td>4-26 v RIC</td> <td></td> <td>4.0(59)</td> <td>4/4</td> <td>7/1</td> <td></td> <td>2/0</td> <td>0/0</td> <td>) </td> <td>VLHI</td> <td>5 .186</td> <td></td> <td>2.5</td>	4-26 v RIC		4.0(59)	4/4	7/1		2/0	0/0)	VLHI	5 .186		2.5	
Career Stats Yr W-L Sw/O/H ERA GP/S/F IP K/BB R/ER H/HR WHIP HBP/WP 2019 0-0 4/5/0 1.77 14/01/0 20.1 21/5 4/4 13/0 0.89 1/0 2021 4-8 2/3/1 4.97 21/12/2 79.2 78/29 46/44 70/16 1.24 2/4 2023 2-1 1/1/0 2.38 6/2/4 22.2 18/9 7/6 19/2 1.24 3/0 Career 14-14 7/10/1 3.89 66/28/20 22.0 230/91 10/95 174/36 1.20 14/10 Career 14-14 7/10/1 3.89 66/28/20 22.0 230/91 10/95 174/36 1.20 14/10 Season IP H R ER HR K BB Pit Stk Season 4.0(4x) 7(1x) 4(1x) 1(2x) 5(1x) <t< td=""><td>5-4 v ERI</td><td>W*</td><td>4.0(49)</td><td>1/0</td><td>1/0</td><td>) :</td><td>2/2</td><td>0/0</td><td>) </td><td>vRH</td><td>P .275</td><td>0</td><td>1.6</td></t<>	5-4 v ERI	W*	4.0(49)	1/0	1/0) :	2/2	0/0)	vRH	P .275	0	1.6	
Career Stats Yr Wu-L Sw/O/H ERA GP/S/F IP K/BB R/ER H/HR WHIP HBP/WP 2019 0-0 4/5/0 1.77 14/0/10 20.1 21/5 4/4 13/0 0.89 1/0 2021 4-8 2/3/1 4.97 21/12/2 79.2 78/29 46/44 70/16 1.24 2/4 2023 2-1 1/1/0 2.38 6/2/4 22.2 18/9 7/6 19/2 1.24 3/0 Career 14-14 7/10/1 3.89 66/28/20 220.0 230/91 10/9/5 174/36 1.20 14/10 Career 14-14 7/10/1 3.89 66/28/20 220.0 230/91 10/9/5 174/36 1.20 14/10 Season IP H R ER HR K BB Pit Stk Season 4.0(4x) 7(1x) 4(1x) 1(1x) 5(1x)	5-11 @ HBG	Sv*	3.2(67)	0/0	4/0) :	3/2	3/2	2	RISE	P .217	1	5	
2019 0-0 4/5/0 1.77 14/0/10 20.1 21/5 4/4 13/0 0.89 1/0 2021 4-8 2/3/1 4.97 21/12/2 79.2 78/29 46/44 70/16 1.24 2/4 2023 2-1 1/1/0 2.78 6/2/4 22.2 18/9 7/6 19/2 1.24 3/0 Career 14-14 7/1/0 2.38 6/2/4 22.2 18/9 7/6 19/2 1.24 3/0 Career 14-14 7/10/1 3.89 6/2/4 22.2 18/9 7/6 19/2 1.24 3/0 Career 14-14 7/10/1 3.89 6/2/4 22.0 230/91 104/95 17/4/3 1.20 14/10 Highs IP H R ER HR K BB Pit Stk Season 5.4 4.26 4.26 4.26 4.26 4.13 5-11 5-11 4.24						Career	State	5						
2021 4-8 2/3/1 4.97 21/12/2 79.2 78/29 46/44 70/16 1.24 2/4 2022 8-5 0/1/0 3.79 25/14/4 97.1 113/48 47/41 72/18 1.23 8/6 2023 2-1 1/1/0 2.38 6/2/4 22.2 18/9 7/6 19/2 1.24 3/0 Career 14-14 7/10/1 3.89 6/28/20 220.0 230/91 104/95 174/36 1.20 14/10 Career 14-14 7/10/1 3.89 6/28/20 220.0 230/91 104/95 174/36 1.20 14/10 Season IP H R ER HR K BB Pit Stk Career 6.0(5x) 8(1x) 7(1x) 4(1x) 1(2x) 5(1x) 91(1x) 91(1x) 58(1x) 7.4-22 7-22-1 6-20-21 6-29-22 5-31-22 7-4-22 6-29-22 Scoreles	Yr	W-L	Sv/O/H	ERA	GP/S	S/F	IP	K/B	В	R/EF	R H/HR	WHIP	HBP/WP	
2022 8-5 0/1/0 3.79 25/14/4 97.1 113/48 47/41 72/18 1.23 8/6 2023 2-1 1/1/0 2.38 6/2/4 22.2 18/9 7/6 19/2 1.24 3/0 Career 14-14 7/10/1 3.89 66/28/20 220.0 230/91 104/95 174/36 1.20 14/10 Highs Highs HR K BB Pit Stk Season 4.0(4x) 7(1x) 4(1x) 1(1x) 1(2x) 5(1x) 2(4x) 67(1x) 40(1x) Career 6.0(5x) 8(1x) 7(1x) 4(1x) 1(2x) 8(2x) 6(1x) 91(1x) 58(1x) 7.4-22 7-2-21 6-20-21 6-29-22 5-19-22 5-31-22 7-4-22 6-29-22 Scoreless Streaks Active 6.1 5/4- 5H, 3 BB, 5K SwStr% GB/FB LD% HR/FB Longest 6.1	2019	0-0	4/5/0	1.77	14/0/	10 2	0.1	21/	5	4/4	13/0	0.89	1/0	
2023 2-1 1/1/0 2.38 6/2/4 22.2 18/9 7/6 19/2 1.24 3/0 Career 14-14 7/10/1 3.89 66/28/20 220.0 230/91 104/95 174/36 1.20 14/10 Highs Highs Season A.0(4 x) 7(1x) 4(1x) 1(1x) 1(2x) 5(1x) 2(4x) 67(1x) 40(1x) Gareer Coreless Streaks Adv. Stats Scoreless Streaks Skit Streaks Skit Streaks Active 6.1 S/4- SH 3 BB, 5K Scoreless Streaks Skit Streaks Active 6.1 S/4- SH 3 BB, 5K Scoreless Streaks Skit Streaks Skit Streaks Active 6.1 S/4- Shit Streaks <th c<="" td=""><td>2021</td><td>4-8</td><td>2/3/1</td><td>4.97</td><td>21/12</td><td>2/2 7</td><td>9.2</td><td>78/2</td><td>29</td><td>46/4</td><td>4 70/16</td><td>1.24</td><td>2/4</td></th>	<td>2021</td> <td>4-8</td> <td>2/3/1</td> <td>4.97</td> <td>21/12</td> <td>2/2 7</td> <td>9.2</td> <td>78/2</td> <td>29</td> <td>46/4</td> <td>4 70/16</td> <td>1.24</td> <td>2/4</td>	2021	4-8	2/3/1	4.97	21/12	2/2 7	9.2	78/2	29	46/4	4 70/16	1.24	2/4
Career [14-14 7/10/1 3.89 66/28/20 220.0 230/91 104/95 174/36 1.20 14/10 IP H R ER HR K BB Pit Stk Season 4.0(4x) 7(1x) 4(1x) 1(2x) 5(1x) 2(4x) 67(1x) 40(1x) 5-4 4-26	2022	8-5	0/1/0	3.79	25/14	4/4 9	7.1	113/	48	47/4	1 72/18	1.23	8/6	
IP H R ER HR K BB Pit Stk Season 4.0(4x) 7(1x) 4(1x) 1(1x) 1(2x) 5(1x) 2(4x) 67(1x) 40(1x) 5-4 4-26 4-26 4-26 4-26 4-33 5-11 5-11 4-26 Career 6.0(5x) 8(1x) 7(2x) 7(1x) 4(2x) 8(2x) 6(1x) 91(1x) 58(1x) 7.4-22 7-2-21 6-20-21 6-20-22 5-19-22 5-31-22 7-4-22 6-29-22 Scoreless Streaks Adv. Stats Adv. Stats Adv. Stats SwStr% GB/FB L0% HR/FB L0% 1.1.0% 1.6 14.8% 0.1	2023	2-1	1/1/0	2.38	6/2/	4 2	2.2	18/	9	7/6	19/2	1.24	3/0	
IP H R ER HR K BB Pit Stk Season 4.0(4x) 7(1x) 4(1x) 1(2x) 5(1x) 2(4x) 67(1x) 40(1x) 5-4 4-26 4-26 4-26 4-26 4-13 5-11 5-12	Career	14-14	7/10/1	3.89	66/28	/20 2	20.0	230/	91	104/9	5 174/36	5 1.20	14/10	
IP H R ER HR K BB Pit Stk Season 4.0(4x) 7(1x) 4(1x) 1(2x) 5(1x) 2(4x) 67(1x) 40(1x) 5-4 4-26 4-26 4-26 4-26 4-13 5-11 5-12						Hig	hs							
Season 5-4 4-26 4-26 4-26 4-26 4-13 5-11 5-11 4-26 Career 6.0(5x) 8(1x) 7(2x) 7(1x) 4(2x) 8(2x) 6(1x) 91(1x) 58(1x) 7-4-22 7-2-21 6-20-21 6-20-22 5-19-22 5-31-22 7-4-22 6-29-22 Scoreless Streaks Adv. Stats Active 6.1 5/4- 5H, 3 BB, 5K Swstr% GB/FB LD% HR/FB Longest 6.1 5/4- 5H, 3 BB, 5K 11.0% 1.6 14.8% 0.1		IP	Н		R			HR		K	BB	Pit	Stk	
Season 5-4 4-26 4-26 4-26 4-26 4-13 5-11 5-11 4-26 Career 6.0(5x) 8(1x) 7(2x) 7(1x) 4(2x) 8(2x) 6(1x) 91(1x) 58(1x) 7-4-22 7-2-21 6-20-21 6-20-22 5-19-22 5-31-22 7-4-22 6-29-22 Scoreless Streaks Adv. Stats Active 6.1 5/4- 5H, 3 BB, 5K SwStr% GB/FB LD% HR/FB Longest 6.1 5/4- 5H, 3 BB, 5K 11.0% 1.6 14.8% 0.1	Connen	4.0(4	x) 7(1	X) 4	1(1x)	4(1x)	1	(2x)	5((1x)	2(4x)	67(1x)	40(1x)	
Carleer 7-4-22 7-2-21 6-20-21 6-20-21 5-19-22 5-31-22 7-4-22 6-29-22 Scoreless Streaks Adtive 6.1 5/4- 5H, 3 BB, 5K SwStr% GB/FB LD% HR/FB Longest 6.1 5/4- 5H, 3 BB, 5K 11.0% 1.6 14.8% 0.1	Season	5-4	Ý 4-2	б ·	4-26	4-26	4	-26	4	-13		5-11	4-26	
Scoreless Streaks Adv. Stats Active 6.1 5/4- 5H, 3 BB, 5K SwStr% GB/FB LD% HR/FB Longest 6.1 5/4- 5H, 3 BB, 5K 11.0% 1.6 14.8% 0.1	Corres	6.0(5	ix) 8(1	x) 7	7(2x)	7(1x)	4	(2x)	8((2x)	6(1x)	91(1x)	58(1x)	
Active 6.1 5/4- 5H, 3 BB, 5K SwStr% GB/FB LD% HR/FB Longest 6.1 5/4- 5H, 3 BB, 5K 11.0% 1.6 14.8% 0.1	Career	7-4-2	2ź 7-2-	2 [′] 1 6-	20-21	6-20-2	1 6-2	29-22	5-1	9-22	5-31-22	7- À -2Ź	6-29-22	
Longest 6.1 5/4- 5H, 3 BB, 5K 11.0% 1.6 14.8% 0.1			Scorele	ss Stre							Adv. S	Stats		
	Active													
Quick Hit:	Longest	6.1	5/4	-	5H	H, 3 BB,	5K		11	.0%	1.6	14.8%	0.1	
						Quick	Hit:							

Sixth-most strikeouts and innings across the Orioles' system in 2022, along with the third-most wins. Held opponents to a. 183 average with runners in scoring position. // Threw four, one-hit, shutout innings and picked up a save for Aberdeen in the South Atlantic League pitvision Series vs Brocklyn. // Named South Atlantic League pitcher of the Week on May 15, after twirling six shutout innings with eight strikeouts against Hudson Valley. Part of a month where he pitched to a 1.64 ERA and held opponents to a. 116 average. // Spent all three seasons in Aberdeen, but due to the reclassification of minor league baseball, advanced to High-A from Single-A short season in between 2019 and 2021. // Spent three seasons starting games for VCU. Was first-team all-conference as a senior, posting a 2.50 ERA through 20 starts and 86.1 innings. His 118 strikeouts no 2019 are fourth-most in program history.

NOLAN HOFFMAN

R/R | 6'4" | 190 LBS | 8/9/1997 MILB RULE 5 DRAFT - 1ST ROUND 2021 (SEA)

						IVI	IILD	RULE 5	DRAFT *1	SI KOUND	2021 (SEA)
La	st Five G	iames (^GS / *	GF)					Splits (With BO	N)
Dec	IP(Pit)	R/ER			/BB	IR/	S	Spli	t BAA	HR	K/BB
L*	2.0(20)	2/1	2/1	2	2/0	0/0		Hom	e .286	6 1	4
ND*	1.0(28)	3/3	4/0	· ·	1/0	0/0)	Awa	y .500) ()	00
ND	1.1(19)	0/0	1/0	(0/0	3/2	2	VLH	́Р.375	5 1	00
ND	0.1(3)	0/0	1/0	(0/0	2/1	1	vRH	P .353	8 0	1
Н	1.0(30)	2/2	2/0		1/1	0/0		RISI	P.471	1	00
				Career	Stats						
W-L	Sv/O/H	ERA	GP/S	/F	IP	K/B	В	R/E	R H/HF	R WHIP	HBP/WP
2-3	4/5/3	2.16	21/0/								4/5
0-1	4/4/0	1.08	9/0/	78	3.1	7/4	1	2/1	4/0	0.96	0/0
1-2	6/7/2	3.53	37/2/	25 5	1.0	55/1	14	21/2	0 40/2	2 1.06	2/2
2-2	0/2/1	3.62	20/0	/6 2	7.1	25/	9	15/1	1 28/1	1.35	3/1
0-1	2/2/1	8.22	7/0/	4 7	7.2	5/1	1	8/7	12/1	1.70	1/1
5-9	16/20/7	3.39	94/2/	54 11	19.1	115/	36	56/4	5 104/-	4 1.17	10/9
				High	าร						
IP			R	ER	H	IR			BB	Pit	Stk
2.0(1	lx) 4(1	x) 3	3(1x)	3(1x)	1(1x)	2	1x)	1(1x)	30(1x)	18(2x)
4-1	6 4-2	21´ 4	1-21´	4-21	4	-16	4	-16	Ś-7	5-7	5-7
3.0(1	lx) 6(1	x) 6	6(1x)	5(1x)	1(4x)	5	1x)	2(7x)	41(1x)	29(1x)
		-7-22	9-8-21	4-1	6-23	9-1	5-21	9-16-22	8-17-21	8-17-21	
	Scorele	ss Stre	aks						Adv.	Stats	
Active Longest 2.0 4/12-4/16									GB/FB	LD%	HR/FB
2.0) 4	16	0H, 0	BB, 3	3K	10	.1%	1.3	25.0%	0.1	
al:	4 5	eam/8	8-90	Chan	ge/86	-88		Slider/	75-77	Cutte	r/83-85
	La Dec L* ND ND ND H W-L 2-3 0-1 5-9 2.0(1 4-1 3.0(1 9-15) 2.0(1	Last Five G Dec IP(Pit) L* 2.0(20) ND* 1.0(28) ND 1.1(19) ND 0.1(3) H 1.0(30) W-L Sv/O/H 2-3 4/5/3 0-1 4/4/0 1-2 6/7/2 2-2 0/2/1 0-1 2/2/1 5-9 16/20/7 IP H 1.2.0(1x) 4(1 4-16 4-2 3.0(1x) 6(1 9-15-21 9-7- Scorele 2.0 4/4	Last Five Games (Dec IP(Pit) R/ER L* 2.0(20) 2/1 ND* 1.0(28) 3/3 ND 1.1(19) 0/0 ND 0.1(3) 0/0 H 1.0(30) 2/2 W-L Sv/O/H ERA 2-3 4/5/3 2.16 0-1 4/4/0 1.08 1-2 6/7/2 3.53 2-2 0/2/1 3.62 2-0-1 2/2/1 8.22 5-9 16/20/7 3.39 IP H 2.0(1x) 4(1x) 5 2.0(1x) 6(1x) 6 9-15-21 9-7-22 9 Scoreless Stree 2.0 4/12-4/7	Last Five Games (^GS /* Dec IP(Pit) R/ER H/H L* 2.0(20) 2/1 2/1 ND* 1.0(28) 3/3 4/0 ND 1.1(19) 0/0 1/0 H 1.0(30) 2/2 2/0 W-L SV/O/H ERA GP/S 2-3 4/5/3 2.16 21/0 0-1 4/4/0 1.08 9/0 1-2 6/7/2 3.53 37/2 2-2 0/2/1 3.62 20/0 0-1 2/2/1 8.22 7/0/ 5-9 16/20/7 3.39 94/2/ IP H R 2.0(1x) 4(1x) 3(1x) 4-16 4-21 4-21 3.0(1x) 6(1x) 6(1x) 9-15-21 9-7-22 9-7-22 Scoreless Streaks 2.0 4/12-4/16	Last Five Games (^GS / *GF) Dec IP(Pit) R/ER H/HR K L* 2.0(20) 2/1 2/1 2/1 ND* 1.0(28) 3/3 4/0 ND 1.1(19) 0/0 1/0 (H 1.0(30) 2/2 2/0 	Last Five Games (*GS / *GF) Dec IP(Pit) R/ER H/HR K/BB L* 2.0(20) 2/1 2/1 2/0 ND* 1.0(28) 3/3 4/0 1/0 ND 1.1(19) 0/0 1/0 0/0 H 1.0(3) 0/0 1/0 0/0 H 1.0(3) 0/0 1/0 0/0 H 1.0(3) 0/0 1/0 0/0 H 1.0(3) 2/2 2/0 1/1 Career Stats W-L Sv/O/H ERA GP/S/F IP 2-3 4/5/3 2.16 21/0/12 25.0 0-1 4/4/0 1.08 9/0/7 8.1 1-2 6/7/2 3.53 37/2/25 51.0 0-1 4/4/0 1.08 9/0/7 8.1 1-2 6/7/2 3.53 37/2/25 51.0 0-1 4/4/0 1.08 9/0/7 8.1 1-2 6/7/2 3.53 37/2/25 51.0 0-1 4/2/1 8.22 7/0/4 7.2 5-9 16/20/7 3.39 94/2/54 119.1 IP H R EFR ER F 1P H R EFR H 2.0(1x) 4(1x) 3(1x) 3(1x) 1(1) 4.16 4.21 4.21 4.21 4.21 4.21 3.0(1x) 6(1x) 6(1x) 5(1x) 1(1) 9.15-21 9.7-22 9.8-21 4.1 Scoreless Streaks 2.0 4/12-4/16 0H, 0BB, 5	Last Five Games (^GS / *GF) Dec IP(Pit) R/ER H/HR K/BB IR/. L* 2.0(20) 2/1 2/1 2/0 0/0 ND* 1.0(28) 3/3 4/0 1/0 0/0 ND 0.1(3) 0/0 1/0 0/0 3/2 ND 0.1(3) 0/0 1/0 0/0 2/2 H 1.0(30) 2/2 2/0 1/1 0/0 Career Stats W-L Sv/O/H ERA GP/S/F IP K/B 2-3 4/5/3 2.16 21/0/12 25.0 23/3 0-1 4/4/0 1.08 9/0/7 8.1 7/2 1-2 6/7/2 3.53 37/2/25 51.0 55/2 2-2 0/2/1 3.62 20/0/6 27.1 25/2 2-2 0/2/1 3.62 20/0/6 27.1 25/2 2-9 16/20/7 3.39 94/2/54 119.1 115/2 IP H R ER HR 2-0(1x) 4(1x) 3(1x) 3(1x) 1(1x) 4-16 4-21 4-21 4-21 4-16 3.0(1x) 6(1x) 6(1x) 5(1x) 1(4x) 9-15-21 9-7-22 9-8-21 4-16-23 Scoreless Streaks 2.0 4/12-4/16 0H, 0BB, 3K	Last Five Games (^GS / *GF) Dec IP(Pit) R/ER H/HR K/BB IR/S L* 2.0(20) 2/1 2/1 2/0 0/0 ND* 1.0(28) 3/3 4/0 1/0 0/0 ND 1.0(128) 3/3 4/0 1/0 0/0 ND 1.1(19) 0/0 1/0 0/0 3/2 ND 0.1(3) 0/0 1/0 0/0 2/1 H 1.0(30) 2/2 2/0 1/1 0/0 Career Stats WLL SV/O/H ERA GP/S/F IP K/BB 0-1 4/4/0 1.08 9/0/7 8.1 7/4 1-2 6/7/2 3.53 37/2/25 51.0 55/14 2-2 0/2/1 8.22 7/0/4 7.2 5/1 2-1 2/2/1 8.22 7/0/4 7.2 5/1 2-0 16/20/7 3.39 9/2/264 119.1 115/	Last Five Games (*GS / *GF) Dec IP(Pit) R/ER H/HR K/BB IR/S Spli L* 2.0(20) 2/1 2/1 2/0 0/0 Hom ND* 1.0(28) 3/3 4/0 1/0 0/0 Awa ND 1 1.0(28) 3/3 4/0 1/0 0/0 Awa ND 1.1(19) 0/0 1/0 0/0 3/2 VLH D 0.1(3) 0/0 1/0 0/0 3/2 VLH H 1.0(30) 2/2 2/0 1/1 0/0 RIS Career Stats Career Stats VL 1/4 2/1 2/2 2/2/1 3/2 5/9 1/0/1 0-1 4/4/0 1.08 9/0/7 8.1 7/4 2/1 2-2 0/2/1 3.62 2/0/0/6 7.1 2/5 1/5 1/7 2/1 2-2 0/2/1 8.22 7/0/4 7.2 5/1 8/7 <t< td=""><td>Last Five Games (^GS / *GF) Splits (Dec IP(Pit) RICR H/HR K/BB IR/S Split B/A L* 2.0(20) 2/1 2/1 2/0 0/0 Home 286 ND* 1.0(28) 3/3 4/0 1/0 0/0 Away 500 ND 1.1(19) 0/0 1/0 0/0 3/2 vLHP 3/3 ND 0.1(3) 0/0 1/0 0/0 3/2 vLHP 3/3 TD 0.1(3) 0/0 1/0 0/0 2/1 vRHP 3/3 VLD SV/O/H ERA GP/S/F P K/BB R/ER H/H 2-3 0/2/1 3.63 37/2/25 51.0 55/14 21/2 4/0 1-2 6/7/2 3.53 37/2/25 51.0 56/14 1/1 2/1 4/0 2-2 0/2/1 8.22 7/0/4 7.2 5/1 8/7 1/2/1</td><td>Last Five Games (^GS / *GF) Splits (With BO) Dec IP(Pit) R/ER H/HR K/BB IR/S Split BAA HR L* 2.0(20) 2/1 2/1 2/0 0/0 Home 286 1 ND* 1.0(28) 3/3 4/0 1/0 0/0 Away 500 0 ND 1.1(19) 0/0 1/0 0/0 3/2 vLHP 375 1 ND 0.1(3) 0/0 1/0 0/0 2/1 VRHP 353 0 H 1.0(30) 2/2 2/0 1/1 0/0 RISP 4/71 1 Career Stats Career Stats 2/2 1/2/1 4/0 0.907 8.1 7/4 2/1 4/0 0.906 0-1 4/4/4 1.08 9/07 8.1 7/4 2/1 4/0 0.906 2-2 0/2/1 3.62 2/0/0/6 7</td></t<>	Last Five Games (^GS / *GF) Splits (Dec IP(Pit) RICR H/HR K/BB IR/S Split B/A L* 2.0(20) 2/1 2/1 2/0 0/0 Home 286 ND* 1.0(28) 3/3 4/0 1/0 0/0 Away 500 ND 1.1(19) 0/0 1/0 0/0 3/2 vLHP 3/3 ND 0.1(3) 0/0 1/0 0/0 3/2 vLHP 3/3 TD 0.1(3) 0/0 1/0 0/0 2/1 vRHP 3/3 VLD SV/O/H ERA GP/S/F P K/BB R/ER H/H 2-3 0/2/1 3.63 37/2/25 51.0 55/14 21/2 4/0 1-2 6/7/2 3.53 37/2/25 51.0 56/14 1/1 2/1 4/0 2-2 0/2/1 8.22 7/0/4 7.2 5/1 8/7 1/2/1	Last Five Games (^GS / *GF) Splits (With BO) Dec IP(Pit) R/ER H/HR K/BB IR/S Split BAA HR L* 2.0(20) 2/1 2/1 2/0 0/0 Home 286 1 ND* 1.0(28) 3/3 4/0 1/0 0/0 Away 500 0 ND 1.1(19) 0/0 1/0 0/0 3/2 vLHP 375 1 ND 0.1(3) 0/0 1/0 0/0 2/1 VRHP 353 0 H 1.0(30) 2/2 2/0 1/1 0/0 RISP 4/71 1 Career Stats Career Stats 2/2 1/2/1 4/0 0.907 8.1 7/4 2/1 4/0 0.906 0-1 4/4/4 1.08 9/07 8.1 7/4 2/1 4/0 0.906 2-2 0/2/1 3.62 2/0/0/6 7

Arsental: 4 Setamos-90 Charge/Roe-86 Has missed 919 games between two seasons of injury. / Pichod for Scottsdale in the 2022 Arizons Fall League. Allowed 5 ER in 12:1 IP with 17 strikeouts compared to just 2 walks. // Missed 71 games on the Injured List stint that began on May 31st. Activated on 8/23, finishing the season with scoreless performances in 5 of his final 6 outings, despite allowing 6 runs (4 ER) in an inning to Richmond on 9/7. Did not throw more than 10 innings in a month (May) all season. // Selected as the first overall pick in the Minor League portion of the Rule 5 draft in December 2021. / // in 2021, appeared in 13 games for High-A Everett, and 24 games for Low-A Modesto. // His 37 appearances were the sixth-most in the Seattle organization, while his 25 games finished were the most in the system. // Only made nine appearances in 2019 before being shut down at the end of April and requiring Tommy John surger, // Initially drafted by Seattle in the 5th round of the 2018 draft out of Texas A&M University. // Played two seasons at Hutchison Valley CC prior to transferring to Texas A&M.

CONNER LOEPRICH

R/R | 6'3" | 215 LBS | 9/13/1997

CONN	EK	LUE	РК	СН							TRADE -	2020 (PIT)
	La	st Five G	ames	(^GS /	*GF)					Splits (With BO	N)
Date	Dec	IP(Pit)	R/ER			K/BE	3 IR/	S	Split			΄K/BΒ
4-20 @ ALT	L	1.0(30)	2/0	2/0)	1/1	0/0) C	Hom	e .091	0	2
4-27 v RIC	ND*	1.0(15)	0/0	0/0)	2/0	0/0	C	Away	.250	0	1.5
5-2 v ERI	ND*	1.0(12)	0/0	0/0)	2/0	0/0) C	VLHÉ	ooo. ک	0	2
5-5 v ERI	ND	0.2(23)	0/0	1/0)	1/2		2	VRH	.200	0	1.6
5-9 @ HBG	ND*	2.0(33)	0/0	1/0)	2/1	0/0	D	RISF	P .200	0	1.3
					Caree		ats					
Yr	W-L	Sv/O/H	ERA	GP/S	S/F	IP	K/B	B	R/EF	R H/HF	WHIP	HBP/WP
2018	1-4	7/7/1	2.83	22/0	/16	28.2		14	12/9			1/2
2019	5-4	1/2/6	3.94	33/8	3/7	96.0	95/2	25	51/42	2 112/6		5/10
2021	2-5	0/0/0	5.63	14/1	2/1	56.0) 57/	16	35/35	5 61/11	1.38	1/9
2022	3-1	6/6/4	4.50	32/3	/13	72.0) 77/2	27	36/36	5 73/10		0/10
2023	0-1	0/2/0	0.00	7/0		7.1	11/		2/0	4/0	1.36	1/1
Career	11-15	14/17/11	4.22	108/2	3/41	260.	0 271/	88	136/12	22 268/2	8 1.37	8/32
						ighs						
	IP	Н		R	ER		HR		K	BB	Pit	Stk
Season	2.0(1	x) 2(1)	<) :	2(1x)	0(7)	()	0(7x)	2	(4x)	2(1x)	33(1x)	22(1x)
Ocason	5-9			4-20	5-9		5-9		5-9	5-5	5-9	5-9
Career	6.0(3			7(1x)	7(1)		3(1x))(1x)	4(1x)	91(1x)	62(1x)
Carcor	8-27-			-16-21	7-16-	21 4	1-12-22	7-	5-19	8-28-21	9-15-21	8-27-19
		Scoreles									Stats	
	Active 4.2 4						3, 7K		Str%	GB/FB	LD%	HR/FB
Longest	4.2		4/27-				3, 7K		.4%	1.0	20.0%	0.0
4 Seam/9	92-95	Cha	ange/8	5-87	C	urve	/80		Slider/8	30-83	Cutte	r/87-90

4 Seam/92-95 Change/85-87 Curve/80 Slider/80-83 Cutter/87-90 Led the Baysox in saves last season while ranking 5th in the Orioles' system. Also had the 4th-most strikeouts and innings in Bowie. // Second pitch thrown in his Double-A career was a solo HR. Loeprich would go on to allow a career-high three home runs to the Rumble Ponies in a 9-4 Bowie loss on 4/12. Pitched four, one-hit, shutout innings to pick up the save against Harrisburg on 6/7. After pitching to a 10.61 ERA in April and May, rebounded with a 1.71 ERA through the mome runs to the Rumble Ponies in a 9-4 Bowie loss on 4/12. Pitched four, one-hit, shutout innings 52 IP during night games. // In 2021, made 11 appearances for High-A Aberdeen, and three for FCL Orioles. // Made six appearances (four starts) with the Mesa Solar Sox in the Arizona Fail League in 2021. 2-1/8.38 ERA/15 K / 18 B/ 19.11P/ Traded to Bailmore on September 20, 2020 from Pitsburgh in exchange for cash and International bonus pool capacity. // Tom meniscus in his left knee kept him from making his start in 2021 until late June // Return being drated as a reliever, began the transition into more starting roles in May 2019. Made 33 appearances out of the buljeen before making his first career start. // Initially drated in the 20th round of the 2018 draft by Pittsburgh out of Saint Mary's College of California // Only a part-time starter at Saint Mary's. made 11 starts in 36 career appearances. Played with 2021 NL CY Young Award Winner Corbin Burnes during his freshman season at Saint Mary's.

PITCHING INFORMATION

EASTON LUCAS

XAVIER MOORE

EASTC)N	LUC	4 S							- 1 - 4 1	-	2019 (MIA)
				(AOO /	*05					0		
Date		st Five G IP(Pit)	R/ER	H/H	"GF)	K/BB	IR/		Cali		Vith BO HR	K/BB
4-20 @ ALT	Dec H	0.2(10)	0/0	0/0		0/1	2/0		Spli Hom		2	
4-25 v RIC	ND*	1.0(11)	0/0	0/0		1/0	0/0		Awa		0	2
4-29 v RIC	ND	1.0(22)	1/1	2/0		3/1	0/0		VLH		0	5 3 3 5
5-7 v ERI	ND	2.2(43)	2/2	4/2		2/1	0/0		VLH		2	5
	ND*	1.2(30)	0/0	4/2		4/1	3/0		RISE		0	2.3
5-12 @ HBG		1.2(30)	0/0	1/0	Caree			J	RISI	063	0	2.3
Yr	W-L	Sv/O/H	ERA	GP/S		IP	K/B	B	R/EF	R H/HR	WHIP	HBP/WP
2019	1-2	0/0/1	3.63	13/9		34.2	41/		14/1		1.10	2/1
2019	3-1	1/2/1	3.96	27/0		38.2	50/1		19/1		1.24	3/2
2021	3-1	1/3/5	4.76	32/0		56.2 56.2	65/2		32/3		1.24	3/2
2022	1-0	0/0/1	2.70	7/0		10.0	16/		3/3		1.10	0/0
Career	8-4	2/5/8	4.11	79/9		140.0	172/		68/6			8/7
Caleel	0=4	2/3/0	4.11	19191		ghs	172/	51	00/0	+ 121/10	1.23	0/7
	IP	н		R	ER		HR		К	BB	Pit	Stk
	2.2(1			2(1x)	2(1x)		(1x)		(2x)	1(4x)	43(1x)	27(1x)
Season	5-7			5-7	5-7		5-7		-12	5-12	5-7	5-7
	4.0(1			5(1x)	6(1x		(2x)		1x)	2(12x)	55(1x)	39(1x)
Career	8-2-1			18-19	8-18-1		7-23			8-23-22	8-7-19	8-7-19
	02	Scorele			0 10	10 0	1 20		110	Adv. 3		0110
Active	1.1	0001010	5/12-		1H.	1BB,	4K	Sw	Str%	GB/FB	LD%	HR/FB
Longest	4.2		4/7-4/2			1BB,			.3%	3.0	15.8%	0.5
Arsen			eam/9			nge/83			Slider/			r/89-92

L/L | 6'4" | 180 LBS | 9/23/1996

R/R | 6'2" | 175 LBS | 1/7/1999

TRADE - 2019 (TEX)

Arserfai: 4 Seart/192-36 Critarige/35-67 Sidd/1700-32 Cutter/09-32 Cut

CADIC) C '	TA1/	ED.					R/I	R 6'1" 1	195 LBS	10/6/1998
CARLO	JJ	AVI	EK/	4	D	RAFT - 51	гн Ro	UND 202	1 (UNIV OI	F TEXAS-	Arlington)
	La	st Five G	ames	(^GS / *	GF)				Splits (V	Vith BO	N)
Date	Dec	IP(Pit)	R/ER	` H/HF	₹′K/E	BB IR	/S	Split	BAÀ	HR	K/BB
4-12 v AKR	Н	3.0(58)	1/1	2/1	3/	2 0	/0	Home	.256	3	1.5
4-19 @ ALT	ND^	4.1(75)	2/2	2/0	5/	3 0	/0	Away	.143	0	1.6
4-26 v RIC	ND	2.2(70)	5/4	5/0	3/	3 0	0	VLHÝ	.200	1	3
5-3 v ERI	L^	3.2(73)	4/4	3/2	3/	1 0	/0	VRHP	.261	2	0.8
5-9 @ HBG	ND	2.0(57)	3/2	4/0	3/	3 0	/0	RISP	.385	1	1
-					Career S	tats					
Yr	W-L	Sv/O/H	ERA	GP/S	/F IF	P K/	BB	R/ER	H/HR	WHIP	HBP/WP
2021	0-0	0/0/0	2.25	6/3/0) 12	.0 13	/12	3/3	4/0	1.33	0/3
2022	3-3	0/0/0	4.40	16/16	/0 57	.1 81	/34	28/28	43/8	1.34	2/2
2023	0-1	0/0/1	7.47	5/2/0) 15	.2 17	/12	15/13	16/3	1.79	1/3
Career	3-4	0/0/1	4.66	27/21	/0 85	.0 111	/58	46/44	63/11	1.42	3/8
					Highs	5					
	IP	Н		R	ER	HR		K	BB	Pit	Stk
Season	4.1(1	x) 5(1	x) :	5(1x)	4(2x)	2(1x)	5	(1x)	3(3x)	75(1x)	45(1x)
Season	4-1	9 4-2	6	4-26	5-3	5-3	4	-19	5-9	4-19	5-3
Career	6.0(1	x) 6(3	x) .	7(1x)	7(1x)	2(3x)	10	D(1x)	6(1x)	87(1x)	53(2x)
Career	6-8-2			i-ì-22	6-1-22	5-3-23	6-1	14-22	9-3-21	6-8-22	6-8-22
		Scorele	ss Stre	eaks					Adv. S		
Active									GB/FB	LD%	HR/FB
Longest							11	1.6%	0.7	17.9%	0.2

4 Seam/93-95 Change/82-86 Curve/78-80 Slider/84-88 Arsenal: Ninth most starts in the Orioles' system in 2022. // Had a stellar month of May, where he pitched to a 0.49 ERA and Ninth most starts in the Unoles system in 2022. // Had a stellar month of May, where he pitched to a 0.49 EKAA and held opponents to a .098 everage - was named South Atlantic League Pitcher of the Month. Struggled in the two months afterward, moving on-and-off the 7-day injured list while posting a 6.57 ERA through June and July, before being placed on the injured list for the remainder of the season on August 4. Control issues also resurfaced in June in July with twice as many walks in each month as he had in April or May. // Pitched two seasons Texas-Arlington, where he set a single-season program record for strikeouts as a junior in 2021 with 117. Also pitched nine no-hit innings as part of an 11-inning combined no-hitter against Little Rock on May 1. // Transferred to UT-Arlington from Weatherford College in 2020, after pitching at Weatherford for two seasons.

PETER VAN LOON

R/R | 6'5" | 210 LBS | 2/18/1999 DRAFT - 16TH ROUND 2021 (UC IRVINE)

3

3

R/R | 6'1" | 195 LBS | 10/6/1998

	(L		Vith BOV	Splits (W					GS / *GF				La	
Date	(L.	K/BB	HR	BAÀ	Split			K/BE	H/HR	ER		IP(Pit)	Dec	Date
4-8 @ HFI	(L.	2.2	0	.292	Home			3/0	5/0	/2		2.0(36)	ND*	4-11 v AKR
4-29 v RIC	(L.	2	1	.600	Away			2/1	3/1	/4		0.2(28)	ND	4-18 @ ALT
5-6 v ERI	(L.	2.3	0	.250	vLHÞ			3/1	0/0	/0		1.0(21)	ND*	4-26 v RIC
5-12 @ HB	(L.	2	1	.462	vRHP			2/1	2/0	/1		1.2(36)	ND	5-2 v ERI
Ŭ		1	1	.545	RISP	1		3/3	0/0	/0	4) O/	1.1(34)	ND	5-6 v ERI
	(L.							reer Sta	Cai					
Yr	(L.	HBP/WP	WHIP	H/HR	R/ER	3B		IP	GP/S/F	RA	H EF	Sv/O/H	W-L	Yr
2021	(L.	2/3	1.53	15/0	8/6	/8		15.0	12/0/6	60		2/2/0	0-0	2017
2022	(L.	1/4	1.61	20/2	12/11	10		18.2	13/0/6	30	5.3	0/1/0	0-1	2018
2023	(L.	1/4	1.50	18/1	13/12	/11		19.1	9/4/0	59	5.5	0/0/0	2-1	2019
Career	(L.	4/5	1.38	27/7	29/25	25		37.2	21/3/7			0/0/3	2-4	2021
	(L.	2/8	1.00	18/1	11/5	15		33.0	30/0/26			10/10/1	2-4	2022
	(L.	0/1	2.40	10/1	7/7	/6		6.2	5/0/2	45	9.4	0/0/0	0-0	2023
Cassan	(L.	10/25	2 1.40	108/12	80/66	/75	.1 175/	130.	90/7/47	56	4 4.5	12/13/4	6-10	Career
Season	11							Highs						
Career	(L	Stk	Pit	BB	K		HR	ER	R E	F	Н		IP	
Galeel	(L.	26(1x)	36(2x)	3(1x)	3x)	3	1(1x)	(1x)	(x) 4	4(*	(1x)	x) 5(2.0(1	Season
	(L.	4-11	5-2	5-6	5-6	ę	4-18	l-18	18 4	4-	È-11		4-1	Season
Active	(L.	39(2x)	66(1x)	5(1x)	1x)	7	3(1x)	(2x)	3x) 5(5(3	(1x)	x) 6(4.0(4	Career
Longest		5-26-21	5-26-21	-25-21	4-21 7	5-1	7-20-21	20-21 7)-21 7-2	7-20	15-19	21 7-1	5-2Ò-	Caleel
Arse	11		Stats	Adv. S						Streal	eless S	Scorel		
Struck by a li	(L.	HR/FB	LD%	SB/FB			B, 1K	0H, 1BE	(/2-			1.0	Active
for three wee		0.2	33.3%	1.0	.8%	19	B, 1K	0H, 1BE	(/2-	5/)	1.0	Longest
to a 0.96 ER)-83	Slider/80	;	/80-83	Change/	95 C	m/93-	Sean	4 :	al:	Arsen
10 walks, Als	· 1													

Ariserial: 4 Searing Jose Charge 00-00 Sittler/00-00 Sittl

KADE	ST	ROV	VD				1				9/17/1997 T Virginia)
	La	ist Five G	ames	(^GS /	*GF)				Splits (V	Vith BO	N)
Date	Dec	IP(Pit)	R/ER	`н/н		3B IF	/S	Spli	t BAÀ	HR	K/BB
4-18 @ ALT	ND*	3.0(37)	0/0	0/0) 1/	1 0	/0	Hom	e .364	1	1
4-23 @ ALT	L*	1.2(31)	1/1	1/0) 1/	2 0	/0	Awa	y .056	0	0.8
4-27 v RIC	ND	0.2(30)	4/0	2/0) 0/	2 0	/0	VLH	́Р211	0	0.8
5-3 v ERI	ND	0.1(25)	5/5	5/1	1/	1 0	/0	VRH	P .238	1	1
5-6 v ERI	ND	2.1(43)	1/1	1/0) 4/	1 2	/2	RISI	⊃ .286	0	0.8
					Career S	Stats					
Yr	W-L	Sv/O/H	ERA	GP/S	S/F II	Р K/	BB	R/EF	R H/HR	WHIP	HBP/WP
2019	2-0	3/3/1	0.00	13/1	/11 17	.0 19	9/7	1/0	11/0	1.06	0/3
2021	0-3	1/3/4	8.05	21/1	/4 38	.0 45	/15	34/3	4 47/6	1.63	2/6
2022	2-1	1/1/2	1.06	13/1	/7 17	.0 24	1/6	6/2	10/2	0.94	1/1
2023	0-1	0/0/1	6.10	7/0/	2 10	.1 9/	10	13/7	7 9/1	1.84	1/1
Career	4-5	5/7/8	4.70	54/3	24 82	.1 97	/38	54/4	3 77/9	1.40	4/11
					High	5					
	IP	Н		R	ER	HR		K	BB	Pit	Stk
Season	3.0(1	1x) 5(1	x) (5(1x)	5(1x)	1(1x)	4	(1x)	2(3x)	43(1x)	23(1x)
Season	4-1	8 5-	3	5-3	5-3	5-3	1	5-6	4-27	5-6	5-6
Career	3.0(3	3x) 8(1		6(1x)	6(1x)	2(1x)	5	5(1x)	3(3x)	57(1x)	41(1x)
Career	4-18	-23 7-16	-21 7-	16-21	7-16-21	5-18-21	7-	16-21	4-15-22	7-16-21	7-16-21
		Scorele	ss Stre	eaks					Adv. S		
Active								vStr%	GB/FB	LD%	HR/FB
Longest	5.0) 4	1/13-4/2	23	0H, 3I	3B, 2K	6	5.3%	1.7	7.7%	0.1
Arsen	al:		4 Sear	n	Cha	ange		Cur	ve	SI	ider
2022 Enring Tr	ining N					بالمحرم حيالم		all a suite	in Arres Alaland	6 1	

Arsenal: 4 3ean Characteristic Charage Curve Sinder 2023 Spring Training NRI – Allowed an earned run with four walks and two strikeouts in two-thirds of an inning against Detroit on 226. // Limited to 17 regular season innings in 2022 due to injury. Placed on the IL on 5/21 after eight innings and just one earned run allowed to start the season for High-A Aberdeen. Sent on a rehab assignment on 8/12 to the FCL Orioles, before being sent back to Aberdeen four days later. Pitched 11 innings to close out the season for the IronBirds, including four innings of postseason action, which ended with him allowing three earned runs in the seventh inning of game three in the South Atlantic League Championship Series – a game the IronBirds would lose 4-0. // Saw 2021 season end in late August, also due to injury in Aberdeen. His ERA and BAA were both a team worst for any pitcher with at least 20 innings. // Pitched for the IronBirds in 2019 as the A-SS Brillate for the Orioles in 2019. // Played three seasons for West Virginia – two as a full-time starter. His 36 career starts are eighth in school history. in school history

Last Five Games (^GS / *GF) Splits (With BOW) Dec IP(Pit) FD ND 2.0(26) H/HR K/BB IR/S Split K/BB R/ER BAA HR 1/0 3/0 3/2 1/1 2/0 0/0 Home 214 ND[^] 2.0(34) ND[^] 2.0(40) 0/0 0/0 IČ RI 0/0 1/0 2/1 Away vLHP 357 1/1 3/3 .267 BG L 1.1(51) 3/1 2/3 0/0 VRHP .308 RISP .273 State areer W-L Sv/O/H ERA GP/S/F IP K/BB R/ER H/HR WHIP HBP/WP 0-1 0/1/1 0/0/0 3.46 6/2/0 13.0 16/0 5/5 11/1 0.85 0/1 88.2 7.1 109.0 11-4 0-1 3.25 6.14 24/14/3 97/32 9/5 37/32 80/7 1.26 7/2 0/0 0/1/0 4/2/0 5/5 34/18/3 122/37 47/42 11-6 0/2/1 3.47 99/10 1.25 7/3 Highs ER Stk 25(1x) 5-12 ID HR 2.0(3x) 3(1x) 5-6 5-12 3(2x) 3(1x) 5-12 5(1x) 7-13-22 3(1x) 5-12 51(1x) 5-12 1(2x) 5-12 3(1x) 5-12 5-6 6.0(1x) 6-30-22 5-6 4(1x) 9-1-22 6(2x) 7-31-22 4(1x) 7-13-22 8(1x) 5-19-22 87(1x) 9-1-22 55(1x) 6-30-22 2(2x) 7-24-22

	Scoreless Streaks			Adv.	Stats	
Active			SwStr%	GB/FB	LD%	HR/FB
Longest			13.2%	0.6	42.1%	0.3
Arsenal:	4 Seam/93-97	Splitter/84-87	Slider/	78-80	Cutter	/86-88
	his right forearm in his sec					

Struck by a line drive on his right forearm in his second inning of relief during his Double-A debut on 4/8. Did not pitch for three weeks, but never hit the L // Most wins and lenth most innings across Oriole's system in 2022. // Pitched to a 0.96 ERA in the month of June, allowing just three runs across 28 innings, while striking out 32 compared to just 10 walks. Also held opponents to . 186 average in the month of June. Was a part of a combined in-chitter with Daniel Loyd and Xavier Moore on June 18, where he started and contributed five scoreless frames. Went four or more scoreless innings, neutraling going four scoreless frames in the South Atlantic League Championship Series. // Pitched wos seasons at UC Invine in South et al. 4.03 career ERA in 19 appearances (18 starts) across 96 innings, // Transferred to UC Invine in 2020 after spending two seasons at Oble College, pitching 26 games (22 starts) with an ERA of 2.19, striking out 133 batters and walking just 33 in 119 innings. // Pitched sparingly at California High School in San Ramon and entered college with a mid-80s fastball before truly developing his game at Ohlone. // Oldest of six siblings.

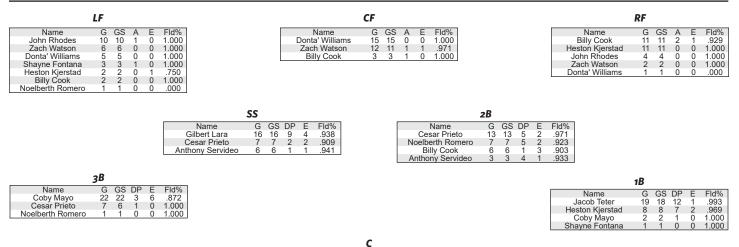
BATTING INFORMATION

QUALIFIED BATTING LEADERS

DI	11/0	D.		Di la compañía de la		E.	0.0	Ci.	0.00
Player	AVG	Player	HR	Player	RBI	Player	SB	Player	OPS
Cesar Prieto	.405	Heston Kjerstad	9	Heston Kjerstad	16	Donta' Williams	5	Heston Kjerstad	1.048
Heston Kjerstad	.302	Coby Mayo	4	Zach Watson	16	Zach Watson	4	Cesar Prieto	1.017
Coby Mayo	.265	Zach Watson	4	John Rhodes	14	Billy Cook	3	Coby Mayo	.905
Zach Watson	.261	Billy Cook	3	Billy Cook	13	Heston Kjerstad	3	Zach Watson	.779
Jacob Teter	.188	Cesar Prieto	3	Coby Mayo	12	Cesar Prieto	3	Billy Cook	.587
Player	2B	Player	3B	Player	XBH	Player	К	Player	BB
Coby Mayo	9	Heston Kjerstad	3	Heston Kjerstad	17	Billy Cook	31	Coby Mayo	18
Cesar Prieto	8	Coby Mayo	1	Coby Mayo	14	Coby Mayo	28	Donta' Williams	11
Zach Watson	6	Cesar Prieto	1	Cesar Prieto	12	Donta' Williams	26	Heston Kjerstad	10
Heston Kjerstad	5	Zach Watson	1	Zach Watson	11	Heston Kjerstad	21	Jacob Teter	10
Ramon Rodriguez	4	Donta' Williams	1	Billy Cook	6	John Rhodes	21	Billy Cook	9

GAMES BY LINEU	P Positio	ON (OPS)								Mul	гі-Н	IT G		Nuli	rı-Rl	BI G		Ном	e Ru	и Ти	RACK	(ER		
Player	1st	2nd	3rd	4th	5th	6th	7th	8th	9th	2 H	3 H	4+ H	Tot H	2 RBI	3 RBI	4+ RBI	Tot RBI	Solo	2R	3R	GS	Tot	GA Tie	Last
Billy Cook	6 (.507)			3 (.808)	2 (.125)	6 (.846)	5 (.611)		3 (.111)	2	1		3	1	3		4		2	1		3	1	5/7 v ERI
Randy Florentino					1 (.000)	1 (1.000)	1 (.200)	2 (.393)	7 (.190)				0				0					0		
Shayne Fontana				1 (.000)	3 (.717)		2 (.873)	1 (1.000)		2			2				0					0		
Heston Kjerstad	9 (.964)	17 (1.116)	1 (.333)							10	1		11	3	1		4	9				9	4	5/11 @ HBG
Mark Kolozsvary				1 (.500)									0				0					0		
Gilbert Lara					1 (1.750)	1 (.000)	4 (.867)	2 (.250)	8 (.452)	4	1		5	2	1		3			1		1	1	5/7 v ERI
Coby Mayo	1 (.400)	12 (.952)	14 (.952)	1 (.200)						6	5		11	2	1		3	4				4	1	5/11 @ HBG
Connor Pavolony								4 (.250)	1 (.000)				0				0					0		
Erison Placencia								1 (.500)	1 (.333)				0				0					0		
Cesar Prieto	7 (.785)	1 (1.500)	12 (1.144)	9 (.990)						9	5	1	15	2	1		3	2	1			3	2	5/11 @ HBG
John Rhodes			1 (.400)	2 (.572)	11 (.549)	3 (.899)				4			4	3	1		4		1			1	1	4/9 @ HFD
Ramon Rodriguez			1 (2.083)	1 (2.333)	3 (.091)		4 (.393)	5 (.801)	2 (1.000)	2	1		3				0					0		
Noelberth Romero							2 (.286)	1 (.000)	6 (.374)	1			1				0					0		
Anthony Servideo						1 (.000)	1 (.500)	4 (.501)	3 (.444)	2			2				0					0		
Jacob Teter				1 (1.000)		3 (.666)	7 (.339)	9 (.531)	1 (.500)	3			3				0					0		
Zach Watson	5 (.768)			8 (.637)	4 (1.305)	4 (.462)	1 (.500)		1 (1.250)	6			6	3	2		5	2	2			4	1	5/6 v ERI
Donta' Williams	1 (.000)			3 (1.042)	5 (.286)	11 (.457)	2 (.619)	1 (.750)		1			1		1	1	2					0		
Team Totals										52	14	1	67	16	11	1	28	17	6	2	0	25	11 0	

FIELDING STATISTICS



					•					
Name	G	GS	SB	CS	SB%	PB	E	Fld%	ERA	CI
Ramon Rodriguez	15	14	11	3	.786	1	1	.992	3.78	0
Randy Florentino	11	9	13	3	.813	2	2	.980	6.08	0
Connor Pavolony	5	5	3	3	.500	1	0	1.000	2.51	0
Mark Kolozsvary	1	1	1	0	1.000	0	0	1.000	3.38	0

BATTING INFORMATION

BILLY COOK

BILLY	LUU	K					DRAFT - 10	тн RD 202	1 (PEP	PERDINE)
		ast Five	Games				Sp	lits (With	BOW	/)
Date	H-AE	3 RBI	HR	K	BB	SB	Split	AÙG	HR	′K/BB
5-6 v ERI	2-4	3	1	0	0	0	Home	.231	3	3.1
5-7 v ERI		3	1	0	0	0	Away	.125	0	4
5-9 @ HBC		0	0	2	0	0	VLHP	.182	1	3.3
5-10 @ HB		0	0	1	1	0	VRHP	.186	2	3.5
5-11 @ HB	<u>G 1-5</u>	1	0	3	0	0	RISP	.286	2	2.7
				Caree						
Yr	G	AVG	HR	RBI	OPS		R	K	BB	SB
2021	29	.263	6	29	.819		20	41	9	10
2022	112	.221	15	65	.720		49	139	34	25
2023	25	.185	3	13	.58		15	31	9	3
Career	166		24	107	.718	8 32	84	211	52	38
			Highs						v. Sta	
	н	RBI	THR		K	BB	SB	Pull%		37.3%
Season	3(1x)	3(3x)	1(3x)		3x)	1(9x)	1(3x)	Oppo%		33.9%
ocuson	5-7	5-7	5-7		-11	5-10 2(6x)	4-21	SwStr%		12.8%
Career	Carpor $4(1x) 9(1x) 3(1x) 4(6x)$						2(5x)	GB/FB		0.5
-	9-4-21	9-4-21	9-4-21	5-2	1-22	8-27-22	8-31-22	Pit/PA		4
Streaks	Hitting On-Base									
Active					2-8					
Longest	+5 5/3-5/7 9-19 +8 4/6-4/16 5-33									
209001	-5	4/15-4/20	()-16		-3	4/23-4/25		0-12	
	G	uick Hit: 2	SB in 1	st 2G	of sea	son, only	one since			

Quick Hit: 2 SB in 1st 2G of season, only one since Finished with the second-most triples, fourth-most stolen bases, and sixth most strikeouts across the Orioles' system in 2022. Also finished with the seventh-most extra-base hits, eighth-most home runs and RBI, and ninth-most doubles, all with the seventh-most games played across the system. *J* Had best month of the season in August, where he hit. 305 with five home runs, 21 RBI, seven stolen bases, and a .977 OPS. *J* Hit. 233 (5-for-19) with a double, four RBI and three stolen bases in postseason action with High-A Aberdeen. *J*. Began 2021. Batted .258 for the Shorebirds across 22 games with six home runs, 25 RBI and seven steals. Had a historic three home run, nine RBI performance, which included two grand slams, for the Shorebirds on September 4, 2021, against the Carolina Mudcats. *J*/ Regular starter all four years at Pepperdine, where he finished ninth in program history with 26 home runs, including a conference-leading 17 as a senior in 2021. Had a three-home run performance on May 22 against BYU.

RANDY FLORENTINO

L/R | 5'11" | 182 LBS | 7/5/2000 MILB FREE AGENT - 2023

R/R | 6'1" | 200 LBS | 1/7/1999

	L	ast Five	Games			Splits (With BOW)				')
Date	H-AB	RBI	HR	K	BB	SB	Split	AVG	HR	K/BB
5-7 v ERI		0	0	0	0	0	Home	.059	0	0.7
5-9 @ HB0		1	0	0	0	0	Away	.067	0	0
5-10 @ HB	G 0-1	0	0	0	0	0	vLHP	.091	0	2
5-11 @ HB	G 0-4	0	0	0	1	0	VRHP	.048	0	0.2
5-12 @ HB	G 0-1	0	0	0	0	0	RISP	.000	0	0.5
	-				r Stats		_			
Yr	G	AVG	HR	RBI	OP		R	K	BB	SB
2018	60	.309	6	35	1.00		48	51	53	8
2019	40	.243	2	21	.67		18	41	25	0
2021	52	.148	3	12	.49	1 5	19	54	20	2
2022	51	.242	4	25	.68		24	44	21	2
2023	14	.139	0	3	.45		2	3	5	0
Career	217	.235	15	96	.72	2 32	111	193	124	12
			Highs						v. Sta	
	Н	RBI	HR		K	BB	SB	Pull%		9.4%
Season	3(1x)	2(1x)	0(14x)		(3x)	2(1x)	0(14x)	Oppo%		9.4%
oodoon	4-14	4-14	5-12		-29	5-3	5-12	SwStr%		8.8%
Career	3(9x)	4(1x)	2(1x)		(2x)	3(6x)	1(12x)	GB/FB		1.1
	4-14-23	6-9-18	6-9-18	9-	3-22	8-20-22	8-20-22	Pit/PA		3.5
Streaks	-		ting					-Base	0.4	
Active	-5	5/7-	0-14		-1	5/12-		0-1		
Longest	+1	5/6	1-3		+3	4/27-5/6				
	-5	5/7-)-14		-1	5/12-		0-1	
				Quic	k Hit					

Began 2023 in Single-A Delmarva, where he went 3-for-4 at the plate with a double and 2 RBI in a single game of action on 4/14. // Claimed by the Orioles' organization off waivers from the Texas Rangers' system on 12/7/22. // Spent all of 2022 at High-A Hickory, where he hit. 242 in 51 games with four home runs and 25 runs batted in. // Spent 2021 at Single-A Down East. Hit. 148 in 52 games, with just three home runs and 21 runs batted in. // The majority of his 2019 season was played with the AL Rangers, where he hit. 243 in 39 games, and was promoted to Short-A Spokane at the end of the season, where he only featured in one contest. // Was a DSL All-Star in 2018, when he hit. 309 in 60 games, with 29 of his 59 hits going for extra bases. // Signed by the Rangers as an international free agent in July of 2017 out of San Juan De La Manguana in the Dominican Republic.

HESTON K IERSTAD

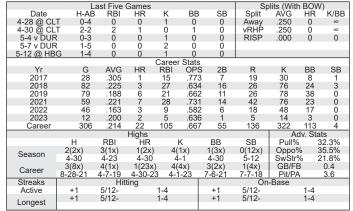
L/R | 6'3" | 205 LBS | 2/12/1999

ILJIC						DRAF	T - 1ST RD 2	2020, #2 0	VR (AF	(KANSAS
	1	Last Five	Games				Sp	lits (With	BOW	()
Date	H-AE	3 RBI	HR	K	BB	SB	Split	AÙG	HR	K/BB
5-6 v ERI	2-5	0	0	1	0	0	Home	.339	7	2.4
5-9 @ HB0			0	0	0	0	Away	.250	2	1.8
5-10 @ HB		0	0	2	1	0	VLHP	.346	1	2.5
5-11 @ HB			1	2	1	0	VRHP	.288	8	2
5-12 @ HB	G 2-4	1	0	0	0	0	RISP	.182	0	5
_					r Stats					
Yr	G	AVG	HR	RBI	OPS		R	K	BB	SB
2022	65	.309	5	37	.851		45	64	29	1
2023	27	.302	9	16	1.048		19	21	10	3
Career	92	.307	14	53	.912	22	64	85	39	4
			Highs						lv. Sta	
	Н	RBI	HR		K	BB	SB	Pull%		0.7%
Season	3(1x)	3(1x)	1(9x)		(5x)	2(1x)	1(3x)	Oppo%		27.9%
0003011	4-13	5-4	5-11		-11	4-7	4-16	SwStr%		6.6%
Career	3(6x)	3(3x)	1(14x)	4	(1x)	2(6x)	1(4x)	GB/FE		1.2
-	4-13-23	5-4-23	5-11-23	3 7-2	28-22	4-7-23	4-16-23	Pit/PA	·	3.6
Streaks										
Active	+2	5/11-		4-9		+17	4/20-		21-67	
Longest	+6	5/2-5/9								
Longoot		4/23-4/26		0-7		-1	4/18		0-4	
	Quick H	it: All 9HR	are solo	. 5 Ha	ave bee	en when I	eading off	inning		

Quick Hit: All 9HR are solo. 5 Have been when leading off inning Enters 2023 as the No. 6 overall prospect in the Orioles' system, and the 80th overall prospect in baseball, per MLB.com // Went 12-for-27 (44 BA) for the Orioles in Spring Training, including hitting two home runs, in his spring training debut, finishing with a team-high three. // 2022 Arizona Fall League MVP, where he slashed 357/385/622 with five home runs, nine doubles and 17 RBI through 22 games for Scottsdale. // Was named an Organization All-Star for the Orioles after a successful 2022 campaign between Single-A Delmarva and High-A Aberdeen. Missed the first two months of 2022 with a hamstring injury sustained in Spring Training. Upcon activation on 6/10, hit 463 with a 1.201 OPS and 17 RBI for Delmarva in 22 games, before being promoted to Aberdeen on 7/13. Struggled to maintain torid offensive pace with the InoRifds but finished the regular season going 9-for-31 with four extra base hits before going 6-for-23 with six RBI in six, postseason contests. // Did not participate in game action each of his first two seasons with the organization, due to myocarditis. Did not make professional debut until two years and one day after his draft selection. // Selected second overall by the Orioles in 2020 out of Arkansas. Was a three-year starter for the Razohacks, finishing with a career 343 BA, 421 OBP, 129 RBI and 37 HR (7th in school history). Honors in college include 2x All-SEC Second Team (2018, 2019). 2x Golden Spikes Watch List (2019, 2020), Preseason First Team All-American (2020), Freshman All-American and SEC Freshman of the Year (2018). Made College World Series twice with Razohacks, including the Finals in 2018. // Selected in the 36th round of the 2017 MLB Draft by Seattle prior to deciding to play at Arkansas.

MARK KOLOZSVARY

R/R | 5'7" | 185 LBS | 9/4/1995 WAIVERS - 2022 (CIN)



Quick Hit:

Quick Hit: Began season in Triple-A Norfolk after being a NRI to Orioles' Spring Training, where he went 3-for-13 with a double in 11 games. // Claimed by the Orioles off waivers from the Reds' organization on 8/14/22. // Had two stints in the majors with Cincinnati last season – one in April, and one spanning through parts of July into early August. Appeared in 10 games, going 4-for-20 (200) at the plate with two doubles, a home run, and three runs batted in. Spent most of the rest of the season in Triple-A Louisville, where he hit. 168 in 42 games with three home runs and seven RBI. // Bounced between Double-A Chattanooga and Louisville in 2021, hitting 233 in 40 Double-A contests with 16 extra-base hits and a 341 on-base percentage, while hitting just. 190 with a 299 on-base percentage in 19 Triple-A games. // Was a part of the United States national baseball team that qualified and competed in the 2020 Summer Olympics in ToKyo (played in 2021 due to COVID-19 pandemic). Went 4-for-21 at the plate en route to winning a silver medal with his country, who fell to Japan in the gold medal game. // Originally a 7th round pick of the Reds in 2017 after playing collegiately at Florida, where he was a part of the 2017 College World Series team. o stints

COBY	МА	0		DrA	FT - 4T	н Rd 2020	R/R 6'	5″ 215 LE Stonemai		
		Last Five C	Games				Sp	lits (With	BOW	/)
Date	H-A	B RBI	HR	Κ	BB	SB	Split	AÙG	HR	K/BB
5-7 v ERI	0-2	2 0	0	1	0	0	Home	.268	0	2
5-9 @ HBC	G 1-2	2 0	0	1	2	0	Awav	.262	4	1.2
5-10 @ HB		0	0	2	2	0	VLHÝ	.095	1	1.2
5-11 @ HB	G 2-4	2	1	2	1	Ó	VRHP	.312	3	1.7
5-12 @ HB		0	0	1	0	0	RISP	.250	0	1.6
			(Caree	r Stats		· · · · · · · · · · · · · · · · · · ·			
Yr	G	AVG	HR	RBI	OPS	5 2B	R	K	BB	SB
2021	53	.319	9	41	.981	1 14	46	40	29	11
2022	104	1 .247	19	69	.782	2 20	72	114	40	5
2023	28	.265	4	12	.905	59	17	28	18	0
Career	18	5.269	32	122	.856	6 43	135	182	87	16
			Highs						v. Sta	ts
	н	RBI	ЪНR		K	BB	SB	Pull%	4	17.8%
Season	3(1x)	3(1x)	1(4x)	3(1x)	2(5x)	0(30x)	Oppo%	2	24.6%
Season	5-4	5-4	5-11	4	-26	5-10	5-12	SwStr%	ъ́ 1	10.4%
Career	3(9x)	6(1x)	2(3x)	4(2x)	3(2x)	2(2x)	GB/FB		0.9
Gareer	5-4-23	9-15-22	5-19-22	9-8	3-22	9-11-22	8-6-21	Pit/PA		4.1
Streaks		Hitt	ing				On	-Base		
Active	-1	5/12-	Ŭ ()-4		-1	5/12-		0-4	
Longest	+4	4/23-4/29	9 5-13 +8 4/2			4/23-5/5		0-26		
Longest	-3	4/11-4/13	0-1	4, 3K		-2	4/11-4/12	0	-9, 2k	(
				Quic	k Hit:					

Quick Hit: Gouick Hit: 5 for 18 with 3 doubles for the Orioles in 2023 Spring Training, including multiple balls with an exit velo above 109 moh – one of only two Orioles to do so on record this spring, Jf Enters 2023 beason as the 10th overall Orioles. prospect and the No. 9 third base prospect in baseball, per MLB Fripeline. // Finished 2022 lied for the third-most home runs across the Orioles' system, along with the sixth-most RBI and the eighth-most XBH despite missing 36 games. Also had the system's eighth-best slugging percentage last season. 17 errors were fifth-most in the Orioles' system. His 7 errors for Bowie were third-most on the Baysox. // Promoted to Bowie on 6/28, but only featured in three games before being put on the IL on 7/11 through 8/0 due to back spasms. Had a career-high 6 RBI against Akron on 9/15 – had two hits on the night, including a grand slam. // Began the season with High-A Aberdeen, Isashing. 250/.326/.479 in 63 games with 3 home runs and 42 RBI. Half of his hits (32 of 64) were for extra bases. // Split time in 2021 between the FCL Orioles and Single-A Delmarva. Earned promotion to the Shorebirds on 8/17 after hitting. 329 in 26 games between the FCL Orioles and Single Maley Stoneman Douglas HS in Florida, the same school that three-time All-Star Anthrony Rizzo attended, in additor to Marlins starting pitcher Jesus Luzardo. Mayo was originally committed to play at the University of Florida before signing.

FRISON PLACENCIA

R/R | 6'1" | 170 LBS | 12/31/2001

LINISO							INTERNA	TIONA FRE	E AGE	NT - 2019
	L	ast Five	Games				Sp	lits (With	BOW	/)
Date	H-AB	RBI	HR	K	BB	SB	Split	AÙG	HR	΄ Κ/BB
5-5 @ BRł		0	0	1	0	0	Away	.167	0	1
5-6 @ BRł	K 1-2	0	0	0	0	1	vLHP	.000	0	00
5-7 @ BRł	K 1-3	0	0	1	0	0	VRHP	.250	0	0
5-10 @ HB		1	0	1	0	0	RISP	.500	0	00
5-12 @ HB	G 0-2	0	0	0	1	0				
			C	Career	Stats					
Yr	G	AVG	HR	RBI	OPS		R	K	BB	SB
2019	26	.345	0	10	.905		22	19	25	2
2021	33	.217	0	12	.568	3 3	12	42	14	1
2022	43	.145	1	5	.425		9	61	14	2
2023	10	.133	0	1	.294		0	10	1	1
Career	112	.217	1	28	.586	6 7	43	132	54	6
			Highs						v. Sta	
	Н	RBI	ĞНR		K	BB	SB	Pull%		10.0%
Season	1(4x)	1(3x)	0(12x)		1x)	1(3x)	1(1x)	Oppo%		35.0%
Jeason	5-10	5-10	5-12		29	5-12	5-6	SwStr%		22.0%
Career	3(2x)	2(4x)	1(1x)		3x)	3(3x)	1(6x)	GB/FB		2.2
Career	9-9-21	9-9-21	6-10-22	4-29	9-23	7-24-21	5-6-23	Pit/PA		4
Streaks			tting					-Base		
Active	-1	5/11-)-2		+2	5/10-		1-6	
Longest	+1	5/10	1	1-4						
	•									

Quick Hit:

Opened 2023 season with High-A Aberdeen. Made season debut on 4/21 after beginning season on development list, // Spent 2022 rotating amongst Aberdeen, Single-A Delmarva, and the FCL Orioles. Played 21 games for Delmarva, 20 for Aberdeen, and two for the FCL Orioles, but hit no higher than . 164 at any individual level. Lone professional home run came for Aberdeen on 61/0 as a go-ahead solo shot in the eighth to clinch a 4-3 win over Brooklyn. // Spent all of 2021 with the GCL Orioles but was limited to 33 games after being placed on the injured list from late July to mid-August. // Spent 2019 playing in the Dominican Summer League after signing for the Orioles in July out of the Dominican Republic.

BATTING INFORMATION

CESAR PRIETO

Last Five Games Splits (With BOW) Date H-AB RBI HR K BB SB Splits (With BOW) 5-7 v ERI 1-2 1 0 0 0 Home 318 2 0.7 5-9 @ HBG 3-5 0 0 1 0 0 Away 520 1 0.7 5-10 @ HBG 2-4 0 0 0 0 VLPP 313 1 1 5-11 @ HBG 2-3 0 0 1 0 NRP 200 3 3 2022 115 .273 11 57 .718 28 57 74 20 5 2023 29 .405 3 12 1.017 8 17 6 8 3 Career 144 .299 14 69 .778 36 74 80 28 8 Season 5-11 4-7 5-11	CESAK	R PRI	ETO					INTERNAT	IONAL FRE		
$ \begin{array}{c c c c c c c c c c c c c c c c c c c $		L	ast Five	Games				Sp	lits (With	BOW	/)
5-9 @ HBG 3-5 0 0 1 0 0 Away 520 1 0.7 5-10 @ HBG 2-4 0 0 0 0 0 vLHP .313 1 1 5-11 @ HBG 4-5 2 1 0 0 0 vLHP .313 1 1 5-12 @ HBG 2-3 0 0 0 1 0 RISP .280 1 3 Career Stats 2022 115 .273 11 57 .718 28 57 74 20 5 2023 29 .405 3 12 1.017 8 17 6 8 3 Career 144 .299 14 69 .778 36 74 80 28 8 Career 143 .1(x) .1(3x) 1(6x) .2(1x) 1(3x) Dppo% 36.4% 6.4%	Date	H-AE	3 RBI	HR	K	BB	SB				
$ \begin{array}{c ccccccccccccccccccccccccccccccccccc$	5-7 v ERI	1-2	1	0	0	0	0	Home	.318	2	0.7
5-11 0 HBG 2-5 2 1 0 0 0 VRHP 440 2 0.6 5-12 0 HBG 2-3 0 0 0 1 0 RIP .440 2 0.6 5-12 0 HBG 2-3 0 0 0 1 0 RIP .280 1 3 Yr G AVG HR RBI OPS 2B R K BB SB 2023 29 .405 3 12 1.017 8 17 6 8 3 Career 14/4 .299 14 69 .778 36 74 80 28 8 Career 4(1x) 3(1x) 1(3x) 1(6x) 2(1x) 1(1x) 0pp.% 36.4% Season 5-11 4-7 5-11 5-9 4-19 4-25 SwSh7% 6.5% Career 4(3x) 5(1x)	5-9 @ HBC	G 3-5	0	0	1	0	0	Away	.520	1	0.7
5-12 @ HBG 2-3 0 0 1 0 RISP .280 1 3 Yr G AVG HR RBI OPS 2B R K BB SB 2022 115 .273 11 57 .718 28 57 .74 20 5 2023 29 .405 3 12 1.017 8 17 6 8 3 Career 144 .299 14 69 .778 36 74 80 28 8 H RBI HR K BB SB Pull% 43.6% Season 4(1x) 3(1x) 1(3x) 1(6x) 2(1x) 1(3x) 0ppo% 36.4% Season 4(1x) 3(1x) 2(1x) 2(1x) 1(3x) 0ppo% 36.4% Career 4(3x) 5(1x) 2(1x) 2(1x) 1(8x) 65/FB 1.7 5-11 <td></td> <td></td> <td></td> <td>0</td> <td>0</td> <td>0</td> <td>0</td> <td>VLHÝ</td> <td>.313</td> <td></td> <td>1</td>				0	0	0	0	VLHÝ	.313		1
Yr G AVG HR RBI OPS 2B R K BB SB 2022 115 2.73 11 57 718 28 57 74 20 5 2023 29 .405 3 12 1.017 8 17 6 8 3 Career 144 .299 14 69 .778 36 74 80 28 8 Highs H RBI HR K BB SB Pull% 43.6% Season 5-11 4-7 5-11 5-9 4-19 4-25 SwStr% 6.5% Career 4(1x) 5(1x) 2(1x) 2(1x) 1(3x) Oppo% 36.4% Career 4(1x) 5(1x) 2(1x) 2(2x) 1(8x) BB/FB 1.7 Career 4(1x) 5(1x) 2(1x) 2(1x) 2(2x) 1(8x) BB/FB 3.2			2	1	0	0	0	VRHP		2	
Yr G A/G HR RBI OPS 2B R K BB SB 2022 115 .273 11 57 .718 28 57 74 20 5 2023 29 .405 3 12 1.017 8 17 6 8 3 Career 144 .299 14 69 .778 36 74 80 28 8 H RBI HR K BB SB Pull% 43.6% 0.28 8 Season 5-11 4-7 5-11 5-9 4-19 4-25 SwStr% 6.5% Career 4(3x) 5(1x) 2(1x) 2(15x) 2(2x) 1(8x) GB/FB 1.7 5-11-23 6-29-22 4-15-22 4-19-23 4-25 SwStr% 6.5% Career 4(3x) 5(1x) 2(1x) 2(1x) 1(8x) GB/FB 1.7	5-12 @ HB	G 2-3	0	0	0	1	0	RISP	.280	1	3
$\begin{array}{c ccccccccccccccccccccccccccccccccccc$	-				aree	r Stats					
$ \begin{array}{c ccccccccccccccccccccccccccccccccccc$	Yr	G	AVG	HR	RBI	OPS	S 2B	R	K	BB	SB
Career 144 .299 14 69 .778 36 74 80 28 8 Highs Highs Highs Adv. Stats Adv. Stats Adv. Stats Season 4(1x) 3(1x) 1(3x) 1(6x) 2(1x) 1(3x) 9pp0% 36.4% Career 4(3x) 5(1x) 2(1x) 2(1x) 1(3x) 9fk 6.5% Career 4(3x) 5(1x) 2(1x) 2(1x) 1(8x) 6B/FB 1.7 Streaks Hitting Mitting 0n-Base 0n-Base 3.2 Active +10 5/2- 20-40 +10 5/2- 20-40 +11 4/7-4/20 20-45, HR +11 4/7-4/20 20-45, HR	2022	115	.273		57	.718			74		5
Highs Adv. Stats Season 4(1x) 3(1x) 1(3x) 1(3x) 2(1x) 1(3x) Oppo% 36.4% Season 5-11 4-7 5-11 5-9 4-19 4-25 Swfr% 6.5% Career 5-11-23 6-29-22 4-12-22 9-15-22 4-19-23 4-25-23 Fi/FPA 3.2 Streaks Hitting Hitting 4-10 5/2- 20-40 +10 5/2- 20-40 + 10 5/2- 20-40 +11 4/7-4/20 20-45, HR H1 4/7-4/20 20-45, HR	2023	29	.405	3	12	1.01	78	17	6	8	3
$ \begin{array}{c c c c c c c c c c c c c c c c c c c $	Career	144	.299	14	69	.778	3 36	74	80	28	8
Season 4(1x) 3(1x) 1(3x) 1(6x) 2(1x) 1(3x) Oppo% 36.4% Season 5-11 4-7 5-11 5-9 4-19 4-25 SW1% 6.5% Career 4(3x) 5(1x) 2(1x) 2(1x) 2(2x) 1(8x) GB/FB 1.7 Streaks Hitting On-Base On-Base Active +10 5/2- 20-40 +10 5/2- 20-40 +11 4/7-4/20 20-45, HR +11 4/7-4/20 20-45, HR				Highs					Ad	v. Sta	ts
Season 5-11 4-7 5-11 5-9 4-19 4-25 Swftr% 6.5% Career 4(3x) 5(1x) 2(1x) 2(15x) 2(2x) 1(8x) GB/FB 1.7 Streaks Hitting 4-19-23 4-25-23 Pit/PA 3.2 Streaks Hitting On-Base 20-40 +10 5/2- 20-40 Longet +11 4/7-4/20 20-45, HR +11 4/7-4/20 20-45, HR			RBI	HR					Pull%	4	3.6%
Streaks Hitting On-Base Active +10 5/2- 20-40 +11 4/7-4/20 20-45, HR +11 4/7-4/20	Saaaan	4(1x)	3(1x)	1(3x)	1(6x)	2(1x)		Oppo%	5 3	36.4%
Career 5-11-23 6-29-22 4-22-22 9-15-22 4-19-23 4-25-23 Pit/PA 3.2 Streaks Hitting On-Base Active +10 5/2- 20-40 +10 5/2- 20-40 Longest +11 4/7-4/20 20-45, HR +11 4/7-4/20 20-45, HR	Season		4-7	5-11					SwStr%	ό Ι	6.5%
Streaks Hitting On-Base Active +10 5/2- 20-40 +10 5/2- 20-40 Longert +11 4/7-4/20 20-45, HR +11 4/7-4/20 20-45, HR	Carran	4(3x)	5(1x)	2(1x)	2(1	15x)	2(2x)	1(8x)	GB/FB		1.7
Active +10 5/2- 20-40 +10 5/2- 20-40 Longest +11 4/7-4/20 20-45, HR +11 4/7-4/20 20-45, HR	Career	5-11-23			9-Ì	5-22	4-19-23				3.2
+11 4/7-4/20 20-45, HR +11 4/7-4/20 20-45, HR	Streaks		Hit	Hitting On-Base							
	Active	+10	5/2-				+10	5/2-			
	Longoot	+11	4/7-4/20	20-4	5, HF	र	+11	4/7-4/20	20-	-45, H	IR

L/R | 5'9" | 175 LBS | 5/10/1999

Quick Hit: Had B2B 3H games in 2nd and 3rd game of the season, 5 total Enters the 2023 season as the No. 18 overall prospect in the Orioles' system, per MLB Pipeline. // 2023 NRI – 3-for-14 in game action. // Hit 189 in 10 games for Scottsale in the 2022 Arizona Fall League, with five of his ten hits being for extra bases. // Tenth in Orioles' system in overall average and fifth in doubles. // 22 doubles for Bowie was third-highest total on Baysox in 2022. // Hit. 221 overall vs LHP and. 285 vs RHP. // Spent hine days on the Injured List in early May with a Grade 1 Hamstring Sprain. // 2022 was his professional season in America. Opened the year with High-A Aberdeen, and slashed. 340/.331/.619 with seven home runs and 20 RBI in 25 games. Finished his stint in High-A with a 10-game hit streak. Upon promotion, saw his average drop each of his four months in Bowie starting in June, going from. 281 to hitting. 163 in September, but maintained steady power numbers, despite being heralded as more of a contact hitter prior to signing with the Orioles. // Played for parts of four seasons in the Cuban National Series, the primary professional league in the country. He played most of his career with Elefantes de Cienfuegos in his hometown. In his complete foreign career, he slashed. 370/.433/.520 with 11 home runs and 39 runs driven in over 157 games. He was amid a league-ecord 44-game hitting streak when his career in Cuba ended upon defecting. // Played with the Cuban National Team or four seasons, before defecting on May 27th, 2021, when the Cuban National Team arrived in Maim to complete the 2021 Olympic Baseball Qualifiers. // Upon arriving in the United States, trained with 10-year MLB text Andres Blanco as a fielding coach. Quick Hit: Had B2B 3H games in 2nd and 3rd game of the season, 5 total

NOELE	BERT	'H RC)ME	RC)		R/R 6			2/5/2001 19 (BOS)
		Last Five (Games				Sp	lits (With	BOW	/)
Date	H-A	B RBI	HR	К	BB	SB	Split	AÙG	HR	K/BB
5-7 v ERI	1-4	0	0	2	0	0	Home	.167	0	7
5-9 @ DE	0-2	2 1	0	1	0	0	Away	.067	0	4
5-10 @ HB		0	0	3	0	0	VLHÝ	.200	0	00
5-11 @ HB		5 1	0	0	0	0	VRHP	.087	0	3.5
5-12 @ HB) ()	0	0	0	0	RISP	.222	0	2
			(Caree	r Stats					
Yr	G	AVG	HR	RBI	OPS	6 2B	R	K	BB	SB
2019	58	.273	2	31	.681	7	29	32	18	4
2021	40	.229	3	15	.670) 8	22	28	13	3
2022	104		9	48	.634		50	81	30	17
2023	18							1		
Career	220	.237	14	97	.639	35	105	159	64	25
			Highs					Ac	dv. Sta	its
	Н	RBI	HR		К	BB	SB	Pull%		12.9%
0	2(3x)	1(3x)	0(18x)	30	(1x)	1(3x)	1(1x)	Oppo%	6 3	35.7%
Season	5-4	5-11	5-12		-10 [´]	<u>5</u> -4	4-14	SwStr?		17.2%
0	3(4x)	4(2x)	2(1x)		(3x)	3(1x)	2(1x)	GB/FE		1.2
Career	9-1-22	8-27-22	7-29-21	5-1	0-23	6-4-19	6-4-22	Pit/PA		3.9
Streaks		Hitt	ina					-Base		
Active	+1	5/11-		1-5		+1	5/11-		1-5	
	+1									
Longest	-2	4/19-4/30		0-6		-2	4/19-4/30		0-6	
				Quic	k Hit:					

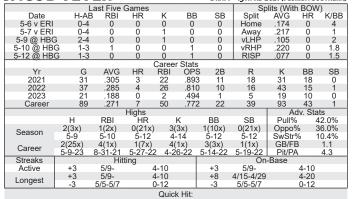
Began 2023 season with High-A Aberdeen. Went 6-for-23 (261) with three doubles and a stolen base through six games. // Spent all of 2022 at Single-A Delmarva. Hit 309 against left-handed pitching in 2022 (17-for-55). Played across the infield with five starts at first base, 29 starts at second base. 14 starts at shortstop, and 43 starts at third base. However, his 12 errors were second-most on Shorebirds. // Injured at the end of the 2021 season playing for the FCL Orioles, ending his season on 97. // Was acquired by Baltimore in July of 2019 alongside OF Eli Prado when the Orioles sent RHP Andrew Cashner to the Boston Red Sox. Split time in 2019 between the Dominican Summer League teams for both the Orioles and Red Sox organizations. // Signed by the Red Sox in July of 2018 as an international free agent out of Caracas, Venezuela

ANTH	ONY	SER	VID	EO			L/R 5 DRAFT - 3	10" 175 RD RD 202		
		ast Five						lits (With		
Date	H-AE		HR	К	BB	SB	Split	AVG	HR	′ K/BB
5-6 v ERI		0	0	3	0	0	Home	.167	0	00
5-7 v ERI	2-3	0	0	1	0	0	Away	.222	0	~~~~~~~~~~~~~~~~~~~~~~~~~~~~~~~~~~~~~~~
5-10 @ HB		0	0	0	0	0	VLHÝ	.222	0	~~~~
5-11 @ HB	G 2-5	1	0	2	0	0	VRHP	.167	0	00
5-12 @ HB	G 0-4	0	0	4	0	0	RISP	.000	0	00
				Career \$						
Yr	G	AVG	HR	RBI	OPS		R	K	BB	SB
2021	20	.246	0	7	.800		24	26	28	4
2022	24	.123	1	5	.459		6	33	16	0
2023	20	.164	1	4	.554		13	38	12	0
Career	64	.174	2	16	.604	8	43	97	56	4
			Highs						v. Sta	
	Н	RBI	HR	K		BB	SB	Pull%		8.3%
Season	2(3x)	2(1x)	1(1x)	5(1)		3(1x)	0(35x)	Oppo%		24.1%
Jeason	5-11	4-21	4-21	8-1		6-11	5-12	SwStr%		2.9%
Career	3(1x)	3(1x)	1(2x)	5(1)	x)	3(3x)	1(4x)	GB/FB		1.9
-	5-23-21	5-23-21	4-21-23	<u>8-18</u>	-22	<u>6-11-22</u>	5-23-21	Pit/PA		4.4
Streaks			ting					-Base		
Active	-1	5/12-)-4		-1	5/12-		0-4	
Longest	nest +3 5/3-5/11 5-12 +3 5/3-5/11 5-12									
20.19001	-1	4/27	()-4		-1	4/27		0-4	
				Quick	Hit:					

Began season in Single-A Delmarva. // Last season, was promoted to Delmarva on 6/21/22 but was placed on injured list after just nine Single-A games on 7/16 with a groin strain. Activated on 8/9 but spent remainder of season with FCL Croices. // Spent all of 2021 with Single-A Delmarva but was limited to 20 games after being placed on the 7-day injured list on 6/5 and transferred to the 60-day injured list on 7/28 after being season with Sis season. // Drafted by the Orioles out of 00e Miss, where he was two-year collegiate teammates with Baysox pitcher Houston Roth. 2020 Second Team All-American after ranking top-10 nationally with 24 walks (2nd) and a. 575 on-base percentage (9th). 2018 SEC All-Freshman Team selection. // Played on 2019 Hyannis Harbor Hawks in the Cape Cod Collegiate Summer League with fellow Orioles prospect Jordan Westburg. // Grandfather, Curt Blefary, had 8-year NLB career that included a 1965 AL Rookie of the Year award and 1966 World Series championship with the Baltimore Orioles.

JACOB TETER

L/L | 6'6" | 225 LBS | 2/26/1999 DRAFT · 13TH RD 2021 (FLORIDA SOUTHERN)



Dealt with injuries in the second half of 2022 that halted his production. Hit .308 in the month of May with three home runs, six doubles, and 17 runs batted in, but only registered 12 at-bats the remainder of the season. Placed on the injured list June 21, before being briefly removed, then reinstated on July 3 for the remainder of the season. If Began 2027 playing seven games for the FCL Orioles before promotion to Single-A Delmarva, where he slashed .316/420/.516 across 24 games, with three home runs and 20 runs batted in .// Started all four years at Division II Florida Southern, where he finished third in program history with 33 home runs, despite having two seasons shortened due to the COVID-19 pandemic (146 GP).

ZACH WATSON

R/R | 6'0" | 160 LBS | 6/25/1997 DRAFT - 3RD RD 2019 (LSU)

	, i i i i i i i i i i i i i i i i i i i	Last Five (Sp	lits (With	BOW	/)		
Date	H-AI		HR	K	BB		Split	AVG	HR	K/BB
5-6 v ERI	1-4		1	2	1	0	Home	.196	3	4
5-9 @ HBC			0	1	0	0	Away	.333	1	8
5-10 @ HB	G 1-4		0	1	0	0	VLHP	.185	1	00
5-11 @ HB			0	1	0	0	VRHP	.295	3	3
5-12 @ HB	G 2-4	0	0	0	0	0	RISP	.286	0	4
			(Caree	r Stats					
Yr	G	AVG	HR	RBI	OPS		R	K	BB	SB
2019	36	.224	5	17	.726		26	30	10	5
2021	105	.248	21	66	.762		63	122	22	24
2022	95		8	32	.577		40	123	20	5
2023	23	.261	4	16	.779	96	10	20	4	4
Career	259	.229	38	131	.694	1 44	139	295	56	38
			Highs					Ad	v. Sta	its
	н	RBI	HR		K	BB	SB	Pull%	e	51.4%
Season	2(6x)	3(2x)	1(4x)	2((5x)	1(4x)	1(4x)	Oppo%	2	20.0%
Season	5-12	4-23	5-6		5-6	5-6	4-29	SwStr%	5 1	15.0%
Career	3(9x)	6(1x)	2(2x)	3(16x)	2(2x)	3(1x)	GB/FB		0.8
Career	9-15-22	8-31-22	8-10-21	9-2	2-22	5-21-22	7-7-21	Pit/PA		3.4
Streaks		Hitt						-Base		
Active	+3	5/10-		5-13		+3	5/10-		5-13	
Longest	+6	4/18-4/26		3, HR	2	+7	4/18-4/26	9-2	27, H	R
Longest	-2	4/26-		0-7		-1	5/9		0-4	
	(Juick Hit: 3	4% K R	ate in	2022	22% so f	ar in 2023			

Quick Hit: 34% K Rate in 2022, 22% so far in 2023 Second-most strikeouts on the Baysox and the eighth-most across the Orioles' system in 2023. Second-most strikeouts on the Baysox and the eighth-most across the Orioles' system in 2022. // Hit a season-high. 290 in the month of September to close the season and hit .269 with a .333 OBP against left-handed pitching, versus a .168 average and .235 OBP vs right-handers. // Had a brief I stirt in late Mayleant Heft handed and a brief developmental list stirt from 8/17-8/30. Went on an 0-for-21 skif from 5/3 to 5/13 with the first three legs, including an RBI triple in the tenth inning of a Bowie loss, and hit a solo home run of his first at bat of the following game on 5/15. // Listed as the best defensive outfielder in the Orioles' organization entering 2022. // 21 home runs in 2021 ranked fourth in the Orioles system, behind only Kyle Stowers, Adley Rutschman, and Patrick Dorrian. Despite the high home run number, his .768 OPS was only good for 38th in the organization. // When combined with his 24 stolen bases, Watson was the only player in the system with a 20-20 season in 2021, and the first since DJ Stewart in 2017. // First selected by Boston in the 40th round of the 2018 draft but elected not to sign. // Played 49 games in Bowie, 56 in Aberdeen. In 2019, played 16 games in Delmarva, 20 in Aberdeen. // Two-time ABCA Gold Glove Team and SEC Ali-Defensive Team (2018, 2019) at LSU. Also was named to 2017 College World Series All-Tournament Team, as he went 9-for-26 (.346) with LSU losing in the Finals to Florida. // Played findle before arriving at LSU and was heralded as the fastest player in the state of Louisiana in high school.

DONTA' WILLIAMS

L/L | 5'10" | 185 LBS | 6/30/1999

			1113			DRAFT	- 4TH RD 2	2021 (/	Arizona)
	1	ast Five	Games			Sp	lits (With	BOW	/)
Date	H-AE	3 RBI	HR	K BE	3 SB	Split	AVG	HR	K/BB
5-6 v ERI	0-4	0	0	0 0	0	Home	.104	0	3
5-7 v ERI		0	0	0 0	1	Away	.214	0	1.8
5-9 @ HB0			0	0 1	0	VLHĎ	.091	0	5
5-11 @ HB	G 1-5		0	0 0	0	VRHP	.167	0	2.1
5-12 @ HB	G 1-4	0	0	2 0	0	RISP	.167	0	2
				areer Stat					
Yr	G	AVG		RBI OP		R	K	BB	SB
2021	27	.291	0	11 .80		28	17	23	5
2022	89	.223	5	45 .70		51	87	55	23
2023	24	.145	0	11 .48		11	26	11	5
Career	140	.222	5	67 .68	9 23	90	130	89	33
			Highs					v. Sta	
	н	RBI	ЪНК	K	BB	SB	Pull%		15.3%
Season	2(1x)	4(1x)	0(24x)	3(1x)	2(2x)	1(5x)	Oppo%		32.1%
Couson	4-19	4-19	5-12	4-20	4-26	5-7	SwStr%		13.8%
Career	3(4x)	4(2x)	1(5x)	3(6x)	4(1x)	2(4x)	GB/FB		1.9
	8-17-22	4-19-23	9-16-22	4-20-23	9-7-21	6-5-22	Pit/PA		4.2
Streaks			ting				-Base		
Active	+2	5/11-		2-8	+4	5/7-		2-16	
Longest	+3	4/6-4/10	4-10 +6			4/14-4/23		4-16	
goot	-5	5/3-5/10		-19	-2	5/5-5/6		0-8	
				Quick Hit:					

Fifth-most steals across the Orioles' system in 2022. // Promoted to Bowie on September 16 from High-A Aberdeen. Homered to right-center field on the very first pitch he saw in Double-A and drew a season-high three walks in the same game. Also doubled the final game of the regular season. Spent his first 86 games with High-A Aberdeen, slashing 222/349/342 with four home runs and 42 RBI. Also stole 23 bases in 28 attempts. // Appeared in 21 games with Single-A Deimarva in his draft year, slashing 286/434/364 // Three-year starter at the University of Arizona, named an ABCA First Team All-American in his final season after hitting .342 in 62 games with eight home runs and 49 RBI, while also drawing 50 walks and striking out only 40 times. Two-time Pac-12 All-Defensive Team (2019, 2021).

MISCELLANEOUS STATISTICS

SPLIT R	ECORDS
---------	--------

SINGLE-GAME HIGHS - TEAM

		Ovr	Home	Διγογ				Bow	io						0	ppone	nt					Tor	ıms C	ombir	od		
	<3R Scored	2-11	2-5	0-6				at PGS	ie	Awav			at	PGS		ppone		Away			at	PGS		UIIDII	Aw	/aV	
	3-9R Scored	5-9	2-7	3-2		Runs		(5-04 vERI)	11 /	(1x 5-11 vi	HRG		12 (1x 5	-		1	8 (1x -		ΔI T)			5-03 vE	RI)	13/		11 vHE	3(3)
	>9R Scored	2-0	1-0	1-0		Hits		(5-04 VERI)		(1x 5-11 vi (1x 5-11 vi			13 (1x 4				11 (1x					5-04 vE			·	11 vHE	/
	<10 Hits		3-10	3-8		Fewest Hits		4-29 vRIC)		(1x 4-18 v/		/	1 (1x 4			/	5 (4x 5				. (.	-29 vRI	/		`	18 vAL	/
	≥10 Hits	3-2	2-2	1-0		Doubles		5-04 vERI)		1x 5-11 v⊦			5 (1x 4		/		3 (2x 5				,	-04 vEF	/			2 vHB	
щ	W/o a HR	2-10		0-6		Triples	· ·	5-02 vERI)	,	1x 5-11 v⊦			1 (4x 4				1 (2x			_	· ·	-02 vEF		,		1 vHB	/
OFFENSE		7-10		4-2		Home Runs		5-07 vERI)	,	1x 5-11 v⊦			4 (1x 5				3 (1x				,	-07 vEF	'	,		1 vHB	/
E	<10 Strikeouts		4-7	3-5		GIDP		5-05 vERI)	,	(4x 4-23 v/			3 (1x 5				1 (5x {			_	· ·	-07 vEF	'			21 vAL	· ·
붱	≥10 Strikeouts		1-5	1-3		K. Batters		4-27 vRIC)		(2x 4-20 v			13 (3x 5				,		HBG)	-	,	5-02 vE	/	,		11 vHE	,
	<5 Walks		5-9	2-7		Fewest K, Batters		5-04 vERI)		(1x 4-23 v/		· .	6 (2x 5				5 (1x			_	· ·	5-04 vE	'		`	23 vAL	/
Ξ	≥5 Walks	2-4	0-3	2-1		BB, Batters		5-03 vERI)		(1x 4-19 v	,	_	9 (1x 5				7 (1x 4				,	5-06 vE	'			19 vA	
BOWIE	W/o a SB	3-14		1-6	F	ewest BB. Batters	· ·	5-07 vERI)		1x 4-08 vH		/ I	1 (2x 4-				2 (1x			_	· ·	-11 vAK			·	21 vAL	/
	With a SB	6-6	3-4	3-2		HBP		5-06 vERI)	,	1x 4-06 vH			1 (6x 5				2 (1x :				2 (3x 5	-06 vEF	RI)			8 vHF	
	W/o an E	3-6	2-4	1-2		Stolen Bases		4-25 vRIC)	3 (1x 4-07 vH	HFD)		2 (2x 5	-05 v	ERI)		4 (2x 5			_		-25 vRI				21 vAL	
	With an E	6-14	3-8	3-6		Caught Stealing	2 (2x	4-25 vRIC)	1 (4x 5-09 v⊦	BG)		1 (2x 5	-06 v	ERI)		2 (1x 4	-07 vł	HFD)		2 (2x 4	-25 vRI	C)	2 (4	4x 5-0	9 vHE	BG)
	<3R Scored	5-1	3-0	2-1	1	Errors	5 (1x	4-27 vRIC)	3 ((1x 4-20 v/	ALT)		3 (2x 5	-02 v	ERI)		1 (5x £	-11 vł	IBG)		5 (2x 4	-29 vRI	C)	3 (1x 4-2	20 vAL	T)
	3-9R Scored	4-17	2-10	2-7																							
	>9R Scored	0-2	0-2	0-0	LON	gest Hit Streaks				Runs B																	
OFFENSE	<10 Hits	9-14	5-7	4-7	G	PLAYER D	DATES	STATS		KUNSB	Y IN	NING															
S	≥10 Hits	0-6	0-5	0-1	11	Cesar Prieto 4	/7-4/20	20-45/1 HR/7 R	BI	Inning	1	st	2nd	31	rd	4th		ith	6th		7th	8th	9t	h	10th	T	otal
E	W/o a HR	5-3	2-0	3-3	6	Zach Watson 4/	18-4/25	9-23/1 HR/7 RE	81	Орр		2	10	1		15		20	18		25	13	7		3		38
	With a HR	4-17		1-5						Bowie	1		10	1		17		12	23		12	14	3		0		19
5	<10 Strikeouts		1-6	2-4						Diff	(6	0	-	8	2		-8	5		-13	1	-4	4	-3	-	19
OPPONENT	≥10 Strikeouts			2-4																							
6	<5 Walks	8-11	5-8	3-3						Statist	ICS	вү М	онтн														
8	≥5 Walks	1-9	0-4	1-5							G	AVG	OPS	R	HR	К	BB	SB F	lec S	Sv/O	EDA	WHIP	К	BB	HR	SB	BAA
ō	W/o a SB	4-8	2-7	2-1	LON	gest Scoreless Stri	EAKS			Overall	29	.239	.706							6/10	4.14	1.33	277		36		.228
	With a SB	5-12		2-7	IP	PLAYER	DATES	STATS		APR	19	.213		67	14					4/7	3.43	1.25	171	73	20		.216
	W/a an E		1-6	1-6	13.0	Chayce McDermott	4/6-4/18	4H. 7BB. 17	ĸ	MAY	10	.282	.824	52	11		34			2/3	5.48	1.49	106	47	16		.251
	With an E	7-8	4-6	3-2	10.0		4/0 4/10	, 411, 700, 17			28	.253								8/13	4.74	1.33		76	31		.262
	Outhit Opp	7-9	4-4	3-5							23	.247		111			83			B/10	3.21	1.13	226	60	26 32		.220
S	2	1-11	0-8 0-2	1-3						AUG/22 SEP/22		.265	.790 .692	178			110 72			9/14 3/6	4.16 4.48	1.27 1.27	251 155	105	32 21		.226
B	3R Games	0-2 1-4	0-2	0-0						JULF/22	10	.210	.032	10	10	17.1	12	5 10	10	5/0	+.+0	1.21	155	+J	21	12	.242
COMBINED	2R Games 1R Games	1-4 3-6	0-4 3-1	1-0 0-5											_		~										
	IR Games	3-0	3-1	0-D	l										<u>s</u>	INGL	-GA/	AE HI	GHS -	- IND	IVIDU	ALS					
															=												

COMEBACK WINS IN LAST TWO INN	INGS	Shutouts					Stat	Player	Date	Орр
DATE OPP DOWN FINAL	HOW	DATE OPP W/L FINAL	PITCHERS (V	VP BOLD)		Hits	4 (1x)	Cesar Prieto	5/11	HBG
		4/6 HFD W/1 8-0	Armbruester.	McDermott		2B	2 (4x)	Anthony Servideo	5/11	HBG
			,			3B	1 (7x)	Donta' Williams	5/11	HBG
		4/29 RIC W/2 1-0	Povich, Give	ens, Elliott		HR	1 (25x)	Coby Mayo	5/11	HBG
						BB	2 (14x)	Coby Mayo	5/10	HBG
						K	4 (3x)	Anthony Servideo	5/12	HBG
						SB	1 (21x)	Donta' Williams	5/7	ERI
						R	3 (3x)	Cesar Prieto	5/11	HBG
						RBI	4 (1x)	Donta' Williams	4/19	ALT
						TB	9 (1x)	Cesar Prieto	5/11	HBG
BLOWN GAMES IN LAST TWO INNIN	3 5	WALK-OFF PLAYS					Stat	Player	Date	Орр
DATE OPP LED FINAL	HOW	DATE OPP W/L FINAL	Batter/Run	Pitcher	Play	IP	6.0 (1x)	Garrett Stallings	4/16	AKR
						BB	3 (9x)	Peter Van Loon	5/12	HBG
4/8 HFD 5-3/M8 6-5/10 2 UER in	h 8th, Walk-Off Loss in 10	4/8 HFD L/1 6-5/10	Palma/Goodman	Elliott	1B	K	10 (2x)	Cade Povich	5/11	HBG
		4/23 ALT L/2 5-4	Sanchez/Macias	Strowd	SF8	HR	2 (6x)	Easton Lucas	5/7	ERI

Pitches

Strikes 56 (2x)

Largest Crowd 9469

Longest Game 2:54

89 (1x)

Justin Armbruester

Justin Armbruester

Stat Opp Date

ERI 5/6

RIC 4/26

5/4

5/10

ERI

HBG

THE LAST TIME IT HAPPENED

Baysox Complete Game (9 innings)	Michael Baumann vs. RIC, 8/14/19	Opponent's Three Home Run Game	Dylan Cozens (REA), 8/3/16
Opponent's Complete Game (9 innings)	Sean Brady (ALT), 8/23/19	Baysox Back-to-Back Home Runs	Coby Mayo (Solo) and Cesar Prieto @ HBG, 5/11/23
Baysox CG Shutout	Michael Baumann vs. RIC, 8/14/19	Opponent's Back-to-Back Home Runs	Elehuris Montero and Coco Montes vs. HFD, 7/25/21
Opponent's CG Shutout	Chance Kirby (ERI), 5/27/22 (5 Innings)	Baysox Back-to-Back-to-Back Home Runs	Hudson Haskin (GS), Shayne Fontana, and Dylan Harris vs. AKR, 4/19/22
Both teams score 10+, Game	6/2/22 @ ALT (L, 13-12)	Baysox Walk-Off Home Run	Colton Cowser vs. Altoona, 8/28/22
Baysox No-Hitter	Michael Baumann vs. Harrisburg, 7/16/19	Opponent's Walk-Off Home Run	Logan O'Hoppe @ REA, 5/15/22
Opponent's No-Hitter	Jimmy Journell (New Haven), 9/2/01 - G1	Baysox Leadoff Home Run	Heston Kjerstad @ HBG, 5/11/23
Baysox No-Hitter, Combined	Garrett Stallings, Morgan McSweeney, 5/8/22 G1 vs. HBG	Opponent's Leadoff Home Run	Ismael Munguia (RIC), 4/27/23
Opponent's No-Hitter, Combined	L. Severino, S. Semple, R. Marinaccio @ SOM, 8/8/21	Baysox Pinch Hit Home Run	Malquin Canelo @ RIC, 7/30/21
Baysox CG One-Hitter	Brandon Erbe vs. HBG, 9/5/09 - G1	Opponent's Pinch Hit Home Run	Kevin Mahar (REA), 6/24/10
Opponent's CG One-Hitter	Mitch Keller (ALT), 9/7/17	Baysox Five-Hit Game	Cedric Mullins @ HBG, 9/7/19 (WDCS Game 4)
Baysox CG Two-Hitter	Terry Doyle @ AKR, 7/3/15	Opponent's Five-Hit Game	Joey Terdoslavich (BNG), 7/25/18
Opponent's CG Two-Hitter	Chance Kirby (ERI), 5/27/22 (5 Innings)	Baysox Triple Play	vs. HBG, 6/29/00 (7th)
Baysox Hit for the Cycle	Cedric Mullins @ HBG, 9/7/19 (WDCS Game 4)	Opponent's Triple Play	AKR, 7/3/09 (4th)
Opponent's Hit for the Cycle	Josh Satin (BNG), 6/24/11	Doubleheader Sweep, Home	vs. AKR, 7/15/22
Baysox Grand Slam	Cesar Prieto vs. RIC 6/29/22	Doubleheader Sweep, Road	@ HBG, 9/8/21
Opponent's Grand Slam	Jordan Groshans vs. New Hampshire, 6/25/21	Six-Game Sweep, Home	vs. REA, 5/11 - 5/16/21
Baysox Two Home Run Game	Connor Norby at ERI 8/30/22	Six-Game Sweep, Road	@ HBG 8/2 - 8/7/22
Opponent's Two Home Run Game	Julio Rodriguez (ERI), 5/3/23	Opponent Six-Game Sweep, Home	None
Baysox Three Home Run Game	Hudson Haskin vs. RIC 4/10/22	Opponent Six-Game Sweep, Road	None

TEAM INFORMATION

#	Date	First Half Transactions	# Date	Second Half Transaction
1	4/14	Add RHP Kyle Bradish (Major League Rehab Assignment) Add C Randy Florentino from Single-A Delmarva		
2	4/16	Add C Randy Florentino from Single-A Delmarva		
3	4/16	Remove C Connor Pavolony (Injured List)		
4	4/18	Add INF Noelberth Romero from High-A Aberdeen		
5	4/18	Remove OF Shayne Fontana to Triple-A Norfolk		
6	4/19	Remove RHP Kyle Bradish (Rehab Returned to Baltimore Orioles)		
7	4/24	Remove INF Gilbert Lara to Triple-A Norfolk		
8	4/24	Add INF Anthony Servideo from Single-A Delmarva Remove LHP Antonio Velez (Development List)		
9	4/25	Remove LHP Antonio Velez (Development List)		
10	4/25	Add RHP Wandisson Charles from the Development List		
11	4/27	Add RHP Mychal Givens (Major League Rehab Assignment) Add RHP Dillon Tate (Major League Rehab Assignment)		
12	4/27	Add RHP Dillon Tate (Major League Rehab Assignment)		
13	5/4	Add INF Gilbert Lara from Triple-A Norfolk		
14	5/4	Remove OF John Rhodes (Injured List)		
15	5/9	Remove INF Noelberth Romero to Single-A Delmarva		
16	5/9	Add INF Erison Placencia from High-A Aberdeen		
17	5/10	Add INF Noelberth Romero from Single-A Delmarva		
18	5/10	Remove INF Gilbert Lara to Triple-A Norfolk		
19	5/10	Remove RHP Dillon Tate Rehab transferred to Triple-A Norfolk		
20	5/11	Add C Mark Kolozsvary from Triple-A Norfolk		
21	5/11	Remove C Ramon Rodriguez (Injured List)		

AWARD WINNERS

- 1				
	PLAYER	AWARD	DATE	STATS
	Cade Povich	EL Pitcher OTW	4/24	5.0 IP, 1 H, 0 R / 2 BB / 10 K
	Heston Kjerstad	BAL MiLB Player OTM	April	.284/.392/.612/

EJECTION	S			
DATE	PERSONNEL	UMPIRE	REASON	
4/21	Zach Watson	Willie Traynor	Arguing Called Strike Three	
4/21	Kyle Moore	Willie Traynor	Arguing Watson Ejection	
4/23	Kyle Moore	Willie Traynor	Arguing Out Call at First Base	
5/7	Coby Mayo	Justin Juska	Arguing Balls and Strikes	

COACHING STAFF

Manager - Kyle Moore

2023 will be Kyle Moore's second season as the manager of the Baysox, and his 14th within the Orioles' organization. After leading Bowie to a division-best 1-28 through the back half of last season, Moore continues to display consistency at the helm of recent successful teams throughout the Orioles sys-tem. Moore led Class-A Delmarva to a minor league-best 90 wins as manager in 2019. The Shorebirds were named MiLB.com's Team of the Year and Moore won South Atlantic Manager of the Year honors. Moore's career managerial record sits at 254-216 (540) entering the 2023 season. Prior to his managerial career, Moore also spent three seasons as a player/coach in the Orioles managerial career, Moore also spent three seasons as a player/coach in the Orioles system (2013 Frederick Keys, 2014 Bowie Baysox, 2015 Delmarva Shorebirds). He then took a position as the Shorebirds hitting coach in 2016, before joining the Keys in the same role in 2017. Moore played collegiately at Alabama, before signing with Battimore as an undrafted free agent in 2010. He currently resides in Sarasota alongside his wife Whitney, and his two daughters, Madilyn and Cameron. Hitting Coach - Sherman Johnson

Sherman Johnson makes his coaching debut, as he joins the Baysox staff as the hitting coach in 2023. Johnson had a brief stint in the major leagues with the Los Angeles Angels back in 2018 and spent parts of nine minor league seasons across the Angels, Reds and Minnesota Twins organizations. Johnson's Japking career most recently landed him in independent ball this past season with the Kane County Cougars. Johnson as Japked two seasons collegiately at Florida State.

Pitching Coach - Forrest Herrmann

F

Priching Coach - Forrest Herrmann Forrest Hermann joins the Bowie Baysox coaching staff in his second season with the Orioles organization. He served as the pitch-ing coach of the Aberdeen IronBirds during the 2022 season, helping Aberdeen clinch a first-half division title and make it all the way to game three of the South Atlantic League Championship Series. Hermann guided one of the best staffs in the SAL last season, which led the league in strikeouts. Prior to joining the Orioles organization, Hermann spent two seasons as a pltching coach within the Cincinnati Reds organization. Hermann also served as a pltching strategist in 2019 for the Seattle Mariners organization at their facility in Peoria. Hermann also worked with current Orioles left-hander John Means at P3 Premier Pltching Performance center in Missouri. He pltched for three seasons at the University of Evansville prior to his coaching career.

Fundamentals Coach - Tim DeJohn

Tim DeJohn returns to the Baysox in 2023 for a second season as Fundamentals coach. However, DeJohn also received a promotion this season and will also serve as the Minor League Infield Coordinator at all levels. DeJohn has been a part of the Orioles' staff since November 2019. Prior to joining the organization, DeJohn had an extensive background in the college ranks. He served as an assistant coach at the University of Memphis between 2017 and 2019 and was an assistant at the University of Hartford the two seasons prior. DeJohn played at Western Connecticut State from 2003-2008.

Development Coach - Ryan Goll

Ryan Goll, much like pitching coach Forrest Hermann, is making a jump from High-A in 2023. Goll serves as the Baysox develo-other filling the same role for Aberdean last season. Goll has also been promoted to Offseason Camp Coordinator entering 2023. Goll first served as a Player Development Intern for the Orioles organization in 2020, before joining the minor league staff full-time n 2021. Goll attended the University of Minnesota, where he began as a bullpen catcher and Head Student Manager from 2015-2018, before moving on to be a Student Undergraduate Assistant Coach in September of 2018.

161 IN 2022

GAME-BY-GAME

Date Time Opp Final WP LP SV Rec TOG Att Stk SO Date Time Opp Final WP LP SV Final 4/6 7:10 @HFD W/8-0 Armbruester Williams McDermott 1-0 2:37 5625 1 1 1-0 6/28 6:35 SOM 4/8 1:10 @HFD U/6-5 Kitchen Elliott 2:1 2:0 4:1 1 1 0 6/28 SOM 4:0 5:0 4:1 1 1 0 6/28 SOM 4:0 5:0 4:0 5:0 5:0 5:0 5:0 4:0 5:0 5:0 5:0 5:0 5:0 4:0 5:0 5:0 5:0 5:0 5:0 5:0 5:0 4:0 5:0 7:0 6:35 S:0 5:0 5:0 5:0 5:0 5:0 5:0 5:0 5:0 5:0 5:0	
4/8 1:10 0HFD L65 Kitchen Elliot 2-1 2-4 7-01 1 1 7.05 SOM 4/11 6.35 AKR L74 Daniels Velez Smith 2-2 1 1 1 1 6.35 SOM 4/12 6.35 AKR U/21 McDernott Leftwich Hoffman 3-2 2.0 1 4 1 1 2 1.0 10 6.35 SOM 4/12 6.35 AKR U/21 McDernott Leftwich Hoffman 3-2 2.0 1 4 1 2 1.0 7.0 6.05 SOM 4/13 6.35 AKR U/21 Milians Armbruester Shape 3-3 2.3 12 1 1 1.0 6.05 SOM 4/14 7.05 AKR U/22 Haner Hoffman Smith 4.5 2.7 1.0 1 1.0 6.05 GRIC 4/14 1.05 AKR U/22 Haner Hoffman	
4/11 6.35 AKR L/74 Daniels Velez Smith 2.2 3 3504 -2 0 T2 2.0 7/1 6.35 SOM 4/12 6.35 AKR W/2-1 McDermott Leftwich Hoffman 32 2.04 1144 +1 +1 2 1.0 7/2 6.35 SOM 4/13 6.35 AKR L/3-2 Williams Armbruester Sharpe -3.3 2.36 132 -1 1 1 1 6.05 SOM 4/14 7.05 AKR L/7-5 Hanner Bradish Smith -4 2.33 4271 +1 0 T2 1.0 7/3 6.05 SOM 4/15 6.35 AKR W/6-2 Povich Stanley -44 2.33 4271 +1 0 T2 1.0 7/4 6.35 QRIC 4/16 1.05 AKR L/4-2 Hanner Hoffman Smith 4.5 2.7 7/18 6.1 1.0 7/6 6.35	
4/12 6:35 AKR W/2-1 McDermott Leftwich Hoffman 3-2 2:04 1144 +1 +1 2 1.0 7/2 6:35 SOM 4/13 6:35 AKR L/3-2 Williams Armbruester Shape 3-3 2:36 1322 -1 0 T2 1.0 7/3 6:05 SOM 4/14 7:05 AKR L/7-5 Hanner Bradish Smith 3-4 2:36 388 -2 -1 T4 1.0 7/4 6:35 SOM 4/15 6:35 AKR W/6-2 Povich Stanley 4-4 2:33 4271 +1 0 T2 1.0 7/4 6:35 QRIC 4/16 1:05 AKR U/2-1 Hanner Hoffman Smith 4-5 2:7 7/18 -1 T3 2.0 7/7 6:35 QRIC 4/19 11:00a QALT U/4-1 Nicolas McDermott Toribio 5-7 2:19 318 -1 7 3 0	
4/13 6:35 AKR L/3-2 Williams Ambruester Sharpe 3-3 2:36 1322 -1 0 T2 1.05 6:05 SOM 4/14 7:05 AKR L/7-5 Hanner Bradish Smith 3-4 2:36 385 -2 -1 T4 1.05 7/3 6:05 SOM 4/15 6:35 AKR W/6-2 Povich Stanley -44 2:33 4271 +1 0 T2 1.0 7/4 6:35 GRIC 4/16 1:05 AKR L/4-2 Hanner Hoffman Smith 4-5 2:7 7/3 5 1.0 10 7/6 6:35 GRIC 4/18 6:00 @ALT L/6-1 Nicolas McDermott -66 2:35 637 1<1	
4/14 7.05 AKR I.75 Hanner Bradish Smith 3.4 2.36 385 -2 -1 T4 1.05 7/4 6.35 QRIC 4/16 6.35 AKR W/62 Povich Stanley	
4/16 6:35 AKR W/6-2 Povich Stanley 4.4 2:3 427 4.1 0 T2 1.0 7/5 6:35 QRIC 4/16 1:05 AKR L/4-2 Hanner Hoffman Smith 4.5 2:27 3'18 4.1 5 1.0 7/5 6:35 QRIC 4/18 6:00 QALT L/6-1 Nicolas McDermott	
4/18 6:00 @ALT L/6-1 Nicolas McDermott 4-6 2:06 2474 2 7 5:30 @Ric 4/19 11:00a @ALT W/9-3 Gillispie Meis 5-6 2:35 2637 1-1 1 7 2.0 7/7 6:35 @Ric 4/20 6:00 @ALT L/2-1 MacGregor Loeprich Toribio 5-7 2:19 318 -1 -2 73 3.0 7/8 6:05 @Ric 4/21 6:00 @ALT L/8-1 Junker Povich 5-8 2:25 409 -2 73 3.0 7/9 1:35 @Ric 4/22 4:00 @ALT L/8-1 Junker Povich 5-8 2:25 409 -2 73 3.0 7/9 1:35 @Ric 4/22 4:00 @ALT L/8-1 Junker Povich 5-8 2:25 409 -2 73 5.0 7/10 1:35 @Ric 4/22 4:00 @ALT L/8-1 Junke	
4/19 11:00a @ALT W/9-3 Gillispie Meis 5-6 2:35 2637 +1 -1 T3 2.0 7/7 6:35 @RIC 4/20 6:00 @ALT L/2-1 MacGregor Loeprich Toribio 5-7 2:19 3183 -1 -2 T3 3.0 7/8 6:05 @RIC 4/21 6:00 @ALT L/2-1 MacGregor Loeprich Toribio 5-7 2:19 3183 -1 -2 T3 3.0 7/9 1:35 @RIC 4/22 4:00 @ALT L/8-1 Junker Povich 5-8 2:25 401 -2 -3 6 3.5 7/14 7:05 AKR 4/22 4:00 @ALT L/8-1 Junker Povich 5-8 2:25 401 -2 -3 6 3.5 4/22 4:00 @ALT L/8-1 Junker Fovich 5-8 2:25 401 -2 -3 6 3.5 7/14 7:05 AKR 7/14 7:05	
4/20 6:00 @ALT L/2-1 MacGregor Loeprich Toribio 5-7 2:19 3183 -1 -2 T3 3.0 7/8 6:05 @RIC 4/21 6:00 @ALT L/8-1 Junker Povich 5-8 2:25 4091 -2 -3 6 3.5 7/14 7:05 @RIC 4/22 4:00 @ALT L/8-1 Junker Povich 5-8 2:25 4091 -2 -3 6 3.5 7/14 7:05 AKR 4/22 4:00 @ALT L	
4/21 6:00 @ALT L/8-1 Junker Povich 5-8 2:25 4091 -2 -3 6 3.5 4/22 4:00 @ALT Photos Photos Photos 7/14 7:05 AKR 7/15 6:35 AKR	
4/22 4:00 @ALI PPD 7/15 6:35 AKR	
4/23 1:00 @ALT L/5-4 Thomas Strowd 5-9 2:21 3432 -3 -4 6 3.5 ^ 1/10 0:00 7444	
7/16 1:05 AKR	
4/25 11:05a RIC L/4-2 Sanchez Burgos 5-10 2:20 3573 -4 -5 6 4.5 77.18 6:35 HBG 4/26 6:35 RIC L/9-3 Frisbee Gillispie 5-11 2:54 1309 -5 -6 6 5.5 7/18 6:35 HBG	
4/27 6:35 RIC L/7-2 Rodriguez Tate 5-12 2:28 1574 -6 -7 6 6.5 7/19 6:35 HBG	
4/28 7:05 RIC PPD 7/20 6:35 HBG	
4/29 5:35 RIC W/1-0 Povich Teng Elliott 6-12 1:33 0 +1 -6 6 5.5 7 7/21 7:05 HBG	
4/29 5:40 RIC L/6-4 Sanchez Stallings Miller 6-13 2:08 9172 -1 -7 6 6.5 7 7/22 6:35 HBG	
4/30 1:05 RIC PPD 7/23 1:05 HBG 5/2 11:05a ERI L/6-2 Hurter McDermott 6-14 2:21 5840 -2 -8 6 7.5 7/25 12:05 @SOM	
5/3 6:35 ERI L/12-7 Lescher Tavera 6-15 2:42 1177 -3 -9 6 7.5 7/26 7:05 @SOM	
5/4 6:35 ERI W/12-4 Gillispie Higginbotham 7-15 2:30 1306 +1 -8 6 6.5 7/27 7:05 @SOM	
5/5 7:05 ERI L/7-4 Gipson-Long Povich De Jesus 7-16 2:42 5089 -1 -9 6 7.5 7/28 7:05 @SOM	
5/6 6:35 ERI L/10-4 Flores Stallings 7-17 2:49 9469 -2 -10 6 7.5 7/29 7:05 @SOM	
5/7 1:05 ERI W/7-6 McDermott Hurter Charles 8-17 2:11 2884 +1 -9 6 7.5 7/30 5:05 @SOM	
5/9 6:30 @HBG L/5-1 Rutledge Roth Willingham 8-18 2:34 1875 -1 -10 6 7.5 8/1 6:35 POR 5/10 6:05 @HBG L/3-2 Parker Givens Ribalta 8-19 2:39 3858 -2 -11 6 7.5 8/2 12:05 POR	
5/10 6/10 6/10 2/10 7/10 7/10 7/10 8/2 12:05 POR 5/11 11:00a @HBG W/11-2 Povich Troop Gillisple 9-19 2:40 6291 +1 -10 6 6.5 8/3 6:35 POR	
5/12 7:00 @HBG L/3-2 Schaller Van Loon Willingham 9-20 2:31 6846 -1 -11 6 6.5 8/4 7:05 POR	
5/13 6:00 @HBG 8/5 6:35 POR	
5/14 1:00 @HBG 8/6 1:05 POR	
5/16 6:35 ALT 5/17 6:35 ALT 8/8 6:35 @RIC	
5/18 6.35 ALT 8/9 6.35 @RIC	
5/19 7:05 ALT 8/10 6:35 @RIC	
5/20 6:35 ALT 8/11 6:35 @RIC 8/12 6:05 @RIC	
5/21 1/05 ALI	
5/23 11:05a @AKR 5/24 6:35 @AKR 8/15 6:35 ALT	
5/25 6:35 @AKR 8/16 6:35 ALT	
5/26 7:05 @AKR 8/17 6:35 ALT	
5/27 7:05 @AKR 8/18 7:05 ALT	
5/28 6:35 @AKR 8/19 6:35 ALT 5/30 6:35 HBG 8/20 1:05 ALT	
5/30 6:35 HBG 8/20 1:05 ALT 5/31 6:35 HBG 8/22 6:05 @ERI	
6/1 6:35 HBG 8/23 6:05 @ERI	
6/2 7:05 HBG 8/24 6:05 @ERI	
6/3 6:35 HBG 8/25 6:35 @ERI	
6/4 1:05 HBG 8/26 6:05 @ERI	
6/6 6:05 @ERI 8/27 1:35 @ERI 6/7 6:05 @ERI	
6/8 6:05 @ERI 8/30 6:35 @AKR	
6/9 6:35 @ERI 8/31 6:35 @AKR	
6/10 6:05 @ERI 9/1 7:05 @AKR	
6/11 1:35 @ERI 9/2 7:05 @AKR	
6/13 6:35 RIC 6/14 5:35 RIC 9/3 6:05 @AKR	
6/14 5:40 RIC 9/5 6:35 NH	
6/15 6:35 RIC 9/6 6:35 NH	
6/16 7:05 RIC 9/7 6:35 NH	
6/17 6:35 KIC	
6/18 1:05 RIC 6/20 6:00 @ALT 9/10 1:05 NH	
6/21 4:30 @ALT 9/12 6:30 @HBG	
6/21 4:35 @ALT 9/13 6:30 @HBG	
6/22 6:00 @ALT 9/14 6:30 @HBG	
6/23 6:00 @ALT 9/15 7:00 @HBG	
6/24 6:00 @ALT 9/16 1:00 @HBG 6/25 6:00 @ALT 9/17 1:00 @HBG	
# - Innings Played Other Than 9 PPD - Postponed CLD - Canceled * - Game Completed Early ! - Walk-Off Win ^ - Walk-Off Loss	