
A

V

(O)



## **BOWIE BAYSOX (5-10) VS. RICHMOND FLYING SQUIRRELS (10-6)**

RHP CONNOR GILLISPIE (1-0, 1.64 ERA) VS. LHP NICK ZWACK (0-0, 3.48 ERA)

## APRIL 26, 2023 • 6:35 P.M. • PRINCE GEORGE'S STADIUM • BOWIE, MD GAME #16 • HOME GAME #8 • WNAV 1430AM • BAYSOX.COM/LISTEN • BALLY LIVE • MILB.TV

#### STANDINGS

Sou	THWEST					SPLITS	
Rk	Tm	W-L	GB	Stk	%		W-L
1	RIC	10-6	-	W1	.625	Home	2-5
2	HBG	8-7	1.5	W3	.533	Road	3-5
3	AKR	8-8	2.0	L4	.500	Vs. LH SP	0-2
4	ALT	7-8	2.5	L1	.467	Vs. RH SP	5-8
5	ERI	7-8	2.5	W1	.467	L10	2-8
6	BOW	5-10	4.5	L4	.333	Extras	0-2
Nor	THEAST					One Run	1-4
Rk	Tm	W-L	GB	Stk	%	Day	4-6
			GD	_		Night	1-4
1	POR	11-4	-	W2	.733	0	
2	NH	8-7	3.0	L1	.533		
3	SOM	8-7	3.0	W1	.533		
4	HFD	7-7	3.5	W1	.500		
5	BNG	7-8	4.0	W1	.467		
6	REA	5-11	6.5	W1	.313		

#### **QUICK COMP.** LEAGUE BATTING LEADERS Stats BOW RIC Stat Rk Player 15 AVG Prieto .403 AVG .222 .251 HR 1 Kjerstad 5 OPS .658 .736 RBI 3 Rhodes 12 R 90 Kjerstad 13 57 R 1 HR 12 14 н Prieto 25 2B 22 22 3B 0 SO 124 130 BB 55 75 SB 16 16 LOB 101 111 ERA 3.24 3.44 WHIP 1.21 1.28 IP 133.1 138.2 LEAGUE PITCHING LEADERS 130 177 ĸ BB 58 65 Stat Rk Player K/BB 2 24 2.72 HR Burch 3 3 HR 3 HR Roth 3 17 15 sv HR Stallings Opp 6 8 HR 3 Velez 3

### HEAD-TO-HEAD RESULTS

Date	Time	Орр	Final	H2H Rec
4/25	11:05AM	RIC	L/4-2	0-1
4/26	6:35PM	RIC		
4/27	6:35PM	RIC		
4/28	7:05PM	RIC		
4/29	6:35PM	RIC		
4/30	1:05PM	RIC		
6/13	6:35PM	RIC		
6/14	6:35PM	RIC		
6/15	6:35PM	RIC		
6/16	7:05PM	RIC		
6/17	6:35PM	RIC		
6/18	1:05PM	RIC		
7/4	6:35PM	@ RIC		
7/5	6:35PM	@ RIC		
7/6	6:35PM	@ RIC		
7/7	6:35PM	@ RIC		
7/8	6:05PM	@ RIC		
7/9	1:35PM	@ RIC		
8/8	6:35PM	@ RIC		
8/9	6:35PM	@ RIC		
8/10	6:35PM	@ RIC		
8/11	6:35PM	@ RIC		
8/12	6:05PM	@ RIC		
8/13	1:35PM	@ RIC		

### UPCOMING SCHEDULE AND PROBABLE STARTERS

	T C A A A	-	
4/29	vs. RIC	6:35 PM	RHP Peter Van Loon (0-0, 4.50 ERA) vs. RHP Ryan Murphy (1-0, 5.93 ERA)
4/28	vs. RIC	7:05 PM	LHP Cade Povich (1-1, 5.25 ERA) vs. RHP Kai-Wei Teng (0-1, 3.09 ERA)
4/27	vs. RIC	6:35 PM	RHP Justin Armbruester (1-1, 1.26 ERA) vs. RHP Mason Black (0-1, 5.23 ERA)

### LAST GAME

The Bowie Baysox dropped their fourth straight contest on Tuesday afternoon by a 4-2 final against the Richmond Flying Squirrels. Bowie struck first, with two runs in the bottom of the third delivered via a Zach Watson RBI double and John Rhodes RBI single. The early offense for the Baysox was backed by four one-hit, shutout innings thrown by right-hander Houston ROth. However, Richmond would scrape ar run across in each of the fifth and seventh innings to tie the game, as Tyler Fitzgerlad came around to score on a fielder's choice and infield single respectively, after leading off both frames with an extra-base hit. Two solo home runs, courtesy of Patrick Bailey and Andy Thomas, off Bowie right-hander Tyler Burch in the eighth inning gave Richmond the 4-2 lead it would hold the rest of the way. The Baysox bats were unable to generate much through the back-half of the contest, despite two hits from Cesar Preito, as the Flying Squirrel's bullpen totaled six shutouts innings in the victory.

### **TODAY'S OPPONENT**

The Richmond Flying Squirrels enter this week's series atop the Eastern League Southwest division with a 9-6 record - a game ahead of jointsecond-place Akron and Harrisburg and 3.5 games ahead of the Baysox. The Double-A affiliate of the San Francisco Giants, Richmond is coming off a first-half division title and postseason berth in 2022. The Flying Squirrels are led by second-year manager Dennis Pelfry, who returns most of his staff from last season. Through 15 games, Richmond is on a tear at the plate, leading the league in team average (.252), on-base percentage (.354), OPS (.732), hits (122) and runs (86). The Flying Squirrels also have the fewest errors in the league (10) and most strikeouts as a pitching staff (170). They are led by Patrick Bailey, who sits third in the Eastern League with 17 hits, and leads the team with a .340 average - sitting second on the team with 9 RBI. Riley Mahan leads all Flying Squirrels with three home runs and a .514 slugging percentage. Bailey (No. 11 SF) is one of seven Giants Top 30 prospects currently on the Richmond roster, per MLB Pipeline. Others include OF Luis Matos (No. 7 SF), along with RHPs Mason Black (No. 10 SF), Landen Roupp (No. 13 SF), Carson Seymour (No. 17 SF), Randy Rodriguez (No. 26 SF), and Ryan Murphy (No. 27 SF).

## TODAY'S OPPOSING STARTER

Richmond looks to send left-hander Nick Zwack to start on the mound tonight. Zwack has gone 10.1 innings across his first three starts, allowing four earned runs, while striking out 14 batters and walking just five. The southpaw recently took the mound for his shortest outing of 2023 when he went just two innings, allowing a pair of runs on solo homers against Erie last Thursday, throwing 49 pitches in the process. He tossed four one-hit, shutout frames on April 8 against Reading with nine strikeouts and no walks. Zwack, much like yesterday's starter for Richmond, Carson Seymour, was a part of last season's trade between the Mets and Giants that was headlined by the Mets accquiring Darin Ruf. Through 93 innings across High-A for both Brooklyn (Mets) and Eugene (Giants), Zwack posted a 2.52 ERA with 109 strikeouts to 32 walks. In total, he only allowed six home runs across his 105.2 professional innings in 2022, despite having the second-highest fly ball-ratio (54.2%) in the Giants' system. Zwack's 2022 earned him a South Atlathic League postseason All-Star selection for Brookyln. Zwack was originally a 17th-round pick for the Mets in 2021 out of Xavier University. His main out pitch is a sweeping slider, which plays alongside a mid-90s fastball with arm-side action and a high spin rate. Zwack also features a changeup.

### HAIL CÉSAR

Cesar Prieto's 2-4 performance on Tuesday was already his eighth multi-hit game of the season. The Bowie infielder leads the Eastern League, and is tied for the most in Double-A, with 25 hits. Prieto also leads the Eastern Leauge in batting average, and is fifth in on-base percentage, among qualified players. He has hits in 13 of 15 games, including multiple hits in four of the last five contests. Among Baysox, Prieto leads the way in hits, average, on-base percentage, doubles, and OPS. He's also second on the team in slugging percentage. Prieto's 25 hits are also the most in the Orioles' system in 2023, despite Triple-A Norfolk playing six additional games.

### **ELEMENTARY, MY DEAR WATSON!**

OF Zach Watson has hits in six-straight Double-A contests for just the third time in his career. Watson also has multiple hits in three of his last five games for just the second time in his professional career. In this current hitting streak, Watson is batting .391 (9-for-23), with a home run and seven runs batted in. On the season, Watson is batting .400 (4-for-10) in a limited sample size with runners in scoring position. His season average is up to .300, after hitting just .199 for the Baysox throughout all of 2022.

### DOUBLE (PLAY) TROUBLE

The Baysox bats have struggled to capitalize on their chances early on this season. The Baysox have lost six of their last seven games, dating back to Sunday, April 16 against Akron. In this seven-game stretch, Bowie has hit into 14 double plays, while only stringing together consecutive hits seven times. By comparison, Bowie has hit into eight double plays immediately following a base-runner in the last seven games. The Baysox are also hitting just .205 with runners in scoring position - the second-lowest total in the Eastern League.

# **TODAY'S STARTING PITCHER**

## **CONNOR GILLISPIE**

Game Logs						*Relief A	PPEARANCE		R/R   5'11"   185 LBS   11/10/199 Draft - 9th Round 2019 (VCL
Game Dec		R ER			Pit/Stk	BF ERA	Res	Quick Н	
4/7 @ HFD 4/13 v AKR*	3.0 3 4.0 1	0 0	2 4 1 5	0 0	61/37 56/36	15 0.00 14 1.29	W L		ITS
//19 @ ALT* W	4.0 3	1 1	2 2	0 0	57/36	16 1.64	Ŵ	1 Due to consec	the reclassification of the minor leagues, he spent three utive seasons with the Aberdeen Ironbirds
AREER STATISTI	cs							2 Three-y senior.	year starter at VCU, First-Team All-Conference as a
Yr Tm	G/S	W-L		RA IP	H R EF	K BB HF		senior.	
2019 ABD 2021 ABD 2022 ABD 2023 BOW CAREER	14/0 21/12 25/14 3/1 63/27	0-0 4-8 8-5 1-0 13-13	2/3 4 0/1 3 0/0 1	1.77 20.1 4.97 79.2 3.79 97.1 1.64 11.0 3.93 208.1	$\begin{array}{cccccccccccccccccccccccccccccccccccc$	11 5 1	3 1.23 1.09	Bayson 3 for Abe Brookly	four, one-hit, shutout innings and picked up a save rdeen in the South Atlantic League Division Series vs /n.
ONTREEN	00/21	10 10	0,0 0		102 00 01	220 07 00	, 1.20	F	
AREER VS. THIS			. IP			14 55		Active Scoreless Streak	Longest Scoreless Streak
Date	Gm	W-L	<u>. IP</u>	<u> H</u>	<u>R</u> ER	K BB	HR		
									5.0 4/7-4/13 3H, 2BB, 7
_	_ ^							CAREER NOTES	
AREER VS. THIS								<ul> <li>Sixth-most strikeouts and inning</li> </ul>	s across the Orioles' system in 2022, along with
Player		H A	B 2B	3B	HR RBI	K BB	GIDP	the third-most wins.	
									ge with runners in scoring position. itcher of the Week on May 15, after twirling six
								0 1	outs against Hudson Valley. Part of a month
PLIT STATISTICS	~								and held opponents to a .116 average.
		A IP			Culit				deen, but due to the reclassification of minor
Split GP/ lome Games 1/0		5 4.0	<u>K BBHF</u> 5 1 1		Split Scoring Positio		2 0 0	league baseball, advanced to Hi 2019 and 2021.	igh-A from Single-A short season in between
			6 4 0 2 2 0	1.43	Leading Off vs Right		5 1 1 6 2 0		mes for VCU. Was first-team all-conference as
Away Games 2/1	) 1-0 22				vs Left	.167 1.20			mes for voo. was instruction all-connected as
	0-0 1.2	9 7.0	9 3 1 11 5 1	1.00 1.09	VS Leit			in 2019 are fourth-most in progra	ugh 20 starts and 86.1 innings. His 118 strikeout am history.
Away Games 2/1 Day Games 1/C Night Games 2/1 April 3/1	0-0 1.2 1-0 1.6	9 7.0			vs Leit				
Away Games 2/1 Day Games 1/0 Night Games 2/1	0-0 1.2 1-0 1.6	9 7.0			6 7	, 8	9	in 2019 are fourth-most in progr.	

4/19

Split	1	2	3	4	5	6	7	. 8	9	4
R/ER	0/0	0/0	0/0			0/0	0/0	1/1	1/1	
ERA	0.00	0.00	0.00			0.00	0.00	4.50	4.50	
WHIP	2.00	2.00	1.00			0.50	0.50	1.50	1.00	4
HR	0	0	0			0	0	1	0	

	<b>~</b>		
ADVANCED	STATISTICS	(PER	FANGRAPHS)

BABIP		HR/FB						Pitches/IP
.239	0.84	0.17	16.4%	38.7%	26.3%	35.0%	13.7%	16.7

	SEASON	і Ніднз				
Stat	Stat	Game	Dec/Res	Stat	Game	Dec/Res
IP	4.0	4/19 @ ALT	W / W	6.0	7/4/22 @ BRK	W/W
Н	3	4/19 @ ALT	W/W	8	7/2/21 v BRK	L/L
R	1	4/19 @ ALT	W/W	7	6/20/21 @ ASH	L/L
ER	1	4/19 @ ALT	W/W	7	6/20/21 @ ASH	L/L
HR	1	4/13 v AKR	ND / L	4	6/29/22 v WS	L/L
K	5	4/13 v AKR	ND/L	8	5/19/22 v ROM	ND / W
BB	2	4/19 @ ALT	W/W	6	5/31/22 v HV	ND / W
Pitches	61	4/7 @ HFD	ND / W	91	7/4/22 @ BRK	W/W
Strikes	37	4/7 @ HFD	ND / W	58	6/29/22 v WS	L/L

ACTIVE ROTATION																	
Pitcher	W	L	ERA	WHIP	G	GS	IP	ER	R	Κ	BB	HR	BAA	GIDP	HBP	WP	PO
Justin Armbruester	1	1	1.26	1.26	3	3	14.1	2	2	11	6	0	.231	2	0	1	0
Connor Gillispie	1	0	1.64	1.09	3	1	11.0	2	2	11	5	1	.179	0	1	0	0
Chayce McDermott	1	1	1.65	1.16	4	2	16.1	3	4	20	9	0	.167	1	0	0	0
Cade Povich	1	1	5.25	1.50	3	3	12.0	7	7	17	7	0	.234	0	0	1	1
Peter Van Loon	0	0	4.50	1.00	1	0	2.0	1	1	1	0	0	.286	0	0	0	0

### **Reliever Miscellaneous**

Pitcher	1st Batter Faced/Retired (HR/K/BB)	Sv	SVO	Sv%	IR	IRS	%
Tyler Burch	4/2 (1/0/1)	0	0		0	0	
Jensen Elliott	4/3 (0 / 1 / 1)	0	0		3	0	0%
Nolan Hoffman	4/1 (0 / 1 / 0)	2	2	100%	0	0	
Conner Loeprich	3/1 (0 / 1 / 2)	0	2	0%	2	1	50%
Easton Lucas	4/3 (0 / 1 / 1)	0	0		2	0	0%
Xavier Moore	2/1 (0 / 1 / 0)	0	0		2	2	100%
Houston Roth	3/2 (0/0/0)	0	0		0	0	
Garrett Stallings	3/3 (0 / 1 / 0)	0	0		0	0	
Kade Strowd	4/4 (0 / 0 / 0)	0	0		2	1	50%
Carlos Tavera	2/1 (0 / 1 / 1)	0	0		0	0	
Antonio Velez	3/1 (2/0/0)	0	1	0%	0	0	

Splits

including runners at third base in the second and third innings. Retired the first six batters he saw out of the bullpen, but gave up

the eventual game-winning run in the eighth inning on a leadoff solo home run. Bowie lost by one run.

Defense took took two early runners off of the basepaths, but a

leadoff double in the ninth later became a run.

### QUALIFIED PITCHING LEADERS

Plaver	W	Plaver		Player	SV	Plaver	ERA	Plaver	IP	Starters	-	Relievers
Justin Armbruester	1	Justin Armbruester	1	Nolan Hoffman	2	Justin Armbruester	1.26	Chavce McDermott	16.1	3-4	W-L	2-6 4.48
Connor Gillispie	1	Kyle Bradish	1	Chayce McDermott	1	Chayce McDermott	1.65	Garrett Stallings	15.0	2.55	ÉRA	4.48
Easton Lucas	1	Tyler Burch	1			Garrett Stallings	2.40	Justin Armbruester	14.1	67.0	I IP	66.1
Chayce McDermott	1	Jensen Elliott	1			Cade Povich	5.25	Cade Povich	12.0	69 27	BB	61 31
Cade Povich	1	Nolan Hoffman	1					Connor Gillispie	11.0	21	HR	13
Player	WHIP	Player	K	Player	BB	Player	HR	Player	Н	.190	BAA	.231
Garrett Stallings	0.73	Chayce McDermott	20	Chayce McDermott	9	Tyler Burch	3	Justin Armbruester	12	1.09	WHIP	1.33
Chayce McDermott	1.16	Cade Povich	17	Cade Povich	7	Houston Roth	3	Cade Povich	11	.620	Strk%	.620
Justin Armbruester	1.26	Justin Armbruester	11	Justin Armbruester	6	Garrett Stallings	3	Chayce McDermott	10	.620 0.94	GO/AO	.620
Cade Povich	1.50	Connor Gillispie	11	Houston Roth	6	Antonio Velez	3	Houston Roth	9	2.56	K/BB	1.97
		Garrett Stallings	11	Kade Strowd	6	Kyle Bradish	1	Garrett Stallings	9	6.18	H/9	7.73

### STATISTICS WITH BOWIE ONLY

# PITCHING INFORMATION

### TYLER BURCH

	La	st Five Ga	ames (		T		Splits (\	Nith BOV				
Date	Dec		R/ER	H/HF		BB	IR/		Split		HR	K/BB
4-8 @ HFD	Н	1.0(23)	0/0	1/0	2	/0	0/0		Hom	e .333	3	2
4-15 v AKR	ND	1.0(27)	2/2	1/1	1	/1	0/0		Away	.143	0	00
4-20 @ ALT	ND*	1.0(17)	0/0	0/0	0	/0	0/0		VLHÉ	.500	3	00
4-25 v RIC	L	1.0(15)	2/2	2/2	1	/0	0/0	)	VRH	000. C	0	3
		. ,							RISF	000.	0	00
					Career	Stats		-				
Yr	W-L	Sv/O/H	ERA	GP/S	/F I	Р	K/B	В	R/EF	R H/HR	WHIP	HBP/WP
2019	4-1	1/1/1	1.51	12/4/	2 3	5.2	34/	6	8/6	29/2	0.98	1/1
2021	5-3	7/9/7	4.12	35/0/2	23 43	3.2	64/1	14	26/20	) 37/8	1.17	2/6
2022	0-5	2/4/1	5.40	33/0/	12 45	5.0	45/1	17	33/27	7 45/10	1.38	3/4
2023	0-1	0/0/1	9.00	4/0/	1 4	.0	4/1	1	4/4	4/3	1.25	1/0
Career	9-10	10/14/10	4.00	84/4/3	38 12	8.1	147/	38	71/57	7 115/23	3 1.19	7/11
					High	s						
	IP	Н		R	ER		R	ł	<	BB	Pit	Stk
0	1.0(4	x) 2(1)	() 2	2(2x)	2(2x)	2(	1x)	20	1x)	1(1x)	27(1x)	15(1x)
Season	4-25			4 <b>`</b> -25	4-25	4-			-8	4-15	4-15	4-15
0	5.0(1	x) 5(1)	() 4	(2x)	4(1x)	2(2	2x)	6(2	2x)	2(6x)	65(1x)	43(1x)
Career	8-24-			-2-22	6-2-22		5-23			6-18-22	7-31-19	7-31-19
		Scoreles								Adv.	Stats	
Active	1.0	4/20	)-	01	I, 0BB, (	)K		Sws	Str%	GB/FB	LD%	HR/FB
Longest	1.0	4/20	)-	0H	I, 0BB, 0	)K		11.	9%	2.5	12.5%	0.5
· · · ·					Quick	Hit:						
					-							

R/R | 6'2" | 190 LBS | 9/2/1997

TRADE - 2021 (PHI)

Quick Hit: Opponents hit .388 aginst him with RISP in 2022. Finished final two months of the season with a 2.75 ERA in 16.11P but missed the last series of the 2022 season due to injury. Walked off in his first series against the Phillies' organization after being traded - Allowed a one-out two-RBI single in the 11th inning on 5/13, and a leadoff solo home run by Logan O'Hoppe in the seventh inning on 5/15 @Reading. // In 2021, appearances with Aberdeen, eight appearances with Jersey Shore, (High-A, PHI) and 15 appearances with Clearwater (Low-A, PHI) // Traded to Baltimore on July 30, 2021, in exchange for SS Freddy Galvis. // In 2019, was the final pitcher for a combined no-hitter with the GCL Phillies West, throwing a perfect ninth inning to complete the 5-0 win against the GCL Phillies East, his own teammates. // Initially signed by the Phillies as a Non-Drafted Free Agent in 2019 out of Lewis-Clark State College in his home state of Idaho.

WAND	DIS	SON	CH	<b>IA</b> R	LE	S			I	R/R   6'4		9/7/1996 B FA - 2022
	La	st Five G	ames	(^GS / *	GF)					Splits (V	Vith BO	N)
Date	Dec	IP(Pit)	R/ER	H/H	<b>ર</b> ΄	K/BE	3 IR/	S	Split		HR	΄K/BΒ
8-4 @ ARK	ND*	2.0(24)	0/0	1/0		3/0	0/		Home	•		
8-12 @ TUL	ND*	1.0(11)	0/0	1/0		0/0	0/		Away	,		
8-18 v AMA	ND	1.0(37)	3/3	3/1		0/2	0/	0	VLHŘ	•		
8-26 @ SA	ND	0.1(27)	4/4	2/1		0/2	0/		VRHF			
8-31 v ARK	ND*	0.2(35)	4/4	5/0		1/1	2/3	2	RISF	1		
						er Sta						
Yr	W-L	Sv/O/H	ERA	GP/S		IP	K/E		R/ER		WHIP	HBP/WP
2015	1-5	0/0/0	4.12	12/12		39.1			23/18		1.75	3/11
2016	5-1	2/4/1	7.12	14/0/		36.2			31/29		1.96	1/19
2017	2-0	5/6/0	3.43	15/0/		21.0			10/8	15/1	1.57	1/8
2018	0-0	0/1/2	4.91	12/1/		11.0			7/6	6/1	2.27	1/4
2019	4-0	2/4/5	2.89	40/0/		62.1			28/20		1.25	4/15
2022	2-0	0/1/4	11.43	30/0/		37.0			51/47		2.57	1/5
Career	14-6	9/16/12	5.56	123/13	/37	207.	1 260/	189	150/12	8 183/11	1.79	11/62
					H	lighs						
	IP			R	EF		HR		K	BB	Pit	Stk
Season	2.0(9	9x) 5(2	x) (	6(1x)	6(1	x)	1(6x)	3	(4x)	4(3x)	46(1x)	28(1x)
Season	8-4			4-21	4-2		8-26		B-4	7-31	5-21	5-8
Career	5.0(3	3x) 7(1)	x) (	6(1x)	6(1	x)	1(11x)	6	(4x)	6(1x)	50(1x)	31(1x)
Carcor	7-22-				<u>4-21</u>	<u>-22 8</u>	<u>3-26-22</u>	8-2	28-16	7-14-16	5-9-19	6-23-16
		Scorele	ss Stre	eaks						Adv. S		
Active									/Str%	GB/FB	LD%	HR/FB
Longest								0	.0%	0.0	0.0%	0.0

Quick Hit: Signed by the Orioles as an MiLB free agent on 12/19/22 after electing free agency from the Oakland Athletics organization on 11/10/22. // Highest ERA in the A's system with at least 30 innings last season. Opposing average was also second highest in the A's organization (min. 30 IP). Allowed a .403 average with runners in scoring position last season. Walked 18.8% of batters faced. // Had not pitched in MiLB in previous two seasons due to injury (2021) and the COVID cancelled season (2020). Threw 2.1 innings combined in the Dominican Winter League across those two seasons for Toros del Este. // Split time eventy in 2019 between Advanced. A Stockton and Single-A Beloit, before being called up to Double-A Midland on 7/27/19, allowing just three earned runs in 14.1 innings. // Pitched 11 innings season. // Signed by the A's as an international free agent on 4/24/15, pitching his first professional season in the Dominican Summer League. Worked primarily as a starter in the DSL before transitioning to a relief role beginning in 2016.

Quick Hit:

JENSE	N E	LLIC	<b>)T</b> 1	Γ			Dra				4/8/1997 анома St.)
	La	st Five G	ames	(^GS / *(	GF)				Splits (V	Vith BO	N)
Date	Dec	IP(Pit)	R/ER	` H/HF	r ′ K/I	BB IF	R/S	Split	BAÀ	HR	K/BB
4-8 @ HFD	L*	1.2(21)	1/0	1/0	1.	/1 (	0/0	Hom	e .000	0	00
4-14 v AKR	ND*	1.1(20)	0/0	0/0	1.	/0 2	2/0	Away	.235	0	1.5
4-19 @ ALT	ND	0.2(13)	0/0	1/0	0.	/1 1	/0	VLHÉ	.286	0	2
4-21 @ ALT	ND	3.0(32)	0/0	2/0	2	/0 (	0/0	VRH	• .143	0	2
		( )						RISF	P .400	0	0
				(	Career S						
Yr	W-L	Sv/O/H	ERA	GP/S/			/BB	R/EF	R H/HR	WHIP	HBP/WP
2019	0-0	0/0/2	1.40	10/7/	0 25	5.2 25	5/10	4/4	16/0	1.01	0/3
2021	4-2	0/1/0	4.65	22/6/	4 50	).1 39	9/13	35/26	65/4	1.55	4/5
2022	7-3	2/7/6	4.26	36/0/1			3/15	35/30	) 80/9	1.50	3/3
2023	0-1	0/0/0	0.00	4/0/2			1/2	1/0	4/0	0.90	0/0
Career	11-6	2/8/8	3.70	72/13/	17 14	6.0 11	6/40	75/60	) 165/13	3 1.40	7/11
					High	s					
	IP	Н		R	ER	HR		K	BB	Pit	Stk
Season	3.0(1			1(1x)	0(4x)	0(4x)	2	2(1x)	1(2x)	32(1x)	24(1x)
Jeason	4-2			4-8	4-21	4-21		1-21	4-19	4-21	4-21
Career	5.0(1			5(1x)	4(3x)	2(1x)		6(3x)	3(2x)	69(1x)	42(1x)
Oarcor	9-14-				5-4-22	9-18-2	2 4-	15-22		9-14-21	9-14-21
		Scorele							Adv. S		
Active	5.0				l, 1BB, 3			vStr%	GB/FB	LD%	HR/FB
Longest	5.0	4/1	5-	3H	, 1BB, 3	3K	14	4.0%	1.3	17.6%	0.0
Quic	k Hit: D	Dealt a wa	alk-off	L in HFC	) for BO	W's first	L of t	the yr (e	on his 26	th B-Day	)

Quick Hit: Dealt a walk-off L in HFD for BOW's first L of the yr (on his 26th B-Day) Third-most appearances across Orioles' system in 2022. // Joined Bowie on 5/4 after starting the season with High-A Aberdeen. // Made four appearances with the ironBirds, going 1-0 while allowing four earned runs in 12 2021, made most of his appearances with Low-A Delmarva, but missed most of June with hinguy before a short rehab stint in the Florida Complex League. // With Delmarva in 2021, he went 4-1 with a 4.37 ERA, striking out 34 and only walking nine in 45.1 innings. // Spent four seasons pitching at Oklahoma State University but missed most for two seasons due to Tommy John Surgery. // Brother Jake was drafted by the Chicago White Sox, and most recently played in the Toronto organization, appeared with New Hampshire in 2022. Had signed to play with Atlanta in 2023,

### **NOLAN HOFFMAN**

R/R | 6'4" | 190 LBS | 8/9/1997 MILB RULE 5 DRAFT - 1ST ROUND 2021 (SEA)

	La	ist Five G	ames	(^GS / *	GF)			T		Splits (	With BOV	V)
Date	Dec	IP(Pit)	R/ER		ς΄ κ	(/BB	IR/	s I	Spli			K/BB
4-7 @ HFD	Sv*	1.0(12)	1/1	2/0		0/0	0/0		Hom		1	00
4-12 v AKR	Sv*	1.0(7)	0/0	0/0		1/0	0/0	)	Awa		0	00
4-16 v AKR	L*	2.0(20)	2/1	2/1		2/0	0/0		VLH	<sup>5</sup> .400	1	00
4-21 @ ALT	ND*	1.0(28)	3/3	4/0		1/0	0/0	)	vRHI	P .333	0	00
-		. ,							RISF	<u>417</u>	1	00
					Career							
Yr	W-L	Sv/O/H	ERA	GP/S		IP	K/B		R/EF			HBP/WP
2018	2-3	4/5/3	2.16	21/0/		25.0	23/		10/6			4/5
2019	0-1	4/4/0	1.08	9/0/		8.1	7/4		2/1	4/0	0.96	0/0
2021	1-2	6/7/2	3.53	37/2/		51.0	55/1		21/2			2/2
2022	2-2	0/2/1	3.62	20/0		27.1	25/		15/1		1.35	3/1
2023	0-1	2/2/0	9.00	4/0/-		5.0	4/0		6/5		1.60	0/1
Career	5-9	16/20/6	3.32	91/2/		16.2	114/	<u>35</u>	54/4	3 100/4	1.16	9/9
					Hig	hs						
	IP			R	ER		HR		K	BB	Pit	Stk
Season	2.0(1			3(1x)	3(1x)		(1x)		1x)	0(4x)	28(1x)	18(1x)
oodoon	4-1			4-21	4-21		-16		16	4-21	4-21	4-21
Career	3.0(1			6(1x)	5(1x) 9-8-2		(4x)		1x)	2(7x)	41(1x)	29(1x)
-	9-15-			-7-22	6-23	9-1	5-21	<u>9-16-22</u>	8-17-21	8-17-21		
A		Scorele	ss Stre		0	24-0/		Stats				
Active	2.0	1/4	2	01		21/			Str%	GB/FB	LD%	HR/FB
Longest	2.0	) 4/1	2-	01	1, 0BB,			10	.4%	0.8	22.2%	0.1
					Quick	< Hit:						

Has missed 191 games between two seasons of injury. // Pitched for Scottsdale in the 2022 Arizona Fall League. Allowed 5 ER in 12.1 IP, with 17 strikeouts compared to just 2 walks. // Missed 71 games on the Injured List stint that began on May 31st. Activated on 8/23, finishing the season with scoreless performances in 5 of his final 6 outings, despite allowing 6 runs (4 ER) in an inning to Richmond on 9/7. Did not throw more than 10 innings in a month (May) all season. // Selected as the first overall pick in the Minor League portion of the Rule 5 draft in December 2021. / // In 2021, appeared in 13 games for High-A Event1, and 24 games for Low-A Modesto. // His 37 appearances were the sixth-most in the Seattle organization, while his 25 games finished were the most in the system. // Only made nine appearances in 2019 before being shut down at the end of April and requiring Tommy John surger, // Initially drafted by Seattle in the 5th round of the 2018 draft out of Texas A&M University. // Played two seasons at Hutchison Valley CC prior to transferring to Texas A&M. by Seattle in the 5th round of the 2010 CC prior to transferring to Texas A&M.

### CONNER I OFPRICH

R/R | 6'3" | 215 LBS | 9/13/1997

CONT		LVL									IRADE -	2020 (PII)
	La	st Five G	ames	(^GS /	*GF)					Splits (	With BO	N)
Date	Dec	IP(Pit)	R/ER	` H/H	IR ´	K/BE			Split			K/BB
4-8 @ HFD	ND	0.2(15)	0/0	0/0		2/1	2/*		Home			1
4-15 v AKR	ND*	1.0(13)	0/0	0/0	0	1/1	0/0	) (	Away	.250	0	1.5
4-20 @ ALT	L	1.0(30)	2/0	2/0	0	1/1	0/0	) (	VLHÉ	.000	0	3
-									vRH			0.5
									RISF	· .143	0	3
					Caree							
Yr	W-L	Sv/O/H	ERA	GP/S		IP	K/B		R/EF			HBP/WP
2018	1-4	7/7/1	2.83	22/0		28.2			12/9			1/2
2019	5-4	1/2/6	3.94	33/8		96.0			51/42			5/10
2021	2-5	0/0/0	5.63	14/1		56.0			35/35			1/9
2022	3-1	6/6/4	4.50	32/3		72.0			36/36			0/10
2023	0-1	0/2/0	0.00	3/0		2.2			2/0	2/0	1.88	1/1
Career	11-15	14/17/11	4.30	104/2		255.	1 264/	85	136/12	22 266/2	8 1.37	8/32
						ighs						
	IP	н		R	ER		HR		K	BB	Pit	Stk
Season	1.0(2			2(1x)	0(3)		0(3x)		1x)	1(3x)	30(1x)	18(1x)
Jeason	4-2			4-20	4-2		4-20		-8	4-20	4-20	4-20
Career	6.0(3			7(1x)	7(1)		3(1x)		(1x)	4(1x)	91(1x)	62(1x)
Career	8-27-			-16-21	7-16-	<u>21 4</u>	<u>4-12-22</u>	7-5	5-19	<u>8-28-21</u>	9-15-21	8-27-19
		Scorele	ss Stre	eaks							Stats	
Active SwStr% GB/FB LD%											HR/FB	
Longest	1.2	2 4/8	3	0	<u>H, 2B</u>	<u>3, 3K</u>		10	.7%	1.0	0.0%	0.0
	Qu	ick Hit: A	llowed	2 IR to	o score	in s	eason d	ebut	, blowi	ing a sav	/e	

Quick Hit: Allowed 2 IR to score in season debut, blowing a save Led the Baysox in saves last season while ranking 5th in the Orioles' system. Also had the 4th-most strikeouts and innings in Bowie. // Second pitch thrown in his Double-A career was a solo HR. Leoprich would go on to allow a career-high three home runs to the Rumble Ponies in a 9-4 Bowie loss on 4/12. Pitched four, one-hit, shutout innings to pick up the save against Harribsurg on 67. After pitching to a 10.61 ERA in April and May, rebounded with a 1.71 ERA through the month of August. Pitched to a 0.90 ERA in 201P during day games, as opposed to a 5.88 ERA in 52 IP during night games. (Ji ni 2021, made 11 appearances for High-A bedreden, and three for FCL Orioles. // Made six appearances (four starts) with the Mesa Solar Sox in the Arzona Fall League in 2021. 2-1 8.38 ERA 115 K / 18 BB / 19.1 IP./ Traded to Baitimore on September 20, 2020 from Pitsburgh in exchange for cash and International bonus pool capacity. // Tom meniscus in his left knee kept him from making his start in 2021 turili late June // Return to High-A after recovering from his torm meniscus was tough, allowed T earned runs over eight linnings, including five home runs. Allowed only 18 earned runs over his following 38 innings to complete the season. // After initially being drafted as a reliever, began the transition into more starting roles in May 2019. Made 33 appearances out of the bullpen before of California // Only a part-time starter at Saint Mary's. made 11 starts in 38 career appearances. Played with 2021 NL Cy Young Award Winner Corbin Burnes during his freshman season at Saint Mary's. appear Mary's.

### FASTON LUCAS

L/L | 6'4" | 180 LBS | 9/23/1996

LAJIC		LUC	<b>N</b> J							TRADE -	2019 (MIA)
	La	st Five G	Sames	(^GS / 3	'GF)				Splits (V	Vith BO	N)
Date	Dec	IP(Pit)	R/ER			3B IR/	S	Split	BAÀ	HR	K/BB
4-7 @ HFD	W	1.0(20)	0/0	0/0	) 2/	0 0/	0	Home	e .000.	0	00
4-15 v AKR	ND	2.0(28)	0/0	0/0	) 4/	0 0/	0	Away	.000	0	2
4-20 @ ALT	Н	0.2(10)	0/0	0/0	) 0/	1 2/	0	VLHÉ	.000	0	3
4-25 v RIC	ND*	1.0(11)	0/0	0/0	) 1/	0 0/	0	VRHF		0	00
		` '						RISF	.000	0	0
					Career S						
Yr	W-L	Sv/O/H	ERA	GP/S	S/F IF	° K/E	BB	R/EF	H/HR	WHIP	HBP/WP
2019	1-2	0/0/1	3.63	13/9	/0 34	.2 41	/9	14/14	29/3	1.10	2/1
2021	3-1	1/2/1	3.96	27/0	/8 38	.2 50/	13	19/17	35/5	1.24	3/2
2022	3-1	1/3/5	4.76	32/0	/9 56	.2 65/	25	32/30	) 50/6	1.32	3/4
2023	1-0	0/0/1	0.00	4/0/	1 4.	2 7/	1	0/0	0/0	0.21	0/0
Career	8-4	2/5/8	4.08	76/9/	18 134	1.2 163	/48	65/61	114/14	1.20	8/7
					Highs	5					
	IP			R	ER	HR		K	BB	Pit	Stk
Season	2.0(1	x) 0(4	x)	0(4x)	0(4x)	0(4x)	4	(1x)	1(1x)	28(1x)	18(1x)
Season	4-1		25	4-25	4-25	4-25	4	-15	4-20	4-15	4-15
Career	4.0(1	x) 9(1	x)	6(1x)	6(1x)	2(1x)	8	(1x)	2(12x)	55(1x)	39(1x)
Career	8-2-1	19 8-18	-19 8	-18-19	8-18-19	8-18-19	8-	7-19	8-23-22	8-7-19	8-7-19
		Scorele	ss Str	eaks					Adv. S	Stats	
Active	4.2	2 4/7-F	Pres	01	H, 1BB, 7	K	Sw	Str%	GB/FB	LD%	HR/FB
Longest	4.2	2 4/7-F	Pres	01	H, 1BB, 7	K	13	.8%	4.0	0.0%	0.0
					Quick H	Hit:					

Conceded 4 ER in 11 IP for Scottsdale in the 2022 Arizona Fall League – striking out 14 and walking 7. // Tied for the second-most appearances for the Baysox and the seventh-most through the Orioles' system in 2022. Held left-handed hitters to a .203 average. // Allowed 20 ER over 201 Pin May and June, before not allowing a run in 10 IP during the month of July. Ended an up-and-down 2022 season on a sour note, allowing 7 ER across his final 8.2. IP through the month of September. // 27 appearances for Aberdeen in 2021 was one shy of tying the team high. // Second season in the Orioles organization after being traded from Miami in exchange for 2B Jonathan Villar in December of 2019, who has now been a part of eight organizations, and is currently a FA. // Initially drafted in the 14th round of the 2019 draft by Miami out of Pepperdine. Threw a complete game on 3/23/19 against Gonzaga. // Oldest of seven children.

# PITCHING INFORMATION

### **XAVIER MOORE**

$\begin{array}{c ccccccccccccccccccccccccccccccccccc$	VAVIE	DA		DE								222
Date 4-11 vAKR         Dec VAKR         IP(Pit) ND         R/ER         H/HR         K/BB         IR/S         Split         BAA         HR         K/BB           4-11 vAKR         ND         2.0(36)         2/2         5/0         3/0         0/0         Home         455         0         ∞           4-18 @ALT         ND         0.2(28)         4/4         3/1         2/1         2/2         Away         .600         1         2           VLHP         .375         0         2         VLHP         .375         0         2           VRHP         .625         1         ∞         RISP         625         1         ∞           2017         0-0         2/2/0         3.60         12/0/6         15.0         17/8         8/6         15/0         1.53         2/3           2018         0-1         0/1/0         5.59         9/4/0         18.1         16/11         13/12         18/1         1.50         1/4           2019         2-1         0/0/0         5.97         2/13/7         37.2         50/25         29/25         27/7         1.38         4/5           2023         0-0         0/0/0         20.25	ΛΑΥΙΕ	КЛ		κe							TRADE -	2019 (TEX)
Date 4-11 vAKR         Dec VAKR         IP(Pit) ND         R/ER         H/HR         K/BB         IR/S         Split         BAA         HR         K/BB           4-11 vAKR         ND         2.0(36)         2/2         5/0         3/0         0/0         Home         455         0         ∞           4-18 @ALT         ND         0.2(28)         4/4         3/1         2/1         2/2         Away         .600         1         2           VLHP         .375         0         2         VLHP         .375         0         2           VRHP         .625         1         ∞         RISP         625         1         ∞           2017         0-0         2/2/0         3.60         12/0/6         15.0         17/8         8/6         15/0         1.53         2/3           2018         0-1         0/1/0         5.59         9/4/0         18.1         16/11         13/12         18/1         1.50         1/4           2019         2-1         0/0/0         5.97         2/13/7         37.2         50/25         29/25         27/7         1.38         4/5           2023         0-0         0/0/0         20.25		La	st Five G	ames (	^GS / *(	GF)					With BOV	N)
4-18 @ ALT         ND         0.2(28)         4/4         3/1         2/1         2/2         Away         6000         1         2           VLHP         .0.2(28)         4/4         3/1         2/1         2/2         Away         6000         1         2           VLHP         .0.2(28)         4/4         3/1         2/1         2/2         Away         6000         1         2           VLHP         .0.25         0         2         WLHP         .0.25         1         ∞           Yr         W-L         Sv/O/H         ERA         GP/S/F         IP         K/BB         R/ER         H/HR         WHIP         HBP/MI           2018         0-1         0/10         5.50         13/0/6         15.0         17/8         8/6         15/0         1.53         2/3           2019         2-1         0/0/0         5.97         2/13/1         12/11         12/11         12/12         18/1         1.50         1/4           2021         2-4         0/0/0         5.97         2/13/1         3.2         50/25         29/75         18/1         1.00         2/8           2022         2-4         10/10/1	Date		IP(Pit)	R/ER	H/HF	₹´K/E	B IR	/S	Split			K/BB
$\begin{tabular}{ c c c c c c c c c c c c c c c c c c c$	4-11 v AKR	ND*	2.0(36)	2/2	5/0	3/	0 0/	0	Home	.455	0	
$\begin{tabular}{ c c c c c c c c c c c c c c c c c c c$	4-18 @ ALT	ND	0.2(28)	4/4	3/1	2/	1 2/	2				2
RISP         .625         1         2           Yr         W-L         Sv/O/H         ERA         GP/S/F         IP         K/BB         R/ER         H/HR         WHIP         HBP/WI           2017         0-0         2/2/0         3.60         12/0/6         15.0         17/8         8/6         15/0         1.53         2/3           2018         0-1         0/1/0         5.59         9/4/0         19.1         16/11         13/12         18/1         1.50         1/4           2019         2-1         0/0/0         5.97         21/3/7         37.2         50/25         29/25         27/7         1.38         4/5           2022         2-4         10/10/1         1.36         30/0/26         33.0         58/15         11/5         18/1         1.00         2/8           2023         0-0         0/0/0         20.25         20/1         2.2         5/1         6/6         8/1         3.38         0/0           Career         6-10         12/13/4         4.63         87/7/46         126.1         167/70         79/65         106/12         1.39         10/24           Season         2.0(Tx         5(1x)         4(1	-		. ,						vLHÞ		0	2
$\begin{array}{c ccccccccccccccccccccccccccccccccccc$									VRHF	.625		
$\begin{array}{c ccccccccccccccccccccccccccccccccccc$									RISP	.625	1	2
$\begin{array}{c ccccccccccccccccccccccccccccccccccc$												
$ \begin{array}{c ccccccccccccccccccccccccccccccccccc$												HBP/WP
2019         2-1         0/0/0         5.59         9/4/0         19.1         16/11         13/12         18/1         1.50         1/4           2021         2-4         0/0/3         5.97         21/3/7         37.2         50/25         29/25         27/7         1.38         4/5           2022         2-4         10/10/1         1.36         30/0/26         33.0         58/15         11/5         18/1         1.00         2/8           2023         0-0         0/0/0         20.25         2/0/1         2.2         5/1         6/6         8/1         3.38         0/0           Career         6-10         12/13/4         4.63         87/7/46         126.1         167/70         79/65         106/12         1.39         10/24           Gareer         6-10         12/13/4         4.63         87/7/46         126.1         167/70         79/65         106/12         1.39         10/24           Season         2.0(1x)         5(1x)         4(1x)         1(1x)         3(1x)         1(1x)         36(1x)         26(1x)         36(1x)         26(1x)         36(1x)         26(1x)         36(1x)         36(1x)         36(1x)         36(1x)         36(1x)												
$\begin{array}{c ccccccccccccccccccccccccccccccccccc$												
2022         2-4         10/10/1         1.36         30/0/26         33.0         58/15         11/5         18/1         1.00         2/8           2023         0-0         0/0/0         20.25         2/0/1         2.2         5/1         6/6         8/1         3.38         0/0           Career         6-10         12/13/4         4.63         87/7/46         126.1         167/70         79/65         106/12         1.39         10/24           Season         2.0(1x)         5(1x)         4(1x)         4(1x)         1(1x)         3(1x)         1(1x)         36(1x)         26(1x)         26(1												
2023         0-0         0/0/0         20.25         2/0/1         2.2         5/1         6/6         8/1         3.38         0/0           Career         6-10         12/13/4         4.63         87/7/46         126.1         167/70         79/65         106/12         1.33         0/0           Highs           IP         H         R         ER         HR         K         BB         Pit         Stk           Season         2.0(1X)         5(1X)         4(1X)         4(1X)         1(1X)         3(1X)         1(1X)         3(6(1X)         26(1X)         3(1X)         7(1X)         5(1X)         66(1X)         39(2X)           4.11         4.13         4.14 <td></td>												
Career         6-10         12/13/4         4.63         87/7/46         126.1         167/70         79/65         106/12         1.39         10/24           Highs           JP         H         R         ER         HR         K         BB         Pit         Stk           Season         2.0(1x)         5(1x)         4(1x)         1(1x)         3(1x)         1(1x)         36(1x)         26(1x)           Career         4.0(4x)         6(1x)         5(3x)         5(2x)         3(1x)         7(1x)         5(1x)         6(1x)         39(1x)         36(1x)         26(1x)         36(1x)         26(1x)         4.11         4.11         4.18         4-18         4-14         4-14         4.14         4.11         4.11         4.11         4.11         4.14         4.11         4.14												
Highs           Season         2.0(1x)         5(1x)         4(1x)         4(1x)         1(1x)         3(1x)         1(1x)         36(1x)         26(1x)           A-11         4-11         4-18         4-18         4-18         4-11 <td< td=""><td></td><td></td><td></td><td></td><td></td><td></td><td></td><td></td><td></td><td></td><td></td><td></td></td<>												
IP         H         R         ER         HR         K         BB         Pit         Stk           Season         2.0(1x)         5(1x)         4(1x)         1(1x)         3(1x)         1(1x)         3(1x)         2.0(1x)         2.0(1x)         2.0(1x)         2.0(1x)         2.0(1x)         36(1x)         2.0(1x)	Career	6-10	12/13/4	4.63	87/7/4			/70	79/65	106/12	<u>2 1.39</u>	10/24
Season         2.0(1x)         5(1x)         4(1x)         4(1x)         1(1x)         3(1x)         1(1x)         36(1x)         26(1x)           A-11         4-11         4-18         4-18         4-18         4-11         4-11         4-11           Career         4.0(4x)         6(1x)         5(2x)         3(1x)         7(1x)         5(1x)         6(1x)         26(1x)           Career         5-20-21         7-15-19         7-20-21         7-20-21         7-20-21         7-20-21         5-14-21         7-25-21         5-26-21												
Season         4-11         4-11         4-18         4-18         4-14         4-14         4-14         4-11         3/12         <												
4-11         4-18         4-18         4-18         4-11 <th< td=""><td>Season</td><td></td><td></td><td></td><td></td><td></td><td></td><td></td><td></td><td></td><td></td><td></td></th<>	Season											
Scoreless Streaks         SwStr%         GB/FB         LD%         HR/FB	0003011											
5-20-21         /-15-19         /-20-21         /-20-21         /-20-21         5-20-21 <t< td=""><td>Career</td><td></td><td></td><td></td><td>5(3x)</td><td>5(2x)</td><td>_3(1x)</td><td>_7(</td><td>(1x)</td><td>_5(1x)</td><td></td><td>39(2x)</td></t<>	Career				5(3x)	5(2x)	_3(1x)	_7(	(1x)	_5(1x)		39(2x)
Active SwStr% GB/FB LD% HR/FB		5-20-				(-20-21	7-20-21	5-1	4-21			5-26-21
			Scorele	ss Stre	aks							
Longest 19.4% 2.0 62.5% 0.0 Quick Hit Allowed a grand slam after allowing two inherited runners home on 4/18												

Quick Hit: Allowed a grand slam after allowing two inherited runners home on 4/18 Each and BAA was lowest, and 15.82 K/9 was highest through Orlole is system among players with at least 30 innings in 2022. Had the second-most saves across the Orioles' system through Oriole is system among players with at least 30 innings in 2022. Had the second-most saves across the Orioles' system. // Was a part of a combined no-hitter with Daniel Loyd and Peter Van Loon on 6/18/2022 where he contributed a scoreless ninth inning. Did not allow an earned run in 16 of final 17 appearances (18.1 innings) in 2022, after recording two shutout innings and a save in postseason action for first-half champion High-A Aberdeen. Named SAL 2022 Postseason All-Star. // Began 2021 with Single-A Delmarva, posting a 2.89 ERA through 18.2 innings, before promotion to Aberdeen on 6/25/2021, Allowed 19 earned runs in as many innings for the IrooBirds. // Pitched to a 5.59 ERA through 19.1 innings in 2019 for the GCL Orioles. // Acquired by the Orioles in March of 2019 from the Minnesota Twins for international signing borus slot morey. Never appeared for Twins organization but pitched in 25 games in the Texas Rangers organization across the Arizona Complex League and Single-A short season Spokane after being selected by Texas in the 16th round in the 2017 draft. draft

HOUS	то	N RC	)TF	1			D				3/9/1998 Aississippi)
		st Five G			E)			-	Splits (V		
Date	Dec	IP(Pit)	R/ER	H/HR	K/E	BB IR/	S	Split	BAA	HR	K/BB
4-7 @ HFD	Н	4.0(64)	2/2	4/1	2/			Home	.364	2	1
4-14 v AKR	ND	2.2(74)	3/3	4/2	3/			Away	.286	1	1
		( )						vLHÝ	.333	2	0.7
								VRHP	.308	1	2
								RISP	.167	1	1
					areer S						
Yr	W-L	Sv/O/H	ERA	GP/S/I				R/ER	H/HR	WHIP	HBP/WP
2019	4-0	0/0/1	1.42	10/4/0				5/5	19/1	1.01	0/0
2021	8-4	2/2/0	4.54	23/10/				48/41	69/8	1.23	4/7
2022	10-5	0/0/0	4.49	26/16/				53/50	93/10	1.35	4/5
2023	0-0	0/0/1	6.75	2/0/0	6.			5/5	8/3	1.95	1/1
Career	22-9	2/2/2	4.13	61/30/			/91	111/101	189/22	2 1.27	9/13
					Highs						
	IP	H		R	ER	HR		K	BB	Pit	Stk
Season	4.0(1			3(1x)	3(1x)	2(1x)			3(1x)	74(1x)	41(1x)
0003011	4-7			4-14	4-14	4-14		-14	4-14	4-14	4-14
Career	5.2(1		x) 6	6(4x)	6(4x)	2(4x)			4(2x)	86(1x)	54(1x)
	5-11-				<u>-21-22</u>	4-14-23	6-1	<u>15-22</u> 8		5-17-22	5-17-22
		Scorele							Adv. S		
Active	3.0	4/7-F	res	1H,	1BB, 2	K			GB/FB	LD%	HR/FB
Longest							13	3.0%	1.1	15.0%	0.4
					Quick H	lit:					

One of five Orioles' minor league arms to throw over 80 innings each of the past two seasons. // Fifth most innings, eighth most strikeouts and second most wins across the Orioles' system in 2022. // Struck out a career-high eight in four shutout, one-hit innings against Jersey Shore on June 15. Allowed only one earned run across his last 29.2 innings of the season, including four scoreless innings across two postseason outings. // Also spent 2019 in Aberdeen when it was the Single-A short season affiliate of the Orioles, before spending 2020 in Single-A Delmarva. // Pitched in both a starting and relief role for three seasons at Ole Miss after growing up and attending high school in Oxford. Named a Freshman All-American in 2017, with a staff low 1.57 ERA. // Had a 20-strikeout complete game for Elmira in the Perfect Game Collegiate Baseball League in the summer of 2017.

GARR	ET 1	r st/	4LI	LIN	GS				R/R	6'2"		8/8/1997 2020 (LAA)
	La	st Five G	ames	(^GS /	*GF)					Splits ()	Vith BOV	V)
Date	Dec	IP(Pit)	R/ER			BB	IR/S	3	Split	BAÀ	HR	K/BB
4-11 v AKR	ND^	4.0(69)	2/2	4/*	4	0	0/0		Home	.171	1	00
4-16 v AKR	ND^	6.0(72)	0/0	2/0		0	0/0		Away	.176	2	2
4-23 @ ALT	ND^	5.0(82)	2/2	3/2	2 4/	2	0/0		vLHÞ	.115	0	00
-		. ,							vRHP	.231	3	4
									RISP	.000	0	00
					Career S							
Yr	W-L	Sv/O/H	ERA	GP/S			K/BI		R/ER	H/HR		HBP/WP
2021	10-6	0/1/0	4.67	23/1			96/2		59/55	111/19		3/2
2022	6-10	0/0/0	6.28	26/2			124/2		90/83	140/27		3/7
2023	0-0	0/0/0	2.40	3/3/			11/2		4/4	9/3	0.73	0/1
Career	16-16	0/1/0	5.33	52/4	4/5 24	0.0	231/5	51	153/142	2 260/49	9 1.30	6/10
					High							
	IP	H		R	ER		R		K	BB	Pit	Stk
Season	6.0(1			2(2x)	2(2x)		1x)			2(1x)	82(1x)	50(1x)
Jeason	4-16			4-23	4-23		23		-23	4-23	4-23	4-23
Career	7.0(2			0(1x)	10(1x)		4x)			4(2x)	98(1x)	66(1x)
Carcer	9-16-			-26-22	6-26-22	6-26	<u>6-22</u>	7-	<u>2-22 8</u>	-21-22	9-16-22	9-16-22
		Scorele	ss Stre	eaks						Adv. S		
Active										GB/FB	LD%	HR/FB
Longest								8	.5%	1.5	25.9%	0.1
					Quick I	Hit:						

Quick Hit: Set a franchise record in 2022 for most home runs allowed (27). // Record the fifth-most strikeouts and the second-most starts in the Orioles' system in 2022, all while throwing the second-most innings and giving up the most hits. Also gave up the second-highest batting average and slugging percentage amongst Baysox arms with at least 30 innings. // Stats told the story of a very mixed bag in 2022. Was part of the 11th no-hitter in Baysox franchise history on 5/8 against Harrisburg, alongside Morgan McSweeney – pitched six of the seven innings in what was the front end of a doubleheader, allowing just two walks. Shifted to the bullpen in July from the rotation after allowing 43 runs in 17 innings from 5/27-8/26. Proceed to win Orioles Minor League Pitcher of the Month in July, pitching to a 1.46 ERA in 5 appearances (1 start), which included a career-high 10 strikeouts in 4 innings against Richmond on 7/2. // Held right-hander hitters to a .236 average, as opposed to a .345 average for right-handers. Held opponents to a .176 average in 19 innings as a reliever. // Beggan 2021 season in High-Alberdeen with a 4.39 ERA in 80 innings before being promoted to Bowie on 8/17. // Traded to the Orioles in December of 2020 in the Jose Iglesias deal alongside fellow Baysox arm Jaen Pinto. // Never made an appearance for the Angels' organization after being draft but was taken earlier boy dh of the 2020 draft. // Orioles EVP/GM Mike Elias had targeted Stallings in the 2020 draft but was taken earlier boy the Angels. // Three Woo complete game shutouts in his junior season af Tennessee. He earned two SEC Pitcher of the Week awards, and was also named to the 2019 SEC All-Defensive team

### **KADE STROWD**

R/R | 6'2" | 175 LBS | 1/7/1999

R/R | 6'2" | 200 LBS | 9/17/1997 DRAFT - 12TH RD 2019 (WEST VIRGINIA)

	La	st Five G	ames (	^GS /	*GF)					Splits (	With BO	N)
Date	Dec	IP(Pit)	R/ER	H/H	IR ′K	/BB	IR/	S	Split	BAA	. HR	΄ Κ/BB
4-8 @ HFD	Н	1.1(35)	2/0	0/0	) 2	2/2	0/0	)	Hom	e .000	0	0
4-13 v AKR	ND	1.0(16)	0/0	0/0	) (	D/1	2/1	1	Awa	v .056	0	0.8
4-18 @ ALT	ND*	3.0(37)	0/0	0/0		1/1	0/0		VLH			0.5
4-23 @ ALT	L*	1.2(31)	1/1	1/0		1/2	0/0		vRH			1
4 20 (@7121	-	1.2(01)	1/ 1	173	,	1/2	0/0	´	RISF			Ó
					Career	Stata			11101	.000	0	0
Yr	W-L	Sv/O/H	ERA	GP/S		IP	K/B	D	R/EF	R H/HF	R WHIP	HBP/WP
2019	2-0	3/3/1	0.00	13/1		7.0	19/		1/0			0/3
2021	0-3	1/3/4	8.05	21/1		8.0	45/1		34/34			2/6
2022	2-1	1/1/2	1.06	13/1	/7 1	7.0	24/	6	6/2	10/2	0.94	1/1
2023	0-1	0/0/1	1.29	4/0	2	7.0	4/6	3	3/1	1/0	1.00	0/1
Career	4-5	5/7/8	4.22	51/3	/24 7	9.0	92/3	34	44/3	7 69/8	1.30	3/11
					Hig	าร						
	IP	Н		R	ER		IR	- 1	K	BB	Pit	Stk
	3.0(1	x) 1(1	x) 2	2(1x)	1(1x)	0(	4x)	2(	1x)	2(2x)	37(1x)	21(1x)
Season	4-1			4-8	4-23		-23		-8	4-23	4-18	4-18
	3.0(3			6(1x)	6(1x)		1x)		1x)	3(3x)	57(1x)	41(1x)
Career	4-18-			16-21	7-16-2		8-21			4-15-22	7-16-21	7-16-21
		Scorele						<u> </u>			Stats	
Active		2 2 51 610	200					Sw	Str%	GB/FB	LD%	HR/FB
Longest	5.0	) 4/1	3-	0	H, 3BB,	2K			0%	3.3	0.0%	0.0
	0.0		-		Ouick			. 0.		2.0	2.070	210

Quick Hit: 2023 Spring Training NRI – Allowed an earned run with four walks and two strikeouts in two-thirds of an inning against Detroit on 2/26. // Limited to 17 regular season innings in 2022 due to injury. Placed on the IL on 5/21 after eight innings and just one earned run allowed to start the season for High-A Aberdeen. Sent on a rehab assignment on 8/12 to the FCL Onoles, before being sent back to Aberdeen four days later, Pitched 11 innings to close out the season for the IronBirds, including four innings of postseason action, which ended with him allowing three earned runs in the seventh inning of game three in the South Atlantic League Championship Series – a game the IronBirds would lose 4-0. // Saw 2021 season end in late August, also due to injury in Aberdeen. His ERA and BAA were both a team worst for any pitcher with at least 20 innings. // Pitched for the IronBirds in 2019 as the A-SS affiliate for the Orioles in 2019. // Played three seasons for West Virginia – two as a full-time starter. His 36 career starts are eighth in school history.

CARLO	<u> </u>	TAV	FRA	1			<b>D</b>				10/6/1998 Arlington
						CAFI - 51	HRO	UND 202	Splits (V		
Date	Dec	ISt Five G	R/ER	H/HF	GF) R K/B	B IR/	2	Split		HR	K/BB
4-12 v AKR	H	3.0(58)	1/1	2/1	3/2			Home		1	1.5
4-19 @ ALT	ND^	4.1(75)	2/2	2/0				Away		Ö	1.6
4 10 @ / []	ND	4.1(70)	2/2	2/0	0/0	, 0,	0	VLHF		1	2
								VRHF		ò	1.3
								RISF		Ő	1
					Career St	ats					
Yr	W-L	Sv/O/H	ERA	GP/S		K/E	BB	R/EF	H/HR	WHIP	HBP/WP
2021	0-0	0/0/0	2.25	6/3/0	) 12.	0 13/	12	3/3	4/0	1.33	0/3
2022	3-3	0/0/0	4.40	16/16	/0 57.	1 81/	34	28/28	3 43/8	1.34	2/2
2023	0-0	0/0/1	3.68	2/1/0			5	3/3	4/1	1.23	0/1
Career	3-3	0/0/1	3.99	24/20	/0 76.	2 102	/51	34/34	51/9	1.33	2/6
					Highs						
	IP			R	ER	HR		K	BB	Pit	Stk
Season	4.1(1			2(1x)	2(1x)	1(1x)		(1x)	3(1x)	75(1x)	44(1x)
Season	4-1			4-19	4-19	4-12		-19	4-19	4-19	4-19
Career	6.0(1			7(1x)	7(1x)	2(2x)		)(1x)	6(1x)	87(1x)	53(2x)
Garcer	6-8-			-1-22	6-1-22	6-1-22	6-1	14-22	9-3-21	6-8-22	6-8-22
		Scorele	ess Stre	aks					Adv. S		
Active								/Str%	GB/FB	LD%	HR/FB
Longest							1 11	.3%	0.4	16.7%	0.1

Utick Hit: Ninth most starts in the Orioles' system in 2022. // Had a stellar month of May, where he pitched to a 0.49 ERA and held opponents to a. 098 average - was named South Atlantic League Pitcher of the Month. Struggled in the two months afterward, moving on-and-off the 7-day injured list while positing a 6.57 ERA through June and July, before being placed on the injured list for the remainder of the season on August 4. Control issues also resurfaced in June in July with twice as many walks in each month as he had in April or May. // Pitched two seasons Texas-Artington, where he set a single-season program record for strikeouts as a junior in 2021 with 117. Also pitched nine no-hit innings as part of an 11-inning combined no-hitter against Little Rock on May 1. // Transferred to UT-Arlington from Weatherford College in 2020, after pitching at Weatherford for two seasons.

Quick Hit:

#### R/R | 6'5" | 210 LBS | 2/18/1999 PETER VAN LOON DRAFT - 16TH ROUND 2021 (UC IRVINE) Last Five Games (^GS / Date Dec IP(Pit) R/ER H/I 4-8 @ HFD ND 2.0(26) 1/1 2 olits (With BOW) \*GF K/BB K/BB IR/S Split H/HR BAA HR Away vLHP vRHP 2/0 0/0.286 0 .500 0 0 RISP .333 0 0 Career Stats GP/S/F IP 6/2/0 13.0 W-L Sv/O/H ERA 0-1 0/1/1 3.46 11-4 0/0/0 3.25 0-0 0/0/0 4.50 11-5 0/1/1 3.30 K/BB R/ER H/HR WHIP HBP/WP 0/1 7/2 0/0 202 16/05/511/10.85 2022 2023 Career 24/14/3 1/0/0 31/16/3 88.2 2.0 103.2 97/32 1/0 114/32 37/32 1/1 1.26 80/7 2/0 93/8 43/38 1.21 Highs ER 1(1x) 4-8 IP HR RB Stk 2.0(1x, 4.8 6.0(1x) 6(2x) 6-30-22 7-31-22 7-13-2 Scoreless Streaks 1 0 4/8-Pres 4/8-Pres 2.0(1x) 2(1x) 4-8 4-8 1(1x) 4-8 1(1x) 4-8 21(1x) 0(1x) 4-8 0(1x) 4-8 26(1x) Season 4-8 5(1x) <u>7-13-22</u> 4(1x) 7-13-22 2(2x) 7-24-22 8(1x) 5-19-22 4(1x) 87(1x) 9-1-22 55(1x) 6-30-22 Career 9-1 Adv. Stats 0H. 0BB. 1K GB/FB HR/FB Active SwStr% LD% 0H, 0BB, 1K 11.5% 50.0% 0.0 Longest 0.5 Quick Hit:

Most wins and tenth most innings across Orioles' system in 2022. // Pitched to a 0.96 ERA in the month of June, allowing just three runs across 28 innings, while striking out 32 compared to just 10 walks. Also held opponents to ./188 average in the month of June. Was a part of a combined no-hitter with Daniel Loyd and Xavier Moore on June 18, where he started and contributed five scoreless frames. Went four or more scoreless innings, seven times on the season. Started two postseason contests for the IroBitics, allowing a single run over nine innings, including going four scoreless frames in the South Atlantic League Championship Series. // Pitched two seasons at UC Irvine, where he posted a 4.03 career ERA in 19 appearances (18 starts) across 96 innings. // Transferred to UC Irvine in 2020 after spending two seasons at Ohlone College, pitching 26 games (22 starts) with an ERA of 2.19, striking out 133 batters and walking just 33 in 119 innings. // Pitched springly at Callfornia High School in San Ramon and entered college with a mid-80s fastball before truly developing his game at Ohlone. // Oldest of six siblings.

# **BATTING INFORMATION**

### QUALIFIED BATTING LEADERS

Player	AVG	Player	HR	Player	RBI	Player	SB	Player	OPS
Cesar Prieto	.403	Heston Kjerstad	5	John Rhodes	12	Billy Cook	3	Cesar Prieto	.955
Zach Watson	.300	Coby Mayo	3	Zach Watson	8	Heston Kjerstad	3	Heston Kjerstad	.923
Heston Kjerstad	.255	Zach Watson	2	Heston Kjerstad	7	Cesar Prieto	3	Coby Mayo	.846
Coby Mayo	.250	Cesar Prieto	1	Cesar Prieto	7	Zach Watson	3	Zach Watson	.833
Donta' Williams	.212	John Rhodes	1	Donta' Williams	7	Donta' Williams	2	Donta' Williams	.675
Player	2B	Player	3B	Player	XBH	Player	К	Player	BB
Coby Mayo	4			Heston Kjerstad	7	John Rhodes	16	Coby Mayo	7
Cesar Prieto	4			Coby Mayo	7	Donta' Williams	16	Jacob Teter	7
John Rhodes	3			Cesar Prieto	5	Billy Cook	14	Donta' Williams	7
Donta' Williams	3			John Rhodes	4	Jacob Teter	13	Heston Kjerstad	6
Heston Kjerstad	2			Zach Watson	4	Heston Kjerstad	12	Billy Cook	5

GAMES BY LINEU	P Positio	ON (OPS)								NUL	rı-H	іт С	<u> </u>	Muli	rı-RB	BI G		Ном	e Ru	IN TR	ACK	(ER		
Player	1st	2nd	3rd	4th	5th	6th	7th	8th	9th	2 H	3 H	4+ H		2 RBI	3 RBI I	4+ RBI I	Tot RBI	Solo	2R	3R (	GS	Tot	GA Tie	Last
Billy Cook	6 (.507)			2 (.111)	1 (.250)	1 (.000)	1 (1.167)		2 (.000)				0				0					0		
Randy Florentino						1 (1.000)			2 (.167)				0				0					0		
Shayne Fontana				1 (.000)	3 (.717)		2 (.873)	1 (1.000)		2			2				0					0		
Heston Kjerstad	6 (.470)	8 (1.249)								3	1		4	2			2	5				5	3	4/15 v AKR
Gilbert Lara						1 (.000)	2 (.000)	1 (.000)	8 (.452)	2			2	1			1					0		
Coby Mayo		7 (.927)	8 (.780)							3			3	1			1	3				3	1	4/19 @ ALT
Connor Pavolony								4 (.250)	1 (.000)				0				0					0		
Cesar Prieto	3 (.955)		6 (.920)	6 (.984)						4	4		8		1		1	1				1	1	4/11 v AKR
John Rhodes			1 (.400)	1 (.000)	8 (.640)	3 (.899)				3			3	3	1		4		1			1	1	4/9 @ HFD
Ramon Rodriguez							3 (.167)	4 (.793)	2 (1.000)				0				0					0		
Noelberth Romero									2 (.143)				0				0					0		
Anthony Servideo							1 (.500)						0				0					0		
Jacob Teter				1 (1.000)			3 (.167)	6 (.509)					0				0					0		
Zach Watson				3 (.962)	2 (1.194)	4 (.462)	1 (.500)		1 (1.250)	3			3		2		2	1	1			2		4/19 @ ALT
Donta' Williams				2 (1.389)	1 (.250)	6 (.515)	2 (.619)			1			1		1	1	2					0		
Team Totals										21	5	0	26	7	5	1	13	10	2	0	0	12	6 0	

### FIELDING STATISTICS

LF					RF													
Name	G G	S A	E	Fld%		Name	G	GS	Α	Е	Fld%		Name	G	GS	Α	E	F
John Rhodes	88	1	0	1.000		Donta' Williams	8	8	0	0	1.000		Heston Kjerstad	5	5	0	0	1
Shayne Fontana	3 3	1	0	1.000		Zach Watson	7	6	0	0	1.000		Billy Cook	5	5	1	0	-
Zach Watson	2 2	0	0	1.000		Billy Cook	1	1	0	0	1.000		John Rhodes	4	4	0	0	1
Billy Cook	1 1	0	0	.000									•					
Donta' Williams	1 1	0	0	1.000														

	SS				
Name	G	GS	DP	Е	Fld%
Gilbert Lara	12	12	4	2	.951
Cesar Prieto	2	2	1	0	1.000
Anthony Servideo	1	1	0	0	1.000

	2B				
Name	G	GS	DP	Е	Fld%
Cesar Prieto	10	10	5	2	.964
Billy Cook	4	4	1	2	.889
Noelberth Romero	1	1	1	0	1.000

3В										
G	GS	DP	Е	Fld%						
12	12	3	4	.875						
2	2	0	0	1.000						
1	1	0	0	1.000						
	<b>3B</b> 12 2 1		<b>3B</b> G GS DP 12 12 3 2 2 0 1 1 0							

	1B				
Name	G	GS	DP	Е	Fld%
Jacob Teter	9	8	6	0	1.000
Heston Kjerstad	5	5	4	1	.975
Shayne Fontana	1	1	0	0	1.000
Coby Mayo	1	1	0	0	1.000

С											
Name	G	GS	SB	CS	SB%	PB	E	Fld%	ERA	CI	
Ramon Rodriguez	8	7	5	2	.714	0	1	.982	3.08	0	
Connor Pavolony	5	5	3	3	.500	1	0	1.000	2.51	0	
Randy Florentino	4	3	7	0	1.000	0	0	1.000	6.23	0	

	-	_	
BOWIE	BAYSOX	GAME	NOTES

# BATTING INFORMATION

### **BILLY COOK**

DRAFT - 10TH RD 2021 (PEPPERDINE)													
		Last Five C	Games				Sp	lits (With	BOW	/)			
Date	H-A	B RBI	HR	K	BB	SB	Split	AÙG	HR	′K/BB			
4-18 @ AL	T 0-4	4 0	0	1	0	0	Home	.150	0	2.6			
4-19 @ AL			0	1	0	0	Away	.107	0	3			
4-20 @ AL			0	0	0	0	VLHP	.000	0	4			
4-21 @ AL			0	0	1	1	VRHP	.146	0	2.5			
4-23 @ AL	T 0-4	4 0	0	0	0	0	RISP	.077	0	3			
Career Stats													
Yr	G		HR	RBI	OPS		R	K	BB	SB			
2021	29		6	29	.819		20	41	9	10			
2022	11		15	65	.720		49	139	34	25			
2023	13		0	1	.368		6	14	5	3			
Career	15		21	95	.710	) 30	75	194	48	38			
			Highs						dv. Sta				
	н	RBI	HR		K	BB	SB	Pull%		33.3%			
Season	1(6x)	1(1x)	0(13x)		(1x)	1(5x)	1(3x)	Oppo?		36.7%			
Season	4-21	4-21	4-23		-8	4-21	4-21	SwStr		11.1%			
Career	4(1x)	9(1x)	3(1x)		(6x)	2(6x)	2(5x)	GB/FE		0.8			
-	9-4-21	9-4-21	9-4-21	5-2	1-22	8-27-22	8-31-22	Pit/PA	\	4			
Streaks		Hitt						-Base					
Active	-1	4/23-		0-4		-1	4/23-		0-4				
Longest	+4	4/8-4/13		-18		+8 -3	4/6-4/16		5-33				
Longest	-5 4/15-4/20 0-16						4/18-4/20		0-9				
Quick Hit:													

Quick Hit: Finished with the second-most triples, fourth-most stolen bases, and sixth most strikeouts across the Orioles' system in 2022. Also finished with the seventh-most extra-base hits, eighth-most home runs and RBI, and ninth-most doubles, all with the seventh-most games played across the system. // Had best month of the season in August, where he hit. 305 with five home runs, 21 RBI, seven stolen bases, and a .977 OPS. // Hit.233 (5-for-19) with a double, four RBI and three stolen bases in postseason action with High-A Aberdeen. // Began 2021. Batted .258 for the Shorebirds across 22 games with six home runs, 25 RBI and seven steals. Had a historic three home run, nine RBI performance, which included two grand slams, for the Shorebirds on September 4, 2021, against the Carolina Mudcats. // Regular starter all four years at Pepperdine, where he finished ninth in program history with 26 home runs, including a conference-leading 17 as a senior in 2021. Had a three-home run performance on May 22 against BYU.

RAND	Y FLC	)REI	NTIN	10			L/R   5	'11"   182   MiLB Fre		
	L	ast Five	Games				Sp	lits (With	BOW	)
Date	H-AB		HR	Κ	BB	SB	Split	AÙG	HR	K/BB
4-14 v KAN		2	0	0	0	0	Home	.000	0	00
4-16 v AKF		0	0	0	0	0	Away	.200	0	0
4-18 @ AL		0	0	0	0	0	VLHP	.000	0	00
4-21 @ AL		0	0	0	0	0	VRHP	.167	0	0
4-25 v RIC	; 0-3	0	0	1	0	0	RISP	.000	0	~~~~~~~~~~~~~~~~~~~~~~~~~~~~~~~~~~~~~~~
			(		er Stats					
Yr	G	AVG	HR	RBI	OPS		R	K	BB	SB
2018	60	.309	6	35	1.00		48	51	53	8
2019	40	.243	2	21	.677		18	41	25	0
2021	52	.148	3	12	.491	5	19	54	20	2
2022	51	.242	4	25	.684		24	44	21	2
2023	5	.333	0	2	.885		1	1	0	0
Career	208	.242	15	95	.739	32	110	191	119	12
			Highs						v. Sta	
	н	RBI	THR		K	BB	SB	Pull%		3.3%
Season	3(1x)	2(1x)	0(5x)		(1x)	0(5x)	0(5x)	Oppo%		3.3%
Jeason	4-14	4-14	4-25		1-25	4-25	4-25	SwStr%		5.9%
Career	3(9x)	4(1x)	2(1x)		(2x)	3(6x)	1(12x)	GB/FB		0.8
Career	4-14-23	6-9-18	6-9-18	9-	3-22	8-20-22	8-20-22	Pit/PA		2.9
Streaks			ting					-Base		
Active	-1	4/25-		0-3		-1	4/25-		0-3	
Longest	+1	4/21		1-3		+2	4/18		1-5	
Longest	-1	4/18		0-2						

Quick Hit: Began 2023 in Single-A Delmarva, where he went 3-for-4 at the plate with a double and 2 RBI in a single game of action on 4/14. // Claimed by the Orloles' organization off waivers from the Texas Rangers' system on 12/7/22. // Spent all of 2022 at High-A Hickory, where he hit. 242 in 51 games with four home runs and 25 runs batted in. // Spent 2021 at Single-A Down East. Hit. 148 in 52 games, with just three home runs and 12 runs batted in. // The majority of his 2019 season was played with the AL Rangers, where he hit. 243 in 39 games, and was promoted to Short-A Spokane at the end of the season, where he only featured in one contest. // Was a DSL All-Star in 2018, when he hit. 309 in 60 games, with 29 of his 59 hits going for extra bases. // Signed by the Rangers an international free agent in July of 2017 out of San Juan De La Manguana in the Dominican Republic.

### **HESTON KIERSTAD**

L/R | 6'3" | 205 LBS | 2/12/1999 DRAFT - 1ST PD

R/R | 6'1" | 200 LBS | 1/7/1999

ILJIC			Inv		DRAFT - 1ST KD 2020, #2 OVR (ARKANSAS)						
		Last Five 0	Games				Sp	lits (With	BOW	()	
Date	H-A	B RBI	HR	K	BB	SB	Split	AÙG	HR	K/BB	
4-18 @ AL		0	0	1	0	0	Home	.296	4	2.3	
4-20 @ AL			0	2	0	0	Away	.214	1	1.6	
4-21 @ AL			0	0	0	0	VLHP	.250	0	1	
4-23 @ AL			0	0	0	0	VRHP	.255	5	2.2	
4-25 v RIC	0-4	0	0	0	1	0	RISP	.111	0	0	
					Stats						
Yr	G	AVG		RBI	OPS		R	K	BB	SB	
2022	65		5	37	.851	17	45	64	29	1	
2023	14		5	7	.923		13	12	6	3	
Career	79		10	44	.865	19	58	76	35	4	
			Highs						dv. Sta		
	Н	RBI	HR		<	BB	SB	Pull%		3.3%	
Season	3(1x)	2(2x)	1(5x)	2(3		2(1x)	1(3x)	Oppo%		2.2%	
0003011	4-13	4-13	4-15	4-		4-7	4-16	SwStr?		7.1%	
Career	3(6x)	3(2x)	1(10x)		1x)	2(6x)	1(4x)	GB/FE		1	
-	4-13-23	7-6-22	4-15-23	7-28	3-22	4-7-23	4-16-23	Pit/PA	۱ <u> </u>	3.8	
Streaks		Hitt		_				-Base			
Active		-2 4/23- 0				+4	4/20-		3-16		
Longest	+4 4/13-4/16 7-13, 3HR					+9 -1	4/6-4/16 4/18	11-	·35, 5H	IR	
goot	-2 4/23- 0-7								0-4		
				Quick	Hit:						

Quick Hit: Enters 2023 as the No. 6 overall prospect in the Orioles' system, and the 80th overall prospect in baseball, per MLB.com // Went 12-for-27 (444 BA) for the Orioles in Spring Training, including hitting two home runs in his spring training debut, finishing with a team-high three. // 2022 Arizona Fall League MVP, where he slashed 377/386/622 with five home runs, nine doubles and 17 RBI through 22 games for Scottsdale. // Was named an Organization All-Star for the Orioles after a successful 2022 campaign between Single-A Delmarva and High-A Aberdeen. Missed the first two months of 2022 with a hamsting injury sustained in Spring Training, Upon activation on 6/10, hit. 463 with a 1.201 OPS and 17 RBI for Delmarva in 22 games, before being promoted to Aberdeen on 713. Struggled to maintain torrid offensive pace with the IronBirds but finished the regular season going 9-for-31 with four extra base hits before going 6-for-23 with six RBI in six postseason contests. // Didn to participate in game action each of his first two seasons with the organization, *u* be to myocarditis. Did not make professional debut until two years and one day after this draft selection. // Selected second overall by the Orioles in 2020 out of Arkanasa. Was a three-year starter for the Razorbacks, finishing with a career 3/48 BA, 421 OBF, 129 RBI and 3/1 RR (7th in school history). Honors in college include 2× All-SEC Second Team (2018, 2019), 2x Golden Spikes Watch List (2018), 2020), Preseason First Team All-American 2020), Freshman All-American 2018. // Selected in the 36th round of the 2017 MLB Draft by Seattle prior to deciding to play at Arkanasa.

#### **COBY MAYO** DRAFT - 4TH RD 2020 (MARJORY STONEMAN DOUGLAS HS) Last Five Games Splits (With BOW) Date H-AB BB SE Split AÙG K/BB 4-19 @ ALT 4-20 @ ALT 4-21 @ ALT 4-23 @ ALT .222 .276 .000 0 Home 0 2 - 30 0 0 3 1.2 0 Away vLHP 0 0-4 0 0 1 VRHF 298 4-25 V RIC 0 RISP 167 Career Stats RBI OPS G AVG HR 2B BB SB R OPS .319 .247 .250 29 40 2021 53 9 41 98 14 46 40 11 2022 2023 104 782 19 69 20 72 9 114 12 50 15 3 31 Career 172 .268 116 846 38 127 166 16 Highs HR Adv. State Pull% Oppo% SwStr% 46.2% RB BB SB 2(3x) 2(3x) 0(17x) 23.1% 2(1x) 4-7 1(3x) 2(2x)Season 4-19 4-19 4-20 4(2x) 4-19 4-25 10.4% 3(2x) 3(8x) 6(1x) 2(3x) 2(2x) GB/FB 0.8 9-15-22 Hitting Career 8-6-21 I On-Bas 9-8-22 5-19-22 Pit/PA 8-31-22 9-11-2 3.8 Streaks Active +2 2-6 +2 2-6 +4 4/6-4/10 5-15, HR 4/6-4-10 5-15, HR

Quick Hit: Quick Hit: 5 for 18 with 3 doubles for the Orioles in 2023 Spring Training, including multiple balls with an exit velo above 109 mph – one of only two Orioles to do so on record this spring. // Enters 2023 season as the 10th overall Orioles prospect and the No. 9 third base prospect in baseball, per MLB Pipeline. // Finished 2022 tied for the third-most home runs across the Orioles' system, along with the sixth-most RBI and the eighth-most XBH, despite missing 36 games. Also had the system's eighth-best slugging percentage last season. 17 errors were fifth-most in the Orioles' system. His 7 errors for Bowie were third-most on the Baysox. // Promoted to Bowie on 6/28, but only featured in three games before being put on the IL on 7/11 through 8/9 due to back spasms. Had a career-high 6 RBI against Akron on 9/15 – had two hits on the night, including a grand slam. // Began the season with High-A Aberdeen, slashing ,250/326/479 in 63 games with 13 home runs and 42 RBI. Half of his hits (32 of 64) were for extra bases. // Spit lime in 2021 between the FCL Orioles and Single-A Delmarva. Earned promotion to the Shorebirds on 8/17 after hitting .329 in 26 games between the FCL Orioles and Surde 27 games in Delmarva, finding his power swing with 14 XBH and 2 RBI of R3 11 average. // Attended Majory Stoeman Douglas HS in Florida, the same school that three-time All-Star Anthony Rizzo attended, in addition to Mariins starting pitcher Jesus Luzardo. Mayo was originally committed to play at the University of Florida before signing.

0-14. 3K

### CESAR DRIETO

-3

4/11-4/13

Longest

L/R | 5'9" | 175 LBS | 5/10/1999

0-9.2K

4/11-4/12

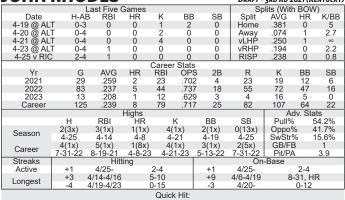
R/R | 6'5" | 215 LBS | 12/10/2001

CLUAN							INTERNAT	IONAL FR	EE AGEI	NT - 2022
	L	ast Five	Games				Sp	lits (With	n BOW	')
Date	H-AE	3 RBI	HR	Κ	BB	SB	Split	AÙG	HR	΄ Κ/BΒ
4-19 @ AL		1	0	0	2	0	Home	.345	1	00
4-20 @ AL		1	0	0	0	0	Away	.455	0	0.6
4-21 @ AL		0	0	0	0	0	VLHP	.167	0	2
4-23 @ AL		0	0	0	0	0	VRHP	.460	1	1
4-25 v RIC	2-4	0	0	0	0	1	RISP	.357	0	00
					er Stats					
Yr	G	AVG	HR	RBI	OPS		R	K	BB	SB
2022	115		11	57	.718		57	74	20	5
2023	15	.403	1	7	.955		8	4	3	3
Career	130	.288	12	64	.746	32	65		23	8
			Highs						dv. Sta	
	Н	RBI	HR		K	BB	SB	Pull%		4.0%
Season	3(4x)	3(1x)	1(1x)		(4x)	2(1x)	1(3x)	Oppo		0.0%
Couson	4-23	4-7	4-11		-16	4-19	4-25	SwStr		5.3%
Career	4(2x)	5(1x)	2(1x)	2(	15x)	2(2x)	1(8x)	GB/FI		1.6
	6-30-22	6-29-22	4-22-22	2 9-1	15-22	4-19-23	4-25-23	_ Pit/P/	٩	3.2
Streaks			ting					-Base		
Active	+2	4/23-		5-8	_	+2	4/23-		5-8	-
Longest	+11	4/7-4/20		45, H	ĸ	+11	4/7-4/20	20	)-45, H	ĸ
	-1	4/21		0-4		-1	4/21		0-4	
	Out als 1 lit		D 011 mam		. Ond a	ad Ord an	man of the			

Quick Hit: Had B2B 3H games in 2nd and 3rd game of the season Enters the 2023 season as the No. 18 overall prospect in the Orioles' system, per MLB Pipeline. // 2023 NRI – 3-for-14 in game action. // Hit. 189 in 10 games for Scottsale in the 2022 Arizona Fall League, with five of his ten hits being for extra bases. // Tenth in Orioles' system in overall average and fifth in doubles. // 22 doubles for Bowie was thind-highest total on Baysos in 2022. // Hit L21 overall vu LHP and .255 vs RHP. // Spent nine days on the Injured List in early May with a Grade 1 Hamstring Sprain. // 2022 was his professional season in America. Opened the year with High-A Aberdeen, and slashed .340/.381/.619 with seven home runs and 20 RBI in 25 games. Finished his stint in High-A with a 10-game hit streak. Upon promotion, saw his average drop each of his four seasons in the Cuban National Series (16 to hitting, 163 in September, but maintained steady power numbers, despite being heralded as more of a contact hitter prior to signing with the Orioles. // Played for parts of four seasons in the Cuban National Series, the primary professional league in the country. He played most of his career with Elefantes de Clenfuegos in his hometown. In his complete foreign career, he slashed .370/.433/.520 with 11 home runs and 29 Cl., when the Cuban National Team arrived in Miami to complete the 2021 Olympic Baseball Qualifiers. // Upon arriving in the United States, trained with 10-year MLB vet Andres Blanco as a fielding coach. Quick Hit: Had B2B 3H games in 2nd and 3rd game of the season

JOHN RHODES

R/R | 6'0" | 200 LBS | 8/15/2000 DRAFT - 3RD RD 2021 (KENTUCKY)



Quick Hit: Quick Hit: Ranked as the No. 21 overall prospect in the Orioles' system entering the 2023 season, per MLB Pipeline. // Went 17-for-90 (.189) with 9 RBI for the Baysox in 25 games to close last season. First Double-A hit was an RBI triple. // Promoted from High-A Aberdeen ahead of August after slashing .259/.389/.428 in 58 games, hitting five home runs, 35 RBI, and going 16-for-16 in stolen base attempts. // Roommates with Colon Cowser at High-A Aberdeen, revealed to Orioles reporters that Cowser was taking up the entire kitchen table while constructing a Lego Milenium Falcon from Star Wars. // Spent two seasons at the University of Kentucky, and siashed .294/.417/.548 in 69 games with 12 home runs and 55 RBI. // Was eligible for the darf after just two collegiate seasons when MLB moved the 2021 Draft from June to July, allowing his birthday to come before the 8/27 cutoff point. // National Co-Freshman of the Year in 2020, where he was second in the nation with 10 doubles, in addition to hitling. 426 with 19 RBI in just 17 games. // Was a catcher until he broke his back his freshman year of high school and was told he could never catch again. with 19 RBI in just 17 games. // told he could never catch again.

### **BOWIE BAYSOX GAME NOTES**

# **BATTING INFORMATION**

### RAMON RODRIGUEZ

		Last Five (	Games			Splits (With BOW)				
Date	H-A		HR	K	BB	SB	Split	AVG	HR	K/BB
4-16 v AKF			0	1	2	0	Home	.111	0	0.7
4-19 @ AL			0	0	0	0	Away	.214	0	0
4-20 @ AL	T 1-3		0	0	1	0	VLHP	.333	0	0.5
4-23 @ AL	T 0-4		0	0	0	0	VRHP	.118	0	0.6
4-25 v RIC	) 1-1	1 0	0	0	0	1	RISP	.000	0	0
Career Stats										
Yr	G		HR	RBI	OPS		R	K	BB	SB
2016	1	.000	0	0	.000		0	0	0	0
2017	32		2	24	.837		17	17	10	0
2018	70		1	26	.582	2 9	22	30	22	0
2019	36		3	16	.791		11	25	12	0
2021	54		5	29	.688		20	39	13	0
2022	63	.272	3	27	.676		26	27	15	7
2023	9	.174	0	1	.538		0	3	5	1
Career	26	5.261	14	123	.685	5 42	96	141	77	8
			Highs						dv. Sta	
	н	RBI	HR		K	BB	SB	Pull%		12.5%
Season	1(4x)	1(1x)	0(9x)	2(	1x)	2(2x)	1(1x)	Oppo%	6 4	13.8%
Season	4-25	4-8	4-25		-14	4-16	4-25	SwStr		9.8%
Career	4(1x)	4(3x)	2(1x)	3(	2x)	3(2x)	2(1x)	GB/FE	3	1.4
Galeel	7-2-18	7-9-22	7-24-2	1 9-3	3-21	7-26-18	5-10-22	Pit/PA	۱.	4.2
Streaks		Hitt	ing					-Base		
Active	+1	4/25-	-	1-1		+1	4/25-		1-1	
Longest	+2	4/19-4/22		2-7		+3	4/16-4/22		2-11	
Longest	-3	4/14-4/16		0-7		-1	4/23		0-4	
				Quic	k Hit:					

R/R | 6'0" | 210 LBS | 10/30/1998

MILB FA - 2021

Quick Hit: Stats overall for the Baysox: 5-for-24, 3 doubles, RBI / 2023 Spring Training NRI – 1-for-3 at the plate in Grapefruit League action. // Participated in the Puerto Rican Winter League for the second straight season in 2022-23. Hit 148 in 26 games en route to a league championship with Indios de Mayaguez. // Had a brief stint in Triple-A Norfolk in the beginning of September, going 10-for-17 with a home run and 6 RBI in five games, but ended 2022 with a two-game cameo in Bowie, where he hit a pair of doubles in seven at-bats. Began the season with High-A Aberdeen, slashing .257/.320/.361 in 31 games, hitting one home run and occuring 13 RBI. // Spent 2021 mostly split between Low-A Delmarva and High-A Aberdeen but made three separate two-game stints with Bowie in July, August, and September, going a combined 3-for-17 with a double and an RBI. // Originally drafted by the Los Angeles Dodgers in the 30th round of the 2016 draft from the Puerto Rico Baseball Academy, the same academy as Carlos Correa. // Has not played in more than 70 games in a single season in his career.

NOELE	BERT	H RC	OME	RC	)		R/R   6	'0"   183   Tra		2/5/2001 19 (BOS)
	L	ast Five	Games				Sp	lits (With	n BOW	)
Date	H-AE	B RBI	HR	K	BB	SB	Split	AÙG	HR	K/BB
4-14 @ H\	/ 2-4	0	0	0	0	1	Away	.000	0	1
4-15 @ H\		0	0	2	0	0	VRHP	.000	0	1
4-16 @ H\		0	0	1	1	0	RISP	.000	0	0
4-19 @ AL		0	0	1	1	0				
4-20 @ AL	Г 0-3	0	0	0	0	0				
_					r Stats					
Yr	G	AVG	HR	RBI	OPS		R	K	BB	SB
2019	58	.273	2	31	.681	7	29	32	18	4
2021	40	.229	3	15	.670		22	28	13	3
2022	104	.230	9	48	.634		50	81	30	17
2023	8	.207	0	0	.568		2	7	2	1
Career	210	210 .241		14 94 .65			103	148	63	25
			Highs						dv. Sta	
	н	RBI	HR		K	BB	SB	Pull%		5.0%
Season	2(2x)	0(8x)	0(8x)	2(	2x)	1(2x)	1(1x)	Oppo?		0.0%
Jeason	4-14	4-20	4-20		-15	4-19	4-14	SwStr		6.3%
Career	3(4x)	4(2x)	2(1x)	3(	2x)	3(1x)	2(1x)	GB/FE		1.7
_	9-1-22	8-27-22	7-29-21	6-9	9-22	6-4-19	6-4-22	Pit/PA	۱	3.7
Streaks			ting					-Base		
Active	Active -2 4/19-			0-6		-2	4/19-	0-6		
Longest										

Began 2023 season with High-A Aberdeen. Went 6-for-23 (261) with three doubles and a stolen base through six games. // Spent all of 2022 at Single-A Delmarva. Hit 309 against left-handed pitching in 2022 (17-for-55). Played across the infield with five starts at first base, 29 starts at second base, 14 starts at shortstop, and 43 starts at third base. However, his 12 errors were second-most on Shorebirds. // Injured at the end of the 2021 season playing for the FCL Orioles, ending his season on 97. // Was acquired by Baltimore in July of 2019 alongside OF Eli Prado when the Orioles sent RHP Andrew Cashner to the Boston Red Sox. Split time in 2019 between the Dominican Summer League teams for both the Orioles and Red Sox organizations. // Signed by the Red Sox in July of 2018 as an international free agent out of Caracas, Venezuela

Quick Hit

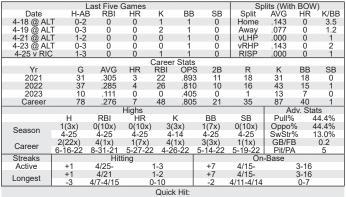
ANTH	ONY	SER	VID	EO			L/R   5' Draft - 31			2/11/1995 SSISSIPPI)
	L	ast Five	Splits (With BOW)							
Date	H-AE	B RBI	HR	Κ	BB	SB	Split	AÙG	HR	K/BB
4-18 @ FB		1	0	0	2	0	Home	.250	0	00
4-19 @ FB		0	0	3	0	0	VLHP	.500	0	00
4-20 @ FB		0	0	3	1	0	VRHP	.000	0	00
4-21 @ FB		2	1	2	1	0				
4-25 v RIC	: 1-4	0	0	3	0	0				
			C	Career	<sup>-</sup> Stats					
Yr	G	AVG	HR	RBI	OPS	5 2B	R	K	BB	SB
2021	20	.246	0	7	.800		24	26	28	4
2022	24	.123	1	5	.459		6	33	16	0
2023	11	.158	1	3	.636		9	20	12	0
Career	55	.174	2	15	.628	6	39	79	56	4
			Highs					Ac	dv. Sta	ts
	н	RBI	THR		K	BB	SB	Pull%	5	58.8%
Season	2(1x)	2(1x)	1(1x)	5(	1x)	3(1x)	0(26x)	Oppo%		23.5%
Season	4-21	4-21	4-21	8-	18	6-11	4-25	SwStr		8.8%
Career	3(1x)	3(1x)	1(2x)		1x)	3(3x)	1(4x)	GB/FE		2.5
Career	5-23-21	5-23-21	4-21-23	8-1	8-22	6-11-22	5-23-21	Pit/PA	1	4.6
Streaks		Hit	ting				On	-Base		
Active	+1	4/25-	1	1-4		+1	4/25-		1-4	
Longest										

Quick Hit:

Began season in Single-A Delmarva. // Last season, was promoted to Delmarva on 6/21/22 but was placed on injured list after just nine Single-A games on 7/16 with a groin strain. Activated on 8/9 but spent remainder of season with FCL Croices. // Spent all of 2021 with Single-A Delmarva but was limited to 20 games after being placed on the 7-day injured list on 6/5 and transferred to the 60-day injured list on 7/28 after being season with Sis season. // Drafted by the Orioles out of 00e Miss, where he was two-year collegiate teammates with Baysox pitcher Houston Roth. 2020 Second Team All-American after ranking top-10 nationally with 24 walks (2nd) and a. 575 on-base percentage (9th). 2018 SEC All-Freshman Team selection. // Played on 2019 Hyannis Harbor Hawks in the Cape Cod Collegiate Summer League with fellow Orioles prospect Jordan Westburg. // Grandfather, Curt Blefary, had 8-year NLB career that included a 1965 AL Rookie of the Year award and 1966 World Series championship with the Baltimore Orioles.

## JACOB TETER

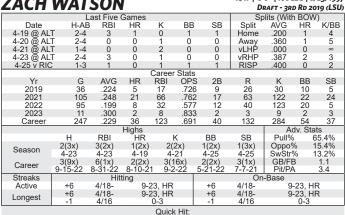
L/L | 6'6" | 225 LBS | 2/26/1999 DRAFT 13TH RD 2021 (FLORIDA SOUTHERN)



Dealt with injuries in the second half of 2022 that halted his production. Hit .308 in the month of May with three home runs, six doubles, and 17 runs batted in, but only registered 12 at-bats the remainder of the season. Placed on the injured list June 21, before being briefly removed, then reinstated on July 3 for the remainder of the season. If Began 2021 playing seven games for the FCL Orloles before promotion to Single-A Delmarva, where he slashed .316/.420/.516 across 24 games, with three home runs and 20 runs batted in .// Started all four years at Division II Florida Southerm, where he finished third in program history with 33 home runs, despite having two seasons shortened due to the COVID-19 pandemic (146 GP).

ZACH WATSON

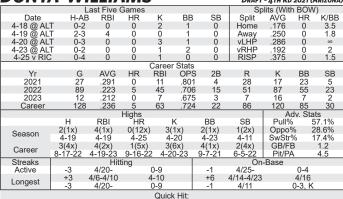
R/R | 6'0" | 160 LBS | 6/25/1997



Quick Hit: Second-most strikeouts on the Baysox and the eighth-most across the Orioles' system in 2022. // Hit a season-high. 290 in the month of September to close the season and thit. 269 with a .333 OBP satisf left-handed pliching, versus a .186 average and .235 OBP vs right-handers. // Had a brief IL stimt in late Maylearly June and a brief developmental list stimt from 8/17-8/30. Went on an 0-for-21 skid from 5/3 to 5/13 with the first three legs, including an RBI triple in the tenth inning of a Bowle loss, and hit a solo home run of his first at bat of the following game on 5/15. // Listed as the best defensive outfielder in the Orioles organization entering 2022. // 21 home runs in 2021 ranked fourth in the Orioles system, behind only Kyle Stowers, Adley Rutschman, and Patrick Dorrian. Despite the high home run number, his .768 OPS was only good for 39th in the organization. // When combined with his 24 stolen bases, Watson was the only player in the system with a 20-20 season in 2021, and the first since DJ Stewart in 2017. // First selected by Boston in the 40th round of the 2018 draft but elected not to sign. // Played 49 games in Bowie, 56 in Aberdeen. In 2019, played 16 games in Delmarva, 20 in Aberdeen. // Two-time ABCA Gold Glove Team and SEC All-Defensive Team (2018, 2019) at LSU. Also was named to 2017 College World Series All-Tournament Team, as he went 9-for-26 (.346) with LSU losing in the Finals to Florida. // Played infield before arriving at LSU and was heralded as the fastest player in the state of Louisiana in high school.

DONTA' WILLIAMS

L/L | 5'10" | 185 LBS | 6/30/1999 DRAFT - 4TH RD 2021 (ARIZONA)



Fifth-most steals across the Orioles' system in 2022. // Promoted to Bowie on September 16 from High-A Aberdeen. Homered to right-center field on the very first pitch he saw in Double-A and drew a season-high three walks in the same game. Also doubled the final game of the regular season. Spent his first 86 games with High-A Aberdeen, slashing. 222./349/.342 with four home runs and 42 RBI. Also stole 23 bases in 28 attempts. // Appeared in 21 games with Single-A Delmarva in his draft year, slashing .286/.344/.364 // Three-year starter at the University of Arizona, named an ABCA First Team All-American in his final season after hitting .342 in 62 games with eight home runs and 49 RBI, while also drawing 50 walks and striking out only 40 times. Two-time Pac-12 All-Defensive Team (2019, 2021).

#### **MISCELLANEOUS STATISTICS** SPLIT RECORDS SINGLE-GAME HIGHS - TEAM

	Split Record	s			SING	GLE-GAME HIGHS	- TEAN																			
		Ovr	Home	Away				Bov	vie						Op	ponent					Теа	ms Co	ombir	ned		
	<3R Scored	1-6	1-3	0-3				at PGS		Away			at	PGS			Awa	ay		at	PGS			Aw	ay	
	3-9R Scored	4-4	1-2	3-2		Runs	6 (1)	(4-15 vAKR)	9	(1x 4-19 v	ALT)		7 (2x 4-	-14 vA	AKR)	8 (	1x 4-2	1 vALT)	)   1	2 (1x 4	-14 vAk	(R)	12	(1x 4-	19 vAL	T)
	>9R Scored	0-0	0-0	0-0		Hits	10 (1	x 4-11 vAKR)	9	(4x 4-20 v	ALT)	1	12 (1x 4	-11 v	AKR)	11	(1x 4-2	1 vALT	) 2	22 (1x 4	-11 vAk	(R)	17	1x 4-0	08 vHF	D)
	<10 Hits	5-9	2-4	3-5		Fewest Hits	5 (1)	( 4-12 vAKR)	3	(1x 4-18 v	ALT)		3 (1x 4-	-15 vA	AKR)	5 (	3x 4-2	0 vALT)	)   1	0 (2x 4	-15 vAk	(R)	8 (	1x 4-1	8 vAL	Γ)
	≥10 Hits	0-1	0-1	0-0		Doubles	3 (2)	( 4-15 vAKR)	2	(3x 4-19 v	ALT)		2 (2x 4-	-12 vA	AKR)	3 (	1x 4-0	VHFD	)	3 (5x 4	-25 vRI	C)	4 (	2x 4-0	8 vHFI	D)
SE	W/o a HR	1-5	1-2	0-3		Triples	0 (7	x 4-25 vRIC)	0	(8x 4-23 v	ALT)		1 (3x 4	-25 vl	RIC)	1 (	2x 4-2	1 vALT)	)	1 (3x 4-	-25 vRI	C)	1 (	2x 4-2	1 vAL	Γ)
OFFENSE	With a HR	4-5	1-3	3-2		Home Runs	2 (2)	(4-14 vAKR)		(1x 4-19 v		_	3 (1x 4			3 (	1x 4-2	3 vALT)			14 vAK				3 vAL	
E	<10 Strikeouts		1-2	3-3		GIDP		x 4-25 vRIC)		(4x 4-23 v			1 (5x 4	-25 vl	RIC)	1 (	4x 4-2	1 vALT)	)	2 (3x 4	-25 vRI	C)			1 vAL	
		1-5	1-3	0-2		K, Batters		x 4-11 vAKR)		(2x 4-20 \			3 (1x 4					8 vHFD	/	· ·	-15 vAk	'			08 vHF	
BOWIE	<5 Walks	3-9	2-4	1-5	F	ewest K, Batters	6 (1)	( 4-12 vAKR)	3	(1x 4-23 v	ALT)		6 (1x 4	-16 v/	\KR)	5 (	1x 4-2	0 vALT)	)   1	5 (1x 4	-13 vAk	(R)			3 vAL	
N S	≥5 Walks	2-1	0-1	2-0		BB, Batters		( 4-16 vAKR)		(1x 4-19 \		_	5 (1x 4					3 vHFD	/	· ·	15 vAK				19 vAL	
BC	W/o a SB		1-2	0-3	F	ewest BB, Batters		( 4-11 vAKR)		1x 4-08 vl	/		1 (2x 4-					1 vALT)		,	11 vAK	/			1 vAL	
	With a SB	4-5	1-3	3-2		HBP		(4-16 vAKR)		1x 4-06 vl		_	1 (1x 4					0 vALT)		· ·	14 vAK	,			8 vHFI	· ·
	W/o an E	1-4	0-3	1-1		Stolen Bases		x 4-25 vRIC)		1x 4-07 vl			1 (3x 4		/			1 vALT)		,	-25 vRI	/			1 vAL	
	With an E	4-6	2-2	2-4		Caught Stealing		x 4-25 vRIC)		(3x 4-19 v			0 (7x 4					7 vHFD	/	· ·	-25 vRI	'			9 vAL	
	<3R Scored	3-1	2-0	1-1		Errors	2 (2)	(4-14 vAKR)	3	(1x 4-20 v	ALT)		3 (1x 4	-13 v/	AKR)	1 (	4x 4-2	3 vALT)	) :	3 (2x 4-	14 vAK	R)	3 (	1x 4-2	0 vAL	Γ)
	3-9R Scored	2-9	0-5	2-4	Love	EST HIT STREAKS																				
ш	>9R Scored	0-0	0-0	0-0			D.1750	07170		<b>R</b> UNS B	y Inn	IING														
OFFENSE	<10 Hits	5-8	2-4	3-4	G		DATES	STATS																	_	
Ē	≥10 Hits	0-2 2-3	0-1 0-0	0-1 2-3	11	Cesar Prieto	4/7-4/20	20-45/1 HR/7 F	RBI	Inning	15		2nd	3r		4th	5th	<u>6t</u>		7th	8th	9t		10th	To	
Ë	W/o a HR									Opp Bowie	4		2 5	5		6 10	13 1	3		8 6	12 10	5		3 0	5	
	With a HR		2-5 0-4	1-2 2-3						Diff	7		3	-1		4	-12	/		-2	-2	-2		-3		
Z	<10 Strikeouts ≥10 Strikeouts		0-4 2-1	2-3 1-2						Dill	, ,		0			-	12			-	2		-			
ž	<5 Walks	3-3 4-6	2-1	2-2						6																
õ	<5 Walks ≥5 Walks	4-0 1-4		1-3						STATIST	ICS B	Y M	ONTH													
OPPONENT	W/o a SB	1-4	0-1	1-3	Love	EST SCORELESS ST					G	AVG	OPS	R	HR	K BE	3 SB	Rec	Sv/O	ERA	WHIP	К	BB	HR	SB E	BAA
0	With a SB	4-5	2-1	2-4						Overall		.222	.658			124 55		5-10	3/6	3.24	1.21	130	58			211
	W/a an E	1-5	0-2	1-3	IP	PLAYER	DATE	S STATS		APR		.222	.658			124 55		5-10	3/6	3.24	1.21	130	58			211
	With an E	4-5	2-3	2-2	13.0	Chayce McDermot	t 4/6-4/*	18 4H, 7BB, 1	ſΚ	MAY/22		.246	.749			217 10		8-17	2/7	5.46		230	77	44		278
0	Outhit Opp	3-6	1-4	2-2		-				JUN/22 JUL/22		.253 .247				231 95 213 83		13-15	8/13 8/10	4.74 3.21	1.33 1.13	248 226	76 60			262
<b>NEI</b>		1-4	0-1	1-3						AUG/22		.265				267 11		17-10	9/14	4.16			105			226
81	3R Games	0-1	0-1	0-0						SEP/22		.218	.692			171 72		6-10	3/6	4.48		155				242
Ň	2R Games	1-3	0-3	1-0																						
COMBINED	1R Games	1-4	1-1	0-3											c	INGLE-		Hickory	- 145							
0				50												NGLE-	JAIME	HIGHS	- IND	וטעועוי	412					

COMEBACK WINS IN LAST TWO IN	NINGS	Shutouts					Stat	Player	Date	Орр
DATE OPP DOWN FINAL	HOW	DATE OPP W/L FINAL	PITCHERS (V	VP BOLD)		Hits	3 (5x)	Cesar Prieto	4/23	ALT
		4/6 HFD W 8-0	Armbruester,	McDermott		2B	2 (1x)	John Rhodes	4/14	AKR
			, and a cotor,	mobormott		3B	2 (1x)	Hudson Haskin	8/2/2022	HBG
						HR	1 (12x)	Coby Mayo	4/19	ALT
						BB	2 (9x)	Donta' Williams	4/23	ALT
						K	4 (2x)	John Rhodes	4/21	ALT
						SB	1 (16x)	Ramon Rodriguez	4/25	RIC
						R	3 (2x)	Cesar Prieto	4/19	ALT
						RBI	4 (1x)	Donta' Williams	4/19	ALT
						TB	7 (1x)	Heston Kjerstad	4/13	AKR
BLOWN GAMES IN LAST TWO INNI	NGS	WALK-OFF PLAYS					Stat	Player	Date	Орр
DATE OPP LED FINAL	HOW	DATE OPP W/L FINAL	Batter/Run	Pitcher	Play	IP	6.0 (1x)	Garrett Stallings	4/16	AKR
	-					BB	3 (5x)	Carlos Tavera	4/19	ALT
4/8 HFD 5-3/M8 6-5/10 2 UER	In 8th, Walk-Off Loss in 10	4/8 HFD L/1 6-5/10	Palma/Goodman	Elliott	1B	K	7 (2x)	Cade Povich	4/21	ALT
		4/23 ALT L/2 5-4	Sanchez/Macias	Strowd	SF8	HR	2 (3x)	Tyler Burch	4/25	RIC
						Pitches	86 (1x)	Cade Povich	4/21	ALT
						Strikes	52 (2x)	Cade Povich	4/21	ALT

THE LAST TIME IT HAPPENED

Baysox Complete Game (9 innings)	Michael Baumann vs. RIC, 8/14/19	Opponent's Three Home Run Game	Dylan Cozens (REA), 8/3/16
Opponent's Complete Game (9 innings)	Sean Brady (ALT), 8/23/19	Baysox Back-to-Back Home Runs	Maverick Handley (Solo) and Chris Givin vs. RIC 9/9/22
Baysox CG Shutout	Michael Baumann vs. RIC, 8/14/19	Opponent's Back-to-Back Home Runs	Elehuris Montero and Coco Montes vs. HFD, 7/25/21
Opponent's CG Shutout	Chance Kirby (ERI), 5/27/22 (5 Innings)	Baysox Back-to-Back-to-Back Home Runs	Hudson Haskin (GS), Shayne Fontana, and Dylan Harris vs. AKR, 4/19/22
Both teams score 10+, Game	6/2/22 @ ALT (L, 13-12)	Baysox Walk-Off Home Run	Colton Cowser vs. Altoona, 8/28/22
Baysox No-Hitter	Michael Baumann vs. Harrisburg, 7/16/19	Opponent's Walk-Off Home Run	Logan O'Hoppe @ REA, 5/15/22
Opponent's No-Hitter	Jimmy Journell (New Haven), 9/2/01 - G1	Baysox Leadoff Home Run	Connor Norby @ AKR, 9/14/22
Baysox No-Hitter, Combined	Garrett Stallings, Morgan McSweeney, 5/8/22 G1 vs. HBG	Opponent's Leadoff Home Run	Jose Tena (AKR) 9/14/22
Opponent's No-Hitter, Combined	L. Severino, S. Semple, R. Marinaccio @ SOM, 8/8/21	Baysox Pinch Hit Home Run	Malquin Canelo @ RIC, 7/30/21
Baysox CG One-Hitter	Brandon Erbe vs. HBG, 9/5/09 - G1	Opponent's Pinch Hit Home Run	Kevin Mahar (REA), 6/24/10
Opponent's CG One-Hitter	Mitch Keller (ALT), 9/7/17	Baysox Five-Hit Game	Cedric Mullins @ HBG, 9/7/19 (WDCS Game 4)
Baysox CG Two-Hitter	Terry Doyle @ AKR, 7/3/15	Opponent's Five-Hit Game	Joey Terdoslavich (BNG), 7/25/18
Opponent's CG Two-Hitter	Chance Kirby (ERI), 5/27/22 (5 Innings)	Baysox Triple Play	vs. HBG, 6/29/00 (7th)
Baysox Hit for the Cycle	Cedric Mullins @ HBG, 9/7/19 (WDCS Game 4)	Opponent's Triple Play	AKR, 7/3/09 (4th)
Opponent's Hit for the Cycle	Josh Satin (BNG), 6/24/11	Doubleheader Sweep, Home	vs. AKR, 7/15/22
Baysox Grand Slam	Cesar Prieto vs. RIC 6/29/22	Doubleheader Sweep, Road	@ HBG, 9/8/21
Opponent's Grand Slam	Jordan Groshans vs. New Hampshire, 6/25/21	Six-Game Sweep, Home	vs. REA, 5/11 - 5/16/21
Baysox Two Home Run Game	Connor Norby at ERI 8/30/22	Six-Game Sweep, Road	@ HBG 8/2 - 8/7/22
Opponent's Two Home Run Game	Dane Myers (ERI), 6/22/22	Opponent Six-Game Sweep, Home	None
Baysox Three Home Run Game	Hudson Haskin vs. RIC 4/10/22	Opponent Six-Game Sweep, Road	None

### **BOWIE BAYSOX GAME NOTES**

StatOppDateLargest Crowd5706@ HFD4/8Longest Game2:50@ HFD4/7

# TEAM INFORMATION

First Half Transactions

TRAN	ISACTIONS
#	Date

	# Date	First Half Transactions	#	Date	Second Half Transactions
	1 4/14	Add RHP Kyle Bradish (Major League Rehab Assignment) Add CR Andy Florentin from Single-A Delmarva Remove C Connor Pavolony (Injured List) Add INP Noelberth Romero from High-A Aberdeen Remove PK Sharpe Fontana to Trojle-A Norfolk Remove RHP Kyle Bradish (Rehab Returned to Baltimore Orioles) Remove RHP Antonio Velaz (Development List) Add RHP Anthony Servideo from Single-A Delmarva Remove LHP Antonio Velaz (Development List) Add RHP Wandisson Charles from the Development List			
	2 4/16 3 4/16	Add C Randy Florentino from Single-A Delmarva			
	3 4/16	Remove C Connor Pavolony (Injured List)			
	4/18	Add INF Noelberth Romero from High-A Aberdeen			
	5 4/18 5 4/19	Remove OF Shayne Fontana to Triple-A Norfolk			
	5 4/19	Remove RHP Kyle Bradish (Rehab Returned to Baltimore Orioles)			
	7 4/24	Remove INF Gilbert Lara to Triple-A Norfolk			
	3 4/24 9 4/25	Add INF Anthony Servideo from Single-A Delmarva			
	9 4/25	Remove LHP Antonio Velez (Development List)			
1	0 4/25	Add RHP Wandisson Charles from the Development List			
			1		

1 #

Date

#### Award Winners

### PLAYER

AWARD

#### DATE STATS

#### Eje

1	LJECTION	3			
	DATE	PERSONNEL	UMPIRE	REASON	
	4/21	Zach Watson	Willie Traynor	Arguing Called Strike Three	
	4/21	Kyle Moore	Willie Traynor	Arguing Watson Ejection	
	4/23	Kyle Moore	Willie Traynor	Arguing Out Call at First Base	

#### **COACHING STAFF**

#### Manager - Kyle Moore

2023 will be Kyle Moore's second season as the manager of the Baysox, and his 14th within the Orioles' organization. After leading Bowie to a division-best 14-28 through the back half of last season, Moore continues to display consistency at the heim of recent successful teams throughout the Orioles sys-tem. Moore led Class-A Delmarva to a minor league-best 90 wins as manager in 2019. The Shorebirds were named MiLB.com's Team of the Year and Moore won South Atlanic Manager of the Year honors. Moore's career managerial record sits at 254-216 (.540) entering the 2023 season. Prior to his managerial career, Moore also spent three seasons as a player/coach in the Orioles managerial career, Moore also spent three seasons as a player/coach in the Orioles system (2013 Frederick Keys, 2014 Bowie Baysox, 2015 Delmarva Shorebirds). He then took a position as the Shorebirds hitting coach in 2016, before joining the Keys in the same role in 2017. Moore played collegiately at Alabama, before signing with Battimore as an undrafted free agent in 2010. He currently resides in Sarasota alongside his wife Whitney, and his two daughters, Madilyn and Cameron. Hitting Coach - Sherman Johnson

Sherman Johnson makes his coaching debut, as he joins the Baysox staff as the hitting coach in 2023. Johnson had a brief stint in the major leagues with the Los Angeles Angels back in 2018 and spent parts of nine minor league seasons across the Angels, Reds and Minnesota Twins organizations. Johnson's Japking career most recently landed him in independent ball this past season with the Kane County Cougars. Johnson as Japked two seasons collegiately at Florida State.

Pitching Coach - Forrest Herrmann

Priching Coach - Forrest Herrmann Forrest Hermann joins the Bowie Baysox coaching staff in his second season with the Orioles organization. He served as the pitch-ing coach of the Aberdeen IronBirds during the 2022 season, helping Aberdeen clinch a first-half division title and make it all the way to game three of the South Atlantic League Championship Series. Hermann guided one of the best staffs in the SAL last season, which led the league in strikeouts. Prior to joining the Orioles organization, Hermann spent two seasons as a pltching coach within the Cincinnati Reds organization. Hermann also served as a pltching strategist in 2019 for the Seattle Mariners organization at their facility in Peoria. Hermann also worked with current Orioles left-hander John Means at P3 Premier Pltching Performance center in Missouri. He pltched for three seasons at the University of Evansville prior to his coaching career.

Fundamentals Coach - Tim DeJohn

Tim DeJohn returns to the Baysox in 2023 for a second season as Fundamentals coach. However, DeJohn also received a promotion this season and will also serve as the Minor League Infield Coordinator at all levels. DeJohn has been a part of the Onoles' staff since November 2019. Prior to joining the organization, DeJohn had an extensive background in the college ranks. He served as an assistant coach at the University of Memphis between 2017 and 2019 and was an assistant at the University of Hartford the two seasons prior. DeJohn played at Western Connecticut State from 2003-2008.

Development Coach - Ryan Goll

Ryan Goll, much like pitching coach Forrest Hermann, is making a jump from High-A in 2023. Goll serves as the Baysox develo-other filling the same role for Aberdean last season. Goll has also been promoted to Offseason Camp Coordinator entering 2023. Goll first served as a Player Development Intern for the Orioles organization in 2020, before joining the minor league staff full-time n 2021. Goll attended the University of Minnesota, where he began as a bullpen catcher and Head Student Manager from 2015-2018, before moving on to be a Student Undergraduate Assistant Coach in September of 2018.

161 IN 2022

Second Half Transactions

# **GAME-BY-GAME**

Date Time	Орр	Final	WP	LP	SV	Rec	TOG Att Stk	.500	Plc GB No	oteDate	Time	Орр	Final	WP	LP	SV	Rec TOG Att Stk.500 Plc GB Note
4/6 7:10	@HFD	W/8-0	Armbruester	Williams	McDermott		2:37 5625 +1			_		SOM					
4/7 7:10	-		Lucas	Quezada	Hoffman		2:50 4413 +2					SOM					
4/8 1:10 4/11 6:35	-		Kitchen Daniels	Elliott Velez	Smith		2:49 5706 -1 2:31 3504 -2					SOM SOM					
			McDermott		Hoffman		2:04 1144 +1					SOM					
4/13 6:35	AKR	L/3-2	Williams	Armbruester	Sharpe	3-3	2:36 1322 -1	0	T2 1.0			SOM					
4/14 7:05			Hanner	Bradish	Smith		2:36 3885 -2			7/4	6:35	@RIC					
4/15 6:35			Povich	Stanley	Questit		2:33 4271 +1					@RIC					
4/16 1:05 4/18 6:00			Hanner Nicolas	Hoffman McDermott	Smith		2:27 3198 -1 2:06 2474 -2					@RIC @RIC					
4/1911:00	-		Gillispie	Meis			2:35 2637 +1					@RIC					
4/20 6:00	@ALT	L/2-1	MacGregor	Loeprich	Toribio		2:19 3183 -1					@RIC					
4/21 6:00	-	L/8-1	Junker	Povich		5-8	2:25 4091 -2	-3				AKR					
4/22 4:00 4/23 1:00	-	1/5-4	Thomas	Strowd		5_0	2:21 3432 -3	_1		PD 7/15							
4/25 11:05		L/4-2		Burch	Burgos		2:20 3573 -4			17.10		AKR HBG					
4/26 6:35	RIC											HBG					
4/27 6:35										7/20	6:35	HBG					
4/28 7:05 4/29 6:35												HBG					
4/29 0.35												HBG					
5/2 11:05												HBG @SOM					
5/3 6:35	ERI											@SOM					
5/4 6:35										7/27	7:05	@SOM					
5/5 7:05 5/6 6:35												@SOM					
5/7 1:05												@SOM					
5/9 6:30	@HBG											@SOM POR					
5/10 6:05	-											POR					
5/11 11:00 5/12 7:00	-									8/3	6:35	POR					
5/13 6:00	-											POR					
5/14 1:00	-											POR POR					
5/16 6:35	ALT											@RIC					
5/17 6:35												@RIC					
5/18 6:35 5/19 7:05										8/10	6:35	@RIC					
5/20 6:35												@RIC					
5/21 1:05	ALT											@RIC @RIC					
5/23 11:05	-											ALT					
5/24 6:35 5/25 6:35	-									8/16	6:35	ALT					
5/26 7:05											6:35	ALT					
5/27 7:05	@AKR											ALT					
5/28 6:35											6:35 1:05	ALT					
5/30 6:35 5/31 6:35												@ERI					
6/1 6:35										8/23	6:05	@ERI					
6/2 7:05												@ERI					
6/3 6:35												@ERI					
6/4 1:05												@ERI @ERI					
6/6 6:05 6/7 6:05	-											@AKR					
6/8 6:05												@AKR					
6/9 6:35	@ERI											@AKR					
6/10 6:05												@AKR					
6/11 1:35 6/13 6:35												@AKR @AKR					
6/13 6:35											6:35						
6/15 6:35										9/6	6:35	NH					
6/16 7:05											6:35						
6/17 6:35											7:05 6:35	NH					
6/18 1:05 6/20 6:00											6:35 1:05	NH NH					
6/20 0.00 6/21 4:30	-											@HBG					
6/21 4:35	-											@HBG					
6/22 6:00	-											@HBG					
6/23 6:00												@HBG					
6/24 6:00 6/25 6:00	-											@HBG @HBG					
	-	Other TI	han 9   PPD	) - Postpone	I   CLD - Ca	ancele	ed   * - Game	Con	npleted Ea			-	^ - Walk	-Off Loss			