2021 CLIPPERS

Though he will be only 24 years old at the start of the 2021 season, Bobby Bradley has strung together four consecutive seasons with at least 23HR.



| ANDY | TRACY | MGR | |
|-------------------|-----------------------------|-----------------|--|
| BATS: L | THROWS: R | | |
| Нт: 6-3 | WGT: 220 | | |
| BIRTHDATE | : 12/11/73 (47); Boy | wling Green, OH | |
| RESIDES: L | ewis Center, OH | | |
| PLAYING C | AREER: 16 years ('95 | 5-11) | |
| MLB CARE | ER: 5 years ('00-01, | '04, '08-09) | |

On 2/22/21 Andy Tracy was again tabbed as the 23rd manager in Clippers history (named manager on 1/27/20, before season was cancelled), taking over for IL Champion, Tony Mansolino (sixth Clipper skipper to win the Governors' Cup in his first season at the helm; Gene Michael-'79, Joe Altobelli-'80, Frank Verdi-'81, Bucky Dent-'87 and Mike Sarbaugh-'10). The 2021 campaign will mark Tracy's second year as a manager, his first in the Cleveland organization and his first at the Triple-A level.

Tracy spent the 2020 season at Cleveland's alternate training site in Lake County, following a successful first season as the Columbus hitting coach in 2019 (franchise record 213HR). Prior to hooking up with the Cleveland organization, Tracy spent six years as the minor league hitting coordinator for Philadelphia (2013-18) and one year managing their short-season, rookie affiliate in Williamsport (2012).

As a player, Tracy was Montreal's 16th round selection out of Bowling Green State University in 1996 and spent six years in the organization, including parts of two seasons in the Majors (2000-01). Tracy also logged Major League time with Colorado (2004) and Philadelphia (2008-09). Additionally, he had minor league stints with the New York Mets (2002, '07), Baltimore (2006) and Arizona (2011). Spending the vast majority of his career at first base, Tracy was no stranger to the International League (Ottawa, '00-01, '06; Norfolk, '02; Lehigh Valley, '08-10), hitting .252/.351/.460 with 123HR and 450RBI in 743G, including .308/.471/.769 with 4HR and 12RBI in 8G at Huntington Park. He did make two appearances on the mound in his career ('08 with Lehigh Valley, '11 with Reno), retiring all five batters he faced (1K).

Tracy makes his home in Lewis Center, Ohio (30 minutes north of Columbus) with his wife, Tiffany, and two children, Cooper and Nola.



| | | | ANDY TRACY | 's Manag | ERIAL R | ECORD | | | |
|------|-------|--------------|---------------|----------|---------|-------------|----------|-------|-----------------------|
| Year | Class | Team | League | Record | Pct | Finish (of) | Playoffs | Pct | Organization |
| 12 | SS | Williamsport | New York-Penn | 30-46 | .395 | 13th (14) | - | - | Philadelphia |
| | | | | 30-46 | .395 | | - | - | |
| | | | | | | | | C-cha | mpions, RU- runner up |





RIGO BELTRAN

BATS: L THROWS: L HT: 5-11 WGT: 185 BIRTHDATE: 11/13/69 (49); Tijuana, MEX RESIDES: Delray Beach, FL PLAYING CAREER: 13 years ('91-01, '03-04) MLB CAREER: 5 years ('97-00, '04)

HC

Rigo Beltran joined the Columbus staff as the Pitching Coach in 2019, replacing three year veteran, Steve Karsay. In 2018, Beltran was the Pitching Coach in Akron, after filling the same position in Lynchburg from 2015-17. Beltran was also the Pitching Coach for the AZL Indians (2015) and Lake County (2014), after seven years coaching in the Cincinnati organization.

As a player, Beltran was selected by St. Louis in the 26th round of the 1991 draft and spent seven seasons in the organization, reaching the Major Leagues in 1997. From there, Beltran played parts of two seasons with the New York Mets (1998-99) and Colorado (1999-00). He bounced around the minors with Philadelphia (2001), Baltimore (2003) and Montreal (2004), before reaching the Majors one last time in 2004 with the Expos.

Beltran is a father of four sons and resides in Delray Beach, Florida with his wife, Lauri. Prior to getting drafted by St. Louis, Beltran had attended the University of Wyoming and Mesa Junior College in San Diego, California.

JASON ESPOSITO

BATS: R **THROWS:** R **HT:** 6-2 **WGT:** 200

BIRTHDATE: 7/19/90 (30); Bethany, CT **RESIDES:** Bethany, CT

PLAYING CAREER: 4 years ('12-15)

MLB CAREER: Did not play



Jason Esposito will take over as hitting coach in 2021, his third season among the coaching ranks in the Cleveland organization (hitting coach at Lake County in 2019 and Mahoning Valley in 2018). Prior to his coaching career, he served as the Director of Operations for The Grind Baseball and Softball Training Facility in Orange, Connecticut.

As a player, Esposito was selected by Kansas City in the 7th round of the 2008 draft (did not sign) and by Baltimore in the 2nd round of the 2011 draft, out of Vanderbilt University. He played almost exclusively at third base over four seasons in the minors, topping out at Double-A Bowie in 2015 (retired in June).





JT Maguire will begin his third year in the Cleveland system with his first year as the bench coach in Columbus in 2021. Maguire was the bench coach for the AZL Indians in 2019, following a college coaching career that saw him at Landers University in South Carolina ('17-18), Wofford College in South Carolina ('15-16) and Hartford Community College in Maryland ('13-14).

As a player, Maguire had two year stints at Delaware Tech Community College and St. Andrews Presbyterian College (North Carolina).



JEREMY HELLER BIRTHDATE: 6/17/81 (39)

TR

Resides: Avon Lake, OH

Jeremy Heller took over as the trainer for Columbus in 2019, with 2021 marking his 17th year in the Cleveland organization. He has also served as the trainer for Mahoning Valley ('05-06), Lake County ('07-09), Kinston ('10-11), Carolina ('12-13) and Akron ('14-18). Heller graduated from Millikin University (Decatur, IL) in 2003 and Tennesse Tech in 2005.

S&C

TRAVIS ROBERSON

BIRTHDATE: X/XX/XX (XX) **RESIDES:**



CLUBHOUSE STAFF

Home Clubhouse Manager: John McCausland Visiting Clubhouse Manager:

Adam Meader



BECAUSE RUBBING SOME DIRTONIT ISN'T ALWAYS THE ANSWER.

As a competitive athlete, weekend warrior or sandlot specialist, you know that injuries can happen at any time. That's why Mount Carmel's sports medicine and orthopedic specialists are always on deck and ready to provide the right care for the athlete in you. Whatever your age, whatever your level of activity, we offer the latest in preventive care, physical therapy, and advanced surgical and non-surgical procedures. The sports medicine and orthopedic experts of Mount Carmel. Where everything we do is centered around you, your health, your life – and, of course, your game. Go Clippers!





LOGAN ALLEN LHP BATS: R THROWS: L HT: 6-3 WGT: 220 BIRTHDATE: 5/23/97 (23); West Palm Beach, FL RESIDES: Fletcher, NC ACQUIRED: Traded by San Diego with OF Franmil Reyes and INF Victor Nova on 7/31/19 (RHP Trevor Bauer to Cincinnati)

2019-20 Seasons

Started 2019 with El Paso... posted an 8.15ERA in 5GS in April (17.2IP, 24H, 19R, 16ER, 10BB, 20K)... had a 1.00ERA over 4GS from 5/1-5/19 (18.0IP, 14H, 3R, 2ER, 8BB, 20K)... struggled in next three outings (15.0IP, 14ER) and recalled to San Diego on 6/18... earned win in Major League debut, 6/18 vs. Milwaukee (7.0IP, 3H, 0R, 0ER, 2BB, 5K)... posted a 12.41ERA over 6G in July (12.1IP, 17ER), optioned on 7/27... did not pitch before getting traded to Cleveland on 7/31, assigned to Columbus... recalled to Cleveland for one day on 8/14... including 2GS in the IL Playoffs, had 2.07ERA over final 3GS (17.1IP, 14H, 5R, 4ER, 7BB, 14K)... [12020][...started at the alternate training site... recalled to Cleveland for a pair of relief appearances, 12 days apart, in August (3.0IP, 4.2IP) and another in late September (3.0IP).

Career Notes

Transactions: <u>Selected by Boston in the 8th round (231st) of the 2015 draft</u>... **2015**- GCL Red Sox (6/22-9/2), Lowell (9/3-9/7)... <u>traded by Boston with INF Carlos Asuaje, INF Javier Guerra and OF Manuel Margot</u> to San Diego for RHP Craig Kimbrel on 11/13/15... **2016**- Fort Wayne (4/7-9/5), on the DL (6/9-8/23, left elbow), rehab with AZL Padres (8/5-8/13), Tri-City (8/14-8/23)... **2017**- Fort Wayne (4/6-6/26), Lake Elsinore (6/27-9/4)... **2018**- San Antonio (4/5-8/9), on the DL (6/9-6/23, left elbow), El Paso (8/10-9/3)... **2019**- El Paso (4/4-6/17, 7/27-7/30), San Diego (6/18-7/26)... <u>traded by San Diego with OF Franmil Reyes and INF Victor Nova</u> to Cleveland on 7/31/19 (San Diego received OF Taylor Trammell from Cincinnati; Cincinnati received RHP Trevor Bauer from Cleveland and Cleveland also received OF Yasiel Puig and LHP Scott Moss from <u>Cincinnati</u>)... Columbus (7/31-8/13, 8/15-9/2), Cleveland (8/14)... **2020**- Cleveland (8/11-8/23, 9/25-9/26).

Recognition: Pitcher of the Year (2018- Texas)... Postseason All-Star (2018- Texas)... Midseason All-Star (2018- Texas, 2017- Midwest)... Pitcher of the Week (2018- Texas, 4/23-4/29 & 5/28-6/3)... *Baseball America* (Cleveland: 2021- 13th; 2020- 11th; San Diego: 2019- 8th; 2018- 8th; 2017- 19th; 2016- 8th).

Highlights: 2018- 12K on 5/20 at Midland (6.0IP), 7.0IP (5BB, 7K) in combined no-hitter at Tulsa on 5/31, 10K on 6/30 at Northwest Arkansas (7.0IP), 0.82ERA (22.0IP, 2ER) in first 4GS in Triple-A... **2017**- took no-hitter to the 6th at Great Lakes on 4/20, 10K on 6/25 at Bowling Green (6.0IP), 14.0IP with 0ER from 8/8-8/26... **2016**- had 6.0IP on 5/23 vs. West Michigan (2H, 5K)... **2015**- had 1BB to 91TBF (26K).

| | | | | | | 6 | | ER ST | ATIC | TICS | | , | | | | | | | |
|-----|-------------------|-------|-------|------|----|----|----|-------|------|------|-------|-----|-----|-----|-----|-----|-----|-----|------|
| Vee | Club | Class | 347.1 | ED A | ~ | | | | | | 10 | | | 50 | 110 | 110 | | K | 41/6 |
| | Club | Class | | ERA | G | GS | CG | | | SVO | IP | H | R | ER | HR | HB | BB | K | AVG |
| 15 | GCL Red Sox | R | 0-0 | 0.90 | 7 | 7 | 0 | 0 | 0 | 0 | 20.0 | 12 | 2 | 2 | 0 | 0 | 1 | 24 | .171 |
| | Lowell | SS | 0-0 | 2.08 | 1 | 1 | 0 | 0 | 0 | 0 | 4.1 | 6 | 1 | 1 | 0 | 0 | 0 | 2 | .300 |
| 16 | AZL Padres | R | 0-0 | 3.00 | 3 | 3 | 0 | 0 | 0 | 0 | 6.0 | 5 | 2 | 2 | 0 | 0 | 1 | 8 | .217 |
| | Tri-City | SS | 0-1 | 7.71 | 1 | 1 | 0 | 0 | 0 | 0 | 2.1 | 4 | 2 | 2 | 0 | 0 | 1 | 4 | .364 |
| | Fort Wayne | А | 3-4 | 3.33 | 15 | 11 | 0 | 0 | 0 | 0 | 54.0 | 48 | 22 | 20 | 2 | 3 | 22 | 47 | .242 |
| 17 | Fort Wayne | Α | 5-4 | 2.11 | 13 | 13 | 0 | 0 | 0 | 0 | 68.1 | 49 | 16 | 16 | 1 | 6 | 26 | 85 | .201 |
| | Lake Elsinore | A+ | 2-5 | 3.97 | 11 | 10 | 0 | 0 | 0 | 0 | 56.2 | 60 | 29 | 25 | 2 | 0 | 18 | 57 | .271 |
| 18 | San Antonio | AA | 10-6 | 2.75 | 20 | 19 | 0 | 0 | 0 | 0 | 121.0 | 89 | 41 | 37 | 7 | 5 | 38 | 125 | .205 |
| | El Paso | AAA | 4-0 | 1.63 | 5 | 5 | 0 | 0 | 0 | 0 | 27.2 | 21 | 7 | 5 | 4 | 0 | 13 | 26 | .206 |
| 19 | San Diego | ML | 2-3 | 6.75 | 8 | 4 | 0 | 0 | 0 | 0 | 25.1 | 33 | 20 | 19 | 4 | 2 | 13 | 14 | .330 |
| | El Paso | AAA | 4-3 | 5.15 | 13 | 13 | 0 | 0 | 0 | 0 | 57.2 | 61 | 39 | 33 | 8 | 6 | 22 | 63 | .269 |
| | Cleveland | ML | 0-0 | 0.00 | 1 | 0 | 0 | 0 | 0 | 0 | 2.1 | 3 | 0 | 0 | 0 | 0 | 0 | 3 | .333 |
| | Columbus | AAA | 1-1 | 7.66 | 5 | 5 | 0 | 0 | 0 | 0 | 22.1 | 31 | 20 | 19 | 6 | 2 | 12 | 18 | .341 |
| 20 | Cleveland | ML | 0-0 | 3.38 | 3 | 0 | 0 | 0 | 0 | 0 | 10.2 | 12 | 4 | 4 | 1 | 1 | 7 | 7 | .293 |
| N | /linor League Tot | als | 29-24 | 3.31 | 94 | 88 | 0 | 0 | 0 | 0 | 440.1 | 386 | 181 | 162 | 30 | 22 | 154 | 459 | .235 |
| N | /lajor League Tot | als | 2-3 | 5.40 | 12 | 4 | 0 | 0 | 0 | 0 | 38.1 | 48 | 24 | 23 | 5 | 3 | 20 | 24 | .320 |





MANUEL ALVAREZ

BATS: R THROWS: R HT: 6-3 WGT: 226 BIRTHDATE: 9/17/95 (25); Santo Domingo, DR RESIDES: Bonao, DR ACQUIRED: Signed as a non-drafted free agent on 6/9/17

RHI

2019 Season

Spent most of the season with Lake County... had a 0.00ERA through first 12G (15.0IP, 6H, 5R, 10BB, 14K)... struggled over next 10G (5/16-6/15) with a 6.00ERA (15.0IP, 17H, 13R, 10ER, 12BB, 16K)... pitched to a 2.61ERA (10.1IP, 7H, 3R, 3ER, 6BB, 17K) after cold stretch, earning promotion to Lynchburg for the rest of the season on 7/17... allowed runs in six of 11G for the Hillcats, but did not allow a HR to 70TBF... following the season, pitched in 7G for Mesa in the Arizona Fall League (6.1IP, 4H, 6R, 6ER, 8BB, 7K).

Career Notes

Transactions: <u>Signed by Cleveland as a non-drafted free agent on 6/9/17</u>... **2018**- Lake County (5/1-6/6), Mahoning Valley (6/7-9/3)... **2019**- Lake County (4/4-7/16), Lynchburg (7/17-9/2).

Recognition: Midseason All-Star (2019- Midwest).

Highlights: 2018- had 0.55ERA through first 13G (16.1IP, 8H, 3R, 1ER, 7BB, 14K) at Mahoning Valley (6/16-7/31), made a scoreless appearance in the New York-Penn League Playoffs vs. Tri-City on 9/6 (3.0IP, 1H, 2BB, 4K).

Postseason: Mahoning Valley ('18), Mesa (AFL, '19).

| | | | | | | C | ARE | ER ST | ATIS | TICS | | | | | | | | | |
|------|-------------------|-------|-----|-------|----|----|-----|-------|------|------|------|----|----|----|----|----|----|-----|------|
| Year | Club | Class | W-L | ERA | G | GS | CG | SHO | SV | SVO | IP | н | R | ER | HR | HB | BB | К | AVG |
| 18 | Lake County | Α | 1-2 | 10.97 | 12 | 0 | 0 | 0 | 0 | 1 | 10.2 | 14 | 15 | 13 | 1 | 1 | 7 | 10 | .333 |
| | Mahoning Valley | SS | 1-0 | 2.28 | 22 | 0 | 0 | 0 | 5 | 5 | 27.2 | 14 | 10 | 7 | 1 | 3 | 18 | 26 | .151 |
| 19 | Lake County | А | 4-1 | 2.90 | 30 | 0 | 0 | 0 | 9 | 11 | 40.1 | 30 | 21 | 13 | 3 | 1 | 28 | 47 | .204 |
| | Lynchburg | A+ | 1-0 | 6.00 | 11 | 0 | 0 | 0 | 0 | 1 | 15.0 | 15 | 10 | 10 | 0 | 0 | 12 | 20 | .263 |
| N | Vinor League Tota | ls | 7-3 | 4.13 | 75 | 0 | 0 | 0 | 14 | 18 | 93.2 | 73 | 56 | 43 | 5 | 5 | 65 | 103 | .215 |
| N | Aajor League Tota | als | 0-0 | - | 0 | 0 | 0 | 0 | 0 | 0 | 0.0 | 0 | 0 | 0 | 0 | 0 | 0 | 0 | - |



GABRIEL ARIAS

BATS: R

Нт: 6-1 ____ Wgt: 217

BIRTHDATE: 2/27/00 (21); Aragua, VZ

THROWS: R

RESIDES: Orlando, FL

ACQUIRED: Traded by San Diego with five others for RHP Mike Clevinger and two others on 8/31/20



2019 Season

INF

Spent the season with Lake Elsinore... went 3x3 with a double, HR and 4RBI on 4/10 at Lancaster... slumped over 15G from 5/11-5/30, batting .161 (9x56)... bounced back with 9G hit streak from 5/31-6/9 (.359, 14x39), culminating in 2HR game on 6/9 vs. Lancaster... doubled and had 4RBI on 6/16 at Rancho Cucamonga... had a single and HBP in the California League All-Star Game on 6/18... from 7/4 through the end of the season, hit .355/.385/.565 with 10HR and 41RBI over 51G... hot streak included hits in 16 of 17 from 7/14-8/1 (.389, 28x72)... homered in three straight from 7/25-7/27... was 4x6 with a double and 2RBI on 8/6 vs. San Jose... went 4x4 with a pair of triples, a HR and 3RBI on 8/17 vs. Stockton... hit .281/.361/.531 with 2HR and 5RBI in 8G of the California League Playoffs.

Career Notes

Transactions: Signed by San Diego as a non-drafted free agent on 7/2/16... 2017- AZL Padres (6/24-8/18), Fort Wayne (8/19-9/4)... 2018- Fort Wayne (4/5-9/3)... 2019- Lake Elsinore (4/4-9/2)... 2020traded by San Diego with C Austin Hedges, RHP Cal Quantrill, OF Josh Naylor, LHP Joey Cantillo and INF Owen Miller to Cleveland for RHP Mike Clevinger, OF Greg Allen and a PTBNL (RHP Matt Waldron, 11/9/20) on 8/31/20.

| <u>Sing</u> | le G | ame Car | eer Highs |
|-------------|------|---------|--------------|
| Stat | # | Times | Last Time |
| R | 3 | 5 | 8/15/19 |
| н | 5 | 1 | 8/27/18 |
| 2B | 2 | 3 | 7/18/19 |
| 3B | 2 | 1 | 8/17/19 |
| HR | 2 | 1 | 6/9/19 |
| RBI | 5 | 1 | 8/27/18 |
| Hit Streak | 9 | 2 | 7/14-7/23/19 |
| OB Streak | 21 | 1 | 7/19-8/12/18 |

Recognition: Midseason All-Star (2019- California)... Baseball

America (Cleveland: 2021- 6th, Best Infield Arm; San Diego: 2020- 9th, Best Defensive Infielder, Best Infield Arm; 2019- 30th, Best Defensive Infielder; 2018- 10th).

Highlights: 2018- had 4RBI on 5/7 at Quad Cities, doubled in five straight games from 8/16-8/20, hit for the cycle (5x6) and had 5RBI on 8/27 at South Bend... **2017**- went 4x5 with a double and an RBI on 7/17 vs. AZL Mariners.

Postseason: Lake Elsinore ('19), Fort Wayne ('17), La Guaira (VWL, '18), Canberra (AWL, '17).

| | | | | | C | AREEF | STAT | risti | CS | | | | | | | | | |
|------------------|-------|------|-----|------|-----|-------|------|-------|----|-----|----|-----|----|----|------|------|----|-----|
| Year Club | Class | AVG | G | AB | R | н | 2B | 3B | HR | RBI | BB | К | SB | CS | OBP | SLG | SF | SAC |
| 17 AZL Padres | R | .275 | 37 | 153 | 18 | 42 | 6 | 3 | 0 | 13 | 10 | 51 | 4 | 6 | .329 | .353 | 1 | 1 |
| Fort Wayne | Α | .242 | 16 | 62 | 8 | 15 | 1 | 0 | 0 | 4 | 2 | 16 | 1 | 0 | .266 | .258 | 0 | 0 |
| 18 Fort Wayne | А | .240 | 124 | 455 | 54 | 109 | 27 | 3 | 6 | 55 | 41 | 149 | 3 | 3 | .302 | .352 | 3 | 4 |
| 19 Lake Elsinore | A+ | .302 | 120 | 477 | 62 | 144 | 21 | 4 | 17 | 75 | 25 | 128 | 8 | 4 | .339 | .470 | 4 | 1 |
| Minor League Tot | als | .270 | 297 | 1147 | 142 | 310 | 55 | 10 | 23 | 147 | 78 | 344 | 16 | 13 | .319 | .396 | 8 | 6 |
| Major League Tot | tals | - | 0 | 0 | 0 | 0 | 0 | 0 | 0 | 0 | 0 | 0 | 0 | 0 | - | - | 0 | 0 |



BOBBY BRADLEY THROWS: R

BATS: L

HT: 6-1 WGT: 225

BIRTHDATE: 5/29/96 (24); Olympia Fields, IL

RESIDES: Gulfport, MS

ACQUIRED: Selected in the 3rd round (97th overall) of the 2014 draft

2019 Season

Started the year with Columbus... doubled three times on 4/16 at Louisville... named IL Player of the Month in May, hitting .302/.374/.740 with 12HR and 28RBI, including 2HR, 6RBI game on 5/28 at Norfolk... went 4x4 with a HR and 4RBI on 6/1 at Durham... homered twice on 6/14 and 6/16 at Lehigh Valley and 6/20 vs. Rochester... recalled to Cleveland on 6/23, going 1x3 with a double and an RBI in ML debut on 6/23 vs. Detroit... hit first career HR on 7/13 vs. Minnesota... optioned to Columbus

for the rest of the season on 7/16... batted .214/.320/.441 with 9HR and 19RBI in 40 games after option to end season... hit .214/.371/.464 with 2HR and 8RBI in eight postseason games.

Career Notes

Transactions: Selected by Cleveland in the 3rd round (97th) of the 2014 draft ... 2014- AZL Indians (6/21-8/28) ... 2015- Lake County (4/10-9/4), Lynchburg (9/5-9/6)... 2016- Lynchburg (4/7-9/5)... 2017-Akron (4/6-9/4)... 2018- Akron (4/5-8/1), Columbus (8/2-9/3)... 2019-Columbus (4/4-6/22, 7/16-9/2)... Cleveland (6/23-7/15).


Recognition: Most Valuable Player (2016- Carolina; 2014- Arizona)... Postseason All-Star (2019- International, 1B; 2016- Carolina, 1B; 2014- Arizona, 1B)... Midseason All-Star (2016- Carolina)... Player of the Month (2019- International, May; 2015- Midwest, August)... Batter of the Week (2016- Carolina, 8/8-8/14; 2015- Midwest, 6/9-6/15 & 7/28-8/3 & 8/11-8/17)... Baseball America (Cleveland: 2021-21st, Best Power Hitter; 2020- 12th, Best Power Hitter; 2019- 7th, Best Power Hitter; 2018- 3rd, Best Power Hitter; 2017- 5th, Best Power Hitter; 2016- 5th, Best Power Hitter; 2015- 9th).

Highlights: 2018- 2HR (5RBI) on 5/3 at Bowie, walk-off HR on 7/19 vs. Richmond, 4x5 with 2RBI on 8/4 vs. Louisville (walk-off, 2-run single in 10th)... 2017- 2HR (5RBI) on 6/10 at New Hampshire, 3HR (7RBI) on 6/27 vs. Erie... 2016- 20G on base streak from 5/8-5/27 (drew walk in each of first 13G), 6RBI (HR) on 6/16 vs. Salem, homered in three straight from 8/12-8/14 vs. Winston-Salem (6RBI), 2HR (3RBI) on 8/23 vs. Wilmington, led Carolina League in HR and RBI... 2015- 3x4 with 2HR (5RBI) on 5/11 at Fort Wayne, collected 30RBI over 14G from 8/1-8/16, 2x3 with 5RBI on 8/1 vs. Great Lakes, 13G hit streak from 8/7-8/21 (.327, 17x52) that included a 5G homer streak from 8/12-8/16 (13RBI), led Midwest League in HR... 2014- 16G hit streak from 7/16-8/13 (.419, 26x62), 4x5 with a HR and 7RBI on 7/16 vs. the AZL Brewers, went 3x4 with 2HR and 8RBI on 8/16 at the AZL Padres... won the AZL Triple Crown.

| | | | | | | C | AREEF | R STAT | ISTI | CS | | | | | | | | | |
|------|--------------------------|-------|------|-----|------|-----|-------|--------|------|-----|-----|-----|-----|----|----|------|------|----|-----|
| Year | Club | Class | AVG | G | AB | R | н | 2B | 3B | HR | RBI | BB | К | SB | CS | OBP | SLG | SF | SAC |
| 14 | AZL Indians | R | .361 | 39 | 155 | 39 | 56 | 13 | 4 | 8 | 50 | 16 | 36 | 3 | 0 | .426 | .652 | 2 | 0 |
| 15 | Lake County | Α | .269 | 108 | 401 | 62 | 108 | 15 | 4 | 27 | 92 | 56 | 148 | 3 | 0 | .361 | .529 | 4 | 0 |
| | Lynchburg | A+ | .000 | 2 | 8 | 0 | 0 | 0 | 0 | 0 | 0 | 1 | 2 | 0 | 0 | .111 | .000 | 0 | 0 |
| 16 | Lynchburg | A+ | .235 | 131 | 485 | 82 | 114 | 23 | 1 | 29 | 102 | 75 | 170 | 3 | 0 | .344 | .466 | 4 | 0 |
| 17 | Akron | AA | .251 | 131 | 467 | 66 | 117 | 25 | 3 | 23 | 89 | 55 | 122 | 3 | 3 | .331 | .465 | 5 | 1 |
| 18 | Akron | AA | .214 | 97 | 369 | 49 | 79 | 19 | 3 | 24 | 64 | 45 | 105 | 1 | 0 | .304 | .477 | 3 | 0 |
| | Columbus | AAA | .254 | 32 | 114 | 11 | 29 | 7 | 2 | 3 | 19 | 11 | 43 | 0 | 0 | .323 | .430 | 1 | 1 |
| 19 | Cleveland | ML | .178 | 15 | 45 | 4 | 8 | 5 | 0 | 1 | 4 | 4 | 20 | 0 | 0 | .245 | .356 | 0 | 0 |
| | Columbus | AAA | .264 | 107 | 402 | 65 | 106 | 23 | 0 | 33 | 74 | 46 | 153 | 0 | 0 | .344 | .567 | 1 | 0 |
| N | Minor League Tota | als | .254 | 647 | 2401 | 374 | 609 | 125 | 17 | 147 | 490 | 305 | 779 | 13 | 3 | .342 | .504 | 20 | 2 |
| Ν | /lajor League Tot | als | .178 | 15 | 45 | 4 | 8 | 5 | 0 | 1 | 4 | 4 | 20 | 0 | 0 | .245 | .356 | 0 | 0 |

| Sing | le G | ame Cai | eer Highs |
|------------|------|---------|--------------|
| Stat | # | Times | Last Time |
| R | 4 | 1 | 4/26/16 |
| н | 4 | 6 | 8/29/19 |
| 2B | 3 | 1 | 4/16/19 |
| HR* | 3 | 1 | 6/27/17 |
| RBI | 8 | 1 | 8/16/14 |
| Hit Streak | 16 | 1 | 7/16-8/13/14 |
| OB Streak | 27 | 1 | 8/7-9/6/15 |

*- 15 multi-HR games





INF



ROBERT BROOM

BATS: R THROWS: R HT: 6-1 WGT: 182 BIRTHDATE: 9/17/96 (24); East Ridge, TN RESIDES: Rising Fawn, GA ACQUIRED: Selected in the 10th round (313th overall) of the 2018 draft

RHP

2019 Season

Started the season at Lynchburg... had a 0.00ERA through first 9G (13.1IP, 7H, 2R, 5BB, 20K), stretching streak without ER to 19G dating to 8/9/18 (includes playoff appearance)... transferred to Akron for the remainder of the season on 6/6... surrendered a HR on 6/28 at Bowie, snapping streak of 249TBF without allowing a HR to start career... posted a 0.68ERA over final 17G of the season (26.1IP, 14H, 2R, 2ER, 12BB, 23K)... combined between Lynchburg and Akron, had a 0.73ERA in 41G (62.0IP, 5ER), while recording at least 2.0IP in 15G (topped out at 3.0IP on 8/23 vs. Richmond, retired all 9TBF).

Career Notes

Transactions: <u>Selected by Cleveland in the 10th round (313th) of the 2018 draft</u>... **2018**- AZL Indians (6/18-7/4), Lake County (7/5-9/3), Lynchburg (postseason)... **2019**- Lynchburg (4/4-6/5), Akron (6/6-9/2).

Recognition: Midseason All-Star (2019- Carolina).

Highlights: 2018- ended the season with a 0.00ERA over last 9G (14.1IP, 5H, 2BB, 18K), made a scoreless appearance in the Carolina League Playoffs (0.2IP, 1H).

Postseason: Lynchburg ('18).

Personal: Attended Mercer University.

| | | | | | C | ARE | ER ST | ATIS | TICS | | | | | | | | | |
|------------------|-------|-----|------|----|----|-----|-------|------|------|------|----|----|----|----|----|----|-----|------|
| Year Club | Class | W-L | ERA | G | GS | | SHO | | | IP | Н | R | ER | HR | HB | BB | К | AVG |
| 18 AZL Indians | R | 0-0 | 1.69 | 5 | 0 | 0 | 0 | 2 | 2 | 5.1 | 5 | 2 | 1 | 0 | 0 | 0 | 9 | .250 |
| Lake County | Α | 2-1 | 1.17 | 17 | 0 | 0 | 0 | 2 | 2 | 23.0 | 11 | 3 | 3 | 0 | 2 | 10 | 30 | .141 |
| 19 Lynchburg | A+ | 1-1 | 0.36 | 17 | 0 | 0 | 0 | 2 | 2 | 24.2 | 13 | 4 | 1 | 0 | 2 | 9 | 35 | .149 |
| Akron | AA | 1-2 | 0.96 | 24 | 0 | 0 | 0 | 1 | 1 | 37.1 | 19 | 5 | 4 | 2 | 3 | 14 | 35 | .148 |
| Minor League Tot | tals | 4-4 | 0.90 | 63 | 0 | 0 | 0 | 7 | 7 | 90.1 | 48 | 14 | 9 | 2 | 7 | 33 | 109 | .153 |
| Major League To | tals | 0-0 | - | 0 | 0 | 0 | 0 | 0 | 0 | 0.0 | 0 | 0 | 0 | 0 | 0 | 0 | 0 | - |





2019 Season

Pitched most of the year with Fort Wayne, generally starting on 5-6 days' rest... struggled out of the gate, posting a 6.94ERA (11.2IP, 11H, 12R, 9ER, 9BB, 19K) through first 4GS (4/6-4/26)... allowed HR on 4/12 at Bowling Green, snapping streak of 266TBF without a HR to begin career... dominated through May and June, registering a 0.53ERA (51.1IP, 22H, 3R, 3ER, 8BB, 63K) in 9GS (5/3-6/26)... hot streak included first career CG, on 5/16 vs. Lansing (W, 6.0IP, 1H, 6K) and a pair of Pitcher of the Week honors for 6/17-6/23 (6.0IP, 2H, 10K at Great Lakes on 6/20) and 6/24-6/30 (8.0IP, 2H, 9K vs. South Bend on 6/26)... recorded quality starts in three of four from 7/2-7/22, including a 10K game in win on 7/22 vs. Cedar Rapids (6.0IP)... named Pitcher of the Week for a third time from 7/29-8/4 (12.0IP, 4H, 1R, 1ER, 5BB, 13K), taking a no-hitter to the 7th inning in win vs. West Michigan on 8/4 (bullpen lost no-no to lead off the 9th)... transferred to Lake Elsinore for the rest of the season on 8/8 and did not record more than 5.0IP in any of 3GS.

Career Notes

Transactions: <u>Selected by San Diego in the 16th round (468th) of the 2017 draft</u>... **2017**- AZL Padres (8/1-9/4)... **2018**- AZL Padres (6/19-8/28), Fort Wayne (8/29-9/3)... **2019**- Fort Wayne (4/4-8/7), Lake Elsinore (8/8-9/2)... **2020**- <u>traded by San Diego with C Austin Hedges, RHP Cal Quantrill, OF Josh</u> Naylor, INF Gabriel Arias and INF Owen Miller to Cleveland for RHP Mike Clevinger, OF Greg Allen and a <u>PTBNL (RHP Matt Waldron, 11/9/20) on 8/31/20</u>.

Recognition: Midseason All-Star (2019- Midwest)... Pitcher of the Week (2019- Midwest, 6/17-6/23, 6/24-6/30, 7/29-8/4)... *Baseball America* (Cleveland: 2021- 16th; San Diego: 2020- 11th, Best Changeup).

Highlights: 2018- had 9K in 4.0IP of hitless relief (4BB) on 7/16 vs. AZL Brewers... made three straight scoreless appearances from 8/4-8/16 (15.0IP, 6H, 1BB, 15K)... **2017**- started pro career with 1ER through first 6G (7.0IP).

Postseason: None.

Personal: Committed to the University of Kentucky before signing with San Diego.

| | | | | | | C | ARE | ER ST | ATIS | TICS | | | | | | | | | |
|------|-------------------|-------|------|------|----|----|-----|-------|------|------|-------|-----|----|----|----|----|----|-----|------|
| Year | Club | Class | W-L | ERA | G | GS | CG | SHO | sv | SVO | IP | н | R | ER | HR | HB | BB | К | AVG |
| 17 | AZL Padres | R | 1-0 | 4.50 | 7 | 0 | 0 | 0 | 0 | 0 | 8.0 | 5 | 4 | 4 | 0 | 2 | 6 | 14 | .179 |
| 18 | AZL Padres | R | 2-2 | 2.18 | 11 | 9 | 0 | 0 | 0 | 0 | 45.1 | 33 | 18 | 11 | 0 | 3 | 12 | 58 | .198 |
| | Fort Wayne | А | 0-1 | 9.82 | 1 | 1 | 0 | 0 | 0 | 0 | 3.2 | 4 | 4 | 4 | 0 | 0 | 3 | 5 | .286 |
| 19 | Fort Wayne | Α | 9-3 | 1.93 | 19 | 19 | 1 | 1 | 0 | 0 | 98.0 | 58 | 24 | 21 | 3 | 3 | 27 | 128 | .173 |
| | Lake Elsinore | A+ | 1-1 | 4.61 | 3 | 3 | 0 | 0 | 0 | 0 | 13.2 | 12 | 9 | 7 | 2 | 1 | 7 | 16 | .222 |
| ſ | Vinor League Tota | als | 13-7 | 2.51 | 41 | 32 | 1 | 1 | 0 | 0 | 168.2 | 112 | 59 | 47 | 5 | 9 | 55 | 221 | .187 |
| P | Major League Tot | als | 0-0 | - | 0 | 0 | 0 | 0 | 0 | 0 | 0.0 | 0 | 0 | 0 | 0 | 0 | 0 | 0 | - |





Last Season

Started the year in Columbus... had a walk-off single in the 11th vs. Indianapolis on 4/5... had two stints on the DL after spraining finger on left hand (4/18-4/24, 4/30-6/17)... hit .333/.391/.593 with 4HR and 17RBI in first 20 games after return from second stint, including 3x6 with a HR and 3RBI (walk-off, 2-run single) on 6/23 vs. Lehigh Valley... recalled to Cleveland and made ML debut on 6/28 vs. Baltimore (0x3)... optioned to Columbus on 6/30... hit go-ahead grand slam in win at Scranton/WB on 7/17... homered twice and had 4RBI on 8/23 vs. Toledo... recalled to Cleveland for the remainder of the season on 8/25... hit first career HR on 9/9 at Los Angeles (AL), collecting 3RBI.

Career Notes

Transactions: Signed by Cleveland as a non-drafted free agent on 6/3/13... 2014- AZL Indians (6/20-8/28)... 2015- Lake County (4/10-9/6), on the DL (6/10-6/26, undisclosed injury; 8/6-8/17, undisclosed injury)... 2016- Lynchburg (4/7-9/5), on the DL (8/11-8/22, undisclosed injury)... 2017- Akron (4/6-9/4)... 2018- Columbus (4/5-9/3)... 2019- Columbus (4/4-6/27, 6/30-8/24), on the DL (4/18-4/24, sprained left finger; 4/30-6/17, sprained left finger)... Cleveland (6/28-6/29, 8/25-9/29).

| <u>Sing</u> | le G | ame Car | <u>eer Highs</u> |
|-------------|------|---------|------------------|
| Stat | # | Times | Last Time |
| R | 4 | 1 | 6/3/16 |
| н | 4 | 5 | 4/21/18 |
| 2B | 3 | 2 | 5/29/18 |
| HR | 2 | 4 | 8/23/19 |
| RBI | 6 | 1 | 7/6/16 |
| SB | 2 | 1 | 7/8/14 |
| Hit Streak | 9 | 2 | 7/21-7/30/18 |
| OB Streak | 19 | 1 | 7/10-8/1/16 |

Recognition: Postseason All-Star (2016- Carolina; 2014- Arizona)... Midseason All-Star (2018- International; 2017- Eastern; 2016- Carolina)... Batter of the Week (2016- Carolina, 5/30-6/5)... Baseball America (Cleveland: 2020- 22nd; 2019- 11th; 2018- 6th; 2017- 6th; 2016- 16th; 2015- 13th).

Highlights: 2018- went 4x4 with three doubles on 4/21 at Rochester, walk-off HR on 5/3 vs. Charlotte, walk-off sac bunt on 5/15 vs. Gwinnett, doubled three times on 5/29 at Buffalo, 2HR (2RBI) on 9/3 vs. Toledo... **2017**- homered in each of first 3G to start season (5RBI on 4/6 vs. Bowie), had 2HR and 2RBI on 5/19 at Hartford, hit an RBI double the EL All-Star Game... **2016**- had a 4-hit game (double, HR) on 4/14 at Frederick, went 4x5 (two doubles) with 6RBI on 7/16 vs. Frederick, reached safely in 19 straight from 7/10-8/1, hit .500 (14x28) with 1HR and 2RBI in the Carolina League Playoffs... **2015**- recorded an RBI in five straight games from 5/7-5/12 (10RBI total), hit a grand slam on 5/19 vs. Fort Wayne, was 2x5 with a HR and 5RBI on 8/2 vs. Great Lakes... **2014**- went 2x4 with 2HR and 4RBI on 7/10 at the AZL Padres, collected 4-hit games on 7/22 vs. the AZL Athletics and 8/16 at the AZL Padres.

Postseason: Lynchburg ('16), AZL Indians ('14), Mesa (AFL, '16).

| | | | | | | C | AREEF | R STAT | ISTI | CS | | | | | | | | | |
|------|-------------------------|-------|------|-----|------|-----|-------|--------|------|----|-----|-----|-----|----|----|------|------|----|-----|
| Year | Club | Class | AVG | G | AB | R | н | 2B | 3B | HR | RBI | BB | К | SB | CS | OBP | SLG | SF | SAC |
| 14 | AZL Indians | R | .346 | 42 | 159 | 39 | 55 | 9 | 4 | 6 | 25 | 18 | 28 | 6 | 1 | .420 | .566 | 1 | 0 |
| 15 | Lake County | Α | .232 | 105 | 393 | 52 | 91 | 16 | 4 | 9 | 52 | 27 | 103 | 5 | 6 | .293 | .361 | 4 | 7 |
| 16 | Lynchburg | A+ | .259 | 109 | 417 | 78 | 108 | 30 | 8 | 13 | 70 | 45 | 110 | 11 | 3 | .332 | .463 | 7 | 4 |
| 17 | Akron | AA | .220 | 126 | 440 | 72 | 97 | 24 | 5 | 24 | 66 | 52 | 134 | 11 | 4 | .312 | .461 | 5 | 2 |
| 18 | Columbus | AAA | .256 | 127 | 457 | 56 | 117 | 28 | 2 | 13 | 62 | 44 | 144 | 4 | 3 | .330 | .411 | 5 | 3 |
| 19 | Columbus | AAA | .253 | 68 | 253 | 45 | 64 | 15 | 1 | 9 | 39 | 26 | 67 | 4 | 1 | .322 | .427 | 3 | 0 |
| | Cleveland | ML | .178 | 28 | 73 | 8 | 13 | 2 | 1 | 1 | 6 | 11 | 22 | 0 | 0 | .286 | .274 | 0 | 0 |
| 1 | Vinor League Tot | als | .251 | 577 | 2119 | 342 | 532 | 122 | 24 | 74 | 314 | 212 | 586 | 41 | 18 | .326 | .436 | 25 | 16 |
| Ν | /lajor League Tot | als | .178 | 28 | 73 | 8 | 13 | 2 | 1 | 1 | 6 | 11 | 22 | 0 | 0 | .286 | .274 | 0 | 0 |



BATS: R THROWS: R

HT: 6-0 WGT: 170

BIRTHDATE: 3/22/96 (25); Rochester, NY

Resides: Pittsford, NY

ACQUIRED: Selected in the 4th round (132nd overall) of the 2017 draft



2019 Season

INF

Started the year in Akron... placed on the DL with a strained right thigh on 4/16 (activated on 5/9)... homered in first game off DL, 5/9 at Erie... hit safely in 14 straight from 6/6-6/19 (.352, 19x54) and 13 in a row from 6/28-7/13 (.339, 20x59)... recorded an at bat in 12 straight games without a strikeout from 6/26-7/7 (54AB)... saw batting average rise to .297 on 7/27 before a 15x98 (.153) slump from 7/28-8/29... transferred to Columbus on 8/30 and went 6x11 in three games to end the season... between Akron and Columbus, had 12K over final 56G of the season (230AB)... among all minor leaguers with at least 450PA, recorded best PA/K rate (13.2)... was 9x32 with 2RBI in the IL Playoffs... following the season, hit .303/.365/.364 in 66AB for Mesa in the Arizona Fall League.

Career Notes

Transactions: Selected by Cleveland in the 4th round (132nd) of the 2017 draft... 2017- Mahoning Valley (6/25-9/6)... 2018- Lake County (4/5-6/22), on the DL (5/21-5/28, strained left knee), Lynchburg (6/23-8/13), on the DL (7/27-8/8, strained left groin), Akron (8/14-9/3)... 2019- Akron (4/4-8/30), on the DL (4/16-5/8, strained right thigh), Columbus (8/31-9/2).

| Sing | le G | ame Cai | eer Highs |
|------------|------|---------|--------------|
| Stat | # | Times | Last Time |
| R | 3 | 7 | 9/2/19 |
| н | 5 | 1 | 7/2/18 |
| 2B | 3 | 1 | 8/21/18 |
| RBI | 4 | 1 | 4/8/18 |
| SB | 2 | 3 | 6/30/19 |
| Hit Streak | 21 | 1 | 7/9-8/10/17 |
| OB Streak | 24 | 2 | 4/12-5/12/18 |

Recognition: Baseball America (Cleveland: 2021- 23rd, Best

Strike Zone Discipline; 2020- 21st, Best Strike Zone Discipline; 2019- 18th, Best Strike Zone Discipline; 2018- 24th).

Highlights: 2018- went 3x5 with a double and 4RBI on 4/8 at Fort Wayne, had 24G on base streak from 4/12-5/12 (.3950BP), went 5x5 (double) on 7/12 at Frederick, had 13G hit streak from 7/19-8/19 (.358, 19x53), doubled three times and had an RBI on 8/21 at Erie... **2017**- had 21G hit streak from 7/9-8/10 (.381, 32x84; .4160BP during streak, 3BB, 3K).

Postseason: Columbus ('19), Akron ('18), Mahoning Valley ('17), Mesa (AFL, '19).

Personal: Attended the University of Virginia... played for Harwich in the Cape Cod League in 2016 (named league MVP)... also played hockey for four years of high school.

| | | | | | | C | AREER | STAT | ISTI | ~5 | | | | | | | | | |
|------|-------------------|-------|------|-----|-----|-----|-------|------|------|----|-----|----|----|----|----|------|------|----|-----|
| Year | r Club | Class | AVG | G | AB | R | Н | 2B | 3B | HR | RBI | BB | К | SB | CS | OBP | SLG | SF | SAC |
| 17 | Mahoning Valley | SS | .280 | 45 | 175 | 32 | 49 | 9 | 1 | 0 | 13 | 6 | 12 | 6 | 2 | .315 | .343 | 0 | 3 |
| 18 | Lake County | А | .267 | 54 | 221 | 34 | 59 | 14 | 1 | 1 | 15 | 23 | 21 | 11 | 6 | .337 | .353 | 1 | 1 |
| | Lynchburg | A+ | .346 | 33 | 133 | 29 | 46 | 7 | 0 | 1 | 13 | 15 | 7 | 5 | 3 | .425 | .421 | 1 | 3 |
| | Akron | AA | .246 | 15 | 65 | 9 | 16 | 5 | 1 | 0 | 5 | 3 | 7 | 2 | 1 | .279 | .354 | 0 | 0 |
| 19 | Akron | AA | .261 | 98 | 394 | 46 | 103 | 15 | 3 | 1 | 24 | 26 | 33 | 16 | 10 | .314 | .322 | 6 | 4 |
| | Columbus | AAA | .545 | 3 | 11 | 3 | 6 | 1 | 0 | 0 | 4 | 2 | 1 | 1 | 0 | .615 | .636 | 0 | 0 |
| N | Vinor League Tota | ls | .279 | 248 | 999 | 153 | 279 | 51 | 6 | 3 | 74 | 75 | 81 | 41 | 22 | .336 | .351 | 8 | 11 |
| N | Major League Tota | ls | - | 0 | 0 | 0 | 0 | 0 | 0 | 0 | 0 | 0 | 0 | 0 | 0 | - | - | 0 | 0 |



GAVIN COLLINS

BATS: R THROWS: R HT: 5-11 WGT: 205 BIRTHDATE: 7/17/95 (25); Newport Beach, CA RESIDES: Lake Forest, CA ACQUIRED: Selected in the 13th round (392nd overall) of the 2016 draft



2019 Season

Played for Lynchburg... started the season with a 6G hit streak (.400, 11x25), including going 2x3 with a HR and 4RBI on 4/10 vs. Salem... spent time on the DL with a strained neck from 4/25-5/9... hit .138/.246/.207 with 7RBI over first 20G back from injury (5/10-6/8)... batted .315/.361/.461 with 5HR and 36RBI over next 49G... hot streak included 4RBI game on 6/11 at Wilmington and 2HR, 3RBI game on 6/12 at Wilmington... following the season, played in 12G for Mesa in the Arizona Fall League, hitting .162/.233/.297 with a HR and 5RBI.

| Career Notes |
|--|
| Transactions: Selected by Cleveland in the 13th round (392nd) |
| of the 2016 draft 2016- Mahoning Valley (6/24-9/5) 2017- |
| Lake County (5/22-7/4), Lynchburg (7/5-9/4), on the DL (8/12-8/23, |
| injury) 2018- Lynchburg (4/5-9/3), on the DL (5/1-5/12, strained |
| back; 5/29-7/11, strained right triceps), rehab with AZL Indians |
| (7/3-7/11) 2019 - Lynchburg (4/4-9/2), on the DL (4/25-5/9, strained neck). |

| Sing | le G | ame Ca | areer Highs |
|------------|------|--------|-----------------|
| Stat | # | Times | Last Time |
| R | 3 | 3 | 8/6/19 |
| н | 4 | 1 | 8/29/17 |
| 2B | 2 | 3 | 7/28/19 |
| HR | 2 | 1 | 6/12/19 |
| RBI | 5 | 1 | 8/29/17 |
| Hit Streak | 9 | 3 | 8/20-8/28/19 |
| OB Streak | 12 | 4 | 8/27/18-4/12/19 |

Highlights: 2018- homered and had 4RBI on 9/1 at Salem, hit .368/.400/.632 with a HR and 2RBI in 5G of the Carolina League

Playoffs... **2017**- homered and had 4RBI on 7/9 vs. Salem, collected 4RBI games on 7/18 vs. Winston-Salem and 8/11 at Winston-Salem, went 4x5 (two doubles, HR) with 5RBI on 8/29 vs. Potomac... **2016**had a 12G on base streak from 8/21-9/4 (.389OBP).

Postseason: Lynchburg ('17-18), Mesa (AFL, '19).

Personal: Attended Mississippi State University from 2014-16... missed time as a sophomore with a broken left hamate bone.

| | | | | | | C. | AREEF | R STAT | risti | CS | | | | | | | | | |
|------|--------------------|-------|------|-----|------|-----|-------|--------|-------|----|-----|----|-----|----|----|------|------|----|-----|
| Year | Club | Class | AVG | G | AB | R | н | 2B | 3B | HR | RBI | BB | К | SB | CS | OBP | SLG | SF | SAC |
| 16 | Mahoning Valley | SS | .260 | 48 | 173 | 19 | 5 | 8 | 1 | 0 | 19 | 22 | 28 | 0 | 0 | .348 | .318 | 1 | 0 |
| 17 | Lake County | Α | .270 | 40 | 141 | 23 | 38 | 5 | 1 | 8 | 19 | 14 | 30 | 0 | 0 | .340 | .489 | 2 | 0 |
| | Lynchburg | A+ | .275 | 40 | 142 | 18 | 39 | 16 | 0 | 4 | 35 | 13 | 45 | 1 | 1 | .340 | .472 | 4 | 0 |
| 18 | AZL Indians | R | .176 | 5 | 17 | 0 | 3 | 1 | 0 | 0 | 0 | 0 | 3 | 0 | 0 | .176 | .235 | 0 | 0 |
| | Lynchburg | A+ | .232 | 62 | 228 | 28 | 53 | 20 | 1 | 5 | 36 | 14 | 46 | 1 | 2 | .293 | .395 | 1 | 3 |
| 19 | Lynchburg | A+ | .262 | 100 | 347 | 39 | 91 | 21 | 2 | 7 | 61 | 30 | 52 | 1 | 2 | .325 | .395 | 6 | 1 |
| Ν | /linor League Tota | ls | .257 | 295 | 1048 | 127 | 269 | 71 | 5 | 24 | 170 | 93 | 204 | 3 | 5 | .324 | .403 | 14 | 4 |
| N | lajor League Tota | ıls | - | 0 | 0 | 0 | 0 | 0 | 0 | 0 | 0 | 0 | 0 | 0 | 0 | - | - | 0 | 0 |





KYLE DOWDY

BATS: R THROWS: R HT: 6-1 WGT: 195 BIRTHDATE: 2/3/93 (28); Escondido, CA RESIDES: Houston, TX ACQUIRED: Returned from Texas on 7/28/19 (Rule 5 selection)

RHI

2019 Season

Made the opening day roster for Texas after getting <u>claimed from New York (NL) at the end of spring</u> <u>training</u> (Rule 5 selection by New York from Cleveland on 12/13/18)... made Major League debut vs. Chicago (NL) on 3/28 (2.0IP, 4H, 3R, 3ER, 2BB, 1K)... allowed 1ER over next 3G (8.1IP) before allowing 13ER in 6G (8.2IP)... placed on the DL with a right elbow impingement on 6/1... rehabbed with the AZL Rangers (6/27-6/28), Nashville (6/29-7/7, 7/11-7/24) and Frisco (7/8-7/10), combining for a 5.65ERA over 10G (14.1IP, 15H, 12R, 9ER, 10BB, 12K)... <u>DFA'd on 7/25 and returned to Cleveland on 7/28</u>... assigned to Akron to finish out the regular season... after spending most of year as a reliever, transitioned to starter... totaled 13.0IP in final 2G (8H, 2R, 1ER, 2BB, 11K)... transferred to Columbus for the IL Playoffs... started game four of the IL Semis vs. Gwinnett on 9/7 (ND, 4.0IP, 4H, 2R, 2ER, 2BB, 3K) and the Triple-A National Championship vs. Sacramende on 9/17 (L, 0.1IP, 3H, 3R, 3ER, 1BB, 0K).

Career Notes

Transactions: Selected by Detroit in the 12th round (370th) of the 2015 draft... 2016- West Michigan (4/18-9/5), on the DL (8/11-8/18, undisclosed injury)... 2017- Lakeland (4/6-9/4)... 2018- Erie (4/5-5/15, 7/13-7/30), Toledo (5/16-7/12)... traded by Detroit with OF Leonys Martin to Cleveland for INF Willi Castro on 7/31/18... Akron (8/1-9/3)... selected by New York (NL) in the Rule 5 Draft from Cleveland on 12/13/18...
2019- claimed by Texas off waivers from New York (NL) on 3/26/19... Texas (3/28-7/24), on the DL (6/1-7/24, impinged right elbow), rehab with AZL Rangers (6/27-6/28), Nashville (6/29-7/7, 7/11-7/24), Frisco (7/8-7/19... returned to Cleveland from Texas on 7/28... Akron (7/30-9/2), Columbus (postseason).

Recognition: Midseason All-Star (2017- Florida State; 2016- Midwest)... Pitcher of the Week (2016- Midwest, 7/18-7/24).

Highlights: 2018- had 10K in 5.0IP vs. Trenton on 4/18, allowed a hit on 6/1 at Lehigh Valley (6.0IP, 0R, 0ER, 3BB, 5K), had 5.0IP of scoreless relief on 6/17 vs. Louisville (1H, 3BB, 4K)... 2017- had 11K in win vs. Clearwater on 8/10 (8.0IP, 7H, 1R, 1ER, 1BB)... 2016- started pro career with 0.83ERA in 8G (21.2IP, 2ER), recorded 11K on 6/16 at Lansing (7.0IP), tossed SHO on 7/24 vs. Burlington (9.0IP, 5H, 1BB, 3K).

Postseason: Columbus ('19), Akron ('18), West Michigan ('16).

Personal: Attended the University of Houston... Second-Team All-Conference in 2015.

| | | | | | | C | ARE | ER ST | ATIS | TICS | | | | | | | | | |
|------|--------------------|-------|-------|------|----|----|-----|-------|------|------|-------|-----|-----|-----|----|----|-----|-----|------|
| Year | Club | Class | W-L | ERA | G | GS | CG | SHO | S۷ | svo | IP | н | R | ER | HR | HB | BB | К | AVG |
| 16 | West Michigan | Α | 10-3 | 2.84 | 23 | 16 | 1 | 1 | 0 | 0 | 107.2 | 109 | 38 | 34 | 6 | 11 | 24 | 86 | .270 |
| 17 | Lakeland | A+ | 8-12 | 3.83 | 25 | 22 | 0 | 0 | 0 | 1 | 134.0 | 142 | 68 | 57 | 8 | 4 | 28 | 121 | .276 |
| 18 | Toledo | AAA | 5-4 | 4.47 | 11 | 9 | 0 | 0 | 0 | 0 | 54.1 | 61 | 27 | 27 | 2 | 3 | 21 | 44 | .290 |
| | Erie | AA | 3-4 | 5.09 | 13 | 5 | 0 | 0 | 2 | 2 | 40.2 | 43 | 23 | 23 | 6 | 1 | 11 | 48 | .276 |
| | Akron | AA | 1-4 | 6.52 | 6 | 6 | 0 | 0 | 0 | 0 | 29.0 | 30 | 21 | 21 | 4 | 0 | 18 | 28 | .273 |
| 19 | AZL Rangers | R | 0-0 | 0.00 | 1 | 1 | 0 | 0 | 0 | 0 | 1.0 | 1 | 0 | 0 | 0 | 0 | 0 | 0 | .333 |
| | Frisco | AA | 0-0 | 0.00 | 1 | 0 | 0 | 0 | 0 | 0 | 1.0 | 1 | 0 | 0 | 0 | 1 | 0 | 1 | .250 |
| | Nashville | AAA | 1-1 | 6.57 | 8 | 1 | 0 | 0 | 0 | 1 | 12.1 | 13 | 12 | 9 | 0 | 3 | 10 | 11 | .277 |
| | Texas | ML | 2-1 | 7.25 | 13 | 1 | 0 | 0 | 0 | 0 | 22.1 | 26 | 20 | 18 | 4 | 1 | 18 | 17 | .295 |
| | Akron | AA | 1-1 | 2.48 | 7 | 3 | 0 | 0 | 0 | 0 | 29.0 | 25 | 10 | 8 | 2 | 1 | 11 | 27 | .234 |
| Ν | /linor League Tota | als | 29-29 | 3.94 | 95 | 63 | 1 | 1 | 2 | 4 | 409.0 | 425 | 199 | 179 | 28 | 24 | 123 | 366 | .273 |
| N | /lajor League Tota | als | 2-1 | 7.25 | 13 | 1 | 0 | 0 | 0 | 0 | 22.1 | 26 | 20 | 18 | 4 | 1 | 18 | 17 | .295 |





ZACH DRAPER

BATS: RL THROWS: RL HT: FT-IN WGT: LBS BIRTHDATE: M/D/YY (AGE); City, ST RESIDES: City, ST ACQUIRED: Selected in the nth round (nth overall) of the 20xx draft

LHP

Last Season

Spent the season.

Career Notes

Transactions: <u>Selected by</u>... 20xx- Team (dates)... 20xx- Team (dates), on the DL (dates, injury)... 20xx-Team (dates)... 20xx- Team (dates).

Recognition: Midseason All-Star (20xx- League)... *Baseball America* (Cleveland: 20xx- nth, Best Tool; 20xx- nth; 20xx- nth).

Highlights: 2016- highlight... 2015- highlight... 2014- highlight.

Postseason: Team (League, 20xx).

Personal: Attended University.

| | | | | | C | ARE | ER ST | ATIS | TICS | | | | | | | | | |
|-------------------|-------|-----|-----|---|----|-----|-------|------|------|-----|---|---|----|----|----|----|---|-----|
| Year Club | Class | W-L | ERA | G | GS | CG | SHO | SV | SVO | IP | Н | R | ER | HR | HB | BB | К | AVG |
| | | | | | | | | | | | | | | | | | | |
| | | | | | | | | | | | | | | | | | | |
| | | | | | | | | | | | | | | | | | | |
| Minor League Tota | ls | | | _ | | _ | | _ | | | | _ | | | | | | |
| Major League Tota | | 0-0 | - | 0 | 0 | 0 | 0 | 0 | 0 | 0.0 | 0 | 0 | 0 | 0 | 0 | 0 | 0 | - |
| a f | | | | | | | | | | | | | | | | | | |





HEATH FILLMYERRHFBATS: RLTHROWS: RLHT: FT-INWGT: LBSBIRTHDATE: M/D/YY (AGE); City, STRESIDES: City, STACQUIRED: Selected in the nth round (nthoverall) of the 20xx draft

Last Season

Spent the season.

Career Notes

Transactions: <u>Selected by</u>... 20xx- Team (dates)... 20xx- Team (dates), on the DL (dates, injury)... 20xx-Team (dates)... 20xx- Team (dates).

Recognition: Midseason All-Star (20xx- League)... Baseball America (Cleveland: 20xx- nth, Best Tool; 20xx- nth; 20xx- nth).

Highlights: 2016- highlight... 2015- highlight... 2014- highlight.

Postseason: Team (League, 20xx).

Personal: Attended University.

| | | | | | C | ARE | ER ST | ATIS | TICS | | | | | | | | | |
|-------------------|-------|-----|-----|---|----|-----|-------|------|------|-----|---|---|----|----|----|----|---|-----|
| Year Club | Class | W-L | ERA | G | GS | CG | SHO | SV | SVO | IP | Н | R | ER | HR | HB | BB | К | AVG |
| | | | | | | | | | | | | | | | | | | |
| | | | | | | | | | | | | | | | | | | |
| | | | | | | | | | | | | | | | | | | |
| | | | | | | | | | | | | | | | | | | |
| Minor League Tota | als | | | | | | | | | | | | | | | | | |
| Major League Tot | als | 0-0 | - | 0 | 0 | 0 | 0 | 0 | 0 | 0.0 | 0 | 0 | 0 | 0 | 0 | 0 | 0 | - |
| | | | | | | | | | | | | | | | | | F | 44 |





JUSTIN GARZA

BATS: R THROWS: R HT: 5-11 WGT: 163 BIRTHDATE: 3/20/94 (27); Glendora, CA RESIDES: Ontario, CA ACQUIRED: Selected in the 8th round (244th overall) of the 2015 draft

RHP

2019 Season

Began the season in the rotation for Lynchburg... took a no-hitter to the 6th inning in season debut at Myrtle Beach on 4/4 (2BB, 4K, 78 pitches), was relieved and the no-hitter lost by the bullpen with no outs in the 6th... allowed 23ER over next 6GS (28.2IP) from 4/9-5/7... did not figure in the decision vs. Carolina on 5/14 (7.0IP, 3H, 0R, 0ER, 0BB, 5K)... posted a 5.68ERA over next 12GS (57.0IP, 68H, 43R, 36ER, 37BB, 51K) and was sent to the bullpen for the remainder of the season on 8/1... had a 2.95ERA in 9G of relief (21.1IP, 19H, 8R, 7ER, 3BB, 21K), including 1ER in 15.1IP of first 4G (had at least 3.0IP in first 4G; last 5G were all 2.0IP or fewer).

Career Notes

Transactions: <u>Selected by Cleveland in the 8th round (244th) of the 2015 draft</u>... **2016**- AZL Indians (7/30-8/29)... **2017**- Lake County (4/6-9/4), on the DL (5/30-6/10, injury)... **2018**- Lynchburg (4/5-9/3), on the DL (5/4-5/21, strained right elbow; 7/12-8/21, strained left oblique), rehab with Mahoning Valley (8/16-8/21)... **2019**- Lynchburg (4/4-9/2).

Recognition: Pitcher of the Week (2018- Carolina, 4/9-4/15 & 4/16-4/22).

Highlights: 2018- started season with 0.00ERA in 3GS (15.2IP, 4H, 1R, 4BB, 19K), took no-hitter into 6th at Potomac on 4/20 (5.2IP, 90 pitches; bullpen lost no-no with two out in the 6th), had a 2.04ERA (17.2IP, 4ER) over final 5GS (0BB, 18K)... **2017**- earned first career save on 4/20 at West Michigan (3.0IP, 2H, 1BB, 3K), had 15 relief appearances of at least 3.0IP (six of at least 4.0IP).

Postseason: Lynchburg ('18), Glendale (AFL, '18).

Personal: Attended Cal State Fullerton University... had reconstructive surgery on right elbow during junior season (2015).

| | | | | | | C | ARE | ER ST | ATIS | TICS | | | | | | | | | |
|------|--------------------|-------|-------|------|----|----|-----|-------|------|------|-------|-----|-----|-----|----|----|-----|-----|------|
| Year | Club | Class | W-L | ERA | G | GS | CG | SHO | SV | svo | IP | н | R | ER | HR | HB | BB | К | AVG |
| 16 | AZL Indians | R | 0-2 | 7.00 | 6 | 4 | 0 | 0 | 0 | 0 | 9.0 | 12 | 8 | 7 | 0 | 6 | 7 | 9 | .324 |
| 17 | Lake County | Α | 4-6 | 5.83 | 26 | 8 | 0 | 0 | 3 | 3 | 95.2 | 97 | 72 | 62 | 12 | 6 | 46 | 86 | .265 |
| 18 | Mahoning Valley | SS | 0-0 | 0.00 | 2 | 2 | 0 | 0 | 0 | 0 | 7.0 | 2 | 0 | 0 | 0 | 0 | 0 | 7 | .091 |
| | Lynchburg | A+ | 5-6 | 3.71 | 16 | 16 | 0 | 0 | 0 | 0 | 68.0 | 56 | 31 | 28 | 5 | 4 | 22 | 69 | .227 |
| 19 | Lynchburg | A+ | 6-9 | 4.99 | 29 | 20 | 0 | 0 | 1 | 2 | 119.0 | 126 | 74 | 66 | 13 | 10 | 56 | 109 | .275 |
| N | /linor League Tota | ls | 15-23 | 4.91 | 79 | 50 | 0 | 0 | 4 | 5 | 298.2 | 293 | 185 | 163 | 30 | 26 | 131 | 280 | .259 |
| N | /lajor League Tota | als | 0-0 | - | 0 | 0 | 0 | 0 | 0 | 0 | 0.0 | 0 | 0 | 0 | 0 | 0 | 0 | 0 | - |



ANDRES GIMENEZ THROWS: R

BATS: |

HT: 6-0 **WGT:** 190

BIRTHDATE: 9/4/98 (22); Barguisimeto, VZ

RESIDES: Miami, FL

ACQUIRED: Traded by New York (NL) with three others for INF Francisco Lindor and RHP Carlos Carrasco on 1/7/21



2020 Season

INF

Spent the abbreviated season with New York (NL)... made Major League debut as a defensive replacement on 7/24 vs. Atlanta... went 2x4 with a triple and an RBI on 7/29 vs. Boston... was 3x4 with a double and 3R on 8/9 vs. Miami... hit first MLB HR on 9/1 at Baltimore (2-run, off Tom Eshelman)... hit safely in seven straight from 9/4-9/11 (.370, 10x27, 1HR, 6RBI)... finished the season hitting .125 (2x16) over final 9G... placed on the DL with a tight right oblique on the penultimate day of the season.

Career Notes

Transactions: Signed by New York (NL) as a non-drafted free agent on 7/2/15... 2016- DSL Mets (6/4-

8/27)... 2017- Columbia (4/29-9/4), on the DL (8/30-9/4, injury)... 2018- St. Lucie (4/5-7/22), Binghamton (7/23-9/3)... 2019- Binghamton (4/4-9/2), on the DL (6/3-6/14, injury)... 2020- New York (7/24-9/27), on the DL (9/26-9/27, tight right oblique)... 2021- traded by New York (NL) with INF Amed Rosario, RHP Josh Wolf and OF Isaiah Greene to Cleveland for INF Francisco Lindor and RHP Carlos Carrasco on 1/7/21.

| <u>Sing</u> | le G | ame Ca | reer Highs |
|-------------|------|--------|----------------|
| Stat | # | Times | Last Time |
| R | 3 | 5 | 8/9/20* |
| н | 4 | 1 | 6/6/16 |
| 2B | 2 | 6 | 8/18/19 |
| HR | 2 | 1 | 6/4/18 |
| RBI | 5 | 1 | 6/4/16 |
| SB^ | 3 | 3 | 5/24/18 |
| Hit Streak | 10 | 1 | 5/15-5/26/18 |
| OB Streak | 55 | 1 | 7/5/16-5/24/17 |

Recognition: Postseason All-Star (2018- Florida State; 2016- Dominican Summer)... Midseason All-Star (2019- Arizona Fall; 2018-Arizona Fall, All-Star Futures)... Baseball America (New York-NL:

2021- 3rd, Best Defensive Infieder; 2020- 5th, Best Defensive

*- in MLB ^-12 multi-SB games

Infielder; 2019- 1st, Best Hitter for Average, Best Infield Arm; 2018- 1st, Best Hitter for Average; 2017-17th).

Highlights: 2019- hit .358 (24x67) over the final 17G of the season... 2018- had a 10G hit streak from 5/15-5/26 (.441, 15x34), homered twice (4RBI) on 6/4 at Tampa, batted .400 (22x55) over 14G before promotion to Binghamton, hit .338 (27x80) over 22G from 8/2-8/27... 2017- reached base in first 17G to extend on base streak to 55G (started 7/5/16, .442OBP)... 2016- had 5RBI (grand slam) in first pro game (6/4 at DSL Rays), went 4x6 with a triple in second pro game (6/6 vs. DSL Rays), reached base in 59 of 61 starts.

Postseason: Scottsdale (AFL, '18-19).

| | | | | | | - | | | | | | | | | | | | | |
|------|-------------------|-------|------|-----|------|-----|-------|------|--------------|----|-----|-----|-----|----|----|------|------|----|-----|
| | | | | | | C. | AREER | STAT | FISTI | CS | | | | | | | | | |
| Year | Club | Class | AVG | G | AB | R | н | 2B | 3B | HR | RBI | BB | К | SB | CS | OBP | SLG | SF | SAC |
| 16 | DSL Mets | R | .350 | 62 | 214 | 52 | 75 | 20 | 4 | 3 | 38 | 46 | 22 | 13 | 8 | .469 | .523 | 7 | 0 |
| 17 | Columbia | А | .265 | 92 | 347 | 50 | 92 | 9 | 4 | 4 | 31 | 28 | 61 | 14 | 8 | .346 | .349 | 2 | 6 |
| 18 | St. Lucie | A+ | .282 | 85 | 308 | 43 | 87 | 20 | 4 | 6 | 30 | 22 | 70 | 28 | 11 | .348 | .432 | 4 | 6 |
| | Binghamton | AA | .277 | 37 | 137 | 19 | 38 | 9 | 1 | 0 | 16 | 9 | 22 | 10 | 3 | .344 | .358 | 0 | 2 |
| 19 | Binghamton | AA | .250 | 117 | 432 | 54 | 108 | 22 | 5 | 9 | 37 | 24 | 102 | 28 | 16 | .309 | .387 | 3 | 6 |
| 20 | New York (NL) | ML | .263 | 49 | 118 | 22 | 31 | 3 | 2 | 3 | 12 | 7 | 28 | 8 | 1 | .333 | .398 | 1 | 0 |
| Ν | Vinor League Tota | als | .278 | 393 | 1438 | 218 | 400 | 80 | 18 | 22 | 152 | 129 | 277 | 93 | 46 | .356 | .405 | 16 | 20 |
| N | Aajor League Tot | als | .263 | 49 | 118 | 22 | 31 | 3 | 2 | 3 | 12 | 7 | 28 | 8 | 1 | .333 | .398 | 1 | 0 |





ANTHONY GOSE

BATS: L THROWS: L HT: 6-0 WGT: 200 BIRTHDATE: 8/10/90 (30); Bellflower, CA RESIDES: Florence, AL ACQUIRED: Signed as a minor league free agent on 3/17/19

LHP

2019 Season

Started the season in extended spring training, joing Lynchburg on 4/27... allowed an ER in season debut vs. Wilmington on 4/27 (2.0IP)... posted a 0.00ERA over next 9G with Lynchburg (9.0IP, 1H, 1R, 8BB, 11K) and was transferred to Akron for the rest of the season on 6/1... struggled in first 10G with Akron (6/1-7/2), posting a 2.88WHIP (8.2IP, 10H, 15BB)... had a 0.86WHIP in 12G thereafter (9.1IP, 3H, 5BB)... combined between Lynchburg and Akron, did not allow a HR all season (135TBF).

Career Notes


Transactions: Selected by Philadelphia in the 2nd round (51st) of the 2008 draft... 2010- traded by Philadelphia with LHP J.A. Happ and INF Jonathan Villar to Houston for RHP Roy Oswalt on 7/29/10... traded by Houston to Toronto for C Brett Wallace on 7/29/10... 2012- Toronto (7/17-8/24, 9/4-10/3)...
2013- Toronto (5/20-6/5, 8/16-9/2/9)... 2014- Toronto (4/17, 5/1-5/3, 5/15-6/17, 6/23-7/3, 7/12-8/14, 9/2-9/28)... traded by Toronto to Detroit for INF Devon Travis on 11/13/14... 2015- Detroit (4/6-10/4)... 2016- Detroit (4/5-5/15)... 2017- Lakeland (5/22-7/2)... signed by Texas as a minor league free agent on 12/4/17... selected by Houston from Texas in the Rule 5 draft on 12/14/17... 2018- returned by Houston to Texas on 3/9/18... Down East (5/15-6/7), Frisco (6/8-9/3)... 2019- signed by Cleveland as a minor league free agent on 3/17/19... Lynchburg (4/27-5/31), Akron (6/1-9/2).

Recognition: Postseason All-Star (2011- Eastern; 2010- Florida; 2009- South Atlantic)... Midseason All-Star (2012- Futures; 2011- Arizona Fall)... *Baseball America* (Toronto: 2012- 2nd, Fastest Baserunner, Best Defensive Outfielder; 2011- 4th, Fastest Baserunner, Best Defensive Outfielder, Best Outfield Arm; Philadelphia: 2010- 6th, Best Defensive Outfielder; 2009- 15th, Best Defensive Outfielder).

Highlights: 2018- recorded first career save on 7/5 at Springfield... 2017- debut on the mound on 5/22 vs. Palm Beach (1.1IP, 1H, 1R, 1ER, 1BB, 1K)... 2015- went 4x5 vs. Minnesota on 5/14... 2014- had 4SB on 8/21 vs. Scranton/WB, had HR and 6RBI on 8/28 at Scranton/WB... 2013- hit grand slam on 9/10 vs. Los Angeles (AL), ranked 2nd in International League with 15 OF assists... 2012- homered and had 5RBI on 9/8 at Boston... 2011- led Eastern League with 70SB (2nd in MiLB)... 2009- led MiLB with 76SB.

| | | | | | | С | AREE | r st/ | ATIST | ICS | | | | | | | | | |
|------|--------------------|-------|------|------|------|-----|------|-------|-------|-----|------|-----|-----|----|----|------|------|----|------|
| Year | Club | Class | AVG | G | AB | R | Н | 28 | 38 | HR | RBI | BB | К | SB | CS | OBP | SLG | SF | SAC |
| 12 | Toronto | ML | .223 | 56 | 166 | 25 | 37 | 7 | 3 | 1 | 11 | 17 | 59 | 15 | 3 | .303 | .319 | 0 | 4 |
| 13 | Toronto | ML | .259 | 52 | 147 | 15 | 38 | 6 | 5 | 2 | 12 | 5 | 37 | 4 | 3 | .283 | .408 | 0 | 1 |
| 14 | Toronto | ML | .226 | 94 | 239 | 31 | 54 | 8 | 1 | 2 | 13 | 25 | 74 | 15 | 5 | .311 | .293 | 1 | 4 |
| 15 | Detroit | ML | .254 | 140 | 485 | 73 | 123 | 24 | 8 | 5 | 26 | 45 | 145 | 23 | 11 | .321 | .367 | 0 | 2 |
| 16 | Detroit | ML | .209 | 30 | 91 | 11 | 19 | 2 | 2 | 2 | 7 | 9 | 38 | 0 | 1 | .287 | .341 | 0 | 0 |
| N | Aajor League Tota | als | .240 | 372 | 1128 | 155 | 271 | 47 | 19 | 12 | 69 | 101 | 353 | 57 | 23 | .309 | .348 | 1 | 11 |
| | | | | | | С | AREE | r st/ | ATIST | ICS | | | | | | | | | |
| Year | Club | Class | W-L | ERA | G | GS | CG S | но | SV : | svo | IP | Н | R | ER | HR | HB | BB | К | AVG |
| 17 | Lakeland | A+ | 0-2 | 7.59 |) 11 | 0 | 0 | 0 | 0 | 0 | 10.2 | 7 | 9 | 9 | 0 | 1 | 6 | 14 | .189 |
| 18 | Down East | A+ | 1-0 | 1.35 | 57 | 0 | 0 | 0 | 0 | 0 | 6.2 | 6 | 1 | 1 | 0 | 0 | 2 | 6 | .250 |
| | Frisco | AA | 1-0 | 6.52 | 2 21 | 0 | 0 | 0 | 1 | 2 | 19.1 | 17 | 15 | 14 | 5 | 2 | 23 | 18 | .243 |
| 19 | Lynchburg | A+ | 1-1 | 0.82 | 2 10 | 0 | 0 | 0 | 3 | 3 | 11.0 | 3 | 2 | 1 | 0 | 1 | 9 | 13 | .100 |
| | Akron | AA | 0-3 | 3.50 |) 22 | 0 | 0 | 0 | 1 | 2 | 18.0 | 13 | 15 | 7 | 0 | 5 | 20 | 22 | .194 |
| Ν | /linor League Tota | als | 3-6 | 4.39 | 71 | 0 | 0 | 0 | 5 | 7 | 65.2 | 46 | 42 | 32 | 5 | 9 | 60 | 73 | .202 |
| N | Aajor League Tota | als | 0-0 | - | 0 | 0 | 0 | 0 | 0 | 0 | 0.0 | 0 | 0 | 0 | 0 | 0 | 0 | 0 | - |





SAM HENTGES

BATS: L THROWS: L HT: 6-6 WGT: 245 BIRTHDATE: 7/18/96 (24); Maplewood, MN RESIDES: Shoreview, MN ACQUIRED: Selected in the 4th round (128th overall) of the 2014 draft

LH

2019 Season

Spent the entire season with Akron (first full season without a DL stint)... got off to a rough start, posting an 8.02ERA through 5GS (21.1IP, 35H, 26R, 19ER, 13BB, 22)... followed up with three straight quality starts from 5/3-5/15 (19.0IP, 14H, 7R, 2ER, 8BB, 20K)... from 5/26-7/3, allowed 23ER in 42.1IP over 8GS, but did not have more than 3BB in any start (walk rate of 7%; 12% in previous 9GS)... struggled in first 3GS out of the All-Star Break (13.0IP, 15H, 13R, 13ER, 11BB, 14K)... following 2HR game on 7/24 at Trenton, did not allow a homer over the rest of the season (133TBF)... had back to back 1ER starts on 7/31 vs. New Hampshire (5.0IP) and 8/7 at New Hampshire (6.0IP), followed by back to back starts with at least 5ER (8.1IP, 11ER)... allowed 1ER over final 2GS of the season (10.2IP, 9H, 6BB, 9K).

Career Notes

Transactions: <u>Selected by Cleveland in the 4th round (128th) of the 2014 draft</u>... **2014**- AZL Indians (7/17-8/26)... **2015**- AZL Indians (6/21-8/27), Mahoning Valley (8/28-9/7)... **2016**- Lake County (4/7-9/5), on the DL (6/23-9/5, left elbow surgery on 7/5)... **2017**- Lake County (4/6-8/8), on the DL (4/6-8/8, recovering from left elbow surgery), rehab with AZL Indians (7/8-8/8), Mahoning Valley (8/9-9/4)... **2018**- Lynchburg (4/5-9/3), on the DL (8/16-9/3, strained left shoulder)... **2019**- Akron (4/4-9/2).

Recognition: Midseason All-Star (2018- Carolina)... *Baseball America* (Cleveland: 2021- 22nd; 2020-17th; 2019- 6th; 2018- 18th).

Highlights: 2018- had 0.65ERA through first 3GS (16.0IP, 12H, 3R, 1ER, 3BB, 19K), had 10K game on 4/17 vs. Frederick (6.0IP), notched 8.0IP in win at Frederick on 6/30 (7H, 1R, 1ER, 0BB, 3K)... 2017- allowed 2H in 41AB over final 3GS of the season... 2015- had four straight starts with 1ER or fewer from 7/20-8/9 (21.0IP, 3ER)... 2014- turned in five straight scoreless performances to end first pro season (9.0IP, 1H, 3BB, 6K).

Postseason: Mahoning Valley ('17).

Personal: Graduated from Mounds View High School in Arden Hills, MN... selected as Minnesota's Gatorade High School Player of the Year in 2014.

| | | | | | | C | ARE | ER ST | ATIS | TICS | | | | | | | | | |
|------|-------------------|-------|-------|-------|----|----|-----|-------|------|------|-------|-----|-----|-----|----|----|-----|-----|------|
| Year | Club | Class | W-L | ERA | G | GS | CG | SHO | sv | svo | IP | н | R | ER | HR | HB | BB | К | AVG |
| 14 | AZL Indians | R | 1-0 | 0.69 | 8 | 0 | 0 | 0 | 0 | 0 | 13.0 | 4 | 3 | 1 | 0 | 0 | 5 | 10 | .095 |
| 15 | AZL Indians | R | 3-3 | 3.10 | 11 | 9 | 0 | 0 | 0 | 0 | 49.1 | 49 | 28 | 17 | 4 | 1 | 19 | 59 | .254 |
| | Mahoning Valley | SS | 0-2 | 14.21 | 2 | 2 | 0 | 0 | 0 | 0 | 6.1 | 13 | 11 | 10 | 0 | 0 | 8 | 2 | .433 |
| 16 | Lake County | А | 2-4 | 6.12 | 14 | 14 | 0 | 0 | 0 | 0 | 60.1 | 71 | 49 | 41 | 8 | 6 | 29 | 73 | .296 |
| 17 | AZL Indians | R | 0-3 | 4.85 | 6 | 6 | 0 | 0 | 0 | 0 | 13.0 | 16 | 9 | 7 | 2 | 0 | 3 | 18 | .296 |
| | Mahoning Valley | SS | 0-1 | 2.04 | 5 | 5 | 0 | 0 | 0 | 0 | 17.2 | 5 | 7 | 4 | 1 | 0 | 12 | 23 | .088 |
| 18 | Lynchburg | A+ | 6-6 | 3.27 | 23 | 23 | 0 | 0 | 0 | 0 | 118.1 | 114 | 51 | 43 | 4 | 5 | 53 | 122 | .260 |
| 19 | Akron | AA | 2-13 | 5.11 | 26 | 26 | 0 | 0 | 0 | 0 | 128.2 | 148 | 89 | 73 | 11 | 1 | 64 | 126 | .288 |
| ſ | Vinor League Tota | ls | 14-32 | 4.34 | 95 | 85 | 0 | 0 | 0 | 0 | 406.2 | 420 | 247 | 196 | 30 | 13 | 193 | 433 | .268 |
| r | Major League Tota | als | 0-0 | - | 0 | 0 | 0 | 0 | 0 | 0 | 0.0 | 0 | 0 | 0 | 0 | 0 | 0 | 0 | - |





KEVIN HERGET

BATS: R THROWS: R HT: 5-10 WGT: 185 BIRTHDATE: 4/3/91 (30); Teaneck, NJ RESIDES: Teaneck, NJ ACQUIRED: Signed as a minor league free agent on 5/25/21

RHP

2019 Season

Spent the entire season on the DL for Memphis (), with a brief rehab stint with the GCL Cardinals (24 pitches over 2G).

Career Notes

Transactions: <u>Selected by St. Louis in the 39th round (1,175th) of the 2013 draft</u>... **2013**- State College (6/17-9/4)... **2014**- Peoria (4/3-8/15), Palm Beach (8/16-8/31)... **2015**- Palm Beach (4/9-6/13, 6/26-9/7), Springfield (6/14-6/25)... **2016**- Palm Beach (4/7-5/13), Springfield (5/14-6/23, 6/27-9/5), Memphis (6/24-6/26)... **2017**- Springfield (4/6-4/18, 5/2-6/2), Memphis (4/19-5/1, 6/3-9/4)... **2018**- Memphis (4/5-9/3)... **2019**- Memphis (4/4-9/2), on the DL (4/4-9/2, injury), rehab with GCL Cardinals (6/27-6/30)... **2021**- signed by Cleveland as a minor league free agent on 5/25/21.

Highlights: 2018- had 10K in ND vs. Reno on 6/8 (7.0IP, 5H, 0R, 1BB), notched CG in loss vs. Iowa on 7/19 (7.0IP, 11K), started and won the Triple-A National Championship at Huntington Park vs. Durham (5.1IP, 5H, 2R, 2ER, 0BB, 4K)... 2017- posted a 0.68ERA over 10G from 5/5-6/10 (13.1IP, 1ER), recorded 15K in 8.0IP (4H, 0R, 1BB) vs. El Paso in the PCL Playoffs on 9/14 (W, 2-0 in 11)... 2016- did not allow a hit over 6G from 4/12-4/26 (12.1IP, 1BB, 15K), had a 1.48ERA over final 24G of the season (24.1IP, 4ER)... 2015- posted a 0.00ERA (12.1IP, 8H, 1R, 1BB, 16) over first 5G of season (4/9-4/23), had 5.0IP with 0H in win at Lakeland on 4/16 (0BB, 6K), did not allow a run over 8G from 7/3-8/4 (11.2IP, 9H, 3BB, 14K)... 2014- turned in a 0.64ERA (28.1IP, 2ER) over 15G from 7/4-8/22... 2013- allowed 1ER over 20.2IP from 7/26-8/19, had a pair of scoreless appearances in the New York-Penn League Playoffs (6.0IP, 4H, 1BB, 9K).

Postseason: Memphis ('17-18), Springfield ('16), Palm Beach ('15), State College ('13), Cibao (DWL, '18), Carolina, (PWL, '16), Mayaguez (PWL, '16).

Personal: Attended Kean University (New Jersey).

| | CAREER STATISTICS | | | | | | | | | | | | | | | | | | |
|------|-------------------|-------|-------|-------|-----|----|-----|-------|------|------|-------|-----|-----|-----|----|----|-----|-----|------|
| | | | | | | C | ARE | ER ST | ATIS | TICS | | | | | | | | | |
| Year | Club | Class | W-L | ERA | G | GS | CG | SHO | sv | SVO | IP | H | R | ER | HR | HB | BB | K | AVG |
| 13 | State College | SS | 7-0 | 2.89 | 14 | 8 | 0 | 0 | 0 | 0 | 53.0 | 63 | 20 | 17 | 2 | 5 | 8 | 36 | .306 |
| 14 | Peoria | А | 6-3 | 2.81 | 35 | 1 | 0 | 0 | 2 | 4 | 67.1 | 59 | 29 | 21 | 6 | 1 | 27 | 85 | .234 |
| | Palm Beach | A+ | 2-0 | 2.00 | 7 | 0 | 0 | 0 | 2 | 4 | 9.0 | 8 | 3 | 2 | 0 | 0 | 2 | 9 | .235 |
| 15 | Palm Beach | A+ | 5-1 | 1.75 | 38 | 0 | 0 | 0 | 7 | 9 | 67.0 | 54 | 17 | 13 | 0 | 1 | 16 | 71 | .222 |
| | Springfield | AA | 0-1 | 10.13 | 4 | 0 | 0 | 0 | 0 | 1 | 8.0 | 14 | 9 | 9 | 2 | 0 | 2 | 3 | .378 |
| 16 | Palm Beach | A+ | 0-0 | 0.00 | 12 | 0 | 0 | 0 | 6 | 6 | 23.0 | 5 | 0 | 0 | 0 | 1 | 1 | 21 | .070 |
| | Springfield | AA | 5-0 | 3.32 | 36 | 0 | 0 | 0 | 10 | 11 | 38.0 | 42 | 23 | 14 | 1 | 2 | 11 | 39 | .275 |
| | Memphis | AAA | 0-0 | 0.00 | 1 | 0 | 0 | 0 | 0 | 0 | 1.1 | 2 | 0 | 0 | 0 | 0 | 1 | 1 | .400 |
| 17 | Springfield | AA | 1-2 | 1.86 | 13 | 0 | 0 | 0 | 5 | 5 | 19.1 | 17 | 4 | 4 | 1 | 1 | 3 | 21 | .258 |
| | Memphis | AAA | 4-2 | 4.62 | 22 | 9 | 0 | 0 | 0 | 0 | 62.1 | 68 | 35 | 32 | 7 | 3 | 21 | 60 | .280 |
| 18 | Memphis | AAA | 9-11 | 4.61 | 28 | 22 | 1 | 0 | 0 | 1 | 138.2 | 153 | 76 | 71 | 21 | 1 | 34 | 121 | .284 |
| 19 | GCL Cardinals | R | 0-0 | 6.00 | 2 | 1 | 0 | 0 | 0 | 0 | 3.0 | 3 | 2 | 2 | 1 | 0 | 0 | 4 | .250 |
| N | Vinor League Tota | als | 39-20 | 3.40 | 212 | 41 | 1 | 0 | 32 | 41 | 490.0 | 488 | 218 | 185 | 41 | 15 | 126 | 471 | .262 |
| N | Aajor League Tota | als | 0-0 | - | 0 | 0 | 0 | 0 | 0 | 0 | 0.0 | 0 | 0 | 0 | 0 | 0 | 0 | 0 | - |





CAMERON HILL

BATS: RTHROWS: RHT: 6-1WGT: 185BIRTHDATE: 5/24/94 (25); Oklahoma City, OKRESIDES: El Reno, OKACQUIRED: Selected in the 17th round(518th overall) of the 2014 draft

RHI

Last Season

Started the year in extended spring, recovering from right elbow surgery (7/20/18)... joined Lake County on 6/7... pitched in 3G before short transfer to Mahoning Valley (6/17-6/21, 2G)... recorded more than 1.0IP in each of 2G after return to Lake County, then went to Columbus for the rest of the season on 7/1... did not allow a run through first 8G with Columbus (9.2IP, 2H, 5BB, 12K), stretching scoreless streak across all levels to 18.2IP (6H, 6BB, 24K)... surrendered runs in back to back games on 7/27 vs. Gwinnett (2-run HR) and 7/30 at Indianapolis (solo HR)... bounced back with 6.0IP, 0ER from 8/1-8/8... from 8/9 through the end of the season, had a 12.86ERA (7.0IP, 13H, 10R, 10ER, 7BB, 10K)... pitched in 3G of the IL Playoffs (3.2IP, 2H, 3R, 3ER, 3BB, 4K).

Career Notes

Transactions: <u>Selected by Cleveland in the 17th round (518th) of the 2014 draft</u>... **2014**- Mahoning Valley (6/17-9/1)... **2015**- Lake County (4/9-9/7)... **2016**- Lynchburg (4/7-7/3, 7/5-8/1), Columbus (7/4), Akron (8/2-9/5)... **2017**- Akron (4/6-8/30), Columbus (8/31-9/4)... **2018**- Columbus (4/6-9/3), on the DL (4/6-5/14, strained right elbow; 6/28-9/3, strained right shoulder and right elbow surgery)... **2019**- Lake County (6/7-6/16, 6/22-6/30), Mahoning Valley (6/17-6/21), Columbus (7/1-9/2).

Recognition: Midseason All-Star (2017- Eastern).

Highlights: 2017- stretched streak of 2ER or fewer to 113 straight games until 3ER game on 7/8 vs. Altoona... **2016**- made scoreless Triple-A debut on 7/4 vs. Toledo (2.2IP, 2H, 1BB, 2K), made scoreless Double-A debut on 8/4 at New Hampshire (3.0IP, 1BB, 1K), had a pair of scoreless appearances in the Eastern League Playoffs (3.1IP, 2H, 1BB, 5K)... **2015**- had a 0.84ERA through first 15 games (21.1IP, 8H, 3R, 2ER, 5BB, 23K), earned first career save on 5/20 vs. Fort Wayne (1.0IP), did not allow a run from 6/10-7/5 (10.0IP, 7H, 4BB, 12K), allowed 2ER or fewer in all 42 appearances (two games with 2ER, 34 with 0ER)... **2014**- did not allow a run over 17.0IP from 6/23-7/10 (6H, 4BB, 8K), posted a 1.13ERA (24.0IP, 15H, 3R, 3ER, 4BB, 17K) over final five games of the season (16.0IP with 0ER from 8/6-8/26).

Postseason: Columbus ('19), Akron ('16).

Personal: Attended Redlands Community College in El Reno, OK... only fourth player drafted from Redlands CC and first since 1990 (has not produced any Major Leaguers).

| | | | | | | C | ARE | ER ST | ATIS | TICS | | | | | | | | | |
|------|--------------------|-------|-------|------|-----|----|-----|-------|------|------|-------|-----|----|----|----|----|----|-----|------|
| Year | Club | Class | W-L | ERA | G | GS | CG | SHO | sv | SVO | IP | Н | R | ER | HR | HB | BB | К | AVG |
| 14 | Mahoning Valley | SS | 1-2 | 1.76 | 14 | 12 | 0 | 0 | 0 | 0 | 56.1 | 39 | 11 | 11 | 1 | 3 | 20 | 33 | .202 |
| 15 | Lake County | А | 5-4 | 1.53 | 42 | 0 | 0 | 0 | 10 | 12 | 59.0 | 36 | 14 | 10 | 1 | 3 | 20 | 70 | .173 |
| 16 | Columbus | AAA | 0-0 | 0.00 | 1 | 0 | 0 | 0 | 0 | 0 | 2.2 | 2 | 0 | 0 | 0 | 0 | 1 | 2 | .222 |
| | Lynchburg | A+ | 6-1 | 2.41 | 31 | 0 | 0 | 0 | 3 | 5 | 56.0 | 51 | 17 | 15 | 3 | 0 | 14 | 57 | .245 |
| | Akron | AA | 0-0 | 2.51 | 10 | 0 | 0 | 0 | 3 | 3 | 14.1 | 11 | 4 | 4 | 2 | 0 | 1 | 10 | .204 |
| 17 | Akron | AA | 4-4 | 3.18 | 41 | 0 | 0 | 0 | 13 | 15 | 62.1 | 55 | 26 | 22 | 7 | 1 | 16 | 50 | .235 |
| | Columbus | AAA | 0-0 | 0.00 | 2 | 0 | 0 | 0 | 0 | 0 | 2.0 | 2 | 0 | 0 | 0 | 0 | 1 | 0 | .250 |
| 18 | Columbus | AAA | 0-0 | 6.59 | 16 | 0 | 0 | 0 | 3 | 6 | 13.2 | 15 | 11 | 10 | 5 | 0 | 8 | 13 | .278 |
| 19 | Mahoning Valley | SS | 0-0 | 0.00 | 2 | 0 | 0 | 0 | 0 | 0 | 2.0 | 1 | 0 | 0 | 0 | 0 | 0 | 4 | .143 |
| | Lake County | А | 0-0 | 0.00 | 5 | 0 | 0 | 0 | 0 | 0 | 6.0 | 3 | 0 | 0 | 0 | 0 | 1 | 8 | .136 |
| | Columbus | AAA | 4-2 | 4.74 | 21 | 0 | 0 | 0 | 1 | 2 | 24.2 | 23 | 13 | 13 | 5 | 1 | 12 | 36 | .250 |
| N | Vinor League Tota | ls | 20-13 | 2.56 | 185 | 12 | 0 | 0 | 33 | 43 | 299.0 | 238 | 96 | 85 | 24 | 8 | 94 | 283 | .219 |
| N | /lajor League Tota | ls | 0-0 | - | 0 | 0 | 0 | 0 | 0 | 0 | 0.0 | 0 | 0 | 0 | 0 | 0 | 0 | 0 | - |



DANIEL JOHNSON THROWS: L

BATS: |

WGT: 185 **HT:** 5-10

BIRTHDATE: 7/11/95 (25); Vallejo, CA

RESIDES: Vallejo, CA

ACQUIRED: Traded by Washington with RHP Jefry Rodriguez and INF Andruw Monasterio for C Yan Gomes on 11/30/18



OF

2019-20 Seasons

Began the season with Akron... was a single short of the cycle on 4/5 vs. Altoona.. had back to back 4RBI games on 4/13 at Altoona (HR) and 4/15 at Trenton... had 11G hit streak from 5/7-5/18 (.356, 16x45), including 6HR over 7G from 5/9-5/16 (2HR on 5/10 at Reading)... led EL with 10HR at time of transfer to Columbus on 5/25... was 3x5 with a double and pair of triples on 6/1 at Durham... had a 33G on base streak from 6/13-7/23 (.383OBP) that included a 10G hit streak (6/28-7/12) and a 4-hit game on 7/15 at Scranton/WB... doubled and homered with 5RBI on 8/22 vs. Louisville... was 6x29 with a HR and 4RBI in the IL Playoffs... [2020] ... recalled to Cleveland on 7/24... made Major League debut on 7/25 vs. Kansas City (0x3, BB, K)... recorded only hit on 7/28 vs. Chicago (AL)... optioned 8/6.

Career Notes

Transactions: Selected by Washington in the 5th round (154th) of the 2016 draft ... 2016- Auburn (6/17-9/5) ... 2017- Hagerstown (4/6-7/23), Potomac (7/24-9/4)... 2018- Harrisburg (4/5-9/3), on the DL (6/6-7/23, fractured right wrist), rehab with GCL Nationals (7/15-7/23)... traded by Washington with RHP Jefry Rodriguez and PTBNL (INF Andruw Monasterio, 12/17/18) to Cleveland for C Yan Gomes on 11/30/18 ... 2019 - Akron (4/4-5/24), Columbus (5/25-9/2)... 2020- Cleveland (7/24-8/6).

| Sing | le G | ame Cai | eer Highs |
|------------|------|---------|--------------|
| Stat | # | Times | Last Time |
| R | 4 | 1 | 5/29/19 |
| н | 4 | 3 | 7/15/19 |
| 2B | 3 | 1 | 8/23/17 |
| 3B | 2 | 1 | 6/1/19 |
| HR | 2 | 3 | 5/10/19 |
| RBI | 5 | 2 | 8/22/19 |
| SB* | 3 | 2 | 4/14/18 |
| Hit Streak | 13 | 1 | 6/23-7/9/17 |
| OB Streak | 33 | 1 | 6/13-7/23/19 |

*- 8 multi-SB games

Recognition: Postseason All-Star (2017- South Atlantic, OF) ... Midseason All-Star (2019- Futures; 2017- South Atlantic)... Batter

of the Week (2017- South Atlantic, 6/19-6/25)... Baseball America (Cleveland: 2021- 28th; 2020- 23rd; 2019- 14th; Washington: 2018- 8th, Best Power Hitter, Best Outfield Arm).

Highlights: 2018- had 26G on base streak from 5/7-7/16 (.425OBP)... 2017- homered twice and had 5RBI on 4/8 vs. Asheville, homered in three straight from 5/12-5/14 (5RBI total), had 13G hit streak from 6/23-7/9 (.444/.455/.704, 3HR, 14RBI, 54AB), hit 2HR and had 3RBI on 6/25 vs. Greensboro, went 4x5 with a double and 2RBI vs. Winston-Salem on 8/19, had three doubles on 8/23 at Salem... 2016had 3SB on 8/30 at Brooklyn, hit first career HR on second to last AB of the season (9/5 at Batavia).

Postseason: Columbus ('19), Escogido (DWL, '19), Salt River (AFL, '18), Mesa (AFL, '17).

Personal: Attended New Mexico State University and was the Western Athletic Conference Player of the Year in 2016... attended Northeast Oklahoma A&M Junior College before transferring.

| | | | | | | | | | | | 0 | | | | 0 | | | |
|------------------|--|---|---|---|--|--|--|---|--|---|---|---|---|---|--|---|---|--|
| | | | | | C | AREEF | STAT | IISTI | CS | | | | | | | | | |
| r Club | Class | AVG | G | AB | R | Н | 2B | 3B | HR | RBI | BB | К | SB | CS | OBP | SLG | SF | SAC |
| Auburn | SS | .265 | 62 | 245 | 25 | 65 | 9 | 4 | 1 | 14 | 7 | 42 | 13 | 3 | .312 | .347 | 1 | 0 |
| Hagerstown | А | .300 | 88 | 327 | 61 | 98 | 16 | 4 | 17 | 52 | 22 | 70 | 12 | 9 | .361 | .529 | 3 | 1 |
| Potomac | A+ | .294 | 42 | 170 | 22 | 50 | 13 | 0 | 5 | 20 | 13 | 30 | 10 | 2 | .346 | .459 | 1 | 0 |
| GCL Nationals | R | .300 | 7 | 20 | 3 | 6 | 0 | 0 | 1 | 4 | 2 | 2 | 1 | 0 | .417 | .450 | 0 | 0 |
| Harrisburg | AA | .267 | 89 | 356 | 48 | 95 | 19 | 7 | 6 | 31 | 23 | 90 | 21 | 4 | .321 | .410 | 3 | 2 |
| Akron | AA | .253 | 39 | 146 | 25 | 37 | 7 | 2 | 10 | 33 | 16 | 39 | 6 | 3 | .337 | .534 | 1 | 1 |
| Columbus | AAA | .306 | 84 | 337 | 51 | 103 | 27 | 5 | 9 | 44 | 34 | 79 | 6 | 7 | .371 | .496 | 5 | 0 |
| Cleveland | ML | .083 | 5 | 12 | 0 | 1 | 0 | 0 | 0 | 0 | 1 | 5 | 0 | 0 | .154 | .083 | 0 | 0 |
| Minor League Tot | als | .284 | 411 | 1601 | 235 | 454 | 91 | 22 | 49 | 198 | 117 | 352 | 69 | 28 | .344 | .460 | 14 | 4 |
| Major League Tot | als | .083 | 5 | 12 | 0 | 1 | 0 | 0 | 0 | 0 | 1 | 5 | 0 | 0 | .154 | .083 | 0 | 0 |
| | Hagerstown Potomac GCL Nationals Harrisburg Akron <i>Columbus</i> Cleveland Vinor League Tot | Auburn SS Hagerstown A Potomac A+ GCL Nationals R Harrisburg AA Akron AA Columbus AAA | Auburn SS .265 Hagerstown A .300 Potomac A+ .294 GCL Nationals R .300 Harrisburg AA .267 Akron AA .253 Columbus AAA .306 Cleveland ML .083 Winor League Totals .284 | Auburn SS .265 62 Hagerstown A .300 88 Potomac A+ .294 42 GCL Nationals R .300 7 Harrisburg AA .267 89 Akron AA .253 39 Columbus AAA .306 84 Cleveland ML .083 5 Winor League Totals .284 411 | Auburn SS .265 62 245 Hagerstown A .300 88 327 Potomac A+ .294 42 170 GCL Nationals R .300 7 20 Harrisburg AA .267 89 356 Akron AA .253 39 146 Columbus AAA .306 84 337 Cleveland ML .083 5 12 Winor League Totals .284 411 1601 | Club Class AVG G AB R Auburn SS .265 62 245 25 Hagerstown A .300 88 327 61 Potomac A+ .294 42 170 22 GCL Nationals R .300 7 20 3 Harrisburg AA .267 89 356 48 Akron AA .267 89 356 48 Akron AA .300 84 337 51 Columbus AAA .306 84 337 51 Cleveland ML .083 5 12 0 | Club Class AVG G AB R H Auburn SS .265 62 245 25 65 Hagerstown A .300 88 327 61 98 Potomac A+ .294 42 170 22 50 GCL Nationals R .300 7 20 3 6 Harrisburg AA .267 89 356 48 95 Akron AA .300 7 20 3 6 Columbus AAA .306 84 337 51 103 Cleveland ML .828 411 1601 235 454 | Club Class AVG G AB R P 2B Auburn SS .265 62 .245 .25 .65 .9 Hagerstown A .300 88 .327 .61 .98 .16 Potomac A+ .294 .42 .170 .22 .50 .13 GCL Nationals R .300 7 .20 .3 .6 .0 Harrisburg AA .267 .89 .356 .48 .95 .19 Akron AA .253 .9 .146 .25 .37 .7 Columbus AAA .253 .9 .146 .25 .10 .7 Cleveland ML .883 .5 .12 .0 .1 .0 | Club Class AVG G AB R H 2B 3B Auburn SS .265 62 245 25 65 9 4 Hagerstown A .300 88 327 61 98 16 4 Potomac A+ .294 42 170 22 50 13 0 GCL Nationals R .300 7 20 3 6 0 0 Harrisburg AA .267 89 356 48 95 19 7 Akron AA .253 39 146 25 37 7 2 Columbus AAA .306 84 337 51 00 27 20 3 6 0 0 10 7 Akron AAA .306 84 337 51 103 27 2 Cleveland ML .083 <th>Auburn SS .265 62 245 25 65 9 4 1 Hagerstown A .300 88 327 61 98 16 4 17 Potomac A+ .294 42 170 22 50 13 0 5 GCL Nationals R .300 7 20 3 6 0 0 1 Harrisburg AA .267 89 356 48 95 19 7 6 Akron AA .253 39 146 25 37 7 2 10 Columbus AAA .306 &4 337 51 103 27 5 9 Cleveland ML .083 5 12 0 1 0 0 0</th> <th>Club Class AVG G AB R H 2B 3B HR RBI Auburn SS .265 62 245 25 65 9 4 1 14 Hagerstown A .300 88 327 61 98 16 4 17 52 Potomac A+ .294 42 170 22 50 13 0 5 20 GCL Nationals R .300 7 20 3 6 0 0 1 4 Harrisburg AA .267 89 356 48 95 19 7 6 31 Akron AA .253 39 146 25 37 7 2 10 33 Clumbus AAA .253 39 146 25 37 7 2 10 34 Cleveland ML .883</th> <th>CAREER STATISTICS r Club Class AVG G AB R H 2B 3B HR RBI BB Auburn SS .265 62 245 25 65 9 4 1 14 7 Hagerstown A .300 88 327 61 98 16 4 17 52 22 Potomac A+ .294 42 170 22 50 13 0 5 20 13 GCL Nationals R .300 7 20 3 6 0 0 1 4 2 Harrisburg AA .267 89 356 48 95 19 7 6 31 23 Akron AA .263 39 146 25 37 7 2 10 33 16 Columbus AAA .306 84 337</th> <th>r Club Class AVG G AB R H 2B 3B HR RBI BB K Auburn SS .265 62 245 25 65 9 4 1 14 7 42 Hagerstown A. .300 88 327 61 98 16 4 17 52 22 70 Potomac A+ .294 42 170 22 50 13 0 5 20 13 30 GCL Nationals R .300 7 20 3 6 0 0 1 4 2 2 Harrisburg AA .267 89 356 48 95 19 7 6 31 23 90 Akron AA .263 39 146 25 37 7 2 10 33 16 39 Columbus AA<!--</th--><th>CAREER STATUSTICS r Club Class AVG G AB R H 2B 3B HR RBI BB K SB Auburn S5 .265 62 245 25 65 9 4 1 14 14 7 42 13 Hagerstown A .300 88 327 61 98 16 4 17 52 22 70 12 Potomac A+ .294 42 170 22 50 13 0 5 20 13 00 13 01 10 GCL Nationals R .300 7 20 3 6 0 0 1 4 2 2 1 Harrisburg AA .267 89 356 48 95 19 7 6 31 23 90 21 Akron AA .253 39 146</th><th>CAREER STATISTICS r Club Class AVG G AB R H 2B 3B HR RBI BB K SB CS Auburn SS .265 62 245 25 65 9 4 1 14 7 42 13 3 Hagerstown A .300 88 327 61 98 16 4 17 52 22 70 12 9 Potomac A+ .294 42 170 22 50 13 0 5 20 13 30 10 2 GCL Nationals R .300 7 20 3 6 0 0 1 4 2 2 1 0 Harrisburg AA .267 89 356 48 95 19 7 6 31 23 90 21 4 Akron</th><th>CAREER STATISTICS r Club Class AVG G AB R H 2B 3B HR RBI BB K SB CS OBP Auburn SS .265 62 245 25 65 9 4 1 14 7 42 13 3 .312 Hagerstown A .300 88 327 61 98 16 4 17 52 27 12 9 .361 Potomac A+ .294 42 170 22 50 13 0 5 20 13 01 2 .346 GCL Nationals R .300 7 20 3 6 0 0 1 4 2 2 1 0 .417 Harrisburg AA .267 89 356 48 95 19 7 6 31 23 90 21<</th><th>CAREER STATUSTICS r Club Class AVG G AB R H 2B 3B HR RBI BB K SB CS OBP SLG Auburn SS .265 62 .245 .25 .65 9 4 1 14 7 42 13 3 .312 .347 Hagerstown A .300 88 327 61 98 16 4 17 52 20 70 12 9 .361 .529 Potomac A+ .294 42 170 22 50 13 0 5 20 13 00 10 2 .464 .459 GCL Nationals R .300 7 20 3 6 0 0 1 4 .23 90 .4 .321 .410 Akron AA .267 89 356 48 95</th><th>CAREER STATISTICS r Club Class AVG G AB R H 2B 3B HR RBI BB K SB CS OBP SLG SF Auburn S5 .265 62 245 25 65 9 4 1 14 7 42 13 3 .312 .347 1 Hagerstown A .300 88 327 61 98 16 4 17 52 22 70 12 9 .361 .529 3 Potomac A+ .294 42 170 22 50 13 0 5 20 13 0 10 2 .346 .459 1 GCL Nationals R .300 7 20 3 6 0 0 1 4 2 2 1 0 .417 .450 0 Harrisburg</th></th> | Auburn SS .265 62 245 25 65 9 4 1 Hagerstown A .300 88 327 61 98 16 4 17 Potomac A+ .294 42 170 22 50 13 0 5 GCL Nationals R .300 7 20 3 6 0 0 1 Harrisburg AA .267 89 356 48 95 19 7 6 Akron AA .253 39 146 25 37 7 2 10 Columbus AAA .306 &4 337 51 103 27 5 9 Cleveland ML .083 5 12 0 1 0 0 0 | Club Class AVG G AB R H 2B 3B HR RBI Auburn SS .265 62 245 25 65 9 4 1 14 Hagerstown A .300 88 327 61 98 16 4 17 52 Potomac A+ .294 42 170 22 50 13 0 5 20 GCL Nationals R .300 7 20 3 6 0 0 1 4 Harrisburg AA .267 89 356 48 95 19 7 6 31 Akron AA .253 39 146 25 37 7 2 10 33 Clumbus AAA .253 39 146 25 37 7 2 10 34 Cleveland ML .883 | CAREER STATISTICS r Club Class AVG G AB R H 2B 3B HR RBI BB Auburn SS .265 62 245 25 65 9 4 1 14 7 Hagerstown A .300 88 327 61 98 16 4 17 52 22 Potomac A+ .294 42 170 22 50 13 0 5 20 13 GCL Nationals R .300 7 20 3 6 0 0 1 4 2 Harrisburg AA .267 89 356 48 95 19 7 6 31 23 Akron AA .263 39 146 25 37 7 2 10 33 16 Columbus AAA .306 84 337 | r Club Class AVG G AB R H 2B 3B HR RBI BB K Auburn SS .265 62 245 25 65 9 4 1 14 7 42 Hagerstown A. .300 88 327 61 98 16 4 17 52 22 70 Potomac A+ .294 42 170 22 50 13 0 5 20 13 30 GCL Nationals R .300 7 20 3 6 0 0 1 4 2 2 Harrisburg AA .267 89 356 48 95 19 7 6 31 23 90 Akron AA .263 39 146 25 37 7 2 10 33 16 39 Columbus AA </th <th>CAREER STATUSTICS r Club Class AVG G AB R H 2B 3B HR RBI BB K SB Auburn S5 .265 62 245 25 65 9 4 1 14 14 7 42 13 Hagerstown A .300 88 327 61 98 16 4 17 52 22 70 12 Potomac A+ .294 42 170 22 50 13 0 5 20 13 00 13 01 10 GCL Nationals R .300 7 20 3 6 0 0 1 4 2 2 1 Harrisburg AA .267 89 356 48 95 19 7 6 31 23 90 21 Akron AA .253 39 146</th> <th>CAREER STATISTICS r Club Class AVG G AB R H 2B 3B HR RBI BB K SB CS Auburn SS .265 62 245 25 65 9 4 1 14 7 42 13 3 Hagerstown A .300 88 327 61 98 16 4 17 52 22 70 12 9 Potomac A+ .294 42 170 22 50 13 0 5 20 13 30 10 2 GCL Nationals R .300 7 20 3 6 0 0 1 4 2 2 1 0 Harrisburg AA .267 89 356 48 95 19 7 6 31 23 90 21 4 Akron</th> <th>CAREER STATISTICS r Club Class AVG G AB R H 2B 3B HR RBI BB K SB CS OBP Auburn SS .265 62 245 25 65 9 4 1 14 7 42 13 3 .312 Hagerstown A .300 88 327 61 98 16 4 17 52 27 12 9 .361 Potomac A+ .294 42 170 22 50 13 0 5 20 13 01 2 .346 GCL Nationals R .300 7 20 3 6 0 0 1 4 2 2 1 0 .417 Harrisburg AA .267 89 356 48 95 19 7 6 31 23 90 21<</th> <th>CAREER STATUSTICS r Club Class AVG G AB R H 2B 3B HR RBI BB K SB CS OBP SLG Auburn SS .265 62 .245 .25 .65 9 4 1 14 7 42 13 3 .312 .347 Hagerstown A .300 88 327 61 98 16 4 17 52 20 70 12 9 .361 .529 Potomac A+ .294 42 170 22 50 13 0 5 20 13 00 10 2 .464 .459 GCL Nationals R .300 7 20 3 6 0 0 1 4 .23 90 .4 .321 .410 Akron AA .267 89 356 48 95</th> <th>CAREER STATISTICS r Club Class AVG G AB R H 2B 3B HR RBI BB K SB CS OBP SLG SF Auburn S5 .265 62 245 25 65 9 4 1 14 7 42 13 3 .312 .347 1 Hagerstown A .300 88 327 61 98 16 4 17 52 22 70 12 9 .361 .529 3 Potomac A+ .294 42 170 22 50 13 0 5 20 13 0 10 2 .346 .459 1 GCL Nationals R .300 7 20 3 6 0 0 1 4 2 2 1 0 .417 .450 0 Harrisburg</th> | CAREER STATUSTICS r Club Class AVG G AB R H 2B 3B HR RBI BB K SB Auburn S5 .265 62 245 25 65 9 4 1 14 14 7 42 13 Hagerstown A .300 88 327 61 98 16 4 17 52 22 70 12 Potomac A+ .294 42 170 22 50 13 0 5 20 13 00 13 01 10 GCL Nationals R .300 7 20 3 6 0 0 1 4 2 2 1 Harrisburg AA .267 89 356 48 95 19 7 6 31 23 90 21 Akron AA .253 39 146 | CAREER STATISTICS r Club Class AVG G AB R H 2B 3B HR RBI BB K SB CS Auburn SS .265 62 245 25 65 9 4 1 14 7 42 13 3 Hagerstown A .300 88 327 61 98 16 4 17 52 22 70 12 9 Potomac A+ .294 42 170 22 50 13 0 5 20 13 30 10 2 GCL Nationals R .300 7 20 3 6 0 0 1 4 2 2 1 0 Harrisburg AA .267 89 356 48 95 19 7 6 31 23 90 21 4 Akron | CAREER STATISTICS r Club Class AVG G AB R H 2B 3B HR RBI BB K SB CS OBP Auburn SS .265 62 245 25 65 9 4 1 14 7 42 13 3 .312 Hagerstown A .300 88 327 61 98 16 4 17 52 27 12 9 .361 Potomac A+ .294 42 170 22 50 13 0 5 20 13 01 2 .346 GCL Nationals R .300 7 20 3 6 0 0 1 4 2 2 1 0 .417 Harrisburg AA .267 89 356 48 95 19 7 6 31 23 90 21< | CAREER STATUSTICS r Club Class AVG G AB R H 2B 3B HR RBI BB K SB CS OBP SLG Auburn SS .265 62 .245 .25 .65 9 4 1 14 7 42 13 3 .312 .347 Hagerstown A .300 88 327 61 98 16 4 17 52 20 70 12 9 .361 .529 Potomac A+ .294 42 170 22 50 13 0 5 20 13 00 10 2 .464 .459 GCL Nationals R .300 7 20 3 6 0 0 1 4 .23 90 .4 .321 .410 Akron AA .267 89 356 48 95 | CAREER STATISTICS r Club Class AVG G AB R H 2B 3B HR RBI BB K SB CS OBP SLG SF Auburn S5 .265 62 245 25 65 9 4 1 14 7 42 13 3 .312 .347 1 Hagerstown A .300 88 327 61 98 16 4 17 52 22 70 12 9 .361 .529 3 Potomac A+ .294 42 170 22 50 13 0 5 20 13 0 10 2 .346 .459 1 GCL Nationals R .300 7 20 3 6 0 0 1 4 2 2 1 0 .417 .450 0 Harrisburg |





DJ JOHNSON

BATS: R THROWS: R HT: 6-4 WGT: 230 BIRTHDATE: 8/30/89 (31); Beaverton, OR RESIDES: Charleston, SC ACQUIRED: Signed as a minor league free agent on 2/3/21

RH

2019-20 Seasons

Spent the season on the Colorado to Albuquerque shuttle, making the opening day roster for the Rockies... appeared in 12G (9.2IP, 9H, 6R, ER, 9BB, 9K) and was optioned to Albuquerque on 4/29... made a pair of scoreless appearances (3.0IP) and was recalled on 5/4... pitched twice (2.0IP, 6ER) and was optioned on 5/17... spent next 35G in Triple-A, posting a 6.35ERA (41.1IP, 57H, 30R, 29ER, 15BB, 56K), including 8ER vs. Sacramento on 5/27, 5ER on 6/18 vs. New Orleans and 5ER on 8/12 vs. Round Rock... recalled for 3G stint from 8/18-8/24 (2.2IP, 0ER)... appeared in 3G for Albuquerque before final recall on 9/4 (had 1.35ERA, 13.1IP, 2ER, over final 14G in the Majors)... **[]2020]**...split the season between Hiroshima and Rakuten, appearing in 30G in the Japanese League (28.1IP, 32H, 16R, 12ER, 14BB, 29K).

Career Notes

Transactions: Signed by Tampa Bay as a non-drafted free agent on 6/24/10... 2010- GCL Rays (6/26-8/28)... 2011- signed by Arizona as a minor league free agent on 7/5/11... Missoula (7/6-9/8)... 2012-South Bend (4/5-6/12), Visalia (6/13-9/3), on the DL (8/19-9/3, strained back)... 2013- missed the entire season with a strained right elbow... 2014- signed by Minnesota as a minor league free agent on 7/28/14... Fort Myers (7/29-8/31)... 2015- Chattanooga (4/9-6/11, 6/30-9/7), Fort Myers (6/12-6/29)... signed by Miami as a minor league free agent on 11/24/15... selected by Los Angeles (AL) from Miami in the minor league free agent on 12/10/15... 2016- Arkansas (4/7-9/5)... signed by Colorado as a minor league free agent on 11/18/16... 2017- Hartford (4/6-9/4)... 2018- Albuquerque (4/5-9/3), Colorado (9/4-9/30)... 2019- Colorado (3/28-4/28, 5/4-5/16, 8/18-8/24, 9/4-9/29), Albuquerque (4/29-5/3, 5/17-8/17, 8/29-9/3)...
2021- signed by Cleveland as a minor league free agent on 2/3/21.

Recognition: Midseason All-Star (2018- Pacific Coast; 2016- Texas).

Highlights: 2018- 0.1IP in Triple-A All-Star Game at Huntington Park on 7/11, made ML debut on 9/9 vs. Los Angeles (NL)... 2017- had 1.34ERA (47.0IP, 7ER) over final 30G.

Postseason: Colorado ('18), Chattanooga ('15), Fort Myers ('14), Missoula ('11), GCL Rays ('10).

| | | | | | | C | ARE | ER ST | ATIS | TICS | | | | | | | | | |
|------|-------------------|-------|------|------|----|-----|-----|-------|--------|-------|------|-----|-----|----|----|-----|-----|------|------|
| Year | Club | Class | W-L | ERA | G | GS | CG | SHO | sv | svo | IP | Н | R | ER | HR | HB | BB | К | AVG |
| 10 | GCL Rays | R | 0-0 | 2.05 | 14 | 0 | 0 | 0 | 2 | 3 | 22.0 | 24 | 7 | 5 | 0 | 1 | 3 | 16 | .276 |
| 11 | Missoula | R | 1-0 | 2.08 | 20 | 0 | 0 | 0 | 10 | 11 | 26.0 | 16 | 6 | 6 | 0 | 4 | 7 | 32 | .176 |
| 12 | South Bend | Α | 2-4 | 3.08 | 21 | 0 | 0 | 0 | 4 | 7 | 26.1 | 25 | 12 | 9 | 1 | 1 | 7 | 32 | .243 |
| | Visalia | A+ | 2-3 | 6.55 | 21 | 0 | 0 | 0 | 3 | 7 | 22.0 | 26 | 16 | 16 | 6 | 1 | 12 | 28 | .292 |
| 13 | | | | | | DID | NOT | PITC | H - II | NJURI | ED | | | | | | | | |
| 14 | Fort Myers | A+ | 2-0 | 2.84 | 12 | 0 | 0 | 0 | 0 | 3 | 12.2 | 14 | 6 | 4 | 0 | 1 | 4 | 12 | .269 |
| 15 | Fort Myers | A+ | 1-0 | 0.00 | 7 | 0 | 0 | 0 | 3 | 3 | 10.0 | 4 | 0 | 0 | 0 | 0 | 2 | 12 | .125 |
| | Chattanooga | AA | 1-2 | 4.86 | 38 | 0 | 0 | 0 | 4 | 4 | 50.0 | 54 | 29 | 27 | 2 | 4 | 26 | 41 | .283 |
| 16 | Arkansas | AA | 4-4 | 4.02 | 47 | 1 | 0 | 0 | 6 | 10 | 69.1 | 78 | 36 | 31 | 1 | 5 | 32 | 67 | .291 |
| 17 | Hartford | AA | 1-1 | 2.80 | 43 | 0 | 0 | 0 | 4 | 5 | 64.1 | 53 | 24 | 20 | 4 | 7 | 24 | 51 | .226 |
| 18 | Albuquerque | AAA | 3-5 | 3.90 | 50 | 0 | 0 | 0 | 18 | 23 | 55.1 | 56 | 27 | 24 | 5 | 2 | 15 | 84 | .262 |
| | Colorado | ML | 1-0 | 4.26 | 7 | 0 | 0 | 0 | 0 | 0 | 6.1 | 6 | 3 | 3 | 0 | 0 | 2 | 9 | .240 |
| 19 | Albuquerque | AAA | 4-1 | 5.63 | 40 | 0 | 0 | 0 | 3 | 5 | 48.0 | 62 | 31 | 30 | 8 | 1 | 16 | 67 | .313 |
| | Colorado | ML | 0-2 | 5.04 | 28 | 0 | 0 | 0 | 0 | 0 | 25.0 | 23 | 14 | 14 | 1 | 3 | 19 | 24 | .247 |
| N | Vinor League Tot | 21-20 | 3.81 | 313 | 1 | 0 | 0 | 57 | 81 | 406.0 | 412 | 194 | 172 | 27 | 27 | 148 | 442 | .264 | |
| Ν | /lajor League Tot | als | 1-2 | 4.88 | 35 | 0 | 0 | 0 | 0 | 0 | 31.1 | 29 | 17 | 17 | 1 | 3 | 21 | 33 | .246 |



NOLAN JONES

BATS: L

Нт: 6-4 **Wgt:** 195

BIRTHDATE: 5/7/98 (22); Langhorne, PA

THROWS: R

RESIDES: Langhorne, PA

ACQUIRED: Selected in the 2nd round (55th overall) of the 2016 draft



2019 Season

INF

Began the season with Lynchburg... reached base in each of first 23G of the season, extending on base streak to 34G (began 8/24/18, .4440BP)... following that streak, posted on base streaks of 10G (5/1-5/14), 12G (5/20-6/1) and 16G (6/3-6/25)... homered in consecutive games on 5/27 vs. Fayetteville (3RBI) and 5/29 at Frederick (4RBI)... went 3x3 with a double, a HR and 4RBI (also scored four times) on 6/24 vs. Frederick... went 0x1 in the All-Star Futures Game at Cleveland on 7/9... following the All-Star Break, was transferred to Akron for the remainder of the season... had four multi-hit efforts over 6G from 7/23-7/28, then endured a 7x44 slump (.159) over next 13G (7/30-8/13)... finished the season strong, hitting .281 with a .4100BP over final 18G... following the season, played for Mesa in the Arizona Fall League, hitting .200/.294/.433 with 4HR in 60AB.

a Fall League, hitting .200/.294/.433 with 4HR in 6

Career Notes

 Transactions:
 Selected by Cleveland in the 2nd round (55th) of the 2016 draft...
 2016 AZL Indians (7/3-8/28)...
 2017 Mahoning

 Valley (6/16-9/4)...
 2018 Lake County (4/5-8/1), Lynchburg (8/2-9/3)...
 2019 Lynchburg (4/4-7/7), Akron (7/8-9/2).

| Sing | le G | ame Ca | reer Highs |
|------------|------|--------|-----------------|
| Stat | # | Times | Last Time |
| R | 4 | 1 | 6/24/19 |
| н | 4 | 1 | 8/28/17 |
| 2B | 3 | 1 | 8/18/17 |
| HR | 2 | 1 | 8/1/18 |
| RBI | 4 | 3 | 6/24/19 |
| Hit Streak | 11 | 1 | 7/30-8/12/17 |
| OB Streak | 34 | 1 | 8/24/18-4/29/19 |

Recognition: Postseason All-Star (2019- Carolina)... Midseason All-Star (2019- Futures; 2019- Carolina; 2019- Arizona Fall)...

Batter of the Week (2018- Midwest, 6/11-6/17; 2017- New York Penn, 8/29-9/4)... Baseball America (Cleveland: 2021- 2nd; 2020- 1st, Best Infield Arm; 2019- 2nd, Best Infield Arm; 2018- 4th, Best Strike-Zone Discipline, Best Infield Arm; 2017- 8th).

Highlights: 2018- homered twice on 8/1 vs. Bowling Green, was 3x5 (double, HR) with 4RBI on 8/22 vs. Potomac, hit .361/.500/.574 over final 17G (61AB)... **2017**- hit first career HR on 6/29 at West Virginia (140th AB), had 11G hit streak from 7/30-8/12 (.465, 20x43), doubled three times on 8/18 at Batavia (3RBI), went 4x6 with a triple and 2RBI on 8/28 at Batavia... **2016**- reached base in first 17G to start career (.5000BP).

Postseason: Lynchburg ('18), Mahoning Valley ('17), AZL Indians ('16), Mesa (AFL, '19).

Personal: Graduated from Holy Ghost Prep in Philadelphia, PA (only player ever to be drafted).

| | | | | | | - | | | | | | | | | | | | | |
|------|--------------------|-------|------|-----|------|-----|-------|--------|--------------|----|-----|-----|-----|----|----|------|------|----|-----|
| | | | | | | C | AREEF | R STAT | IISTI | CS | | | | | | | | | |
| Year | Club | Class | AVG | G | AB | R | Н | 2B | 3B | HR | RBI | BB | К | SB | CS | OBP | SLG | SF | SAC |
| 16 | AZL Indians | R | .257 | 32 | 109 | 10 | 28 | 5 | 2 | 0 | 9 | 23 | 49 | 3 | 1 | .388 | .339 | 1 | 0 |
| 17 | Mahoning Valley | SS | .317 | 62 | 218 | 41 | 69 | 18 | 3 | 4 | 33 | 43 | 60 | 1 | 0 | .430 | .482 | 2 | 0 |
| 18 | Lake County | Α | .279 | 90 | 323 | 46 | 90 | 12 | 0 | 16 | 49 | 63 | 97 | 2 | 1 | .393 | .464 | 3 | 0 |
| | Lynchburg | A+ | .298 | 30 | 104 | 23 | 31 | 9 | 0 | 3 | 17 | 26 | 34 | 0 | 0 | .438 | .471 | 0 | 0 |
| 19 | Lynchburg | A+ | .286 | 77 | 252 | 48 | 72 | 12 | 1 | 7 | 41 | 65 | 85 | 5 | 3 | .435 | .425 | 3 | 0 |
| | Akron | AA | .253 | 49 | 178 | 33 | 45 | 10 | 2 | 8 | 22 | 31 | 63 | 2 | 0 | .370 | .466 | 0 | 0 |
| Ν | /linor League Tota | ls | .283 | 340 | 1184 | 201 | 335 | 66 | 8 | 38 | 171 | 251 | 388 | 13 | 5 | .409 | .448 | 9 | 0 |
| N | 1ajor League Tota | als | - | 0 | 0 | 0 | 0 | 0 | 0 | 0 | 0 | 0 | 0 | 0 | 0 | - | - | 0 | 0 |





Матт Косн

BATS: RLTHROWS: RLHT: FT-INWGT: LBSBIRTHDATE: M/D/YY (AGE); City, STRESIDES: City, STACQUIRED: Selected in the nth round (nth overall) of the 20xx draft

RHI

Last Season

Spent the season.

Career Notes

Transactions: <u>Selected by</u>... 20xx- Team (dates)... 20xx- Team (dates), on the DL (dates, injury)... 20xx-Team (dates)... 20xx- Team (dates).

Recognition: Midseason All-Star (20xx- League)... *Baseball America* (Cleveland: 20xx- nth, Best Tool; 20xx- nth; 20xx- nth).

Highlights: 2016- highlight... 2015- highlight... 2014- highlight.

Postseason: Team (League, 20xx).

Personal: Attended University.

| | | | | | C | ARE | ER ST | ATIS | TICS | | | | | | | | | |
|------------------|-------|-----|-----|---|----|-----|-------|------|------|-----|---|---|----|----|----|----|---|-----|
| Year Club | Class | W-L | ERA | G | GS | CG | SHO | S٧ | SVO | IP | Н | R | ER | HR | HB | BB | К | AVG |
| | | | | | | | | | | | | | | | | | | |
| | | | | | | | | | | | | | | | | | | |
| | | | | | | | | | | | | | | | | | | |
| | | | | | | | | | | | | | | | | | | |
| Minor League Tot | als | | | | | | | | | | | | | | | | | |
| Major League Tot | als | 0-0 | - | 0 | 0 | 0 | 0 | 0 | 0 | 0.0 | 0 | 0 | 0 | 0 | 0 | 0 | 0 | - |
| | | | | | | | | | | | | | | | | | Ĵ | 42 |



Tyler Krieger THROWS: R

BATS: S

HT: 6-2 **WGT:** 170

BIRTHDATE: 1/16/94 (27); Laguna Hills, CA

RESIDES: Johns Creek, GA

ACQUIRED: Selected in the 4th round (124th overall) of the 2015 draft



2019 Season

INF

Began the season with Akron... played primarily on the infield after transition to outfield in 2018... went 5x9 with a triple and a HR in first two games, then 10x64 with a pair of doubles and 2HR over next 19G... sent to Columbus for a brief stint from 4/30-5/4 (1x10 in 2G)... had 7SB over 8G from 5/8-5/16, including a pair of 2SB games on 5/9 at Erie and 5/13 vs. Bowie... transferred to Columbus on 5/29... went 8x36 in 11G, hitting first Triple-A homer on 6/9 vs. Norfolk, and was sent back to Akron on 6/17... placed on the DL with a strained left quad on 6/21... activated on 7/11 and appeared in two games before going back on the DL for the rest of the season on 7/14.

Career Notes

Transactions: Selected by Seattle in the 35th round of the 2012 draft, did not sign... selected by Cleveland in the 4th round (124th) of the 2015 draft... 2015- missed short-season while recovering from right labrum surgery... 2016- Lake County (4/7-6/26), Lynchburg (6/27-9/5)... 2017- Akron (4/6-9/4)... 2018- Akron (4/5-9/3)... 2019- Akron (4/4-4/29, 5/5-5/28, 6/17-9/2), on the DL (6/21-7/10, strained left guad; 7/14-9/2, strained left guad), Columbus (4/30-5/4, 5/29-6/16).

| Sing | le G | ame Car | eer Highs |
|------------|------|---------|-------------|
| Stat | # | Times | Last Time |
| R | 4 | 1 | 4/23/16 |
| н | 5 | 2 | 6/17/18 |
| 2B | 2 | 3 | 6/7/17 |
| HR | 2 | 1 | 6/17/18 |
| RBI | 5 | 1 | 6/29/17 |
| SB | 2 | 6 | 8/26/18 |
| Hit Streak | 24 | 1 | 7/2-7/31/18 |
| OB Streak | 25 | 1 | 8/2-8/30/16 |

Recognition: Midseason All-Star (2016- Midwest)... Batter of the

Week (2016- Carolina, 8/15-8/21)... Baseball America (Cleveland: 2018- 23rd; 2017- 18th; 2016- 20th).

Highlights: 2018- had 11G hit streak from 4/22-5/3 (.346, 18x52), was 5x5 with 2HR and 4RBI on 6/17 at Reading, had 24G hit streak from 7/2-7/31 (.390, 39x100), had 4-hit game on 7/31 vs. Bowie (triple, 4RBI)... 2017- was 4x5 (double, HR) with 3RBI on 4/19 at Reading, had a HR and 5RBI on 6/29 vs. Erie... 2016- had 4-hit game on 4/11 at West Michigan... had 14G hit streak from 4/19-5/3 (.449, 22x49) including a 5-hit game on 4/23 at Lansing, hit safely in 23 straight from 5/20-6/13 (.362, 34x94), hit in 15 in a row from 6/30-7/19 (.373, 22x59), posted 4-hit game vs. Potomac on 8/27, hit .300 (9x30) in the Carolina League Playoffs.

Postseason: Akron ('18), Lynchburg ('16), Glendale (AFL, '17).

Personal: Attended Clemson University...suffered torn labrum in right shoulder during sophomore season and converted to 2B from SS as a junior.

| | | | | | | C | AREEF | R STAT | FISTI | CS | | | | | | | | | |
|------|------------------|-------|------|-----|------|------|-------|--------|--------------|------|-----|-----|-----|----|----|------|------|----|-----|
| Year | Club | Class | AVG | G | AB | R | Н | 2B | 3B | HR | RBI | BB | К | SB | CS | OBP | SLG | SF | SAC |
| 15 | | | | | | INJU | RED - | DID N | NOT I | PLAY | | | | | | | | | |
| 16 | Lake County | А | .313 | 69 | 262 | 51 | 82 | 13 | 4 | 3 | 35 | 29 | 66 | 15 | 8 | .385 | .427 | 4 | 0 |
| | Lynchburg | A+ | .282 | 59 | 220 | 33 | 62 | 13 | 4 | 2 | 23 | 28 | 52 | 6 | 7 | .369 | .405 | 3 | 2 |
| 17 | Akron | AA | .225 | 119 | 418 | 55 | 94 | 25 | 2 | 6 | 43 | 42 | 107 | 12 | 6 | .303 | .337 | 7 | 5 |
| 18 | Akron | AA | .276 | 123 | 468 | 69 | 129 | 22 | 4 | 5 | 55 | 38 | 88 | 19 | 10 | .332 | .372 | 5 | 3 |
| 19 | Akron | AA | .211 | 48 | 161 | 24 | 34 | 6 | 1 | 3 | 17 | 16 | 40 | 8 | 3 | .291 | .317 | 2 | 3 |
| | Columbus | AAA | .196 | 13 | 46 | 4 | 9 | 1 | 0 | 1 | 3 | 6 | 13 | 2 | 0 | .288 | .283 | 0 | 0 |
| M | linor League Tot | als | .260 | 431 | 1575 | 236 | 410 | 80 | 15 | 20 | 176 | 159 | 366 | 62 | 34 | .333 | .368 | 21 | 13 |
| м | ajor League Tot | als | - | 0 | 0 | 0 | 0 | 0 | 0 | 0 | 0 | 0 | 0 | 0 | 0 | - | - | 0 | 0 |



RYAN LAVARNWAY C BATS: R THROWS: R HT: 6-3 WGT: 225 BIRTHDATE: 8/7/87 (33); Woodland Hills, CA RESIDES: Greenwood Village, CO Acquired: Signed as a minor league free agent on 2/19/21

2020 Season

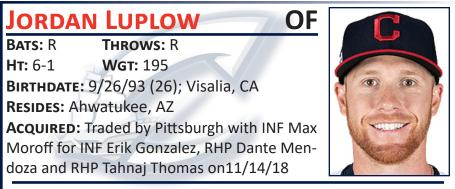
Started the year at Miami's alternate training site... had contract purchased on 8/4... appeared in 5G, collecting a hit in each of 4G with a PA... designated for assignment on 8/21 and outrighted to the alternate training site on 8/25.

Career Notes

Transactions: <u>Selected by Boston in the 6th round (202nd) of the 2008 draft</u>... **2014**- claimed by Los Angeles (NL) off waivers from Boston on 12/5/14... claimed by Chicago (NL) off waivers from Los Angeles (NL) on 12/19/14... claimed by Baltimore off waivers from Chicago (NL) on 12/23/14... **2015**- signed by Atlanta as a minor league free agent on 5/30/15... **2016**- signed by Toronto as a minor league free agent on 5/27/16... signed by Oakland as a minor league free agent on 11/21/16... **2018**- signed by Pittsburgh as a minor league free agent on 1/22/18... signed by New York (AL) as a minor league free agent on 11/7/18... **2019**- signed by Cincinnati as a minor league free agent on 7/18/19... signed by Cleveland as a minor league free agent on 8/30/19... signed by Miami as a minor league free agent on 12/18/19... **2021**- signed by Cleveland as a minor league free agent on 2/19/21.

| | | | | | | C | AREEI | R STAT | ISTI | CS | | | | | | | | | |
|------|----------------------------|-----------|--------------|----------|-----------|---------|----------|---------|--------|--------|----------------|----------|---------|----------|----|-------------|----------------------|--------|----------|
| Year | Club | Class | AVG | G | AB | R | н | 2B | 3B | HR | RBI | BB | К | SB | CS | OBP | SLG | SF | SAC |
| 08 | Lowell | SS | .211 | 22 | 71 | 10 | 15 | 5 | 0 | 2 | 9 | 8 | 18 | 0 | 0 | .317 | .366 | 0 | 0 |
| 09 | Greenville | Α | .285 | 106 | 404 | 60 | 115 | 36 | 2 | 21 | 87 | 50 | 113 | 1 | 2 | .367 | .540 | 6 | 0 |
| 10 | Salem | A+ | .289 | 82 | 304 | 66 | 88 | 18 | 0 | 14 | 63 | 44 | 62 | 1 | 0 | .392 | .487 | 3 | 0 |
| | Portland | AA | .285 | 44 | 158 | 25 | 45 | 9 | 0 | 8 | 39 | 26 | 42 | 0 | 0 | .395 | .494 | 2 | 0 |
| 11 | Portland | AA | .284 | 55 | 208 | 35 | 59 | 5 | 0 | 14 | 38 | 25 | 47 | 0 | 0 | .360 | .510 | 4 | 0 |
| | Pawtucket | AAA | .295 | 61 | 227 | 40 | 67 | 18 | 0 | 18 | 55 | 32 | 60 | 1 | 1 | .390 | .612 | 1 | 0 |
| | Boston | ML | .231 | 17 | 39 | 5 | 9 | 2 | 0 | 2 | 8 | 4 | 10 | 0 | 0 | .302 | .436 | 0 | 0 |
| 12 | Pawtucket | AAA | .295 | 83 | 319 | 52 | 94 | 22 | 0 | 8 | 43 | 40 | 62 | 1 | 0 | .376 | .439 | 4 | 0 |
| | Boston | ML | .157 | 46 | 153 | 11 | 24 | 8 | 0 | 2 | 12 | 11 | 41 | 0 | 0 | .211 | .248 | 2 | 0 |
| 13 | Pawtucket | AAA | .250 | 50 | 180 | 23 | 45 | 9 | 0 | 3 | 24 | 25 | 25 | 0 | 0 | .346 | .350 | 5 | 0 |
| | Boston | ML | .299 | 25 | 77 | 8 | 23 | 7 | 0 | 1 | 14 | 2 | 17 | 0 | 0 | .329 | .429 | 1 | 0 |
| 14 | GCL Red Sox | R | .400 | 2 | 5 | 1 | 2 | 1 | 0 | 0 | 2 | 1 | 1 | 0 | 0 | .500 | .600 | 0 | 0 |
| | Portland | AA | .273 | 3 | 11 | 2 | 3 | 0 | 0 | 1 | 2 | 1 | 1 | 0 | 0 | .333 | .545 | 0 | 0 |
| | Pawtucket | | .283 | 62 | 219 | 22 | 62 | 10 | 0 | 3 | 20 | 33 | 45 | 0 | 0 | .389 | .370 | 0 | 0 |
| 45 | Boston | ML | .000 | 9 | 10 | 0 | 0 | 0 | 0 | 0 | 0 | 0 | 3 | 0 | 0 | .000 | .000 | 0 | 0 |
| 15 | Baltimore | ML | .107 | 10 | 28 | 1 | 3 | 1 | 0 | 0 | 0 | 4 | 7 | 0 | 0 | .219 | .143 | 0 | 0 |
| | Gwinnett Atlanta | AAA ML | .268 .227 | 13 27 | 41 66 | 5 5 | 11 15 | 2 5 | 0 0 | 2 2 | 8 6 | 8 8 | 7 21 | 0 | 0 | .388 | .463 . 394 | 0 | 0 |
| 10 | Gwinnett | AAA | .276 | 25 | 98 | 5 7 | 27 | 8 | 0 | 2 | b 10 | 8 | 18 | 0 | - | .311 | .394 | 0 | 0 |
| 16 | | AAA AA | .276 | 25 66 | 233 | 33 | 27 61 | 。 13 | 0 | 6 | 38 | ہ 34 | 47 | 1 | 1 | .350 | .357 | 0 3 | 0 |
| 17 | New Hampshire Nashville | AAA | .262 | 82 | 255 | 33 | 63 | 9 | 0 | 6 | 26 | 31 | 65 | 0 | 2 | .327 | .395 | 3 | 1 |
| 1/ | Oakland | ML | .239 | 6 6 | 204 11 | 33 0 | 3 | 1 | 0 | 0 | 20 | 1 | 3 | 0 | 0 | .327 | .341 .364 | 0 | 0 |
| 18 | Indianapolis | AAA | .288 | 77 | 264 | 29 | 76 | 23 | 1 | 9 | 33 | 29 | 57 | 0 | 0 | .375 | .485 | 0 | 2 |
| 10 | Pittsburgh | ML | .200 | 6 | 6 | 1 | 4 | 1 | Ō | 0 | 1 | 0 | 1 | 0 | 0 | .667 | .405 | 0 | õ |
| 19 | Scranton/WB | AAA | .213 | 35 | 108 | 13 | 23 | 2 | 0 | 3 | 19 | 17 | 26 | 0 | 0 | .333 | .315 | 1 | 0 |
| 15 | Louisville | AAA | .225 | 13 | 40 | 6 | 9 | 2 | 0 | 3 | 7 | 6 | 9 | 0 | 0 | .319 | .500 | 1 | 0 |
| | Cincinnati | ML | .278 | 5 | 18 | 4 | 5 | 2 | õ | 2 | 7 | 1 | 5 | ŏ | õ | .316 | .722 | Ô | ŏ |
| | Columbus | AAA | .364 | 4 | 11 | 2 | 4 | 1 | 0 | 0 | 2 | 2 | 1 | 0 | 0 | .429 | .455 | 1 | 0 |
| 20 | Miami | ML | .364 | 5 | 11 | 0 | 4 | 0 | 0 | 0 | 0 | 0 | 2 | 0 | 0 | .364 | | 0 | 0 |
| N | Ainor League Tota | als | .275 | 885 | 3165 | 464 | 869 | 193 | 3 | 121 | 525 | 420 | 706 | 5 | 6 | .367 | .452 | 34 | 3 |
| | Aajor League Tota | | .215 | 156 | 419 | 35 | 90 | 27 | 0 | 9 | 50 | 31 | 110 | 0 | 0 | .272 | .344 | 3 | 0 |





Last Season

Made opening day roster in Cleveland... went 3x15 in 7G and was optioned to Columbus on 4/13... recorded a hit in seven of nine with Columbus (.353, 12x34) and was recalled on 4/28... homered twice on 5/9 vs. Chicago (AL) and again on 5/14 at Chicago (AL)... batted .340 (15x44) over 15G from 7/15-8/5 before getting placed on the DL on 8/6 (strained right hamstring)... was 2x11 over a rehab assignment with Columbus (8/27-9/1)... hit .321 (9x28) with 4HR and 9RBI over final 11G of the season, including a pair of solo HR on 9/28 at Washington.

Career Notes

Transactions: <u>Selected by Pittsburgh in the 3rd round (100th) of</u> <u>the 2014 draft</u>... **2014**- Jamestown (6/17-9/1)... **2015**- West Virginia (4/9-9/7), on the DL (8/23-9/7, sore right shoulder)... **2016**- Bradenton (4/7-9/4)... **2017**- Altoona (4/6-6/29), Indianapolis (6/30-7/27, 8/2-8/27), Pittsburgh (7/28-8/1, 8/28-10/1)... **2018**- Indianapolis (4/5-7/5, 8/12-8/15, 8/21-9/3), Pittsburgh (7/6-8/11, 8/16-8/20, 9/4-9/30)... <u>traded by</u> Pittsburgh with INF Max Moroff to Cleveland for INF Erik Gonzalez, RHP Dante Mendoza and RHP Tahnaj Thomas on 11/14/18... **2019**- Cleveland (3/28-4/12, 4/28-9/28), on the DL (8/6-9/1, strained

| Sing | le G | ame Car | eer Highs |
|------------|------|---------|-------------|
| Stat | # | Times | Last Time |
| R | 4 | 1 | 7/6/17 |
| н | 4 | 1 | 8/6/15 |
| 2B | 3 | 1 | 7/23/15 |
| 3B | 2 | 1 | 7/4/16 |
| HR | 2 | 8 | 9/28/19* |
| RBI | 5 | 1 | 5/2/18 |
| SB | 2 | 2 | 5/3/18 |
| Hit Streak | 13 | 1 | 8/2-8/15/15 |
| OB Streak | 20 | 1 | 6/16-7/7/17 |

*- in MLB

right hamstring), rehab with Columbus (8/27-9/1), Columbus (4/13-4/27).

Recognition: Midseason All-Star (2017- Eastern)... Batter of the Week (2017- Eastern, 5/29-6/4; 2015-South Atlantic, 8/4-8/10)... *Baseball America* (Pittsburgh: 2018- 13th, Best Power Hitter, Best Outfield Arm; 2016- 14th).

Highlights: 2018- 2HR (5RBI) at Toledo on 5/2, 2HR on 7/14 vs. Milwaukee... **2017**- 2HR on 4/11 at Richmond, 11G hit streak from 5/14-5/25 (.378, 14x37), 2HR on 5/29 at Erie, 11G hit streak from 6/16-6/28 (.400, 16x40), ML debut on 7/28 at San Diego (0x3), HR and 3RBI on 9/2 vs. Cincinnati... **2016**-tripled twice on 7/4 at Charlotte... **2015**- played whole season at 3B, 4x5 (double, HR) with 2RBI on 8/6 at Asheville, 2HR and 4RBI on 8/15 at Hickory... **2014**- 10G hit streak from 7/7-7/20 (.317, 13x41).

Personal: Attended Fresno State University and was named Mountain West Player of the Year in 2014... great uncle, Al Luplow, played in the Major Leagues, including 481G for Cleveland (1961-65).

| | | | | | | C | AREEF | R STAT | ISTI | CS | | | | | | | | | |
|------|-------------------|-------|------|-----|-----|----|-------|--------|------|-----|-----|----|------|------|----|------|------|----|-----|
| Year | Club | Class | AVG | G | AB | R | н | 2B | 3B | HR | RBI | BB | К | SB | CS | OBP | SLG | SF | SAC |
| 14 | Jamestown | SS | .277 | 62 | 220 | 31 | 61 | 12 | 1 | 6 | 30 | 27 | 44 | 10 | 6 | .360 | .423 | 3 | 6 |
| 15 | West Virginia | А | .264 | 106 | 390 | 74 | 103 | 36 | 3 | 12 | 67 | 59 | 67 | 11 | 2 | .366 | .464 | 4 | 6 |
| 16 | Bradenton | A+ | .254 | 104 | 354 | 63 | 90 | 23 | 3 | 10 | 54 | 60 | 78 | 6 | 2 | .363 | .421 | 6 | 1 |
| 17 | Altoona | AA | .287 | 73 | 254 | 45 | 73 | 15 | 0 | 16 | 37 | 29 | 45 | 1 | 3 | .368 | .535 | 1 | 0 |
| | Indianapolis | AAA | .325 | 44 | 160 | 29 | 52 | 7 | 1 | 7 | 19 | 16 | 36 | 4 | 1 | .401 | .513 | 1 | 0 |
| | Pittsburgh | ML | .205 | 27 | 78 | 6 | 16 | 3 | 1 | 3 | 11 | 6 | 22 | 0 | 1 | .276 | .385 | 1 | 0 |
| 18 | Indianapolis | AAA | .287 | 88 | 314 | 41 | 90 | 25 | 3 | 8 | 49 | 39 | 64 | 7 | 2 | .367 | .462 | 2 | 0 |
| | Pittsburgh | ML | .185 | 37 | 92 | 16 | 17 | 1 | 3 | 3 | 7 | 10 | 18 | 2 | 2 | .272 | .359 | 0 | 0 |
| 19 | Columbus | AAA | .311 | 13 | 45 | 12 | 14 | 3 | 0 | 2 | 7 | 10 | 14 | 2 | 1 | .456 | .511 | 0 | 0 |
| | Cleveland | ML | .276 | 85 | 225 | 42 | 62 | 15 | 1 | 15 | 38 | 33 | 61 | 3 | 2 | .372 | .551 | 1 | 0 |
| N | /linor League Tot | 1737 | 295 | 483 | 121 | 11 | 61 | 263 | 240 | 348 | 41 | 17 | .371 | .466 | 17 | 13 | | | |
| N | /lajor League Tot | als | .241 | 149 | 395 | 64 | 95 | 19 | 5 | 21 | 56 | 49 | 101 | 5 | 5 | .330 | .473 | 2 | 0 |



CONNOR MARABELL OF BATS: L THROWS: R HT: 6-1 WGT: 195 BIRTHDATE: 3/28/94 (27); Jacksonville, FL RESIDES: St. Johns, FL ACQUIRED: Selected in the 25th round (754th overall) of the 2015 draft

2019 Season

Started the year with Akron... was hitting .209/.278/.287 with a HR and 11RBI through first 31G before 10G hit streak from 5/8-5/18 (.324, 12x37)... homered in three straight games at Bowie from 5/28-5/30 (8x14, 3HR, 6RBI)... had a brief stint in Columbus from 6/4-6/9 (0x12 in 3G)... upon return to Akron, hit .302/.338/.400 over next 56G (215AB) before final transfer to Columbus on 8/17... went 10x31 over last 10G, including a pair of 3-hit games... hit .273/.304/.455 with a HR and 4RBI in the IL Playoffs, including a go-ahead, 2-run double in the 8th vs. Gwinnett on 9/7 (provided decisive runs in series-clinching win).

Career Notes

Transactions: <u>Selected by Cleveland in the 25th round (754th)</u> of the 2015 draft... 2015- Mahoning Valley (6/21-9/7)... 2016- Lake County (4/7-7/26), Lynchburg (7/27-9/5)... 2017- Lynchburg (4/6-5/15, 5/23-6/8, 6/24-9/4), on the DL (4/15-4/25, undisclosed injury), Columbus (5/16-5/22), Akron (6/9-6/23)... 2018- Akron (4/14-7/23, 8/2-8/8), Columbus (7/24-8/1, 8/9-9/3)... 2019- Akron (4/4-6/3, 6/10-8/16), Columbus (6/4-6/9, 8/17-9/2).

| Sing | le G | ame Car | eer Highs |
|------------|------|---------|-------------|
| Stat | # | Times | Last Time |
| R | 4 | 1 | 7/19/18 |
| н | 4 | 3 | 9/1/17 |
| 2B | 2 | 16 | 8/9/19 |
| HR | 2 | 1 | 6/7/16 |
| RBI | 4 | 6 | 5/11/19 |
| SB | 2 | 3 | 8/14/19 |
| Hit Streak | 19 | 1 | 7/16-8/5/18 |
| OB Streak | 19 | 1 | 7/16-8/5/18 |

Recognition: Postseason All-Star (2016- Midwest, OF)... Midseason All-Star (2019- Eastern; 2018- Eastern).

Highlights: 2018- had 12G hit streak from 6/25-7/7 (.380, 19x50), had 19G hit streak from 7/16-8/5 (.338, 26x77), did not commit an error all season (105G)... 2017- had 12G hit streak from 5/24-6/6 (.341, 14x41), recorded 4RBI on 5/31 at Potomac, was 4x5 with 4RBI on 9/1 at Wilmington, went 4x12 in the Carolina League Playoffs... 2016- had 4-hit game (double, 3RBI) on 5/18 vs. Dayton, went 3x4 with 2HR and 3RBI on 6/7 vs. Lansing, had 13G hit streak from 7/2-7/16 (.400, 18x45), was 4x5 (two doubles, HR) with 3RBI on 8/28 vs. Potomac, was 8x27 with an RBI in the Carolina League Playoffs... 2015- hit first career homer on 8/24 at Auburn.

Postseason: Columbus ('19), Lynchburg ('16-17), Glendale (AFL, '18).

Personal: Attended Jacksonville University.

| | | | | | - | / | | | | | | | | | | | | | |
|------|--------------------|-------|------|------|-----|-----|-------|--------|------|-----|-----|-----|----|----|------|------|------|----|-----|
| | | | | | | C | AREEF | R STAT | ISTI | CS | | | | | | | | | |
| Year | Club | Class | AVG | G | AB | R | н | 2B | 3B | HR | RBI | BB | К | SB | CS | OBP | SLG | SF | SAC |
| 15 | Mahoning Valley | SS | .222 | 61 | 230 | 19 | 51 | 5 | 3 | 1 | 18 | 6 | 17 | 0 | 2 | .247 | .283 | 1 | 7 |
| 16 | Lake County | А | .311 | 95 | 338 | 41 | 105 | 32 | 4 | 6 | 50 | 33 | 50 | 11 | 3 | .368 | .482 | 6 | 2 |
| | Lynchburg | A+ | .266 | 35 | 128 | 11 | 34 | 13 | 1 | 1 | 19 | 4 | 17 | 1 | 1 | .284 | .406 | 2 | 0 |
| 17 | Columbus | AAA | .467 | 5 | 15 | 0 | 7 | 2 | 0 | 0 | 1 | 1 | 3 | 0 | 2 | .500 | .600 | 0 | 0 |
| | Akron | AA | .268 | 11 | 41 | 2 | 11 | 1 | 0 | 0 | 2 | 3 | 8 | 0 | 0 | .318 | .293 | 0 | 0 |
| | Lynchburg | A+ | .238 | 97 | 362 | 43 | 86 | 15 | 1 | 6 | 45 | 31 | 57 | 8 | 5 | .297 | .334 | 3 | 2 |
| 18 | Akron | AA | .296 | 89 | 345 | 52 | 102 | 23 | 4 | 11 | 64 | 23 | 58 | 4 | 3 | .341 | .481 | 4 | 2 |
| | Columbus | AAA | .214 | 31 | 117 | 12 | 25 | 8 | 1 | 2 | 9 | 3 | 16 | 1 | 0 | .233 | .350 | 0 | 0 |
| 19 | Akron | AA | .273 | 111 | 421 | 51 | 115 | 23 | 1 | 8 | 50 | 28 | 52 | 7 | 1 | .321 | .390 | 3 | 1 |
| | Columbus | AAA | .203 | 20 | 64 | 6 | 13 | 3 | 0 | 1 | 7 | 5 | 5 | 1 | 1 | .261 | .297 | 0 | 0 |
| N | Vinor League Tota | .266 | 555 | 2061 | 237 | 549 | 125 | 15 | 36 | 265 | 137 | 283 | 33 | 18 | .313 | .394 | 19 | 14 | |
| N | /lajor League Tota | ls | - | 0 | 0 | 0 | 0 | 0 | 0 | 0 | 0 | 0 | 0 | 0 | 0 | - | - | 0 | 0 |





PHIL MATON

BATS: R THROWS: R HT: 6-2 WGT: 206 BIRTHDATE: 3/25/93 (27); Paducah, KY RESIDES: Chatham, IL ACQUIRED: Traded by San Diego for future considerations on 7/12/19

RHP

Last Season

Made opening day roster for San Diego, first of five stints with Padres... faced one batter in season debut on 3/29 vs. San Francisco (HR), then had apps of 1.0IP and 3.0IP before option on 4/4... roughed up in 3G (4.0IP, 3ER), recalled on 4/14... surrendered HR in each of 2G with San Diego, optioned on 4/20... pitched 3G (4.2IP, 0ER) around a one day stint in San Diego (4/30, DNP), recalled on 5/5... turned in solid 8G stretch (6.2IP, 2ER) from 5/15-5/31, optioned on 6/1... gave up 1ER in 7.0IP, recalled on 6/15... allowed at least 1ER in each of 4G from 6/16-7/1 (6.1IP, 10ER), optioned on 7/2... blew save on 7/5 at Salt Lake, snapping stretch of 18 straight conversions... traded to Cleveland on 7/12... aside from 3ER outing on 7/19 at Buffalo (1.1IP), did not allow a run with Columbus (9.1IP)... pair of stints (8/2-8/4, 8/7) with 0G for Cleveland before recall on 8/15... 0.00ERA over final 5G (7.0IP).

Career Notes

Transactions: <u>Selected by San Diego in the 20th round (597th) of the 2015 draft</u>... **2015**- Tri-City (6/17-9/7)... **2016**- Fort Wayne (4/7-6/5), on the DL (4/9-5/9, strained left oblique), Lake Elsinore (6/6-7/19, 7/21-8/23), El Paso (7/20, 8/24-9/5)... **2017**- El Paso (4/6-6/10), San Diego (6/11-10/1)... **2018**- San Diego (4/4-6/23, 7/9-9/30), on the DL (5/13-6/20, strained right lat), rehab with Lake Elsinore (6/5-6/7), San Antonio (6/8-6/20), El Paso (6/24-7/8)... **2019**- San Diego (3/28-4/3, 4/14-4/20, 4/30, 5/5-5/31, 6/15-7/1), El Paso (4/4-4/13, 4/21-4/29, 5/1-5/4, 6/1-6/14, 7/2-7/11)... traded by San Diego to Cleveland for future considerations (international bonus money) on 7/12/19</u>... Columbus (7/12-8/1, 8/5-8/6, 8/8-8/14), Cleveland (8/2-8/4, 8/7, 8/15-9/29).

Recognition: Baseball America (San Diego: 2017- 18th; 2016- 26th).

Highlights: 2018- had 0.56ERA in first 15G (16.0IP, 1ER) before DL stint... 2017- ML debut on 6/11 vs. Kansas City (1.0IP, 1K), first save on 6/17 at Milwaukee (0.2IP, 2K)... 2016- had 0.57ERA from 5/14-7/20 (31.2IP, 2ER)... 2015- had 0.64ERA over final 19G (28.1IP, 2ER) while recording 52K against 4BB.

Postseason: El Paso ('16), Tri-City ('15), Peoria (AFL, '16).

Personal: Attended Louisiana Tech University... brother, Nick, drafted by Philadelphia in '17 (7th rd.).

| | | | | | | C | ARE | ER ST | ATIS | TICS | | | | | | | | | |
|------|-------------------|-------|-----|------|-----|----|-----|-------|------|------|-------|-----|----|----|-----|------|----|-----|------|
| Year | Club | Class | W-L | ERA | G | GS | CG | SHO | SV | svo | IP | н | R | ER | HR | HB | BB | К | AVG |
| 15 | Tri-City | SS | 4-2 | 1.38 | 23 | 0 | 0 | 0 | 6 | 8 | 32.2 | 23 | 6 | 5 | 0 | 0 | 5 | 58 | .192 |
| 16 | Fort Wayne | А | 1-1 | 1.42 | 8 | 0 | 0 | 0 | 1 | 1 | 12.2 | 14 | 3 | 2 | 0 | 0 | 1 | 19 | .269 |
| | Lake Elsinore | A+ | 3-2 | 1.91 | 25 | 0 | 0 | 0 | 9 | 11 | 33.0 | 17 | 9 | 7 | 2 | 0 | 8 | 47 | .149 |
| | El Paso | AAA | 1-0 | 1.50 | 5 | 0 | 0 | 0 | 1 | 1 | 6.0 | 1 | 1 | 1 | 1 | 0 | 2 | 12 | .053 |
| 17 | El Paso | AAA | 1-1 | 2.84 | 23 | 0 | 0 | 0 | 13 | 13 | 25.1 | 22 | 10 | 8 | 1 | 0 | 8 | 31 | .234 |
| | San Diego | ML | 3-2 | 4.19 | 46 | 0 | 0 | 0 | 1 | 1 | 43.0 | 41 | 23 | 20 | 10 | 1 | 14 | 46 | .248 |
| 18 | Lake Elsinore | A+ | 0-0 | 0.00 | 1 | 0 | 0 | 0 | 0 | 0 | 1.0 | 2 | 0 | 0 | 0 | 0 | 1 | 2 | .400 |
| | San Antonio | AA | 0-0 | 1.59 | 5 | 0 | 0 | 0 | 0 | 0 | 5.2 | 5 | 1 | 1 | 1 | 0 | 1 | 7 | .227 |
| | El Paso | AAA | 0-0 | 2.84 | 6 | 0 | 0 | 0 | 2 | 2 | 6.1 | 5 | 2 | 2 | 0 | 1 | 1 | 10 | .200 |
| | San Diego | ML | 0-2 | 4.37 | 45 | 0 | 0 | 0 | 0 | 1 | 47.1 | 50 | 25 | 23 | 3 | 2 | 23 | 55 | .269 |
| 19 | El Paso | AAA | 2-1 | 2.89 | 13 | 0 | 0 | 0 | 2 | 3 | 18.2 | 17 | 6 | 6 | 2 | 2 | 6 | 30 | .250 |
| | San Diego | ML | 0-0 | 7.77 | 21 | 0 | 0 | 0 | 0 | 0 | 24.1 | 34 | 22 | 21 | 6 | 1 | 6 | 20 | .321 |
| | Columbus | AAA | 0-1 | 2.53 | 9 | 0 | 0 | 0 | 3 | 3 | 10.2 | 5 | 3 | 3 | 1 | 0 | 4 | 17 | .143 |
| | Cleveland | ML | 0-0 | 2.92 | 9 | 0 | 0 | 0 | 0 | 0 | 12.1 | 4 | 5 | 4 | 1 | 1 | 6 | 13 | .098 |
| N | Vinor League Tot | 118 | 0 | 0 | 0 | 37 | 42 | 152.0 | 111 | 41 | 35 | 8 | 3 | 37 | 233 | .200 | | | |
| N | /lajor League Tot | als | 3-4 | 4.82 | 121 | 0 | 0 | 0 | 1 | 2 | 127.0 | 129 | 75 | 68 | 20 | 5 | 49 | 134 | .259 |





KIRK MCCARTY

BATS: L THROWS: L HT: 5-10 WGT: 185 BIRTHDATE: 10/12/95 (25); Hattiesburg, MS RESIDES: Hattiesburg, MS ACQUIRED: Selected in the 7th round (222nd overall) of the 2017 draft

LH

2019 Season

Started the year on Lynchburg's DL with a strained lat... activated on 6/12 and threw 42 pitches at Wilmington (3.0IP, 2H, 4K)... gave up 24H in 16.0IP over next 4GS (10ER)... allowed 1H in 6.0IP (2BB, 6K) at Down East on 7/11, then had a brief stint on the DL (7/18-7/23)... returned from the DL and had 7GS to finish the season, posting a 7.37ERA (30.2IP, 25)... had 10K in 5.1IP at Wilmington on 8/13 (also had 5BB, career high 93 pitches)... following the season, pitched in 6G for Mesa in the Arizona Fall League (24.0IP, 17H, 8R, 8ER, 6BB, 19K).

Career Notes

Transactions: <u>Selected by Cleveland in the 7th round (222nd) of the 2017 draft</u>... **2017**- Mahoning Valley (6/25-9/4)... **2018**- Lake County (4/5-8/8), Lynchburg (8/9-9/3)... **2019**- Lynchburg (4/4-9/2), on the DL (4/4-6/11, strained lat; 7/18-7/23, injury).

Recognition: Baseball America (Cleveland: 2019- 30th).


Highlights: 2018- notched 11K (6.1IP) in win vs. West Michigan on 7/7, allowed 4ER in first 20.0IP (1BB, 17K) after promotion to High-A... **2017**- started pro career with wins in first two appearances and had a 0.49ERA (18.1IP, 1ER) in first 7G before becoming a starter.

Postseason: Lynchburg, ('18), Mahoning Valley ('17), Mesa (AFL, '19).

Personal: Attended the University of Southern Mississippi... played quarterback for Brett Favre at Oak Grove High School in Hattiesburg, Mississippi (won state title in 2013).

| | | | | | | C | ARE | ER ST | ATIS | TICS | | | | | | | | | |
|------|-------------------|-------|-------|------|----|----|-----|-------|------|------|-------|-----|-----|-----|----|----|----|-----|------|
| Year | Club | Class | W-L | ERA | G | GS | CG | SHO | SV | SVO | IP | н | R | ER | HR | HB | BB | К | AVG |
| 17 | Mahoning Valley | SS | 2-2 | 1.85 | 13 | 6 | 0 | 0 | 0 | 0 | 34.0 | 27 | 12 | 7 | 3 | 2 | 10 | 33 | .213 |
| 18 | Lake County | А | 4-9 | 4.29 | 22 | 22 | 0 | 0 | 0 | 0 | 115.1 | 120 | 60 | 55 | 14 | 2 | 34 | 132 | .270 |
| | Lynchburg | A+ | 1-2 | 3.19 | 5 | 5 | 0 | 0 | 0 | 0 | 31.0 | 26 | 12 | 11 | 2 | 4 | 4 | 29 | .234 |
| 19 | Lynchburg | A+ | 3-7 | 5.66 | 13 | 13 | 0 | 0 | 0 | 0 | 55.2 | 75 | 37 | 35 | 2 | 0 | 16 | 60 | .326 |
| ſ | Vinor League Tota | ls | 10-20 | 4.12 | 53 | 46 | 0 | 0 | 0 | 0 | 236.0 | 248 | 121 | 108 | 21 | 8 | 64 | 254 | .272 |
| N | Aajor League Tota | als | 0-0 | - | 0 | 0 | 0 | 0 | 0 | 0 | 0.0 | 0 | 0 | 0 | 0 | 0 | 0 | 0 | - |





JEAN CARLOS MEJIA RHP

BATS: R THROWS: R

HT: 6-5 WGT: 240

BIRTHDATE: 8/26/96 (24); Gaspar Hernandez, DR **RESIDES:** Gaspar Hernandez, DR **ACQUIRED:** Signed as a non-drafted free agent on 11/29/13

2019 Season

Pitched with Lynchburg... made 3GS (16.0IP, 9H, 4R, 4ER, 4BB, 21K) before going on the DL with a strained hip on 4/17... knocked around in each of 3GS (10.0IP, 13H, 12R, 11ER, 3BB, 8K) after activation on 5/14 (did not reach 4.0IP or 70 pitches in any start)... bounced back with a win on 6/1 at Frederick (5.0IP, 3H, 0R, 0ER, 1BB, 5K)... left game on 6/7 at Potomac after 2.0IP with groin discomfort... placed on the DL for the remainder of the season on 6/8, eventually undergoing surgery for a sports hernia on 6/24.

Career Notes

Transactions: <u>Signed by Cleveland as a non-drafted free agent on 11/29/13</u>... **2014**- DSL Indians (5/31-8/21)... **2015**- DSL Indians (5/30-8/22)... **2016**- DSL Indians (6/4-8/23)... **2017**- AZL Indians (6/24-8/2), Mahoning Valley (8/3-9/4)... **2018**- Lake County (4/5-8/30), on the DL (4/20-6/6, sore right elbow), Lynchburg (8/31-9/3)... **2019**- Lynchburg (4/4-9/2), on the DL (4/17-5/14, strained hip; 6/8-9/2, sports hernia).

Recognition: Baseball America (Cleveland: 2020- 30th; 2019- 17th).

Highlights: 2018- allowed HR on 6/13 vs. Lansing (first HR allowed since 6/13/15, a span of 479 batters faced), consecutive scoreless starts on 7/25 at West Michigan (7.0IP, 3H, 1BB, 10K) and 7/30 vs. Great Lakes (7.0IP, 1H, 1BB, 10K), did not allow a HR to 299TBF from 6/13-8/25... **2017**- had a 0.31ERA (29.0IP, 13H, 2R, 1ER, 5BB, 37K) over final 17G... **2016**- had a 1.95ERA (32.1IP, 7ER) aside from 6ER (1.1IP) game at the DSL Pirates on 7/7... **2015**- allowed 0ER over final 6G (14.1IP)... **2014**- recorded at least 2.0IP in 12 of 16G.

Postseason: Lynchburg ('18), Mahoning Valley ('17).

Personal: Favorite player growing up was Bartolo Colon.

| | | | | | | C | ARE | ER ST | ATIS | TICS | | | | | | | | | |
|------|--------------------|-------|-------|------|----|----|-----|-------|------|------|-------|-----|-----|----|----|----|----|-----|------|
| Year | Club | Class | W-L | ERA | G | GS | CG | SHO | SV | svo | IP | Н | R | ER | HR | HB | BB | К | AVG |
| 14 | DSL Indians | R | 3-0 | 2.70 | 16 | 0 | 0 | 0 | 1 | 2 | 33.1 | 22 | 14 | 10 | 0 | 3 | 15 | 29 | .182 |
| 15 | DSL Indians | R | 4-3 | 1.37 | 19 | 0 | 0 | 0 | 1 | 2 | 39.1 | 30 | 17 | 6 | 1 | 4 | 12 | 25 | .217 |
| 16 | DSL Indians | R | 2-4 | 3.48 | 17 | 1 | 0 | 0 | 5 | 7 | 33.2 | 33 | 21 | 13 | 0 | 3 | 5 | 22 | .239 |
| 17 | AZL Indians | R | 1-0 | 3.14 | 10 | 0 | 0 | 0 | 6 | 6 | 14.1 | 13 | 6 | 5 | 0 | 0 | 5 | 19 | .228 |
| | Mahoning Valley | / SS | 1-0 | 0.00 | 11 | 0 | 0 | 0 | 3 | 3 | 22.2 | 6 | 0 | 0 | 0 | 2 | 5 | 31 | .083 |
| 18 | Lake County | Α | 4-8 | 3.13 | 17 | 15 | 0 | 0 | 0 | 0 | 92.0 | 84 | 41 | 32 | 3 | 3 | 20 | 97 | .241 |
| | Lynchburg | A+ | 0-1 | 6.00 | 1 | 1 | 0 | 0 | 0 | 0 | 6.0 | 5 | 4 | 4 | 0 | 0 | 1 | 3 | .227 |
| 19 | Lynchburg | A+ | 3-1 | 4.09 | 8 | 8 | 0 | 0 | 0 | 0 | 33.0 | 28 | 16 | 15 | 0 | 1 | 9 | 36 | .226 |
| N | /linor League Tota | als | 18-17 | 2.79 | 99 | 25 | 0 | 0 | 16 | 20 | 274.1 | 221 | 119 | 85 | 4 | 16 | 72 | 262 | .216 |
| N | /lajor League Tota | als | 0-0 | - | 0 | 0 | 0 | 0 | 0 | 0 | 0.0 | 0 | 0 | 0 | 0 | 0 | 0 | 0 | - |



OSCAR MERCADO OF BATS: R THROWS: R HT: 6-2 WGT: 175 BIRTHDATE: 12/16/94 (26); Tampa, FL RESIDES: Tampa, FL ACQUIRED: Traded by St. Louis for OF Conner Capel and OF Jhon Torres on 7/31/18

2020 Season

Started the season with Cleveland... hit .111/.167/.111 with 3RBI through first 17G and was optioned to the alternate site on 8/17... recalled on 8/31 and hit .146/.182/.244 with a HR and 3RBI over 19G to end season... struck out in only appearance of the AL Playoffs, on 9/30 vs. New York... did not have any multi-hit games all season (had 32 in the Majors in 2019).

Career Notes Transactions: <u>Selected by St. Louis in the 2nd round (57th) of the</u> <u>2013 draft</u>... **2013**- GCL Cardinals (6/26-8/28)... **2014**- Johnson City (6/19-8/29)... **2015** Peoria (4/9-9/7)... **2016**- Palm Beach (4/7-9/4), on the DL (6/6-6/13, undisclosed injury)... **2017**- Springfield (4/6-9/4), on the DL (6/30-7/10, undisclosed injury)... **2018**- Memphis (4/5-7/30)... traded by St. Louis to Cleveland for OF Conner Capel and <u>OF Jhon Torres on 7/31/18</u>... Columbus (8/1-9/3)... **2019**- Columbus (4/4-5/13), Cleveland (5/14-9/29)... **2020**- Cleveland (7/24-8/16, 8/31-9/27).

| Sing | le G | ame Ca | <u>reer Highs</u> |
|------------|------|--------|-------------------|
| Stat | # | Times | Last Time |
| R | 3 | 10 | 6/18/19^ |
| н | 5 | 2 | 7/19/19^ |
| 2B | 2 | 11 | 9/14/19^ |
| HR | 2 | 1 | 7/15/19^ |
| RBI | 4 | 3 | 6/16/19^ |
| SB* | 4 | 1 | 4/17/19 |
| Hit Streak | 20 | 1 | 4/11-5/5/17 |
| OB Streak | 33 | 1 | 8/26/16-5/5/17 |

^-in MI B

*- 38 multi-SB games

Recognition: Midseason All-Star (2017- Texas; 2015- Midwest)... Baseball America (Cleveland: 2019- 16th, Best Defensive Out-

fielder; St. Louis: 2018-13th, Fastest Baserunner, Best Defensive Outfielder; 2016-26th, 2014-19th).

Highlights: 2019- had 11G hit streak from 4/11-4/25 (.457, 21x46), had 4SB on 4/17 at Louisville, made Major League debut on 5/14 at Chicago (AL), hit 2HR on 7/15 vs. Detroit, went 5x5 vs. Kansas City on 7/19... **2018**- went 5x5 with 2RBI and 3SB on 7/21 vs. Colorado Springs... **2017**- had 20G hit streak from 4/11-5/5 (.345, 30x87), hit a grand slam on 4/28 vs. Arkansas, had 16G hit streak from 5/20-6/6 (.394, 26x66), went 4x4 with a HR and an RBI on 6/3 vs. San Antonio... **2016**- had 3SB on 4/22 at Jupiter, transitioned from SS to CF on 7/22... **2015**- had 10G hit streaks from 4/23-5/5 and 7/31-8/12, led the Midwest League with 50SB... **2014**- went 4x6 (two doubles, triple) with 3RBI on 6/28 vs. Kingsport, collected 4RBI on 8/28 vs. Greeneville... **2013**- hit first career HR at GCL Nationals on 8/22.

Postseason: Cleveland ('20), Peoria ('15), Johnson City ('14), Surprise (AFL, '17).

Personal: Played for Colombia in the 2017 World Baseball Classic... graduated from Gaither High School in Tampa, FL.

| | | | | | | C | AREEF | R STAT | IISTI | CS | | | | | | | | | |
|------|---|-------|------|-----|-----|----|-------|--------|--------------|----|-----|-----|-----|------|------|------|------|----|-----|
| Year | Club | Class | AVG | G | AB | R | н | 2B | 3B | HR | RBI | BB | К | SB | CS | OBP | SLG | SF | SAC |
| 13 | GCL Cardinals | R | .209 | 42 | 163 | 18 | 34 | 5 | 4 | 1 | 14 | 17 | 39 | 12 | 4 | .290 | .307 | 3 | 0 |
| 14 | Johnson City | R | .224 | 60 | 245 | 41 | 55 | 9 | 1 | 3 | 25 | 20 | 37 | 26 | 7 | .303 | .306 | 1 | 0 |
| 15 | Peoria | Α | .254 | 117 | 472 | 70 | 120 | 23 | 3 | 4 | 44 | 23 | 61 | 50 | 19 | .297 | .341 | 5 | 5 |
| 16 | Palm Beach | A+ | .215 | 125 | 442 | 50 | 95 | 23 | 1 | 0 | 27 | 44 | 71 | 33 | 20 | .296 | .271 | 5 | 6 |
| 17 | Springfield | AA | .287 | 120 | 477 | 76 | 137 | 20 | 4 | 13 | 46 | 32 | 112 | 38 | 19 | .341 | .428 | 4 | 1 |
| 18 | Memphis | AAA | .285 | 100 | 382 | 73 | 109 | 21 | 1 | 8 | 42 | 36 | 64 | 31 | 8 | .351 | .408 | 3 | 2 |
| | Columbus | AAA | .252 | 32 | 103 | 12 | 26 | 5 | 1 | 0 | 5 | 13 | 23 | 6 | 4 | .342 | .320 | 0 | 2 |
| 19 | Columbus | AAA | .294 | 30 | 119 | 24 | 35 | 10 | 1 | 4 | 15 | 16 | 32 | 14 | 3 | .396 | .496 | 0 | 1 |
| | Cleveland | ML | .269 | 115 | 438 | 70 | 118 | 25 | 3 | 15 | 54 | 28 | 84 | 15 | 4 | .318 | .443 | 4 | 7 |
| 20 | Cleveland | ML | .128 | 36 | 86 | 6 | 11 | 1 | 0 | 1 | 6 | 5 | 27 | 3 | 0 | .174 | .174 | 1 | 1 |
| Ν | Minor League Totals .254 626 2403 364 611 116 16 33 218 201 439 2 | | | | | | | | | | | 210 | 84 | .321 | .357 | 21 | 17 | | |
| N | /lajor League Tot | als | .246 | 151 | 524 | 76 | 129 | 26 | 3 | 16 | 60 | 33 | 111 | 18 | 4 | .295 | .399 | 5 | 8 |





ΝΙCK ΜΙΚΟΙΑΙCΗΑΚ

BATS: R THROWS: R HT: 6-2 WGT: 205 BIRTHDATE: 11/21/97 (23); Houston, TX RESIDES: Parkland, FL ACQUIRED: Selected in the 11th round (340th overall) of the 2019 draft

RHP

2019 Season

Started pro career with the AZL Indians... notched first career save on 6/28 vs. AZL Rangers (2.0IP, 1H, 6K)... transferred to Mahoning Valley on 7/5 and walked a pair of batters in short season debut, on 7/6 vs. State College (1BB to 83TBF in all other games)... combined between AZL and Mahoning Valley, posted a 0.00ERA through first 14G (21.0IP, 11H, 3R, 3BB, 33K)... did not record a strikeout on 8/25 at Auburn (3TBF), only appearance in career without at least 1K... ended the season having faced 40 batters without issuing a walk... did not allow a HR all season (90TBF).

Career Notes

Transactions: <u>Selected by Cleveland in the 11th round (340th) of the 2019 draft</u>... **2019-** AZL Indians (6/17-7/4), Mahoning Valley (7/5-9/2).

Postseason: None.

Personal: Attended Sam Houston State University.

| | CAREER STATISTICS | | | | | | | | | | | | | | | | | |
|-------------------|-------------------|-----|------|----|----|----|-----|----|-----|------|----|---|----|----|----|----|----|------|
| Year Club | Class | W-L | ERA | G | GS | CG | SHO | sv | SVO | IP | н | R | ER | HR | HB | BB | К | AVG |
| 19 AZL Indians | R | 0-0 | 0.00 | 4 | 0 | 0 | 0 | 2 | 2 | 6.0 | 4 | 1 | 0 | 0 | 0 | 0 | 12 | .167 |
| Mahoning Valley | / SS | 1-1 | 0.47 | 13 | 0 | 0 | 0 | 3 | 3 | 19.0 | 10 | 3 | 1 | 0 | 0 | 3 | 24 | .164 |
| Minor League Tota | als | 1-1 | 0.36 | 17 | 0 | 0 | 0 | 5 | 5 | 25.0 | 14 | 4 | 1 | 0 | 0 | 3 | 36 | .165 |
| Major League Tota | als | 0-0 | - | 0 | 0 | 0 | 0 | 0 | 0 | 0.0 | 0 | 0 | 0 | 0 | 0 | 0 | 0 | - |



OWEN MILLERINFBATS: RTHROWS: RHT: 5-11WGT: 200BIRTHDATE: 11/15/96 (24); Fredonia, WIRESIDES: Fredonia, WIACQUIRED: Traded by San Diego with fiveothers for RHP Mike Clevinger and two others on 8/31/20

2019 Season

Played the whole season with Amarillo... went 4x4 with a double and an RBI on 5/13 vs. Midland... had multi-hit games in nine of 12 from 5/15-5/26 (.392, 20x51), homering in back to back games on 5/24-5/25 vs. Midland... was 4x5 with a HR and 4RBI on 6/15 vs. Tulsa... had a double at the Texas League All-Star Game on 6/25... went 4x5 with a double, triple and an RBI on 7/7 vs. Frisco... homered in consecutive games vs. Frisco on 8/2-8/3... had a 12G hit streak from 8/18-8/30 (.348, 16x46), scoring 13 runs over the stretch... ended the season on a 17G on base streak (.4250BP)... hit .256/.273/.279 in 10G of the Texas League Playoffs, including .381/.381/.429 over the opening round... played in 18G for Peoria in the Arizona Fall League, hitting .176/.194/.235 with a HR and 7RBI.

Career Notes

Transactions: Selected by San Diego in the 3rd round (84th) of the 2018 draft... 2018- Tri City (6/14-8/7), Fort Wayne (8/8-9/3), San Antonio (postseason)... 2019- Amarillo (4/4-9/2)... 2020- traded by San Diego with C Austin Hedges, RHP Cal Quantrill, OF Josh Naylor, LHP Joey Cantillo and INF Gabriel Arias to Cleveland for RHP Mike Clevinger, OF Greg Allen and a PTBNL (RHP Matt Waldron, 11/9/20) on 8/31/20.

| <u>Sing</u> | le G | ame Ca | reer Highs |
|-------------|------|--------|-----------------|
| Stat | # | Times | Last Time |
| R | 3 | 4 | 8/30/19 |
| н | 4 | 5 | 7/7/19 |
| 2B | 3 | 1 | 8/23/18 |
| RBI | 4 | 1 | 8/27/18 |
| SB | 2 | 1 | 5/18/19 |
| Hit Streak | 12 | 1 | 8/18-8/30/19 |
| OB Streak | 17 | 2 | 8/16/19-current |

Recognition: Midseason All-Star (2019- Texas; 2018- Northwest)... Batter of the Week (2019- Texas, 6/10-6/16 & 7/29-8/4)... Baseball America (Cleveland: 2021- 18th; San Diego: 2020- 12th; 2019- 23rd).

Highlights: 2018- had a 10G hit streak from 6/26-7/6 (.419, 18x43), had 4-hit game on 8/18 at Lansing, doubled three times on 8/23 at Great Lakes, went 4x6 with a pair of doubles and 4RBI on 8/27 at South Bend.

Postseason: Amarillo ('19), San Antonio ('18), Peoria (AFL, '19).

Personal: Attended Illnois State University... named All Missouri Valley Conference First Team as a junior.

| | | | | | C | AREEF | STAT | FISTI | CS | | | | | | | | | |
|-----------------|-------|------|-----|-----|-----|-------|------|--------------|----|-----|----|-----|----|----|------|------|----|-----|
| Year Club | Class | AVG | G | AB | R | Н | 2B | 3B | HR | RBI | BB | К | SB | CS | OBP | SLG | SF | SAC |
| 18 Tri City | SS | .335 | 49 | 191 | 22 | 64 | 8 | 3 | 2 | 20 | 15 | 24 | 4 | 4 | .395 | .440 | 3 | 1 |
| Fort Wayne | Α | .336 | 26 | 107 | 18 | 36 | 11 | 0 | 2 | 13 | 4 | 17 | 0 | 0 | .368 | .495 | 1 | 0 |
| 19 Amarillo | AA | .290 | 130 | 507 | 76 | 147 | 28 | 2 | 13 | 68 | 46 | 86 | 5 | 5 | .355 | .430 | 1 | 0 |
| Minor League To | tals | .307 | 205 | 805 | 116 | 247 | 47 | 5 | 17 | 101 | 65 | 127 | 9 | 9 | .367 | .441 | 5 | 1 |
| Major League To | tals | - | 0 | 0 | 0 | 0 | 0 | 0 | 0 | 0 | 0 | 0 | 0 | 0 | - | - | 0 | 0 |





Eli Morgan

BATS: R THROWS: R HT: 5-10 WGT: 190 BIRTHDATE: 5/13/96 (24); Torrance, CA RESIDES: Rancho Palos Verdes, CA ACQUIRED: Selected in the 8th round (252nd overall) of the 2017 draft

RHP

2019 Season

Began the season with Lynchburg... named Pitcher of the Week for 4/4-4/14, after turning in a pair of scoreless starts (11.0IP, 3H, 2BB, 15K)... followed up with consecutive 1ER starts (12.0IP, 8H, 2BB, 13K)... transferred to Akron on 5/6... in first 7GS (5/10-6/13) with Akron, went 5-0 with a 1.96ERA (41.1IP, 31H, 11R, 9ER, 14BB, 48K)... saw ERA jump to over 3.00 in next 4GS (18.1IP, 21H, 13R, 12ER, 8BB, 13K), but still earned call to Columbus for spot start on 7/16 at Scranton/WB (L, 5.0IP, 5H, 3R, 3ER, 2BB, 2K)... took the loss in a CG on 7/23 at Trenton (6.0IP)... following shutout performance in win vs. Binghamton on 8/3 (6.0IP, 4H, 1BB, 6K), posted a 5.60ERA over final 5G (27.1IP, 35H, 17R, 17ER, 5BB, 26K), including 5.0IP in relief of a rehabbing Danny Salazar on 8/26 at Altoona.

Career Notes

Transactions: <u>Selected by Cleveland in the 8th round (252nd) of the 2017 draft</u>... **2017**- Mahoning Valley (6/23-9/4)... **2018**- Lake County (4/5-5/15), Lynchburg (5/16-9/3)... **2019**- Lynchburg (4/4-5/5), Akron (5/6-7/15, 7/17-9/2), Columbus (7/16).

Recognition: Midseason All-Star (2019- Eastern)... Pitcher of the Week (2019- Carolina, 4/4-4/14; 2018- Carolina, 6/18-6/24 & 7/2-7/8; 2018- Midwest, 4/23-4/29)... *Baseball America* (Cleveland: 2021- 30th, Best Control; 2020- Best Changeup, Best Control; 2019- Best Changeup; 2018- 29th, Best Changeup).

Highlights: 2018- had a 1.96ERA through first 17GS (96.2IP, 62H, 23R, 21ER, 18BB, 114K), took nohitter to the 7th vs. Myrtle Beach on 6/21 (6.0IP, 1BB, 9K; lost by bullpen), recorded 10K on 7/8 vs. Wilmington (6.0IP)... **2017**- began pro career with 1ER through first 7G (15.1IP).

Postseason: Lynchburg ('18).

Personal: Attended Gonzaga University (2015-17).

| | | | | | | C | ARE | ER ST | ATIS | TICS | | | | | | | | | |
|------|-------------------|-------|-------|------|----|----|-----|-------|------|------|-------|-----|-----|-----|----|----|----|-----|------|
| Year | Club | Class | W-L | ERA | G | GS | CG | SHO | SV | svo | IP | н | R | ER | HR | HB | BB | К | AVG |
| 17 | Mahoning Valley | SS | 3-2 | 1.03 | 13 | 5 | 0 | 0 | 0 | 0 | 35.0 | 24 | 9 | 4 | 0 | 0 | 9 | 58 | .188 |
| 18 | Lake County | Α | 2-0 | 1.83 | 8 | 8 | 0 | 0 | 0 | 0 | 44.1 | 31 | 10 | 9 | 2 | 2 | 8 | 56 | .194 |
| | Lynchburg | A+ | 7-7 | 3.91 | 19 | 19 | 1 | 0 | 0 | 0 | 99.0 | 93 | 50 | 43 | 11 | 6 | 26 | 100 | .247 |
| 19 | Lynchburg | A+ | 3-1 | 1.87 | 6 | 6 | 0 | 0 | 0 | 0 | 33.2 | 19 | 7 | 7 | 3 | 1 | 5 | 40 | .165 |
| | Columbus | AAA | 0-1 | 5.40 | 1 | 1 | 0 | 0 | 0 | 0 | 5.0 | 5 | 3 | 3 | 0 | 1 | 2 | 2 | .278 |
| | Akron | AA | 6-4 | 3.79 | 19 | 18 | 1 | 0 | 0 | 0 | 102.0 | 100 | 47 | 43 | 12 | 4 | 33 | 104 | .256 |
| 1 | Vinor League Tota | ls | 21-15 | 3.08 | 66 | 57 | 2 | 0 | 0 | 0 | 319.0 | 272 | 126 | 109 | 28 | 14 | 83 | 360 | .229 |
| r | Major League Tota | als | 0-0 | - | 0 | 0 | 0 | 0 | 0 | 0 | 0.0 | 0 | 0 | 0 | 0 | 0 | 0 | 0 | - |





Scott Moss

BATS: L THROWS: L

Нт: 6-6 ____ Wgt: 225

BIRTHDATE: 10/6/94 (26); Boynton Beach, FL **RESIDES:** Deltona, FL

LH

ACQUIRED: Traded by Cincinnati with OF Yasiel Puig for RHP Trevor Bauer on 7/31/19

2019 Season

Started the year with Chattanooga... had a 6.35ERA through first 4GS (17.0IP, 15H, 13R, 12ER, 17BB, 25K)... followed up with back to back scoreless outings (11.0IP, 2H, 9BB, 17K), including no-hit bid vs. Tennessee on 5/6 (6.0IP, 4BB, 10K; bullpen allowed hit in 7th)... earned CG in rain-shortened affair vs. Pensacola on 5/11 (W, 5.0IP, 4H, 1R, 1ER, 2BB, 3K)... issued 6BB in 4.2IP on 6/2 vs. Mobile, marking 42BB in first 51.2IP of the season (had 28BB in 79.0IP thereafter)... picked up another CG in rain-shortened game at Tennessee on 6/7 (W, 6.0IP, 3H, 1R, 1ER, 2BB, 5K)... <u>traded to Cleveland on 7/31</u> and assigned to Akron... promoted to Columbus for the rest of the year on 8/16 (missed playoffs due to strained hip, no DL)... combined between Akron and Columbus, posted a 1.26ERA in 6GS (28.2IP, 15H, 5R, 4ER, 13BB, 36K), but did not record more than 5.0IP in any game... added to 40-man on 11/20.

Career Notes

Transactions: Selected by Colorado in the 38th round (1,129th) of the 2013 draft... <u>selected by</u>
<u>Cincinnati in the 4th round (108th) of the 2016 draft</u>... **2016**- Billings (7/8-9/5)... **2017**- Dayton (4/6-9/4)... **2018**- Daytona (4/5-9/3)... **2019**- Chattanooga (4/4-7/30)... <u>traded by Cincinnati with OF Yasiel Puig to</u>
<u>Cleveland for RHP Trevor Bauer on 7/31/19 (Cincinnati also traded OF Taylor Trammell to San Diego</u>
and Cleveland received OF Franmil Reyes, LHP Logan Allen and INF Victor Nova from San Diego)...
Akron (8/4-8/15)... Columbus (8/16-9/2).

Recognition: Postseason All-Star (2018- Florida State, SP)... Midseason All-Star (2019- Southern; 2017-Midwest)... Pitcher of the Week (2017- Midwest, 5/29-6/4)... *Baseball America* (Cleveland: 2021- 19th; 2020- 13th; Cincinnati: 2019- 28th; 2018- 29th).

Highlights: 2018- took no-hitter to 6th on 4/23 vs. Florida (5.0IP, 1R, 1ER, 2BB, 3K), went 7-0 with 1.42ERA over 8GS from 5/22-7/11 (44.1IP, 39H, 10R, 7ER, 13BB, 39K), was 5-0 with 1.91ERA over 7GS from 7/23-8/26 (42.1IP, 36H, 13R, 9ER, 13BB, 34K), recorded 8.0IP in win at St. Lucie on 8/3, had 10K in 5.0IP vs. Lakeland on 8/21, led the FSL in wins... **2017**- faced 298 batters without allowing a HR from 4/12-6/25, went 8-0 with a 1.49ERA in 10GS from 4/18-6/4 (54.1IP, 31H, 12R, 9ER, 19BB, 65K), had 11K in 6.0IP at South Bend on 4/23, recorded 6.0IP (3BB, 5K) of combined no-hitter on 5/20 vs. Bowling Green, had 11K in 6.2IP at Fort Wayne on 6/16, led MWL with 156K... **2016**- had 1.53ERA over 8GS (35.1IP) from 7/16-8/25.

Postseason: Daytona ('18), Dayton ('17).

Personal: Attended the University of Florida, but pitched only one season due to Tommy John surgery.

| | | | | | | C | ARE | ER ST | ATIS | TICS | | | | | | | | | |
|------|-------------------|-------|-------|------|----|----|-----|-------|------|------|-------|-----|-----|-----|----|----|-----|-----|------|
| Year | Club | Class | W-L | ERA | G | GS | CG | SHO | sv | svo | IP | н | R | ER | HR | HB | BB | К | AVG |
| 16 | Billings | R | 3-1 | 2.35 | 10 | 10 | 0 | 0 | 0 | 0 | 38.1 | 35 | 13 | 10 | 2 | 1 | 14 | 29 | .241 |
| 17 | Dayton | Α | 13-6 | 3.45 | 26 | 26 | 0 | 0 | 0 | 0 | 135.2 | 114 | 62 | 52 | 11 | 8 | 48 | 156 | .224 |
| 18 | Daytona | A+ | 15-4 | 3.68 | 25 | 25 | 0 | 0 | 0 | 0 | 132.0 | 135 | 66 | 54 | 13 | 5 | 41 | 112 | .262 |
| 19 | Chattanooga | AA | 6-5 | 3.44 | 20 | 20 | 2 | 0 | 0 | 0 | 102.0 | 84 | 45 | 39 | 7 | 3 | 57 | 123 | .227 |
| | Akron | AA | 2-0 | 0.00 | 2 | 2 | 0 | 0 | 0 | 0 | 10.0 | 3 | 1 | 0 | 0 | 0 | 5 | 13 | .091 |
| | Columbus | AAA | 2-1 | 1.93 | 4 | 4 | 0 | 0 | 0 | 0 | 18.2 | 12 | 4 | 4 | 1 | 0 | 8 | 23 | .179 |
| N | /linor League Tot | als | 41-17 | 3.28 | 87 | 87 | 2 | 0 | 0 | 0 | 436.2 | 383 | 191 | 159 | 34 | 17 | 173 | 456 | .234 |
| N | /lajor League Tot | als | 0-0 | - | 0 | 0 | 0 | 0 | 0 | 0 | 0.0 | 0 | 0 | 0 | 0 | 0 | 0 | 0 | - |





Kyle Nelson

BATS: L THROWS: L HT: 6-1 WGT: 175 BIRTHDATE: 7/8/96 (24); San Francisco, CA RESIDES: San Francisco, CA ACQUIRED: Selected in the 15th round (462nd overall) of the 2017 draft

LHP

2019-20 Seasons

Started the season with Lynchburg... allowed only four baserunners in 8G with Lynchburg (9.1IP, 3H, 1HB, 17K) and was transferred to Akron on 5/3... issued first unintentional walk of the season on 5/18 at Richmond, snapping streak of 89 batters faced (streak began after consecutive walks on 8/5/18)... did not allow first earned run until 6/4 vs. Reading (18G, 22.0IP prior)... allowed HR on 6/4 vs. Reading, snapping streak of 312 batters faced (8/12/17)... combined between Lynchburg and Akron, had a 0.33ERA (27.1IP, 1ER) and 0.48WHIP (9H, 4BB, 45K) through first 23G (4/5-6/16)... starting with 3ER outing on 6/19 at Reading (1.1IP), posted a 9.00ERA (8.0IP, 8ER) and 2.00WHIP (11H, 5BB, 8K) over final 8G with Akron (6/19-7/30)... transferred to Columbus on 8/1... surrendered a HR in Triple-A debut, vs. Louisville on 8/1, then did not allow a run over next 6G (7.0IP, 4H, 3BB, 8K), including first career start, 8/15 at Gwinnett (1.1IP)... pitched 4G in the IL Playoffs (5.0IP, 6H, 2R, 2ER, 1BB, 8K)... **||2020||**... had contract purchased on 9/6... made Major League debut on 9/10 vs. Kansas City, retiring first two batters faced (0.2IP, 3H, 4R, 4ER, 1BB, 0K)... did not appear again and was optioned on 9/16.

Career Notes

Transactions: <u>Selected by Cleveland in the 15th round (462nd) of the 2017 draft</u>... **2017**- Mahoning Valley (6/28-9/4)... **2018**- Lake County (4/5-7/31), on the DL (5/27-6/6, injury; 7/7-7/14, injury), Lynchburg (8/1-9/3)... **2019**- Lynchburg (4/4-5/2), Akron (5/3-7/31), on the DL (7/16-7/30, injury), Columbus (8/1-9/2)... **2020**- Cleveland (9/9-9/15).

Recognition: Midseason All-Star (2019- Eastern; 2018- Midwest)... Baseball America (Cleveland: 2021-Best Slider; 2020- Best Slider; 2019- Best Slider).

Highlights: 2018- did not allow an earned run through first 11G (19.1IP, 12H, 1R, 2BB, 24K), won three consecutive appearances from 8/19-8/26 (4.0IP, 1H, 6K)... **2017**- posted a 0.63ERA over final 8G of the season (14.1IP, 6H, 2R, 1EB, 1BB, 26K).

Postseason: Columbus ('19), Lynchburg ('18), Mahoning Valley ('17).

Personal: Attended the University of California, Santa Barbara (teammates with Shane Bieber).

| | | | | | | | | | | | | | | | | | | _ |
|------------------|--|--|--|--|--|--|---|--|---|---|--|--|---|--|--|--|--|---|
| | | | | | | | | | | | | | | | | | | |
| Club | Class | W-L | ERA | G | GS | CG | SHO | SV | svo | IP | н | R | ER | HR | HB | BB | К | AVG |
| Mahoning Valley | SS | 3-2 | 2.48 | 19 | 0 | 0 | 0 | 4 | 7 | 29.0 | 21 | 12 | 8 | 3 | 2 | 8 | 40 | .193 |
| Lake County | А | 3-1 | 0.76 | 25 | 0 | 0 | 0 | 6 | 7 | 35.1 | 28 | 6 | 3 | 0 | 0 | 2 | 51 | .211 |
| Lynchburg | A+ | 3-0 | 4.35 | 10 | 0 | 0 | 0 | 0 | 1 | 10.1 | 9 | 6 | 5 | 0 | 0 | 7 | 16 | .243 |
| Lynchburg | A+ | 1-0 | 0.00 | 8 | 0 | 0 | 0 | 3 | 3 | 9.1 | 3 | 0 | 0 | 0 | 1 | 0 | 17 | .097 |
| Akron | AA | 1-4 | 3.12 | 23 | 0 | 0 | 0 | 3 | 5 | 26.0 | 17 | 12 | 9 | 3 | 3 | 9 | 36 | .183 |
| Columbus | AAA | 2-0 | 2.25 | 11 | 1 | 0 | 0 | 1 | 1 | 12.0 | 8 | 3 | 3 | 2 | 1 | 5 | 16 | .190 |
| Cleveland | ML | 0-0 | 54.00 | 1 | 0 | 0 | 0 | 0 | 0 | 0.2 | 3 | 4 | 4 | 1 | 0 | 1 | 0 | .600 |
| inor League Tota | ls | 13-7 | 2.07 | 96 | 1 | 0 | 0 | 17 | 24 | 122.0 | 86 | 39 | 28 | 8 | 7 | 31 | 176 | .193 |
| ajor League Tota | ls | 0-0 | 54.00 | 1 | 0 | 0 | 0 | 0 | 0 | 0.2 | 3 | 4 | 4 | 1 | 0 | 1 | 0 | .600 |
| | Mahoning Valley Lake County Lynchburg Lynchburg Akron Columbus Cleveland inor League Tota | Mahoning Valley SS Lake County A Lynchburg A+ Lynchburg A+ Akron AA Columbus AAA | Mahoning Valley SS 3-2 Lake County A 3-1 Lynchburg A+ 3-0 Lynchburg A+ 1-0 Akron AA 2-0 Cleveland ML 0-0 inor League Totals 13-7 | Mahoning Valley SS 3-2 2.48 Lake County A 3-1 0.76 Lynchburg A+ 3-0 4.35 Lynchburg A+ 1-0 0.00 Akron AA 1-4 3.12 Columbus AAA 2-0 2.25 Cleveland ML 0-0 54.00 inor League Totals 13-7 2.07 | Mahoning Valley SS 3-2 2.48 19 Lake County A 3-1 0.76 25 Lynchburg A+ 3-0 4.35 10 Lynchburg A+ 1-0 0.00 8 Akron AA 1-4 3.12 23 Columbus AAA 2-0 2.25 11 Cleveland ML 0-0 54.00 1 inor League Totals 13-7 2.07 96 | Club Class W-L ERA G GS Mahoning Valley SS 3-2 2.48 19 0 .ake County A 3-1 0.76 25 0 .ynchburg A+ 3-0 4.35 10 0 .ynchburg A+ 1-0 0.00 8 0 Akron AA 1-4 3.12 23 0 Columbus AA 2-0 2.25 1.1 1 Cleveland ML 0-0 54.00 1 0 inor League Totals 13-7 2.07 96 1 | Club Class W-L ERA G GS CG Mahoning Valley SS 3-2 2.48 19 0 0 .ake County A 3-1 0.76 25 0 0 .ynchburg A+ 3-0 4.35 10 0 0 .ynchburg A+ 1-0 0.00 8 0 0 Akron AA 1-4 3.12 23 0 0 Columbus AAA 2-0 2.25 11 1 0 Cleveland ML 0-0 54.00 1 0 0 inor League Totals 13-7 2.07 96 1 0 | Club Class W-L ERA G GS CG SHO Mahoning Valley SS 3-2 2.48 19 0 0 0 Lake County A 3-1 0.76 25 0 0 0 Lynchburg A+ 3-0 4.35 10 0 0 0 Lynchburg A+ 1-0 0.00 8 0 0 0 Akron AA 1-4 3.12 23 0 0 0 Columbus AA 2-0 2.25 11 1 0 0 Cleveland ML 0-0 54.00 1 0 0 0 inor League Totals 13-7 2.07 96 1 0 0 | Club Class W-L ERA G GS CG SHO SV Mahoning Valley SS 3-2 2.48 19 0 0 0 4 .ake County A 3-1 0.76 25 0 0 0 6 .ynchburg A+ 3-0 4.35 10 0 0 0 3 Akron AA 1-0 0.00 8 0 0 3 Columbus AA 2-0 2.25 11 1 0 0 1 Cleveland ML 0-0 54.00 1 0 0 1 inor League Totals 13-7 2.07 96 1 0 0 17 | Mahoning Valley SS 3-2 2.48 19 0 0 0 4 7 Lake County A 3-1 0.76 25 0 0 0 6 7 Lynchburg A+ 3-0 4.35 10 0 0 0 1 Lynchburg A+ 1-0 0.00 8 0 0 3 3 Akron AA 1-4 3.12 23 0 0 3 5 Columbus AAA 2-0 2.25 11 1 0 0 1 Cleveland ML 0-0 54.00 1 0 0 0 0 inor League Totals 13-7 2.07 96 1 0 0 17 | Club Class W-L FRA G GS CG SHO SV VIP Mahoning Valley SS 3-2 2.48 19 0 0 0 4 7 29.0 Lake County A 3-1 0.76 25 0 0 0 6 7 35.1 Lynchburg A+ 3-0 4.35 10 0 0 0 0 1 10.1 Lynchburg A+ 1-0 0.00 8 0 0 0 3 3 9.1 Akron AA 1-4 3.12 2.3 0 0 0 3 5 26.0 Columbus AAA 2-0 2.2 11 1 0 0 1 12.0 Cleveland ML 0-0 54.00 1 0 0 1 12.0 inor League Totals 13-7 2.07 96 1 0 | Club Class W-L ERA G GS CG SHO SV IP H Mahoning Valley SS 3-2 2.48 19 0 0 4 7 29.0 21 Lake County A 3-1 0.76 25 0 0 0 6 7 35.1 28 Lynchburg A+ 3-0 4.35 10 0 0 0 0 1 10.1 9 Lynchburg A+ 1-0 0.00 8 0 0 0 3 3 9.1 3 Akron AA 1-4 3.12 23 0 0 0 3 5 26.0 17 23 26.0 17 20 8 Columbus AA 2-0 2.25 11 1 0 0 0 0 0 0 0 0 0 0 0 0 0 | Club Class W-L ERA G GS CG S-V S-V IP H R Mahoning Valley SS 3-2 2.48 19 0 0 0 4 7 29.0 21 12 Lake County A 3-1 0.76 25 0 0 0 4 7 29.0 21 12 Lake County A 3-1 0.76 25 0 0 0 1 10.1 9 6 Lynchburg A+ 3-0 4.35 10 0 0 0 1 10.1 9 6 Lynchburg A+ 1-0 0.00 8 0 0 0 3 3 9.1 3 0 Akron AA 1-4 3.12 23 0 0 0 0 1 1 1.20 8 3 Columbus AA 2-0 | Club Class W-L ERA G GS CG SHO SV SVO IP H R ER Mahoning Valley SS 3-2 2.48 19 0 0 0 4 7 29.0 21 12 8 .ake County A 3-1 0.76 25 0 0 0 6 7 35.1 28 6 3 .ynchburg A+ 3-0 4.35 10 0 0 0 1 10.1 9 6 5 .ynchburg A+ 1-0 0.00 8 0 0 3 3 9.1 3 0 0 Akron AA 1-4 3.12 23 0 0 1 1 1.0 8 3 3 2.0 1 1 1.0 8 3 3 3 3 3 3 3 3 3 3 3 <td>Club Class W-L ERA G GS CG SHO SV IP H R ER HR Mahoning Valley SS 3-2 2.48 19 0 0 4 7 29.0 21 12 8 3 .ake County A 3-1 0.76 25 0 0 0 6 7 35.1 28 6 3 0 .ynchburg A+ 3-0 4.35 10 0 0 0 1 10.1 9 6 5 0 .ynchburg A+ 1-0 0.00 8 0 0 3 3 9.1 3 0 0 0 0 3 5 26.0 17 12 9 3 3 2 2 2 2 1 1 0 0 1 1 20 8 3 3 2 2 2 <td< td=""><td>Club Class W-L ERA G G G G SV SV IP H R ER HR HB Mahoning Valley SS 3-2 2.48 19 0 0 4 7 29.0 21 12 8 3 2 ake County A 3-1 0.76 25 0 0 0 1 10.1 9 6 5 0 0 ynchburg A+ 3-0 4.35 10 0 0 0 0 1 10.1 9 6 5 0 0 ynchburg A+ 1-0 0.00 8 0 0 0 3 3 9.1 3 0 0 1 1 0 0 1 1 0 0 1 1 0 0 1 0 0 1 1 0 0 1 1 0</td><td>Club Class W-L ERA G GS CG SHO SV VO IP H R ER HR BB Mahoning Valley SS 3-2 2.48 19 0 0 0 4 7 29.0 21 12 8 3 2 8 ake County A 3-1 0.76 25 0 0 0 6 7 35.1 28 6 3 0 0 2 ynchburg A+ 3-0 4.35 10 0 0 0 1 10.1 9 6 5 0 0 7 ynchburg A+ 1-0 0.00 8 0 0 0 3 9.1 10.1 9 6 50 0 7 ynchburg A+ 1-0 0.00 8 3 9.1 3 9 3 3 9 3 3</td><td>Club Class W-L ERA G GS CG SHO SV IP H R ER HR HB BB K Mahoning Valley SS 3-2 2.48 19 0 0 4 7 29.0 21 12 8 3 2 8 40 .ake County A 3-1 0.76 25 0 0 6 7 35.1 28 6 3 0 0 2 51 .ynchburg A+ 3-0 4.35 10 0 0 0 1 10.1 9 6 5 0 0 16 .ynchburg A+ 1-0 0.00 8 0 0 3 3 9.1 3 0 0 17 16 .ynchburg AA 1-4 3.12 23 0 0 0 3 5 26.0 1 1 <td< td=""></td<></td></td<></td> | Club Class W-L ERA G GS CG SHO SV IP H R ER HR Mahoning Valley SS 3-2 2.48 19 0 0 4 7 29.0 21 12 8 3 .ake County A 3-1 0.76 25 0 0 0 6 7 35.1 28 6 3 0 .ynchburg A+ 3-0 4.35 10 0 0 0 1 10.1 9 6 5 0 .ynchburg A+ 1-0 0.00 8 0 0 3 3 9.1 3 0 0 0 0 3 5 26.0 17 12 9 3 3 2 2 2 2 1 1 0 0 1 1 20 8 3 3 2 2 2 <td< td=""><td>Club Class W-L ERA G G G G SV SV IP H R ER HR HB Mahoning Valley SS 3-2 2.48 19 0 0 4 7 29.0 21 12 8 3 2 ake County A 3-1 0.76 25 0 0 0 1 10.1 9 6 5 0 0 ynchburg A+ 3-0 4.35 10 0 0 0 0 1 10.1 9 6 5 0 0 ynchburg A+ 1-0 0.00 8 0 0 0 3 3 9.1 3 0 0 1 1 0 0 1 1 0 0 1 1 0 0 1 0 0 1 1 0 0 1 1 0</td><td>Club Class W-L ERA G GS CG SHO SV VO IP H R ER HR BB Mahoning Valley SS 3-2 2.48 19 0 0 0 4 7 29.0 21 12 8 3 2 8 ake County A 3-1 0.76 25 0 0 0 6 7 35.1 28 6 3 0 0 2 ynchburg A+ 3-0 4.35 10 0 0 0 1 10.1 9 6 5 0 0 7 ynchburg A+ 1-0 0.00 8 0 0 0 3 9.1 10.1 9 6 50 0 7 ynchburg A+ 1-0 0.00 8 3 9.1 3 9 3 3 9 3 3</td><td>Club Class W-L ERA G GS CG SHO SV IP H R ER HR HB BB K Mahoning Valley SS 3-2 2.48 19 0 0 4 7 29.0 21 12 8 3 2 8 40 .ake County A 3-1 0.76 25 0 0 6 7 35.1 28 6 3 0 0 2 51 .ynchburg A+ 3-0 4.35 10 0 0 0 1 10.1 9 6 5 0 0 16 .ynchburg A+ 1-0 0.00 8 0 0 3 3 9.1 3 0 0 17 16 .ynchburg AA 1-4 3.12 23 0 0 0 3 5 26.0 1 1 <td< td=""></td<></td></td<> | Club Class W-L ERA G G G G SV SV IP H R ER HR HB Mahoning Valley SS 3-2 2.48 19 0 0 4 7 29.0 21 12 8 3 2 ake County A 3-1 0.76 25 0 0 0 1 10.1 9 6 5 0 0 ynchburg A+ 3-0 4.35 10 0 0 0 0 1 10.1 9 6 5 0 0 ynchburg A+ 1-0 0.00 8 0 0 0 3 3 9.1 3 0 0 1 1 0 0 1 1 0 0 1 1 0 0 1 0 0 1 1 0 0 1 1 0 | Club Class W-L ERA G GS CG SHO SV VO IP H R ER HR BB Mahoning Valley SS 3-2 2.48 19 0 0 0 4 7 29.0 21 12 8 3 2 8 ake County A 3-1 0.76 25 0 0 0 6 7 35.1 28 6 3 0 0 2 ynchburg A+ 3-0 4.35 10 0 0 0 1 10.1 9 6 5 0 0 7 ynchburg A+ 1-0 0.00 8 0 0 0 3 9.1 10.1 9 6 50 0 7 ynchburg A+ 1-0 0.00 8 3 9.1 3 9 3 3 9 3 3 | Club Class W-L ERA G GS CG SHO SV IP H R ER HR HB BB K Mahoning Valley SS 3-2 2.48 19 0 0 4 7 29.0 21 12 8 3 2 8 40 .ake County A 3-1 0.76 25 0 0 6 7 35.1 28 6 3 0 0 2 51 .ynchburg A+ 3-0 4.35 10 0 0 0 1 10.1 9 6 5 0 0 16 .ynchburg A+ 1-0 0.00 8 0 0 3 3 9.1 3 0 0 17 16 .ynchburg AA 1-4 3.12 23 0 0 0 3 5 26.0 1 1 <td< td=""></td<> |





BLAKE PARKER

BATS: R THROWS: R HT: 6-3 WGT: 225 BIRTHDATE: 6/19/85 (35); Fayetteville, AR RESIDES: Fayetteville, AR ACQUIRED: Signed as a minor league free agent on 2/16/21

RHI

2020 Season

Began the year at Philadelphia's alternate training site... had contract purchased by Philadelphia on 8/11... had a 0.00RA through first 8G (9.2IP, 6H, 1R, 5BB, 14K)... allowed 3ER at New York (NL) on 9/6 after surrendering a pair of HR (only game with multiple ER)... made third career start on 9/11 at Miami (2.0IP, 3K)... notched a season best 4K in 1.1IP (1BB) at Miami on 9/14.

Career Notes

Transactions: Selected by Chicago (NL) in the 16th round (479th) of the 2006 draft... **2012**- Chicago (5/17-10/3), on the DL (6/2-8/27; sore right elbow; 9/7-10/3, bruised right elbow), rehab with Iowa (8/6-8/27)... **2013**- Chicago (6/1-9/29)... **2014**- Chicago (4/13-4/23, 5/27-5/28, 7/6-7/10, 7/26-7/29, 8/1-8/4, 8/21, 9/1-9/28)... **2015**- signed by Seattle as a minor league free agent on 12/17/15... **2016**- Seattle (8/4-8/5)... claimed by New York (AL) off waivers from Seattle on 8/9/16... New York (8/10-10/2)... claimed by Los Angeles (AL) off waivers from New York (AL) on 10/5/16... claimed by Milwaukee off waivers from Los Angeles (AL) on 11/23/16... claimed by Los Angeles (AL) off waivers from Milwaukee off waivers from Los Angeles (AL) on 11/23/16... **2018**- Los Angeles (3/29-9/30)... **2019**- signed by Minnesota as a Major League free agent on 1/14/19... Minnesota (3/28-7/23)... signed by Philadelphia as a Major League free agent on 7/30/19... Philadelphia (7/30-9/29)... **2020**- Philadelphia (8/11-9/27)... **2021**- signed by Cleveland as a minor league free agent on 2/16/21.

| | | | | | | C | ARE | ER ST | ATIS | TICS | | | | | | | | | |
|------|-------------------|-------|-------|---------------------|-----|--------|-----|--------|-----------|-----------|-----------------------|-------------------|-----|-----|----|----|------------------|-------------------|------|
| Year | Club | Class | W-L | ERA | G | GS | CG | SHO | SV | svo | IP | Н | R | ER | HR | HB | BB | К | AVG |
| 07 | AZL Cubs | R | 1-0 | 1.80 | 11 | 0 | 0 | 0 | 2 | 5 | 15.0 | 10 | 6 | 3 | 0 | 1 | 3 | 14 | .185 |
| | Boise | SS | 1-0 | 3.18 | 8 | 0 | 0 | 0 | 0 | 1 | 11.1 | 15 | 5 | 4 | 0 | 5 | 7 | 10 | .319 |
| 08 | Peoria | А | 3-0 | 1.33 | 23 | 0 | 0 | 0 | 3 | 4 | 47.1 | 32 | 8 | 7 | 2 | 1 | 18 | 51 | .193 |
| | Daytona | A+ | 1-2 | 3.38 | 20 | 0 | 0 | 0 | 9 | 12 | 21.1 | 17 | 8 | 8 | 0 | 1 | 10 | 21 | .221 |
| | lowa | AAA | 0-0 | 6.00 | 2 | 0 | 0 | 0 | 0 | 0 | 3.0 | 1 | 2 | 2 | 1 | 0 | 2 | 3 | .091 |
| 09 | Tennessee | AA | 0-0 | 1.46 | 10 | 0 | 0 | 0 | 3 | 3 | 12.1 | 8 | 2 | 2 | 0 | 0 | 8 | 19 | .195 |
| | lowa | AAA | 2-3 | 3.00 | 45 | 0 | 0 | 0 | 22 | 23 | 51.0 | 36 | 20 | 17 | 3 | 3 | 27 | 58 | .196 |
| 10 | Tennessee | AA | 0-1 | 2.65 | 13 | 0 | 0 | 0 | 5 | 5 | 17.0 | 11 | 5 | 5 | 0 | 0 | 6 | 25 | .183 |
| | lowa | AAA | 1-4 | 4.74 | 35 | 0 | 0 | 0 | 2 | 5 | 49.1 | 52 | 30 | 26 | 9 | 1 | 28 | 42 | .280 |
| 11 | Tennessee | AA | 1-2 | 4.13 | 16 | 0 | 0 | 0 | 3 | 4 | 24.0 | 20 | 14 | 11 | 1 | 1 | 13 | 20 | .227 |
| | lowa | AAA | 3-3 | 2.81 | 37 | 0 | 0 | 0 | 4 | 6 | 51.1 | 37 | 16 | 16 | 5 | 2 | 27 | 60 | .201 |
| 12 | lowa | AAA | 1-1 | 3.42 | 21 | 0 | 0 | 0 | 6 | 7 | 23.2 | 16 | 9 | 9 | 3 | 0 | 6 | 22 | .190 |
| | Chicago (NL) | ML | 0-0 | 6.00 | 7 | 0 | 0 | 0 | 0 | 0 | 6.0 | 10 | 7 | 4 | 3 | 0 | 5 | 6 | .370 |
| 13 | lowa | AAA | 0-1 | 2.04 | 16 | 0 | 0 | 0 | 7 | 8 | 17.2 | 8 | 4 | 4 | 1 | 1 | 10 | 26 | .133 |
| | Chicago (NL) | ML | 1-2 | 2.72 | 49 | 0 | 0 | 0 | 1 | 1 | 46.1 | 39 | 17 | 14 | 4 | 2 | 15 | 55 | .220 |
| 14 | lowa | AAA | 0-1 | 1.77 | 35 | 0 | 0 | 0 | 25 | 27 | 35.2 | 28 | 8 | 7 | 3 | 0 | 13 | 52 | .214 |
| | Chicago (NL) | ML | 1-1 | 5.14 | 18 | 0 | 0 | 0 | 0 | 0 | 21.0 | 24 | 13 | 12 | 3 | 0 | 4 | 24 | .279 |
| 15 | lowa | AAA | 0-0 | 2.70 | 3 | 0 | 0 | 0 | 0 | 1 | 3.1 | 1 | 1 | 1 | 0 | 0 | 3 | 1 | .100 |
| 16 | Tacoma | AAA | 1-2 | 2.72 | 38 | 0 | 0 | 0 | 19 | 21 | 39.2 | 24 | 13 | 12 | 4 | 1 | 11 | 56 | .175 |
| | Seattle | ML | 0-0 | 0.00 | 1 | 0 | 0 | 0 | 0 | 0 | 1.0 | 1 | 0 | 0 | 0 | 0 | 1 | 0 | .250 |
| | New York (AL) | ML | 1-0 | 4.96 | 16 | 0 | 0 | 0 | 1 | 1 | 16.1 | 16 | 9 | 9 | 1 | 2 | 8 | 15 | .250 |
| 17 | Los Angeles (AL) | | 3-3 | 2.54 | 71 | 0 | 0 | 0 | 8 | 11 | 67.1 | 40 | 20 | 19 | 7 | 1 | 16 | 86 | .172 |
| 18 | Los Angeles (AL) | | 2-1 | 3.26 | 67 | 0 | 0 | 0 | 14 | 17 | 66.1 | 63 | 24 | 24 | 12 | 3 | 19 | 70 | .249 |
| 19 | Minnesota | ML | 1-2 | 4.21 | 37 | 0 | 0 | 0 | 10 | 11 | 36.1 | 34 | 18 | 17 | 7 | 2 | 16 | 34 | .246 |
| 20 | Philadelphia | ML | 2-1 | 5.04 | 23 | 2 | 0 | 0 | 0 | 0 | 25.0 | 19 | 14 | 14 | 6 | 1 | 6 | 31 | .216 |
| 20 | Philadelphia | ML | 3-0 | 2.81 | 14 | 1 | 0 | 0 | 0 | 1 | 16.0 | 12 | 7 | 5 | 2 | 0 | 9 | 25 | .203 |
| | Ainor League Tota | | 15-20 | 2.85 3.52 | 333 | 0 3 | 0 | 0 0 | 110 34 | 132 42 | 423.0 301.2 | 316 258 | 151 | 134 | 32 | 17 | 192 99 | 480 346 | .208 |
| N | Aajor League Tota | 115 | 14-10 | 3.52 | 303 | 3 | 0 | U | 54 | 42 | 301.2 | 238 | 129 | 118 | 45 | 11 | 99 | 546 | .229 |



HAROLD RAMIREZ

OF

BATS: R THROWS: R HT: 5-10 WGT: 232 BIRTHDATE: 9/6/94 (26); Cartagena, COL RESIDES: Cartagena, COL ACQUIRED: Claimed off waivers from Miami on 2/24/21



2020 Season

Began the season with Miami... placed on the DL with a medical condition on 7/27... activated and played in one game before going back on the DL with a strained left hamstring on 9/6... transferred to the 60-day DL on 9/7 for the rest of the year.

Career Notes

Transactions: Signed by Pittsburgh as a non-drafted free agent on 7/2/11... 2012- GCL Pirates (7/6-8/25)... 2013- Jamestown (6/17-9/4)... 2014- West Virginia (4/2-9/8), on the DL (4/7-5/7, strained hamstring; 7/3-9/8, strained hamstring)... 2015- Bradenton (5/26-9/7)... 2016- Altoona (4/7-7/31)... traded by Pittsburgh with LHP Francisco Liriano and C Reese McGuire to Toronto for RHP Drew Hutchison on 8/1/16... New Hampshire (8/1-9/5), on the DL (8/4-9/5, injured left knee)... 2017- New Hampshire (4/6-9/4)... 2018-

| le G | ame Ca | reer Highs |
|------|---------------------------------------|---|
| # | Times | Last Time |
| 3 | 8 | 8/30/19* |
| 4 | 6 | 5/4/19 |
| 3 | 1 | 7/26/18 |
| 2 | 1 | 4/22/16 |
| 4 | 5 | 7/31/18 |
| 2 | 10 | 8/31/18 |
| 28 | 1 | 6/5/14-5/31/15 |
| 28 | 1 | 6/5/14-5/31/15 |
| | # 3 4 3 2 4 2 28 | 3 8 4 6 3 1 2 1 4 5 2 10 28 1 |

*- in MLB

New Hampshire (4/5-9/3)... <u>signed by Miami as a minor league free agent on 12/3/18</u>... **2019**- New Orleans (4/4-5/10), Miami (5/11-9/29)... **2020**- Miami (7/24-9/27), <u>on the DL (7/27-9/4, medical; 9/6-9/27, strained left hamstring)</u>... <u>claimed by Cleveland off waivers from Miami on 2/24/21</u>.

Recognition: Playoff Most Valuable Player (2018- Eastern)... Postseason All-Star (2018- Eastern)... Midseason All-Star (2016- Eastern; 2013- New York-Penn)... Batter of the Week (2015- Florida, 7/20-7/26)... *Baseball America* (Toronto: 2018- 22nd; 2017- 13th; Pittsburgh: 2016- 5th, Best Hitter for Average; 2015- 10th; 2014- 9th; 2013- 28th, Fastest Baserunner).

Highlights: 2019- made ML debut on 5/11 at New York (NL), had a 10G hit streak from 5/21-5/30 (.450, 18x40)... **2018**- hit .365 (57x156) over final 38G to win EL batting title, hit .400 (8x20) with 5RBI in EL Playoffs... **2016**- tripled twice (4RBI) on 4/22 vs. Richmond, had 15G hit streak from 7/6-7/23 (.439, 25x57)... **2015**- had multi-hit games in 31 of 80... **2014**- had 23G hit streak to end year (extended to 28 to begin 2015, .373, 44x118)... **2013**- hit .390 (46x118) over 30G from 6/25-7/26.

Postseason: New Hampshire ('18), Jamestown ('13), GCL ('12), Caracas (VWL, '18), Mazatlan (MWL, '15).

| | | | | | | C | AREEF | R STAT | ISTI | CS | | | | | | | | | |
|------|--------------------|-------|------|-----|------|-----|-------|--------|------|----|-----|-----|-----|----|----|------|-------|----|-----|
| Year | Club | Class | AVG | G | AB | R | Н | 2B | 3B | HR | RBI | BB | К | SB | CS | OBP | SLG | SF | SAC |
| 12 | GCL Pirates | R | .259 | 39 | 135 | 18 | 35 | 5 | 1 | 1 | 12 | 6 | 20 | 9 | 5 | .310 | .333 | 0 | 1 |
| 13 | Jamestown | SS | .285 | 71 | 274 | 42 | 78 | 11 | 4 | 5 | 40 | 23 | 52 | 23 | 11 | .354 | .409 | 3 | 2 |
| 14 | West Virginia | Α | .309 | 49 | 204 | 30 | 63 | 14 | 1 | 1 | 24 | 11 | 35 | 12 | 3 | .364 | .402 | 2 | 1 |
| 15 | Bradenton | A+ | .337 | 80 | 306 | 45 | 103 | 13 | 6 | 4 | 47 | 25 | 48 | 22 | 15 | .399 | .458 | 3 | 1 |
| 16 | Altoona | AA | .306 | 98 | 379 | 58 | 116 | 16 | 7 | 2 | 49 | 21 | 66 | 7 | 10 | .354 | .401 | 3 | 2 |
| | New Hampshire | AA | .750 | 1 | 4 | 2 | 3 | 1 | 0 | 0 | 1 | 1 | 0 | 0 | 0 | .800 | 1.000 | 0 | 0 |
| 17 | New Hampshire | AA | .266 | 121 | 444 | 46 | 118 | 19 | 2 | 6 | 53 | 32 | 65 | 5 | 3 | .320 | .358 | 5 | 2 |
| 18 | New Hampshire | AA | .320 | 120 | 463 | 60 | 148 | 37 | 0 | 11 | 70 | 27 | 88 | 16 | 2 | .365 | .471 | 5 | 1 |
| 19 | New Orleans | AAA | .355 | 31 | 110 | 19 | 39 | 12 | 1 | 4 | 14 | 6 | 19 | 1 | 1 | .408 | .591 | 0 | 0 |
| | Miami | ML | .276 | 119 | 421 | 54 | 116 | 20 | 3 | 11 | 50 | 18 | 91 | 2 | 1 | .312 | .416 | 1 | 0 |
| 20 | Miami | ML | .200 | 3 | 10 | 2 | 2 | 0 | 0 | 0 | 1 | 1 | 2 | 0 | 1 | .273 | .200 | 0 | 0 |
| Ν | /linor League Tota | ls | .303 | 610 | 2319 | 320 | 703 | 128 | 22 | 34 | 310 | 152 | 393 | 95 | 50 | .358 | .421 | 21 | 10 |
| N | lajor League Tota | als | .274 | 122 | 431 | 56 | 118 | 20 | 3 | 11 | 51 | 19 | 93 | 2 | 2 | .311 | .411 | 1 | 0 |



RENE RIVERA

BATS: R THROWS: R HT: 5-10 WGT: 215 BIRTHDATE: 7/31/83 (37); Bayamon, PR RESIDES: Bayamon, PR ACQUIRED: Signed as a minor league free agent on 4/14/21



Career Notes

Transactions: Selected by Seattle in the 2nd round (49th) of the 2001 draft... 2007- signed by Los Angeles (NL) as a minor league free agent on 11/29/07... 2008- signed by New York (NL) as a minor league free agent on 11/20/08...
2010- signed by New York (AL) as a minor league free agent on 5/21/10... signed by Minesota as a minor league free agent on 12/23/10... 2012- signed by San Diego as a minor league free agent on 12/12/12... 2014- traded by San Diego with INF Jake Bauers and RHP Burch Smith to Tampa Bay for OF Wil Myers, C Ryan Hanigan, LHP Jose Castillo and RHP Gerardo Reyes on 12/19/14... 2016- signed by New York (NL) as a minor league free agent on 4/5/16...
2017- claimed by Chicago (NL) off waivers from New York (NL) on 8/19/17... 2018- signed by Los Angeles (AL) as a minor league free agent on 12/19... 2019- signed by San Trancisco as a minor league free agent on 2/12/19... signed by New York (NL) as a minor league free agent on 3/21/19... 2019- signed by San Trancisco as a minor league free agent on 2/12/19... signed by New York (NL) as a minor league free agent on 3/21/19... 2019- signed by San Trancisco as a minor league free agent on 2/12/19... signed by New York (NL) as a minor league free agent on 3/27/10... 2021- signed by Cleveland as a minor league free agent on 4/14/21.

| | | | _ | | | C | AREEF | R STAT | IST | CS | | _ | | | | | _ | | |
|------|-------------------|-------|------|-----|------|-----|-------|--------|-----|-----|-----|-----|-----|----|----|------|-------|----|-----|
| Year | Club | Class | AVG | G | AB | R | Н | 2B | 3B | HR | RBI | BB | К | SB | CS | OBP | SLG | SF | SAC |
| 01 | AZL Mariners | R | .338 | 21 | 71 | 13 | 24 | 4 | 0 | 2 | 12 | 2 | 11 | 0 | 0 | .360 | .479 | 1 | 0 |
| | Everett | SS | .089 | 15 | 45 | 3 | 4 | 1 | 0 | 2 | 3 | 1 | 19 | 0 | 0 | .106 | .244 | 1 | 1 |
| 02 | Everett | SS | .242 | 62 | 227 | 29 | 55 | 18 | 1 | 1 | 26 | 16 | 38 | 5 | 2 | .314 | .344 | 3 | 1 |
| 03 | Wisconsin | Α | .275 | 116 | 407 | 39 | 112 | 19 | 0 | 9 | 54 | 38 | 81 | 2 | 2 | .344 | .388 | 5 | 1 |
| 04 | Inland Empire | A+ | .235 | 107 | 379 | 41 | 89 | 22 | 1 | 6 | 53 | 28 | 70 | 0 | 1 | .300 | .346 | 4 | 4 |
| | Tacoma | AAA | .400 | 4 | 15 | 3 | 6 | 1 | 0 | 1 | 1 | 0 | 3 | 0 | 0 | .400 | .667 | 0 | 0 |
| | Seattle | ML | .000 | 2 | 3 | 0 | 0 | 0 | 0 | 0 | 0 | 0 | 1 | 0 | 0 | .000 | .000 | 0 | 0 |
| 05 | San Antonio | AA | .278 | 57 | 212 | 20 | 59 | 14 | 1 | 2 | 21 | 7 | 35 | 1 | 0 | .305 | .382 | 0 | 1 |
| | Tacoma | AAA | .204 | 14 | 49 | 3 | 10 | 3 | 0 | 1 | 6 | 2 | 12 | 0 | 1 | .235 | .327 | 0 | 0 |
| | Seattle | ML | .396 | 16 | 48 | 3 | 19 | 3 | 0 | 1 | 6 | 1 | 11 | 0 | 0 | .408 | .521 | 0 | 1 |
| 06 | Tacoma | AAA | .667 | 1 | 3 | 1 | 2 | 1 | 0 | 0 | 0 | 0 | 1 | 0 | 0 | .667 | 1.000 | 0 | 0 |
| | Seattle | ML | .152 | 35 | 99 | 8 | 15 | 4 | 0 | 2 | 4 | 3 | 29 | 1 | 0 | .184 | .253 | 0 | 3 |
| 07 | West Tennessee | AA | .214 | 91 | 323 | 29 | 69 | 16 | 0 | 5 | 40 | 24 | 86 | 1 | 2 | .275 | .310 | 2 | 3 |
| 08 | Jacksonville | AA | .231 | 38 | 134 | 13 | 31 | 5 | 0 | 5 | 18 | 11 | 32 | 0 | 0 | .293 | .381 | 1 | 1 |
| | Las Vegas | AAA | .271 | 37 | 118 | 12 | 32 | 7 | 0 | 4 | 12 | 11 | 20 | 0 | 1 | .336 | .432 | 1 | 0 |
| 09 | Buffalo | AAA | .234 | 68 | 239 | 22 | 56 | 14 | 0 | 9 | 30 | 12 | 66 | 0 | 0 | .272 | .406 | 4 | 1 |
| 10 | Trenton | AA | .319 | 25 | 94 | 13 | 30 | 10 | 0 | 5 | 17 | 7 | 17 | 0 | 0 | .369 | .585 | 1 | 0 |
| | Scranton/WB | AAA | .250 | 19 | 68 | 3 | 17 | 3 | 0 | 2 | 11 | 1 | 17 | 0 | 0 | .257 | .382 | 1 | 0 |
| 11 | Rochester | AAA | .268 | 43 | 149 | 15 | 40 | 12 | 0 | 5 | 24 | 11 | 27 | 0 | 0 | .325 | .450 | 1 | 3 |
| | Minnesota | ML | .144 | 45 | 104 | 9 | 15 | 3 | 0 | 1 | 5 | 8 | 32 | 0 | 0 | .211 | .202 | 1 | 0 |
| 12 | Rochester | AAA | .226 | 95 | 288 | 31 | 65 | 14 | 1 | 10 | 34 | 30 | 62 | 0 | 1 | .307 | .385 | 0 | 4 |
| 13 | Tucson | AAA | .343 | 74 | 251 | 36 | 86 | 18 | 0 | 5 | 38 | 17 | 42 | 0 | 2 | .382 | .474 | 5 | 1 |
| | San Diego | ML | .254 | 23 | 67 | 4 | 17 | 3 | 1 | 0 | 7 | 2 | 16 | 0 | 0 | .268 | .328 | 2 | 0 |
| 14 | San Diego | ML | .252 | 103 | 294 | 27 | 74 | 18 | 1 | 11 | 44 | 27 | 76 | 0 | 0 | .319 | .432 | 2 | 3 |
| 15 | Tampa Bay | ML | .178 | 110 | 298 | 16 | 53 | 14 | 0 | 5 | 26 | 11 | 86 | 0 | 0 | .213 | .275 | 2 | 5 |
| 16 | Las Vegas | AAA | .280 | 8 | 25 | 3 | 7 | 1 | 0 | 0 | 5 | 2 | 3 | 0 | 0 | | .320 | 0 | 1 |
| | New York (NL) | ML | .222 | 65 | 185 | 12 | 41 | 4 | 0 | 6 | 26 | 16 | 54 | 0 | 0 | .291 | .341 | 2 | 1 |
| 17 | New York (NL) | ML | .230 | 54 | 174 | 15 | 40 | 4 | 0 | 8 | 23 | 9 | 54 | 0 | 1 | .278 | .391 | 1 | 0 |
| | Chicago (NL) | ML | .341 | 20 | 44 | 8 | 15 | 5 | 0 | 2 | 12 | 5 | 16 | 0 | 0 | .408 | .591 | 0 | 1 |
| 18 | Inland Empire | A+ | .286 | 6 | 21 | 4 | 6 | 0 | 0 | 2 | 3 | 3 | 5 | 0 | 0 | .400 | .571 | 0 | 0 |
| | Los Angeles (AL) | | .244 | 30 | 82 | 8 | 20 | 4 | 0 | 4 | 11 | 4 | 32 | 0 | 0 | .287 | .439 | 0 | 0 |
| | Atlanta | ML | .000 | 3 | 4 | 0 | 0 | 0 | 0 | 0 | 0 | 0 | 3 | 0 | 0 | .000 | .000 | 0 | 0 |
| 19 | Syracuse | AAA | .254 | 97 | 355 | 53 | 90 | 13 | 0 | 25 | 73 | 31 | 103 | 0 | 0 | .319 | .501 | 4 | 1 |
| | New York (NL) | ML | .235 | 9 | 17 | 2 | 4 | 0 | 0 | 1 | 3 | 3 | 4 | 0 | 0 | .350 | .412 | 0 | 0 |
| 20 | New York (NL) | ML | .250 | 2 | 4 | 0 | 1 | 0 | 0 | 0 | 0 | 0 | 3 | 0 | 0 | | .250 | 0 | 0 |
| | Ainor League Tota | | .256 | 998 | 3473 | 386 | 890 | 196 | 4 | 101 | 481 | 254 | 750 | 9 | 12 | .313 | .402 | 34 | 23 |
| N | Aajor League Tota | 115 | .221 | 517 | 1423 | 112 | 314 | 62 | 2 | 41 | 167 | 89 | 417 | 1 | 1 | .272 | .353 | 10 | 14 |





NICK SANDLIN

BATS: R THROWS: R HT: 5-11 WGT: 175 BIRTHDATE: 1/10/97 (24); Evans, GA RESIDES: Evans, GA ACQUIRED: Selected in the 2nd round (67th overall) of the 2018 draft

RHP

2019 Season

Started the year in extended spring due to a sore right elbow... began the season with Akron on 4/19... had a 0.57ERA (15.2IP, 9H, 2R, 1ER, 7BB, 26K) through first 13G, including 10G without an ER from 4/29-5/28 (12.2IP)... first career 2BB game came on 5/2 vs. Reading (30th career appearance)... transferred to Columbus on 6/5... made Triple-A debut on 6/5 vs. Toledo (1.1IP, 1H, 2R, 2ER, 1BB, 3K), less than a year after being drafted... followed rocky debut with five scoreless outings (4.2IP, 2H, 3BB, 2K), including second career 2BB game (6/11 at Rochester)... surrendered a pair of homers on 6/22 vs. Lehigh Valley... placed on the DL with a strained right forearm on 6/30, missing the remainder of the season... had surgery to repair stress fracture in right ulna on 8/21.

Career Notes

Transactions: <u>Selected by Cleveland in the 2nd round (67th) of the 2018 draft</u>... **2018**- AZL Indians (6/18-6/29), Lake County (6/30-7/31), Lynchburg (8/1-8/21), Akron (8/22-9/3)... **2019**- Akron (4/19-6/4), Columbus (6/5-9/2), on the DL (6/30-9/2, strained right forearm).

Recognition: Baseball America (Cleveland: 2020- 29th; 2019- 24th).

Highlights: 2018- did not allow run through first 7G of career (7.0IP, 4H, 12K), first career walk issued to 65th batter faced, posted a 1.27ERA through first 22G (21.1IP, 15H, 3R, 3ER, 2BB, 30K).

Postseason: Akron ('18).

Personal: Attended the University of Southern Mississippi... began career as a closer, but moved to the rotation in 2018, posting the best ERA in the NCAA (1.06).

| | | | | | | C | ARE | ER ST | ATIS | TICS | | | | | | | | | |
|------|--------------------|-------|-----|-------|----|----|-----|-------|------|------|------|----|----|----|----|----|----|----|------|
| Year | Club | Class | W-L | ERA | G | GS | CG | SHO | SV | SVO | IP | н | R | ER | HR | HB | BB | к | AVG |
| 18 | AZL Indians Red | R | 0-0 | 0.00 | 3 | 0 | 0 | 0 | 0 | 0 | 3.0 | 2 | 0 | 0 | 0 | 0 | 0 | 4 | .200 |
| | Lake County | А | 0-0 | 1.74 | 10 | 0 | 0 | 0 | 1 | 1 | 10.1 | 9 | 2 | 2 | 0 | 0 | 0 | 15 | .237 |
| | Lynchburg | A+ | 1-0 | 1.42 | 7 | 0 | 0 | 0 | 4 | 4 | 6.1 | 2 | 1 | 1 | 0 | 1 | 2 | 10 | .091 |
| | Akron | AA | 1-0 | 10.38 | 5 | 0 | 0 | 0 | 0 | 0 | 4.1 | 8 | 5 | 5 | 0 | 1 | 1 | 7 | .400 |
| 19 | Akron | AA | 0-0 | 1.56 | 15 | 0 | 0 | 0 | 2 | 4 | 17.1 | 13 | 4 | 3 | 2 | 3 | 8 | 27 | .203 |
| | Columbus | AAA | 1-0 | 4.00 | 9 | 0 | 0 | 0 | 0 | 0 | 9.0 | 5 | 4 | 4 | 2 | 0 | 7 | 11 | .172 |
| N | /linor League Tota | als | 3-0 | 2.68 | 49 | 0 | 0 | 0 | 7 | 9 | 50.1 | 39 | 16 | 15 | 4 | 5 | 18 | 74 | .213 |
| Ν | Aajor League Tota | als | 0-0 | - | 0 | 0 | 0 | 0 | 0 | 0 | 0.0 | 0 | 0 | 0 | 0 | 0 | 0 | 0 | - |





Dalbert Siri

BATS: R THROWS: R HT: 6-1 WGT: 200 BIRTHDATE: 7/19/95 (25); Moca, DR RESIDES: Moca, DR ACQUIRED: Signed as a non-drafted free agent on 11/6/14

RH

2019 Season

Pitched most of the season with Akron... struggled with a 5.68ERA (6.1IP, 4ER) through first 6G (4/4-4/22) before a streak of 7G without allowing a run from 4/25-5/17 (7.1IP, 6H, 6BB, 8K)... surrendered 7ER over 7G (6.2IP) from 5/22-6/16, allowing 3HR to 23TBF from 5/29-6/16 (did not allow a HR before, 75TBF, or after, 107TBF)... from 6/18-8/22, turned in a 0.38ERA over 23G (24.0IP, 14H, 2R, 1ER, 9BB, 25K)... hot stretch included an appearance for Columbus on 7/7 vs. Louisville (2.1IP, 2H, 4K)... allowed runs in back to back appearances 8/27-8/30 (2.0IP, 3ER)... following the season, pitched for Escogido in the Dominican Winter League (9.0IP, 6H, 7R, 7ER, 5BB, 5K).

Career Notes

Transactions: <u>Signed by Cleveland as a non-drafted free agent on 11/6/14</u>... **2015**- DSL Indians (5/30-8/22)... **2016**- AZL Indians (6/3-8/31), Mahoning Valley (9/1-9/5)... **2017**- Lake County (4/6-9/4)... **2018**- Lynchburg (4/5-9/3)... **2019**- Akron (4/4-7/6, 7/13-9/2), Columbus (7/7-7/12).

Recognition: Midseason All-Star (2018- Carolina; 2017- Midwest).

Highlights: 2018- had a 0.00ERA from 5/13-7/3 (15.1IP, 6H, 4R, 10BB, 24K), tossed a perfect inning in the Carolina League All-Star Game on 6/19 (1K)... **2017**- turned in a 0.81ERA over 22G from 4/18-7/8 (22.1IP, 11H, 4R, 2ER, 12BB, 40K), retired both batters faced in the Midwest League All-Star Game on 6/20 (1K), first HR allowed in the U.S. came on walk-off grand slam at South Bend on 8/26 (snapped streak of 342TBF, dating to 7/27/15 in the Dominican Summer League)... **2016**- allowed a pair of singles over final 6G (11.2IP, 2R, 2ER, 6BB, 16K).

Postseason: Lynchburg ('18), AZL Indians ('16), Escogido (DWL, '19), Glendale (AFL, '18).

Personal: Played basketball and volleyball growing up, did not start baseball until the age of 14.

| | | | | | | C | ARE | ER ST | ATIS | TICS | | | | | | | | | |
|------|--------------------|-------|------|------|-----|----|-----|-------|------|------|-------|-----|----|----|----|----|-----|-----|------|
| Year | Club | Class | W-L | ERA | G | GS | CG | SHO | SV | svo | IP | Н | R | ER | HR | HB | BB | К | AVG |
| 15 | DSL Indians | R | 2-3 | 2.72 | 16 | 5 | 0 | 0 | 1 | 3 | 36.1 | 27 | 13 | 11 | 1 | 3 | 20 | 29 | .209 |
| 16 | AZL Indians | R | 1-1 | 4.13 | 17 | 0 | 0 | 0 | 4 | 5 | 24.0 | 18 | 13 | 11 | 0 | 5 | 10 | 36 | .200 |
| | Mahoning Valley | SS | 0-0 | 0.00 | 2 | 0 | 0 | 0 | 0 | 0 | 5.0 | 1 | 0 | 0 | 0 | 0 | 3 | 7 | .071 |
| 17 | Lake County | А | 1-2 | 3.10 | 39 | 0 | 0 | 0 | 14 | 16 | 40.2 | 29 | 19 | 14 | 1 | 8 | 26 | 64 | .192 |
| 18 | Lynchburg | A+ | 1-5 | 2.45 | 42 | 0 | 0 | 0 | 15 | 18 | 47.2 | 31 | 21 | 13 | 4 | 2 | 29 | 71 | .182 |
| 19 | Columbus | AAA | 0-0 | 0.00 | 1 | 0 | 0 | 0 | 0 | 0 | 2.1 | 2 | 0 | 0 | 0 | 0 | 0 | 4 | .222 |
| | Akron | AA | 2-2 | 2.98 | 45 | 0 | 0 | 0 | 10 | 14 | 45.1 | 35 | 20 | 15 | 3 | 3 | 29 | 48 | .215 |
| N | /linor League Tota | ls | 7-13 | 2.86 | 162 | 5 | 0 | 0 | 44 | 56 | 201.1 | 143 | 86 | 64 | 9 | 21 | 117 | 259 | .197 |
| N | /lajor League Tota | als | 0-0 | - | 0 | 0 | 0 | 0 | 0 | 0 | 0.0 | 0 | 0 | 0 | 0 | 0 | 0 | 0 | - |





TANNER TULLY

BATS: L THROWS: L HT: 6-1 WGT: 201 BIRTHDATE: 11/30/94 (26); Elkhart, IN RESIDES: Bristol, IN ACQUIRED: Selected in the 26th round (782nd overall) of the 2016 draft

LHP

2019 Season

Spent most of the season with Akron... started the year with a 2.74ERA through first 4GS (23.0IP, 23H, 7R, 7ER, 4BB, 22K)... allowed 6ER in 4.0IP at Binghamton on 5/1, then had a 1.96ERA through next 4GS (23.0IP, 26H, 10R, 5ER, 3BB, 12K)... surrendered at least 3ER in each of 6GS from 5/29-6/26... sent to Columbus to make a pair of starts (8.0IP, 5H, 2R, 2ER, 2BB, 7K) on 7/1 and 7/6... returned to Akron on 7/10, but did not pitch and was sent back to Columbus for a spot start on 7/15 (6.2IP, 10H, 6R, 6ER, 0BB, 7K)... transferred back to Akron for the rest of the season on 7/16... ended the year with a pair of gems on 8/25 vs. Richmond (6.0IP, 5H, 1R, 1ER, 1BB, 2K) and 8/30 vs. Erie (7.0IP, 7H, 1R, 1ER, 0BB, 5K).

Career Notes

Transactions: <u>Selected by Cleveland in the 26th round (782nd) of the 2016 draft</u>... **2016**- Mahoning Valley (6/28-9/5)... **2017**- Lake County (4/6-6/15, 6/18-7/19, 7/21-7/24), Akron (6/16-6/17, 7/20, 7/25), Lynchburg (7/26-8/29, 9/1-9/4), Columbus (8/30-8/31)... **2018**- Lynchburg (4/5-9/3)... **2019**- Akron (4/4-6/30, 7/10-7/12, 7/16-9/2), Columbus (7/1-7/9, 7/13-7/15).

Recognition: Midseason All-Star (2016- New York-Penn).

Highlights: 2018- ended the season with a CG win at Salem on 9/1 (7.0IP, 5H, 3R, 2ER, 1BB, 3K)... 2017- had 0.54ERA through first 4GS (16.2IP, 13H, 3R, 1ER, 1BB, 17K), notched CG win vs. Bowling Green on 7/1 (7.0IP, 6H, 2R, 1ER, 1BB, 3K), recorded career best 8.0IP on 8/5 vs. Down East (86 pitches)... 2016- had a 1.20ERA in 7GS (30.0IP, 21H, 5R, 4ER, 5BB, 20K).

Postseason: Lynchburg ('18).

Personal: Attended The Ohio State University... married to former OSU volleyball player, Taylor Hughes (2016 AVCA All-American, Honorable Mention).

| | | | | | | C | ARE | ER ST | ATIS | TICS | | | | | | | | | |
|-----|-------------------|-------|-------|------|----|----|-----|-------|------|------|-------|-----|-----|-----|----|----|----|-----|------|
| Yea | r Club | Class | W-L | ERA | G | GS | CG | SHO | SV | svo | IP | Н | R | ER | HR | HB | BB | К | AVG |
| 16 | Mahoning Valley | SS | 4-1 | 1.17 | 13 | 7 | 0 | 0 | 0 | 0 | 46.0 | 32 | 11 | 6 | 0 | 4 | 9 | 26 | .192 |
| 17 | Lake County | А | 4-6 | 3.16 | 16 | 8 | 1 | 0 | 1 | 3 | 77.0 | 73 | 37 | 27 | 10 | 5 | 10 | 76 | .243 |
| | Lynchburg | A+ | 0-3 | 4.94 | 5 | 3 | 0 | 0 | 1 | 1 | 23.2 | 22 | 18 | 13 | 2 | 1 | 6 | 12 | .250 |
| | Akron | AA | 1-1 | 4.32 | 3 | 3 | 0 | 0 | 0 | 0 | 16.2 | 25 | 12 | 8 | 2 | 0 | 5 | 4 | .357 |
| | Columbus | AAA | 1-0 | 3.86 | 1 | 1 | 0 | 0 | 0 | 0 | 7.0 | 8 | 3 | 3 | 0 | 0 | 1 | 3 | .286 |
| 18 | Lynchburg | A+ | 6-11 | 4.47 | 26 | 26 | 2 | 0 | 0 | 0 | 147.0 | 176 | 87 | 73 | 17 | 2 | 20 | 109 | .297 |
| 19 | Akron | AA | 8-11 | 4.38 | 23 | 23 | 0 | 0 | 0 | 0 | 129.1 | 155 | 71 | 63 | 9 | 4 | 27 | 75 | .298 |
| | Columbus | AAA | 1-1 | 4.91 | 3 | 3 | 0 | 0 | 0 | 0 | 14.2 | 15 | 8 | 8 | 2 | 0 | 2 | 14 | .263 |
| | Minor League Tota | ls | 25-34 | 3.92 | 90 | 74 | 3 | 0 | 2 | 4 | 461.1 | 506 | 247 | 201 | 42 | 16 | 80 | 319 | .278 |
| | Major League Tota | als | 0-0 | - | 0 | 0 | 0 | 0 | 0 | 0 | 0.0 | 0 | 0 | 0 | 0 | 0 | 0 | 0 | - |





Danny Young

BATS: L THROWS: L

HT: 6-3 **WGT**: 194

BIRTHDATE: 5/27/94 (26); Boynton Beach, FL **RESIDES:** Boca Raton, FL **ACQUIRED:** Selected in the minor league phase of the Rule 5 draft on 12/12/19

LH

2019 Season

Began the year with Buffalo... struggled to a 12.46ERA through 5G (4.1IP, 5H, 6R, 6ER, 6BB, 6K) and was sent to New Hampshire on 4/25... posted a 0.00ERA (12.1IP, 4H, 2R, 8BB, 11K) through first 10G with New Hampshire (4/27-6/5), before allowing at least 1ER in five of six from 6/8-6/27 (9.0IP, 9H, 7R, 7ER, 7BB, 3K)... bounced back with a 0.77ERA (23.1IP, 23H, 2R, 2ER, 5BB, 22K) over final 17G of the season, including 4G (4.1IP) over second stint with Buffalo (8/4-8/13)... hot streak was fueled by 9G streak with 0BB (44TBF).

Career Notes

Transactions: <u>Selected by Toronto in the 8th round (242nd) of the 2015 draft</u>... **2015**- Vancouver (7/6-9/7)... **2016**- Lansing (6/13-9/5)... **2017**- Dunedin (4/6-6/21), New Hampshire (6/22-9/4)... **2018**- New Hampshire (4/5-9/3), on the DL (8/17-8/24, injury)... **2019**- Buffalo (4/4-4/24, 8/3-8/14), New Hampshire (4/25-8/2, 8/15-9/2)... <u>selected by Cleveland from Toronto in the minor league phase of the Rule 5 draft on 12/12/19</u>.

Highlights: 2018- picked up the win in the clinching game of the Eastern League Finals vs. Akron on 9/14... 2017- started season with 0.00ERA through 8G (9.2IP), recorded saves in four of five from 5/17/-5/28... 2016- had a 0.00ERA over final 9G of the season (11.2IP)... 2015- made only career start in pro debut on 7/7 at Eugene (1.0IP, 3H, 4R, 4ER, 2BB, 0K).

Postseason: New Hampshire ('18), Peoria (AFL, '17).

Personal: Attended the University of Florida.

| | CAREER STATISTICS | | | | | | | | | | | | | | | | | | |
|------|-------------------|-------|------|------|-----|----|----|-----|----|-----|-------|-----|-----|----|----|----|----|-----|------|
| Year | Club | Class | W-L | ERA | G | GS | CG | SHO | SV | svo | IP | н | R | ER | HR | HB | BB | К | AVG |
| 15 | Vancouver | SS | 1-1 | 6.33 | 15 | 1 | 0 | 0 | 0 | 0 | 27.0 | 43 | 19 | 19 | 3 | 0 | 12 | 8 | .394 |
| 16 | Lansing | А | 2-1 | 2.70 | 21 | 0 | 0 | 0 | 0 | 1 | 23.1 | 25 | 11 | 7 | 2 | 2 | 10 | 18 | .272 |
| 17 | Dunedin | A+ | 2-0 | 2.08 | 26 | 0 | 0 | 0 | 4 | 5 | 30.1 | 22 | 7 | 7 | 1 | 4 | 9 | 27 | .200 |
| | New Hampshire | AA | 2-1 | 3.86 | 21 | 0 | 0 | 0 | 0 | 1 | 32.2 | 30 | 15 | 14 | 2 | 2 | 14 | 23 | .236 |
| 18 | New Hampshire | AA | 2-0 | 4.13 | 40 | 0 | 0 | 0 | 2 | 3 | 56.2 | 63 | 32 | 26 | 3 | 4 | 19 | 48 | .283 |
| 19 | New Hampshire | AA | 1-1 | 1.79 | 29 | 0 | 0 | 0 | 3 | 4 | 40.1 | 29 | 10 | 8 | 2 | 6 | 20 | 32 | .204 |
| | Buffalo | AAA | 0-1 | 7.27 | 9 | 0 | 0 | 0 | 0 | 0 | 8.2 | 12 | 7 | 7 | 1 | 0 | 6 | 10 | .316 |
| Ν | Vinor League Tota | als | 10-5 | 3.62 | 161 | 1 | 0 | 0 | 9 | 14 | 219.0 | 224 | 101 | 88 | 14 | 18 | 90 | 166 | .266 |
| N | Major League Tota | als | 0-0 | - | 0 | 0 | 0 | 0 | 0 | 0 | 0.0 | 0 | 0 | 0 | 0 | 0 | 0 | 0 | - |



BRADLEY ZIMMER THROWS: R

BATS: |

HT: 6-4 **WGT:** 185

BIRTHDATE: 11/27/92 (28); San Francisco, CA

RESIDES: La Jolla, CA

ACQUIRED: Selected in the 1st round (21st overall) of the 2014 draft



OF

2020 Season

Started the year with Cleveland... homered on 7/28 vs. Chicago (AL), first HR in the Majors since 5/14/18... went 1x20 over 12G from 8/2-8/20, optioned to the alternate site on 8/21.

Career Notes Transactions: Selected by Chicago (NL) in the 23rd round of the 2011 draft, did not sign... Selected by Cleveland in the 1st round (21st) of the 2014 draft ... 2014- Mahoning Valley (6/18-8/29), Lake County (8/30-9/1)... 2015- Lynchburg (4/9-7/13), Akron (7/14-9/7)... 2016- Akron (4/7-7/25), Columbus (7/26-9/5)... 2017- Columbus (4/6-5/15), Cleveland (5/16-10/1)... 2018- Cleveland (3/29-6/4), on the DL (5/12-5/31, bruised left ribs), rehab with Akron (5/26-5/29), Columbus (5/30-5/31), Columbus (6/4-9/3), on the DL (6/14-9/3, right shoulder surgery)... 2019- Cleveland (3/28-8/29, 9/13-9/29), on the DL (3/28-8/29, right shoulder recovery), rehab with AZL Indians (8/11-

| Sing | Single Game Career Highs | | | | | | | | | | | | | |
|------------|--------------------------|-------|----------------|--|--|--|--|--|--|--|--|--|--|--|
| Stat | # | Times | Last Time | | | | | | | | | | | |
| R | 3 | 7 | 8/5/16 | | | | | | | | | | | |
| н | 4 | 2 | 8/5/16 | | | | | | | | | | | |
| 2B | 2 | 6 | 4/17/18* | | | | | | | | | | | |
| HR | 2 | 2 | 4/11/16 | | | | | | | | | | | |
| RBI | 4 | 6 | 7/25/17* | | | | | | | | | | | |
| SB | 3 | 1 | 6/17/16 | | | | | | | | | | | |
| Hit Streak | 11 | 1 | 5/7/17-5/31/18 | | | | | | | | | | | |
| OB Streak | 19 | 1 | 7/25-8/27/14 | | | | | | | | | | | |

*- in MI B

8/19), Akron (8/20-8/25), Columbus (8/26-8/29), Columbus (8/30-9/2)... 2020- Cleveland (7/24-8/21).

Recognition: Midseason All-Star (2016- Eastern; 2016- Arizona Fall, 2015- All-Star Futures; 2015- Carolina)... Batter of the Week (2015- Carolina, 4/13-4/19 & 5/18-5/24, Eastern, 8/10-8/16; 2014- New York-Penn, 8/11-8/17)... Baseball America Ranks (Cleveland: 2017- 2nd, Best Outfield Arm; 2016- 1st, Best Athlete; 2015- 2nd, Best Athlete).

Highlights: 2017- ML debut on 5/16 vs. Tampa Bay (0x3, 3K), HR with 4RBI on 5/30 vs. Oakland, 4RBI on 6/17 at Minnesota... 2016- 2HR and 3RBI on 4/11 at Altoona, 4x6 (two doubles) on 8/5 at Louisville... 2015- 2HR on 8/12 at New Hampshire... 2014- hit .333 (8x24) with 3RBI in the MWL Playoffs.

Postseason: Columbus ('16, '19), Lake County ('14), Mesa (AFL, '16).

| | CAREER STATISTICS | | | | | | | | | | | | | | | | | | |
|------|--------------------|-------|------|-----|------|-----|-----|----|----|----|-----|-----|-----|-----|----|------|-------|----|-----|
| Year | Club | Class | AVG | G | AB | R | Н | 2B | 3B | HR | RBI | BB | К | SB | CS | OBP | SLG | SF | SAC |
| 14 | Mahoning Valley | SS | .304 | 45 | 168 | 32 | 51 | 11 | 2 | 4 | 30 | 19 | 30 | 11 | 4 | .401 | .464 | 1 | 0 |
| | Lake County | Α | .273 | 3 | 11 | 4 | 3 | 1 | 0 | 2 | 2 | 2 | 3 | 1 | 0 | .385 | .909 | 0 | 0 |
| 15 | Lynchburg | A+ | .308 | 78 | 286 | 60 | 88 | 17 | 3 | 10 | 39 | 37 | 77 | 32 | 5 | .403 | .493 | 2 | 0 |
| | Akron | AA | .219 | 49 | 187 | 24 | 41 | 9 | 1 | 6 | 24 | 18 | 54 | 12 | 2 | .313 | .374 | 1 | 0 |
| 16 | Akron | AA | .253 | 93 | 340 | 58 | 86 | 20 | 6 | 14 | 53 | 56 | 115 | 33 | 13 | .371 | .471 | 0 | 3 |
| | Columbus | AAA | .242 | 37 | 128 | 18 | 31 | 5 | 0 | 1 | 9 | 21 | 56 | 5 | 1 | .349 | .305 | 0 | 1 |
| 17 | Columbus | AAA | .294 | 33 | 126 | 22 | 37 | 11 | 2 | 5 | 14 | 14 | 43 | 9 | 3 | .371 | .532 | 1 | 1 |
| | Cleveland | ML | .241 | 101 | 299 | 41 | 72 | 15 | 2 | 8 | 39 | 26 | 99 | 18 | 1 | .307 | .385 | 3 | 0 |
| 18 | Akron | AA | .333 | 2 | 3 | 2 | 1 | 0 | 0 | 0 | 0 | 2 | 0 | 2 | 0 | .714 | .333 | 0 | 0 |
| | Columbus | AAA | .148 | 6 | 27 | 1 | 4 | 0 | 0 | 1 | 1 | 1 | 11 | 1 | 0 | .179 | .259 | 0 | 0 |
| | Cleveland | ML | .226 | 34 | 106 | 14 | 24 | 5 | 0 | 2 | 9 | 7 | 44 | 4 | 1 | .281 | .330 | 0 | 0 |
| 19 | AZL Indians Blue | R | .500 | 3 | 4 | 0 | 2 | 0 | 0 | 0 | 0 | 2 | 1 | 1 | 0 | .714 | .500 | 0 | 0 |
| | AZL Indians Red | R | .500 | 2 | 4 | 1 | 2 | 0 | 0 | 1 | 2 | 0 | 1 | 0 | 0 | .500 | 1.250 | 0 | 0 |
| | Akron | AA | .308 | 4 | 13 | 2 | 4 | 2 | 0 | 1 | 3 | 0 | 4 | 0 | 0 | .308 | .692 | 0 | 0 |
| | Columbus | AAA | .364 | 6 | 22 | 5 | 8 | 1 | 1 | 1 | 2 | 3 | 6 | 2 | 0 | .440 | .636 | 0 | 1 |
| | Cleveland | ML | .000 | 9 | 13 | 1 | 0 | 0 | 0 | 0 | 0 | 1 | 7 | 0 | 0 | .071 | .000 | 0 | 0 |
| 20 | Cleveland | ML | .162 | 20 | 37 | 3 | 6 | 0 | 0 | 1 | 3 | 7 | 14 | 2 | 1 | .360 | .243 | 1 | 0 |
| | /linor League Tota | | .271 | 361 | 1319 | 229 | 358 | 77 | 15 | 46 | 179 | 175 | 401 | 109 | 28 | .372 | .457 | 5 | 6 |
| N | /lajor League Tota | ls | .224 | 164 | 455 | 59 | 102 | 20 | 2 | 11 | 51 | 41 | 164 | 24 | 3 | .300 | .346 | 4 | 0 |



Are you ready for what's next? We Are.

Proud Sponsor of the Columbus Clippers



What Will You Do With Your Savings?

Learn about our energy efficiency programs and save for what's most important to you.

START SAVING AT ColumbiaGasOhio.com/SAVINGMATTERS



f 🄰 🖸 in

PLAYER

DEVELOPMENT

© Will Fagan, Gwinnett Stripers Shane Bieber started only eight games as a Clipper during his two-year ascent from NCAA to MLB, but one of those starts was a no-hitter at Gwinnett on 5/25/18.




PROSPECT WATCH

TOP 30 PROSPECTS BY BASEBALL AMERICA

| 1. | RHP | Triston McKenzie ^{MLB} | 16. | LHP | Joey Cantillo ^{A+} |
|-----|-----|---------------------------------|-----|-----|-------------------------------|
| 2. | 3B | Nolan Jones ^{AA} | 17. | RHP | Carlos Vargas ^{ss} |
| 3. | SS | Tyler Freeman ^{A+} | 18. | SS | Owen Miller ^{AA} |
| 4. | С | Bo Naylor ^A | 19. | LHP | Scott Moss |
| 5. | OF | George Valera ^A | 20. | LHP | Logan T. Allen |
| 6. | SS | Gabriel Arias ^{A+} | 21. | 1B | Bobby Bradley ^{MLB} |
| 7. | SS | Brayan Rocchioss | 22. | LHP | Sam Hentges ^{AA} |
| 8. | RHP | Daniel Espinoss | 23. | SS | Ernie Clement ^{AAA} |
| 9. | RHP | Ethan Hankins ^A | 24. | RHP | Lenny Torres ^R |
| 10. | 2B | Aaron Brachoss | 25. | SS | Yordys Valdes ^R |
| 11. | SS | Gabriel Rodriguez ^R | 26. | SS | Angel Martinez ^R |
| 12. | SS | Carson Tucker | 27. | INF | Yu Chang ^{MLB} |
| 13. | LHP | Logan Allen ^{MLB} | 28. | OF | Daniel Johnson ^{™LB} |
| 14. | RHP | Emmanuel Clase ^{MLB} | 29. | SS | Jose Pastrano |
| 15. | RHP | Tanner Burns | 30. | RHP | Eli Morgan ^{AAA} |
| | | | | | |

BEST TOOLS BY BASEBALL AMERICA Hitter for Avgerage Tyler Freeman Power Hitter Bobby Bradley Strike Zone Discipline Ernie Clement Fastest Baserunner Quentin Holmes Athlete Will Benson Fastball Daniel Espino Curveball Triston McKenzie Slider Kyle Nelson Changeup Logan T. Allen Control Eli Morgan **Defensive Catcher** Bo Naylor **Defensive Infielder** Brayan Rocchio Infield Arm Gabriel Arias Defensive Outfielder Steve Kwan Outfield Arm Jonathan Rodriguez



James Karinchak (#16, 2020)

Karinchak racked up 53K in 27.0IP in 2020, finishing 6th in the AL Rookie of the Year vote.



Past Prospects

Shane Bieber (#5, 2018)

Bieber won the 2020 AL Cy Young Award by a unanimous vote (Triple Crown winner).



Yandy Diaz (#11, 2017)

Diaz hit .333/.429/.500 with an RBI for Tampa Bay in the 2020 World Series.



Jose Ramirez (#9, 2014)

Ramirez won the 2020 AL Silver Slugger at third base, for the third time in the last four years.



Trevor Bauer (#3, 2014)

Bauer earned his first career 1.73ERA in Cincinnati.



Robinson Cano (#2, 2005)

Cano enters the 2021 season Cy Young Award in 2020, with a as MLB's active leader in games played at second base.



2401 Ontario Street Cleveland, OH 44115 Phone: (216) 420-4200 Fax: (216) 420-4396 indians.com

President: **General Manager: PR/Media Contact:** First Season: League: 2021 Season:

CLEVELAND

NDIANS

Chris Antonetti **Mike Chernoff** Bart Swain 1901 American League April 1 - October 3

Progressive Field



| Opened: | 1994 |
|-------------|------------------------|
| Surface: | Grass |
| Capacity: | 43,545 |
| Dimensions: | LF-325, CF-405, RF-325 |

2021 Field Staff

| Terry Fr | ancona (9th year, 673-519) |
|-------------------|-----------------------------|
| ch: | Carl Willis (4th year) |
| g Coach: | Ruben Niebla (2nd year) |
| n: | Ty Van Burkleo (9th year) |
| Coach: | Victor Rodriguez (4th year) |
| Bench Coach: | DeMarlo Hale (1st year) |
| Bullpen Coach: | Brian Sweeney (2nd year) |
| First Base Coach: | Sandy Alomar (12th year) |
| Third Base Coach | : Mike Sarbaugh (9th year) |
| Head Trainer: | James Quinlan (8th year) |
| SCOUTING AND | PLAYER DEVELOPMENT |
| Assistant GM: | Carter Hawkins |
| Assistant GM: | Matt Forman |
| Assistant GM: | Sky Andrecheck |

Assista Assista Director, Scouting Operations: John Mirabelli VP, Player Acquisitions: Victor Wang **Director, Amateur Scouting:** Scott Barnsby Director, Baseball Operations: Alex Merberg VP, Player Development: James Harris

| Field Coordinator: | John McDonald |
|--------------------------|-----------------|
| Asst. Field Coordinator: | Anthony Medrano |
| Pitching Coordinator: | Joe Torres |
| Pitching Coordinator: | Joel Mangrum |
| Catching Coordinator: | Luke Carlin |
| Special Assistant: | Travis Fryman |
| Performance Analyst: | Todd Kubacki |



Manager: **Pitching Coach:** Asst. Pitching Coach **Hitting Coach:** Asst. Hitting Coach:

Terry Francona

| Bench | | S | DING | STAN | 202 |
|----------|-----------|-------------|------|----------|-------------------------|
| Bullpe | <u>GB</u> | <u> PCT</u> | Ē | W | EAST |
| First B | - | .667 | 20 | 40 | Tampa Bay* |
| Third E | 7.0 | .550 | 27 | 33 | New York ^{wc} |
| Head 1 | 8.0 | .533 | 28 | 32 | Toronto ^{wc} |
| Sco | 15.0 | .417 | 35 | 25 | Baltimore |
| Assista | 16.0 | .400 | 36 | 24 | Boston |
| Assista | | | | | |
| Assista | <u>GB</u> | <u>PCT</u> | Ŀ | <u>W</u> | CENTRAL |
| Directo | - | .600 | 24 | 36 | Minnesota* |
| VP, Play | 1.0 | .583 | 25 | 35 | Cleveland ^{wc} |
| Directo | 1.0 | .583 | 25 | 35 | Chicago ^{wc} |
| Directo | 10.0 | .433 | 34 | 26 | Kansas City |
| VP, Play | 12.0 | .397 | 35 | 23 | Detroit |
| , | | | | | |
| Field Co | <u>GB</u> | <u>PCT</u> | Ŀ | <u>W</u> | WEST |
| Asst. Fi | - | .600 | 24 | 36 | Oakland* |
| Pitching | 7.0 | .483 | 31 | 29 | Houston ^{wc} |
| Pitching | 9.0 | .450 | 33 | 27 | Seattle |
| Catchin | 10.0 | .433 | 34 | 26 | Los Angeles |
| Special | 14.0 | .367 | 38 | 22 | Texas |
| | | | | | |

*- Division Winner, WC- Wild Card Winner



| CLEVELAND INDIANS | | | | | | | | | | | | | | | | | | | |
|--------------------------|----------|----|--------------|-----------|----------|---------|--------|---------|----------|-------------|-----------|---------|----------|---------|------|---------|--------|----------|--------------|
| BATTERS | AVG | G | AB | R | н | 2B | 3B | HR | RBI | BB | к | SB | CS | OBP | SLG | SF | SA | с нвр | P DP |
| Allen, G | .160 | 15 | 25 | 3 | 4 | 1 | 0 | 1 | 4 | 1 | 9 | 1 | 0 | .214 | .320 | 1 | 0 | 1 | 0 |
| Arroyo, C | .000 | 1 | 0 | 0 | 0 | 0 | 0 | 0 | 0 | 0 | 0 | 0 | 0 | .000 | .000 | 0 | 0 | 0 | 0 |
| Chang, Y | .182 | 10 | 11 | 1 | 2 | 0 | 0 | 0 | 1 | 2 | 4 | 0 | 0 | .308 | .182 | 0 | 0 | 0 | 2 |
| DeShields, D | .252 | 37 | 107 | 10 | 27 | 3 | 2 | 0 | 7 | 9 | 29 | 3 | 2 | .310 | .318 | 0 | 4 | 0 | 0 |
| Freeman, M | .237 | 24 | 38 | 5 | 9 | 3 | 0 | 0 | 3 | 3 | 11 | 0 | 0 | .302 | .316 | 1 | 0 | 1 | 0 |
| Hedges, A | .083 | 6 | 12 | 0 | 1 | 0 | 0 | 0 | 0 | 0 | 5 | 0 | 0 | .083 | .083 | 0 | 0 | 0 | 0 |
| Hernandez, C | .283 | 58 | 233 | 35 | 66 | 20 | 0 | 3 | 20 | 24 | 57 | 0 | 0 | .355 | .408 | 0 | 1 | 2 | 3 |
| Johnson, D | .083 | 5 | 12 | 0 | 1 | 0 | 0 | 0 | 0 | 1 | 5 | 0 | 0 | .154 | .083 | 0 | 0 | 0 | 0 |
| León, S | .136 | 25 | 66 | 4 | 9 | 1 | 0 | 2 | 4 | 14 | 21 | 0 | 0 | .296 | .242 | 0 | 0 | 1 | 2 |
| Lindor, F | .258 | 60 | 236 | 30 | 61 | 13 | 0 | 8 | 27 | 24 | 41 | 6 | 2 | .335 | .415 | 2 | 0 | 4 | 8 |
| Luplow, J | .192 | 29 | 78 | 8 | 15 | 5 | 1 | 2 | 8 | 12 | 19 | 0 | 1 | .304 | | 1 | 0 | 1 | 3 |
| Mercado, O | .128 | 36 | 86 | 6 | 11 | 1 | 0 | 1 | 6 | 5 | 27 | 3 | 0 | .174 | | 1 | 1 | 0 | 0 |
| Naquin, T | .218 | 40 | 133 | 15 | 29 | 8 | 1 | 4 | 20 | 5 | 40 | 0 | 1 | .248 | | 2 | 0 | 1 | 3 |
| Naylor, J | .230 | 22 | 61 | 9 | 14 | 3 | 0 | 0 | 2 | 4 | 8 | 0 | 0 | .277 | - | 0 | 0 | 0 | 0 |
| Pérez, R | .165 | 32 | 97 | 6 | 16 | 2 | 0 | 1 | 5 | 11 | 38 | 0 | 0 | .264 | | 0 | 0 | 2 | 2 |
| Plutko, A | .000 | 1 | 0 | 0 | 0 | 0 | 0 | 0 | 0 | 0 | 0 | 0 | 0 | .000 | .000 | 0 | 0 | 0 | 0 |
| Ramírez, J | .292 | 58 | 219 | 45 | 64 | 16 | 1 | 17 | 46 | 31 | 43 | 10 | 3 | .386 | .607 | 1 | 0 | 3 | 2 |
| Reyes, F | .275 | 59 | 211 | 27 | 58 | 10 | 0 | 9 | 34 | 24 | 69 | 0 | 0 | .344 | | 5 | 0 | 1 | 6 |
| Santana, C | .199 | 60 | 206 | 34 | 41 | 7 | 0 | 8 | 30 | 47 | 43 | 0 | 0 | .349 | .350 | 1 | 0 | 1 | 5 |
| Santana, D | .157 | 24 | 70 | 6 | 11 | 3 | 0 | 2 | 12 | 13 | 25 | 0 | 0 | .298 | | 0 | 0 | 1 | 2 |
| Taylor, B | .048 | 7 | 21 | 1 | 1 | 0 | 0 | 0 | 2 | 2 | 9 | 0 | 0 | .130 | .048 | 0 | 1 | 0 | 0 |
| Zimmer, B | .162 | 20 | 37 1959 | 3 248 | 6 446 | 0 96 | 0 | 1 59 | 3 234 | 7 239 | 14 517 | 2 25 | 1 10 | .360 | .243 | 1 16 | 0 | 5 24 | 2 40 |
| Team Total | .228 | 60 | | - | - | | - | | - | | - | - | - | - | - | - | | | - |
| PITCHERS | W | _ | ERA | G | | CG S | | | VO | IP | Н | | R | | HR H | | В | К | AVG |
| Allen, L | 0- | | 3.38 | 3 | 0 | | 0 | 0 | 0 | 10.2 | 12 | | 4 | 4 | | | 7 | 7 | .293 |
| Bieber, S | 8- | | 1.63 | 12 | 12 | - | 0 | 0 | 0 | 77.1 | 46 | - | 15 | 14 | | | | 122 | .167 |
| Carrasco, C | 3- | | 2.91 | 12 | 12 | | 0 | 0 | 0 | 68.0 | 55 | | 22 | 22 | 8 | | 7 | 82 | .221 |
| Cimber, A | 0- | | 3.97 | 14 | 0 | - | 0 | 0 | 0 | 11.1 | 13 | - | 5 | 5 | 1 (| | 2 | 5 | .289 |
| Civale, A | 4- | | 4.74 | 12 | 12 | | 0 | 0 | 0 | 74.0 | 82 | | 39 | | | | 6 | 69 | .282 |
| Clevinger, M | 1- | | 3.18 | 4 | 4 | - | 0 | 0 | 0 | 22.2 | 20 | | 8 | 8 | 5 (| | .1 | 21 | .247 |
| Hand, B | 2- | | 2.05 | 23 | 0 | | | | 16 | 22.0 | 13 | - | 8 | 5 | | | 4 | 29 | .169 |
| Hill, C | 2- | - | 4.91 | 18 | 0 | - | 0 | 1 | 1 | 18.1 | 1: | - | 11 | 10 | | | 5 | 16 | .175 |
| Karinchak, J | 1- | | 2.67 | 27 | 0 | - | 0 | 1 | 4 | 27.0 | 14 | | 9 9 | 8 | 1 (| | .6 | 53 | .159 |
| Leone, D | 0- 3- | - | 8.38 4.57 | 12 23 | 0 | - | 0 0 | 0 | 1 | 9.2 21.2 | 14 23 | | 9 14 | 9 11 | 3 (| | 5 6 | 16 32 | .333 .267 |
| Maton, P | 2- | - | 3.24 | 23 8 | 6 | - | 0 | 0 | 0 | 33.1 | 2: | - | 14 12 | 12 | - | | 5 9 | 32 42 | .267 |
| McKenzie, T Nelson, K | 2- 0- | | 54.00 | 0 1 | 0 | - | 0 | 0 | 0 | 0.2 | 2. | | 4 | 4 | 1 (| | 9 1 | 4Z 0 | .600 |
| Pérez, O | 1- | | 2.00 | 21 | 0 | ÷ | 0 | 1 | 2 | 18.0 | 3 13 | | 4 5 | 4 | | | 1 6 | 14 | .210 |
| Plesac, Z | 4- | | 2.00 | 8 | 8 | - | 0 | 0 | 2 | 55.1 | 38 | - | 5 14 | 4 | | | 5 6 | 14 57 | .191 |
| Plutko, A | 2- | | 4.88 | 。 10 | ٥ 4 | - | 0 | 1 | 1 | 27.2 | 30 | - | 14 15 | 14 | | | 5 7 | 15 | .280 |
| Quantrill, C | 2- 0- | | 4.00 | 8 | 4 | - | 0 | 0 | 1 | 14.2 | 14 | | 6 | 3 | - | | , 2 | 13 | .280 |
| Wittgren, N | 2- | - | 3.42 | 25 | 0 | - | 0 | 0 | 1 | 23.2 | 18 | | 9 | 9 | | | 2 6 | 28 | .240 |
| Team Total | 35- | _ | 3.29 | <u>60</u> | 60 | - | _ | | 28 | 536.0 | _ | | _ | - | 68 2 | _ | | - | .209 |
| | | 25 | 3.25 | 00 | 50 | - | | -0 | -0 | 230.0 | | | | 1.50 | 55 Z | , 1. | ., , | | |



AKRON RUBBERDUCKS

300 South Main Street • Akron, OH 44308 (330) 253-5151 • akronrubberducks.com

Media Contact: Radio: Pat McGuire Marco LaNave Ballpark: Capacity: Dimensions: LF--Last Season: 6 League Titles:

Canal Park (1997) 7,630 LF-331, CF-400, RF-337 61-79 (5th, EL West) 5 (2016)

since 1997



Manager: Pitching Coach: Hitting Coach: Coach: Trainer: S&C Coach:

2021 Field Staff

Rouglas Odor (2nd year, 61-79) Owen Dew (1st year) Junior Betances (1st year) Mike Merganthaler (1st year) Jake Legan (1st year) Scott Nealon (1st year)

• Rouglas Odor was the hitting coach for Columbus from 2015-17 • Scott Nealon was the athletic trainer in Columbus from 2017-18

LAKE COUNTY CAPTAINS

35300 Vine Street • Eastlake, OH 44095 (440) 975-8085 • captainsbaseball.com

Media Contact: Radio: Andrew Luftglass Andrew Luftglass
 Ballpark:
 Classic Park (2003)

 Capacity:
 7,273

 Dimensions:
 LF-320, CF-400, RF-320

 Last Season:
 74-64 (4th, MWL East)

 League Titles:
 1 (2010)



Manager: Pitching Coach: Hitting Coach: Coach: Trainer: S&C Coach:

2021 Field Staff

Greg DiCenzo (1st year, 0-0) Kevin Erminio (1st year) Grant Fink (1st year) Jordan Smith (2nd year) Matt Beauregard (1st year) Trent Kaltenbach (1st year)

• Jordan Smith played outfield for Columbus in 2016 and 2017



since 2003

LYNCHBURG HILLCATS

3180 Fort Avenue • Lynchburg, VA 24501 (434) 528-1144 • lynchburg-hillcats.com

Media Contact: Radio: Maura Sheridan Maura Sheridan

 Ballpark:
 Bank of James Std. (1940)

 Capacity:
 4,281

 Dimensions:
 LF-325, CF-390, RF-325

 Last Season:
 62-73 (4th, CAR North)

 League Titles:
 8 (2017)

since 2015



Manager: Pitching Coach: Hitting Coach: Coach: Trainer: S&C Coach:

2021 Field Staff

Dennis Malave (1st year, 0-0) Tony Arnold (1st year) Chris Smith (1st year) Juan De La Cruz (1st year) Patrick Reynolds (1st year) Juan Acevedo (1st year)

Tony Arnold was the pitching coach for Columbus from 2013-15



THIS BUD'S FOR THE HOME TEAM



2019 Review





INTERNATIONAL 2019 Wrapup

| 2019 Standings | | | | | | | | | | | | |
|---|----------------------|----------------------|------------------------------|-------------------------|--|--|--|--|--|--|--|--|
| NORTH | W | Ŀ | <u>PCT</u> | <u>GB</u> | | | | | | | | |
| Scranton/WB* | 76 | 65 | .539 | - | | | | | | | | |
| Syracuse | 75 | 66 | .532 | 1.0 | | | | | | | | |
| Buffalo | 71 | 69 | .507 | 4.5 | | | | | | | | |
| Rochester | 70 | 70 | .500 | 5.5 | | | | | | | | |
| Lehigh Valley | 66 | 74 | .471 | 9.5 | | | | | | | | |
| Pawtucket | 59 | 81 | .421 | 16.5 | | | | | | | | |
| | | | | | | | | | | | | |
| | | | | | | | | | | | | |
| <u>SOUTH</u> | <u>w</u> | Ŀ | <u>PCT</u> | <u>GB</u> | | | | | | | | |
| <u>SOUTH</u> Gwinnett* | <u>W</u> 80 | <u>L</u> 59 | <u>РСТ</u> .576 | <u>GB</u> - | | | | | | | | |
| | | _ | | <u>GB</u> - 5.0 | | | | | | | | |
| Gwinnett* | 80 | _ 59 | .576 | - | | | | | | | | |
| Gwinnett* Durham ^{wc} | 80 75 | 59 64 | .576 .540 | - 5.0 | | | | | | | | |
| Gwinnett* Durham ^{wc} Charlotte | 80 75 75 | 59 64 64 | .576 .540 .540 | - 5.0 5.0 | | | | | | | | |
| Gwinnett* Durham ^{wc} Charlotte | 80 75 75 | 59 64 64 | .576 .540 .540 | - 5.0 5.0 | | | | | | | | |
| Gwinnett* Durham ^{wc} Charlotte Norfolk | 80 75 75 60 | 59 64 64 79 | .576 .540 .540 .432 | - 5.0 5.0 20.0 | | | | | | | | |

66

59

83

B. Bradley

COL .567

Toledo Louisville

2 tied

74

81

.471

.421 22.0

15.0

2019 PLAYOFFS

Governors' Cup Playoffs

Durham over Scranton/WB, 3-0

Game 1 (at Dur)- Durham, 9-3 Game 2 (at Dur)- Durham, 4-2 Game 3 (at SWB)- Durham, 17-2

Columbus over Gwinnett, 3-1

Game 1 (at Gwn)- Columbus, 5-4 Game 2 (at Gwn)- Columbus, 7-3 Game 3 (at Col)- Gwinnett, 10-6 Game 4 (at Col)- Columbus, 5-4

Governors' Cup Championship

Columbus over Durham, 3-0

Game 1 (at Col)- Columbus, 8-3 Game 2 (at Col)- Columbus, 7-4 Game 3 (at Dur)- Columbus, 6-2

Triple-A National Championship Sacramento 4, Columbus 0

*- Division Winner WC- Wild Card Winner **2019 LEAGUE LEADERS** Average Hits ERA IP J. Cronenworth DUR .334 R. Mountcastle NOR 162 B. Wilson GWN 3.42 M. Peoples COL 144.2 J. Elmore IND .322 C. Colon LOU 149 O. Despaigne CHA 3.47 K. Mella LOU 142.2 A. Castillo LHV .316 W. Castro TOL 140 T. Stankiewicz PAW 3.85 V. Gutierrez LOU 137.0 HR Doubles Wins Losses B. Bradley COL 33 Z. Wiel ROC 40 K. Wright GWN K. Mella LOU 14 11 A Duvall GWN 32 C Colon 100 37 5 tied 10 V Gutierrez 100 11 2 tied B. Barnes ROC 30 R. Mountcastle NOR 35 10 RBI Triples Saves Games B. Barnes ROC 95 W. Castro TOL 8 T. Kelley PAW 12 T. Kelley PAW 52 A. Duvall GWN 93 R. LaMarre ROC 8 H. Milner DUR 12 C. Thielbar GWN 51 W. Rosario S Brito BUF 7 M. DuRapau H Milner DUR ROC 91 IND 10 50 SB OBP Strikeouts Walks J. Robson 25 J. Cronenworth DUR .429 K. Akin NOR S. Reid-Foley BUF 65 TOL 131 C. Colon LOU 24 N. Lowe DUR .421 S. Chiang COL 128 K. Akin NOR 61 23 S. Chiang D. Woodrow TOL R. McBroom SWB .402 O. Despaigne CHA 124 COL 57 Average **HR Allowed** Runs SIG GWN .602 K. Akin NOR .252 R. McBroom SW/B 87 A. Duvall I Nicolino CHA 36 Z. Wiel ROC 86 R. McBroom SWB .574 K. Wright GWN .252 V. Gutierrez LOU 26

B. Wilson

GWN .256



26

T. Stankiewicz PAW

| 2019 TEAM STATISTICS | | | | | | | | | | | | | | | | | |
|----------------------|-----------------|------------|--------------|--------------|---------|----------|--------------|--------------|--------------|--------------|----------|--------------|------------|--------------|----------|----------|--------------|
| BATTING | AVG | G | R | Н | 2B | 3B | HR | RBI | BB | к | SB | CS | OBP | SLG | SAC | SF | DP |
| Rochester | .278 | 140 | 790 | 1330 | | 26 | | | | 1179 | | 19 | | .461 | 8 | 41 | 97 |
| Scranton/WB | .277 | 141 | 786 | 1306 | 296 | 22 | 212 | 741 | 496 | 1056 | 77 | 35 | .351 | .484 | 18 | 36 | 99 |
| Toledo | .274 | 140 | 749 | 1314 | 256 | 39 | 155 | 709 | 481 | 1234 | 128 | 48 | .347 | .441 | 14 | 44 | 91 |
| Norfolk | .271 | | - | 1275 | | 24 | 146 | 654 | | 1042 | - | 38 | | .432 | 28 | 42 | 97 |
| Charlotte | .270 | | | 1255 | | 22 | 208 | 751 | | 1189 | 72 | 34 | | .472 | 9 | 55 | 99 |
| Lehigh Valley | | | | 1273 | | 28 | 160 | 665 | | 1299 | 68 | 40 | | .437 | 37 | 43 | 82 |
| Gwinnett | | 139 | | 1269 | | 25 | 200 | 740 | | 1265 | 63 | 30 | | .461 | 13 | 34 40 | 112 |
| Durham Louisville | .269 .262 | 139 140 | | 1250 1229 | | 29 26 | 177 163 | 702 609 | | 1193 1200 | 78 92 | 39 55 | | .451 .432 | 9 30 | 40 40 | 116 102 |
| Buffalo | .262 | 140 | | 1198 | - | 40 | 156 | 655 | | 1153 | - | 55 | | .432 | 25 | 36 | 94 |
| Columbus | .256 | - | | 1217 | - | 40 32 | 213 | 723 | - | 1392 | - | 39 | | .434 | 23 7 | 34 | 85 |
| Syracuse | | 141 | | 1172 | | 20 | 177 | 678 | | 1338 | | 49 | | .434 | 29 | 45 | 101 |
| Indianapolis | | 140 | | 1170 | | 27 | 133 | 567 | - | 1198 | 69 | 41 | | .410 | 28 | 38 | 96 |
| Pawtucket | .251 | 140 | 646 | 1146 | 240 | 12 | 166 | 607 | | 1186 | 69 | 46 | | .418 | 17 | 40 | 113 |
| PITCHING | W- | LE | RA | CG | SHO | SV | I | Р | Н | R | | ER | HR | BB | | ٢ | AVG |
| Gwinnett | 80-5 | | 1.29 | 0 | 5 | 35 | | .8.0 | 1195 | | | 580 | 134 | 449 | | 03 | .257 |
| Syracuse | 75-6 | 66 4 | 1.51 | 1 | 8 | 39 | 120 | 9.0 | 1296 | 66 | 26 | 506 | 160 | 420 |) 10 | 60 | .274 |
| Columbus | 81-5 | 59 4 | 1.71 | 1 | 7 | 35 | 123 | 2.2 | 1205 | 68 | 96 | 645 | 198 | 491 | L 12 | 91 | .255 |
| Pawtucket | 59-8 | 31 4 | 1.71 | 5 | 3 | 39 | 119 | 0.0 | 1206 | 5 70 | 06 | 523 | 177 | 529 | 9 10 | 61 | .265 |
| Durham | 75-6 | 54 4 | 1.74 | 1 | 10 | 38 | 120 |)5.2 | 1234 | 69 | 86 | 535 | 190 | 443 | 3 13 | 29 | .263 |
| Indianapolis | 66-7 | | 1.82 | 1 | 6 | 43 | | 3.1 | 1214 | | | 550 | 158 | 528 | | 44 | .262 |
| Rochester | 70-7 | | 1.91 | 0 | 2 | 32 | | 95.0 | 1222 | | | 552 | 161 | 486 | | 85 | .264 |
| Louisville | 59-8 | | 1.91 | 1 | 7 | 29 | | 22.1 | 1270 | | | 567 | 157 | 554 | | 43 | .268 |
| Buffalo Toledo | 71-6 | | 1.93 1.94 | 1 | 8 10 | 33 26 | | 96.2 .7.0 | 1194 1252 | - | | 555 568 | 189 168 | 529 482 | · | 96 67 | .257 .265 |
| Scranton/WB | | | 1.94 1.94 | 2 | 6 | 35 | |)4.0 | 1252 | | | 561 | 108 | 484 | | 67 19 | .265 |
| Lehigh Valley | | - | 5.23 | 1 | 3 | 35 | |)6.0 | 1207 | - | | 701 | 179 | 577 | | 83 | .259 |
| Charlotte | 75-6 | | 5.37 | 2 | 7 | 41 | |)0.0)7.2 | 1383 | - | - | 715 | 203 | 454 | | 48 | .291 |
| Norfolk | 60-7 | | 5.58 | 1 | 9 | 32 | - | 96.0 | 1316 | | - | 741 | 188 | 504 | | 95 | .278 |
| DEE | ENSE | _ | | РСТ | | G | PO | _ | A | E | _ | тс | D | D | РВ | | |
| | mbus | | | .983 | | 40 | 3698 | 3 1 | 200 | 85 | | 4983 | 10 | | 17 | | |
| | anapo | | | .983 | | 40 | 3640 | | 231 | 86 | | 4957 | 12 | - | 5 | | |
| Tole | | | | .982 | 14 | 40 | 3651 | L 1 | 127 | 86 | 4 | 4864 | 11 | .3 | 7 | | |
| Loui | sville | | | .982 | 14 | 40 | 3667 | 7 1 | 318 | 90 | ! | 5075 | 13 | 4 | 10 | | |
| Paw | tucket | t | | .982 | 14 | 40 | 3570 |) 1 | 240 | 88 | 4 | 4898 | 12 | 8 | 19 | | |
| Chai | lotte | | | .982 | 13 | 39 | 3593 | 3 1 | 321 | 91 | ! | 5005 | 13 | 6 | 21 | | |
| Durł | nam | | | .981 | | 39 | 3617 | | 137 | 92 | | 4846 | 10 | | 15 | | |
| | cuse | | | .981 | | 41 | 3627 | | 263 | 96 | | 4986 | 13 | - | 15 | | |
| | nton/ | | | .980 | | 41 | 3612 | | 147 | 95 | | 4854 | 99 | - | 10 | | |
| | nester | | | .979 | | 40 | 3585 | | 239 | 101 | | 4925 | 11 | - | 10 | | |
| Nor | - | | | .979 | | 39 | 3588 | | 223 | 103 | | 4914 | 10 | | 10 | | |
| | nnett ab Val | lov | | .978 .977 | | 39 40 | 3654 3618 | | 235 214 | 109 116 | | 4998 4948 | 13 12 | | 18 19 | | |
| Buff | gh Val | ley | | .977 | | 40 40 | 3590 | | 214 162 | 116 | · | 4948 | 12 | | 19 | | |
| DUII | alu | | | .970 | 14 | +0 | 2220 | , 1 | 102 | 110 | , ' | +000 | 11 | .0 | 1/ | | |

Good Leather

Since 2015, the Clippers have had a fielding percentage of at least .983 every season (franchise record is 2017's .984). They have ranked among the top three defenses in the IL for every year of that stretch, except for 2018, when their .983 ranked 6th.



| | 2019 HITTING STATISTICS | | | | | | | | | | | | | | | | | | |
|------------------------|---|----------|-----------|---------|----------|--------|----|------|---------|-----|----------|-----|----|------|-------|----|-----|----|--------|
| | BATTERS AVG G AB R H 2B 3B HR RBI BB K SB CS OBP SLG SF SAC HBP DP Allen, G .268 48 198 37 53 9 3 5 17 20 44 10 5 .358 .419 0 0 8 0 | | | | | | | | | | | | | | | | | | |
| | | | | | | | | | | | | | | | | | | | |
| | | | | | | - | | | | | | | | | | | | | |
| Barnes, B | .271 | 94 | 376 | 64 | 102 | 25 | 0 | 24 | 77 | 33 | 109 | 9 | 1 | .336 | | 5 | 0 | 6 | 10 |
| Bauers, J | .247 | 24 | 89 | 13 | 22 | 7 | 0 | 3 | 15 | 14 | 26 | 8 | 2 | .350 | .427 | 0 | 0 | 0 | 2 |
| Bradley, B | .264 | 107 | 402 | 65 | 106 | 23 | 0 | 33 | 74 | 46 | 153 | 0 | 0 | .344 | | 1 | 0 | 4 | 8 |
| Chang, Y | .253 | 68 | 253 | 45 | 64 | 15 | 1 | 9 | 39 | 26 | 67 | 4 | 1 | .322 | .427 | 3 | 0 | 1 | 4 |
| Clement, E | .545 | 3 | 11 | 3 | 6 | 1 | 0 | 0 | 4 | 2 | 1 | 1 | 0 | .615 | .636 | 0 | 0 | 0 | 1 |
| Federowicz, T | .278 | 26 | 90 | 7 | 25 | 6 | 0 | 2 | 13 | 11 | 23 | 0 | 0 | .353 | | 1 | 1 | 0 | 3 |
| Flaherty, R | .263 | 113 | | 66 | 109 | 23 | 2 | 19 | 73 | 65 | 121 | 2 | 2 | .365 | .466 | 3 | 1 | 3 | 8 |
| Freeman, M | .208 | 9 | 24 | 6 | 5 | 0 | 0 | 3 | 3 | 9 | 7 | 1 | 0 | | .583 | 0 | 0 | 0 | 2 |
| González, C | .348 | 6 | 23 | 1 | 8 | 1 | 0 | 1 | 3 | 6 | 5 | 0 | 0 | .483 | .522 | 0 | 0 | 0 | 1 |
| Haase, E | .226 | 102 | | 67 | 79 | 12 | 3 | 28 | 60 | 42 | 142 | 1 | 1 | .315 | .517 | 3 | 1 | 5 | 3 |
| Johnson, D | .306 | 84 | 337 | 51 | 103 | 27 | 5 | 9 | 44 | 34 | 79 | 6 | 7 | .371 | .496 | 5 | 0 | 4 | 4 |
| Kipnis, J | .136 | 6 | 22 | 1 | 3 | 2 | 0 | 0 | 2 | 2 | 6 | 0 | 0 | .208 | .227 | 0 | 0 | 0 | 1 |
| Krieger, T | .196 | 13 | 46 | 4 | 9 | 1 | 0 | 1 | 3 | 6 | 13 | 2 | 0 | .288 | .283 | 0 | 0 | 0 | 1 |
| Lavarnway, R | .364 | 4 | 11 | 2 | 4 | 1 | 0 | 0 | 2 | 2 | 1 | 0 | 0 | .429 | .455 | 1 | 0 | 0 | 0 |
| Lindor, F | .417 | 3 | 12 | 4 | 5 | 1 | 0 | 2 | 2 | 1 | 1 | 0 | 0 | .462 | 1.000 | 0 | 0 | 0 | 0 |
| Luplow, J | .311 | 13 | 45 | 12 | 14 | 3 | 0 | 2 | 7 | 10 | 14 | 2 | 1 | | .511 | 0 | 0 | 2 | 4 |
| Marabell, C | .203 | 20 | 64 | 6 | 13 | 3 | 0 | 1 | 7 | 5 | 5 | 1 | 1 | .261 | .297 | 0 | 0 | 0 | 2 |
| Mathias, M | .269 | 115 | - | 62 | 111 | 31 | 2 | 12 | , 59 | 51 | 91 | 13 | 2 | .355 | .442 | 6 | 2 | 7 | 8 |
| Maybin, C | .205 | 14 | 51 | 4 | 111 | 3 | 0 | 0 | 5 | 13 | 20 | 1 | 2 | .388 | .275 | 1 | 0 | 2 | 1 |
| Mayon, C Mercado, O | .210 | 30 | 119 | 24 | 35 | 10 | 1 | 4 | 15 | 16 | 32 | 14 | 2 | | - | 0 | 1 | 4 | 1 |
| Moroff, M | .294 | 34 | 108 | 24 | 23 | 4 | 0 | 4 | 8 | 26 | 34 | 14 | 2 | | | 0 | 0 | 2 | 5 |
| Naguin, T | .333 | 54 4 | 108 | 20 4 | 23 6 | 4 | 1 | 3 | 6 | 20 | 54 4 | 0 | 2 | | 1.000 | 0 | 0 | 2 | 5 0 |
| | .333 | 4 29 | 18 95 | 4 | 20 | 3 | 0 | 3 | 11 | 18 | 4 21 | 0 | 0 | | .274 | 1 | 0 | 1 | 3 |
| Navarro, D Papi M | .211 | 29 27 | 95 89 | 8 10 | 20 18 | 3 5 | 0 | 1 | 11 | 18 | 21 | 0 | 0 | .339 | .274 | 1 | 0 | 1 | 3 1 |
| Papi, M | | 27 56 | 89 200 | 29 | 18 43 | | | | 10 | 10 | 25 62 | | | | | | | | |
| Rosales, A | .215 | | | - | - | 8 | 0 | 7 | - | | - | 1 | 0 | .270 | | 0 | 0 | 3 | 3 |
| Stamets, E | .244 | 90 | 295 | 40 | 72 | 10 | 5 | 6 | 38 | 27 | 83 | 14 | 1 | .312 | .373 | 2 | 0 | 3 | 1 |
| Thompson, T | .219 | 89 | 334 | 51 | 73 | 10 | 3 | 24 | 56 | 33 | 134 | 8 | 3 | | .482 | 1 | 0 | 3 | 3 |
| Tom, K | .298 | 51 | 188 | 33 | 56 | 15 | 4 | 9 | 44 | 21 | 53 | 2 | 3 | .370 | .564 | 1 | 0 | 1 | 2 |
| Velazquez, A | .244 | 12 | 45 | 5 | 11 | 4 | 1 | 0 | 5 | 0 | 9 | 1 | 1 | .261 | .378 | 0 | 0 | 1 | 3 |
| Wakamatsu, L | .000 | 1 | 3 | 0 | 0 | 0 | 0 | 0 | 0 | 0 | 1 | 0 | 0 | .000 | .000 | 0 | 0 | 0 | 0 |
| Zimmer, B | .364 | 6 | 22 | 5 | 8 | 1 | 1 | 1 | 2 | 3 | 6 | 2 | 0 | .440 | .636 | 0 | 1 | 0 | 0 |
| Team Total | .256 | 140 | 4746 | 749 | 1217 | 265 | 32 | 213 | 723 | 564 | 1392 | 104 | 39 | .341 | .460 | 34 | 7 | 61 | 85 |
| | | | | | | | | OSTS | | | | | | | | | | | |
| BATTERS | AVG | G | AB | R | н | 2B | 3B | HR | RBI | BB | К | SB | CS | OBP | SLG | | SAC | | |
| Bradley, B | .214 | 8 | 28 | 6 | 6 | 1 | 0 | 2 | 8 | 6 | 8 | 1 | 0 | .371 | - | 0 | 0 | 1 | 2 |
| Clement, E | .281 | 8 | 32 | 3 | 9 | 0 | 0 | 0 | 2 | 1 | 5 | 0 | 0 | .303 | .281 | 0 | 0 | 0 | 1 |
| Johnson, D | .207 | 8 | 29 | 3 | 6 | 1 | 0 | 1 | 4 | 2 | 9 | 1 | 1 | .281 | .345 | 0 | 0 | 1 | 0 |
| Lavarnway, R | .286 | 4 | 14 | 2 | 4 | 1 | 0 | 2 | 7 | 1 | 4 | 0 | 0 | .333 | .786 | 0 | 0 | 0 | 0 |
| Marabell, C | .273 | 7 | 22 | 3 | 6 | 1 | 0 | 1 | 4 | 1 | 3 | 0 | 0 | .304 | .455 | 0 | 0 | 0 | 1 |
| Mathias, M | .226 | 8 | 31 | 6 | 7 | 2 | 0 | 0 | 1 | 3 | 8 | 0 | 0 | .294 | .290 | 0 | 0 | 0 | 1 |
| Navarro, D | .250 | 4 | 12 | 2 | 3 | 0 | 0 | 1 | 4 | 3 | 1 | 0 | 0 | .400 | .500 | 0 | 1 | 0 | 0 |
| Rosales, A | .125 | 5 | 8 | 1 | 1 | 0 | 0 | 0 | 0 | 3 | 2 | 0 | 0 | .364 | .125 | 0 | 0 | 0 | 0 |
| Stamets, E | .143 | 2 | 7 | 1 | 1 | 0 | 0 | 0 | 0 | 0 | 2 | 0 | 0 | .143 | .143 | 0 | 0 | 0 | 0 |
| Tom, K | .382 | 8 | 34 | 8 | 13 | 3 | 0 | 3 | 6 | 3 | 7 | 0 | 0 | .447 | .735 | 0 | 0 | 1 | 2 |
| Velazguez, A | .259 | 6 | 27 | 5 | 7 | 1 | 0 | 2 | 2 | 0 | 8 | 0 | 1 | .259 | .519 | 0 | 0 | 0 | 0 |
| Zimmer, B | .200 | 7 | 25 | 4 | 5 | 0 | 0 | 1 | 4 | 2 | 8 | 1 | 0 | .239 | .320 | 1 | 0 | 4 | 0 |
| Team Total | .200 | 8 | 269 | 44 | 68 | 10 | 0 | 13 | 42 | 25 | 65 | 3 | 2 | - | .320 | 1 | 1 | 7 | 7 |
| 104111 10 101 | | - | | ••• | • | | • | | • | | •- | - | - | | | - | - | • | • |

| Top Hit Streaks | |
|-----------------|--|
| | |
| | |
| | |
| | |

| Top On-Base Streaks |
|---------------------|
| |
| |
| |
| |
| |
| |



| | | | | 20 | 19 F | ЛГС | HIN | G St | ATISTI | CS | | | | | | | |
|---------------------------------|------------|---------------|----------|---------|------|-----|--------|--------|--------------|----------|----------|----------|---------|--------|----------|----------|--------------|
| PITCHERS | W-L | ERA | G | GS | _ | ѕно | | svo | IP | н | R | ER | HR | HB | BB | к | AVG |
| Allen, L | 1-1 | 7.66 | 5 | 5 | 0 | 0 | 0 | 0 | 22.1 | 31 | 20 | 19 | 6 | 2 | 12 | 18 | .341 |
| Anderson, C | 0-2 | 4.56 | 6 | 6 | 0 | 0 | 0 | 0 | 23.2 | 25 | 12 | 12 | 3 | 3 | 7 | 21 | .284 |
| Angulo, A | 1-0 | 5.20 | 22 | 1 | 0 | 0 | 3 | 3 | 27.2 | 24 | 18 | 16 | 7 | 1 | 16 | 25 | .231 |
| Barnes, B | 0-0 | 0.00 | 3 | 0 | 0 | 0 | 0 | 0 | 4.2 | 3 | 0 | 0 | 0 | 1 | 1 | 1 | .200 |
| Brady, S Carrasco, C | 1-0 0-0 | 5.23 3.86 | 2 | 2 | 0 | 0 | 0 | 0 | 10.1 2.1 | 12 2 | 6 1 | 6 1 | 1 | 0 | 6 1 | 7 3 | .308 .250 |
| Chiang, S | 9-9 | 5.15 | 26 | 26 | 1 | 0 | 0 | 0 | 131.0 | 144 | 86 | 75 | 19 | 11 | 57 | 128 | .273 |
| Civale, A | 3-1 | 2.13 | 8 | 8 | 0 | 0 | 0 | 0 | 42.1 | 38 | 13 | 10 | 4 | 2 | 9 | 46 | .233 |
| Clevinger, M | 0-0 | 18.00 | 1 | 1 | 0 | 0 | 0 | 0 | 2.0 | 3 | 4 | 4 | 1 | 0 | 2 | 4 | .333 |
| Clippard, T | 0-0 | 3.00 | 3 | 0 | 0 | 0 | 0 | 0 | 3.0 | 2 | 1 | 1 | 0 | 0 | 0 | 4 | .182 |
| Cole, A Edwards, J | 0-1 6-1 | 3.18 4.22 | 13 41 | 0 | 0 | 0 | 2 | 2 | 17.0 49.0 | 10 43 | 6 25 | 6 23 | 2 | 1 | 5 26 | 21 62 | .179 .228 |
| Flaherty, R | 0-0 | 9.00 | 1 | 0 | 0 | 0 | 0 | 0 | 1.0 | 3 | 1 | 1 | 1 | 0 | 0 | 02 | .500 |
| Goody, N | 0-1 | 7.77 | 21 | 0 | 0 | 0 | 0 | 2 | 24.1 | 28 | 23 | 21 | 8 | 2 | 13 | 34 | .286 |
| Hernandez, H | 1-1 | 2.08 | 3 | 0 | 0 | 0 | 0 | 0 | 4.1 | 3 | 1 | 1 | 0 | 0 | 1 | 7 | .188 |
| Hill, C | 4-2 | 4.74 | 21 | 0 | 0 | 0 | 1 | 2 | 24.2 | 23 | 13 | 13 | 5 | 1 | 12 | 36 | .250 |
| Hoyt, J | 2-0 | 3.43 7.95 | 40 | 2 | 0 | 0 | 4 | 5 | 42.0 | 46 | 17 | 16 43 | 3 | 4 | 20 | 48 | .279 .305 |
| Hu, C Kaminsky, R | 1-4 1-0 | 5.11 | 15 23 | 7 0 | 0 | 0 | 0 | 0 | 48.2 24.2 | 60 26 | 43 16 | 43 14 | 16 3 | 1 | 18 14 | 41 31 | .305 |
| Karinchak, J | 1-1 | 4.67 | 17 | 0 | 0 | 0 | 2 | 2 | 17.1 | 14 | 10 | 9 | 2 | 0 | 13 | 42 | .215 |
| Kluber, C | 0-0 | 4.50 | 2 | 2 | 0 | 0 | 0 | 0 | 4.0 | 2 | 2 | 2 | 2 | 0 | 3 | 2 | .143 |
| Krauth, B | 0-0 | 0.00 | 1 | 0 | 0 | 0 | 0 | 0 | 0.1 | 0 | 0 | 0 | 0 | 0 | 3 | 0 | .000 |
| Martinez, H | 2-2 | 5.61 | 36 | 0 | 0 | 0 | 4 | 6 | 43.1 | 48 | 29 | 27 | 4 | 1 | 19 | 37 | .286 |
| Maton, P Mitchell, E | 0-1 0-2 | 2.53 11.74 | 9 3 | 0 | 0 | 0 | 3 0 | 3 0 | 10.2 7.2 | 5 17 | 3 11 | 3 10 | 1 | 0 | 4 | 17 5 | .143 .447 |
| Morgan, E | 0-2 | 5.40 | 1 | 1 | 0 | 0 | 0 | 0 | 5.0 | 5 | 3 | 3 | 0 | 1 | 2 | 2 | .278 |
| Moss, S | 2-1 | 1.93 | 4 | 4 | Ő | 0 | 0 | 0 | 18.2 | 12 | 4 | 4 | 1 | 0 | 8 | 23 | .179 |
| Navarro, D | 0-0 | 13.50 | 2 | 0 | 0 | 0 | 0 | 0 | 2.0 | 6 | 3 | 3 | 1 | 0 | 0 | 0 | .500 |
| Nelson, K | 2-0 | 2.25 | 11 | 1 | 0 | 0 | 1 | 1 | 12.0 | 8 | 3 | 3 | 2 | 1 | 5 | 16 | .190 |
| Olson, T | 0-0 | 0.00 | 1 | 0 | 0 | 0 | 0 | 0 | 0.1 | 1 | 0 | 0 | 0 | 1 | 0 | 1 | .500 |
| Orlan, R Otero, D | 0-2 0-0 | 7.53 0.73 | 11 11 | 0 | 0 | 0 | 1 | 1 | 14.1 12.1 | 18 5 | 13 1 | 12 1 | 2 | 0 | 13 1 | 11 8 | .321 .119 |
| Paulson, J | 0-0 | 6.75 | 2 | 2 | 0 | 0 | 0 | 0 | 10.2 | 10 | 8 | 8 | 3 | 1 | 9 | 7 | .256 |
| Peoples, M | 10-6 | 3.98 | 25 | 22 | 0 | 0 | 0 | 0 | 144.2 | 157 | 67 | 64 | 17 | 7 | 29 | 122 | .279 |
| Plesac, Z | 3-1 | 2.73 | 4 | 4 | 0 | 0 | 0 | 0 | 26.1 | 19 | 8 | 8 | 2 | 2 | 3 | 31 | .198 |
| Plutko, A | 1-3 | 7.47 | 4 | 4 | 0 | 0 | 0 | 0 | 15.2 | 21 | 13 | 13 | 1 | 1 | 4 | 16 | .318 |
| Pounders, B | 2-1 2-1 | 2.31 4.91 | 24 25 | 0 | 0 | 0 | 1 | 1 | 35.0 29.1 | 19 28 | 9 17 | 9 16 | 4 | 3 | 11 11 | 46 45 | .161 .243 |
| Ramírez, N Robinson, J | 2-1 | 6.50 | 25 10 | 0 | 0 | 0 | 2 | 0 | 18.0 | 28 17 | 17 | 13 | 4 | 3 | 14 | 45 23 | .245 |
| Rodriguez, J | 1-0 | 4.15 | 5 | 3 | 0 | 0 | 0 | 0 | 21.2 | 16 | 10 | 10 | 1 | 0 | 11 | 16 | .208 |
| Salazar, D | 0-0 | 0.00 | 2 | 2 | 0 | 0 | 0 | 0 | 7.1 | 4 | 0 | 0 | 0 | 1 | 2 | 11 | .154 |
| Sandlin, N | 1-0 | 4.00 | 9 | 0 | 0 | 0 | 0 | 0 | 9.0 | 5 | 4 | 4 | 2 | 0 | 7 | 11 | .172 |
| Siri, D | 0-0 | 0.00 | 1 | 0 | 0 | 0 | 0 | 0 | 2.1 | 2 | 0 | 0 | 0 | 0 | 0 | 4 | .222 |
| Smith, J | 8-1 0-0 | 2.73 9.00 | 41 1 | 0 | 0 | 0 | 6 0 | 7 0 | 52.2 2.0 | 32 2 | 17 2 | 16 2 | 7 1 | 5 0 | 24 2 | 74 0 | .170 .222 |
| Speer, D Stephens, J | 1-4 | 9.00 | 6 | 6 | 0 | 0 | 0 | 0 | 2.0 | 39 | 33 | 30 | 9 | 5 | 14 | 26 | .322 |
| Talbot, M | 3-3 | 5.37 | 12 | 11 | 0 | 0 | 1 | 1 | 58.2 | 65 | 37 | 35 | 10 | 5 | 10 | 37 | .281 |
| Tully, T | 1-1 | 4.91 | 3 | 3 | 0 | 0 | 0 | 0 | 14.2 | 15 | 8 | 8 | 2 | 0 | 2 | 14 | .263 |
| Valladares, R | 0-0 | 0.00 | 1 | 0 | 0 | 0 | 0 | 0 | 1.2 | 0 | 0 | 0 | 0 | 1 | 1 | 2 | .000 |
| Whitehouse, M | 1-1 | 9.69 | 9 | 0 | 0 | 0 | 0 | 0 | 13.0 | 16 | 17 | 14 | 5 | 4 | 9 | 16 4 | .302 |
| Wittgren, N Wojciechowski, A | 0-0 8-2 | 3.86 3.61 | 2 15 | 0 15 | 0 | 0 | 0 | 1 | 2.1 84.2 | 3 67 | 2 35 | 1 34 | 0 19 | 0 | 2 31 | 82 | .273 .217 |
| Wood, H | 0-0 | 6.75 | 1 | 0 | 0 | 0 | Ö | 0 | 1.1 | 1 | 1 | 1 | 1 | 0 | 0 | 3 | .200 |
| Team Total | 81-59 | 4.71 | 140 | 140 | 1 | 7 | 35 | 47 | 1232.2 | 1205 | 689 | 645 | 198 | 80 | 491 | 1291 | .255 |
| PITCHERS | W-L | ERA | G | GS | CG | SHO | S۷ | SVO | IP | н | R | ER | HR | HB | BB | К | AVG |
| Allen, L | 2-0 | 2.38 | 2 | 2 | 0 | 0 | 0 | 0 | 11.1 | 9 | 4 | 3 | 2 | 0 | 4 | 8 | .220 |
| Angulo, A | 0-0 | 0.00 | 3 | 0 | 0 | 0 | 0 | 0 | 3.2 | 2 | 0 | 0 | 0 | 0 | 4 | 5 | .167 |
| Chiang, S | 0-1 | 13.50 | 2 | 1 | 0 | 0 | 0 | 0 | 6.0 | 8 | 9 | 9 | 2 | 1 | 4 | 5 | .348 |
| Dowdy, K Edwards, J | 0-1 1-0 | 10.38 0.00 | 2 4 | 2 0 | 0 | 0 | 0 2 | 0 | 4.1 5.0 | 7 | 5 0 | 5 0 | 1 0 | 1 0 | 3 1 | 3 6 | .350 .167 |
| Hill, C | 0-0 | 7.36 | 3 | 0 | 0 | 0 | 0 | 0 | 3.2 | 2 | 3 | 3 | 0 | 0 | 3 | 4 | .167 |
| Karinchak, J | 0-0 | 0.00 | 3 | 0 | 0 | 0 | 2 | 2 | 3.1 | 2 | 0 | 0 | 0 | 0 | 4 | 8 | .167 |
| Martinez, H | 0-0 | 0.00 | 1 | 0 | 0 | 0 | 0 | 0 | 2.0 | 1 | 0 | 0 | 0 | 1 | 0 | 2 | .143 |
| Nelson, K | 0-0 | 3.60 | 4 | 0 | 0 | 0 | 0 | 0 | 5.0 | 6 | 2 | 2 | 1 | 0 | 1 | 8 | .300 |
| Peoples, M | 2-0 | 4.76 | 2 | 2 | 0 | 0 | 0 | 0 | 11.1 | 14 | 7 | 6 | 4 | 0 | 3 | 7 | .298 |
| Robinson, J Rodriguez, J | 0-0 0-0 | 6.00 | 1 | 0 | 0 | 0 | 0 0 | 0 | 3.0 | 5 0 | 2 | 2 | 1 | 1 0 | 1 | 3 2 | .385 |
| Smith, J | 0-0 1-0 | 0.00 1.59 | 4 | 0 | 0 | 0 | 2 | 2 | 2.0 5.2 | 8 | 1 | 1 | 1 | 0 | 1 | 11 | .000 .308 |
| Talbot, M | 0-0 | 1.93 | 1 | 1 | 0 | 0 | 0 | 0 | 4.2 | 2 | 1 | 1 | 0 | 1 | 6 | 5 | .125 |
| Team Total | 6-2 | 4.06 | 8 | 8 | 0 | 0 | 6 | 6 | 71.0 | 69 | 34 | 32 | 12 | 5 | 35 | 77 | .252 |
| | | | | | | | | | | | | | | | | | |



| | | | | | 201 | 19 (| Defe | NSIN | ÆSt | TATISTICS | | | | | | | |
|---------------------------|----------|----------------|----------|-----------|----------|--------|-----------|----------|-----|-----------------------------|---------|---------|----|--------|----|---------|--------|
| PLAYER | POS | РСТ | G | PO | А | Е | тс | DP | РВ | PITCHER | РСТ | G | PO | А | E | тс | DP |
| Allen, G | OF | .988 | 42 | 79 | 4 | 1 | 84 | 1 | | Allen, L | .833 | 5 | 0 | 5 | 1 | 6 | 1 |
| Barnes, B | 1B | 1.000 | 16 | 119 | 5 | 0 | 124 | 10 | | Anderson, C | 1.000 | 6 | 3 | 1 | 0 | 4 | 0 |
| | 2B | 1.000 | 3 | 1 | 1 | 0 | 2 | 0 | | Angulo, A | 1.000 | 22 | 5 | 2 | 0 | 7 | 0 |
| | OF | 1.000 | 63 | 114 | 6 | 0 | 120 | 0 | | Barnes, B | | 3 | 0 | 0 | 0 | 0 | 0 |
| Bauers, J | 1B | 1.000 | 6 | 42 | 4 | 0 | 46 | 8 | | Brady, S | 1.000 | 2 | 0 | 3 | 0 | 3 | 1 |
| | OF | 1.000 | 15 | 25 | 2 | 0 | 27 | 1 | | Carrasco, C | | 2 | 0 | 0 | 0 | 0 | 0 |
| Bradley, B | 1B | .988 | 98 | 669 | 58 47 | 9 4 | 736 | 63 12 | | Chiang, S | .867 | 26 | 5 | 8 | 2 | 15 | 0 |
| Chang, Y | 2B 3B | .950 .943 | 23 17 | 29 8 | 47 25 | 2 | 80 35 | 13 2 | | Civale, A | 1.000 | 8 | 1 | 7 | 0 | 8 | 0 |
| | SS | .988 | 22 | 27 | 56 | 1 | 84 | 9 | | Clevinger, M | | 1 | 0 | 0 | 0 | 0 | 0 |
| Clement, E | 2B | 1.000 | 2 | 6 | 2 | 0 | 8 | 0 | | Clippard, T | | 3 | 0 | 0 | 0 | 0 | 0 |
| , | SS | 1.000 | 1 | 2 | 5 | 0 | 7 | 3 | | Cole, A | 1.000 | 13 | 1 | 1 | 0 | 2 | 0 |
| Federowicz, T | 2B | | 1 | 0 | 0 | 0 | 0 | 0 | | Edwards, J | .909 | 41 1 | 6 | 4 0 | 1 | 11 0 | 1 0 |
| | 3B | | 1 | 0 | 0 | 0 | 0 | 0 | | Flaherty, R | | 21 | 0 | 1 | 0 | 1 | 0 |
| | С | .995 | 22 | 207 | 11 | 1 | 219 | 1 | 3 | Goody, N | 1.000 | 3 | 0 | 1 | 0 | 1 | 0 |
| Flaherty, R | 1B | 1.000 | 11 | 87 | 7 | 0 | 94 | 4 | | Hernandez, H Hill, C | 1.000 | 21 | 2 | 2 | 0 | 4 | 1 |
| | 2B | .982 | 15 | 26 | 30 | 1 | 57 | 8 | | Hill, C Hoyt, J | 1.000 | 40 | 2 | 2 | 0 | 4 | 0 |
| | 3B | .940 | 32 | 27 | 52 | 5 | 84 | 9 | | Hu, C | 1.000 | 15 | 1 | 2 | 0 | 3 | 0 |
| | SS | .992 | 40 | 49 | 78 | 1 | 128 | 16 | | Kaminsky, R | 1.000 | 23 | 1 | 4 | 0 | 5 | 0 |
| Freeman, M | 2B | 1.000 | 2 | 6 | 4 | 0 | 10 | 1 | | Karinchak, J | 1.000 | 17 | 1 | 0 | 0 | 1 | 0 |
| | 3B SS | .800 1.000 | 2 4 | 1 2 | 3 15 | 1 0 | 5 17 | 0 1 | | Kluber, C | | 2 | 0 | 0 | 0 | 0 | 0 |
| González, C | OF | 1.000 | 6 | 14 | 1 | 0 | 15 | 0 | | Krauth, B | | 1 | 0 | 0 | 0 | 0 | 0 |
| Haase, E | C | .990 | 93 | 821 | 52 | 9 | 882 | 7 | 11 | Martinez, H | .889 | 36 | 3 | 5 | 1 | 9 | 1 |
| Johnson, D | OF | .969 | 78 | 149 | 5 | 5 | 159 | 2 | | Maton, P | | 9 | 0 | 0 | 0 | 0 | 0 |
| Kipnis, J | 2B | .962 | 6 | 11 | 14 | 1 | 26 | 4 | | Mitchell, E | .667 | 3 | 0 | 2 | 1 | 3 | 0 |
| Krieger, T | 3B | .905 | 9 | 7 | 12 | 2 | 21 | 0 | | Morgan, E | 1.000 | 1 | 0 | 1 | 0 | 1 | 0 |
| | OF | 1.000 | 3 | 3 | 0 | 0 | 3 | 0 | | Moss, S | 1.000 | 4 | 0 | 1 | 0 | 1 | 0 |
| Lavarnway, R | С | 1.000 | 3 | 24 | 2 | 0 | 26 | 0 | 0 | Navarro, D | | 2 | 0 | 0 | 0 | 0 | 0 |
| | OF | | 1 | 0 | 0 | 0 | 0 | 0 | | Nelson, K | 1.000 | 11 | 0 | 1 | 0 | 1 | 0 |
| Lindor, F | SS | 1.000 | 2 | 0 | 5 | 0 | 5 | 0 | | Olson, T | | 1 | 0 | 0 | 0 | 0 | 0 |
| Luplow, J | OF | 1.000 | 12 | 23 | 0 | 0 | 23 | 0 | | Orlan, R | 1.000 | 11 | 1 | 2 | 0 | 3 | 0 |
| Marabell, C Mathias, M | OF 2B | 1.000 1.000 | 17 52 | 30 73 | 3 128 | 0 0 | 33 201 | 0 27 | | Otero, D | 1.000 | 11 | 3 | 2 | 0 | 5 | 0 |
| Ividuillas, ivi | 2B 3B | .954 | 52 47 | 30 | 73 | 5 | 108 | 7 | | Paulson, J | 1.000 | 2 | 1 | 1 | 0 | 2 | 1 |
| | SS | .889 | 3 | 5 | 11 | 2 | 18 | 1 | | Peoples, M | .926 | 25 | 6 | 19 | 2 | 27 | 0 |
| Maybin, C | OF | .917 | 11 | 22 | 0 | 2 | 24 | 0 | | Plesac, Z | 1.000 | 4 | 1 | 5 | 0 | 6 | 0 |
| Mercado, O | OF | .986 | 28 | 70 | 3 | 1 | 74 | 1 | | Plutko, A | 1.000 | 4 | 2 | 0 | 0 | 2 | 0 |
| Moroff, M | 2B | .976 | 11 | 17 | 23 | 1 | 41 | 5 | | Pounders, B | 1.000 | 24 | 0 | 1 | 0 | 1 | 0 |
| | 3B | 1.000 | 5 | 4 | 5 | 0 | 9 | 0 | | Ramírez, N | .600 | 25 | 0 | 3 0 | 2 | 5 2 | 0 |
| | SS | 1.000 | 14 | 21 | 37 | 0 | 58 | 9 | | Robinson, J Rodriguez, J | 1.000 | 10 5 | 2 | 4 | 0 | 2 | 1 |
| | OF | 1.000 | 2 | 1 | 0 | 0 | 1 | 0 | | Salazar, D | 1.000 | 2 | 4 | 4 | 0 | 。 1 | 0 |
| Naquin, T | OF | 1.000 | 3 | 7 | 1 | 0 | 8 | 0 | 2 | Sandlin, N | 1.000 | 9 | 2 | 2 | 0 | 4 | 0 |
| Navarro, D | C | .993 | 26 | 261 | 10 3 | 2 | 273 35 | 0 | 3 | Siri, D | | 1 | 0 | 0 | 0 | 0 | 0 |
| Papi, M Rosales, A | OF 1B | 1.000 .991 | 21 13 | 32 103 | 5 | 0 1 | 111 | 0 7 | | Smith, J | .889 | 41 | 3 | 5 | 1 | 9 | 0 |
| Nosaics, A | 2B | 1.000 | 17 | 22 | , 43 | 0 | 65 | , 12 | | Speer, D | | 1 | 0 | 0 | 0 | 0 | 0 |
| | 3B | 1.000 | 18 | 12 | 29 | 0 | 41 | 4 | | Stephens, J | 1.000 | 6 | 1 | 1 | 0 | 2 | 0 |
| | SS | 1.000 | 2 | 2 | 1 | 0 | 3 | 1 | | Talbot, M | 1.000 | 12 | 7 | 5 | 0 | 12 | 1 |
| Stamets, E | 2B | .959 | 22 | 28 | 43 | 3 | 74 | 4 | | Tully, T | 1.000 | 3 | 0 | 1 | 0 | 1 | 0 |
| | 3B | .829 | 15 | 7 | 22 | 6 | 35 | 2 | | Valladares, R | | 1 | 0 | 0 | 0 | 0 | 0 |
| | SS | .972 | 51 | 56 | 120 | 5 | 181 | 22 | | Whitehouse | 1.000 | 9 | 0 | 1 | 0 | 1 | 0 |
| Thompson, T | OF | .987 | 75 | 145 | 4 | 2 | 151 | 0 | | Wittgren, N | | 2 | 0 | 0 | 0 | 0 | 0 |
| Tom, K | OF | 1.000 | 45 | 74 | 3 | 0 | 77 | 0 | _ | Wojciechowsk | i 1.000 | 15 | 4 | 3 | 0 | 7 | 0 |
| Velazquez, A | 2B | .833 | 1 | 3 | 2 | 1 | 6 | 2 | | Wood, H | | 1 | 0 | 0 | 0 | 0 | 0 |
| | SS | 1.000 | 5 | 6 | 11 | 0 | 17 | 3 | | CATCHER | | РСТ | CS | ; | SB | ATT | |
| Makamatau | | 1.000 | 6 | 10 | 1 | 0 | 11 | 0 | | Federow | | .523 | 9 | | 8 | 17 | |
| Wakamatsu, L Zimmer, B | | 1.000 1.000 | 1 6 | 0 11 | 1 0 | 0 | 1 11 | 0 | | Haase, E | | .417 | 30 |) | 42 | 72 | |
| Team Total* | UF | | | 3698 | | 85 | 4983 | | 17 | Lavarnwa | ay, R | | 0 | | 0 | 0 | |
| icani iUldi | | .303 | T+0 | 3030 | 1200 | 03 | +203 | 102 | 1/ | Navarro, | П | .272 | 6 | | 16 | 22 | |
| *-includes pitcher sta | ats | | | | | | | | | Navarro, | U . | .272 | 0 | _ | 16 | 22 | |



| | | | | 201 | 19 Misc | | NEOU | IS ST/ | ATIST | ICS | | | | | |
|------------|-----|----|------|------|---------|-----|------|---------|-------|-------|-----|-------|--------|------------|-------|
| | | | Home | runs | | | Mult | i-Hit G | ames | | | Multi | -RBI G | iames | |
| BATTER^ | 1R | 2R | 3R | GS | Record | 2H | 3H | 4H | 5+H | Total | 2BI | 3BI | 4BI | 5+BI | Total |
| Allen | 4 | 1 | | | 4-1 | 11 | 3 | | | 14 | 3 | 1 | | | 4 |
| Barnes* | 15 | 7 | 2 | | 19-4 | 21 | 5 | 1 | | 27 | 15 | 2 | 2 | 1 | 20 |
| Bauers | 2 | 1 | | | 2-1 | 5 | 2 | | | 7 | 3 | 2 | | | 5 |
| Bradley*7 | 21 | 8 | 3 | 1 | 18-8 | 18 | 6 | 3 | | 27 | 12 | 5 | 2 | 1 ª | 20 |
| Chang* | 4 | 3 | 1 | 1 | 4-4 | 12 | 6 | | | 18 | 5 | 3 | 2 | | 10 |
| Clement | | | | | | 1 | 1 | | | 2 | 2 | | | | 2 |
| Federowicz | | 1 | 1 | | 1-1 | 5 | 2 | | | 7 | 3 | 1 | | | 4 |
| Flaherty** | 9 | 8 | 2 | | 14-3 | 25 | 4 | | | 29 | 13 | 3 | 2 | 1 | 19 |
| Freeman* | 3 | | | | 1-1 | 2 | | | | 2 | 1 | | | | 1 |
| Gonzalez | | 1 | | | 1-0 | 4 | | | | 4 | 1 | | | | 1 |
| Haase** | 15 | 13 | | | 15-11 | 18 | 2 | | | 20 | 14 | 3 | | | 17 |
| Johnson | 6 | 2 | 1 | | 6-3 | 17 | 8 | 1 | | 26 | 5 | 3 | | 1 | 9 |
| Krieger | 1 | | | | 1-0 | 2 | | | | 2 | | | | | 0 |
| Lavarnway | | | | | | 1 | | | | 1 | 1 | | | | 1 |
| Lindor | 2 | | | | 1-1 | 1 | 1 | | | 2 | | | | | 0 |
| Luplow | 1 | 1 | | | 1-1 | 6 | | | | 6 | 2 | | | | 2 |
| Marabell | | 1 | | | 1-0 | 2 | 2 | | | 4 | 2 | | | | 2 |
| Mathias | 7 | 4 | 1 | | 9-3 | 22 | 10 | 1 | | 33 | 13 | | 1 | 1ª | 15 |
| Maybin | | | | | | 2 | 1 | | | 3 | 1 | | | | 1 |
| Mercado | 4 | | | | 2-2 | 7 | 3 | 1 | | 11 | 1 | 1 | | | 2 |
| Moroff | 2 | 1 | 1 | | 1-3 | 2 | 2 | | | 4 | 1 | 1 | | | 2 |
| Naquin | 1 | 2 | | | 3-0 | 3 | | | | 3 | 1 | 1 | | | 2 |
| Navarro | 1 | | | | 0-1 | 6 | | | | 6 | 2 | | | | 2 |
| Рарі | | | | | | 4 | | | | 4 | 3 | | | | 3 |
| Rosales* | 4 | 2 | 1 | | 3-3 | 8 | 1 | 1 | | 10 | 5 | 1 | | | 6 |
| Stamets | 2 | 3 | | 1 | 6-0 | 11 | 4 | | | 15 | 6 | 1 | 2 | | 9 |
| Thompson | 15 | 5 | 3 | 1 | 19-5 | 14 | 3 | | | 17 | 6 | 4 | 2 | | 12 |
| Tom* | 4 | 3 | 2 | | 7-1 | 9 | 4 | | | 13 | 6 | 4 | 2 | | 12 |
| Velazquez | | | | | | 2 | | | | 2 | 2 | | | | 2 |
| Zimmer | | 1 | | | 1-0 | | 2 | | | 2 | 1 | | | | 1 |
| Team Total | 123 | 68 | 18 | 4 | 72-34 | 241 | 72 | 8 | 0 | 321 | 130 | 36 | 15 | 5 | 186 |

^-Jason Kipnis and Luke Wakamatsu did not have any homers, multi-hit or multi-RBI games; *=# of 2HR games; a-6RBI game

| | | | | Starts | by Po | ositior | 1 | | | | | Sta | rts by | Batti | ng Or | der | | |
|------------|-----|----|----|--------|-------|---------|----|----|----|-----------------|-----------------|-----------------|-----------------|-----------------|-----------------|-----------------|-----------------|-----------------|
| BATTER | ° c | 1B | 2B | 3B | ss | LF | CF | RF | DH | 1 st | 2 nd | 3 rd | 4 th | 5 th | 6 th | 7 th | 8 th | 9 th |
| Allen | | | | | | 15 | 26 | 1 | 5 | 43 | 4 | | | | | | | |
| Barnes | | 16 | | | | 27 | 20 | 13 | 16 | | | 61 | 22 | 5 | 1 | | 3 | |
| Bauers | | 6 | | | | 15 | | | 3 | 20 | | 1 | 3 | | | | | |
| Bradley | | 94 | | | | | | | 9 | | | | 62 | 16 | 16 | 9 | | |
| Chang | | | 21 | 16 | 21 | | | | 7 | | 16 | 4 | 11 | 25 | 5 | 3 | 1 | |
| Clement | | | 2 | | 1 | | | | | 1 | | | | | | 1 | | 1 |
| Federowicz | 20 | | | | | | | | 4 | | | 4 | 2 | 3 | 3 | 4 | 7 | 1 |
| Flaherty | | 11 | 14 | 32 | 38 | | | | 16 | | 4 | 31 | 17 | 18 | 32 | 8 | | 1 |
| Freeman | | | 1 | 1 | 4 | | | | 1 | 1 | 2 | | 2 | 1 | | | | 1 |
| Gonzalez | | | | | | 1 | | 5 | | | 2 | 4 | | | | | | |
| Haase | 91 | | | | | | | | 7 | | | | 9 | 14 | 20 | 39 | 16 | |
| Johnson | | | | | | 8 | 21 | 47 | 8 | 12 | 36 | 14 | | 6 | 13 | 3 | | |
| Kipnis | | | 6 | | | | | | | | 6 | | | | | | | |
| Krieger | | | | 8 | | 3 | | | 1 | | | | | | | | 3 | 9 |
| Lavarnway | 3 | | | | | | | | | | | | | | 1 | 1 | 1 | |
| Lindor | | | | | 2 | | | | 1 | | 3 | | | | | | | |
| Luplow | | | | | | 10 | | 2 | 1 | | 4 | 2 | | 7 | | | | |
| Marabell | | | | | | 3 | | 10 | 4 | | | | | | 3 | 3 | 10 | 1 |
| Mathias | | | 50 | 47 | 3 | | | | 13 | 12 | 19 | 6 | 1 | 11 | 14 | 22 | 12 | 16 |
| Maybin | | | | | | 4 | 5 | 2 | 3 | 2 | 2 | 5 | 3 | 2 | | | | |
| Mercado | | | | | | 5 | 19 | 4 | 2 | 23 | 7 | | | | | | | |
| Moroff | | | 10 | 5 | 14 | 1 | | | 3 | 7 | 3 | | | | 4 | 3 | 2 | 14 |
| Naquin | | | | | | | | 3 | 1 | | 4 | | | | | | | |
| Navarro | 26 | | | | | | | | 3 | | | | | | | 2 | 25 | 2 |
| Papi | | | | | | | | 19 | 5 | | 4 | | | | 2 | 4 | 8 | 6 |
| Rosales | | 13 | 14 | 17 | 1 | | | | 7 | 6 | 4 | 1 | | 1 | 3 | 10 | 18 | 9 |
| Stamets | | | 21 | 14 | 50 | | | | 1 | | 2 | | | | | 4 | 10 | 70 |
| Thompson | | | | | | 28 | 29 | 18 | 13 | | 4 | | 5 | 24 | 15 | 16 | 19 | 5 |
| Tom | | | | | | 20 | 8 | 16 | 6 | 10 | 3 | 5 | 3 | 7 | 7 | 7 | 5 | 3 |
| Velazquez | | | 1 | | 5 | | 6 | | | 1 | 9 | | | | 1 | 1 | | |
| Wakamatsu | | | | | 1 | | | | | | | | | | | | | 1 |
| Zimmer | | | | | | | 6 | | | 2 | 2 | 2 | | | | | | |



| | | | | | 20 | 19 D |)AY B | Y DAY RES | ULTS | | | |
|-----------|-----|-----------------------|-------|-------|---------|-------|--------|----------------|---------------|--------------|--------|---------|
| Date | Орр | Result | Time | Delay | Rec. | Pos | GA/B | Winner | Loser | Save | Att. | Home |
| 4/4 | Ind | W, 10-4 | 3:32 | Delay | 1-0 | T1st | UA) D | H. Martinez | Liranzo | Jave | 5,698 | nome |
| 4/4 | Ind | W, 5-4 (11) | | | 2-0 | T1st | | Pounders | DuRapau | | 4,275 | 9,973 |
| 4/6 | Ind | W, 3 4 (11) W, 7-4 | 3:13 | | 3-0 | T1st | - | J. Rodriguez | McRae | | 7,705 | 17,678 |
| 4/7 | Ind | L, 5-2 | 2:48 | | 3-1 | T1st | _ | Maurer | Martinez | DuRapau | 6,154 | 23,832 |
| 4/8 | Lou | W, 2-1 (10) | | | 4-1 | 1st | +0.5 | Whitehouse | Krol | Dunapau | 6,051 | 29,883 |
| 4/9 | Lou | L, 6-2 | 2:56 | | 4-2 | 1st | +0.5 | Stephens | Orlan | | 5,714 | 35,597 |
| 4/10 | Lou | L, 8-0 | 2:45 | | 4-3 | 1st | +0.5 | Sims | S. Chiang | | 5,708 | 41,305 |
| 4/11 | Dur | W, 12-4 | 3:03 | | 5-3 | 1st | +0.5 | Brady | A. Moore | | 9,604 | 41,303 |
| 4/12 | Dur | **, 12 4 | 5.05 | P | | | | s a doublehead | | | 5,004 | |
| 4/13 | Dur | L, 4-3 | 2:41 | | 5-4 | | -1.0 | Pruitt | Orlan | Pagán | 6,774 | |
| 4/14 | Dur | W, 3-1 | 2:43 | | 6-4 | T1st | - | H. Martinez | Sulser | rugun | 5,326 | |
| 4/15 | Lou | W, 4-3 | 2:46 | | 7-4 | T1st | - | Edwards | Bowman | A. Cole | 3,985 | |
| 4/16 | Lou | L, 9-7 | 3:00 | | 7-5 | 2nd | -1.0 | Mella | S. Chiang | Bass | 4,684 | |
| 4/17 | Lou | W, 9-5 | 2:59 | | 8-5 | 2nd | -1.0 | J. Smith | Reed | 2000 | 6,034 | |
| 4/18 | Lou | W, 8-5 (8) | 3:18 | :47 | 9-5 | 2nd | -0.5 | Peoples | López | | 4,673 | |
| 4/19 | Tol | W,11-10 (10) | | | 10-5 | 1st | +0.5 | J. Smith | E. Paredes | | 4,012 | |
| 4/20 | Tol | W, 4-2 | 3:06 | | 11-5 | 1st | | Wojciechowski | | A. Cole | 4,534 | |
| 4/21 | Tol | L, 11-9 | 3:12 | | 11-6 | 1st | +0.5 | J. Fernandez | Goody | Cisnero | 4,118 | |
| 4/22 | | -) | 0.112 | | | 200 | | F DAY | 0000, | clonero | .)220 | |
| 4/23 | Nor | W, 11-7 | 3:25 | | 12-6 | 1st | +1.5 | J. Smith | Ortiz | | 7,190 | 48,495 |
| 4/24 | Nor | W, 5-4 | 2:52 | | 13-6 | 1st | +2.5 | Peoples | Akin | Orlan | 6,139 | 54,634 |
| , 4/25 | Nor | W, 4-0 | 2:36 | | 14-6 | 1st | | Wojciechowski | | | 7,073 | 61,707 |
| 4/26 | Dur | L, 6-4 | 3:08 | | 14-7 | 1st | +3.5 | Kittredge | A. Cole | Drake | 6,375 | 68,082 |
| 4/27 | Dur | _, | | PP | | | | a doubleheade | | | -, | , |
| , 4/28 | Dur | L, 1-0 (7) | 1:58 | | 14-8 | 1st | +2.0 | Sulser | Pounders | Drake | | |
| 4/28 | Dur | L, 2-0 (7) | 1:43 | | 14-9 | 1st | +1.5 | Faria | Hu | Kittredge | 6,545 | 74,627 |
| 4/29 | Ind | L, 5-3 | 2:19 | | 14-10 | 1st | +0.5 | Agrazal | S. Chiang | Neverauskas | 3,820 | |
| 4/30 | Ind | W, 7-6 | 2:58 | | 15-10 | 1st | +1.5 | Edwards | C. Holmes | | 7,476 | |
| 5/1 | Ind | W, 9-7 | 2:44 | | 16-10 | 1st | +2.5 | Peoples | R. Davis | J. Smith | 3,885 | |
| 5/2 | Tol | L, 7-3 | 3:07 | :09 | 16-11 | 1st | +1.5 | Alexander | Wojciechowski | | 3,419 | |
| 5/3 | Tol | W, 3-0 | 3:00 | | 17-11 | 1st | +1.5 | Hu | R. Carpenter | H. Martinez | 4,117 | |
| 5/4 | Tol | W, 10-5 (11) | 3:47 | | 18-11 | 1st | +2.5 | J. Smith | Houston | | 6,829 | |
| 5/5 | Tol | L, 4-3 | 2:50 | | 18-12 | 1st | +2.5 | Hall | Mitchell | Vest | 5,624 | |
| 5/6 | | | | | | | OF | F DAY | | | | |
| 5/7 | Cha | L, 12-5 | 3:04 | | 18-13 | 1st | +2.5 | Thompson | Plutko | | 8,434 | 83,061 |
| 5/8 | Cha | W, 6-2 | 2:48 | | 19-13 | 1st | +3.5 | Wojciechowski | J. Guerrero | | 6,364 | 89,425 |
| 5/9 | Cha | | | PP | D., Res | chedu | led as | a doubleheade | er on 8/17 | | | |
| 5/10 | Syr | L, 7-4 | 2:50 | | 19-14 | 1st | +2.0 | Z. Lee | Hu | O'Rourke | 8,522 | 97,947 |
| 5/11 | Syr | W, 3-1 | 2:31 | | 20-14 | 1st | +2.0 | Plesac | Flexen | J. Smith | 10,100 | 108,047 |
| 5/12 | Syr | L, 2-0 | 2:12 | | 20-15 | 1st | +1.5 | Oswalt | Plutko | Caminero | 8,226 | 116,273 |
| 5/13 | | | | | | | | F DAY | | | | |
| 5/14 | Paw | W, 5-4 (10) | | | 21-15 | 1st | +1.5 | J. Smith | Kelley | H. Martinez | 3,736 | |
| 5/15 | Paw | W, 7-4 | 3:16 | | 22-15 | 1st | +1.5 | S. Chiang | Bleich | H. Martinez | 3,992 | |
| 5/16 | Paw | L, 5-3 | 3:08 | | 22-16 | 1st | +1.5 | Kelley | Hu | Lakins | 3,387 | |
| 5/17 | Syr | W, 14-3 | 2:52 | | 23-16 | 1st | +1.5 | Plesac | Z. Lee | | 4,512 | |
| 5/18 | Syr | L, 7-2 | 2:22 | | 23-17 | | +0.5 | Flexen | Peoples | | 6,508 | |
| 5/19 | Syr | W, 8-2 | 2:56 | | 24-17 | 1st | +1.5 | Pounders | C. Coleman | | 4,516 | |
| 5/20 | - · | | | | | | | FDAY | | | | |
| 5/21 | Tol | W, 5-2 | 2:52 | | 25-17 | 1st | +1.5 | S. Chiang | Alexander | J. Smith | | 123,123 |
| 5/22 | Tol | L, 10-4 | 2:47 | | 25-18 | | +0.5 | Hall | C. Anderson | | 6,767 | 129,890 |
| 5/23 | Tol | W, 7-2 | 2:15 | | 26-18 | | +0.5 | Plesac | Adleman | | 9,611 | 139,501 |
| 5/24 | Ind | L, 3-1 | 2:28 | | 26-19 | | -0.5 | Lyons | J. Smith | R. Rodríguez | | |
| 5/25 | Ind | W, 15-9 | 2:52 | | 27-19 | | | Wojciechowski | | | | 158,722 |
| 5/26 | Ind | L, 11-5 | 3:22 | | 27-20 | | -0.5 | Lyons | S. Chiang | | 6,986 | |
| 5/27 | Ind | L, 8-3 | 2:56 | | 27-21 | | -1.5 | Vieaux | C. Anderson | | | 176,582 |
| 5/28 | Nor | W, 9-2 | 2:52 | | 28-21 | | -0.5 | N. Ramírez | Ortiz | Angulo | 3,144 | |
| 5/29 | Nor | W, 11-4 | 3:06 | | 29-21 | 2nd | -0.5 | Plutko | Rogers | | 6,537 | |
| | | | | | | | | | | | | As . |



| | | | | | 20 | 19 [| DAYE | By Day Res | ULTS | | | |
|--------------|------------|------------------|--------------|-------|----------------|------------|--------------|-------------------|-----------------|----------------------|-----------------|---------|
| Date | Орр | Result | Time | Delav | Rec. | | GA/B | | Loser | Save | Att. | Home |
| 5/30 | Nor | W, 12-5 | 2:55 | Belay | 30-21 | | | Wojciechowski | | 5440 | 4,756 | Home |
| 5/31 | Dur | W, 2-1 | | 1:41 | 31-21 | | -0.5 | S. Chiang | R. Pinto | N. Ramírez | 8,143 | |
| 6/1 | Dur | , L, 11-5 | 3:01 | | 31-22 | | -1.0 | Sadler | Mitchell | | 6,507 | |
| 6/1 | Dur | W, 4-0 | 2:19 | | 32-22 | T1st | - | J. Robinson | Pruitt | | 9,943 | |
| 6/2 | Dur | W, 7-5 | 3:22 | | 33-22 | 1st | +1.0 | N. Ramírez | Merritt | Pounders | 7,939 | |
| 6/3 | Tol | L, 12-5 | 3:02 | | 33-23 | T1st | - | Schreiber | Plutko | | 10,524 | 187,106 |
| 6/4 | Tol | L, 11-5 | 2:52 | | 33-24 | T1st | - | Watkins | Wojciechowski | | 7,005 | 194,111 |
| 6/5 | Tol | L, 13-5 | 3:04 | | 33-25 | 2nd | -1.0 | Hall | Peoples | | 6,242 | 200,353 |
| 6/6 | Nor | L, 11-6 | 3:10 | | 33-26 | 2nd | -2.0 | Scott | Whitehouse | | 8,381 | 208,734 |
| 6/7 | Nor | W, 5-1 | 2:17 | | 34-26 | 2nd | -1.0 | S. Chiang | Ortiz | Talbot | 8,807 | 217,541 |
| 6/8 | Nor | W, 3-2 (10) | 2:59 | | 35-26 | 1st | +0.5 | Hoyt | Yacabonis | | 10,110 | 227,651 |
| 6/9 | Nor | W, 8-3 | 3:05 | | 36-26 | 1st | +0.5 | Wojciechowski | Ysla | | 9,128 | 236,779 |
| 6/10 | | | | | | | OF | F DAY | | | | |
| 6/11 | Roc | L, 4-3 | 2:18 | | 36-27 | 1st | +0.5 | Stashak | Peoples | Romero | 6,659 | |
| 6/12 | Roc | W, 3-2 | 2:33 | | 37-27 | 1st | +1.5 | Talbot | Baxendale | Hoyt | 5,766 | |
| 6/13 | Roc | L, 6-2 | 2:58 | | 37-28 | 1st | +1.5 | Poppen | S. Chiang | | 3,925 | |
| 6/14 | LHV | W, 13-6 | 2:51 | | 38-28 | 1st | +2.5 | Civale | Viza | | 10,100 | |
| 6/15 | LHV | W, 9-1 | 2:44 | | 39-28 | 1st | | Wojciechowski | / | | 10,100 | |
| 6/16 | LHV | W, 3-1 | 2:23 | | 40-28 | 1st | +3.5 | Peoples | De Los Santos | Angulo | 10,100 | |
| 6/17 | | | | | | | | F DAY | | | | |
| 6/18 | Roc | W, 9-8 | 2:47 | | 41-28 | 1st | +3.5 | Edwards | Guilmet | J. Smith | | 243,841 |
| 6/19 | Roc | L, 6-2 | 2:36 | :45 | 41-29 | 1st | +3.5 | Bray | H. Martinez | | , | 251,141 |
| 6/20 | Roc | W, 5-4 (8) | | | 42-29 | 1st | +4.5 | J. Smith | Guilmet | | | 261,241 |
| 6/21 | LHV | W, 14-0 | 2:51 | | 43-29 | 1st | | Wojciechowski | | | | 271,341 |
| 6/22 | LHV | L, 13-1 | 2:58 | | 43-30 | 1st | +4.5 | Gilbert | Paulson | | | 282,007 |
| 6/23 | LHV | W, 10-9 | 3:13 | | 44-30 | 1st | +4.5 | Angulo | Rios | | | 290,508 |
| 6/24 | Tol | W, 11-6 | 3:02 | :56 | 45-30 | 1st | +4.5 | Talbot | R. Carpenter | L Caraltela | | 300,608 |
| 6/25 | Tol | W, 4-1 | 2:47 | | 46-30 | 1st | +4.5 | S. Chiang | Soto | J. Smith | 9,153 | 309,761 |
| 6/26 6/27 | Ind Ind | W, 2-1 W, 3-2 | 3:07 2:52 | | 47-30 48-30 | 1st 1st | +5.5 +6.5 | Sandlin Civale | Weiman McRae | Angulo N. Ramirez | 6,406 10,996 | |
| 6/28 | Lou | W, 5-2 W, 6-3 | 2:32 | | 48-30 | 1st | +7.5 | Peoples | Mella | Hoyt | 7,742 | |
| 6/29 | Lou | L, 9-8 | 3:26 | | 49-30 | 1st | +7.5 | Kuhnel | N. Ramirez | ноус | 10,121 | |
| 6/30 | Lou | L, 9-8 L, 7-6 | 2:44 | | 49-31 | 1st | +7.5 | Stout | Hu | Alaniz | 6,426 | |
| 7/1 | Tol | W, 12-2 | 2:38 | | 50-32 | 1st | +7.5 | Tully | Funkhouser | AldIIIZ | 5,011 | |
| 7/2 | Tol | W, 4-1 | 2:13 | | 51-32 | 1st | +8.5 | Civale | Burrows | J. Smith | 5,907 | |
| 7/3 | Tol | W, 6-5 (10) | | | 52-32 | 1st | +9.5 | Kaminsky | Schreiber | Edwards | 11,000 | |
| 7/4 | Lou | L, 7-0 | 2:41 | | 52-33 | 1st | +9.5 | Sims | Talbot | Lawaras | | 319,861 |
| 7/5 | Lou | W, 6-4 | 2:40 | | 53-33 | 1st | +9.0 | S. Chiang | V. Gutierrez | | | 329,961 |
| 7/6 | Lou | W, 7-2 | | 1:43 | 54-33 | | +10.0 | - | A. Wood | | 9,204 | 339,165 |
| 7/7 | Lou | W, 4-3 | 2:23 | | 55-33 | | +11.0 | | Antone | H. Martinez | 7,573 | 346,738 |
| 7/8 | | , | | | | | | AR BREAK | | | ., | , |
| 7/9 | | | | | | | | AR BREAK | | | | |
| 7/10 | | | | | ALL-ST | | | El Paso, TX): PCI | L 9, IL 3 | | | |
| 7/11 | Ind | L, 5-4 | 3:20 | | 55-34 | | +10.0 | | Plesac | Brentz | 8,225 | 354,963 |
| 7/12 | Ind | W, 9-1 | 2:54 | | 56-34 | | +11.0 | | Vera | - | 9,591 | 364,554 |
| 7/13 | Ind | L, 17-5 | 3:20 | | 56-35 | | +10.0 | | S. Chiang | | | 375,527 |
| 7/14 | Ind | L, 7-4 | 3:00 | | 56-36 | 1st | +9.0 | McRae | Talbot | | | 383,691 |
| 7/15 | SWB | L, 6-4 | 2:31 | | 56-37 | 1st | +9.0 | D. Garcia | Tully | Holder | 4,576 | |
| 7/16 | SWB | L, 3-1 | 2:29 | | 56-38 | 1st | +9.0 | Camarena | Morgan | Tarpley | 5,213 | |
| 7/17 | SWB | W, 9-4 | 2:53 | | 57-38 | | +10.0 | | R. Delgado | | 4,657 | |
| 7/18 | SWB | L, 7-6 | 3:23 | | 57-39 | 1st | +9.0 | Holder | Edwards | | 6,464 | |
| 7/19 | Buf | L, 6-3 | 2:35 | | 57-40 | 1st | +9.0 | Jackson | Maton | Tice | 10,867 | |
| 7/20 | Buf | W, 6-0 | 2:50 | | 58-40 | 1st | +9.0 | Hill | Morimando | | 7,198 | |
| 7/21 | Buf | W, 6-3 | 2:50 | | 59-40 | 1st | +9.0 | J. Smith | Reid-Foley | Maton | 10,225 | |
| 7/22 | | | | | | | OF | F DAY | | | | |
| 7/23 | SWB | L, 11-6 | 3:06 | | 59-41 | 1st | +8.0 | Lail | Peoples | J. Harvey | 11,555 | 395,246 |
| 7/24 | SWB | L, 8-2 | 2:47 | | 59-42 | 1st | +7.0 | Koerner | S. Chiang | Feyereisen | 8,848 | 404,094 |
| | _ | | | | | | | | - | | | |



| | | | | | 20 | 19 [| DAY B | y Day Res | ULTS | | | |
|--------------|------------------|------------------------|--------------|-------|----------------|------------|----------------|-----------------------|-----------------------|------------|-----------------|--------------------|
| Date | Орр | Result | Time | Delay | Rec. | Pos. | GA/B | Winner | Loser | Save | Att. | Home |
| 7/25 | SWB | L, 10-6 | 3:28 | | 59-43 | 1st | +7.0 | A. Rosa | Civale | | 10,100 | 414,194 |
| 7/26 | Gwn | L, 12-2 | 3:13 | | 59-44 | 1st | +7.0 | Weigel | Talbot | | 11,662 | 425,856 |
| 7/27 | Gwn | W, 7-3 | 2:37 | | 60-44 | 1st | +7.0 | Hill | Allard | | | 435,956 |
| 7/28 | Gwn | L, 3-1 | 2:18 | | 60-45 | 1st | +7.0 | B. Wilson | Peoples | Creasy | 8,672 | 444,628 |
| 7/29 | Ind | W, 10-6 | | 2:24 | 61-45 | 1st | +8.0 | Edwards | Vera | | 6,996 | |
| 7/30 | Ind Lou | L, 3-2 | 2:19 | | 61-46 61-47 | 1st 1st | +7.0 +6.0 | Neverauskas Bowman | Hill Karinchak | | 9,425 | 452.696 |
| 7/31 8/1 | Lou | L, 11-8 (11) L, 8-5 | 2:52 | | 61-47 | 1st | +6.0 | Grimm | Stephens | Alaniz | 9,058 8,389 | 453,686 462,075 |
| 8/2 | Ind | W, 5-3 | 2:46 | | 62-48 | 1st | +6.0 | Peoples | Keller | Edwards | 12,627 | 402,075 |
| 8/3 | Ind | W, 8-6 | 3:06 | | 63-48 | 1st | +7.0 | J. Robinson | Waddell | Kaminsky | 13,784 | |
| 8/4 | Ind | W, 3-2 | 3:10 | | 64-48 | 1st | +8.0 | K. Nelson | Lyons | Edwards | 9,476 | |
| 8/5 | | | | | | | OF | F DAY | | | | |
| 8/6 | Paw | L, 5-4 | 2:30 | :40 | 64-49 | 1st | +8.0 | E. Ramírez | Stephens | Velázquez | 10,100 | 472,175 |
| 8/7 | Paw | W, 4-3 | 2:30 | | 65-49 | 1st | +8.5 | K. Nelson | Poyner | Karinchak | 8,508 | 480,683 |
| 8/8 | Paw | L, 4-3 | 2:46 | | 65-50 | 1st | +8.0 | Brasier | H. Hernandez | Kelley | | 491,390 |
| 8/9 | Buf | W, 4-3 | 2:39 | | 66-50 | 1st | +9.0 | Karinchak | Sopko | Maton | 9,787 | 501,177 |
| 8/10 | Buf Buf | L, 5-3 | 2:37 | | 66-51 67-51 | 1st | +8.0 +9.0 | Snead | S. Chiang | Tice | | 512,750 |
| 8/11 8/12 | виі | W, 4-3 | 2:20 | | 07-21 | 1st | | Edwards F DAY | Baker | Maton | 9,772 | 522,522 |
| 8/13 | Gwn | L, 3-2 | 2:30 | | 67-52 | 1st | +8.0 | Weigel | Hill | Minter | 1,901 | |
| 8/14 | - | _, | | PF | | | | a doublehead | | | _, | |
| 8/15 | Gwn | W, 5-2 (7) | 2:12 | | 68-52 | 1st | +8.5 | S. Chiang | Webb | | | |
| 8/15 | Gwn | W, 5-3 (7) | 2:32 | | 69-52 | 1st | +9.0 | H. Hernandez | Ynoa | Hoyt | 1,782 | |
| 8/16 | Cha | W, 5-4 | 2:47 | | 70-52 | 1st | +10.5 | Moss | O. Despaigne | Hill | 7,101 | |
| 8/17 | Cha | L, 7-6 (7) | 2:18 | | 70-53 | | +10.0 | Covey | Stephens | J. Ruiz | 10,217 | |
| 8/17 | Cha ^a | W, 3-2 (7) | 2:11 | | 71-53 | | +11.0 | Hoyt | Minaya | | | |
| 8/18 8/19 | Cha Lou | L, 8-2 W, 5-4 | 2:30 2:50 | | 71-54 72-54 | | +10.0 | Tomshaw J. Smith | J. Robinson Romano | K. Nelson | 8,567 | 532,816 |
| 8/20 | Lou | W. 5-0 | 2:20 | | 73-54 | | +11.5 | Peoples | V. Gutierrez | K. NEISOII | 8,333 | 541,149 |
| 8/21 | Lou | W, 5-2 | 2:20 | | 74-54 | | +12.0 | S. Chiang | Mahle | Hoyt | 7,963 | 549,112 |
| 8/22* | Lou | W, 6-2 | 3:00 | | 75-54 | | +13.0 | Moss | Antone | - / - | 8,440 | 557,552 |
| 8/23 | Tol | W, 15-7 | 3:00 | | 76-54 | 1st | +13.0 | Stephens | Watkins | | 11,024 | 568,576 |
| 8/24 | Tol | L, 14-0 | 2:50 | | 76-55 | 1st | +12.0 | Adleman | L. Allen | | 11,828 | 580,404 |
| 8/25 | Tol | L, 4-2 | 2:54 | | 76-56 | | +12.0 | Reininger | Peoples | Thielbar | 10,100 | 590,504 |
| 8/26 | Lou | L, 9-0 | 2:54 | | 76-57 | | +12.0 | Mahle | S. Chiang | | 4,613 | |
| 8/27 | Lou | L, 6-0 | 2:45 | | 76-58 | | +12.0 | Antone | Moss | | 4,953 | |
| 8/28 | Lou | L, 9-5 | 2:43 | | 76-59 | | +11.0 | Stephens | Stephens | | 4,800 | |
| 8/29 8/30 | Lou Ind | W, 9-1 W, 4-2 | 2:58 2:37 | | 77-59 78-59 | | +12.0 +12.0 | L. Allen Peoples | Mella R. Davis | Karinchak | 6,494 11,469 | |
| 8/31 | Ind | W, 4-2 W, 6-1 | 2:48 | | 79-59 | | +12.0 | S. Chiang | Ponce | Rannendk | 14,883 | |
| 9/1 | Tol | W, 7-0 | 2:43 | | 80-59 | | +13.0 | Hill | Funkhouser | | 9,233 | |
| 9/2 | Tol | W, 11-3 | 2:28 | | 81-59 | | +15.0 | Talbot | Watkins | | 10,800 | |
| | | | | | | | | | | | | |
| | | | | | | | POST | SEASON | | | | |
| 9/1 | Gwn | W/ 5-/ | 2.56 | | 1-0 | | | Peoples | Davidson | Karinchak | 1 2/19 | |

| | | | | | POSTSEASON | | | | |
|------|-----|---------|------|-----|------------|-------------|-----------|--------|--|
| 9/4 | Gwn | W, 5-4 | 2:56 | 1-0 | Peoples | Davidson | Karinchak | 1,249 | |
| 9/5 | Gwn | W, 7-3 | 2:42 | 2-0 | L. Allen | I. Anderson | J. Smith | 1,503 | |
| 9/6 | Gwn | L, 10-6 | 2:58 | 2-1 | K. Wright | S. Chiang | | 10,100 | |
| 9/7 | Gwn | W, 5-4 | 3:25 | 3-1 | Edwards | Creasy | J. Smith | 7,994 | |
| 9/10 | Dur | W, 8-3 | 2:59 | 1-0 | Peoples | De Leon | Edwards | 8,276 | |
| 9/11 | Dur | W, 7-4 | 2:45 | 2-0 | L. Allen | Fleming | Karinchak | 8,467 | |
| 9/12 | Dur | W, 6-2 | 3:06 | 3-0 | J. Smith | Slegers | Edwards | 2,990 | |
| 9/17 | Sac | L, 4-0 | 2:31 | 0-1 | Baragar | Dowdy | | 9,123 | |
| | | | | | | | | | |

*-clinched IL-West

a-game played in Charlotte with Columbus as the home team



| | ~ | | | | | | |
|------------------------------|-----------------------------------|---|--|------------------------|---------------------------|--------------------------|-------------------------|
| | 20 | 19 RECOL | RD AND SO | CORING BREAK | DOWN | | |
| VS. THE | INTERNATIC | NAL LEAGU | JE | | By Da | Y | |
| <u>West</u> | <u>Home</u> | <u>Road</u> | <u>Total</u> | Day | <u>Home</u> | <u>Road</u> | <u>Total</u> |
| Indianapolis | 5-7 | 10-2 | 15-9 | Sunday | 4-8 | 7-4 | 11-12 |
| Louisville | 8-5 | 5-6 | 13-11 | Monday | 3-2 | 4-3 | 7-5 |
| Toledo | 5-6 | 9-3 | 14-9 | Tuesday | 5-5 | 4-6 | 9-11 |
| Total | 18-18 | 24-11 | 42-29 | Wednesday | 4-6 | 8-1 | 12-7 |
| | | | | Thursday | 5-6 | 7-4 | 12-10 |
| North | <u>Home</u> | <u>Road</u> | <u>Total</u> | Friday | 7-4 | 9-1 | 16-5 |
| Buffalo | 2-1 | 2-1 | 4-2 | Saturday | 7-4 | 7-5 | 14-9 |
| Lehigh Valley | 2-1 | 3-0 | 5-1 | | | | |
| Pawtucket | 1-2 | 2-1 | 3-3 | | By Mon | тн | |
| Rochester | 2-1 | 1-2 | 3-3 | Month | <u>Home</u> | <u>Road</u> | <u>Total</u> |
| Scranton/WB | 0-3 | 1-3 | 1-6 | April | 7-6 | 8-4 | 15-10 |
| Syracuse | 1-2 | 2-1 | 2.2 | | | | |
| | 1-2 | Z-1 | 3-3 | May | 5-7 | 11-4 | 16-11 |
| Total | 8-10 | <u>11-8</u> | <u> </u> | June June | 5-7 9-6 | 11-4 9-5 | 16-11 18-11 |
| Total | | | | . , | • | | |
| Total <u>South</u> | | | | June | 9-6 | 9-5 | 18-11 |
| | 8-10 | 11-8 | 19-18 | June July | 9-6 5-10 | 9-5 7-5 | 18-11 12-15 |
| South | 8-10 <u>Home</u> | 11-8 <u>Road</u> | 19-18 <u>Total</u> | June July August | 9-6 5-10 9-6 | 9-5 7-5 9-6 | 18-11 12-15 18-12 |
| <u>South</u> Charlotte | 8-10 Home 2-1 | 11-8 Road 1-2 | 19-18 <u>Total</u> 3-3 | June July August | 9-6 5-10 9-6 | 9-5 7-5 9-6 2-0 | 18-11 12-15 18-12 |
| South Charlotte Durham | 8-10 <u>Home</u> 2-1 0-3 | 11-8 <u>Road</u> 1-2 5-2 | 19-18 Total 3-3 5-5 | June July August | 9-6 5-10 9-6 0-0 | 9-5 7-5 9-6 2-0 | 18-11 12-15 18-12 |

| | 9 | SITUATIONAI | RECORDS | | |
|--------------|------------------|-------------|------------|--------------|-------|
| | | Leading | Tied | Trailing | |
| | After 6 innings: | 66-5 | 9-9 | 6-45 | |
| | After 7 innings: | 66-5 | 8-4 | 7-50 | |
| | After 8 innings: | 67-2 | 8-2 | 3-52 | |
| 1-run game | s: | 24-13 | 3-run | games: | 11-6 |
| 2-run game | s: | 11-13 | Extra | Innings: | 8-1 |
| Day games: | | 20-18 | Night | games: | 61-41 |
| Clippers sco | ore first: | 57-18 | Outhitting | opponents: | 59-11 |
| Opponent s | cores first: | 24-41 | Hits | even: | 12-1 |
| Shutouts: | | 7-8 | Outhit by | opponents: | 10-47 |
| Score at lea | st 4 runs: | 69-26 | Commit | an error: | 31-29 |
| Score less t | han 4 runs: | 12-33 | Commit | no errors: | 50-30 |
| Last at bat | wins: | 16 | Come from | behind wins: | 35 |
| Walkoff rec | ord: | 5-2 | Losses aff | ter leading: | 26 |

| SCORING BREAKDOWN | | | | | | | | | | | |
|---|-----|-----|-----|-----|-----|-----|-------|----|----|----|-----|
| Runs by Inning 1 2 3 4 5 6 7 8 9 10+ Tota | | | | | | | Total | | | | |
| Clippers | 92 | 78 | 66 | 108 | 103 | 108 | 72 | 57 | 51 | 14 | 749 |
| Opponents | 80 | 62 | 86 | 57 | 113 | 76 | 80 | 78 | 51 | 6 | 689 |
| Runs in an Inning | 0 | 1 | 2 | 3 | 4 | 5 | 6 | 7 | 8 | 9+ | |
| Clippers | 822 | 213 | 104 | 52 | 20 | 11 | 2 | 0 | 2 | 1 | |
| Opponents | 865 | 197 | 92 | 44 | 22 | 9 | 1 | 3 | 2 | 0 | |



2019 HIGHS AND LOWS

Clippers Individual Batting

| Most hits, game: | 4, 8x, Bra |
|-------------------------|------------|
| Most runs, game: | 4, 2x, Joh |
| Most doubles, game: | 3, Bradley |
| Most triples, game: | 2, 3x, Haa |
| Most home runs, game: | 2, 16x, To |
| Most RBI, game: | 6, 2x, Bra |
| Most stolen bases, game | :4, Mercad |
| Most walks, game: | 3, 13x, Br |
| Most total bases, game: | 11, 2x, Br |
| Longest hitting streak: | 12, Barne |
| Longest on base streak: | 33, Johns |
| | |

dley, 8/29 at Lou inson, 5/29 at Nor y, 4/16 at Lou* ase, 8/2 at Ind** m, 9/2 at Tol dley, 5/28 at Nor do, 4/17 at Lou*** adley, 8/22 vs. Lou adley, 8/29 at Lou es, 5/15-5/28 on, 6/13-7/23 *- tied franchise record (32nd time) **-tied franchise record (24th time) ***-tied franchise record (5th time)


Clippers Team Batting

Most runs, game: Most runs, inning: Most hits, game: Most hits, inning: Most doubles, game: Most triples, game: Most home runs, game: Most x-base hits, game: Most total bases, game: Most stolen bases, game: 7, 4/17 at Louisville Most walks, game: Most strikeouts, game: Most runners LOB, game: 16, 4/5 vs. Indianapolis Fewest hits, game:

15, 2x, 8/23 vs. Toledo 9, 6/14 at Lehigh Valley 18, 4/11 at Durham 7, 6/14 at Lehigh Valley 6, 2x, 4/16 at Louisville 2, 7x, 8/3 at Indianapolis 6, 6/14 at Lehigh Valley 9. 4/18 at Louisville 33, 3x, 6/14 at Lehigh Valley 11, 8/22 vs. Louisville 17, 4x, 7/26 vs. Gwinnett 1, 5/12 vs. Syracuse

Clippers Individual Pitching

| Most IP, starter: | 8.0, 2x, Peoples, 7/28 vs. Gwn |
|---|------------------------------------|
| Fewest IP, starter: | 0.1, Plutko, 5/7 vs. Cha |
| Most IP, reliever: | 6.0, Peoples, 5/7 vs. Cha |
| Most strikeouts, starter: | 10, 2x, Wojciechowski, 6/15 at LHV |
| Most strikeouts, reliever: | 5, 8x, Nelson, 8/23 vs. Tol |
| Longest winning streak: | 5, Smith, 4/17-5/14 |
| Longest losing streak: | 3, 5x, Chiang, 7/13-8/10 |
| Most consecutive scoreless IP, starter: | 11.0, 3x, Peoples, 8/13-8/25 |
| Most consecutive scoreless IP, reliever: | 11.0, Pounders, 5/4-5/24 |
| Most runs allowed: | 9, 3x, Stephens, 8/28 at Lou |
| Most hits allowed: | 11, 2x, Peoples, 7/23 vs. SWB |
| Most walks allowed: | 6, 2x, Chiang, 5/15 at Paw |
| Most HR allowed, game: | 5, Wojciechowski, 6/4 vs. Tol |



Clippers Team Pitching

| Most strikeouts, game: | 16, 3x, 8/1 vs. Louisville |
|----------------------------|-----------------------------|
| Most walks, game: | 8, 5x, 8/24 vs. Toledo |
| Fewest walks, game: | 0, 10x, 8/21 vs. Louisville |
| Most runs allowed, game: | 17, 7/13 vs. Indianapolis |
| Most runs allowed, inning: | 8, 2x, 8/24 vs. Toledo |
| Most hits allowed, game: | 19, 7/31 vs. Louisville |
| Most hits allowed, inning: | 5, 16x, 8/24 vs. Toledo |
| Fewest hits allowed, game: | 1, 6/1 at Durham (g2) |
| Most HR allowed, game: | 6, 2x, 7/23 vs. Scranton/WB |

| Miscel | laneous |
|--------|---------|

| | Interentian | | |
|-------------------------------|-----------------------------|-----------------------------|----------------------------|
| Longest winning streak: | 6, 6/23-6/28 | Largest winning margin: | 14, 6/21 vs. Lehigh Valley |
| Longest losing streak: | 5, 8/24-8/28 | Largest losing margin: | 14, 8/24 vs. Toledo |
| Longest game, time: | 4:09, 7/31 vs. Louisville | Largest comeback: | 6, 6/18 vs. Rochester |
| Longest game, innings: | 11, 3x, 7/31 vs. Louisville | Largest lead lost: | 5, 6/30 at Louisville |
| Shortest game, time (9 inn.): | 2:12, 5/12 vs. Syracuse | Most double plays turned: | 4, 8/31 at Indianapolis |
| Shortest game, time (7 inn.): | 1:43, 4/28 vs. Durham (g2) | Most double plays hit into: | 3, 6/4 vs. Toledo |
| Largest home crowd: | 11,828, 8/24 vs. Toledo | Most errors: | 5, 6/1 at Durham (g1) |
| Smallest home crowd: | 4,275, 4/5 vs. Indianapolis | | |
| | | | |

2019 TRANSACTIONS

| Date | # | Transaction |
|------|----|--|
| 4/4 | 1 | RHP Tyler Clippard to the DL [25] |
| | 2 | RHP James Hoyt to the DL [25] |
| | 3 | C Dioner Navarro to the DL [25] |
| | 4 | OF Mike Papi to the DL [25] |
| | 5 | RHP Adam Plutko to the DL [25] |
| 4/5 | 6 | INF Jason Kipnis from CLE (mlr) [25+1] |
| 4/6 | 7 | RHP Shao-Ching Chiang to AKR [24+1] |
| , - | 8 | LHP Matt Whitehouse from AKR [25+1] |
| 4/9 | 9 | RHP Nick Wittgren to CLE (rec) [24+1] |
| | 10 | RHP Shao-Ching Chiang from AKR [25+1] |
| 4/11 | 11 | LHP Josh Smith to the TI List [24+1] |
| | 12 | LHP Sean Brady from AKR [25+1] |
| 4/13 | 13 | RHP Cody Anderson to CLE (rec) [24+1] |
| | 14 | RHP Jefry Rodriguez to CLE (rec) [23+1] |
| 4/14 | 15 | LHP Josh Smith from the TI List [24+1] |
| , | 16 | OF Carlos Gonzalez to CLE (pur) [23+1] |
| 4/15 | 17 | RHP Jon Edwards from CLE (opt) [24+1] |
| | 18 | OF Jordan Luplow from CLE (opt) [25+1] |
| | 19 | INF Francisco Lindor from CLE (mlr) [25+2] |
| | 20 | INF Jason Kipnis to CLE (mlr) [25+1] |
| 4/16 | 21 | INF Mike Freeman to CLE (pur) [24+1] |
| 4/17 | 22 | INF Eric Stamets from CLE (opt) [25+1] |
| 4/18 | 23 | LHP Sean Brady to AKR [24+1] |
| | 24 | LHP Matt Whitehouse to AKR [23+1] |
| | 25 | RHP Tyler Clippard from the DL [24+1] |
| | 26 | RHP Jefry Rodriguez from CLE (opt) [25+1] |
| | 27 | INF Yu-Cheng Chang to the DL [24+1] |
| | 28 | OF Mike Papi from the DL [25+1] |
| 4/20 | 29 | INF Francisco Lindor to CLE (mlr) [25] |
| | 30 | RHP Jon Edwards to CLE (rec) [24] |
| 4/23 | 31 | RHP Jon Edwards from CLE (opt) [25] |
| 4/24 | 32 | RHP Jefry Rodriguez to CLE (rec) [24] |
| | 33 | RHP Jake Paulson from AKR [25] |
| 4/25 | 34 | RHP Tyler Clippard to CLE (pur) [24] |
| | 35 | OF Cameron Maybin to NYY (trd) [23] |
| | 36 | RHP Cody Anderson from CLE (opt) [24] |
| | 37 | INF Yu-Cheng Chang from the DL [25] |
| 4/27 | 38 | RHP Jake Paulson to AKR [24] |
| | 39 | RHP Jefry Rodriguez from CLE (opt) [25] |
| 4/28 | 40 | OF Jordan Luplow to CLE (rec) [24] |
| 4/29 | 41 | OF Greg Allen from CLE (opt) [25] |
| | | APRIL - 41 moves |
| | | |
| 5/1 | 42 | INF Yu-Cheng Chang to the DL [24] |
| | 43 | INF Tyler Krieger from AKR [25] |
| 5/3 | 44 | RHP Jon Edwards to CLE (rec) [24] |
| - /- | 45 | RHP James Karinchak from AKR [25] |
| 5/5 | 46 | RHP Cody Anderson to CLE (rec) [24] |
| | 47 | INF Tyler Krieger to AKR [23] |
| | 48 | RHP Evan Mitchell from MV [24] |
| | 49 | INF Adam Rosales from MIN (trd) [25] |
| 5/7 | 50 | RHP Jefry Rodriguez to CLE (rec) [24] |
| | 51 | RHP Evan Mitchell to MV [23] |
| | 52 | RHP James Hoyt from the DL [24] |
| | 53 | RHP Adam Plutko from the DL [25] |
| 5/9 | 54 | LHP R.C. Orlan to the TI List [24] |
| | 55 | RHP Jon Edwards from CLE (opt) [25] |
| 5/11 | 56 | RHP A.J. Cole to CLE (pur) [24] |
| | 57 | RHP Zach Plesac from AKR [25] |

| Date | # | Transaction |
|--------|-----|--|
| 5/11 | 58 | RHP James Karinchak to the DL [24] |
| 5/13 | 59 | LHP R.C. Orlan from the TI List [25] |
| | 60 | LHP R.C. Orlan released [24] |
| 5/14 | 61 | OF Oscar Mercado to CLE (rec) [23] |
| | 62 | RHP Cody Anderson from CLE (opt) [24] |
| | 63 | INF Max Moroff from CLE (out) [25] |
| 5/17 | 64 | RHP Adam Plutko to CLE (rec) [24] |
| | 65 | LHP Matt Whitehouse from AKR [25] |
| 5/22 | 66 | C Eric Haase to CLE (rec) [24] |
| | 67 | C Dioner Navarro from the DL [25] |
| 5/23 | 68 | INF Max Moroff to the DL [24] |
| 5/25 | 69 | OF Greg Allen to CLE (rec) [23] |
| | 70 | LHP Josh Smith to CLE (pur) [22] |
| | 71 | OF Daniel Johnson from AKR [23] |
| | 72 | RHP Neil Ramirez from CLE (out) [24] |
| 5/26 | 73 | C Eric Haase from CLE (opt) [25] |
| 5/27 | 74 | LHP Matt Whitehouse to AKR [24] |
| | 75 | RHP Adam Plutko from CLE (opt) [25] |
| 5/28 | 76 | RHP Henry Martinez to the TI List [24] |
| | 77 | RHP Zach Plesac to CLE (pur) [23] |
| | 78 | RHP Argenis Angulo from AKR [24] |
| 5/29 | 79 | INF Tyler Krieger from AKR [25] |
| | 80 | OF Tyler Naquin from AKR (mlr) [25+1] |
| | 81 | INF Adam Rosales to the DL [24+1] |
| | 82 | LHP Josh Smith from CLE (opt) [25+1] |
| = /0.4 | 83 | RHP Michael Peoples to the TI List [24+1] |
| 5/31 | 84 | RHP Chih-Wei Hu to the DL (r. 5/28) [23+1] |
| | 85 | RHP Henry Martinez from the TI List [24+1] |
| | 86 | C Dioner Navarro to the DL [23+1] |
| | | MAY - 45 moves |
| 6/1 | 87 | RHP Evan Mitchell from LC [24+1] |
| 0/1 | 88 | LHP David Speer from AKR [25+1] |
| | 89 | RHP Evan Mitchell to LYN [24+1] |
| | 90 | RHP Jared Robinson from LYN [25+1] |
| 6/2 | 91 | LHP Josh Smith to CLE (rec) [24+1] |
| -, - | 92 | LHP David Speer to AKR [23+1] |
| | 93 | LHP Rob Kaminsky from AKR [24+1] |
| | 94 | LHP Ben Krauth from AKR [25+1] |
| | 95 | RHP Jared Robinson to AKR [24+1] |
| 6/3 | 96 | LHP Ben Krauth to AKR [23+1] |
| | 97 | LHP Matt Whitehouse from AKR [24+1] |
| | 98 | RHP Michael Peoples from the TI List [25+1] |
| | 99 | RHP Cody Anderson to the DL [24+1] |
| 6/4 | 100 | OF Mike Papi to the DL [23+1] |
| | 101 | OF Connor Marabell from AKR [24+1] |
| | 102 | OF Tyler Naquin to CLE (mlr) [24] |
| 6/5 | 103 | RHP Jon Edwards to CLE (rec) [23] |
| | 104 | RHP Nick Goody to CLE (rec) [22] |
| | 105 | LHP Rob Kaminsky to AKR [21] |
| | | RHP Nick Sandlin from AKR [22] |
| 6/6 | 107 | OF Greg Allen from CLE (opt) [23] |
| | 108 | RHP Mitch Talbot signed [24] |
| | 109 | RHP Mike Clevinger from CLE (mlr) [24+1] |
| | 110 | |
| 6/7 | 111 | |
| | 112 | C Dioner Navarro from the DL [25+1] |
| | | |
| 6/8 | 113 | RHP Adam Plutko to CLE (rec) [24+1] LHP Matt Whitehouse to AKR [23+1] |



2019 TRANSACTIONS

| Date | # | Transaction |
|-------|-----|---|
| 6/8 | 115 | RHP Jon Edwards from CLE (opt) [24+1] |
| 6/9 | 116 | INF Adam Rosales from the DL [25+1] |
| 6/10 | 117 | RHP Mike Clevinger to CLE (mlr) [25] |
| | 118 | OF Connor Marabell to AKR [24] |
| 6/15 | 119 | RHP Brooks Pounders to NYM (trd) [23] |
| | 120 | RHP Chih-Wei Hu from the DL [24] |
| 6/18 | 121 | INF Tyler Krieger to AKR [23] |
| | 122 | INF Yu-Cheng Chang from the DL [24] |
| | 123 | LHP Josh Smith from CLE (opt) [25] |
| 6/21 | 124 | LHP Josh Smith to CLE (rec) [24] |
| | 125 | RHP Evan Mitchell from LYN [25] |
| 6/22 | 126 | RHP Aaron Civale to CLE (pur) [24] |
| | 127 | RHP Jake Paulson from AKR [25] |
| 6/23 | 128 | INF Bobby Bradley to CLE (rec) [24] |
| | 129 | |
| | 130 | |
| 6/24 | 131 | |
| 6/25 | 132 | |
| | 133 | |
| 6/26 | 134 | |
| 6/27 | 135 | RHP Aaron Civale from CLE (opt) [25] |
| 6/28 | 136 | |
| -, | 137 | |
| | 138 | , |
| | 139 | |
| | | JUNE - 53 moves |
| | | |
| 7/1 | 140 | INF Luke Wakamatsu to LYN [24] |
| | 141 | RHP Asher Wojciechowski to BAL (trd) [23] |
| | 142 | |
| | 143 | |
| | 144 | RHP Nick Sandlin to the DL [24] |
| | 145 | RHP Cam Hill from LC [25] |
| 7/3 | 146 | RHP Chih-Wei Hu to waivers (dfa) [24] |
| | 147 | INF Andrew Velazquez from TB (trd) [25] |
| | 148 | INF Andrew Velazquez to the DL [24] |
| 7/5 | 149 | OF Ka'ai Tom from AKR [25] |
| 7/6 | 150 | OF Daniel Johnson to the TI List [24] |
| | 151 | OF Greg Allen to CLE (rec) [23] |
| 7/7 | 152 | RHP Dalbert Siri from AKR [24] |
| 7/8 | 153 | |
| | 154 | |
| | 155 | , |
| | 156 | |
| | 157 | RHP Zach Plesac from CLE (opt) [23] |
| 7/10 | | OF Ka'ai Tom from AKR [24] |
| 7/11 | 159 | |
| 7/12 | | INF Eric Stamets to the DL [24] |
| | 161 | RHP Cody Anderson from the DL [25] |
| | 162 | RHP Cody Anderson to CLE (rec) [24] |
| 7/13 | 163 | RHP Dalbert Siri to AKR [23] |
| | 164 | LHP Tanner Tully from AKR [24] |
| 7/14 | 165 | RHP Phil Maton from SD (trd) [25] |
| 7/16 | 166 | LHP Tanner Tully to AKR [24] |
| ., 10 | 167 | RHP Eli Morgan from AKR [25] |
| | 168 | RHP Zach Plesac to CLE (rec) [24] |
| 7/17 | 169 | RHP Eli Morgan to AKR [23] |
| ,, 1, | 170 | INF Bobby Bradley from CLE (opt) [24] |
| 7/20 | 171 | RHP Aaron Civale from the DL [25] |
| 1120 | ±/1 | |

| h | Date | # | Transaction |
|---|-------|-----|--|
| | 7/21 | | |
| - | | 172 | RHP Dan Otero from AKR (mlr) [25+1] |
| - | 7/23 | | |
| | 7/24 | | RHP Henry Martinez to AKR [24+2] |
| - | 7/27 | | RHP James Karinchak from the DL [25+2] |
| | 7/27 | | INF Adam Rosales to the DL [24+2] |
| - | 7/20 | | INF Eric Stamets from the DL [25+2] |
| | 7/29 | | RHP Dan Otero to CLE (mlr) [25+1] |
| - | 7/31 | | RHP Danny Salazar to CLE (mlr) [25] RHP Argenis Angulo to AKR [24] |
| | //51 | | RHP Hunter Wood from TB (trd) [25] |
| | | | INF Eric Stamets to waivers (dfa) [24] |
| ì | | 102 | JULY - 43 moves |
| ŝ | | - | JULI 45 MOVES |
| | 8/1 | 183 | RHP Jordan Stephens from AKR [25] |
| | -7 | | RHP Mitch Talbot to the DL [24] |
| | | | LHP Kyle Nelson from AKR [25] |
| | 8/2 | | OF Brandon Barnes to MIN (trd) [24] |
| | -7 | | RHP Neil Ramirez released [23] |
| | | | OF Trayce Thompson released [22] |
| | | | OF Greg Allen from CLE (opt) [23] |
| | | | LHP Logan Allen from SD (trd) [24] |
| | | | INF Andrew Velazquez from the DL [25] |
| | | 192 | RHP Phil Maton to CLE (rec) [24] |
| | | | RHP Hunter Wood to CLE (rec) [23] |
| | | 194 | RHP Jared Robinson from AKR [24] |
| | 8/2 | 195 | LHP Hector Hernandez from LYN [25] |
| | 8/3 | 196 | RHP James Hoyt to the TI List [24] |
| | | 197 | OF Jake Bauers from CLE (opt) [25] |
| | 8/5 | 198 | RHP Aaron Civale to CLE (rec) [24] |
| | 8/6 | 199 | OF Greg Allen to CLE (rec) [23] |
| | | | LHP Hector Hernandez to MV [22] |
| | | | RHP James Hoyt from the TI List [23] |
| | | | RHP Phil Maton from CLE (opt) [24] |
| | | | INF Eric Stamets from waivers (out) [25] |
| - | 0 /7 | | RHP Dan Otero from CLE (mlr) [25+1] |
| | 8/7 | | RHP Phil Maton to CLE (rec) [24+1] |
| - | 0 /0 | | LHP Hector Hernandez from MV [25+1] |
| | 8/8 | | LHP Josh Smith to CLE (rec) [24+1] RHP Phil Maton from CLE (opt) [25+1] |
| | | | RHP Corey Kluber from CLE (opt) [25+1] |
| 1 | 8/13 | | RHP Corey Kluber to CLE (mlr) [25+1] |
| | 5/15 | | RHP Dan Otero to CLE (mlr) [25] |
| - | 8/14 | 212 | |
| - | 8/15 | | RHP Phil Maton to CLE (rec) [23] |
| | 5, 15 | 213 | |
| 1 | 8/16 | | LHP Hector Hernandez to the DL [23] |
| | ., | | LHP Scott Moss from AKR [24] |
| | | | LHP Josh Smith from CLE (opt) [25] |
| | | | LHP Tyler Olson from AKR (mlr) [25+1] |
| | | 219 | RHP Dan Otero from AKR (mlr) [25+2] |
| | 8/17 | 220 | |
| | | 221 | OF Connor Marabell from AKR [25+2] |
| | 8/18 | 222 | RHP Corey Kluber from CLE (mlr) [25+3] |
| | | 223 | RHP Mitch Talbot to the DL [24+3] |
| _ | | 224 | LHP Logan Allen from CLE (opt) [25+3] |
| | 8/19 | 225 | RHP Corey Kluber to CLE (mlr) [25+2] |
| _ | | 226 | LHP Tyler Olson to CLE (mlr) [25+1] |
| | 8/25 | 227 | INF Yu-Cheng Chang to CLE (rec) [24+1] |
| | | 228 | INF Adam Rosales from the DL [25+1] |
| _ | | | |



2019 INJURY/REHAB REPORT

| Date | # | Transaction |
|------|-----|---|
| 8/25 | 229 | |
| 8/26 | 230 | , , , , , , , |
| | 231 | , |
| | 232 | LHP Hector Hernandez from the DL [26+4] |
| | 233 | |
| 8/27 | 234 | OF Jordan Luplow from CLE (mlr) [25+5] |
| 8/30 | 235 | |
| | 236 | C Ryan Lavarnway signed [25+5] |
| | 237 | RHP Jordan Stephens to waivers (dfa) [24+5] |
| | 238 | OF Bradley Zimmer to CLE (mlr) [24+4] |
| | 239 | OF Bradley Zimmer from CLE (opt) [25+4] |
| 8/31 | 240 | OF Jake Bauers to CLE (rec) [24+4] |
| | 241 | C Eric Haase to CLE (rec) [23+4] |
| | 242 | INF Ryan Flaherty to CLE (pur) [22+4] |
| | 243 | INF Andrew Velazquez from the DL [23+4] |
| | 244 | INF Ernie Clement from AKR [24+4] |
| | | AUGUST - 62 moves |
| | | |
| 9/1 | 245 | RHP Carlos Carrasco to CLE (mlr) [24+3] |
| | 246 | RHP Dan Otero to CLE (mlr) [24+2] |
| | 247 | RHP James Hoyt to CLE (pur) [23+2] |
| | 248 | RHP Jon Edwards to waivers (dfa) [22+2] |
| | 249 | RHP Argenis Angulo from AKR [23+2] |
| | 250 | RHP Henry Martinez from AKR [24+2] |
| 9/2 | 251 | RHP Mitch Talbot from the DL [25+2] |
| | 252 | OF Jordan Luplow to CLE (mlr) [25+1] |
| 9/4 | 253 | LHP Rob Kaminsky to the TI List [24+1] |
| | 254 | LHP Scott Moss to the TI List [23+1] |
| | 255 | RHP Kyle Dowdy from AKR [24+1] |
| | 256 | RHP Jon Edwards from waivers (out) [25+1] |
| 9/6 | 257 | RHP Jefry Rodriguez to CLE (mlr) [25] |
| 9/7 | 258 | RHP Jared Robinson to the TI List [24] |
| | 259 | RHP Jordan Stephens from waivers (out)[25] |
| | | SEPTEMBER - 15 moves |

| Disabled List Summary | | | | | | | |
|-----------------------|-----|-----------|-----------------|--|--|--|--|
| Name | Pos | Date | Injury | | | | |
| T. Clippard | RHP | 4/4-4/17 | right pectoral | | | | |
| J. Hoyt | RHP | 4/4-5/6 | right knee | | | | |
| D. Navarro | С | 4/4-5/21 | left elbow | | | | |
| | | 5/31-6/6 | left calf | | | | |
| M. Papi | OF | 4/4-4/17 | right shoulder | | | | |
| | | 6/4-s | left shoulder | | | | |
| A. Plutko | RHP | 4/4-5/6 | right elbow | | | | |
| Y. Chang | INF | 4/18-4/24 | left finger | | | | |
| | | 5/1-6/17 | left finger | | | | |
| J. Karinchak | RHP | 5/11-7/23 | right hamstring | | | | |
| M. Moroff | INF | 5/23-7/10 | left calf | | | | |
| C. Hu | RHP | 5/28-6/14 | right forearm | | | | |
| A. Rosales | INF | 5/29-6/8 | oblique | | | | |
| | | 7/27-8/24 | right calf | | | | |
| C. Anderson | RHP | 6/3-7/11 | right elbow | | | | |
| N. Sandlin | RHP | 7/1-s | right forearm | | | | |
| A. Velazquez | INF | 7/3-8/1 | left thumb | | | | |
| | | 8/17-8/30 | right hamstring | | | | |
| A. Civale | RHP | 7/8-7/19 | right shoulder | | | | |
| E. Stamets | INF | 7/12-7/26 | back | | | | |
| M. Talbot | RHP | 8/1-8/14 | lower back | | | | |
| | | 8/18-9/1 | lower back | | | | |
| H. Hernandez | LHP | 8/16-8/25 | left finger | | | | |

| Movement Breakdown | # of moves | |
|-------------------------|------------|------|
| | То | From |
| Cleveland (ML) | 59 | 38 |
| Akron (AA) | 22 | 43 |
| Lynchburg (Adv. A) | 3 | 4 |
| Lake County (A) | 1 | 3 |
| Mahoning Valley (SS) | 2 | 2 |
| AZL Indians (Rookie) | 0 | 0 |
| Disabled List | 23 | 21 |
| Temporarily Inactive | 10 | 6 |
| Waivers | 4 | 3 |
| Outside of Organization | 8 | 7 |

| Rehab Summary | | | | |
|--|-------------------------|--|--|--|
| Name | Pos | Date | Rehab | |
| J. Kipnis | INF | 4/5-4/14 | right calf | |
| F. Lindor | INF | 4/15-4/19 | left ankle | |
| T. Naquin | OF | 5/29-6/3 | left calf | |
| M. Clevinger | RHP | 6/6-6/9 | upper back | |
| D. Salazar | RHP | 7/21-7/28 | right shoulder | |
| D. Otero | RHP | 7/23-7/28 | right shoulder | |
| | | 8/6-8/12 | right shoulder | |
| | | 8/16-8/31 | right shoulder | |
| C. Kluber | RHP | 8/8-8/12 | right ulna | |
| | | 8/18 | right ulna | |
| T. Olson | LHP | 8/16-8/18 | illness | |
| C. Carrasco | RHP | 8/25-8/31 | illness | |
| J. Rodriguez | RHP | 8/26-9/5 | right shoulder | |
| B. Zimmer | OF | 8/26-8/29 | right shoulder | |
| J. Luplow | OF | 8/27-9/1 | right hamstring | |
| T. Olson C. Carrasco J. Rodriguez B. Zimmer | LHP RHP RHP OF | 8/16-8/31 8/8-8/12 8/18 8/16-8/18 8/25-8/31 8/26-9/5 8/26-8/29 | right shoulder right ulna right ulna illness illness right shoulder right shoulder | |



For your root for the home team side.

On and off the field, success comes from great teamwork. You can count on Nationwide's team to help you protect your many sides and support your community. We're proud to sponsor the Columbus Clippers because we know baseball is more than just a game — and we're more than just insurance.

For your many sides, there's Nationwide. insurance | investments | retirement





Official Sponsor of the Columbus Clippers

Nationwide and the Nationwide N and Eagle are service marks of Nationwide Mutual Insurance Company and its affiliates, Columbus, Ohio. © 2018 Nationwide CPR-0587AO (03/18)

INTERNATIONAL LEAGUE

wers

A



GWINNETT STRIPERS

2500 Buford Drive • Lawrenceville, GA 30043

(678) 277-0300 • gostripers.com

| Media Contact: | Dave Lezotte |
|-----------------|-----------------------|
| Radio: | Dave Lezotte |
| Clubhouse: | Tanner Bruton |
| Clippers Hotel: | Courtyard by Marriott |
| | (678) 343-3074 |

Ballpark: Capacity: Dimensions: Last Season: League Titles:

Coolray Field (2009) 10,427 LF-335, CF-400, RF-335 80-59 (1st, IL South) None



Manager: **Pitching Coach: Hitting Coach:** Coach: **Trainer:** S&C Coach:

2021 Field Staff

Matt Tuiasosopo (1st year, 0-0) Mike Maroth (2nd year) Carlos Mendez (1st year) Wigberto Nevarez (1st year) T.J. Saunders (1st year) Paul Howey (2nd year)

Atlanta Braves Affiliates

Double-A: High-A: Low-A:

Mississippi Braves (1984) Rome Braves (2003) Augusta GreenJackets (2021)

All-Time Record (2019): 52-34 (3-3) • At Gwinnett: 28-15 (2-1) • At Home: 24-19 (1-2) 2021 Schedule: 9/7-9/12 (H)

INDIANAPOLIS INDIANS

501 West Maryland Street • Indianapolis, IN 46225 (317) 269-3542 • indyindians.com

Manager:

Coach:

Trainer:

Pitching Coach:

Hitting Coach:

Media Contact: Anna Kayser Radio: Howard Kellman Clubhouse: Jeremy Martin Clippers Hotel: Holiday Inn Downtown (317) 968-9494

Ballpark: Victory Field (1996) Capacity: 14.230 Dimensions: LF-320, CF-402, RF-320 Last Season: 66-74 (t2nd, IL West) League Titles: 14 (2000)

2021 Field Staff

Brian Esposito (3rd year, 139-141) Joel Hanrahan (1st year) Jon Nunnally (1st year) Gustavo Omana (1st year) Justin Ahrens (1st year) Alan Burr (4th year) **Pittsburgh Pirates Affiliates**

Double-A: High-A: Low-A:

S&C Coach:

Altoona Curve (1999) Greensboro Grasshoppers (2019)

Bradenton Marauders (2010)

All-Time Record (2019): 233-212 (15-9) • At Indianapolis: 106-109 (10-2) • At Home: 127-103 (5-7) 2021 Schedule: 6/1-6/6 (R), 7/6-7/11 (H)







since 2009

IOWA CUBS

One Line Drive • Des Moines, IA 50309 (515) 243-6111 • iowacubs.com

| Media Contact: | Colin Connolly |
|-----------------|----------------------|
| Radio: | Alex Cohen |
| Clubhouse: | Bob Houchens |
| Clippers Hotel: | Hampton Inn & Suites |
| | (515) 288-4500 |



| Ballpark: | Principal Park (1992) |
|----------------|------------------------|
| Capacity: | 11,500 |
| Dimensions: | LF-335, CF-400, RF-335 |
| Last Season: | 75-65 (1st, PCL North) |
| League Titles: | 1 (1993) |

2021 Field Staff

Marty Pevey (8th year, 479-513) Ron Villone (1st year) Desi Wilson (4th year) Griffin Benedict (1st year) Ed Halbur (5th year) Dallas Lopez (1st year)

Chicago Cubs Affiliates

Double-A: High-A: Low-A:

Manager:

Coach:

Trainer:

S&C Coach:

Pitching Coach:

Hitting Coach:

Tennessee Smokies (2007) South Bend Cubs (2015) Myrtle Beach Pelicans (2015)

All-Time Record (2019): 11-10 (DNP) • At Iowa: 5-5 (DNP) • At Home: 6-5 (DNP) 2021 Schedule: 6/8-6/13 (R), 7/20-7/25 (H)


LOUISVILLE BATS

401 East Main Street • Louisville, KY 40202 (502) 212-2287 • batsbaseball.com



Media Contact: Radio: Clubhouse: Clippers Hotel:

Chris Robinson Nick Curran Ballpark: Slugger Field (2000) Capacity: 13.131 Dimensions: LF-325, CF-405, RF-340 Last Season: 59-81 (4th, IL West) League Titles: 4 (2001)



Manager: Pitching Coach: **Hitting Coach:** Coach: Trainer: S&C Coach:

2021 Field Staff

Pat Kelly (1st year, 0-0) Seth Etherton (1st year) Alex Pelaez (1st year) Kevin Mahar (1st year) Steve Gober (5th year) Justin Bucko (1st year)

Pittsburgh Pirates Affiliates

Double-A: High-A:

Chattanooga Lookouts (2019) Dayton Dragons (1999) Daytona Tortugas (2015)

All-Time Record (2019): 229-216 (13-11) • At Louisville: 104-121 (5-6) • At Home: 125-95 (8-5) 2021 Schedule: 5/4-5/9 (R)



MEMPHIS REDBIRDS

198 Union Avenue • Memphis, TN 38013 (901) 721-6000 • memphisredbirds.com

Media Contact: Radio: Clubhouse: Matt Milhouse Clippers Hotel: Holiday Inn Downtown (901) 526-3713

Ballpark: Capacity: Dimensions: Last Season: League Titles:

AutoZone Park (2000) 10,000 LF-319, CF-400, RF-322 69-71 (2nd, PCL North) 4 (2018)

Low-A:

Manager: **Pitching Coach: Hitting Coach:** Coach: **Trainer:** S&C Coach:

2021 Field Staff

Ben Johnson (2nd year, 69-71) Derneir Orozco (3rd year) Brandon Allen (1st year)

Dan Martin (1st year) Frank Witkowski (1st year)

St. Louis Cardinals Affiliates

Double-A: High-A:

Springfield Cardinals (2005) Peoria Chiefs (2013) Palm Beach Cardinals (2003)

All-Time Record (2019): 0-0 (DNP) • At Memphis: 0-0 (DNP) • At Home: 0-0 (DNP) 2021 Schedule: 8/24-8/29 (R)

NASHVILLE SOUNDS

19 Junior Gilliam Way • Nashville, TN 37219 (615) 690-4487 • nashvillesounds.com

Media Contact: Radio: Clubhouse: Clippers Hotel:

Chad Seely Jeff Hem Patrick King Millennium Maxwell (615) 259-4343

Ballpark: First Horizon Park (2015) Capacity: 10.000 Dimensions: LF-330, CF-403, RF-310 Last Season: 66-72 (3rd, PCL North) League Titles: 1 (2005)



Manager: **Pitching Coach: Hitting Coach:** Coach: Trainer: S&C Coach: Double-A:

2021 Field Staff

Rick Sweet (1st year, 0-0) Jim Henderson (1st year) Al LeBoeuf (1st year) Ned Yost IV (1st year) Lanning Tucker (1st year) Andrew Emmick (1st year) **Milwaukee Brewers Affiliates**

High-A: Low-A:

Biloxi Shuckers (2015) Wisconsin Timber Rattlers (2009)

Carolina Mudcats (2017)

All-Time Record (2019): 11-10 (DNP) • At Nashville: 5-6 (DNP) • At Home: 6-4 (DNP) 2021 Schedule: 5/25-5/30 (H), 7/27-8/1 (R)







OMAHA STORM CHASERS 12356 Ballpark Way • Papillion, NE 68046

(402) 738-5100 • omahastormchasers.com

| Media Contact: | Tony Boone |
|-----------------|-----------------------|
| Radio: | Jake Eisenberg |
| Clubhouse: | Avery Harwood |
| Clippers Hotel: | Courtyard by Marriott |

Ballpark: Capacity: Dimensions: I Last Season: League Titles:

Werner Park (2011) 9,023 LF-310, CF-402, RF-315 59-80 (4th, PCL North) 7 (2014)

since 1969



Manager: Pitching Coach: Hitting Coach: Coach: Trainer: S&C Coach: Kan: 2021 Field Staff Brian Poldberg (7th year, 408-439) Dane Johnson (1st year) Brian Buchanan (3rd year)

> James Stone (2nd year) Yannick Plante (1st year)

Kansas City Royals Affiliates

Double-A: High-A: Low-A: Northwest Arkansas Naturals (2008) Quad Cities River Bandits (2021) Columbia Fireflies (2021)

All-Time Record (2019): 11-10 (DNP) • At Omaha: 5-7 (DNP) • At Home: 6-3 (DNP) 2021 Schedule: 5/11-5/16 (H), 8/3-8/8 (H), 8/17-8/22 (R)

ST. PAUL SAINTS

360 Broadway Street • St. Paul, MN 55101 (651) 644-3517 • saintsbaseball.com

Media Contact: Radio: Clubhouse: Clippers Hotel: Sean Aronson Sean Aronson

InterContinental (651) 605-6971
 Ballpark:
 CHS Field (2015)

 Capacity:
 7,210

 Dimensions:
 LF-330, CF-405, RF-320

 Last Season:
 30-30 (3rd, Am. Assoc.)

 League Titles:
 None



Manager: Pitching Coach: Hitting Coach: Coach: Trainer: S&C Coach:

2021 Field Staff

Toby Gardenhire (1st year, 0-0) Mike McCarthy (1st year) Matt Borgschulte (1st year) Cibney Bello (1st year)

Minnesota Twins Affiliates

Double-A: High-A: Low-A: Wichita Wind Surge (2021) Cedar Rapids Kernels (2013) Fort Myers Mighty Mussels (1992)

All-Time Record (2019): 0-0 (DNP) • At St. Paul: 0-0 (DNP) • At Home: 0-0 (DNP) 2021 Schedule: 6/22-6/27 (H), 7/13-7/18 (R), 8/31-9/5 (H)





TOLEDO MUD HENS

406 Washington Street • Toledo, OH 43604

(419) 725-4367 • mudhens.com

| Radio: Clubhouse: Clippers Hotel: Renai | b Wiercinski Jim Weber Jason Klatt ssance Hotel i7) 702-6983 | Ballpark: Capacity: Dimensions: Last Season: League Titles: | Fifth Third Field (2002) 10,300 LF-320, CF-400, RF-320 66-74 (t2nd, IL West) 4 (2006) | |
|---|--|---|---|--|
| | <u>2</u> | 021 Field Sta | ff | |
| | Manager: | Tom F | Prince (1st year, 0-0) | |
| | Pitching Coach: | Doug Bochtler (1st year) | | |
| | Hitting Coach: | Mike Hessman (2nd year) | | |
| 6 | Coach: | CJ Wamsley (2nd year | | |
| | Trainer: | Jason Schwartzman (1st year) | | |
| | S&C Coach: Dan Morrison (1st y | | | |
| | Detro | oit Tigers Affi | liates | |
| | Double-A: | Eri | e SeaWolves (2001) | |
| | High-A: | West Michiga | n Whitecaps (1997) | |
| | Low-A: | Lakeland Flying Tigers (196 | | |

All-Time Record (2019): 440-392 (14-9) • At Toledo: 219-200 (9-3) • At Home: 221-192 (5-6) 2021 Schedule: 5/18-5/23 (R), 6/15-6/20 (H), 6/29-7/4 (R), 8/10-8/15 (H), 9/14-9/19 (R)

| Umpire | | | | | | | |
|----------------|------------------------|--------------------------|-------------------------|--|--|--|--|
| | | Crew 1 | Crew 2 | | | | |
| | | Junior Valentine | Paul Clemons | | | | |
| SCHE | DULE | John Mang | Jacob Metz | | | | |
| | | Matt Bates | Ben Sonntag | | | | |
| | | H: 5/11-5/16, 6/15-6/20, | H: 8/10-8/15 | | | | |
| | | 8/3-8/8. R: None | R: None | | | | |
| Crew 3 | Crew 4 | Crew 5 | Crew 6 | | | | |
| Alex Mackay | Alex Tosi | Charlie Ramos | David Arrieta | | | | |
| Mike Wiseman | Matt Winter | Rich Grassa | Travis Godec | | | | |
| Taka Matsuda | Jose Matamoros | Tom Hanahan | Sean Shafer-Markle | | | | |
| H: None | H: 6/22-6/27 | H: None | H: 7/20-7/25 | | | | |
| R: 5/4-5/9 | R: 5/18-5/23, 6/8-6/13 | R: 6/1-6/6, 7/13-7/18 | R: 8/24-8/29, 9/14-9/19 | | | | |
| Crew 7 | Crew 8 | Crew 9 | Crew 10 | | | | |
| John Bacon | Clint Vondrak | Nestor Ceja | Randy Rosenberg | | | | |
| Jonathan Parra | Cody Oakes | Sean Ryan | Richard Riley | | | | |
| Cody Clark | Chris Marco | Derek Thomas | Brock Ballou | | | | |
| H: 5/11-5/16 | H: 7/6-7/11 | H: 8/31-9/5 | H: 9/7-9/12 | | | | |
| R: 7/27-8/1 | R: None | R: 6/29-7/4, 8/17-8/22 | R: None | | | | |

since 1987



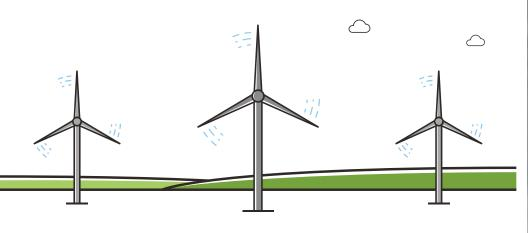






Renewable energy for your home, business, and your environment. Boundless choices. Boundless commitment.

AEPenergy.com/Clippers



BOUNDLESS ENERGY

AEP Energy is a certified Competitive Retail Electric Service (CRES) provider. While it is an affiliate of AEP Ohio, AEP Energy is not soliciting on behalf of and is not an agent for AEP Ohio. AEP Ohio customers do not need to purchase any competitive retail electric service from AEP Energy to receive or to continue to receive non-competitive retail electric service from AEP Ohio. The trademarks of The Columbus Clippers are used with permission.

TEAM HISTORY

Adam Plutko fired the ninth no-hitter in franchise history and very nearly recorded a perfect game on 6/2/18 at Syracuse (walked 26th batter faced).



NO-HITTERS AND MANAGER RECORDS

<u>No-Hit History</u>

Tyler Cloyd twirled the first no-hitter in Huntington Park history when he silenced the Louisville Bats on 7/30/14. He came within one hit batter, leading off the 9th inning, of a perfect game, but still faced the minimum number of batters thanks to a double play.



| Date | Pitcher(s) | Opponent | Innings | Result |
|---------|---|--------------|---------|---------------|
| 7/25/77 | Rod Scurry | Richmond | 7 | W, 2-0 |
| 6/8/88 | Scott Nielsen | Maine | 9 | W, 3-0 |
| 7/5/91 | Kevin Mmahat | Louisville | 9 | W, 6-0 |
| 6/26/95 | Mariano Rivera | Indianapolis | 5 | W, 3-0 |
| 6/10/02 | Adrian Hernandez/Bob Scanlan/Kevin Lovinger | Indianapolis | 9 | W, 15-1 |
| 7/26/11 | Justin Germano* | Syracuse | 9 | W, 3-0 |
| 7/30/14 | Tyler Cloyd | Louisville | 9 | W, 13-0 |
| 5/25/18 | Shane Bieber | Gwinnett | 7 | W, 7-0 |
| 6/2/18 | Adam Plutko | Syracuse | 9 | W, 6-0 |
| | | | | *-perfect gan |

| MANAGERS RANKED BY WINNING PERCENTAGE | | | | | |
|---------------------------------------|-------|---------|------|-------------------------------------|--|
| Manager | Games | Record | Pct | Years | |
| Rick Down | 391 | 242-149 | .619 | 1989*, 90*, 91-92 | |
| Gene Michael | 139 | 85-54 | .612 | 1979 | |
| Frank Verdi | 279 | 167-112 | .599 | 1981-82 | |
| John Oates | 140 | 83-57 | .593 | 1983 | |
| Joe Altobelli | 140 | 83-57 | .593 | 1980 | |
| Tony Mansolino | 140 | 81-59 | .579 | 2019 | |
| Mike Sarbaugh | 432 | 242-190 | .560 | 2010-12 | |
| Stump Merrill | 1,122 | 608-514 | .542 | 1984, 85*, 90*, 93-94, 96-98, 2002* | |
| Chris Tremie | 858 | 459-399 | .535 | 2013-18 | |
| Trey Hillman | 428 | 225-203 | .526 | 1999-2001 | |
| Bucky Dent | 844 | 443-401 | .525 | 1987-88, 89*, 2003-05 | |
| Bill Evers | 139 | 71-68 | .511 | 1995 | |
| Tim Foli | 142 | 69-73 | .486 | 2008 | |
| Dave Miley | 142 | 69-73 | .486 | 2006 | |
| John Lipon | 244 | 115-129 | .471 | 1977*, 78 | |
| Doug Holmquist | 22 | 10-12 | .455 | 1985* | |
| Barry Foote | 139 | 62-77 | .446 | 1986 | |
| John Stearns | 144 | 64-80 | .444 | 2007 | |
| Torey Lovullo | 144 | 57-85 | .401 | 2009 | |
| Frank Howard | 8 | 3-5 | .375 | 2002* | |
| Brian Butterfield | 37 | 12-25 | .324 | 2002* | |
| Tim Murtaugh | 35 | 11-24 | .314 | 1977* | |
| | | | | *-did not manage the whole season | |

*-did not manage the whole season



| | | | | YEAR BY YEAR | | |
|------|-------|------|-----|---------------------------|--------------------|---------|
| Year | W-L | Pct | Pos | Manager(s) | GM | Att. |
| 2019 | 81-59 | .579 | 1st | Tony Mansolino | Ken Schnacke | 625,341 |
| 2018 | 73-67 | .521 | 2nd | Chris Tremie | Ken Schnacke | 616,866 |
| 2017 | 71-71 | .500 | 2nd | Chris Tremie | Ken Schnacke | 616,059 |
| 2016 | 82-62 | .569 | 1st | Chris Tremie | Ken Schnacke | 602,171 |
| 2015 | 83-61 | .576 | 1st | Chris Tremie | Ken Schnacke | 661,731 |
| 2014 | 79-65 | .549 | 1st | Chris Tremie | Ken Schnacke | 638,575 |
| 2013 | 71-73 | .493 | 2nd | Chris Tremie | Ken Schnacke | 635,613 |
| 2012 | 75-69 | .521 | 2nd | Mike Sarbaugh | Ken Schnacke | 611,223 |
| 2011 | 88-56 | .611 | 1st | Mike Sarbaugh | Ken Schnacke | 608,165 |
| 2010 | 79-65 | .549 | 2nd | Mike Sarbaugh | Ken Schnacke | 651,224 |
| 2009 | 57-85 | .401 | 4th | Torey Lovullo | Ken Schnacke | 666,797 |
| 2008 | 69-73 | .486 | 3rd | Tim Foli | Ken Schnacke | 537,889 |
| 2007 | 64-80 | .444 | 4th | John Stearns | Ken Schnacke | 507,155 |
| 2006 | 69-73 | .486 | 4th | Dave Miley | Ken Schnacke | 518,875 |
| 2005 | 77-67 | .534 | 2nd | Bucky Dent | Ken Schnacke | 520,104 |
| 2004 | 80-64 | .556 | 1st | Bucky Dent | Ken Schnacke | 493,496 |
| 2003 | 76-68 | .528 | 2nd | Bucky Dent | Ken Schnacke | 480,445 |
| 2002 | 59-83 | .415 | 4th | Stump Merrill (44-53) | Ken Schnacke | 490,390 |
| | | | | Frank Howard (3-5) | | |
| | | | | Brian Butterfield (12-25) | | |
| 2001 | 67-76 | .469 | 2nd | Trey Hillman | Ken Schnacke | 503,824 |
| 2000 | 75-69 | .521 | 2nd | Trey Hillman | Ken Schnacke | 458,806 |
| 1999 | 83-58 | .589 | 1st | Trey Hillman | Ken Schnacke | 460,923 |
| 1998 | 67-77 | .465 | 3rd | Stump Merrill | Ken Schnacke | 488,674 |
| 1997 | 79-63 | .556 | 1st | Stump Merrill | Ken Schnacke | 507,810 |
| 1996 | 85-57 | .599 | 1st | Stump Merrill | Ken Schnacke | 526,099 |
| 1995 | 71-68 | .511 | 3rd | Bill Evers | Ken Schnacke | 541,451 |
| 1994 | 74-68 | .521 | 3rd | Stump Merrill | Ken Schnacke | 535,145 |
| 1993 | 78-62 | .557 | 3rd | Stump Merrill | Ken Schnacke | 580,570 |
| 1992 | 95-49 | .660 | 1st | Rick Down | Ken Schnacke | 583,918 |
| 1991 | 85-59 | .590 | 1st | Rick Down | Ken Schnacke | 570,605 |
| 1990 | 87-59 | .596 | 1st | Rick Down (53-34) | Ken Schnacke | 584,010 |
| | | | | Stump Merill (34-25) | | |
| 1989 | 77-69 | .527 | 2nd | Rick Down (9-7) | George Sisler, Jr. | 504,224 |
| | | | | Bucky Dent (68-62) | | |
| 1988 | 65-77 | .458 | 3rd | Bucky Dent | George Sisler, Jr. | 536,171 |
| 1987 | 77-63 | .550 | 2nd | Bucky Dent | George Sisler, Jr. | 570,599 |
| 1986 | 62-77 | .446 | 6th | Barry Foote | George Sisler, Jr. | 548,417 |
| 1985 | 75-64 | .540 | 3rd | Stump Merrill (65-52) | George Sisler, Jr. | 568,735 |
| | | | | Doug Holmquist (10-12) | | |
| 1984 | 82-57 | .590 | 1st | Stump Merrill | George Sisler, Jr. | 520,478 |
| 1983 | 83-57 | .593 | 1st | John Oates | George Sisler, Jr. | 501,481 |
| 1982 | 79-61 | .564 | 2nd | Frank Verdi | George Sisler, Jr. | 564,850 |
| 1981 | 88-51 | .633 | 1st | Frank Verdi | George Sisler, Jr. | 527,124 |
| 1980 | 83-57 | .593 | 1st | Joe Altobelli | George Sisler, Jr. | 546,074 |
| 1979 | 85-54 | .612 | 1st | Gene Michael | George Sisler, Jr. | 576,101 |
| 1978 | 61-78 | .439 | 7th | John Lipon | George Sisler, Jr. | 324,510 |
| 1977 | 65-75 | .464 | 7th | John Lipon (54-51) | George Sisler, Jr. | 457,251 |
| | | | | Tim Murtaugh (11-24) | | |
| | | | - | | | |

3,261-2,846 .534

23,569,933

<u>Notes</u>

-The International League split into three divisions (North, South & West) in 1998.

-The International League split into two divisions (East & West) in 1988. The Clippers have been in the West every year since that time.

-Attendance figures since 1979 are paid attendance and include playoffs and All-Star... *ITALICS* denote led League.



History

| Postseason Results | | | | | |
|--------------------|--------------------------------|-----------------------------|--------|--|--|
| Year | Series | Teams | Result | | |
| 2019 | Triple-A National Championship | Sacramento over COLUMBUS | 1-0 | | |
| | GOVERNORS' CUP | COLUMBUS over Durham | 3-0 | | |
| | IL Semi-Final | COLUMBUS over Gwinnett | 3-1 | | |
| 2016 | IL Semi-Final | Gwinnett over COLUMBUS | 3-1 | | |
| 2015 | Triple-A National Championship | Fresno over COLUMBUS | 1-0 | | |
| | GOVERNORS' CUP | COLUMBUS over Indianapolis | 3-2 | | |
| | IL Semi-Final | COLUMBUS over Norfolk | 3-2 | | |
| 2014 | IL Semi-Final | Durham over COLUMBUS | 3-1 | | |
| 2011 | Triple-A Nationl Championship | COLUMBUS over Omaha | 1-0 | | |
| | GOVERNORS' CUP | COLUMBUS over Lehigh Valley | 3-1 | | |
| | IL Semi-Final | COLUMBUS over Durham | 3-0 | | |
| 2010 | Triple-A National Championship | COLUMBUS over Tacoma | 1-0 | | |
| | GOVERNORS' CUP | COLUMBUS over Durham | 3-1 | | |
| | IL Semi-Final | COLUMBUS over Scranton/WB | 3-1 | | |
| 2004 | IL Semi-Final | Richmond over COLUMBUS | 3-2 | | |
| 1999 | IL Semi-Final | Durham over COLUMBUS | 3-0 | | |
| 1997 | GOVERNORS' CUP | Rochester over COLUMBUS | 3-2 | | |
| | IL Semi-Final | COLUMBUS over Charlotte | 3-1 | | |
| 1996 | GOVERNORS' CUP | COLUMBUS over Rochester | 3-0 | | |
| | IL Semi-Final | COLUMBUS over Norfolk | 3-0 | | |
| 1992 | GOVERNORS' CUP | COLUMBUS over Scranton/WB | 3-2 | | |
| | IL Semi-Final | COLUMBUS over Richmond | 3-0 | | |
| 1991 | Triple-A Classic | Denver over COLUMBUS | 4-1 | | |
| | GOVERNORS' CUP | COLUMBUS over Pawtucket | 3-0 | | |
| 1990 | GOVERNORS' CUP | Rochester over Columbus | 3-2 | | |
| 1987 | GOVERNORS' CUP | COLUMBUS over Tidewater | 3-0 | | |
| | IL Semi-Final | COLUMBUS over Rochester | 3-0 | | |
| 1985 | GOVERNORS' CUP | Tidewater over COLUMBUS | 3-1 | | |
| | IL Semi-FInal | COLUMBUS over Syracuse | 3-1 | | |
| 1984 | IL Semi-Final | Pawtucket over COLUMBUS | 3-1 | | |
| 1983 | IL Semi-Final | Tidewater over COLUMBUS | 3-2 | | |
| 1982 | IL Semi-Final | Tidewater over COLUMBUS | 3-0 | | |
| 1981 | GOVERNORS' CUP | COLUMBUS over Richmond | 2-1 | | |
| | IL Semi-Final | COLUMBUS over Rochester | 3-2 | | |
| 1980 | GOVERNORS' CUP | COLUMBUS over Toledo | 4-1 | | |
| | IL Semi-Final | COLUMBUS over Richmond | 3-2 | | |
| 1979 | GOVERNORS' CUP | COLUMBUS over Syracuse | 4-3 | | |
| | IL Semi-Final | COLUMBUS over Tidewater | 3-1 | | |

| Cups | Team | Years as Champions (since 1977) | Last Playoff |
|------|--------------|---|-----------------------|
| 11 | Columbus | '79, '80, '81, '87, '91, '92, '96, '10, '11, '15, ' 19 | 2019 |
| 6 | Durham | <i>'</i> 02 <i>, '</i> 03 <i>, '</i> 09 <i>, '</i> 13 <i>, '</i> 17 <i>, '</i> 18 | 2019 |
| 5 | Richmond* | '78, '86, '89, '94, '07 | - |
| 3 | Pawtucket | ^(84, 12, 14) | 2014 |
| 3 | Rochester | '88, '90, '97 | 2013 |
| 3 | Norfolk | '82, '83, '85 | 2015 |
| 2 | Buffalo | ʻ98, ʻ04 | 2005 |
| 2 | Charlotte | ' 93, ' 99 | 2012 |
| 2 | Scranton/WB | '08, '16 | 2019 |
| 2 | Toledo | ʻ05 <i>,</i> ʻ06 | 2018 |
| 1 | Indianapolis | ' 00 | 2017 |
| 1 | Louisville | '01 | 2010 |
| 1 | Ottawa* | ' 95 | - |
| 1 | Charleston* | '77 | - |
| | | | *-no longer in the IL |

| -A- | | Barom, Jim | 1998 | Brantly, Rob | 2018 |
|------------------------------------|--------------|--------------------------------|--------------|----------------------------------|-----------------|
| Abbott, Kurt | 2002 | Barrett, Tom | 1984-86 | Branyan, Russell | 2010, 14 |
| Abernathy, Brent | 2002 | Batchelor, Rich | 1993 | Brazoban, Yhency | 2001 |
| Abraham, Adam | 2013-14 | Batista, Tony | 2007-08 | Breining, Fred | 1978 |
| Abreu, Winston | 2007 | Batton, Chris | 1977 | Breslow, Craig | 2017 |
| Accardo, Jeremy | 2012 | Bauer, Trevor | 2013-14 | Brewer, Billy | 1996 |
| Adams, Austin | 2014-16 | Bauers, Jake | 2019 | Bridges, Kary | 2001-02 |
| Adkins, Steve | 1990-91 | Beal, Andy | 2002-04 | Briggs, Dan | 1984-85 |
| Adkins, Tim | 2001, 03-04 | Beam, T.J. | 2006 | Brito, Eude | 2008 |
| Aguilar, Jesus | 2014-16 | Bean, Colter | 2003-06 | Brito, Juan | 2007 |
| Albaladejo, Jonathan | 2007 | Beattie, Jim | 1979 | Broadway, Larry | 2007-08 |
| Alberro, Jose | 1997-98 | Becker, Tim | 1979 | Brock, Russ | 1996 |
| Alexander, Doyle | 1982 | Beech, Matt | 2002-03 | Brow, Scott | 1998 |
| Alexander, Manny | 2007 | Belisle, Matt | 2018 | Brower, Bob | 1989-90 |
| Allen, Cody | 2012 | Beliveau, Jeff | 2018 | Brown, Bobby | 1979, 81 |
| Allen, Greg | 2018-19 | Bell, Bubba | 2011 | Brown, Curt | 1984-85 |
| Allen, Kim | 1978 | Bellinger, Clay | 1997-01 | Brown, D.J. | 2016-17 |
| Allen, Logan | 2019 | Benavides, Freddie | 1996 | Brown, Dusty | 2014 |
| Allen, Neil | 1988 | Benzinger, Todd | 1995 | Brown, Jason | 2006 |
| Almanzar, Carlos | 2001 | Berger, Eric | 2010-12 | Brown, Jordan | 2009-11 |
| Almonte, Abraham | 2015-17 | Bergman, Dusty | 2006 | Brown, Kevin | 2004 |
| Almonte, Erick | 2001-03 | Bergmann, Jason | 2007-08 | Brown, Richard | 2000 |
| Ambriz, Hector | 2010, 12 | Bergolla, William | 2008 | Brown, Ron | 1997 |
| Anderson, Cody | 2015-16, 19 | Bernadina, Roger | 2007-08 | Browning, Mike | 1982-83 |
| Anderson, Jason | 2002-05 | Berra, Dale | 1977-78 | Brownlie, Bobby | 2008 |
| Anderson, Lars | 2012 | Berry, Mike | 1998 | Bruhert, Mike | 1981-82 |
| Anderson, Rick | 1979 | Berti, Jon | 2018 | Bruney, Brian | 2006 |
| Angulo, Argenis | 2016, 19 | Bertotti, Mike | 2000-01 | Bruske, Jim | 1998 |
| Antonelli, Matt | 2013 | Betancourt, Rafael | 2009 | Bryson, Rob | 2013 |
| Aquino, Greg | 2009 | Betts, Todd | 2004 | Buchanan, Brian | 1997 |
| Aramboles, Ricardo | 2001 | Beverlin, Jason | 2000 | Buck, Travis | 2011 |
| Arias, Alex | 2002 | Bieber, Shane | 2018 | Buddie, Mike | 1997-00 |
| Arias, Gabriel | 2014 | Bierek, Kurt | 1998-99, 02 | Buhner, Jay | 1987-88 |
| Armstrong, Mike | 1985-87 | Bird, Doug | 1980 | Burke, Jay | 1987-88 |
| Armstrong, Shawn | 2014-17 | Bittner, Tim | 2008 | Burns, Britt | 1990 |
| Arnal, Cristo | 2009 | Bixler, Brian | 2010 | Burns, Cory | 2011 1996 |
| Arnsberg, Brad | 1985-87 | Blair, Ryan Blevins, Jeremy | 2009 2002 | Burrows, Terry Buscher, Brian | 2010 |
| Arocha, Rene | 1997 2003 | Blowers, Mike | 1990 | Bush, Homer | 1997, 04 |
| Arrojo, Rolando Artiles, Carlos | 2003 | Boehringer, Brian | 1995-96, 05 | Butler, Joey | 2016 |
| Ashby, Chris | 1998-99 | Bond, Daven | 1995 50, 05 | Butterfield, Brian | 1982 |
| Ashford, Tucker | 1981-82 | Bonds, Bobby | 1982 | Butto, Francisco | 2006 |
| Aubrey, Michael | 2009 | Bonifacio, Emilio | 2008 | Byron, Tim | 1986 |
| Augustine, Dave | 1977 | Bonilla, Juan | 1985, 87 | Bystrom, Marty | 1985-86 |
| Augustine, Jerry | 1986 | Bonser, Boof | 2013 | 1 | |
| Ausanio, Joe | 1994-95 | Booker, Chris | 2007-08 | -C- | |
| Ausmus, Brad | 1992 | Boone, Aaron | 2008 | Cabrera, Melky | 2005-06, 18 |
| Aviles, Robbie | 2017 | Boone, Bret | 2008 | Callahan, Ben | 1983 |
| Ayala, Benny | 1978 | Bordi, Rich | 1987 | Callahan, Pat | 1981-82 |
| Ayala, Luis | 2007 | Boris, Paul | 1981 | Campaneris, Bert | 1983 |
| Azocar, Oscar | 1989-90 | Borowski, Joe | 1998 | Cannizaro, Andy | 2005-06, 09 |
| | | Borrell, Danny | 2003 | Cano, Robinson | 2004-05 |
| -B- | | Bourn, Michael | 2013-14 | Canzler, Russ | 2012 |
| Bacsik, Mike | 2007-08 | Bowen, Ryan | 1997 | Capps, Matt | 2013 |
| Balboni, Steve | 1981-83 | Bowie, Micah | 2007 | Cappuzzello, George | 1984 |
| Baldwin, Billy | 1978 | Boyland, Doe | 1978 | Carlin, Luke | 2010-12, 14 |
| Baldwin, Rick | 1978 | Brach, Brett | 2011, 13-14 | Carlyle, Buddy | 2004 |
| Balester, Collin | 2007-08 | Bradley, Bert | 1985-86 | Carmona, Fausto | 2009, 12 |
| Banks, Willie | 1997, 03 | Bradley, Bobby | 2018-19 | Carpenter, Bubba | 1993-99 |
| Banwart, Travis | 2014, 17 | Bradley, Ryan | 1998-00, 02 | Carper, Mark | 1994-96 |
| Barfield, Josh | 2009 | Bradley, Scott | 1984-85 | Carrasco, Carlos | 2009-10, 13, 19 |
| Barker, Tim | 1996-97 | Brady, Sean | 2018-19 | Carrasco, Hector | 2007 |
| Barnes, Brandon | 2018-19 | Bragg, Darren | 2001, 04 | Carreno, Amalio | 1987-88 |
| Barnes, Scott | 2011-14 | Brant, Marshall | 1980-83 | Carrera, Ezequiel | 2010-13 |
| Barnwell, Rich | 1994-95 | Brantley, Michael | 2009-10, 16 | Carroll, Clay | 1978 |
| | | | | | |



| Carroll, David | 1999 | Cowgill, Collin | 2016 | Doyle, Brian | 1979-80 |
|--------------------------------|---------------------|---------------------------------|-------------|--------------------|---------------------------|
| Carroll, Jamey | 2009 | Cowley, Joe | 1984 | Drabek, Doug | 1985-86 |
| Carson, Matt | 2013-14 | Crockett, Kyle | 2014-17 | Draper, Mike | 1991-92 |
| Cary, Chuck | 1989, 91 | Croghan, Andy | 1994-96 | Drews, Matt | 1996 |
| Cassel, Jack | 2009 | Crosby, Bubba | 2003-06 | Dubois, Jason | 2008 |
| Castillo, Alberto | 2002 | Crowe, Trevor | 2009-12 | Duenas, Yobal | 2005 |
| Castillo, Ivan | 2016 | Cruz, Ivan | 1996-98 | Dukes, Elijah | 2008 |
| Casto, Kory | 2007-08 | Cruz, Jose | 1988 | Dunbar, Matt | 1994-96 |
| Castro, Bernie | 2007 | Cruz, Pablo | 1978 | Duncan, Eric | 2006 |
| Castro, Bill | 1981 | Cruz, Tommy | 1979 | Duncan, Mariano | 1996 |
| Castro, Ofilio | 2008 | Cumberland, Chris | 1996 | Duncan, Shelley | 2006, 10-11 |
| Cathcart, Gary | 1987 | Cunningham, Aaron | 2012 | Durazo, Erubiel | 2006 |
| Cedno, Andujar | 1999 | | | | |
| Cerone, Rick | 1984, 90 | -D- | | -E- | |
| Chacin, Jhoulys | 2015 | Dalena, Pete | 1984-88 | Earl, Scott | 1989 |
| Chang, Yu-Cheng | 2018-19 | Dalesandro, Mark | 1996 | Easler, Mike | 1977-78 |
| Chapin, Darrin | 1989-91 | Datz, Jeff | 1990 | Edell, Ryan | 2009 |
| Chapman, Nate | 1979, 81 | Davidson, Bob | 1988-90 | Edenfield, Ken | 1996-97 |
| Chen, Bruce | 2015 | Davidson, Cleatus | 2002 | Edwards, Jon | 2018-19 |
| Chen, Chun-Hsiu | 2013 | Davies, Kyle | 2014 | Edwards, Mike | 1977 |
| Chiang, Shao-Ching | 2018-19 | Davis, Ben | 2006 | Eenhoorn, Robert | 1994-96 |
| Chico, Matt | 2007-08 | Davis, Chili | 1998 | Eiland, Dave | 1988-91, 94-97 |
| Childers, Matt | 2006 | Davis, Lance | 2004 | Einertson, Darrell | 2000 |
| Childs, Dwight | 2009, 11 | Davis, Leonard | 2008 | Elston, Guy | 1983 |
| Chisenhall, Lonnie | 2011-13, 15-18 | Davis, Ron | 1979, 90 | Epps, Scott | 1994-95 |
| Choate, Randy | 2000-03 | Davis, Russ | 1993-95 | Erdos, Todd | 1998-99 |
| Choice, Michael | 2015-16 | Dayett, Brian | 1983-84 | Erickson, Roger | 1983 |
| Christian, Justin | 2015-10 | de Caster, Yurendell | 2008 | Erickson, Scott | 2006 |
| Christiansen, Clay | 1983-86 | De La Cruz, Kelvin | 2000 | Escalona, Felix | 2004-06 |
| Christopher, Mike | 1985-80 | de la Rosa, Francisco | 1992-93 | Escobar, Alex | 2004-00 |
| Chulk, Vinnie | 2009 | De La Torre, Jose | 2012 | Espino, Damaso | 2007-08 |
| | 2009 | De Los Santos, Luis | 1999 | Espino, Juan | |
| Ciriaco, Audy Civale, Aaron | 2014-13 | Deardorff, Jeff | 2004 | Espino, Paolo | 1980-83, 85-87 2010-13 |
| Claiborne, Preston | 2019 | DeBerry, Joe | 1995 | Espinoza, Alvaro | 1988 |
| Claussen, Brandon | | Deberry, Joe DeJardin, Bobby | 1995 | Estalella, Bobby | 2001 |
| Claussen, Brandon Clay, Ken | 2002-03, 07 1980 | DeJesus, Ivan | 1992-94 | Estrada, Johnny | 2001 |
| | | | | | |
| Clayton, Royal | 1990-94 | DeJesus, Jose | 1996 | Estrada, Marco | 2008 |
| Clement, Ernie | 2019 | Deliza, Juan | 1978 | Eubank, Luke | 2018 |
| Clements, Pat | 1987-88 | Dellucci, David | 2009 | Evans, Barry | 1982-83 |
| Clevinger, Mike | 2015-17, 19 | Delvecchio, Nick | 1996-97 | Evans,Rick | 1978 |
| Clippard, Tyler | 2005, 08, 19 | DeMasi, Dominic | 2018 | - | |
| Close, Casey | 1988 | Demery, Larry | 1978 | -F- | 2004 |
| Cloyd, Tyler | 2014 | Dent, Bucky | 1984 | Fasano, Sal | 2004 |
| Cochran, Greg | 1979-82 | DePaula, Jorge | 2003, 05-06 | Faulk, Kelly | 1984-1986 |
| Colabello, Chris | 2017 | DeSalvo, Matt | 2006 | Federowicz, Tim | 2019 |
| Cole, A.J. | 2019 | Deshaies, Jim | 1984-85 | Fedroff, Tim | 2011-14 |
| Coleman, Dave | 1980-81 | Destrade, Orestes | 1986-87 | Fermin, Felix | 1996 |
| Coleman, Michael | 2001 | Detwiler, Ross | 2016 | Fernandez, Sid | 2001 |
| Colome, Jesus | 2006-07 | Diaz, Felix | 2007 | Field, Johnny | 2018 |
| Colon, Joseph | 2015-17 | Diaz, Frank | 2008 | Field, Nate | 2002 |
| Constanza, Jose | 2010 | Diaz, Juan | 2011-13 | Fife, Stephen | 2018 |
| Conti, Jason | 2006 | Diaz, Mario | 1996 | Figga, Mike | 1995-98, 01 |
| Contreras, Jose | 2003-04 | Diaz, Yandy | 2015-18 | Filer, Tom | 1981 |
| Converse, Jim | 1997 | Dickerson, Bobby | 1989 | Filson, Pete | 1982,87 |
| Cook, Andy | 1991-95 | Dillinger, John | 2002 | Fiore, Mike | 1978 |
| Cook, Cole | 2012-13 | Dilone, Miguel | 1977 | Fishel, John | 1989-90 |
| Coolbaugh, Mike | 1999-00 | Dimmel, Mike | 1979 | Fisher, Brian | 1985-86 |
| Cooper, David | 2013-14 | Dingman, Craig | 2000, 02 | Fithian, Grant | 1998 |
| Cooper, Don | 1979-80, 84-85 | Donald, Jason | 2009-12 | Flaherty, Ryan | 2019 |
| Cooper, Jordan | 2014-16 | Donaldson, Bo | 2002 | Flanagan, Kevin | 2001 |
| Copeland, Ben | 2011-12 | Donaldson, Josh | 2018 | Fleming, Carlton | 1995 |
| Corey, Mark | 2006 | Dorsett, Brian | 1989-90 | Flores, Jesus | 2008 |
| Cosme, Caonabo | 2004-06 | Dorta, Melvin | 2007 | Flores, Randy | 2000-01 |
| Cotes, Eugenio | 1978 | Dotel, Octavio | 2006 | Flury, Pat | 2001 |
| Cotto, Henry | 1985-87 | Dowdy, Kyle | 2019 | Foli, Dan | 2007 |
| | | | | | |



Fontenot, Ray Fonville, Chad Foote, Barry Ford, Ben Fossas, Tony Fowler, Don Fox, Andy Frank Mike Franklin, Glen Franklin, Wavne Frazier, Clint Frazier, George Frazier, Ron Freeman, Mike Frey, Steve Frias, Carlos Fruto, Emiliano Fuentes, Omar Fuller, Jim Fulton, Bill -G-Gallas, Anthony

Gantt. Tre Galvez, Balvino Garagozzo, Keith Garcia, Carlos Garcia, Damasao Garcia, Danny Garcia, Karim Garcia, Victor Gardiner, Mike Garner, Perci Gedman, Rich George, Steve Geren, Bob Germano, Justin Giambi, Jason Gibson, Paul Gil. Jerry Giljegiljaw, Kungkuan Gimenez, Chris Ginson Charles Glass, Chip Godwin, Tvrell Goedert, Jared Gogolewski, Doug Gomes, Yan Gomez, Jeanmar Gomez, Rudy Gonzalez, Alberto Gonzalez, Alex Gonzalez, Carlos Gonzalez, Erik Gonzalez, Fernando Gonzalez, Mike Gooden, Dwight Goody, Nick Gorzelanny, Tom Gosling, Mike Graffanino, Tony Graham, Randy Grahe, Joe Graman, Alex Grapenthin, Dick

1983 Gray, Lorenzo 2001 Green, Bobby 1982 Green, John 1999-00 Green, Nick 1999 Greene, Todd 1984 Greer, Ken 1995, 97 Grening, Brian 2000-01 Griffin Dave 1985 Griffin Mike 2005 Groom, Buddy 2016 Grossman, Robbie 1981 Grube, Jarrett 1994-95 Gubanich, Creighton 2019 Guerrero, Cristian 1986-87 Guetterman. Lee 2017 Guidry, Ron 2007 Guiel, Aaron 2004 Guilmet, Preston 1978 Gulden, Brad 1986-89 Gunderson, Eric Guyer, Brandon Guzman, Garrett 2012, 15 2018 -H-1989 Haase, Eric 1994 Habyan, John 2000-01 Hafner, Travis 1979 Hagadone, Nick 2006 Haggerty, Sam 2002 Haley, Trey 1991 Hall, Josh 1997 Hall, Mickey 2016-17 Halsey, Brad 1993 Hankins, Mike 1987 Hankins, Ryan 1986-89 Hankins, Todd 2010-11 Hannahan, Jack 2004 Hanrahan, Joel 1993-94, 96 Hansell, Greg 2013 Hare, Shawn 2018 Harer, Wayne 2009-10 Hargan, Steve 2003 Hargis, Garv 1998-99 Harper, Brandon 2007 Harrison Matt 2010-12 Hart, Mike 1993 Haviland, Shawn 2013, 15 Hawkins, Johnny 2010-12 Haves. Brett 1998 Head. Jerad 2008 Head, Louis 2007 Head, Stephen 2019 Heath, Kelly 2015-17 Heller, Ben 1978 Henn, Sean 1977 Henry, Butch 1997 Henson, Drew 2017, 19 Heredia, Felix 2016 Heredia, Wilson 2009-10 Herges, Matt 2009 Hermida, Jeremy 1986-87 Hernaiz, Jesus 1998 Hernandez, Adrian 2002-05 Hernandez, Anderson 1989 Hernandez, Guillermo

| RUSTER | | |
|--------------------|----------------------------------|--------------------|
| 1985 | Hernandez, Hector | 2019 |
| 1988-90 | Hernandez, Kiki | 1993-94 |
| 1990 | Hernandez, Leo | 1986 |
| 2006 | Hernandez, Luis | 2013 |
| 2001 | Hernandez, Michel | 2000-03, 11-12 |
| 1992-93 | Hernandez, Orlando | 1998, 02, 04 |
| 2009 | Hernandez, Pedro | 1982 |
| 1989 | Herrera, Javi | 2008 |
| 1979-81 | Herrmann, Frank | 2009-12, 14 |
| 2005 2016 | Hickey, Kevin Hill, Cameron | 1984 2016-19 |
| 2010 | Hill, Koyie | 2010-19 |
| 2015 17 | Hill, Lew | 1995 |
| 2007 | Hill, Shawn | 2007-08 |
| 1988 | Hillegas, Shawn | 1992 |
| 1987, 89 | Hinckley, Mike | 2008 |
| 2006 | Hinds, Robert | 1996 |
| 2013 | Hines, Rich | 1993-94, 96 |
| 1979-81, 83 | Hitchcock, Sterling | 1993-94, 02 |
| 2001 | Hobson, Butch | 1982-85 |
| 2017-18 | Hodges, Wes | 2009-11 |
| 2008 | Holcomb, Scott | 1990, 92 |
| | Holland, Al | 1977-78, 86-87 |
| 2017 10 | Holland, Neil | 2017 |
| 2017-19 1989-90 | Holt, Roger | 1979-80 2014-15 |
| 2009, 12 | Holt, Tyler Hood, Destin | 2014-13 |
| 2003, 12 | Hooper, Kevin | 2013 |
| 2018 | Hopkins, Randy | 1977-78 |
| 2015 | Horn, Sam | 1994 |
| 2007 | House, T.J. | 2013-16 |
| 2009 | Horwitz, Brian | 2010 |
| 2004 | Howard, Matt | 1996-97 |
| 1992 | Howe, Steve | 1991, 93 |
| 2005 | Howell, Jay | 1982 |
| 2014, 16-18 | Hoyt, James | 2018-19 |
| 2012 | Hu, Chih-Wei | 2019 |
| 2007 | Huckaby, Ken | 1988 |
| 2003 1997 | Hudler, Rex Hudson, Charles | 1983-85 1987 |
| 1997 | Hudson, Charles Huff, David | 2009-13 |
| 1980-82 | Huffman, Chad | 2003-13 |
| 1977-78 | Hughes, Keith | 1985-87, 91 |
| 2007 | Humphreys, Mike | 1991-94 |
| 1988 | Hunter, Cedric | 2013 |
| 1982 | Hunter, Tommy | 2016 |
| 2016 | Hutton, Mark | 1991-96 |
| 1985-86 | Hynes, Colt | 2016 |
| 2015 | | |
| 2010-11 | - - | |
| 2013, 17-18 | Incaviglia, Pete | 1997 |
| 2009 | Irabu, Hideki | 1997 |
| 1984-85 2016 | Irwin, Dennis | 1979 2005 |
| | Isaacson, Charlie | |
| 2005-06 2001 | lson, Bobby Izquierdo, Hansel | 2016 2004 |
| 2001-03 | izquieruo, nunsei | 2004 |
| 2004 | -J- | |
| 1998 | Jackson, Austin | 2017 |
| 2009 | Jackson, Zach | 2009 |
| 2013 | Jakubauskas, Chris | 2013 |
| 1982-83 | Janzen, Marty | 1998 |
| 2000-03 | Javier, Stan | 1984 |
| 2010 | Jaye, Myles | 2018 |
| 1995 | Jean, Domingo | 1993, 01-02 |
| | | |



1994-95,

1986 1992-93,

2014-15.

Jefferson, Stan Jennings, Robin Jensen, Marcus Jerzembeck, Mike Jeter, Derek Jimenez, D'Angelo Jimenez, Francisco Jimenez, Luis A. Jodie, Brett Johnson, Barry Johnson, Bob Johnson, Bobby Johnson, Brian Johnson, Daniel Johnson, Elliot Johnson, Jeff Johnson, Jeff Johnson, Jerry Johnson, Nick Johnson, Russ Jones, Darryl Jones, Jimmy Jones, Lamar Jones, Mitch Jones, Odell Jones, Ross Jones, Tim Jordan, Ricardo Jose, Felix Juden, Jeff Judy, Josh -K-Kamieniecki, Scott Kaminsky, Rob Kammeyer, Bob Karinchak, James Karsay, Steve Karstens, Jeff Katzaroff, Robbie Kaufman, Brad Kaufman, Curt Kazmir, Scott Kearns, Austin Keisler, Randy Kelly, Mike Kelly, Pat Kelly, Roberto

| 1989 | ŀ |
|--|--------|
| 2007 | |
| | |
| 2003 | ŀ |
| 1996-98 | ŀ |
| 1994-95, 98 | ŀ |
| 1997-01, 07 | ŀ |
| | |
| 2010 | |
| 2008 | - |
| 2001-02 | L |
| 2001 | L |
| 1977 | L |
| | |
| 1984-85 | L |
| 2000 | L |
| 2019 | L |
| 2014 | L |
| | |
| 1991-93 | L |
| 2015-17 | L |
| 1984 | L |
| 2001-03, 11 | L |
| 2005-06 | L |
| | |
| 1979 | L |
| 1989-90 | L |
| 1978 | L |
| 2005-06 | L |
| 1978 | |
| | L |
| 1988 | L |
| 1977 | L |
| 1998 | L |
| 2000 | L |
| 1999 | L |
| | |
| 2010-11 | L |
| | L |
| | L |
| | |
| 1991-93, 95-96 | L |
| | |
| 2019 | ι |
| 2019 1979-80 | L |
| 2019 1979-80 2019 | L L |
| 2019 1979-80 2019 2004 | |
| 2019 1979-80 2019 | L L |
| 2019 1979-80 2019 2004 | |
| 2019 1979-80 2019 2004 2006 1996 | |
| 2019 1979-80 2019 2004 2006 1996 1998 | |
| 2019 1979-80 2019 2004 2006 1996 1998 1982-83 | |
| 2019 1979-80 2019 2004 2006 1996 1998 1982-83 2013 | |
| 2019 1979-80 2019 2004 2006 1996 1998 1982-83 | |
| 2019 1979-80 2019 2004 2006 1996 1998 1982-83 2013 | |
| 2019 1979-80 2019 2004 2006 1998 1982-83 2013 2008 2000-01 | |
| 2019 1979-80 2004 2006 1996 1998 1982-83 2013 2008 2000-01 2004 | |
| 2019 1979-80 2004 2006 1996 1982-83 2013 2008 2000-01 2004 1991, 96-97 | |
| 2019 1979-80 2019 2004 1996 1998 1982-83 2013 2008 2000-01 2004 1991, 96-97 1987-88 | |
| 2019 1979-80 2004 2006 1996 1982-83 2013 2008 2000-01 2004 1991, 96-97 | |
| 2019 1979-80 2019 2004 1996 1998 1982-83 2013 2008 2000-01 2004 1991, 96-97 1987-88 | |
| 2019 1979-80 2019 2004 1996 1998 1982-83 2013 2008 2000-01 2004 1991, 96-97 1987-88 1989 2005 | |
| 2019 1979-80 2004 2006 1996 1982-83 2003 2008 2000-01 2004 1991, 96-97 1987-88 1989 2005 1983 | |
| 2019 1979-80 2004 1996 1998 1982-83 2003 2008 2000-01 2004 1991, 96-97 1987-88 1989 2005 1983 | |
| 2019 1979-80 2014 2004 1996 1998 1982-83 2013 2008 2000-01 2004 1991, 96-97 1987-88 1989 2005 1983 2005 | |
| 2019 1979-80 2019 2004 1996 1998 1982-83 2003 2000-01 2004 1991, 96-97 1987-88 1989 2005 1983 1988 2005-11, 14, 17, 19 | |
| 2019 1979-80 2014 2004 1996 1998 1982-83 2013 2008 2000-01 2004 1991, 96-97 1987-88 1989 2005 1983 2005 | |
| 2019 1979-80 2019 2004 1996 1998 1982-83 2003 2000-01 2004 1991, 96-97 1987-88 1989 2005 1983 1988 2005-11, 14, 17, 19 | |
| 2019 1979-80 2004 2006 1996 1982-83 2003 2008 2000-01 2004 1991, 96-97 1987-88 1989 2005 1983 1988 2010-11, 14, 17, 19 1987 2010-13, 19 | |
| 2019 1979-80 2014 2004 1998 1982-83 2013 2008 2000-01 2004 1991, 96-97 1987-88 1989 2005 1983 2005-11, 14, 17, 19 1987 | |
| 2019 1979-80 2014 2004 1998 1998 2013 2013 2008 2000-01 2004 1991, 96-97 1987-88 1989 2005 1983 1988 2010-11, 14, 17, 19 1987 2010-13, 19 1983 2000-02 | |
| 2019 1979-80 2014 2006 1998 1982-83 2013 2008 2000-01 2004 1991, 96-97 1987-88 1989 2005 1983 1988 2010-11, 14, 17, 19 1987 2010-13, 19 1983 2000-02 1985 | |
| 2019 1979-80 2014 2004 1998 1998 2013 2013 2008 2000-01 2004 1991, 96-97 1987-88 1989 2005 1983 1988 2010-11, 14, 17, 19 1987 2010-13, 19 1983 2000-02 | |
| 2019 1979-80 2014 2006 1998 1982-83 2013 2008 2000-01 2004 1991, 96-97 1987-88 1989 2005 1983 1988 2010-11, 14, 17, 19 1987 2010-13, 19 1983 2000-02 1985 | |
| 2019 1979-80 2019 2004 2006 1998 1982-83 2013 2008 2000-01 2004 1991,96-97 1987-88 1989 2005 1983 1988 2010-11,14, 17,19 1987 2010-13,19 1983 2000-02 1985 1991-93 1987 | |
| 2019 1979-80 2014 2004 1998 1982-83 2013 2008 2000-01 2004 1991,96-97 1987-88 1989 2005 1983 2010-11,14, 17,19 1988 2010-13,19 1983 2010-13,19 1983 2000-02 1985 1991-93 | |
| 2019 1979-80 2014 2006 1998 1982-83 2013 2008 2000-01 2004 1991,96-97 1987-88 1989 2005 1983 1988 2010-11,14, 17,19 1987 2010-13,19 1983 2000-02 1985 1991-93 1987 2009 | |
| 2019 1979-80 2014 2006 1998 1982-83 2013 2008 2000-01 2004 1991, 96-97 1987-88 1989 2005 1983 1988 2010-11, 14, 17, 19 1987 2010-13, 19 1983 2000-02 1985 1991-93 1987 2009 | |
| 2019 1979-80 2014 2006 1998 1982-83 2013 2008 2000-01 2004 1991,96-97 1987-88 1989 2005 1983 1988 2010-11,14, 17,19 1987 2010-13,19 1983 2000-02 1985 1991-93 1987 2009 | |

| Kottaras, George | |
|---|--|
| Kown, Andrew | |
| | |
| Kratz, Erik | |
| Krauth, Ben | |
| Krenchicki, Wayne | |
| Krieger, Tyler | |
| Kilegel, Tylei | |
| | |
| -L- | |
| Laffey, Aaron | |
| | |
| LaHair, Bryan | |
| Lail, Denny | |
| Lambert, Rob | |
| Landis, Kyle | |
| | |
| Langerhans, Ryan | |
| Langford, Rick | |
| Langwell, Matt | |
| Lankford, Frank | |
| Lannan, John | |
| | |
| Lantigua, Manuel | |
| LaPorta, Matt | |
| LaRoche, Andy | |
| | |
| LaRoche, Dave | |
| Lavarnway, Ryan | |
| Lavisky, Alex | |
| Lawson, Matt | |
| Lawton, Marcus | |
| Lawton, Marcus | |
| Layana, Tim | |
| Leach, Jalal | |
| Leathersich, Jack | |
| Ledee, Ricky | |
| | |
| Lee, Chen-Chang | |
| Lefebvre, Joe | |
| Leiter, Al | |
| | |
| Leiter, Mark | |
| Lennon, Patrick | |
| Leon, Donny | |
| Lewis, Jensen | |
| Lewis, Jim | |
| | |
| Lewis, Scott | |
| Lewis, Tim | |
| Leyritz, Jim | |
| Lilly, Ted | |
| | |
| Lindor, Francisco | |
| Lindsay, Shane | |
| Lindsey, Bill | |
| Lisio, Joe | |
| | |
| Little, Bryan | |
| Livesey, Jeff | |
| Livingston, Bobby | |
| | |
| | |
| Lo Duca, Paul | |
| Lo Duca, Paul Lobaton, Jose | |
| Lo Duca, Paul Lobaton, Jose Lofgren, Chuck | |
| Lo Duca, Paul Lobaton, Jose Lofgren, Chuck | |
| Lo Duca, Paul Lobaton, Jose Lofgren, Chuck Lois, Alberto | |
| Lo Duca, Paul Lobaton, Jose Lofgren, Chuck Lois, Alberto Lollar, Tim | |
| Lo Duca, Paul Lobaton, Jose Lofgren, Chuck Lois, Alberto Lollar, Tim Lombard, George | |
| Lo Duca, Paul Lobaton, Jose Lofgren, Chuck Lois, Alberto Lollar, Tim Lombard, George Lombardi, Phil | |
| Lo Duca, Paul Lobaton, Jose Lofgren, Chuck Lois, Alberto Lollar, Tim Lombard, George | |
| Lo Duca, Paul Lobaton, Jose Lofgren, Chuck Lois, Alberto Lollar, Tim Lombard, George Lombardi, Phil Lomon, Kevin | |
| Lo Duca, Paul Lobaton, Jose Lofgren, Chuck Lois, Alberto Lollar, Tim Lombard, George Lombardi, Phil Lomon, Kevin Long, R.D. | |
| Lo Duca, Paul Lobaton, Jose Lofgren, Chuck Lois, Alberto Lollar, Tim Lombard, George Lombardi, Phil Lomon, Kevin Long, R.D. Long, Terrence | |
| Lo Duca, Paul Lobaton, Jose Lofgren, Chuck Lois, Alberto Lollar, Tim Lombard, George Lombardi, Phil Lomon, Kevin Long, R.D. Long, Terrence | |
| Lo Duca, Paul Lobaton, Jose Lofgren, Chuck Lois, Alberto Lollar, Tim Lombard, George Lombardi, Phil Lomon, Kevin Long, R.D. Long, Terrence Looney, Brian | |
| Lo Duca, Paul Lobaton, Jose Lofgren, Chuck Lois, Alberto Lollar, Tim Lombard, George Lombardi, Phil Lomon, Kevin Long, R.D. Long, Terrence Looney, Brian Lopez, Gabe | |
| Lo Duca, Paul Lobaton, Jose Lofgren, Chuck Lois, Alberto Lollar, Tim Lombard, George Lombardi, Phil Lomon, Kevin Long, R.D. Long, Terrence Looney, Brian Lopez, Gabe Lopez, Jose | |
| Lo Duca, Paul Lobaton, Jose Lofgren, Chuck Loila, Alberto Lollar, Tim Lombard, George Lombardi, Phil Lomon, Kevin Long, R.D. Long, Terrence Looney, Brian Lopez, Gabe Lopez, Jose Lough, David | |
| Lo Duca, Paul Lobaton, Jose Lofgren, Chuck Lois, Alberto Lollar, Tim Lombard, George Lombardi, Phil Lomon, Kevin Long, R.D. Long, Terrence Looney, Brian Lopez, Gabe Lopez, Jose | |
| Lo Duca, Paul Lobaton, Jose Lofgren, Chuck Loila, Alberto Lollar, Tim Lombard, George Lombardi, Phil Lomon, Kevin Long, R.D. Long, Terrence Looney, Brian Lopez, Gabe Lopez, Jose Lough, David | |

| OSTER | | |
|-------------------|------------------------------------|--------------------|
| 2014 | Lovullo, Torey | 1991-92 |
| 2008 | Lowe, Mark | 2014 |
| 2017 | Lowell, Mike | 1997-98 |
| 2019 | Lucas, Jeremy | 2016-17 |
| 1988 | Luke, Matt | 1995-97 |
| 2019 | Luplow, Jordan Lusader, Scott | 2019 1991 |
| | Lyden, Mitch | 1986-87, 90 |
| 2009-10 | Lysgaard, Jim | 1979 |
| 2014 | , | |
| 2000-01 | -M- | |
| 1988 | Maas, Jason | 1990-91 |
| 2012-13 | Maas, Kevin | 1989-90, 93, 95 |
| 2007-08 | MacDonald, Bob | 1995 |
| 1988 2011-13 | Macha, Ken Mackowiak, Rob | 1977-78 |
| 1997-98 | Maduro, Calvin | 2009 2005 |
| 2007 | Maeda, Katsuhiro | 1998, 00 |
| 1978 | Maggi, Drew | 2018 |
| 2009-13 | Magrane, Jim | 2007 |
| 2012 | Maine, Scott | 2012 |
| 1982-83 | Mairena, Oswaldo | 2000 |
| 2019 | Mann, Jim | 2004 |
| 2015-16 | Manning, Charlie | 2004-06, 08 |
| 2013 | Manship, Jeff | 2015 |
| 1989 1987-88 | Marabell, Connor Marcum, Shaun | 2017-19 |
| 94-95, 02 | Marini, Marc | 2014-15 1996 |
| 2018 | Marmol, Carlos | 2015 |
| 1996-99 | Maronde, Nick | 2014-16 |
| 2011-15 | Marshall, Evan | 2018 |
| 1980 | Marson, Lou | 2009-10, 13 |
| 1987-88 | Marsonek, Sam | 2003-05 |
| 1989-90 | Marte, Andy | 2009 |
| 2001 2000-01 | Martel, Ed Martin, Josh | 1991-92 2016-18 |
| 2009-11 | Martindale, Ryan | 1996 |
| 1980-82 | Martinez, Anastacio | 2007 |
| 2009-10 | Martinez, Carlos | 2008 |
| 1981 | Martinez, Chito | 1994 |
| 1990-91 | Martinez, Gabby | 1998 |
| 2000-01 | Martinez, Henry | 2018-19 |
| 14-15, 19 2010 | Martinez, Joe Martinez, Michael | 2011, 13 |
| 1983-85 | Martinez, Richard | 2015-17 2010 |
| 2000 | Martis, Shairon | 2018 |
| 1986-87 | Masse, Billy | 1992-95 |
| 92-93, 95 | Masterson, Justin | 2014 |
| 2009 | Mata, Victor | 1984-86 |
| 2008 | Mathias, Mark | 2019 |
| 1998 | Maton, Phil | 2019 |
| 2009 1977-78 | Matos, Francisco Matos, Pascual | 1998 2001 |
| 1977-78 | Matsuzaka, Daisuke | 2001 |
| 2007, 09 | Mattingly, Don | 1982-83 |
| 1986-87 | May, Darrell | 2005 |
| 1997 | May, Rudy | 1982-83 |
| 1996-97 | Maybin, Cameron | 2019 |
| 2006 | McAllister, Zach | 2010-14, 16 |
| 1998 | McBride, Matt | 2010-11 |
| 2005 2012 | McCarthy, Greg McCullers, Lance | 1999 1990 |
| 2012 | McDade, Mike | 2013 |
| 2018 | McDonald, Darnell | 2007 |
| 2001-02 | McDonald, Donzell | 2000-01, 04 |
| | | |



Kiefer, Steve

King, Jeremy

Kipnis, Jason

Kittle, Ron

Kluber, Corey

Kneur, Frank

Knight, Tim

Knox, Jeff

Kolb, Dan

Knoblauh, Jay

Kobayashi, Masa

Kontos, George

Kotarski, Mike

Knight, Brandon

Kinnunen, Mike

King, Mike

McDonald, Jim McDonald, Keith McDowell, Oddibe McEnaney, Will McFarland T I McGaffigan, Andy McGlothen, Lynn McGuire Rvan McIntosh Tim McMillon, Billy McNamara, Jim McNealy, Derwin McNichol. Brian Meacham, Bobby Mecir. Jim Medina, Jose Medina, Yhoxian Mejia, Francisco Melendez, Jose Melian, Jackson Meloan, Jon Melvin, Bob Mendez, Deivi Mendoza, Ramiro Menechino, Frank Mercado, Oscar Merchan, Jesus Merritt, Ryan Merryweather, Julian Mersch, Neal Meulens, Hensley Meyer, Matt Michalak, Chris Milbrath, Jordan Militello, Sam Milledge, Lastings Miller, Adam Miller, Andrew Miller, Darrell Mills Alan Mills, Beau Milton, Eric Mimbs Mike Mirabella Paul Mitchell Evan Mitchell, Paul Mitchell, Ron Mmahat, Kevin Mock. Garrett Mohorcic. Dale Molina, Izzy Molleken, Dustin Moncrief, Carlos Monsalve, Alex Montefusco, John Monteleone, Rich Montz, Luke Moore, Adam Moore, Alvin Morales, Alex Moreno, Diego Morgan, Eli Morgan, Nyjer Morimando, Shawn

Morlan, John

1980 Moroff, Max 2006 Moronko, Jeff 1995 Morris, Hal 1978 Morris, Jeremy 2012 Mosquera, Julio 1981 Moss, Scott 1982 Motuzas, Jeff 2003 Mouton Lyle 1996 Munoz, Arnie 2002 Munoz, Bobby 1994 Munro, Pete 1986 Murata, Toru 2002 Murphy, Tommy 1983-84, 86-87 Murray, Dale 1996-97 Musset, Jose 2017 Mussina, Mike 2013, 16 Myles, Bryson 2018 Myrow, Brian 1996 2004 -N-2009 Nall, T.J. 1994-95 Napoli, Mike 2003,05 Naguin, Tyler 1995-97, 05-06 Narveson, Chris 2006 Naulty, Dan 2018-19 Navarro, Dioner 2009 Neal, Blaine 2015-18 Neal, Thomas 2017 Nelson, Doug 1979 Nelson, Gene 1988-90, 92-93 Nelson, Jamie 2009 Nelson, Kevin 2007 Nelson, Kyle 2018 Nelson, Roger 1992-94 Nettles, Jeff 2008 Nettles, Jim 2014 Newell, Tom 2017-18 Newsom, Randy 1989 Nichols, Pat 1990-91 Nichting, Chris 2011-12 Nicosia, Steve 1997 Nielsen, Scott 1998 Nielson Jerry 1979 Nieve Fernando 2019 Nieves Jose 1981 Nieves, Wil 1977-78 Nitkowski, C.J. 1989-92 Nixon, Otis 2008 Nokes, Matt 1989 Noles, Dickie 1999 Nomo, Hideo 2015 Norman, Nelson 2014-15 Norrito, Joe 2016 Northrup, Kevin 1984 Nunez, Abraham 1990-91, 96 2008 -0-2015-17 O'Berry, Mike 1984 O'Connor, Mike 2007 Office, Rowland 2017 Ogando, Alexi 2019 Ogea, Chad 2014 Ohka, Tomo 2016-18 Ojala, Kirt 1977 Ojeda, Bob

| L TIME ROSTER | |
|-----------------|----------------------|
| 2019 | Olivare |
| 1987-88 | Olivare |
| 1988-89 | Oliver, |
| 2000 | Olmed |
| 2000-01 | Olson, |
| 2019 | Olwine |
| 1996 | Orie, K |
| 1994 | Orlan, |
| 2007-08 | Orr, Pe |
| 1991-93 | Ortiz, J |
| 2005 | Otero, |
| 2012-16 | Ottavir |
| 2008 | Outma |
| 1984 | |
| 1994-95 | -P- |
| 2004 | Pacella |
| 2016 | Pacheo |
| 2004 | Packer |
| | Padilla |
| 2007 | Padilla |
| 2007 | Pagan, |
| 2018 | Pagliar |
| 2015-19 | Pagno |
| 2017 1999 | Palmer Dani N |
| 2004, 19 | Papi, N Parker, |
| 2004, 15 | Parker, |
| 2005 | Parrish |
| 1977 | Pasqua |
| 1981 | Pasqua |
| 1988 | Patters |
| 2006 | Patters |
| 2019 | Patters |
| 1978 | Pauline |
| 2001-02 | Pauline |
| 1977, 80 | Paulso |
| 1991 | Pavano |
| 2009 | Pavlas, |
| 2008 | Pena, I |
| 1999 | Pena, (|
| 1977-78 | Pena, I |
| 1984, 86, 88-89 | Pena, V |
| 1992 | People |
| 2013 | Perez, |
| 2003 | Perez, |
| 2005-06, 08 | Perez, |
| 2004 | Perez, |
| 1982-83 | Perez, |
| 1994 | Perezc |
| 1989 | Perrau |
| 2005 | Pestan |
| 1977 | Peters, |
| 2008 1996 | Petit, O Pettitte |
| | Pettitte |
| 2007 | Phelps |
| | Phelps |
| 1984-85 | Phillips |
| 2008 | Phillips |
| 1983 | Pino, Y |
| 2018 | Plante |
| 2018 | Plesac, |
| 2001 | Plutko |
| 1993-95 | Polinsk |
| 1004 | Dellau |

1994

1977-78 es, Ozzie es, Teuris 2003 Boh 1977 do, Ray 2008 Tyler 2016-19 1983 e, Ed (evin 2000 RC 2018-19 2008 ete lavier 2004 2019 Dan nia, Paul 2001 an. Josh 2014 a, John 1981-82 2002 co. Alex r, Matt 2012 , Jorge 2008 a, Juan 2004 Dave 1977-78 rulo, Mike 1984 zzi, Matt 2012 er. Lowell 1977 2017-19 Mike r, Christian 2003 r, Clay 1988-90 h, Dave 2004-06 a, Dan 1983, 85-87 ale, Nick 2016-18 son, Jeff 1995 son, Mike 1981-84 son. Scott 1982-86 o, Dorssys 2018 io, Felipe 2016 2019 on, Jake o, Carl 2006 1995-97.99 Dave Berto 1988 2006 Carlos Hipolito 1988-91 Wily Mo 2008 es Michael 2016-19 Beltran 2007 1978 Pasqual Rafael 2009, 12 Robert 2001-02 Roberto 2013-14, 16 chica. Tonv 1994-95 ult. Josh 2008 no, Vinnie 2010, 13-14 s, Chris 2001 Gregorio 2012 e, Andy 1994-95 2010-13 s, Cord s, Josh 2010 2006 s, Tommy s. Andv 2002-05 2011 s. Paul Yohan 2009-10 e, Dan 1982 , Zach 2019 , Adam 2016-19 ky, Bob 1979 Polley, Dale 1996-97



| | | GUPPENDIAL | | | |
|---------------------------------|-----------------|-----------------------------------|-----------------|---|----------------|
| Pope, Justin | 2006 | Rijo, Jose | 1984 | Salters, Daniel | 2018 |
| Popham, Marty | 2010-11 | Rios, Jesus | 1986 | San Pedro, Erick | 2007 |
| Popplewell, Tom | 1992-93 | Rivera, Juan | 2001-03 | Sanches, Brian | 2008 |
| Porter, Colin | 2005 | Rivera, Mariano | 1994-95 | Sanchez, Gordon | 1993 |
| Porter, Greg | 2008 | Rivera, Ruben | 1995-96 | Sanders, Deion | 1988-90 |
| Posada, Jorge | 1994-96 | Rivera, Saul | 2007, 10 | Sandlin, Nick | 2019 |
| Pose, Scott | 1997-98 | Robbins, Jake | 2000 | Sands, Jerry | 2015 |
| Post, Dave | 2003 | Roberge, J.P. | 2000 | Santana, Carlos | 2010 |
| Pounders, Brooks | 2019 | Roberts, Will | 2015-16 | Santangelo, F.P. | 2002 |
| Powell, Alonzo | 1999-00 | Robertson, Andre | 1980-82, 84-86 | Santos, Omir | 2013 2006 |
| Price, Bryan Price, Ray | 2012-15 1997 | Robertson, Daniel Robinson, Bo | 2017 2003 | Sardinha, Bronson Sax, Dave | 1989-92 |
| Pride, Curtis | 2003 | Robinson, Bruce | 1979-80 | Sax, Dave Scanlan, Bob | 2002 |
| Pries, Jeff | 1986 | Robinson, Don | 1977 | Scherman, Fred | 1977 |
| Prinz, Bret | 2003-04 | Robinson, Jared | 2019 | Schmidt, Eric | 1986, 88 |
| Proctor, Scott | 2003-05 | Robinson, Kerry | 2000 | Schmitt, Eric | 2003-05 |
| Pulido, Alfonso | 1985-87 | Rodriguez, Carlos | 1990-93 | Schmitz, Dan | 1979-82 |
| Pulsipher, Bill | 2002 | Rodriguez, Edwin | 1983 | Schroder, Chris | 2007-08 |
| Putnam, Zach | 2010-11 | Rodriguez, Eliseo | 1977 | Schulze, Don | 1989 |
| , | | Rodriguez, Henry | 2001 | Schwinden, Chris | 2012 |
| -Q- | | Rodriguez, Jefry | 2019 | Scott, Dick | 1982-83, 85-87 |
| Quirico, Rafael | 1992-95 | Rodriguez, John | 2003-04 | Scott, Kelly | 1984-85 |
| Quiroz, Guillermo | 2016 | Rodriguez, Josh | 2010-11 | Scott, Mickey | 1977-78 |
| | | Rodriguez, Nellie | 2017-18 | Scott, Rodney | 1982 |
| -R- | | Rodriguez, Nerio | 2004 | Scott, Tom | 2001 |
| Raabe, Brian | 1999 | Rodriguez, Ronny | 2015-17 | Scurry, Rod | 1977-78 |
| Raburn, Ryan | 2014 | Roehl, Scott | 2009 | Seabol, Scott | 2001-02 |
| Raines, Tim | 1996-97 | Rogers, Brian | 2002-03 | Seddon, Chris | 2012 |
| Ralph, Curtis | 1994 | Rogers, Ed | 2008 | Seefried, Tate | 1995 |
| Ramirez, Angel | 1998 | Rohlinger, Ryan | 2012-15 | Seguignol, Fernando | 2003 |
| Ramirez, J.C. | 2014 | Rojas, Tom | 2005 | Segura, Jose | 1994-95 |
| Ramirez, Jose | 2014-15 | Rolison, Nate | 2003 | Seiler, Keith | 1991-93 |
| Ramirez, Neil | 2018-19 | Rolls, Damian | 2005-06 1987 | Sellers, Jeff | 1991 2014 |
| Ramirez, Ramon Ramos, Bobby | 2003-05 1982 | Romanick, Ron Romano, Scott | 1987 | Sellers, Justin Semall, Paul | 1979 |
| Ramos, Domingo | 1982 | Romero, Antonio | 2015 | Sepanek, Rob | 1979 |
| Ramos, John | 1990-93 | Romero, J.C. | 2013 | Serum, Gary | 1950 |
| Ramsey, James | 2014-15 | Romero, Niuman | 2002 13 | Sever, Joe | 2017-18 |
| Rapada, Clay | 2013 | Ronan, Marc | 1997 | Shaffer, Richie | 2017-18 |
| Rasmussen, Dennis | 1983-85, 87 | Rondon, Hector | 2009-10 | Shelby, Anthony | 1998 |
| Rasmussen, Jim | 1984 | Rooney, Pat | 1984 | Shell, Steven | 2008 |
| Rasner, Darrell | 2006 | Rosales, Adam | 2018-19 | Shepard, David | 2002-03 |
| Ray, Chris | 2012 | Rosario, Dave | 1991-92 | Sheridan, Pat | 1991 |
| Ray, Ken | 2009 | Rose, Scott | 1997-98 | Sherlock, Glenn | 1987-88 |
| Recker, Anthony | 2016 | Rosenberg, Steve | 1987 | Sherrill, Dennis | 1979-80 |
| Redding, Tim | 2005, 07 | Roth, Michael | 2015 | Shields, Steve | 1988 |
| Reed, Brandon | 2001 | Rottino, Vinny | 2012 | Shirley, Bob | 1987 |
| Reed, Darren | 1987 | Rub, Jerry | 1989, 91 | Shopay, Tom | 1978 |
| Reese, Kevin | 2003-06 | Rueckel, Dan | 2007 | Shoppach, Kelly | 2013 |
| Reese, Pokey | 2008 | Rumer, Tim | 1992, 95-97 | Showalter, Buck | 1981, 83 |
| Reichenbach, J.D. | 2011 | Rundles, Rich | 2009 | Sierra, Ruben | 2005 |
| Renteria, Dave | 1994 | Russell, Tony | 1985-87 | Silva, Mark | 1984-86 |
| Restovich, Michael | 2007 | Russo, Paul | 1997 | Silvestri, Dave | 1992-94 |
| Resz, Greg | 1998 | Ryan, Ken | 2000 | Simon, Randall | 2000 |
| Reuschel, Rick | 1983 | Ryder, Brian | 1981 | Simontacchi, Jason | 2007 |
| Reyes, Al Boyos, Argonic | 2003 2010-11 | Rzepczynski, Marc | 2018 | Singleton, Chris Sipp, Tony | 1998 |
| Reyes, Argenis Reyes, Carlos | 1997, 04 | -S- | | Sipp, iony Siri, Dalbert | 2009 2019 |
| Rhea, Marc | 1997, 04 | -3- Saarloos, Kirk | 2009 | Sizemore, Grady | 2019 |
| Ricci, Frank | 1978 | Sadowski, Jim | 1977 | Skeels, Andy | 1991 |
| Rice, Jason | 2011 | Saferight, Harry | 1977-78 | Skiens, Andy Skinner, Joel | 1991 |
| Richard, Bee Bee | 1978 | Sakata, Lenn | 1977-78 | Slagle, Roger | 1979-80 |
| Ricken, Ray | 1996-98 | Salas, Juan | 2009 | Slowey, Kevin | 2012 |
| Ridenour, Dana | 1988 | Salas, Mark | 1987 | Small, Aaron | 2005-06 |
| Righetti, Dave | 1979-82 | Salazar, Danny | 2013-15, 17, 19 | Smith, Bobby | 2003 |
| J, | 02 | , , | ,, | , | 2000 |



1998-

2010, 13-

2010.

Smith, Carlton Smith, Daryl Smith, Garry Smith, Joe Smith, Jordan Smith, Josh Smith, Josh Smith, Keith Smith, Kyle Smith. Matt Smith, Mike Smith, Willie Snider, Van Snow, J.T. Soio, Luis Solomon, Eddie Soper, Mike Soriano, Alfonso Sosa, Miguel Soto, Giovanni Sowers, Jeremy Sparks, Don Spearman, Jemel Spears, Nate Speck, Cliff Speer, David Speigner, Levale Spence, Cam Spencer, Shane Spilborghs, Ryan Springer, Russ Staiger, Roy Stamets. Eric Stammen, Craig Standart, Rich Stanford, Don Stanford, Jason Stanford, Larry Stankiewicz, Andy Stegman, Dave Stenholm, Rick Stephens, Jordan Stoops, Jim Stotts, J.T. Stowell, Bryce Stratton, Rob Strawberry, Darryl Sturdevant, Tyler Suarez, Benny Sulser, Cole Suomi, John Sutherland, John Sutton, Drew Swarzak, Anthony Swindle, R.J. Swisher, Nick Sykes, Bob -T-Tabler, Pat Talbot, Mitch Tankersley, Dennis

Tarasco, Tony

Tate, Randy

2010-11 1995 1979-82 2009-10 2016-17 2005 2019 1985-86 2010-11 2005-06 1990 1990 1990-91 1992 1998 1983 1986 1999-00 1986 2013, 15 2009-10 1990-91, 93-95 2008 2013 1987-88 2016-17, 19 2007-08 1999 1996-99, 01,04 2012 1992 1979-80 2016-19 2007-08, 16 1977-78 1991-93 2008 1991-92 1988, 90-91, 93, 99-00 -U-1981-82,86 1979-81 2019 2001 2006 2010 -\/-2006 1995-97, 99 2011-12, 14-15 2013-14 2016-18 2007 1995 2010 2015 2006,09 2015 1982 1981 2011. 18-19 2008 1999 1978

Tatis, Ramon Taylor, Ben Taylor, Steve Taylor, Wade Tejeda, Enosil Tejeda, Robinson Tejera, Michael Terlecky, Greg Tessmer, Jay Tewksbury, Bob Thames, Marcus Thissen, Greg Thomas, Tom Thompson, Kevin Thompson, Mary Thompson, Rich Thompson, Ryan Thompson, Trayce Thoutsis, Paul Thurman, Mike Thurston, Joe Tirado, Aris Todd, Jess Tolentino, Patric Tolleson, Wayne Tom, Ka'ai Tomlin, Josh Toole, Justin Toregas, Wyatt Torrealba, Steve Torres, Hector Torres, Jamie Torres, Ricky Traber, Billy Troilo, Jason Tully, Tanner Turner, Chris Turner, Shane Underwood, Tom Urick, John Urshela, Giovanny Urso, Sal Valbuena, Luis Valdes, Marc Valdez, Edward Valdez, Ordomar Valdez, Wilson Valencia, Victor Valera, Francisco Valera, Julio Valladares, Randy Van Buren, Jermaine Van Mil, Loek Vasquez, Rafael Velarde, Randy Velazquez, Andrew Vento, Michael Veras, Jose Viera, John von Schamann, Duke Voyles, Brad

| OSTER | | |
|---------------------|-------------------------------------|--------------------|
| 2000 | | |
| 2018 | -W- | |
| 1979, 81 | Wagner, Ryan | 2008 |
| 1990-93 | Wakamatsu, Luke | 2019 |
| 2014-15 | Walewander, Jim | 1990-91 |
| 2012 | Walker, Bob | 1978 |
| 2009 | Wallace, Chris | 2013-14 |
| 1977 | Wallace, David | 2008 |
| 98-00, 02 | Wallace, Kent | 1995-96 |
| 1985-87 2002-03 | Walling, David Walters, Zach | 2001-02 2014-15 |
| 2002-03 | Wang, Chien-Ming | 2014-15 |
| 1977 | Ward, Turner | 1988 |
| 2005-06 | Warden, Jim Ed | 2008 |
| 1979-80 | Wasinger, Mark | 1989-90 |
| 1987 | Waszgis, B.J. | 1999 |
| 2000 | Watson, Allen | 1999-2000 |
| 2019 | Watson, Brandon | 2007 |
| 1995 | Weathers, David | 1996-97 |
| 2002-04 | Webb, Donnie | 2009-11 |
| 2005 | Webb, Ryan | 2015 |
| 1986 | Weglarz, Nick | 2010 |
| 2009-11 2012 | Wehrmeister, Dave Welsh, Chris | 1979-83 1979-80 |
| 1988 | Wengert, Don | 1999 |
| 2019 | Werly, Jamie | 1982-83 |
| 13-15, 18 | Werth, Dennis | 1979-81, 83 |
| 10, 12-15 | Westbrook, Jake | 2000 |
| 2009-10 | Wever, Stefan | 1983 |
| 2004 | Wheeler, Dan | 2012 |
| 1978 | White, Alex | 2011 |
| 1996-98 | White, Steven | 2006 |
| 1990 | Whitehouse, Matt | 2016-19 |
| 2007 | Whitehurst, Wally | 1996 |
| 1997-98 2017, 19 | Whitson, Ed Wickman, Bob | 1977-78 1992 |
| 2017, 15 | Widger, Chris | 2002 |
| 1987 | Wilcox, Luke | 2000-01 |
| | Wilk, Adam | 2018 |
| | Williams, Al | 1985 |
| 1985 | Williams, Bernie | 1989, 91-92 |
| 2005 | Williams, Brian | 2001 |
| 2014-18 | Williams, Dallas | 1985 |
| 1997 | Williams, Gerald | 1991-93 |
| | Williams, Jerome | 2007 |
| 2000 11 | Williams, Matt | 1999-00 |
| 2009-11 2005 | Williams, Shad Williams, Todd | 1998 2001 |
| 2005 | Wilson, Craig | 2001 |
| 2016 | Wilson, Josh | 2003 |
| 2009 | Wilson, Kris | 2005-06 |
| 2000 | Wilson, Tom | 1995-97, 00 |
| 2013 | Wilson, Trevor | 1999 |
| 1998 | Wiltbank, Ben | 1978 |
| 2019 | Wine, Robbie | 1988 |
| 2007 | Winters, Matt | 1983-86 |
| 2012 | Witt, Mike | 1991, 93 |
| 1977 | Wittgren, Nick | 2019 |
| 1987-89 2019 | Wojciechowski, Asher Wood, Blake | 2019 |
| 2019 | Wood, Blake Wood, Hunter | 2013-14 2019 |
| 2005-05 | Woodard, Mike | 1989 |
| 1993 | Woodson, Tracy | 1996 |
| 2014 | Wordekemper, Eric | 2006 |
| 2005 | Wrenn, Luther | 1977 |
| | | |



| Wright, Steven | 2009-11 |
|------------------|---------|
| -Y- | |
| Yarnall, Ed | 1999-00 |
| Yepez, Marco | 2007 |
| Young, Curt | 1992 |
| | |
| -Z- | |
| Zagurski, Mike | 2014 |
| Zancanaro, Dave | 1999 |
| Zarate, Robert | 2018 |
| Zeihen, Bob | 1990 |
| Zimmer, Bradley | 2016-19 |
| Zimmerman, Ryan | 2008 |
| Zinicola, Zechry | 2008 |
| Zuber, Jon | 2000 |
| Zuvella, Paul | 1986-87 |







| YEAR BY YEAR BATTING LEADERS | | | | | | | | | |
|------------------------------|--|--|--|---|--|--|---|---|--|
| Average | | HR | | RBI | | Steals | | Runs | |
| D. Johnson | .306 | B. Bradley | 33 | B. Barnes | 77 | 2 players tied | 14 | E. Haase | 67 |
| Y. Diaz | .293 | E. Haase | 20 | B. Barnes | 81 | B. Barnes | 19 | B. Barnes | 75 |
| Y. Diaz | .350 | R. Shaffer | 30 | R. Shaffer | 89 | R. Rodriguez | 15 | R. Shaffer | 69 |
| Y. Diaz | .325 | J. Aguilar | 30 | J. Aguilar | 92 | E. Gonzalez | 12 | 2 players tied | 62 |
| T. Holt | .302 | J. Aguilar | 19 | J. Aguilar | <i>93</i> | T. Holt | 25 | T. Holt | 63 |
| J. Aguilar | .304 | J. Aguilar | 19 | J. Aguilar | 77 | T. Holt | 20 | J. Aguilar | 69 |
| M. Carson | .252 | J. Hermida | 17 | J. Hermida | 66 | E. Carrera | 43 | T. Fedroff | 65 |
| E. Carrera | .294 | R. Canzler | 22 | R. Canzler | 79 | E. Carrera | 26 | C. Phelps | 82 |
| L. Valbuena | .302 | J. Head | 24 | L. Valbuena | 75 | E. Carrera | 35 | J. Head | 67 |
| J. Constanza | .319 | J. Goedert | 20 | J. Brown | 67 | J. Constanza | 34 | J. Constanza | 69 |
| J. Brown | .336 | A. Marte | 18 | J. Brown | 67 | M. Brantley | 46 | M. Brantley | 80 |
| L. Broadway | .266 | Y. de Caster | 10 | L. Broadway | 55 | 2 players tied | 19 | L. Broadway | 56 |
| B. Watson | .313 | M. Restovich | 20 | A. Nunez | 68 | B. Castro | 34 | B. Castro | 63 |
| A. Cannizaro | .276 | M. Jones | 21 | M. Jones | 78 | D. Garcia | 21 | 2 players tied | 69 |
| M. Vento | .291 | M. Jones | 27 | M. Vento | 84 | K. Thompson | 18 | K. Reese | 92 |
| A. Phillips | .318 | A. Phillips | 26 | A. Phillips | 85 | 3 players tied | 10 | A. Phillips | 83 |
| F. Seguignol | .341 | F. Seguignol | 28 | F. Seguignol | 87 | D. Henson | 8 | F. Seguignol | 78 |
| B. McMillon | .301 | D. Henson | 18 | S. Seabol | 68 | 2 players tied | 7 | 2 players tied | 72 |
| K. Bridges | .297 | N. Johnson | 18 | E. Almonte | 55 | D. McDonald | 20 | N. Johnson | 68 |
| K. Robinson | .318 | 2 players tied | 23 | R. Thompson | 75 | K. Robinson | 37 | A. Soriano | 90 |
| D. Jimenez | .327 | A. Powell | 24 | K. Bierek | 95 | D. Jimenez | 26 | 2 players tied | 97 |
| M. Lowell | .304 | 2 players tied | 26 | M. Lowell | 99 | S. Pose | 47 | M. Lowell | 79 |
| M. Howard | .312 | S. Spencer | 30 | I. Cruz | 95 | A. Fox | 28 | M. Howard | 90 |
| T. Woodson | .288 | I. Cruz | 28 | I. Cruz | 96 | T. Barker | 24 | I. Cruz | 84 |
| D. Jeter | .317 | R. Rivera | 15 | D. Sparks | 90 | A. Fox | 22 | D. Jeter | 96 |
| R. Davis | .276 | 2 players tied | 25 | D. Silvestri | 83 | M. Humphreys | 5 28 | M. Humphreys | 83 |
| B. Masse | .316 | R. Davis | 26 | B. Masse | 91 | G. Williams | 29 | B. Masse | 81 |
| J. Snow | .313 | H. Meulens | 26 | H. Meulens | 100 | M. Humphrey | s 37 | H. Meulens | 96 |
| J. Ramos | .308 | J. Leyritz | 11 | T. Lovullo | 75 | | | | |
| O. Azocar | .291 | H. Meulens | 26 | H. Meulens | 96 | J. Walewander | · 49 | H. Meulens | 81 |
| H. Morris | .326 | 2 players tied | 17 | H. Morris | 66 | S. Jefferson | 18 | H. Morris | 70 |
| H. Morris | .296 | 2 players tied | 8 | T. Ward | 50 | T. Ward | 28 | T. Ward | 55 |
| P. Dalena | .282 | J. Buhner | 31 | J. Buhner | 85 | R. Kelly | 51 | J. Buhner | 83 |
| O. Destrade | .276 | O. Destrade | 19 | P. Dalena | 72 | D. McNealy | 24 | L. Hernandez | 62 |
| J. Bonilla | .330 | 2 players tied | 18 | D. Pasqua | 69 | R. Hudler | 29 | K. Heath | 83 |
| S. Bradley | .335 | D. Briggs | 15 | S. Bradley | 84 | K. Heath | 12 | S. Bradley | 84 |
| M. Winters | .292 | B. Dayett | 35 | B. Dayett | 108 | O. Nixon | 94 | O. Nixon | 129 |
| T. Ashford | .331 | S. Balboni | 32 | T. Ashford | | O. Nixon | | | 98 |
| T. Ashford | .300 | S. Balboni | 33 | S. Balboni | 98 | W. Harer | 11 | T. Ashford | 81 |
| M. Brant | .289 | M. Brant | 23 | M. Brant | 92 | R. Holt | 10 | M. Brant | 69 |
| D. Werth | .299 | D. Werth | 17 | D. Werth | 74 | B. Brown | 25 | R. Holt | 72 |
| M. Easler | .330 | 2 players tied | 18 | M. Easler | 84 | K. Allen | 25 | M. Easler | 84 |
| M. Easler | .302 | 2 players tied | 18 | | 85 | M. Edwards | 62 | J. Nettles | 89 |
| | Y. Diaz Y. Diaz Y. Diaz T. Holt J. Aguilar M. Carson E. Carrera L. Valbuena J. Constanza J. Constanza J. Brown L. Broadway B. Watson A. Cannizaro M. Vento A. Phillips F. Seguignol B. McMillon K. Bridges K. Robinson D. Jimenez M. Lowell M. Howard T. Woodson D. Jimenez M. Lowell M. Howard T. Woodson D. Jeter R. Davis B. Masse J. Snow J. Ramos O. Azocar H. Morris P. Dalena O. Destrade J. Bonilla S. Bradley M. Winters T. Ashford T. Ashford M. Brant | D. Johnson .306 Y. Diaz .325 Y. Diaz .325 Y. Diaz .325 T. Holt .302 J. Aguilar .304 M. Carson .252 E. Carrera .294 L. Valbuena .302 J. Constanza .319 J. Brown .336 L. Broadway .266 B. Watson .313 A. Cannizaro .276 M. Vento .291 A. Phillips .318 F. Seguignol .341 B. McMillon .301 K. Brobinson .318 D. Jimenez .327 M. Lowell .304 M. Howard .312 T. Woodson .288 D. Jeter .317 R. Davis .276 B. Masse .316 J. Snow .313 J. Ramos .308 O. Azocar .291 H. Morris .2926 H. Morris .2926 J. Bonilla | AverageHRD. Johnson.306 <i>B. Bradley</i> Y. Diaz.293E. HaaseY. Diaz.350R. ShafferY. Diaz.325 <i>J. Aguilar</i> T. Holt.302J. AguilarJ. Aguilar.304J. AguilarM. Carson.252J. HermidaE. Carrera.294R. CanzlerL. Valbuena.302J. HeadJ. Constanza.319J. GoedertJ. Brown.336A. MarteL. Broadway.266Y. de CasterB. Watson.313M. RestovichA. Cannizaro.276M. JonesM. Vento.291M. JonesA. Phillips.318A. PhillipsF. Seguignol.341F. SeguignolB. McMillon.301D. HensonK. Bridges.297N. JohnsonK. Robinson.3182 players tiedD. Jimenez.327A. PowellM. Lowell.3042 players tiedM. Howard.312S. SpencerT. Woodson.288I. CruzD. Jeter.317R. RiveraR. Davis.2762 players tiedB. Masse.316R. DavisJ. Snow.313H. MeulensJ. Snow.314H. MeulensJ. Snow.3262 players tiedH. Morris.3262 players tiedH. Morris.3262 players tiedJ. Bonilla.3302 players tiedJ. Bonilla. | AverageHRD. Johnson.306B. Bradley.33Y. Diaz.293E. Haase20Y. Diaz.350R. Shaffer.30Y. Diaz.325J. Aguilar.30T. Holt.302J. Aguilar.19J. Aguilar.304J. Aguilar.19M. Carson.252J. Hermida.17E. Carrera.294R. Canzler.22L. Valbuena.302J. Head.24J. Constanza.319J. Goedert.20J. Brown.336A. Marte.18L. Broadway.266Y. de Caster.10B. Watson.313M. Restovich.20A. Canzizaro.276M. Jones.27A. Phillips.318A. Phillips.26F. Seguignol.341F. Seguignol.28B. McMillon.301D. Henson.18K. Bridges.297N. Johnson.18K. Bridges.297N. Johnson.28D. Jimenez.327A. Powell.24M. Lowell.3042 players tied.26M. Howard.312S. Spencer.30T. Woodson.288I. Cruz.28D. Jeter.317R. Rivera.15R. Davis.2762 players tied.26J. Snow.313H. Meulens.26J. Snow.313H. Meulens.26J. Snow.313H. Meulens.26 | AverageHRRBID. Johnson.306 <i>B. Bradley</i> 33B. BarnesY. Diaz.293E. Haase20B. BarnesY. Diaz.350R. Shaffer30R. ShafferY. Diaz.325J. Aguilar19J. AguilarT. Holt.302J. Aguilar19J. AguilarM. Carson.252J. Hermida17J. HermidaE. Carrera.294R. Canzler22R. CanzlerL. Valbuena.302J. Head24L. ValbuenaJ. Constanza.319J. Goedert20J. BrownJ. Brown.336A. Marte18J. BrownL. Broadway.266Y. de Caster10L. BroadwayB. Watson.313M. Restovich20A. NunezA. Cannizaro.276M. Jones27M. VentoA. Phillips.318A. Phillips26A. PhillipsF. Seguignol.341F. Seguignol28F. SeguignolB. McMillon.301D. Henson18S. SeabolK. Robinson.3182 players tied23R. ThompsonD. Jimenez.327A. Powell.24K. BierekM. Lowell.3042 players tied28I. CruzT. Woodson.2881. Cruz18I. CruzD. Jeter.317R. Rivera15D. SparksR. Davis.262 players tied26M. LowellM. Howard.3 | Average HR RBI D. Johnson .306 <i>B. Bradley 33</i> B. Barnes .71 Y. Diaz .293 E. Haase 20 B. Barnes .81 Y. Diaz .325 <i>J. Aguilar</i> 30 <i>J. Aguilar</i> .92 Y. Diaz .325 <i>J. Aguilar</i> 19 <i>J. Aguilar</i> .93 J. Aguilar .304 J. Aguilar 19 J. Aguilar .71 M. Carson .252 J. Hermida .72 R. Canzler .22 R. Canzler .79 L. Valbuena .302 J. Head .24 L. Valbuena .75 J. Constanza .319 J. Goedert .00 J. Brown .66 J. Brown .336 A. Marte .18 J. Broadway .58 A. Cannizaro .276 M. Jones .21 M. Jones .78 M. Vento .291 M. Jones .21 M. Jones .58 F. Seguignol .341 F. Seguignol | AverageHRRB1StealsD. Johnson.306B. Bradley33B. Barnes772 players tiedY. Diaz.293E. Haase20B. Barnes81B. BarnesY. Diaz.325J. Aguilar30J. Aguilar92E. GonzalezT. Holt.302J. Aguilar19J. Aguilar93T. HoltJ. Aguilar.304J. Aguilar19J. Aguilar77T. HoltM. Carson.252J. Hermida17J. Hermida66E. CarreraL. Valbuena.302J. Head24L. Valbuena75E. CarreraJ. Constanza.319J. Goedert20J. Brown67J. ConstanzaJ. Brown.336A. Marte18J. Brown67M. BrantleyL. Broadway.266Y. de Caster10L. Broadway552 players tiedB. Watson.313M. Restovich20A. Nunez68B. CastroA. Cannizaro.276M. Jones27M. Vento84K. ThompsonA. Cannizaro.276M. Jones27M. Vento84K. ThompsonB. McMillon.301D. Henson18S. Seabol682 players tiedF. Seguignol.34F. Seguignol28F. Seguignol87D. HensonB. McMillon.301D. Henson18E. Almonte55D. McDonaldK. Robinson.3182 players tied <td< td=""><td>Average HR RB1 Steals D. Johnson .306 B. Bradley 33 B. Barnes 77 2 players tied 14 Y. Diaz .350 R. Shaffer 30 R. Shaffer 89 R. Rodriguez 15 Y. Diaz .350 R. Shaffer 30 J. Aguilar 92 E. Gonzalez 12 T. Holt .302 J. Aguilar 19 J. Aguilar 77 T. Holt 20 M. Carson .252 J. Hermida 17 J. Hermida 66 E. Carrera 33 L. Valbuena .302 J. Head 24 L. Valbuena 75 E. Carrera 34 J. Brown .336 A. Marte 18 J. Brown 67 M. Brantley 46 L. Valbuena .311 M. Restovich 20 A. Nunez 68 B. Castro 34 A. Cannizaro .276 M. Jones 27 M. Vento 84 K. Thompson 8 B. McMillon<</td><td>AverageHRRBIStealsRunsD. Johnson.306B. Bradley33B. Barnes772 players tied14E. HaaseY. Diaz.293E. Haase20B. Barnes81B. Barnes19B. BarnesY. Diaz.325J. Aguilar30J. Aguilar92E. Gonzalez122 players tiedY. Diaz.325J. Aguilar19J. Aguilar77T. Holt20J. AguilarJ. Aguilar.304J. Aguilar19J. Aguilar77T. Holt20J. AguilarM. Carson.252J. Hermida17J. Hermida66E. Carrera35J. FedroffE. Carrera.294R. Canzler22R. Canzler79E. Carrera36J. HeadJ. Valbuena.302J. Head24L. Valbuena75E. Carrera34J. ConstanzaJ. Brown.336A. Marte18J. Brown67J. Constanza34J. ConstanzaJ. Brown.336A. Marte18J. Brown67J. Constanza34J. ConstanzaJ. Brown.336A. Marte18J. Brown67J. Constanza46M. BrantleyL. Broadway.266Y. de Caster10A. Nunez68B. Castro34B. CastroA. Cannizaro.276M. Jones27M. Vento84K. Thompson18K. ReeseA. Philips.318</td></td<> | Average HR RB1 Steals D. Johnson .306 B. Bradley 33 B. Barnes 77 2 players tied 14 Y. Diaz .350 R. Shaffer 30 R. Shaffer 89 R. Rodriguez 15 Y. Diaz .350 R. Shaffer 30 J. Aguilar 92 E. Gonzalez 12 T. Holt .302 J. Aguilar 19 J. Aguilar 77 T. Holt 20 M. Carson .252 J. Hermida 17 J. Hermida 66 E. Carrera 33 L. Valbuena .302 J. Head 24 L. Valbuena 75 E. Carrera 34 J. Brown .336 A. Marte 18 J. Brown 67 M. Brantley 46 L. Valbuena .311 M. Restovich 20 A. Nunez 68 B. Castro 34 A. Cannizaro .276 M. Jones 27 M. Vento 84 K. Thompson 8 B. McMillon< | AverageHRRBIStealsRunsD. Johnson.306B. Bradley33B. Barnes772 players tied14E. HaaseY. Diaz.293E. Haase20B. Barnes81B. Barnes19B. BarnesY. Diaz.325J. Aguilar30J. Aguilar92E. Gonzalez122 players tiedY. Diaz.325J. Aguilar19J. Aguilar77T. Holt20J. AguilarJ. Aguilar.304J. Aguilar19J. Aguilar77T. Holt20J. AguilarM. Carson.252J. Hermida17J. Hermida66E. Carrera35J. FedroffE. Carrera.294R. Canzler22R. Canzler79E. Carrera36J. HeadJ. Valbuena.302J. Head24L. Valbuena75E. Carrera34J. ConstanzaJ. Brown.336A. Marte18J. Brown67J. Constanza34J. ConstanzaJ. Brown.336A. Marte18J. Brown67J. Constanza34J. ConstanzaJ. Brown.336A. Marte18J. Brown67J. Constanza46M. BrantleyL. Broadway.266Y. de Caster10A. Nunez68B. Castro34B. CastroA. Cannizaro.276M. Jones27M. Vento84K. Thompson18K. ReeseA. Philips.318 |

League Leader



| | YEAR BY YEAR PITCHING LEADERS | | | | | | | | | |
|----|-------------------------------|----|----------------|----|----------------|------|---------------|-----|---------------|--------|
| YR | Wins | | Saves | | ERA | | Strikeouts | | IP | |
| 19 | M. Peoples | 10 | J. Smith | 6 | M. Peoples | 3.98 | S. Chiang | 128 | M. Peoples | 144.2 |
| 18 | 2 players tied | 7 | B. Taylor | 11 | A. Wilk | 3.66 | A. Wilk | 107 | A. Wilk | 164.2 |
| 17 | 2 players tied | 10 | S. Armstrong | 10 | R. Merritt | 3.03 | S. Morimando | 128 | S. Morimando | 159.1 |
| 16 | 2 players tied | 11 | S. Armstrong | 9 | R. Merritt | 3.70 | M. Clevinger | 97 | R. Merritt | 143.1 |
| 15 | T. Murata | 15 | S. Armstrong | 16 | T. Murata | 2.90 | T. Murata | 101 | T. Murata | 164.1 |
| 14 | T. Cloyd | 10 | M. Lowe | 17 | T. Cloyd | 3.89 | T. Cloyd | 118 | T. Cloyd | 166.2 |
| 13 | T. House | 7 | P. Guilmet | 20 | T. Bauer | 4.15 | T. House | 110 | T. House | 141.2 |
| 12 | 2 players tied | 11 | C. Ray | 11 | C. Seddon | 3.44 | C. Kluber | 128 | D. Huff | 134.0 |
| 11 | Z. McAllister | 12 | J. Judy | 23 | J. Gomez | 2.55 | C. Kluber | 143 | Z. McAllister | 154.2 |
| 10 | 2 players tied | 10 | V. Pestano | 14 | C. Carrasco | 3.65 | C. Carrasco | 133 | C. Carrasco | 150.1 |
| 09 | C. Lofgren | 6 | G. Aquino | 16 | Z. Jackson | 6.05 | K. Ray | 68 | Z. Jackson | 99.2 |
| 08 | C. Balester | 9 | B. Sanches | 13 | T. Clippard | 4.66 | T. Clippard | 125 | T. Clippard | 143.0 |
| 07 | T. Redding | 9 | C. Booker | 30 | C. Mihalak | 3.00 | C. Booker | 83 | C. Michalak | 100.0 |
| 06 | 2 players tied | 9 | J. Veras | 21 | K. Wilson | 3.40 | C. Bean | 116 | K. Wilson | 132.1 |
| 05 | P. Munro | 10 | S. Proctor | 14 | P. Munro | 4.56 | A. Graman | 96 | P. Munro | 116.1 |
| 04 | 2 players tied | 11 | S. Marsonek | 17 | B. Halsey | 2.63 | A. Graman | 129 | B. Halsey | 144.0 |
| 03 | J. De Paula | 10 | S. Marsonek | 18 | J. De Paula | 4.35 | J. De Paula | 125 | J. De Paula | 167.2 |
| 02 | M. Thurman | 7 | B. Knight | 12 | A. Graman | 4.65 | A. Hernandez | 109 | A. Graman | 124.0 |
| 01 | B. Knight | 12 | C. Almanzar | 18 | B. Jodie | 3.01 | B. Knight | 173 | B. Knight | 162.1 |
| 00 | B. Knight | 10 | J. Tessmer | 34 | T. Lilly | 4.19 | B. Knight | 138 | B. Knight | 184.2 |
| 99 | E. Yarnall | 13 | J. Tessmer | 28 | E. Yarnall | 3.47 | J. Juden | 151 | J. Juden | 176.1 |
| 98 | J. Alberro | 8 | T. Erdos | 16 | J. Alberro | 4.52 | M. Jerzembeck | 107 | M. Jerzembeck | (140.1 |
| 97 | W. Banks | 14 | D. Pavlas | 12 | M. Jerzembeck | 3.59 | W. Banks | 130 | W. Banks | 154.0 |
| 96 | B. Boehringer | 11 | D. Pavlas | 26 | B. Boehringer | 4.00 | B. Boehringer | 132 | B. Boehringer | 153.0 |
| 95 | T. Rumer | 10 | D. Pavlas | 18 | K. Ojala | 3.95 | T. Rumer | 110 | K. Ojala | 145.2 |
| 94 | R. Clayton | 12 | J. Ausanio | 13 | D. Eiland | 3.58 | D. Eiland | 84 | K. Ojala | 148.0 |
| 93 | M. Hutton | 10 | B. Munoz | 10 | M. Hutton | 3.18 | M. Hutton | 112 | M. Hutton | 133.0 |
| 92 | 2 players tied | 12 | M. Draper | 37 | S. Militello | 2.29 | S. Militello | 152 | B. Wickman | 157.0 |
| 91 | R. Clayton | 11 | R. Monteleone | 17 | R. Clayton | 3.84 | R. Clayton | 100 | R. Clayton | 150.0 |
| 90 | D. Eiland | 16 | R. Monteleone | 9 | D. Eiland | 2.87 | S. Adkins | 138 | S. Adkins | 177.0 |
| 89 | 2 players tied | 9 | D. Noles | 19 | J. Jones | 3.77 | J. Jones | 94 | J. Jones | 124.0 |
| 88 | S. Nielsen | 13 | M. Kinnunen | 13 | S. Nielsen | 2.40 | H. Pena | 109 | S. Nielsen | 172.1 |
| 87 | 2 players tied | 12 | A. Holland | 11 | B. Arnsberg | 2.88 | C. Speck | 85 | B. Fulton | 144.2 |
| 86 | S. Nielsen | 11 | 3 players tied | 6 | S. Nielsen | 3.47 | M. Armstrong | 103 | B. Arnsberg | 177.1 |
| 85 | A. Pulido | 11 | D. Cooper | 10 | A. Pulido | 3.39 | J. Deshaies | 106 | A. Pulido | 146.0 |
| 84 | K. Faulk | 11 | M. Silva | 14 | J. Deshaies | 2.39 | J. Deshaies | 117 | J. Deshaies | 135.2 |
| 83 | D. Rasmussen | 13 | C. Kaufman | 25 | D. Rasmussen | 4.57 | D. Rasmussen | 187 | D. Rasmussen | 181.0 |
| 82 | J. Lewis | 12 | C. Kaufman | 10 | J. Lewis | 2.60 | J. Lewis | 107 | J. Lewis | 166.0 |
| 81 | 2 players tied | 11 | J. Lewis | 13 | D. Wehrmeister | 3.11 | J. Pacella | 135 | B. Ryder | 157.0 |
| 80 | B. Kammeyer | 15 | D. Wehrmeister | 8 | K. Clay | 1.96 | D. Righetti | 139 | B. Kammeyer | 176.0 |
| 79 | B. Kammeyer | 16 | R. Anderson | 21 | P. Mirabella | 3.88 | P. Mirabella | 98 | B. Kammeyer | 172.0 |
| 78 | O. Jones | 12 | R. Nelson | 10 | O. Jones | 4.57 | O. Jones | 169 | O. Jones | 181.0 |
| 77 | T. Jones | 15 | M. Scott | 12 | E. Whitson | 3.34 | E. Whitson | 120 | T. Jones | 190.0 |
| | | | | | | | | | Longua | andau |

League Leader



AST TIME IT HAPPENED

| | LAST TIME IT HAPPENEI |
|---|---|
| 5 hits in one game 6 hits in one game | Greg Allen Matt Howard |
| 3 doubles in one game | Bobby Bradley |
| 2 triples in one game | Eric Haase |
| 3 steals in one game 4 steals in one game | Jose Ramirez Oscar Mercado |
| Lead Off HR 2 HR in one game HR from both sides of the pla 2 HR in one inning 3 HR in one game Inside the Park HR Grand Slam Pinch-hit HR Walk-off HR | Jake Bauers Ka'ai Tom Abraham Nunez Steve Balboni Eric Stamets Adam Rosales Trayce Thompson Eric Haase Eric Haase |
| Hit for Cycle | Zach Walters |
| 5RBI in one game 6RBI in one game 7RBI in one game 8RBI in one game 9RBI in one game 10RBI in one game | Daniel Johnson Bobby Bradley Luis Valbuena Hensley Meulens Jared Goedert Chad Huffman |
| Clippers turning triple play | 2B Eric Stamets, SS Erik Gonzalez, 1B Richie Shaffer |
| 10+ strikeouts in a game | A. Wojciechowski |
| Complete Game, 7 innings Complete Game, 9 innings | Shao-Ching Chiang Adam Plutko |
| CG Shutout, 7 innings CG Shutout, 9 innings | Shane Bieber Adam Plutko |
| No-hitter 5 innings | Mariano Rivera |

6/29/18 vs. Indianapolis 5/3/97 at Norfolk

4/16/19 at Louisville

8/2/19 at Indianapolis

4/23/14 vs. Gwinnett 4/17/19 at Louisville

8/16/19 at Charlotte 9/2/19 at Toledo 7/12/07 vs. Charlotte 6/28/82 at Pawtucket 5/29/17 vs. Norfolk 4/16/18 vs. Pawtucket 7/21/19 at Buffalo 8/9/18 at Durham 7/21/18 vs. Scranton/WB

No-hitter, 5 innings No-hitter, 7 innings No-hitter, 9 innings 9/17/15 at Indianapolis*

8/22/19 vs. Louisville 5/28/19 at. Norfolk 6/13/11 at Buffalo 6/25/92 at Pawtucket 6/5/12 vs. Buffalo 4/21/11 vs. Louisville

8/22/17 at Toledo

wski (10) 6/15/19 at Lehigh Valley

Mariano Rivera Shane Bieber Adam Plutko

8/15/19 at Gwinnett 6/2/18 at Syracuse

5/25/18 at Gwinnett[^] 6/2/18 at Syracuse^

6/26/95 vs. Rochester 5/25/18 at Gwinnett 6/2/18 at Syracuse *-in postseason, ^-no-hitter



AWARDS & RECORDS

Brandon Barnes parlayed a pair of IL All-Star selections (first of his 14-year career) into the 2018 Clipper of the Year Award.



CLIPPERS INTERNATIONAL LEAGUE INDIVIDUAL AWARD WINNERS

| CLIPPERS INTERNATIONAL LEAGUE INDIVIDUAL AWARD WINNERS | | | | | | | |
|--|---|----------------|----------------------|--------------|-----------------------|--|---------|
| М | ost Valuable P | layer | Most Valua | ble Pi | itcher | Rookie of the | Year |
| | ando Seguignol | 2003 | Ed Yarnall | | 1999 | Yandy Diaz | 2016 |
| J.T. S | Snow | 1992 | Sam Militello | | 1992 | Kurt Bierek | 1999 |
| Hen | sley Meulens | 1990 | Dave Eiland | | 1990 | J.T. Snow | 1992 |
| Dan | Pasqua | 1985 | Brad Arnsberg | | 1987 | Orestes Destrade | 1986 |
| Scot | t Bradley | 1984 | Bob Kammeyer | | 1980 | Dan Pasqua | 1985 |
| Tuck | ker Ashford | 1982 | Rick Anderson | | 1979 | Scott Bradley | 1984 |
| Mar | shall Brant | 1980 | All-Star G | ame N | MVP | Manager of th | e Year |
| Bob | by Brown | 1979 | Eric Haase | | 2019 | Mike Sarbaugh | 2011 |
| | IL Star of Sta | ** | Richie Shaffer | | 2017 | Joe Altobelli | 1980 |
| Mile | e Lowell | 1998 | Andy Phillips | | 2004 | | |
| | i Militello | 1998 | Sam Marsonek | | 2003 | Executive of th | |
| | n Dayett | 1992 | | | | Ken Schnacke 1991, 2 | |
| | | | | | | 5 | 9, 1980 |
| | Triple-A All-Star | | | | | ason All-Star Selection | |
| 2019 | | , Eric Haase (| C), | 2019 | | Barnes (OF), Bobby Bradley | r (1B), |
| 2018 | Josh Smith (RP) Brandon Barnes (OF) | , Yu-Cheng C | hang (SS), | 2018 | Eric Haas | e (C) Barnes (OF) | |
| | Eric Haase (C), Franci | sco Mejia (C) |), | 2018 | | iz (3B), Ronny Rodriguez (U | TL) |
| 2017 | Mitch Talbot (SP), Ad | | | 2015 | | | / |
| 2017 2016 | Richie Shaffer (OF), E Shawn Armstrong (R | | | 2012 | Cord Phe | | |
| | Erik Gonzalez (SS) | | | 2011 | | nis (2B), Luis Valbuena (UTI | L) |
| 2015 | Shawn Armstrong (R | P), Jesus Agu | ilar (1B), | 2010 2009 | | itanza (OF) rte (3B), Jordan Brown (OF) | |
| 2014 | Tyler Holt (OF) Jesus Aguilar (1B), Ro | berto Perez | (C) | 2005 | Mitch Jon | | |
| 2013 | Omir Santos (C), Pres | ton Guilmet | (RP) | 2003 | Fernando | Seguignol (DH) | |
| 2012 | Cord Phelps (2B), Rus Matt LaPorta (OF) | ss Canzler (38 | 3), | 1999 | - | Jimenez (SS), Brian Raabe (| 2B), |
| 2011 | Jeanmar Gomez (SP) | *, Zach McAl | lister (SP), | 1997 | Jay lessm Matt How | er (RP), Ed Yarnall (SP) | |
| | Jason Kipnis (2B), Lui | | | 1996 | | (1B), Jorge Posada (C) | |
| 2010 | Josh Tomlin (SP), Mic Jose Constanza (OF) | nael Brantley | γ(OF)*, | 1995 | Derek Jet | er (SS), Jorge Posada (C), | |
| 2009 | Wyatt Toregas (C)*, A | Andy Marte (3 | 3B)*, | 4002 | Don Spar | | |
| 2008 | Jordan Brown (OF) Brian Sanches (RP), G | arrott Maak | (5D) | 1993 1992 | Billy Mass | se (OF) per (RP), Torey Lovullo (DH) | |
| 2008 | Chris Booker (RP), Br | | | 1352 | | Aeulens (3B), Sam Militello | |
| 2006 | Kris Wilson (SP)* | | | | | estri (SS), JT Snow (1B), | |
| 2005 2004 | Mitch Jones (1B), Mit Alex Graman (SP), Ar | | | 1000 | | illiams (OF), Gerald William | is (OF) |
| 2004 | Sam Marsonek (RP)* | | .0), | 1990 | | sett (C), Dave Eiland (SP), | |
| 2003 | Sam Marsonek (RP) | | | 1989 | | Лeulens (OF) as (DH), Hal Morris (1B), | |
| 2002 2001 | Billy McMillon (OF) Erick Almonte (SS), B | rett Jodie (SP | ·). | | Randy Ve | | |
| | Nick Johnson (1B) | | | 1988 | | n (C), Randy Velarde (SS) | |
| 2000 | Alfonso Soriano (SS), | Jay Tessmer | (RP) | 1987 | | berg (SP), Jay Buhner (OF), | |
| 1999 | D'Angelo Jimenez (SS Jay Tessmer (RP), Bul | | | 1986 | | (elly (OF), Jeff Moronko (3B na (DH), Paul Zuvella (SS) | |
| | Ed Yarnall (SP)* | • | | 1985 | | illa (2B), Dan Pasqua (OF) | |
| 1998 | Mike Figga (C), Mike | Lowell (3B), | | 1984 | Scott Brad | dley (C), Dan Briggs (1B), | |
| 1997 | Todd Erdos (SP)* Ivan Cruz (1B) | | | | | k (SP), Rex Hudler (2B) | |
| 1996 | Ivan Cruz (1B), Dave | Pavlas (RP) | | 1983 1982 | | ett (OF), Otis Nixon (OF) hford (3B), Marshall Brant (| (DH) |
| 1995 1994 | Derek Jeter (SS) Kirt Ojala (SP) | | | 1302 | | man (RP), Don Mattingly (C | |
| 1994 | Billy Masse (OF) | | | 1981 | | boni (DH), Andre Robertsor | |
| 1992 | Mike Draper (RP), He | | | 1980 | | Brant (1B), Bob Kammeyer | · / |
| | Sam Militello (SP), Bo | | · · · · | 1979 | | erson (RP), Bobby Brown (O | θF), |
| 1991 | Bernie Williams (OF) Mike Humphreys (OF | | diffs (UF) | 1978 | | len (C), Roger Holt (2B) a (SS), Mike Easler (OF) | |
| 1990 | Brian Dorsett (C), He | | ns (OF), | 1977 | Mike Edw | | |
| 1989 | Kevin Mmahat (SP) Brian Dorsett (C), Key | in Mass IOE |) | | | | |
| 1909 | Hal Morris (1B), Rand | • • | | | | | |
| 1988 | Bob Geren (C), Mike | Kinnunen (RF | P), | | | | |
| | Scott Nielsen (SP) | | | | | | |



Γ

CLIPPER OF THE YEAR RECIPIENTS

| | | 200 | 07470 | |
|------|--------------------|----------|-------------------------------------|---|
| | NAME | POS | STATS | NOTES |
| 2019 | Bobby Bradley | 1B | .264, 33HR, 74RBI, .567SLG | Led IL in HR, had 2HR in playoffs |
| 2018 | | OF | .273, 14HR, 81RBI, 39 doubles | Mid and Postseason IL All-Star |
| 2017 | | 3B | .350, 5HR, 33RBI, .4540BP | Led IL in batting and OBP |
| | Ronny Rodriguez | 2B | .291, 17HR, 64RBI, 15SB | Played every position except C, P |
| 2016 | Erik Gonzalez | SS | .296, 11HR, 53RBI, 12SB | Med ML debut in July |
| 2015 | | 2B | .289, 5HR, 42RBI, 11SB | Hit .333 over final three months |
| | Adam Moore | С | .282, 6HR, 44RBI, .997FLD% | Hit .471 with 3HR, 10RBI in playoffs |
| 2014 | Jesus Aguilar | 1B | .304, 19HR, 77RBI, .511SLG | 6 th in IL in batting, ML debut in May |
| | Giovanny Urshela | 3B | .276, 13HR, 65RBI, .977FLD% | Led IL 3B in fielding % |
| 2013 | Preston Guilmet | RP | 5-4, 20 saves, 1.68ERA, 0.89WHIP | Midseason All-Star |
| | Danny Salazar | SP | 4-2, 2.73ERA, 59.1IP, 78K | Made ML debut in July |
| 2012 | Cord Phelps | 2B | .276, 16HR, 62RBI, 34 doubles | Mid and Postseason IL All-Star |
| 2011 | Jerad Head | OF | .284, 24HR, 70RBI, .526SLG | 2 nd in IL in SLG, 3 rd in HR |
| | Luis Valbuena | SS | .302, 17HR, 75RBI, .372OBP | Mid and Postseason IL All-Star |
| 2010 | Jose Constanza | OF | .319, 1HR, 32RBI, 34SB | 2 nd in IL in average, 4 th in SB |
| 2009 | Jordan Brown | OF | .336, 15HR, 67RBI, .532SLG | Led IL in average, 3 rd in SLG |
| 2008 | Larry Broadway | 1B | .266, 9HR, 55RBI, 29 doubles | 2 nd among IL 1B in fielding % |
| 2007 | Brandon Watson | OF | .313, 2HR, 29RBI, 17SB | 43 game hit streak (IL record) |
| 2006 | Andy Cannizaro | SS | .276, 3HR, 32RBI, 32 doubles | Made ML debut in September |
| 2005 | Kevin Reese | OF | .276, 14HR, 69RBI, 16SB, 92R | Made ML debut in June |
| 2004 | Andy Phillips | 1B | .318, 26HR, 85RBI, .569SLG | Walk-off HR in All-Star Game |
| | Colter Bean | RP | 9-3, 2.29ERA, 109K, 82.2IP | 6 th in IL in apperances (53) |
| 2003 | Fernando Seguignol | 1B | .341, 28 HR, 87 RBI, .624 SLG | Led IL in average, HR; 2 nd in RBI |
| 2002 | Juan Rivera | OF | .325, 8HR, 47RBI, 21 doubles | Played in only 65 games |
| 2001 | Brandon Knight | SP | 12-7, 3.66ERA, 173K, 3CG | Led IL in strikeouts |
| 2000 | Jay Tessmer | RP | 4-8, 34 saves, 3.80ERA, 40K | Set Clippers' career saves record |
| 1999 | D'Angelo Jimenez | SS | .327, 15HR, 88RBI, 26SB, 97R | Made ML debut in September |
| | Ed Yarnall | SP | 13-4, 3.47ERA, 146K, 145.2IP | Led IL in ERA, ML debut in July |
| 1998 | Mike Lowell | 3B | .304, 26HR, 99RBI, 34 doubles | Made ML debut in September |
| 1997 | Ivan Cruz | 1B | .300, 24HR, 95RBI, 35 doubles | Made ML debut in July |
| | Shane Spencer | OF | .241, 30HR, 86RBI, 34 doubles | Led IL in extra base hits |
| 1996 | | RP | 8-2, 26 saves, 1.99ERA, 5K/BB | Led IL in saves |
| | Tracy Woodson | 3B | .288, 21HR, 81RBI, 34 doubles | Personal best in HR |
| 1995 | | SS | .317, 2HR, 45RBI, 20SB, 96R | Led IL in runs |
| 1994 | | 1B | .272, 7HR, 63RBI, 21 doubles | Led Clippers in games, hits |
| 1993 | Billy Masse | OF | .316, 19HR, 91RBI, .560SLG | Led IL in walks, extra base hits |
| 1992 | Sam Militello | SP | 12-2, 2.29ERA, 152K, 2SHO | Led IL in ERA, ML debut in Aug. |
| | JT Snow | 1B | .313, 15HR, 78RBI, .395OBP | Led IL in avg., ML debut in Sept. |
| 1991 | John Ramos | C | .308, 10HR, 63RBI, .393OBP | Made ML in September |
| 1990 | | SP | 16-5, 2.87ERA, 11CG, 3SHO | Led IL in wins, complete games |
| | Hensley Meulens | OF | .285, 26HR, 96RBI, 81R | Led IL in total bases |
| 1989 | Brian Dorsett | C | .250, 17HR, 62RBI, 21 doubles | Hit HR in Triple-A All-Star Game |
| 1000 | Hal Morris | 1B | .326, 17HR, 66RBI, 24 doubles | Led IL in average |
| 1988 | Scott Nielsen | SP | 13-6, 2.40ERA, 8CG, 3SHO | Threw no-hitter June 8 vs. Maine |
| 1987 | Jay Buhner | OF | .276, 31HR, 85RBI, 83R | Led IL in HR, ML debut in Sept. |
| 1307 | Roberto Kelly | OF | .276, 13HR, 62RBI, 51SB | Led IL in SB, ML debut in July |
| 1986 | , | 1B | .276, 19HR, 56RBI, 21 doubles | IL Rookie of the Year |
| 1985 | Dan Pasgua | OF | .321, 18HR, 69RBI, .599SLG | Made ML debut in May |
| 1985 | | C/OF | .335, 6HR, 84RBI, 180 hits | Set Clippers' season hits record |
| 1984 | Brian Dayett | OF | .288, 35HR, 108RBI, 105R | Set franchise HR, RBI records |
| 1985 | Tucker Ashford | 3B | .331, 10HR, 101RBI, 98R | 3 rd highest avg. in Clipper history |
| 1982 | Tucker Ashford | 3B | .300, 17HR, 86RBI, 32 doubles | Led IL in total bases |
| 1981 | | 3D 1B | .289, 23HR, 92RBI, 22 doubles | Made ML debut in October |
| 1980 | Roger Holt | 2B | .280, 1HR, 33RBI, 72R | Hit walk-off single to win Gov. Cup |
| 1979 | Dennis Werth | 2B 1B | .299, 17HR, 74RBI, 27 doubles | Made ML debut in September |
| 1978 | | GM | Led the IL in attendance at 324,510 | |
| 1978 | | MGR | | |
| 13/1 | John Lipon | IVIGK | Took over for Tim Murtaugh and g | |

•52 of 55 Clippers of the Year have played in the Major Leagues (Masse, Sparks, Broadway) •9 have played in a total of 17 World Series' (Jeter-7; Lowell, Spencer-2; Martinez, Morris, Rivera, Salazar, Snow, Woodson-1) •2 have won a World Series MVP (Jeter-2000, Lowell-2007) •6 have played in a total of 23 All-Star Games (Jeter-14; Lowell-4; Kelly-2; Buhner, Salazar, Aguilar-1) •1 has won an All-Star Game MVP (Jeter-2000) •4 have won a total of 14 Gold Gloves (Snow-7; Jeter-5; Buhner, Lowell-1) •2 have won a total of 6 Silver Sluggers (Jeter-5, Lowell-1) •1 has won Rookie of the Year (Jeter-1996)



TOP TEN SINGLE SEASON BATTING LEADERS

| | | U | OP I |
|-----------|---------------------|------|------|
| Gar | nes Played | | |
| 1. | Gerald Williams | 142 | 1992 |
| 2. | Hensley Meulens | 141 | 1992 |
| 3. | Don Sparks | 139 | 1994 |
| 4. | Scott Bradley | 138 | 1984 |
| ч. | Otis Nixon | 138 | 1983 |
| 6. | Jesus Aguilar | 137 | 2016 |
| 0. | Don Sparks | 137 | 1995 |
| | Tucker Ashford | | 1995 |
| ~ | | 137 | |
| 9. | Tim Fedroff | 136 | 2013 |
| | Hensley Meulens | 136 | 1990 |
| | Leo Hernandez | 136 | 1986 |
| Ave | erage (min. 389 PA) | | |
| 1. | Fernando Seguignol | .341 | 2003 |
| 2. | Jordan Brown | .336 | 2009 |
| 3. | Scott Bradley | .335 | 1984 |
| 4. | Tucker Ashford | .331 | 1982 |
| 5. | Mike Easler | .330 | 1978 |
| 6. | Juan Bonilla | .330 | 1985 |
| 7. | D'Angelo Jimenez | .327 | 1999 |
| 8. | Brian Raabe | .327 | 1999 |
| 9. | Hal Morris | .327 | 1989 |
| | | | |
| 10. | Yandy Diaz | .325 | 2016 |
| At I | Bats | | |
| 1. | Otis Nixon | 557 | 1983 |
| 2. | Gerald Williams | 547 | 1992 |
| 3. | Don Sparks | 545 | 1995 |
| 4. | Kevin Reese | 540 | 2005 |
| | Tucker Ashford | 540 | 1982 |
| 6. | Scott Bradley | 538 | 1984 |
| 7. | Hensley Meulens | 534 | 1992 |
| 8. | Kurt Bierek | 532 | 1999 |
| 9. | Mike Edwards | 531 | 1999 |
| 9. 10. | D'Angelo Jimenez | 526 | 1999 |
| 10. | D Aligelo Jillellez | 520 | 1999 |
| Hits | S | | |
| 1. | Scott Bradley | 180 | 1984 |
| 2. | Tucker Ashford | 179 | 1982 |
| 3. | D'Angelo Jimenez | 172 | 1999 |
| 4. | Don Sparks | 170 | 1995 |
| 5. | Otis Nixon | 162 | 1983 |
| 6. | Brian Raabe | 161 | 1999 |
| 7. | Mike Edwards | 157 | 1977 |
| 8. | Gerald Williams | 156 | 1992 |
| 9. | Mike Lowell | 155 | 1998 |
| | Derek Jeter | 154 | 1995 |
| 10. | J.T. Snow | 154 | 1995 |
| | 3.1. JIIOW | 104 | 1322 |
| Rur | ıs | | |
| 1. | Otis Nixon | 129 | 1983 |
| 2. | Brian Dayett | 105 | 1983 |
| 3. | , Tucker Ashford | 98 | 1982 |
| 4. | D'Angelo Jimenez | 97 | 1999 |
| | Alonzo Powell | 97 | 1999 |
| 6. | Derek Jeter | 96 | 1995 |
| 5. | Hensley Meulens | 96 | 1992 |
| 8. | Brian Raabe | 93 | 1999 |
| 9. | Kevin Reese | 92 | 2005 |
| 5. | Gerald Williams | 92 | 1992 |
| | | 52 | 1332 |
| | | | |
| | | | |
| | | | |
| | | | |

| Tot | al Bases | | |
|------|----------------------------------|-----------------|--------------|
| | Brian Dayett | 281 | 1092 |
| | , | | 1983 |
| 2. | Mike Lowell Kurt Bierek | 273 | 1998 |
| | | 268 | 1999 |
| | D'Angelo Jimenez | 259 | 1999 |
| | Jay Buhner | 258 | 1987 |
| 6. | Hensley Meulens | 257 | 1992 |
| 7. | Tucker Ashford | 252 | 1982 |
| 8. | Fernando Seguignol | 251 | 2003 |
| 10 | Marshall Brant Tucker Ashford | 251 250 | 1982 |
| 10. | Tucker Ashioru | 250 | 1981 |
| Dou | ubles | | |
| 1. | Kurt Bierek | 42 | 1999 |
| 2. | Drew Henson | 40 | 2003 |
| 3. | Brandon Barnes | 39 | 2018 |
| 4. | Kevin Reese | 38 | 2005 |
| 5. | Michael Vento | 37 | 2005 |
| 6. | Russ Canzler | 36 | 2012 |
| | Bobby Smith | 36 | 2003 |
| 8. | Jordan Brown | 35 | 2009 |
| | Brian Raabe | 35 | 1999 |
| | Ivan Cruz | 35 | 1997 |
| | Billy Masse | 35 | 1993 |
| | Leo Hernandez | 35 | 1986 |
| Trin | les | | |
| | Mike Patterson | 12 | 1982 |
| 2. | Pete Orr | 11 | 2008 |
| 3. | John Rodriguez | 10 | 2004 |
| 0. | Scott Pose | 10 | 1998 |
| | Chris Singleton | 10 | 1998 |
| | Don Sparks | 10 | 1995 |
| | Dave Augustine | 10 | 1977 |
| 8. | Jason Kipnis | 9 | 2011 |
| 0. | Donzell McDonald | 9 | 2001 |
| | Kerry Robinson | 9 | 2000 |
| | Derek Jeter | 9 | 1995 |
| | Jalal Leach | 9 | 1994 |
| | Bernie Williams | 9 | 1992 |
| 11 | | | |
| | ne Runs | 35 | 1092 |
| | Brian Dayett | | 1983 |
| 2. | Bobby Bradley Steve Balboni | 33 33 | 2019 |
| 4. | Steve Balboni | 33 32 | 1981 |
| | | | 1982 |
| 5. | Jay Buhner Marshall Brant | 31 31 | 1987 1982 |
| 7. | Richie Shaffer | 31 30 | 2017 |
| 7. | Jesus Aguilar | 30 30 | 2017 |
| | Shane Spencer | 30 30 | 2016 1997 |
| 10 | Matt Winters | 30 29 | 1997 |
| | watt winters | 23 | 1302 |
| RBI | | | |
| | Brian Dayett | 108 | 1983 |
| 2. | Tucker Ashford | 101 | 1982 |
| 3. | Hensley Meulens | 100 | 1992 |
| 4. | Mike Lowell | 99 | 1998 |
| | Matt Winters | 99 | 1983 |
| 6. | Steve Balboni | 98 | 1981 |
| 7. | Ivan Cruz | 96 | 1996 |
| | Hensley Meulens | 96 | 1990 |
| | Marshall Brant | 96 | 1982 |
| 10. | Kurt Bierek | 95 | 1999 |
| | Mike Figga | 95 | 1998 |
| | Ivan Cruz | 95 | 1997 |
| | Marshall Brant | 95 | 1981 |
| | | | |

| | len Bases | | |
|---|--|--|--|
| 1. | Otis Nixon | 94 | 1983 |
| 2. | Mike Edwards | 62 | 1977 |
| 3. | Jim Walewander | 54 | 1991 |
| 4. | Roberto Kelly | 51 | 1987 |
| 5. | Jim Walewander | 49 | 1990 |
| 6. | Scott Pose | 47 | 1998 |
| 7. | Michael Brantley | 46 | 2009 |
| | Otis Nixon | 46 | 1982 |
| 9. | Ezequiel Carrera | 43 | 2013 |
| 10. | Kerry Robinson | 37 | 2000 |
| | Mike Humphreys | 37 | 1992 |
| Wa | lks | | |
| 1. | Matt Winters | 112 | 1983 |
| 1. 2. | Kelly Heath | 101 | 1985 |
| 2. 3. | , | 96 | |
| 3. 4. | Otis Nixon Jim Walewander | 96 90 | 1983 1990 |
| 4. | Matt Winters | 90 90 | |
| c | | | 1984 |
| 6. | Jeremy Hermida Dennis Werth | 88 00 | 2013 |
| 8. | | 88 02 | 1979 |
| | Dave Silvestri | 83 | 1994 |
| 9. | Alonzo Powell | 82 | 1999 |
| | Billy Masse | 82 | 1993 |
| Stri | keouts | _ | _ |
| 1. | Richie Shaffer | 188 | 2017 |
| 2. | Nellie Rodriguez | 181 | 2017 |
| 3. | Mitch Jones | 174 | 2005 |
| 4. | Hensley Meulens | 168 | 1992 |
| 5. | Bobby Bradley | 153 | 2019 |
| 6. | Brandon Barnes | 152 | 2018 |
| 7. | Drew Henson | 151 | 2002 |
| 8. | Jeremy Hermida | 149 | 2013 |
| 9. | Steve Balboni | 146 | 1981 |
| 10. | | 145 | 2006 |
| | | | |
| | Base Percentage (389 | | |
| 1. | Yandy Diaz | .454 | 2017 |
| 2. | Matt Winters | .439 | 1983 |
| 3. | Billy Masse | .438 | 1993 |
| 4. | Mike Easler | .425 | 1978 |
| 5. | Steve Nicosia | .420 | 1978 |
| 6. | Bubba Carpenter | .419 | 1999 |
| 7. | Dennis Werth | .417 | 1979 |
| 8. | Alonzo Powell | .414 | 1999 |
| 9. | Tom Wilson | .410 | 2000 |
| 10. | Yandy Diaz | .409 | 2018 |
| Shu | gging Percentage (38 | 9 PA) | |
| 1. | Fernando Seguignol | | 2003 |
| 2. | Brian Dayett | .587 | 1983 |
| 2. 3. | , | | |
| э. | Andy Philling | 560 | |
| Δ | Andy Phillips Bobby Bradley | .569 | 2004 |
| 4 . | Bobby Bradley | .567 | 2019 |
| 5. | Bobby Bradley Matt Winters | .567 .564 | 2019 1983 |
| 5. 6. | Bobby Bradley Matt Winters Ivan Cruz | .567 .564 .561 | 2019 1983 1997 |
| 5. 6. 7. | Bobby Bradley Matt Winters Ivan Cruz Bubba Carpenter | .567 .564 .561 .560 | 2019 1983 1997 1999 |
| 5. 6. 7. 8. | Bobby Bradley Matt Winters Ivan Cruz Bubba Carpenter Billy Masse | .567 .564 .561 .560 .560 | 2019 1983 1997 1999 1993 |
| 5. 6. 7. 8. 9. | Bobby Bradley Matt Winters Ivan Cruz Bubba Carpenter Billy Masse Ricky Ledee | .567 .564 .561 .560 .560 .553 | 2019 1983 1997 1999 1993 1996 |
| 5. 6. 7. 8. | Bobby Bradley Matt Winters Ivan Cruz Bubba Carpenter Billy Masse | .567 .564 .561 .560 .560 | 2019 1983 1997 1999 1993 |
| 5. 6. 7. 8. 9. 10. | Bobby Bradley Matt Winters Ivan Cruz Bubba Carpenter Billy Masse Ricky Ledee | .567 .564 .561 .560 .560 .553 | 2019 1983 1997 1999 1993 1996 |
| 5. 6. 7. 8. 9. 10. Lon 1. | Bobby Bradley Matt Winters Ivan Cruz Bubba Carpenter Billy Masse Ricky Ledee John Rodriguez Best Hitting Streaks Brandon Watson | .567 .564 .561 .560 .560 .553 .542 | 2019 1983 1997 1999 1993 1996 |
| 5. 6. 7. 8. 9. 10. Lon 1. 2. | Bobby Bradley Matt Winters Ivan Cruz Bubba Carpenter Billy Masse Ricky Ledee John Rodriguez gest Hitting Streaks Brandon Watson Yandy Diaz | .567 .564 .561 .560 .553 .542 43 28 | 2019 1983 1997 1999 1993 1996 2004 |
| 5. 6. 7. 8. 9. 10. Lor 1. 2. 3. | Bobby Bradley Matt Winters Ivan Cruz Bubba Carpenter Billy Masse Ricky Ledee John Rodriguez gest Hitting Streaks Brandon Watson Yandy Diaz Brian Raabe | .567 .564 .561 .560 .553 .542 43 28 24 | 2019 1983 1997 1999 1993 1996 2004 2004 |
| 5. 6. 7. 8. 9. 10. 1. 2. 3. 4. | Bobby Bradley Matt Winters Ivan Cruz Bubba Carpenter Billy Masse Ricky Ledee John Rodriguez Brandon Watson Yandy Diaz Brian Raabe Giovanny Urshela | .567 .564 .561 .560 .553 .542 43 28 24 21 | 2019 1983 1997 1999 1993 1996 2004 2004 |
| 5. 6. 7. 8. 9. 10. Lor 1. 2. 3. | Bobby Bradley Matt Winters Ivan Cruz Bubba Carpenter Billy Masse Ricky Ledee John Rodriguez gest Hitting Streaks Brandon Watson Yandy Diaz Brian Raabe Giovanny Urshela Ezequiel Carrera | .567 .564 .561 .560 .553 .542 43 28 24 | 2019 1983 1997 1999 1993 1996 2004 2004 |
| 5. 6. 7. 8. 9. 10. 1. 2. 3. 4. | Bobby Bradley Matt Winters Ivan Cruz Bubba Carpenter Billy Masse Ricky Ledee John Rodriguez Brandon Watson Yandy Diaz Brian Raabe Giovanny Urshela | .567 .564 .561 .560 .553 .542 43 28 24 21 20 | 2019 1983 1997 1999 1993 1996 2004 2007 2016 1999 2016 2012 |



TOP TEN CAREER BATTING LEADERS

| | nes Played | |
|---|--|--|
| | Bubba Carpenter | 574 |
| 2. | Pete Dalena | 486 |
| 3. | Don Sparks | 472 |
| 4. | Mike Humphreys | 458 |
| 5. | Andy Stankiewicz | 452 |
| 6. | Juan Espino | 439 |
| 7. | Marshall Brant | 422 |
| 8. 9. | Hensley Meulens Jesus Aguilar | 421 386 |
| 9. 10. | Mike Patterson | 380 |
| | | 370 |
| | erage (min. 584 PA) | |
| 1. | Scott Bradley | .327 |
| 2. | Juan Rivera | .325 |
| 3. 4. | Derek Jeter | .324 |
| 4. 5. | Matt Howard Don Mattingly | .322 .321 |
| э. 6. | Yandy Diaz | .321 |
| 7. | Tucker Ashford | .319 |
| 8. | Mike Easler | .316 |
| 9. | Jordan Brown | .315 |
| 10. | Hal Morris | .311 |
| | | .011 |
| | Bats | 1040 |
| 1. 2. | Bubba Carpenter Don Sparks | 1848 1738 |
| 2. 3. | Pete Dalena | 1678 |
| | Mike Humphreys | 1638 |
| 4. 5. | Hensley Meulens | 1547 |
| 6. | Andy Stankiewicz | 1490 |
| 7. | Marshall Brant | 1466 |
| 8. | Jesus Aguilar | 1452 |
| 9. | Cord Phelps | 1379 |
| 10. | D'Angelo Jimenez | 1335 |
| Hit | | |
| | | |
| | Don Snarks | /190 |
| 2 | Don Sparks Bubba Carpenter | 490 476 |
| 2. 3. | Bubba Carpenter | 476 |
| 3. | Bubba Carpenter Mike Humphreys | 476 448 |
| | Bubba Carpenter | 476 |
| 3. 4. | Bubba Carpenter Mike Humphreys Pete Dalena | 476 448 438 |
| 3. 4. 5. | Bubba Carpenter Mike Humphreys Pete Dalena Hensley Meulens | 476 448 438 402 |
| 3. 4. 5. 6. | Bubba Carpenter Mike Humphreys Pete Dalena Hensley Meulens D'Angelo Jimenez | 476 448 438 402 397 |
| 3. 4. 5. 6. | Bubba Carpenter Mike Humphreys Pete Dalena Hensley Meulens D'Angelo Jimenez Cord Phelps Marshall Brant Jesus Aguilar | 476 448 438 402 397 395 395 393 |
| 3. 4. 5. 6. 7. | Bubba Carpenter Mike Humphreys Pete Dalena Hensley Meulens D'Angelo Jimenez Cord Phelps Marshall Brant | 476 448 438 402 397 395 395 |
| 3. 4. 5. 6. 7. 9. | Bubba Carpenter Mike Humphreys Pete Dalena Hensley Meulens D'Angelo Jimenez Cord Phelps Marshall Brant Jesus Aguilar Andy Stankiewicz | 476 448 438 402 397 395 395 393 |
| 3. 4. 5. 6. 7. 9. 10. | Bubba Carpenter Mike Humphreys Pete Dalena Hensley Meulens D'Angelo Jimenez Cord Phelps Marshall Brant Jesus Aguilar Andy Stankiewicz | 476 448 438 402 397 395 395 393 |
| 3. 4. 5. 6. 7. 9. 10. | Bubba Carpenter Mike Humphreys Pete Dalena Hensley Meulens D'Angelo Jimenez Cord Phelps Marshall Brant Jesus Aguilar Andy Stankiewicz | 476 448 438 402 397 395 395 393 368 |
| 3. 4. 5. 6. 7. 9. 10. Rule 1. | Bubba Carpenter Mike Humphreys Pete Dalena Hensley Meulens D'Angelo Jimenez Cord Phelps Marshall Brant Jesus Aguilar Andy Stankiewicz Is Mike Humphreys | 476 448 438 402 397 395 395 393 368 296 |
| 3. 4. 5. 6. 7. 9. 10. Run 1. 2. 3. 4. | Bubba Carpenter Mike Humphreys Pete Dalena Hensley Meulens D'Angelo Jimenez Cord Phelps Marshall Brant Jesus Aguilar Andy Stankiewicz Bubba Carpenter Marshall Brant Hensley Meulens | 476 448 438 402 397 395 395 393 368 296 294 256 251 |
| 3. 4. 5. 6. 7. 9. 10. Run 1. 2. 3. 4. 5. | Bubba Carpenter Mike Humphreys Pete Dalena Hensley Meulens D'Angelo Jimenez Cord Phelps Marshall Brant Jesus Aguilar Andy Stankiewicz Mike Humphreys Bubba Carpenter Marshall Brant Hensley Meulens Dave Silvestri | 476 448 438 402 397 395 395 393 368 296 294 256 251 231 |
| 3. 4. 5. 6. 7. 9. 10. Run 1. 2. 3. 4. 5. 6. | Bubba Carpenter Mike Humphreys Pete Dalena Hensley Meulens D'Angelo Jimenez Cord Phelps Marshall Brant Jesus Aguilar Andy Stankiewicz Mike Humphreys Bubba Carpenter Marshall Brant Hensley Meulens Dave Silvestri D'Angelo Jimenez | 476 448 438 402 397 395 393 368 296 294 256 251 231 225 |
| 3. 4. 5. 6. 7. 9. 10. Rui 1. 2. 3. 4. 5. 6. 7. | Bubba Carpenter Mike Humphreys Pete Dalena Hensley Meulens D'Angelo Jimenez Cord Phelps Marshall Brant Jesus Aguilar Andy Stankiewicz Mike Humphreys Bubba Carpenter Marshall Brant Hensley Meulens Dave Silvestri D'Angelo Jimenez Andy Stankiewicz | 476 448 438 402 397 395 393 368 296 294 256 251 231 225 211 |
| 3. 4. 5. 6. 7. 9. 10. Run 1. 2. 3. 4. 5. 6. 7. 8. | Bubba Carpenter Mike Humphreys Pete Dalena Hensley Meulens D'Angelo Jimenez Cord Phelps Marshall Brant Jesus Aguilar Andy Stankiewicz Mike Humphreys Bubba Carpenter Marshall Brant Hensley Meulens Dave Silvestri D'Angelo Jimenez Andy Stankiewicz Ricky Ledee | 476 448 438 402 397 395 395 393 368 296 294 256 251 231 225 211 205 |
| 3. 4. 5. 6. 7. 9. 10. Run 1. 2. 3. 4. 5. 6. 7. 8. 9. | Bubba Carpenter Mike Humphreys Pete Dalena Hensley Meulens D'Angelo Jimenez Cord Phelps Marshall Brant Jesus Aguilar Andy Stankiewicz Bubba Carpenter Marshall Brant Hensley Meulens Dave Silvestri D'Angelo Jimenez Andy Stankiewicz Ricky Ledee Don Sparks | 476 448 438 402 397 395 395 393 368 296 294 256 251 231 225 211 205 204 |
| 3. 4. 5. 6. 7. 9. 10. Run 1. 2. 3. 4. 5. 6. 7. 8. | Bubba Carpenter Mike Humphreys Pete Dalena Hensley Meulens D'Angelo Jimenez Cord Phelps Marshall Brant Jesus Aguilar Andy Stankiewicz Mike Humphreys Bubba Carpenter Marshall Brant Hensley Meulens Dave Silvestri D'Angelo Jimenez Andy Stankiewicz Ricky Ledee | 476 448 438 402 397 395 395 393 368 296 294 256 251 231 225 211 205 |

| | 1.5 | |
|------|------------------|-----|
| | al Bases | |
| 1. | Bubba Carpenter | 768 |
| 2. | Marshall Brant | 733 |
| 3. | Hensley Meulens | 712 |
| 4. | Don Sparks | 704 |
| 5. | Pete Dalena | 691 |
| 6. | Jesus Aguilar | 685 |
| 7. | Mike Humphreys | 645 |
| 8. | Steve Balboni | 617 |
| | | |
| 9. | D'Angelo Jimenez | 609 |
| 10. | Dave Silvestri | 597 |
| | ubles | |
| | Cord Phelps | 95 |
| 2. | Bubba Carpenter | 90 |
| 3. | Pete Dalena | 89 |
| | Don Sparks | 89 |
| 5. | Jesus Aguilar | 86 |
| 6. | Shane Spencer | 83 |
| 7. | Mike Humphreys | 82 |
| | | |
| 8. | Michael Vento | 79 |
| 9. | D'Angelo Jimenez | 78 |
| 10. | Drew Henson | 76 |
| Trip | oles | |
| 1. | Mike Patterson | 25 |
| | Don Sparks | 25 |
| 3. | Jalal Leach | 19 |
| 4. | Bob Meacham | 17 |
| 4. | Scott Pose | 17 |
| | | |
| _ | Andy Stankiewicz | 17 |
| 7. | Donzell McDonald | 16 |
| | Bernie Williams | 16 |
| 9. | Gerald Williams | 15 |
| 10. | Bubba Carpenter | 14 |
| | Mike Humphreys | 14 |
| | Jorge Posada | 14 |
| Ho | me Runs | |
| 1. | Steve Balboni | 92 |
| 2. | Marshall Brant | 86 |
| 3. | Hensley Meulens | 73 |
| | | |
| 4. | Jesus Aguilar | 68 |
| 5. | Ivan Cruz | 65 |
| 6. | Andy Phillips | 59 |
| 7. | Bubba Carpenter | 58 |
| | Dave Silvestri | 58 |
| 9. | Shane Spencer | 56 |
| 10. | Ricky Ledee | 54 |
| | • | |
| RBI | | 202 |
| 1. | Marshall Brant | 302 |
| 2. | Hensley Meulens | 266 |
| 3. | Steve Balboni | 265 |
| 4. | Jesus Aguilar | 262 |
| 5. | Bubba Carpenter | 260 |
| 6. | Don Sparks | 252 |
| 7. | Pete Dalena | 242 |
| 8. | Ivan Cruz | 227 |
| 9. | Dave Silvestri | 221 |
| | | |
| 10. | Cord Phelps | 202 |

Stolen Bases 1. Otis Nixon 140 2. Mike Humphrevs 117 3. Ezeguiel Carrera 115 4. Jim Walewander 103 5. Andy Stankiewicz 74 Gerald Williams 74 7. Mike Edwards 62 Roberto Kelly 62 9. Scott Pose 60 10. Michael Brantley 59 Walks 1. Bubba Carpenter 276 2. Matt Winters 240 3. Mike Humphreys 238 4. Dave Silvestri 209 5. Marshall Brant 196 6. Tim Fedroff 190 7. Billy Masse 188 180 8. Hensley Meulens 9. Yandy Diaz 177 10. Cord Phelps 173 Strikeouts 1. Hensley Meulens 466 2. Dave Silvestri 366 3. Drew Henson 358 4. Bubba Carpenter 354 347 5. Marshall Brant 321 6. Jesus Aguilar 7. Mitch Jones 319 8. Steve Balboni 305 9. Eric Haase 287 10. Mike Humphreys 281 **Ricky Ledee** 281 On Base Percentage (584PA) 1. Yandy Diaz .415 2. Mike Easler .414 3. Matt Winters .412 4. Andy Fox .405 5. Derek Jeter .403 6. Dennis Werth .403 7. Otis Nixon .400 8. Matt Howard .394 9. Don Mattingly .394 10. Tucker Ashford .390 Slugging Percentage (584PA) 1. Steve Balboni .580 2. Brian Dayett .555 3. Mike Lowell .543 .534 4. Andy Phillips 5. Ivan Cruz .527 6. Ricky Ledee .524 7. Mike Easler .515 8. Shane Spencer .513 9. Juan Rivera .512 10. Russ Davis .510



TOP TEN SINGLE SEASON PITCHING LEADERS

| | | U | |
|------|-------------------|------|------|
| Wi | 16 | | |
| 1. | | 16 | 1000 |
| 1. | Dave Eiland | 16 | 1990 |
| | Bob Kammeyer | 16 | 1979 |
| 3. | Toru Murata | 15 | 2015 |
| | Steve Adkins | 15 | 1990 |
| | Bob Kammeyer | 15 | 1980 |
| | , | 15 | |
| _ | Tim Jones | | 1977 |
| 7. | Willie Banks | 14 | 1997 |
| 8. | Ed Yarnall | 13 | 1999 |
| | Scott Nielsen | 13 | 1988 |
| | Dennis Rasmussen | 13 | 1983 |
| | Rick Anderson | 13 | 1979 |
| | RICK Anderson | 13 | 1979 |
| Los | ses | | |
| 1. | | 13 | 2009 |
| 1. | | | 2008 |
| | Ed Whitson | 13 | 1977 |
| 3. | Adam Plutko | 12 | 2017 |
| | Brandon Knight | 12 | 2000 |
| | Ryan Bradley | 12 | 1999 |
| | | | |
| | Jeff Juden | 12 | 1999 |
| | Brad Arnsberg | 12 | 1986 |
| | Chris Welsh | 12 | 1980 |
| 9. | Corey Kluber | 11 | 2011 |
| 5. | Jorge De Paula | 11 | 2003 |
| | 0 | | |
| | Ted Lilly | 11 | 2000 |
| | Roger Slagle | 11 | 1979 |
| | Steve Hargan | 11 | 1978 |
| | - | | |
| ER/ | A (min. 115.2 IP) | | |
| 1. | Ken Clay | 1.96 | 1980 |
| 2. | Sam Militello | 2.29 | 1992 |
| 3. | Jim Deshaies | 2.39 | |
| | | | 1984 |
| 4. | Scott Nielsen | 2.40 | 1988 |
| 5. | Jeanmar Gomez | 2.55 | 2011 |
| 6. | Greg Cochran | 2.56 | 1980 |
| 7. | Jim Lewis | 2.60 | 1982 |
| | | | |
| 8. | Brad Halsey | 2.63 | 2004 |
| 9. | Russ Springer | 2.69 | 1992 |
| 10. | Chris Welsh | 2.73 | 1980 |
| | | | _ |
| App | pearances | | |
| 1. | Colter Bean | 65 | 2005 |
| 2. | Jay Tessmer | 63 | 2002 |
| 3. | , Dale Polley | 62 | 1997 |
| 4. | , | 60 | 2000 |
| | Jay Tessmer | | |
| 5. | Danny Rios | 58 | 1997 |
| | Royal Clayton | 58 | 1994 |
| 7. | Dave Pavlas | 57 | 1996 |
| | Mike Draper | 57 | 1992 |
| 9. | Eric Gunderson | 56 | 2001 |
| | | | |
| 10. | | 55 | 2007 |
| | Jason Anderson | 55 | 2005 |
| | Darrin Chapin | 55 | 1991 |
| | Curt Kaufman | 55 | 1982 |
| | Paul Boris | 55 | 1981 |
| | raui DUI IS | 55 | 1301 |
| Hits | S | | |
| 1. | Tim Jones | 207 | 1977 |
| | | | |
| 2. | Clay Christiansen | 196 | 1983 |
| 3. | Tyler Cloyd | 188 | 2014 |
| 4. | Bill Fulton | 179 | 1987 |
| 5. | Bob Kammeyer | 178 | 1979 |
| 6. | Shawn Morimando | 177 | 2017 |
| | | | |
| 7. | Bob Kammeyer | 176 | 1980 |
| 8. | Yohan Pino | 175 | 2010 |
| | Roger Erickson | 175 | 1983 |
| | Ed Whitson | 175 | 1977 |
| | | | / / |

| Inni | ings Pitched | | | Т |
|----------|------------------|-------|------|---|
| | Tim Jones | 190.0 | 1977 | |
| | Brandon Knight | 184.2 | | |
| 3. | Dennis Rasmussen | | | |
| 5. | Odell Jones | 181.0 | | |
| - | | | | |
| | Brad Arnsberg | 177.1 | 1986 | |
| 6. | Steve Adkins | 177.0 | 1990 | |
| 7. | Jeff Juden | 176.1 | 1999 | |
| 8. | Bob Kammeyer | 176.0 | 1980 | |
| 9. | , Dave Eiland | 175.1 | 1990 | |
| | Ed Whitson | 175.0 | | |
| 10. | La Willison | 175.0 | 13/7 | |
| Sav | es | | | |
| 1. | Mike Draper | 37 | 1992 | |
| 2. | | 34 | 2000 | |
| | Chris Booker | 30 | 2007 | |
| 4. | | | | |
| | | 28 | 1999 | |
| | Dave Pavlas | 26 | 1996 | |
| 6. | Curt Kaufman | 25 | 1983 | |
| 7. | Josh Judy | 23 | 2011 | |
| 8. | Jose Veras | 21 | 2006 | |
| | Rick Anderson | 21 | 1979 | |
| 10 | Preston Guilmet | 20 | 2013 | |
| 10. | r reston duimet | 20 | 2013 | |
| Con | nplete Games | | | |
| 1. | Bob Kammeyer | 13 | 1980 | |
| | Chris Welsh | 13 | 1980 | |
| 3. | Dave Eiland | 11 | 1990 | |
| э. 4. | Bob Kammeyer | 10 | 1990 | |
| 4. | | | | |
| | Odell Jones | 10 | 1978 | |
| 6. | Brad Arnsberg | 9 | 1987 | |
| | Jim Deshaies | 9 | 1984 | |
| | Paul Mirabella | 9 | 1979 | |
| 9. | Ed Whitson | 9 | 1977 | |
| 5. | Brandon Knight | 8 | 2000 | |
| | | | | |
| | Scott Nielsen | 8 | 1988 | |
| | Dennis Rasmussen | 8 | 1983 | |
| | Tim Jones | 8 | 1977 | |
| Shu | touts | | | |
| 1. | | 4 | 1984 | |
| | | | | |
| 2. | Shawn Morimando | | 2017 | |
| | Dave Eiland | 3 | 1990 | |
| | Wade Taylor | 3 | 1990 | |
| | Scott Nielsen | 3 | 1988 | |
| | Ken Clay | 3 | 1980 | |
| 7. | 19 tied | 2 | 2000 | |
| | | 2 | | |
| Sta | | | | |
| 1. | Brandon Knight | 28 | 2000 | |
| | Brad Arnsberg | 28 | 1986 | |
| | Dennis Rasmussen | | 1983 | |
| 4. | Adam Wilk | 27 | 2018 | |
| 4. | | | | |
| | Corey Kluber | 27 | 2011 | |
| | Tyler Clippard | 27 | 2008 | |
| | Jorge De Paula | 27 | 2003 | |
| | Steve Adkins | 27 | 1990 | |
| | Brian Ryder | 27 | 1981 | |
| | Bob Kammeyer | 27 | 1979 | |
| | | | | |
| | | | | |
| | | | | |
| | | | | |
| | | | | |
| | | | | |
| | | | | |
| | | | | |
| | | | | |
| | | | | |

| ADENS | | | |
|----------|------------------------|----------|------|
| Ear | ned Runs | | |
| 1. | Jeff Juden | 109 | 1999 |
| 2. | Ryan Bradley | 100 | 1999 |
| 3. | Clay Christiansen | 97 | 1983 |
| 4. | Greg Cochran | 96 | 1982 |
| 4. 5. | Ray Ricken | 94 | 1982 |
| 5. 6. | Corey Kluber | 94 93 | 2011 |
| 0. | Yohan Pino | 93 93 | 2011 |
| | Edward Martel | 93 93 | |
| | | | 1992 |
| 9. | Dennis Rasmussen | 92 | 1983 |
| | Odell Jones | 92 | 1978 |
| Hor | ne Runs Allowed | | |
| 1. | Ryan Bradley | 28 | 1999 |
| 2. | David Huff | 27 | 2012 |
| 3. | Tyler Cloyd | 26 | 2014 |
| 4. | Yohan Pino | 25 | 2010 |
| 5. | Adam Plutko | 24 | 2017 |
| 5. | Jeff Juden | 24 | 1999 |
| 7. | Adam Wilk | 24 | 2018 |
| · · · | Denny Lail | 23 | 2018 |
| 9. | Shawn Morimando | | 2000 |
| 9. | Jorge De Paula | 22 | 2017 |
| | Jorge De Paula | | |
| | | 22 22 | 2003 |
| | Chris Nichting | 22 | 1999 |
| Stri | keouts | | |
| 1. | Dennis Rasmussen | 187 | 1983 |
| 2. | Brandon Knight | 173 | 2001 |
| 3. | Odell Jones | 169 | 1978 |
| 4. | Sam Militello | 152 | 1992 |
| 5. | Jeff Juden | 151 | 1999 |
| 6. | Ed Yarnall | 146 | 1999 |
| 7. | Corey Kluber | 143 | 2011 |
| 8. | Dave Righetti | 139 | 1980 |
| 9. | Brandon Knight | 139 | 2000 |
| 5. | Steve Adkins | 138 | 1990 |
| | | 100 | 1000 |
| | lks | | |
| | Dennis Rasmussen | 108 | 1983 |
| 2. | Dave Righetti | 101 | 1980 |
| 3. | Steve Adkins | 98 | 1990 |
| 4. | Brian Ryder | 97 | 1981 |
| 5. | John Pacella | 91 | 1981 |
| 6. | Ray Ricken | 81 | 1997 |
| | , Clay Christiansen | 81 | 1983 |
| 8. | Jeff Juden | 76 | 1999 |
| | Tim Rumer | 76 | 1995 |
| 10. | Alan Mills | 75 | 1991 |
| | | - | |
| | IIP (min. 115.2 IP) | | |
| | Sam Militello | 1.061 | 1992 |
| 2. | Dave Eiland | 1.067 | 1990 |
| 3. | Scott Nielsen | 1.068 | 1988 |
| 4. | Rick Langford | 1.082 | 1988 |
| 5. | Kris Wilson | 1.088 | 2006 |
| | Lee Guetterman | 1.119 | 1988 |
| 7. | Greg Cochran | 1.121 | 1980 |
| 8. | Chris Seddon | 1.130 | 2012 |
| 9. | Ken Clay | 1.130 | 1980 |
| 10. | Mark Hutton | 1.135 | 1993 |
| | | | |
| | | | |
| | | | |



TOP TEN CAREER PITCHING LEADERS

| IS | |
|---|---|
| Dave Eiland | 61 |
| Royal Clayton | 41 |
| Scott Nielsen | 33 |
| David Huff | 32 |
| | 31 |
| | 31 |
| | 30 |
| | 30 |
| | 29 |
| | 27 |
| - | 27 |
| | 24 |
| | 31 |
| | 30 |
| | 27 |
| | 27 |
| | 26 |
| | 25 |
| | 25 |
| | 23 |
| Kirt Ojala | 23 |
| Scott Patterson | 23 |
| Jorge De Paula | 23 |
| (min. 174 IP) | |
| Colter Bean | 2.69 |
| Bob Davidson | 2.69 |
| Josh Tomlin | 2.74 |
| Jeff Johnson | 2.91 |
| Don Cooper | 2.92 |
| | 2.98 |
| | 3.02 |
| | 3.07 |
| | 3.12 |
| | 3.24 |
| • | |
| | 215 |
| | 186 |
| | 177 |
| | 169 |
| | 142 |
| | |
| Sam Marsonek | |
| | 138 |
| Andy Cook | 137 |
| Andy Cook Mike Buddie | 137 134 |
| Andy Cook Mike Buddie Jim Lewis | 137 134 133 |
| Andy Cook Mike Buddie Jim Lewis Dave Eiland | 137 134 |
| Andy Cook Mike Buddie Jim Lewis Dave Eiland | 137 134 133 131 |
| Andy Cook Mike Buddie Jim Lewis Dave Eiland Dave Eiland | 137 134 133 131 748 |
| Andy Cook Mike Buddie Jim Lewis Dave Eiland Dave Eiland Royal Clayton | 137 134 133 131 748 539 |
| Andy Cook Mike Buddie Jim Lewis Dave Eiland Dave Eiland Royal Clayton Dave Wehrmeister | 137 134 133 131 748 539 491 |
| Andy Cook Mike Buddie Jim Lewis Dave Eiland Dave Eiland Royal Clayton Dave Wehrmeister Alex Graman | 137 134 133 131 748 539 491 486 |
| Andy Cook Mike Buddie Jim Lewis Dave Eiland Dave Eiland Royal Clayton Dave Wehrmeister Alex Graman Clay Christiansen | 137 134 133 131 748 539 491 486 450 |
| Andy Cook Mike Buddie Jim Lewis Dave Eiland Dave Eiland Royal Clayton Dave Wehrmeister Alex Graman Clay Christiansen Kirt Ojala | 137 134 133 131 748 539 491 486 450 440 |
| Andy Cook Mike Buddie Jim Lewis Dave Eiland Dave Eiland Royal Clayton Dave Wehrmeister Alex Graman Clay Christiansen | 137 134 133 131 748 539 491 486 450 |
| Andy Cook Mike Buddie Jim Lewis Dave Eiland Dave Eiland Royal Clayton Dave Wehrmeister Alex Graman Clay Christiansen Kirt Ojala | 137 134 133 131 748 539 491 486 450 440 436 413 |
| Andy Cook Mike Buddie Jim Lewis Dave Eiland Dave Eiland Royal Clayton Dave Wehrmeister Alex Graman Clay Christiansen Kirt Ojala Andy Cook | 137 134 133 131 748 539 491 486 450 440 436 |
| Andy Cook Mike Buddie Jim Lewis Dave Eiland Dave Eiland Royal Clayton Dave Wehrmeister Alex Graman Clay Christiansen Kirt Ojala Andy Cook Brandon Knight | 137 134 133 131 748 539 491 486 450 440 436 413 |
| | Alex Graman Bob Kammeyer Jim Lewis Dave Wehrmeister Toru Murata Kirt Ojala Ses Alex Graman Dave Eiland Royal Clayton Dave Wehrmeister Brandon Knight Andy Cook Scott Nielsen Adam Plutko Kirt Ojala Scott Patterson Jorge De Paula Colter Bean Bob Davidson Josh Tomlin Jeff Johnson Don Cooper Wade Taylor Dave Pavlas Scott Nielsen Zach McAllister Jimmy Jones Pavarse Colter Bean Jay Tessmer Royal Clayton Dave Pavlas Frank Herrmann |

| Inn | ings Pitched | |
|----------|----------------------------|----------------|
| | Dave Eiland | 767.0 |
| 1. 2. | Dave Wehrmeister | 523.2 |
| 2. 3. | | 523.2 513.2 |
| | Royal Clayton | |
| 4. | Alex Graman | 494.0 |
| 5. | Andy Cook | 433.2 |
| 6. | Scott Nielsen | 428.0 |
| 7. | Brandon Knight | 427.2 |
| 8. | Clay Christiansen | 420.1 |
| 9. | Kirt Ojala | 419.2 |
| 10. | Jim Lewis | 409.0 |
| Sav | es | |
| 1. | Jay Tessmer | 71 |
| 2. | Dave Pavlas | 57 |
| 3. | Sam Marsonek | 42 |
| 4. | Chris Booker | 38 |
| 5. | Mike Draper | 37 |
| 6. | Shawn Armstrong | 35 |
| 0. | Curt Kaufman | 35 |
| 8. | Rich Monteleone | 35 26 |
| | | |
| 9. | Josh Judy | 25 25 |
| | Jim Lewis | 25 |
| Cor | nplete Games | |
| 1. | Bobb Kammeyer | 23 |
| 2. | Dave Eiland | 19 |
| 3. | Brad Arnsberg | 15 |
| | Scott Nielsen | 15 |
| 5. | Chris Welsh | 13 |
| 6. | Jim Deshaies | 12 |
| | Brandon Knight | 12 |
| | Dennis Rasmussen | 12 |
| 9. | Jamie Werly | 11 |
| 10. | | 10 |
| 20. | Odell Jones | 10 |
| | Dave Righetti | 10 |
| | Ed Whitson | 10 |
| | | 10 |
| | itouts | |
| 1. | | 5 |
| 2. | Brad Arnsberg | 4 |
| | Jim Deshaies | 4 |
| | Dave Eiland | 4 |
| | Scott Nielsen | 4 |
| | Wade Taylor | 4 |
| 7. | Shawn Morimando | 3 |
| | Ken Clay | 3 |
| 9. | 21 tied | 2 |
| Sta | rte | |
| 5ta | r ts Dave Eiland | 127 |
| 1. 2. | | |
| | Alex Graman | 84 65 |
| 3. | Jorge De Paula | 65 |
| 4. | Kirt Ojala | 63 |
| 5. | David Huff | 61 |
| _ | Scott Nielsen | 61 |
| 6. | Ryan Merritt | 60 |
| | Brandon Knight | 60 |
| 8. | Greg Cochran | 58 |
| | Dave Wehrmeister | 58 |
| 10. | Adam Plutko | 55 |
| | Toru Murata | 55 |
| | Adrian Hernandez | 55 |
| | | |
| | | |

| and Duna | |
|--|--|
| ned Runs | |
| Dave Eiland | 292 |
| Dave Wehrmeister | 228 |
| Scott Patterson | 225 |
| Alex Graman | 218 |
| | 215 |
| | |
| | 206 |
| | 204 |
| Jorge De Paula | 194 |
| Greg Cochran | 192 |
| Brandon Knight | 192 |
| ne Runs Allowed | |
| Jorge De Paula | 58 |
| | 56 |
| | 54 |
| | |
| | 49 |
| Ryan Merritt | 45 |
| Toru Murata | 45 |
| Rvan Bradlev | 43 |
| | 43 |
| | 43 |
| | |
| | 43 |
| | |
| Dave Eiland | 437 |
| Alex Graman | 433 |
| Brandon Knight | 392 |
| 0 | 377 |
| | |
| | 341 |
| | 338 |
| Royal Clayton | 307 |
| Corey Kluber | 291 |
| | 283 |
| | 276 |
| - | |
| | 226 |
| | 236 |
| | 189 |
| | 184 |
| Scott Patterson | 181 |
| Jim Lewis | 174 |
| | 172 |
| | |
| | 171 |
| - | 170 |
| Andy Cook | 168 |
| Royal Clayton | 166 |
| IP (min. 174 IP) | _ |
| Josh Tomlin | 1.034 |
| | 1.127 |
| | 1.142 |
| | |
| Carlos Carrasco | 1.157 |
| Dave Eiland | 1.168 |
| | |
| Zach McAllister | 1.183 |
| Zach McAllister | |
| Zach McAllister Bob Davidson | 1.183 |
| Zach McAllister Bob Davidson Kris Wilson | 1.193 1.197 |
| Zach McAllister Bob Davidson | 1.193 |
| | Alex Graman Royal Clayton Andy Cook Kirt Ojala Jorge De Paula Greg Cochran Brandon Knight me Runs Allowed Jorge De Paula Dave Eiland Alex Graman Ryan Merritt Toru Murata Ryan Bradley Brandon Knight Scott Patterson Dave Wehrmeister Alex Graman Brandon Knight Colter Bean Dave Eiland Alex Graman Brandon Knight Colter Bean Dave Wehrmeister Adrian Hernandez Royal Clayton Corey Kluber Jim Lewis Jorge De Paula Iks Dave Wehrmeister Alex Graman Clay Christiansen Scott Patterson Jim Lewis Adrian Hernandez Kirt Ojala Greg Cochran Andy Cook |



| SINGLE SEASON TEAM RECORDS | | | | | | | | |
|----------------------------|-----------------------------------|--------------|---------|----------|-------------------|----------------------------------|--------------------------------|---------------------|
| | BATTING Clipper Seasons Ranked by | | | | | | | ed by |
| | High | Year | Low | Year | | • • | Percenta | |
| At Bats | 4,945 | 2010 | 4,421 | 1980 | 1. | 1992 ^{GC} | 95-49 | .660 |
| Runs | 898 | 1983 | 498 | 1988 | 2. | 1981 ^{GC} | 88-51 | .633 |
| Hits | 1,407 | 2010 | 1,099 | 1980 | 3. | 1979 ^{GC} | 85-54 | .612 |
| Singles | 931 | 2010 | 707 | 2019 | 4. | 2011 ^{GC} | 88-56 | .611 |
| Doubles | 305 | 1999 | 190 | 1980 | 5. | 1996 ^{GC} | 85-57 | .599 |
| Triples | 61 | 1995 | 18 | 2009 | 6. | 1990 ^{RU} | 87-59 | .596 |
| Home Runs | 213 | 2019 | 70 | 1988 | 7. | 1980 ^{GC} | 83-57 | .593 |
| Total Bases | 2,343 | 1998 | 1,598 | 1988 | | 1983 | 83-57 | .593 |
| Sacrifice Hits | 77 | 1980 | 7 | 2019 | 9. | 1991 ^{GC} | 85-59 | .590 |
| Sacrifice Flies | 62 | 1983 | 26 | 1978 | 10. | 1984 | 82-57 | .590 |
| Stolen Bases | 193 | 1977 | 47 | 1981 | 11. 12. | 1999 2019^{cc} | 83-58 | .589 |
| Caught Stealing | 100 | 1991 | 24 | 2011 | 13. | 2019 ^{cc} | 81-59 83-61 | .579 .576 |
| Walks | 741 | 1983 | 388 | 2002 | 14. | 2015 | 82-62 | .576 |
| Strikeouts | 1,392 | 2019 | 634 | 1979 | 14. | 1982 | 79-61 | .564 |
| Hit by Pitch | 75 | 2004 | 20 | 1984 | 16. | 1982 | 78-62 | .557 |
| RBI | 826 | 1983 | 449 | 1988 | 17. | 1997 ^{RU} | 79-63 | .556 |
| Average | .289 | 1999 | .242 | 1988 | 18. | 2004 | 80-64 | .556 |
| Slugging Pct. | .473 | 1999 | .340 | 1988 | 19. | 1987 ^{GC} | 77-63 | .550 |
| On Base Pct. | .383 | 1981 | .304 | 1988 | 20. | 2010 ^{GC} | 79-65 | .549 |
| Grounded into DP | 149 | 2010 | 85 | 1984, 19 | | 2014 | 79-65 | .549 |
| Left on Base | 1,090 | 1982 | 925 | 1977 | 22. | 1985 ^{RU} | 75-64 | .540 |
| Shutouts | 15 | 2013 | 3 | 1994 | 23. | 2005 | 77-67 | .535 |
| | 6 | ITCHING | | | 24. | 2003 | 76-68 | .528 |
| | High | Year | Low | Year | 25. | 1989 | 77-69 | .527 |
| ERA | 5.08 | 1983 | 2.92 | 1980 | 26. | 2018 | 73-67 | .521 |
| Saves | 55 | 1983 | 2.92 | 1978, 80 | 27. | 1994 | 74-68 | .521 |
| Strikeouts | 1,291 | 2019 | 621 | 1978, 80 | 28. | 2012 | 75-69 | .521 |
| Walks | 638 | 1983 | 356 | 1996 | | 2000 | 75-69 | .521 |
| Home Runs | 198 | 2019 | 66 | 1990 | 30. | 1995 | 71-68 | .511 |
| Shutouts | 16 | 1990, 2016 | 2 | 2009 | 31. | 2017 | 71-71 | .500 |
| Complete Games | 49 | 1980 | 0 | 2005 | 32. | 2013 | 71-73 | .493 |
| Innings Pitched | 1,287.0 | 2013 | 1,166.2 | 1978 | 33. | 2008 | 69-73 | .486 |
| Runs | 788 | 1983 | 477 | 1980 | 34. | 2006 2001 | 69-73 67-76 | .486 .469 |
| Earned Runs | 694 | 1983 | 388 | 1980 | 35. | 1998 | 67-77 | .409 |
| Hits | 1,407 | 2009 | 1,012 | 1980 | 37. | 1998 | 65-75 | .403 |
| Hit Batters | 80 | 2005 2019 | 17 | 1987 | 38. | 1988 | 65-77 | .458 |
| Wild Pitches | 84 | 1995 | 32 | 1987 | 39. | 1986 | 62-77 | .446 |
| What heres | | | 52 | 1507 | 40. | 2007 | 64-80 | .444 |
| | | DEFENSE | | | 41. | 1978 | 61-78 | .439 |
| | High | Year | Low | Year | 42. | 2002 | 59-83 | .415 |
| Fielding Pct. | .984 | 2017 | .965 | 1978 | 43. | 2009 | 57-85 | .401 |
| Errors | 178 | 1978 | 80 | 2017 | | At | Home | |
| Double Plays | 157 | 1984 | 102 | 1978 | В | est: 49-22 | 2 (.690), 1 | .996 |
| | MISCELLA | NEOUS RECOR | DS | | W | orst: 29-4 | ()/ | 1998 |
| | High | Year | Low | Year | | | <u>ne Road</u> | |
| Players Used | 83 | 2019 | 32 | 1980 | | est: 49-23 | | |
| Extra Inning Games | 21 | 2013 | 7 | 1994 | VV | orst: 26-4 | 3 (.377), <u>st Streaks</u> | |
| Attendance | 666,797 | 2009 | 324,510 | 1978 | Wi | in- 16, 19 | | |
| | | | | | | , | | |
| | | | | | Lo | ss- 9, 197 | | 3/18) |



SINGLE GAME RECORDS

Теам

| Most Runs/Game, Clippers |
|----------------------------|
| Most Runs/Game, Opponent |
| Most Runs/Inning, Clippers |
| Most Runs/Inning, Opponent |
| Most Hits/Game, Clippers |
| Most Hits/Game, Opponent |
| Most Hits/Inning, Clippers |
| Most HR/Game, Clippers |
| Most HR/Game, Opponent |
| Most HR/Inning, Clippers |
| Most Consecutive HR |
| Most SB/Game, Clippers |
| Most SB/Game, Opponent |
| |

26 5/3/97 at Norfolk

- 21 4x, 7/6/17 vs. Indianapolis
- 11 4x, 6/1/09 vs. Norfolk
- 12 3x, 8/3/97 vs. Rochester
- 30 5/3/97 at Norfolk
- 25 7/10/00 at Durham
- 11 2x, 5/28/93 vs. Charlotte
- 7 7/13/01 vs. Richmond
- 7 2x, 7/6/17 vs. Indianapolis
- 5 6/3/05 at Buffalo
- 4 6/3/05 at Buffalo
- 9 7/11/91 vs. Scranton/WB
- 8 2x, 6/7/97 vs. Toledo

INDIVIDUAL

| Most Hits | 6 | 2x, Matt Howard, 5/3/97 at Norfolk |
|------------------|----|---|
| Most Runs | 5 | 4x, Ezequiel Carrera, 6/5/12 vs. Buffalo |
| Most RBI | 10 | Chad Huffman, 4/21/11 vs. Louisville |
| Most Doubles | 3 | 32x, Bobby Bradley, 4/16/19 at Louisville |
| Most Triples | 2 | 24x, Eric Haase, 8/2/19 at Indianapolis |
| Most HR | 3 | 12x, Eric Stamets, 6/16 vs. Gwinnett |
| Most Total Bases | 14 | Dave Silvestri, 4/22/94 at Ottawa (2B, 3HR) |
| Most SB | 4 | 5x, Oscar Mercado, 4/17/19 at Louisville |
| Most Strikeouts | 18 | Randy Keisler, 6/3/01 vs. Buffalo |

| MISCELLANEOUS | |
|---------------|--|
|---------------|--|

| 6 | 5x, 6/9/04 vs. Rochester |
|--------|--|
| 21 | 6/10/85 vs. Syracuse (W, 8-7) |
| 5:38 | 8/6/97 vs. Richmond (18 innings) |
| 4:10 | 7/12/90 at Indianapolis (W, 18-10) |
| 1:46 | 4x, 5/16/05 at Syracuse (L, 3-0) |
| 1:16 | 5/17/78 vs. Charleston (L, 1-0) |
| 20,131 | 7/17/80 vs. Rochester (L, 7-3) |
| 44,510 | 5/27/91 at Denver (W, 5-1) |
| | 21 5:38 4:10 1:46 1:16 20,131 |

