OMAHA STORM CHASERS GAME NOTES VS. LOUISVILLE BATS

RHP Chandler Champlain (0-0, 21.00 ERA) vs. RHP Aaron Wilkerson (0-1, 21.50 ERA)

Saturday, April 5, 2025 | Game #7 | Home Game #4

2:05 p.m. CT First Pitch | Werner Park | Papillion, Nebraska

Radio: News Talk 1290 KOIL | Video: Bally Sports Live, MiLB.TV

3-2



Triple-A Affiliate of the Kansas City Royals | 12356 Ballpark Way, Papillion, Nebraska 68046 | (402) 738-5100 | omahastormchasers.com | @OMAStormChasers

Q		UPCOMING SCH			
UPCOMING GAMES	OPPONENT	TIME (CT)	PROBABLE PITCHERS		
Sunday, April 6	LOUISVILLE	2:05 p.m. CT	RHP Luinder Avila (0-0, 1.59 ER	A) vs. LHP Andrew	/ Abbott (0-0, 3.18 ERA)
Monday, April 7	off (travel to Sain	t Paul, Minnesota)			
Tuesday, April 8	@ St. Paul	6:37 p.m. CT	LHP Noah Cameron (1-0, 1.80 E	RA) @ TBD	
Wednesday, April 9	@ St. Paul	6:37 p.m. CT	RHP Thomas Hatch (0-0, 1.80 El	RA) @ TBD	
THE MAN	ECHUR	7	VECTERDAVIC CAME	đ	AT A CLANCE

Q	5			THE MA	TCHUI	P		
				PARENTHESES = IN				
(48				48
.2	72 (6тн)	<	AVG	.247 (10тн)	4.75 (12тн)	<	ERA	6.38 (20тн)
4	I3 (4тн)	<	R	40 (бтн)	1.30 (^T 7TH)	<	WHIP	1.58 (15тн)
53	3 (^т 10тн)		Н	> 57 (^т 5тн)	.221 (7тн)	<	AVG	.272 (15тн)
1	1 (1st)	<	HR	7 (^т 6тн)	53.0 (^т 13тн)		IP >	60.2 (8тн)
3	7 (2 _{ND})	<	BB	29 (7тн)	44 (7тн)	<	Н	64 (18тн)
5	6 (6тн)	<	K	73 (17тн)	31 (12тн)	<	R	46 (20тн)
1.	2 (T3RD)	<	SB	5 (^т 13тн)	5 (^т 8тн)	<	HR	14 (20тн)
.3	91 (2 _{ND})	<	OBP	.336 (10тн)	25 (6тн)	<	BB	32 (^т 15тн)
.5	13 (1st)	<	SLG	.407 (8тн)	64 (^т 10тн)	<	K	50 (17тн)
.9	04 (1st)	<	OPS	743 (10тн)	$0 (^{T}4TH)$	_	SHO -	0 (T4TH)

OMAHA vs. IOWA All-Time vs. Louisville . 161-164 (.495) All-Time in Omaha (Since 2021)22-18 (.550) All-Time in Louisville (Since 2021) 9-15 (.375) 2025 vs. Louisville......3-1 (.750) in Omaha. .3-1 (.750) ..0-0 (.---) in Louisville. DATE SITE RESULT WIN LOSS SAVE 4/1/25 OMA L, 7-3 A. Busenitz S. Cruz 4/2/25 OMA W. 12-6 N. Cameron C. Petty 4/3/25 OMA W, 5-3 J. Fernandez A. Busenitz 4/4/25 OMA W, 8-2 T. Guerrero D. Parrish 4/5/25 OMA 2:05 PM CT 4/6/25 OMA 2:05 PM CT 5/6/25 LOU 5:05 PM CT 5/7/25 LOU 10:05 AM CT 5/8/25 LOU 5:35 PM CT 5/9/25 LOU 6:15 PM CT 5/10/25 LOU 6:15 PM CT 5/11/25 LOU 12:05 PM CT 7/29/25 OMA 7:05 PM CT 7/30/25 OMA 12:05 PM CT 7/31/25 OMA 7:05 PM CT 8/1/25 OMA 7:05 PM CT 8/2/25 OMA 6:05 PM CT 8/3/25 OMA 5:05 PM CT

5 Omaha players appear on a		
PLAYER (Position)	₽ ipeline	👊 Baseball Americ
Noah Cameron (LHP)	Royals No. 5	Royals No. 8
Luinder Avila (RHP)	Royals No. 19	Royals No. 22
Chandler Champlain (RHP)	Royals No. 20	Royals No. 13

Royals No. 24 Royals No. 25

Tyson Guerrero (LHP)

Tyler Gentry (OF)

RAISING ROYALT

SB REDS	ON THE KIS	_
5 Louisville players appear of	n a Top-30 Reds pros _i	pects ranking
PLAYER (Position)	Pipeline	Baseball America
Chase Petty (RHP)	Reds No. 6	RedsNo.3/MLBNo.98
Luis Mey (RHP)	Reds No. 20	Reds No. 16
Zach Maxwell (RHP)	Reds No. 23	Reds No. 15
Tyler Callihan (INF)	Reds No. 29	Reds No. 21
Lyon Richardson (RHP)	-	Reds No. 28

REDS ON THE RISE

_		44	ND	AI	2,	9.1	MI-						
	1	2	3	4	5	6	7	8	9	R	Н	Е	LC

3	Louisville	0	0	0	0	0	0	0	0	2	2	2	1	4
70	Omaha		1	0	1	5	0	0	0	х	8	9	1	11

WIN: Tyson Guerrero (1-1) | LOSS: Drew Parrish (0-1) | SAVE: None

NOTES AND NUGGETS

BAM BAM CAM

Shortstop **Cam Devanney** won Thursday's game with a walk-off two-run hom his league-leading 4th home run of the year.

- Devanney is the Minor League leader in home runs (4) ... he is tied for t International League lead in total bases (22) and extra-base hits (5).
- Among qualified hitters, Devanney leads the league in slugging percentar (1.100) and OPS (1.642), while ranking 3rd in batting average (.450) and 4th on-base percentage (.542).
- Cam's walk-off homer Thursday was the 32nd in the Modern Omaha era (sin 2005) ... it was the Storm Chasers' 3rd walk-off win over Louisville (since 2021)

RAVING ABOUT JOHN

Outfielder John Rave has once again thrived hitting out of the leadoff spot f

- Rave is the Minor League leader in runs scored (10), while tied 4th in steals (4) 10 runs scored becomes more impressive when considering he's reached ba 11 times (5 hits and 6 walks) in 29 plate appearances (.407 OBP).
- Rave has scored at least one run in every game and twice has scored 3 rui (March 29 @ lowa and April 2 vs. Louisville).
- When leading off innings this season, Rave is 5-for-9 (.556) ... he has led off ty games this week with home runs, hitting leadoff homers on Tuesday and Frida

WALK IT OUT...

Omaha's 37 walks to begin the season rank 2nd in the International League and a 4th in Minor League Baseball.

- Infielder Nick Loftin has drawn 10 walks, tied for the most in the Minor League... he's drawn at least one walk in all 6 games, with multiple walks in 3 games.
 Last year, just two Omaha hitters drew a walk in 6 or more straight game Logan Porter in 7 straight (May 18 to 31) and John Rave (June 29 to July 4).
- Loftin's .517 on-base percentage ranks 2nd on Omaha, behind Devanney (.54 ... Nick has reached base multiple times in each of the last 5 games.

RIDING THE CYCLE

Wednesday, Omaha outfielder **Drew Waters** hit for the cycle, the Storm Chase first since 2014 and just the fourth cycle in modern Omaha history (since 2005).

- Waters legged out an infield single in the 1st inning ... he tripled in a run in the 3rd ... in the 4th, his third at-bat of the day, Waters sped around the bases for a inside-the-park homer, a three-run shot that increased Omaha's lead to 7-2 after striking out in the 6th, he had one more chance to finish his cycle in the 8 and connected on an RBI double to complete the cycle.
- The last Triple-A Omaha player to hit for the cycle was **Jimmy Paredes**, on M 12, 2014 vs. New Orleans ... he started that game 0-for-2, but hit a grand sla in the 4th inning, tripled in the 6th, doubled in the 7th and singled in the 8th
- Prior to Wednesday, Waters had come one hit shy of the cycle 15 times, includir 6 times alone in 2024 ... once he needed a single, 8 times he needed a triple ar 6 times he needed the home run ... he had the double in all 15 instances, which wound up being the final hit he needed on Wednesday.
- In Waters' cycle, his home run was an inside-the-parker ... the last time th happened in Major League Baseball history was over 80 years ago, on July 1943, by **Leon Culberson** of the Boston Red Sox.

SEASON 56

Omaha began the 56th season in franchise history last week against the I-Cubs a Principal Park in Des Moines, Iowa ... this is the 14th season in the Storm Chasers en

- Omaha is coming off a 2024 campaign in which they went 89-59 (.601 winning percentage) to finish 1st in the 20-team International League during the regular season, before going on to win the International League Championship Series.
- The 2024 Chasers set a franchise wins record for wins in a season, passing the 86-win 1990 Omaha Royals that won the Triple-A Classic (national championship).

WE ARE THE CHAMPIONS

Omaha enters 2024 as the defending champions of the International League.

- Winners of the 1st half (49-24 record), Omaha hosted the 2nd-half Champion Columbus Clippers (Cleveland Triple-A affiliate) in the International League Championship Series ... after dropping Game 1 to Columbus 3-2, Omaha came back to win Game 2 in 11 innings, 5-4, before winning Game 3 by a score of 7-3.
- 2024 marked Omaha's 8th league championship as a Triple-A Club, having won 4 American Association titles (1969, 1970, 1978, 1990), 3 Pacific Coast League championships (2011, 2013, 2014) and now an International League title. ... Omaha is the first club to win a league championship in 3 different Triple-A leagues.

	S AT A G	iLAN	CE	
		EAKS		
LO	Current Streak			W3
4_	Longest Win Streak			W3
11	Longest Loss Streak			L1
	J			
	REC	CENT		
	Last 5 Games			4-1
	Last 10 Games			
	Last 20 Games			4-2
ner,				
	SPLIT S			
the	1st Half	•••••	•••••	4-2
	2nd Half			0-0
ige i in		_ ,		
		E/AWA		
nce	Home Games			
۱).	Away Games			1-1
		TOTAL	HOME	ROAD
for	Longest Win Streak	W3	W3	W1
	Longest Loss Streak	L1	L1	L1
l)	Longest Loss Stream			
ase	Night Games (5 PM OR LATER)	2-2	2-1	0-1
ıns	Day Games (BEFORE 5 PM		1-0	1-0
wo	March	1-1		1-1
lay.	April	3-1	3-1	0-0
	May	0-0	0-0	0-0
are	June	0-0	0-0	0-0
	July	0-0	0-0	0-0
ues	August	0-0	0-0	0-0
ies:	September	0-0	0-0	0-0
ies:	D. Kala	0.0		0.0
42)	vs. Buffalo vs. Charlotte	0-0 0-0	0-0	0-0
	vs. Columbus	0-0	0-0	0-0
	vs. Durham	0-0	0-0	0-0
ers'	vs. Indianapolis	0-0	0-0	0-0
	vs. lowa	1-1	0-0	1-1
the	vs. Lehigh Valley	0-0	0-0	
an	vs. Louisville	3-1	3-1	0-0
2 8th	vs. Norfolk	0-0	0-0	
Juli	vs. Salt Lake	0-0		0-0
1ay	vs. St. Paul	0-0	0-0	0-0
am	vs. Syracuse	0-0		0-0
٦.	vs. Toledo	0-0	0-0	0-0
ing ind				
ich	on Tuesday	0-1	0-1	0-0
	on Wednesday	1-0	1-0	0-0
hat	on Thursday	1-0	1-0	0-0
/ 3,	on Friday	1-1	1-0	0-1
	on Saturday	1-0	0-0	1-0
	on Sunday	0-0	0-0	0-0
at era.	<u>~</u>			
. i a .	A DC CHA	TIES	ICEC	

ABS CHALLENGES TEAM TOTAL WON LOST RATE													
TEAM	TOTAL	WON	LOST	RATE									
Омана	14	6	8	43%									
O PPONENTS	11	6	5	55%									

ON THIS DAY...

RECORD ON APRIL 5 (SINCE 2000): 6-10, L2 LAST WIN: 4/5/22 @ Indianapolis, W 4-1 **LAST LOSS:** 4/5/24 @ COLUMBUS, L 8-5





TODAY'S STARTING PITCHER

					CHAN	IDLER CI	HAMPLA	IN'S SPL	ITS					
					2024						CAREER	}		
PLIT	IP	Н	R	ER	K BB	HR	ERA P	IP	Н	R EF		ВВ	HR E	RA P
ome			- :			-		195.1	211	124 11		55		.48 3062
way	3.0	7	7	7	4 4	1	21.00 72		181	97 87		75		1.15 3082
ay	3.0	7	7	7	4 4	1	21.00 72		125	74 72		31		.52 1599
light	-	-	-	-		-		284.2	267	147 13		99		.24 4545
s Left	1.1	1	-	-	3 1	1	- 23	160.0	165		169	59	25	- 2669
s Right	1.2	6	-	-	1 3	0	- 49		227			71	27	- 3486
March	3.0	7	7	7	4 4	1	21.00 72		7	7 7	4	4		1.00 72
\pril	-	-	-	-		-		50.0	48	29 26		12		.68 787
Лay	-	-	-	-		-		77.2	51	18 17		17		.97 1175
une	-	-	-	-		-		70.1	81	46 42		28		.37 1152
uly	-	-	-	-		-		59.0	54	36 35		24		.34 979
August	-	-	-	-		-		81.2	103	57 53		22		.84 1274
September	-	-	-	-		-		42.1	48	28 26		23		.53 705
October	-	-	-	-		-		-	-		-	-	-	
					CHANDLE	р снам	DI A INUC	ADCENIA	I /2025					
					CHANDLE	K CHAM	PLAIN 5	AKSENA	L (2025)			STATCAS	t T
PITCH	USAGE	P	S	B WHIFF	S STRIKE %	WHIFF %	ZONE %	so	OPS	AVG	HR	VELO	RPM	HORIZBR
our-seam FB	31.9%	23	14	9 5	61.0%	41.7%	39.1%	2	1.229	.200	1	93.4	2194	4.6
Slider	26.4%	19		10 2	47.0%	33.3%	36.8%	1	.900	.400	0	87.6	2310	-3.9
inker	22.2%	16	9	7 1	56.0%	16.7%	43.8%	0	2.000	1.000	0	92.4	2131	12.6
Curveball	9.7%	7	3	4 0	43.0%	0.0%	42.9%	0	.000	.000	0	77.9	2488	-10.1
:hangeup	8.3%	6	3	3 1	50.0%	100.0%	50.0%	1	.000	.000	0	85.9	2008	12.1
weeper	1.4%	1	0	1 0	0.0%	No Swings	100.0%	0	.000	.000	0	82.7	2389	-5.1
					LAS	T TIME OU	JT: 3/29/20)25 @ IOW	/A					
ITCH	USAGE	Р	S	B WHIFE	S STRIKE %	WHIFF %	ZONE %	SO	OPS	AVG	HR	VELO	STATCAS RPM	ST HORIZBR
our-seam FB	31.9%	23	14	9 5	61.0%	41.7%	39.1%	2	1.229	.200	1	93.4	2194	4.6
Slider	26.4%	19		10 2	47.0%	33.3%	36.8%	1	.900	.400	0	87.6	2310	-3.9
inker	22.2%	16	9	7 1	56.0%	16.7%	43.8%	Ö	2.000	1.000	0	92.4	2131	12.6
urveball	9.7%	7	3	4 0	43.0%	0.0%	42.9%	Ö	.000	.000	0	77.9	2488	-10.1
hangeup	8.3%	6	3	3 1	50.0%	100.0%	50.0%	1	.000	.000	0	85.9	2008	12.1
weeper	1.4%	1	0	1 0	0.0%	No Swings	100.0%	0	.000	.000	0	82.7	2389	-5.1
							. VS RIGH	Γ. 2025						
											,		STATCAS	
PITCH	USAGE	P	S	B WHIFE		WHIFF %	ZONE %	so	OPS	AVG	HR	VELO	RPM	HORIZBR
our-seam FB	24.5%	12	6	6 2	50.0%	33.3%	25.0%	0	.500	.000	0	93.0	2172	4
lider	30.6%	15	7	8 1	47.0%	25.0%	33.3%	11	1.000	.500	0	87.7	2323	-3.9
Sinker	30.6%	15	9	6 1	60.0%	16.7%	46.7%	0	2.000	1.000	0	92.4	2127	12.4
Curveball	12.2%	6	2	4 0	33.0%	0.0%	33.3%	0	.000	.000	0	77.7	2480	-9.4
weeper	2.0%	1	0	1 0	0.0%	No Swings	100.0%	0	.000	.000	0	82.7	2389	-5.1
						ARSENA	L VS LEFT	, 2025						
ITCH	USAGE	Р	S	B WHIFF	S STRIKE %	WHIFF %	ZONE %	SO	OPS	AVG	HR	VELO	STATCAS RPM	ST HORIZBR
our-seam FB	47.8%	11	8	3 3	73.0%	50.0%	54.5%	2	1.666	.333	1	93.8	2217	5.2
Slider	17.4%	4	2	2 1	50.0%	50.0%	50.0%	0	.500	.000	0	87.4	2260	-4
inker	4.3%	1	0	1 0	0.0%	No Swings	0.0%	0	.000	.000	0	93.7	2199	16
Curveball	4.3%	1	1	0 0	100.0%	No Swings	100.0%	0	.000	.000	0	78.8	2534	-14.1
Changeup	26.1%	6	3	3 1	50.0%	100.0%	50.0%	1	.000	.000	0	85.9	2008	12.1
												, 33.7	2000	12.1
N AVED			A.D.		ILLE BATT						IDC	A) (C	600	61.6
LAYER	G		AB	H	HR	RBI	2B	3B	so	BB	IBB	AVG	OBP	SLG
yler Callihan	1		1	0	0	0	0	0	0	1	0	.000	.500	.000
J. Higgins	2		6	1	0	•	1	0	1	0	0	.167	.167	.333
lece Hinds	2		6	1	0	1	1	0	1	0	0	.167	.167	.333
van Johnson	2		2	0	0	0	0	0	1	2	0	.000	.500	.000
evi Jordan	2		5	2	0	0	1	0	1	0	0	.400	.400	.600
loelvi Marte	1		3	0	0	0	0	0	2	0	0	.000	.000	.000
dwin Ríos	3		8	0	0	1	0	0	4	0	0	.000	.000	.000
Francisco Urbaez	1		2	1	0	0	0	0	0	0	0	.500	.500	.500

CHANDLER CHAMPLAIN SCOUTING REPORT

MLB Pipeline

Davis Wendzel

Eric Yang

Scouting grades: Fastball: 50 | Curveball: 50 | Slider: 50 | Changeup: 45 | Control: 50 | Overall: 40

A well-regarded high school pitching prospect, Champlain honored his Southern California commitment in 2018 and stayed close to home. Three years later, the Yankees selected him in the ninth round of the 2021 Draft and then traded him to the Royals as part of a three-pitcher package for Andrew Benintendi in 2022. Champlain returned to Ďouble-A in '24 and showed he had mastered it with a 3.50 ERA, a 0.92 WHIP and a 34.5% strikeout rate in seven starts. The move to Triple-A was more challenging; Champlain made 28 appearances (27 starts) there for a 5.61 ERA, 15.5% strikeout rate and a 1.56 WHIP while batters hit .283 against him

Champlain's average cutting fastball sits 91-94 mph, touching 97 in 2024. He spins the ball well and has improved his upper-70s curveball into a solid weapon. That pitch is different from his low- to mid-80s slider which has good depth and got some chase in '24 in a limited sample. Champlain also shows a cutter, which could be an out pitch eventually because of his natural movement, and his mid-80s changeup is still a work in progress, as it has been for several years. The lack of a pitch against lefties has hindered Champlain as he's faced better hitters. He has some effort in his delivery which affects his command at times, but he showed up to Spring Training over 10 pounds lighter.

Champlain has the look and mentality of a workhorse on the mound and has proven durable in the Minors, throwing 135 and 140 innings the past two seasons respectively. But he'll need to develop a weapon against lefties for him to reach his ceiling, otherwise there's thought he would have more in the tank as a multi-inning reliever with a fastball-curveball combination. He wasn't added to the 40-man when eligible for the Rule 5 Draft, but he'll return to Triple-A, be part of the Royals' depth and could make his debut in '25.

Baseball America

0

.400

1.000

.400

1.000

.400

1.000

Scouting Grades: Fastball: 55 | Curveball: 60 | Slider: 50 | Changeup: 45 | Cutter: 45 | Control: 50

Track Record: Champlain was off to a good start in his return to Double-A in his second full year in the Royals organization since being acquired from the Yankees midway through 2022. In seven starts with Northwest Arkansas, the most noticeable statistic was an impressive 12 strikeouts per nine innings compared to just 1.8 walks. His promotion to Triple-A Omaha proved to be more challenging for Champlain. His strikeout rate decreased to 6.2 per nine innings, his walk rate rose to 4.0 and opponents hit .282 with 17 home runs in 104.1 innings.

Scouting Report: Champlain's four-seam fastball comes to the plate on a downward angle, sits 92-94 mph and touches 97—but he struggled to command it when he got to Triple-A. His 76-80 mph curveball improved enough in 2024 to be graded a plus pitch. At times it looked like one of the better benders in the minor leagues and misses plenty of bats in the zone with 12-to-6 shape and great finish. The slider is a distinct pitch from the curveball, averaging 85 mph with good depth. Champlain rounds out his repertoire with an 85 mph changeup and 86 mph cutter, both still in development. There's not a lot of athleticism in his delivery, making it more difficult to repeat and affecting his command.

The Future: Champlain projects as a big-bodied back-of-the rotation starter, although his stuff would tick up in shorter stints if he moved to the bullpen. He was not added to the 40-man roster when eligible after the 2024 season.





TODAY'S STARTING PITCHER





#56 CHANDLER CHAMPLAIN

BATS RIGHT THROWS RIGHT HEIGHT 6'4"

FULL NAME Chandler Jay Champlain (SHAM-PLAIN)

BORN July 23, 1999 in Mission Viejo, California (Age 25)

ACQUIRED July 27, 2022 – Traded from New York (AL) with T.J. Sikkema and Beck Way to Kansas City in exchange for <u>Andrew Benintendi</u>

DRAFTED Round 9 - 2021 (273RD Overall, New York Yankees)

COLLEGE University of Southern California (Los Angeles, Calif.)

HIGH SCHOOL Santa Margarita HS (Rancho Santa Margarita, Calif.)

SEASON WITH STORM CHASERS 2^{MD} Season

MLB SERVICE TIME (Entering 2024) 0 000

TODAY'S START

- Champlain is making his **2nd start with Omaha** this season ... made Omaha's 2025 Breaking Roster, after ending the 2024 season in Triple-A with the Storm Chasers.
- Playing his 5th professional season this year, his 4th in the Royals system after being drafted by the Yankees.
- Has almost exclusively been a starter in his career, with 75 starts in 78 career Minor League appearances.
- Ranked by MLB Pipeline as the No. 20 Royals prospect.
- Ranked by Baseball America as the No. 13 Royals prospect.

RSENAL

4-SEAM • 93.5MPH | CURVEBALL • 77.2 MPH | SLIDER • 86.7 MPH | CHANGEUP • 85.3 MPH | SINKER • 92.4 MPH

LAST OUTING: Saturday, March 29 @ Iowa

Started Omaha's second game of the season ... worked a 1-2-3 1st inning, but after retiring the first batter of the 2nd, allowed 6 straight to reach, with 2 runs scoring on 3 singles and 3 walks ... pitched a 1-2-3 3rd inning, but could not get an out in the 4th inning, allowed the first 5 to reach, on three singles, a 3-run homer by Reese McGuire and a walk to a first 5 and 5 first 5 for each, on three singles, a 3-run homer by Reese McGuire and a walk to a first 5 for each first 5 for each country. a walk to cap a four-run frame and end his afternoon.

2025 HIGHLIGHTS

Made 2 Cactus League appearances (2 starts) for the Royals in Major League Spring Training, as a non-roste invitee ... allowed 4 earned runs over 3.1 innings (10.80 ERA), with 4 hits, 4 walks and 4 strikeouts.

CAREER NOTES

2024

- Made 28 starts between Northwest Arkansas (AA) and Omaha, including 1 postseason start with the Chaser ... opened the season at Double-A and made 7 starts before being promoted to Triple-A on May 20, finishing the year in Omaha.
- Led Storm Chasers pitchers in home runs allowed (17), runs allowed (68), walks allowed (68) and tied for the most hits allowed (17)... ranked 2nd among Omaha pitchers in regular season starts (20) and innings (104.1).
 Ranked 1st among Royals Minor Leaguers in starts (27) and innings (140.1).... 120 strikeouts were the 4th-most among Royals farmhands behind Noah Cameron (149), Tyson Guerrero (123) and Steven Zobac (123).
- Made 9 quality starts, 3 in Double-A and 6 in Triple-A ... 4 of 9 quality starts came in a 5-start outing between May 9 and June 5, his final 2 with NWA and 2 of his first 3 with Omaha.
- Worked career-best 12.1-inning scoreless streak that spanned his last two starts in Double-A, May 9 vs Springfield (STL) and May 15 @ Arkansas (SEA), striking out 17 between the two.
- Made the first postseason start of his career on September 25 vs. Columbus (CLE), Game 2 of the Internationa League Championship Series ... allowed 2 solo homers in 5.0 innings.

- Split the season between Quad Cities (A+) and Northwest Arkansas (AA), combined to go 11-8 with a 3.33 ERA (50 ER in 135.1 IP) and 125 strikeouts over 25 starts.
- Opened the year in High-A and made 6 quality starts of his 11 River Bandits starts, added 7 more quality starts of his 14 Naturals starts ... 13 quality starts were the most of any Royals Minor Leaguer, tied for the 3rd-mos in the Minors.
- On May 5 @ Great Lakes (LAD), threw 6.0 shutout innings with just 1 hit and 2 walks while striking out 7 ... fo his effort, was named the Midwest League's Pitcher of the Week.
- Threw a career-high 8.0 innings with 8 strikeouts on August 2 @ Springfield (STL), held the Cardinals to 2 runs
- Fired a pair of scoreless starts with the Naturals, including 6.0 hitless innings on July 27 @ Arkansas (SEA) .. recognized as the Texas League Pitcher of the Week for this start.

- Pitched 16 games for the Tampa Tarpons (A) before being acquired by the Royals as part of the return OF <u>Andrew Benintendi</u> ... finished the year pitching 8 games for Quad Cities (A+), where he pitched in 8 games (7 starts) ... pitched in 24 games (22 starts) between the two teams in his first pro season, with a 5.98 ERA (70 ER in 105.1 IP) and 116 strikeouts.
- Threw a season-high 6.1 innings in the Minor League Field of Dreams Game on August 9 vs. Cedar Rapids (MIN) in Dyersville, lowa ... allowed 2 runs with 0 walks and 7 strikeouts, pitching for the "Davenport Blue Sox."

2021

Drafted by the New York Yankees out of the University of Southern California (USC) ... did not pitch in his first summer after the draft, worked with the Yankees to refine his pitches.

COLLEGE (UNIVERSITY OF SOUTHERN CALIFORNIA, 2019-2021)

Pitched collegiately at USC and went 5-8 with a 5.31 ERA (75 ER in 127.0 IP) and 107 strikeouts in 36 games (21 starts) over three years with the Trojans (Pac-12).

MISCELLANEOUS

- 2018: Graduated from Santa Margarita Catholic High School ... played three years of varsity baseball and was a three-time All-Trinity League selection.
 A 2017 Under Armour All-American, pitched a scoreless 7th inning on July 29 at Wrigley Field ... was teammates on the National Team with fellow Royals Minor Leaguer <u>Jordan Groshans</u>, as well as future big leaguers <u>Triston</u> Casas, Bo Naylor and Kumar Rocker.
- Selected by the Los Angeles Angels in the 38th round of the 2018 MLB Draft but elected not to sign and instead pursue his education and play collegiately at USC.
- Father, Jay, was a 1981 letterman on the USC football team, a member of the Trojans' 1978 National Championship squad ... mother (Robyn) and brother (Jayson) also attended USC.

SEASON & CAREER HIGHS													
2025 S	EASON		PRO C	AREER									
3/29/2025 @ Iowa (CHC)	3.0	INNINGS PITCHED	8.0	8/2/2023 @ Springfield (STL)									
3/29/2025 @ lowa (CHC)	7	HITS	11	8/21/2022 @ Peoria (STL)									
3/29/2025 @ Iowa (CHC)	7	RUNS	8 (4x)	Last: 8/30/2024 vs. St. Paul (MIN)									
3/29/2025 @ Iowa (CHC)	7	EARNED RUNS	8 (4x)	Last: 8/30/2024 vs. St. Paul (MIN)									
3/29/2025 @ Iowa (CHC)	1	HOME RUNS	4	7/12/2024 vs. Toledo (DET)									
3/29/2025 @ Iowa (CHC)	4	WALKS	5 (2x)	Last: 6/16/2024 @ Toledo (DET)									
3/29/2025 @ Iowa (CHC)	4	STRIKEOUTS	11	7/17/2022 @ Daytona (CIN)									
3/29/2025 @ Iowa (CHC)	19	BATTERS FACED	30	8/2/2023 @ Springfield (STL)									
3/29/2025 @ Iowa (CHC)	72	PITCHES THROWN	98 (3x)	Last: 8/23/2024 @ Buffalo (TOR)									
3/29/2025 (2x)	1.0 IP	SCORELESS STREAK	12.1 IP	5/9/24 (1 st Inn.) to 5/15/24 (7 th Inn.)									

2025 RUN SUPPORT (OMAHA 1-0 IN CHAMPLAIN STARTS)													
RUNS SCORED	0	1	2	3	4	5	6	7	8	9	10+		
GAMES			1										
PLAYER W-L			0-0										
Team W-L			1-0										

ne Id					2025 GAME-BY-GAME												
ld id	DATE	TEAM	GS	OPPONENT	RESULT	LEFT GAME	DEC	IP.	н	R	ER	HR	НВ	ВВ	so	BF I	NP-S
	3/29	OMA	1	@ lowa	W, 12-7	Bottom 4th, losing 7-2	-	3.0	7	7	7	1	0	4	4	197	2 - 38
er																	
rs ig																	
ne																	
). st																	
-1																	
en																	
s.																	
al																	
A																	
ts st																	
or																	
-1																	
					(6)	In the standard Country Co											
)F (7					(Q) I	Indicates Quality Sta	rt										
(/																	

	2	2025 [BATTE	D BA	LL ST	ATIST	ICS (T	RIPLE-	A)	
BABIP	GB/FB	LD%	GB%	FB%	IFFB%	HR/FB	Pull%	Cent%	Орро%	SwStr%
600	2.50	36.4%	45.5%	18 2%	50.0%	50.0%	45.5%	0.0%	54.5%	9.7%

VS. I	RE	D:	S A	۱FI	FILI	AT	ES	IN	CA	R	ΕE	R (5 S	TAF	RTS)			
Game	W	L	GS	CG	SHO	HLD	sv	ΙP	Н	R	ER	HR	HBP	ВВ	so	WP	TBF	NP	NS
7/17/22 vs. Daytona	0	0	1	0	0	0	0	6.0	4	3	3	1	0	0	11	1	22	87	61
8/28/22 vs. Dayton	0	1	1	0	0	0	0	2.1	7	8	8	0	1	3	1	0	18	63	34
6/22/24 vs. Louisville	0	0	1	0	0	0	0	6.0	5	3	3	0	1	1	6	0	25	94	60
8/17/24 vs. Louisville	0	0	1	0	0	0	0	5.2	6	2	2	0	0	2	7	0	25	93	56
9/20/24 @ Louisville	0	1	1	0	0	0	0	4.0	4	1	1	0	0	3	2	0	18	73	46

										C	ARE	ER	Pľ	ΓCͰ	IIN	G											
SEASON	EASON TEAM W L ERA G GS CG SHO SV SVO IP H R ER HR HB BB IBB SO WHIPAVG AB WP BK GIDP TBF NP-S Did not play																										
2021	2021 Did not play																										
2022	2022 Tampa Tarpons (NYY, A) 2 5 4.30 16 15 0 0 0 0 73.1 72 38 35 11 0 19 0 94 1.24 .251 287 6 1 2 308 1175 - 797																										
	Quad Cities River Bandits (A+)	1	3	9.84	8	7	0	0	0	0	32.0	58	35	35	3	2	11	0	22	2.16	.414	140	5	2	5	156	536 - 345
2023	Quad Cities River Bandits (A+)	6	3	2.74	11	11	0	0	0	0	62.1	48	20	19	5	4	18	0	61	1.06	.214	224	3	0	5	247	932 - 609
	NW Arkansas Naturals (AA)	5	5	3.82	14	14	0	0	0	0	73.0	64	38	31	11	4	25	0	64	1.22	.234	273	3	0	8	302	1150 - 731
2024	NW Arkansas Naturals (AA)	2	1	3.50	7	7	0	0	0	0	36.0	26	15	14	4	2	7	0	48	0.92	.203	128	2	1	2	139	548 - 367
	Omaha Storm Chasers (AAA)	4	9	5.61	21	20	0	0	0	0	104.1	117	68	65	17	4	46	0	72	1.56	.283	413	0	0	12	465	1731 - 1097
2025	Omaha Storm Chasers (AAA)	0	0	21.00	1	_1_	0	0	0	0	3.0	7	7	7	1	0	4	0	4	3.67	.467	15	_1_	0	0	19	72 - 38
MINOR	LEAGUE TOTALS (4 Seasons)	20	26	4.83	78	75	0	0	0	0	384.0	392	221	206	52	16	130	0	365	1.36	.265	1480	20	4	34	1636	6144 - 3984

Κ

BB

K

вв

ER

K 9

K 6

BB

Н

ER

ER

NP 50

5

7

87

4

3

8 н

9

Н

ER

Κ

ВΒ

Н

ER

н

ΙP

ER 5

5

4

NP 90

NP 72

7 Н

4

94

CAREER HIGHS (RELIEF) IP 6.0 8/25/2019 vs. Down East

7/2/2023 vs. lowa

7/2/2023 vs. lowa

6/15/2023 vs. Frisco

6/15/2023 vs. Frisco

(2x) Last: 7/2/2023 vs. lowa

(3x)Last6/12/21vs.LOSANGELES(AL)

9/16/20 @ LOS ANGELES (AL)

9/16/20 @ LOS ANGELES (AL)

5.0 9/16/20 @ LOS ANGELES (AL)

8/19/20 @ OAKLAND

7/3/23 @ MINNESOTA

7.0 9/22/22 vs. lowa

9/22/22 vs. lowa

5/9/23 @ Scranton/WB

9/26/21 vs. Indianapolis

(2x) Last: 8/25/19 vs. Danville

(2x) Last: 7/18/21 vs. Jupiter

(3x) Last: 5/14/21 vs. Clearwater

(2x) Last: 8/25/19 vs. Danville

(4x) Last: 6/25/19 vs. Nashville

(5x) Last: 7/14/23 vs. Toledo

(2x)Last: 7/17/16 vs. Brevard County

8/28/20 vs. CLEVELAND

8/15/16 vs. Charlotte

9/19/24@Louisville

8/13/24 vs. Louisville

(2x) Last: 8/13/24 vs. Louisville

(3x) Last: 6/11/23 vs. Fort Wayne

(11x) Last: 7/12/24 @ Frisco

7/30/19 vs. AZL D-backs

7/30/19 vs. AZL D-backs

7/30/19 vs. AZL D-backs

4.2 4/8/22 @ South Bend

9/7/21 @ Augusta

6/8/23 vs. Fort Wayne

4/20/22 @ Wisconsin

4/20/22 @ Wisconsin

3.0 (4x) Last: 6/18/21 @ Wichita

(2x) Last: 9/18/24 @ Louisville

(4x) Last: 8/20/21 @ Springfield

(5x) Last: 6/28/23 vs. lowa

(4x) Last: 8/9/23 vs. lowa

(3x) Last: 4/20/24 vs. Midland

(4x) Last: 5/9/23 @ Arkansas

(7x) Last: 6/1/24 @ Tulsa

4/29/22 @ Somerset NP 45 7/5/23 vs. Arkansas

5 (3x) Last: 8/12/21 @ Tulsa

3.0 7/12/24 @ Frisco

4.2 (2x) Last: 6/11/23 vs. Fort Wayne

6/18/23 vs. Frisco

NP 77 6/18/23 vs. Frisco

4.0 6/18/23 vs. Frisco

(2x) Last: 8/10/23 vs. lowa

7.0 8/15/16 vs. Charlotte

IP 3.1 (2x) Last: 6/17/21 vs. Lakeland

3 7/10/22 vs. Toledo

PLAYER

JONATHAN BOWLAN

RHP • R/R • 6'4" • 235 lbs • Born: 3/28/1997 (Age 28) 2018 MLB Draft – Round 2/58[™] (Memphis) Born/Resides: Arlington, Tennessee



RHP • R/R • 6'4" • 220 lbs • Born: 5/13/1993 (Age 31) Minor League Free Agent – 12/12/2024
Drafted by Arizona – 2015, Round 3 (College of Charleston)
Born: Ashburn, Virginia - Resides: Phoenix, Arizona

Appeared in 105 games for the Royals between 2022 and 2023, recording 6 saves and 113:

League Free Agent – 12/12/2024

Appeared in 105 games for the Royals between 2022 and 2023, recording 6 saves and 113:

League Free Agent – 12/12/2024

Appeared in 105 games for the Royals between 2022 and 2023, recording 6 saves and 113:

League Free Agent – 12/12/2024

Appeared in 105 games for the Royals between 2022 and 2023, recording 6 saves and 113:

League Free Agent – 12/12/2024

Appeared in 105 games for the Royals between 2022 and 2023, recording 6 saves and 113:

League Free Agent – 12/12/2024

Appeared in 105 games for the Royals between 2022 and 2023, recording 6 saves and 113:

League Free Agent – 12/12/2024

Appeared in 105 games for the Royals between 2022 and 2023, recording 6 saves and 113:

League Free Agent – 12/12/2024

AUSTIN COX

LHP • L/L • 64" • 235 lbs • Born: 3/28/1997 (Age 28) Minor League Free Agent – 1/3/2025 Drafted by Kansas City – 2018, Round 5 (*Mercer*) Born: Macon, GA • Resides: Kansas City, MO

STEVEN CRUZ

RHP • R/R • 67" • 225 lbs • Born: 6/15/1999 (Age 25) Traded from Minnesota – 1/24/2023 Originally signed by Minnesota – 3/20/2017 Born/Resides: Tenares, Dominican Republic

JUNIOR **FERNANDEZ**

RHP - R/R - 6'3" - 230 lbs - Born: 3/2/1997 (Age 28) Minor League Free Agent – 12/20/2024 Originally signed by St. Louis – 7/3/2014 Bom:Santo Dorningo Centro, DR-Resides PortSt. Lucie, FL

ANDREW HOFFMANN

RHP - R/R - 6'5" - 210 lbs - Born: 2/2/2000 (Age 25) Traded from Atlanta – 7/11/2022 Drafted by Atlanta – 2021, Round 12 (Illinois) Born: Joliet, IL - Resides: Plainfield, IL

CRUZ **NORIEGA**

RHP • R/R • 6'1" • 175 lbs • Born: 10/1/1997 (Age 27) International League Free Agent – 1/30/2018 Born: Porlamar, Venezuela • Resides: Bolivar, Venezuela

ANTHONY SIMONELLI

RHP • R/R • 6'2" • 200 lbs • Born: 12/23/1998 (Age 26) 2021 MLB Draft - Round 16 (Virginia Tech) Born: Winchester, VA • Resides: Blacksburg, VA

EVAN SISK

LHP - L/L - 6'2" - 209 lbs - Born: 4/23/1997 (Age 27) Traded from Minnesota – 1/24/2023 Drafted by St. Louis – 2018, Round 16 (College of Charleston) Born: Pineville, N.C. - Resides: Chester, S.C.

JACOB WALLACE

RHP • R/R • 61" • 190 lbs • Born: 8/13/1998 (Age 26) Traded from Boston – 12/16/2022 Drafted by Colorado – 2019, Round 3 (Connecticut) Born: Lawrence, MA • Resides: Methuen, MA

QUICK NOTES

2025: Appeared in 7 Cactus League games with Kansas City, pitching to a 5.40 ERA (5 ER in 8.1 IP), with 9 strikeouts ... optioned to Omaha on March 16.

- Playing his 7th professional season this year, all in the Royals organization, with parts of the last 2 years in Omaha ... has pitched 3 MLB games for Kansas City between **2023** and **2024**.
- Appeared in 1 game for Kansas City across 2 stints in **2024** ... spent most of the year with Omaha, going 12-4 in 35 appearances (16 starts) at Triple-A, finished 2nd in the Royals minor league system in wins behind Ethan Bosacker (13).
- Underwent Tommy John Surgery in June 2021 and made his return in June 2022, pitching his way up to NW Arkansas (AA) that year.

4SFB (94.3), SL (86.8), CB (81.3), CH (87.2), SNK (95.4) CONSECUTIVE BATTERS RETIRED: 3 (4/2) SCORELESS STREAK: 4.0 IP (3/29 to 4/2) NP

2025: As a non-roster invite, appeared in 9 Cactus League games with Kansas City, pitching to a 2.00 ERA (2 ER in 9.0 IP) with 6 strikeouts.

- Playing his 11th professional season this year ... Royals are his 3rd organization, has previously spent time with the Diamondbacks, Royals and Brewers ... pitched 183 MLB games between 2019 and 2023 for Arizona and Kansas City.
- Traded from Kansas City to Milwaukee in December 2023, opened 2024 on the Brewers' 15-day Injured List (right knee inflammation) ... reinstated May 15 and optioned to Nashville (AAA), where he spent the rest of the season ... 15 of 22 appearances in AAA were starts. Appeared in 105 games for the Royals between 2022 and 2023, recording 6 saves and 113 strikeouts in 108.0 innings of work.

SCORELESS STREAK: 0.0 IP

2025: As a non-roster invite, appeared in 6 Cactus League games with Kansas City, going 3-0 with a 4.70 ERA (4 ER in 7.2 IP) IP and 8 strikeouts.

- 🝠 Playing his 7th professional season this year, all in the Royals organization, with parts of the last 4 years in Omaha.
- Eetween NW Arkansas (AA) and Omaha in 2024, combined to go 3-1 with a 3.86 ERA (26 ER in 60.2 IP) and 65 strikeouts in 42 games BB (5 starts), with 38 of them coming for the Storm Chasers.
- In 2023, appeared in 24 games for the Royals with a 4.54 ERA (18 ER in 35.2 IP) and 33 strikeouts ... has not appeared in the Majors since after suffering a torn ACL and damaged MCL in his left knee on Sept. 8, 2023 after trying to cover first base in a game in Toronto ... began his MLB career by retiring 35 of the first 39 batters he faced across 6 relief outings, allowing only 4 walks. ER

4SFB (91.0), CUT (85.4), CB (76.6), CH (82.4), SPL (80.5) | CONSECUTIVE BATTERS RETIRED: 3 (4/4)

SCORELESS STREAK: 3.1 IP (3/29 to 4/4) NP 100 9/22/22 vs. lowa

SCORELESS STREAK: 1 0 IP (4/4)

2025: Appeared in 7 Cactus League games with Kansas City, pitching to a 2.57 ERA (2 ER in 7.0 IP), with 8 strikeouts ... optioned to Omaha on March 16.

- Playing his 8th professional season this year ... Royals are his 2nd organization after being originally signed by the Twins ... has pitched 15 MLB games for Kansas City between 2023 and 2024.
- Spent most of **2024** with Omaha, went 6-1 with 3 saves in 47 games with a 3.33 ERA (19 ER in 51.1 IP) and 56 strikeouts ... appeared in 5 games across 3 MLB stints with the Royals and retired 17 of his 18 batters faced with 4 strikeouts in 5.2 innings pitched.

4SFB (97.2), **SL** (89.3), **SNK** (96.5), **CUT** (91.6) **CONSECUTIVE BATTERS RETIRED:** 1 (4/2) SCORELESS STREAK: 0.1 IP (4/1) 2025: As a non-roster invite, appeared in 6 Cactus League games with Kansas City, pitching to a 9.00 ERA (4 ER in 4.0 IP) with IP 6 strikeouts.

- Κ
- Playing his 12th professional season this year ... Royals are his 5th MLB organization, has previously spent time with the Cardinals, Pirates, Blue Jays, Nationals and in Japan ... pitched 50 MLB games between 2019 and 2022 for STL and PIT.

 Gad a brief stint with the Chiba Lotte Marines of Japan in 2024 ... only logged 2 scoreless appearances (3 H, 3 K, 0 BB) for the Marines before suffering a season-ending injury to his right shoulder. BB н
- Pitched for four levels of the Cardinals organization in **2019**, beginning the year in High-A and making stops in both Double-A and Triple-A, culminating in his Major League debut on August 11 vs. Pittsburgh.

SNK (97.2), CH (89.1), 4SFB (97.4), SL (86.1) CONSECUTIVE BATTERS RETIRED: 1 (4/3) SCORELESS STREAK: 1.2 IP (4/1 to 4/3) NP

2025: As a non-roster invite, appeared in 6 Cactus League games with Kansas City, pitching to a 5.87 ERA (5 ER in 7.2 IP) with 12 strikeouts to just 1 walk. Κ

🝠 Playing his 5th professional season this year ... Royals are his 2nd organization after being drafted by the Braves.

- Spent most of **2024** with Omaha (25 games, 11 starts), also appeared in 1 start for NW Arkansas (AA) and 3 rehab games for the ACL Royals ... made 5 starts for Omaha from March 31-April 16 before being placed on the IL, and returned to Omaha on June 6. Struck out 133 batters across 125.1 innings pitched between Northwest Arkansas (87.1 IP) and Omaha (38.0) in 2023.
- Was acquired by Kansas City with OF <u>Drew Waters</u> and IF <u>CJ Alexander</u> for the No. 35 pick in the 2022 Draft (RHP <u>J.R. Ritchie</u>).

SL (83.9), 4SFB (93.3), SNK (93.8), CH (85.3) CONSECUTIVE BATTERS RETIRED: 0 SCORELESS STREAK: 0.0 IP

2025: In his first MLB spring training, appeared in 3 Cactus League games with Kansas City, pitching to a 0.00 ERA (0 ER in 4.0 IP) with 4 strikeouts. Κ Playing his 6th professional season this year, all have come in the Royals organization ... has not yet made his Triple-A debut.

Spent all of 2024 with NW Arkansas (AA), appearing in a career-best 32 games (9 starts), going 7-4 with a 6.01 ERA (51 ER in 76.1 IP)

BB
... as a reliever, worked a 3.86 ERA (19 ER in 44.1 IP) ... as a starter, pitched to a 9.00 ERA (32 ER in 32.0 IP) ... last 8 outings were starts.

Named Kansas City's *Carlos Fortuna Award* recipient in 2023, recognized for his commitment to improving his English speaking, abilities both on and off the field ... spent all year with Quad Cities (A+) and went 3-3 with a 3.12 ERA (23 ER in 66.1 IP) over 20 games.

IΡ 2025: As a non-roster invite (first MLB spring training), appeared in 5 Cactus League games with Kansas City, pitching to a 7.36 ERA (3 ER in 3.2 IP) with 5 strikeouts.

- Playing his 5th professional season this year, all have come in the Royals organization.
- Split **2024** between 43 relief appearances for NW Arkansas (AA) and 10 games (1 opener start) with Omaha, combined for a 2.93 ERA (24 ER in 73.2 IP) with a career-high 87 strikeouts ... also threw 8.0 innings without allowing an earned run in the Arizona Fall League. Since the start of the 2022 season, he ranks 4th among Royals Minor League pitchers in appearances.

Ø

4SFB (95.5), **CH** (87.0), **CUT** (86.9), **CB** (79.1) **CONSECUTIVE BATTERS RETIRED:** 3 (4/4)

4SFB (93.0), **SWP** (83.8), **CH** (87.0), **CUT** (88.2) **CONSECUTIVE BATTERS RETIRED:** 1 (4/4) SCORELESS STREAK: 1.2 IP (4/1 to 4/4) NP 75 2025: Appeared in 4 Cactus League games with Kansas City, pitching to a 5.40 ERA (2 ER in 3.1 IP), with 4 strikeouts ... optioned IP to Omaha on March 16.

- Playing his 7th professional season this year ... Royals are his 3rd organization, previously in the Cardinals and Twins systems ... has spent most of the last three years in Triple-A, added to Kansas City's 40-Man Roster in November 2024. ВВ
- Spent all of **2024** with Omaha and was named an International League postseason All-Star, leading all Triple-A pitchers (min. 50 games) in ERA (1.57) and WHIP (1.03) ... led the league in appearances (58), 4th in asswes (15).

 One of only two pitchers in all of Minor League Baseball in **2024** to record at least 50 appearances and not allow a home run and enters the **2025** season with an active streak of 69.0 consecutive homerless innings since he last allowed one on August 26, **2023**.

SNK (91.5), SL (82.6), CUT (89.1), 4SFB (91.2) CONSECUTIVE BATTERS RETIRED: 1 (4/3) SCORELESS STREAK: 2.1 IP (3/28 to 4/3) NP 55 8/20/21 @ Springfield

2025: Appeared in 4 Cactus League games with Kansas City, pitching to a 0.00 ERA (0 ER in 3.0 IP) with 3 strikeouts.

Playing his 6th professional season this year ... Royals are his 3rd organization, previously in the Rockies and Red Sox systems ... has spent most of the last three years in Double-A, made his Triple-A debut with Omaha to begin 2024.

Opened 2024 with Omaha and appearance in 3 games out of the bullpen for the Storm Chassers, earned wins in his first 2 career Triple-A appearances ... transferred to NW Arkansas (AA) on April 9 and finished the year in Double-A, his 2nd season with the Naturals ... H

Drafted by Colorado, traded to Boston for OF Kevin Pillar in 2020, then traded to Kansas City for RHP Wyatt Mills in 2022.

CUT (89.9), SL (84.0), 4SFB (96.0), CB (83.0) | CONSECUTIVE BATTERS RETIRED: 1 (4/4) | SCORELESS STREAK: 0.1 IP (4/4)





BULLPEN BRIEFS

	S	TORN	л СН <i>I</i>	ASER	S BU	LLPE	N US	AGE (Рітсн	Coun	r, Last	THRE	E WEEK	(s)			
DAY OF WEEK	FRI	SAT	SUN	MON	TUE	WED	THU	FRI	SAT	SUN	MON	TUE	WED	THU	FRI	SAT	SUN
DATE	3/28	3/29	3/30	3/31	4/1	4/2	4/3	4/4	4/5	4/6	4/7	4/8	4/9	4/10	4/11	4/12	4/13
62 Bowlan, Jonathan		23				27											
45 Clarke, Taylor		13					14										
54 Cox, Austin		8				26		9									
46 Cruz, Steven					29												
40 Fernandez, Junior					28		22										
57 Hoffmann, Andrew		20					32										
47 Noriega, Cruz					19			14									
43 Simonelli, Anthony	25				16			16									
22 Sisk, Evan	12				6		9										
58 Wallace, Jacob	24					30		25									

RELIEVERS	L <i>F</i>	AST	OUI	TING	j			FIRST I	BATTER	SAV	/ES	INHERITED	RUNNERS
PITCHER	LAST RELIEF OUTING	IP	R	ER	BB	K	P-S	FACED	RETIRED	SV	OPP	IR	SCORED
62 Bowlan, Jonathan	4/2 vs. LOU	2.0	0	0	0	3	27-19	2	1	0	0	0	0
45 Clarke, Taylor	4/3 vs. LOU	0.2	1	1	0	0	14-7	2	0	0	0	2	1
54 Cox, Austin	4/4 vs. LOU	1.0	0	0	0	0	9-7	3	1	0	0	1	1
46 Cruz, Steven	4/1 vs. LOU	1.0	2	2	0	2	29-15	1	0	0	0	0	0
40 Fernandez, Junior	4/3 vs. LOU	1.0	0	0	2	1	22-11	2	0	0	0	0	0
57 Hoffmann, Andrew	4/3 vs. LOU	1.2	1	1	1	3	32-20	2	1	0	0	1	0
47 Noriega, Cruz	4/4 vs. LOU	1.0	0	0	0	2	14-9	2	1	0	1	1	1
43 Simonelli, Anthony	4/4 vs. LOU	1.0	0	0	2	0	16-7	3	3	0	0	4	0
22 Sisk, Evan	4/3 vs. LOU	0.2	0	0	0	0	9-7	3	3	0	1	3	1
58 Wallace, Jacob	4/4 vs. LOU	1.0	2	0	1	1	25-13	3	1	0	0	1	0
SEASON (INCLUDING INACTIVE)								23	11	0	2	13	4

OMAHA	STA	ARTI	NG PITCI	HER SPLI	TS	1ST P	PITCH STI	RIKES	15	2-3 INNIN	GS
PITCHER	GS	W-L	TEAM W-L	R SUPPORT	SUPPORT/9 IP	FPS	TBF	% FPS	TOTAL	POSSIBLE	% 1-2-3
16 Guerrero, Tyson	2	1-1	1-1	9	9.00	16	35	45.7%	6	9	66.7%
56 Champlain, Chandler	1	0-0	1-0	2	6.00	8	19	42.1%	2	3	66.7%
25 Avila, Luinder	1	0-1	0-1	1	1.59	14	19	73.7%	4	5	80.0%
52 Cameron, Noah	1	1-0	1-0	11	19.80	10	21	47.6%	2	5	40.0%
37 Hatch, Thomas	1	0-0	1-0	3	5.40	8	17	47.1%	2	5	40.0%

SFASON (INCLUDING INACTIVE) 6	26	8.46	57	111	51.4%	16	27	59.3%

						OI	ИΑ	H	A S	TAF	RTI	N	G F	ΊŢ	C	HEF	R/C	ATC	CHI	ER	N	IATC	HUF	25									
PITCHER	GS	B W-L	RIAN				3 SO	GS	W-L	LUKE ERA	MA IP	ILE ER	ВВ	so	GS	W-L	LUCA ERA	TRE	SH ER	BB S	so	GS W-L	ERA	IP	ER	BB SO	GS	W-L	TO [*]	TALS IP		ВВ	so
16 Guerrero, Tyson	1	0-1	9.00	4.0) 4	4 1	6	1	1-0	0.00	5.0	0	0	7													2	1-1	4.00	9.0	4	1	13
56 Champlain, Chandler								1	0-0	21.00	3.0	7	4	4													1	0-0	21.00	3.0	7	4	4
25 Avila, Luinder															1	0-0	1.59	5.2	1	1	11						1	0-0	1.59	5.2	1	1	11
52 Cameron, Noah	1	1-0	1.80	5.0) 2	2 3	6																				1	1-0	1.80	5.0	2	3	6
37 Hatch, Thomas								1	0-0	1.80	5.0	1	1	6													1	0-0	1.80	5.0	1	1	6
								П																									
																											i i						
																											i i						
																											i						
	i																																
Relievers		0-0	6.75	8.0) 6	5 5	10		2-0	1.29	14.0	4	7	10	Г	0-1	16.20	3.1	6	3	4							2-1	4.97	25.1	14	15	24
TOTALS	2	1-1	5.82	2 17.	0 1	1 9	22	3	3-0	3.33	27.0	10	12	27	1	0-1	7.00	9.0	7	4	15						6	4-2	4.75	53.0	28	25	64
	C	S/ATT		1/3	PC	CT 33	3.3%	C	S/ATT	1	/2	PC	T 50	0.0%	To	S/ATT	0	/3	PCT	0.09	%	CS/ATT	0/0	0	PCT		CS	/ATT	2/	/8	PCT	25.	0%

	OMAHA CATCHER PITCHING STATS																					
CATCHERS W L ERA GS SV IP H R ER HR HB BB IBB SO WHIP AVG WP GDP TBF CS SB CS%															PB							
33 Brian O'Keefe 1	1	5.82	2	0	17.0	17	12	11	3	2	9	0	22	1.53	.258	1	1	78	1	2	33.3%	0
60 Luke Maile 3	0	3.33	3	0	27.0	19	12	10	2	0	12	0	27	1.15	.198	1	2	109	1	1	50.0%	1
11 Luca Tresh 0	1	7.00	1	0	9.0	8	7	7	0	1	4	0	15	1.33	.216	3	0	42	0	3	0.0%	0

			OMAHA ST	ARTERS VS.	RELIEVERS			
PITCHING AS	W	L	ERA	IP	R	ER	SO	BB
Starters	2	1	4.55	27.2	15	14	40	10
Relievers	2	1	4.97	25.1	16	14	24	15

R

PLAYER

HAROLD CASTRO

INF • L/R • 6'0" • 190 • Born 11/30/1993 (Age 31) Signed as a Minor League Free Agent – 1/18/2025 Originally signed by Detroit – 1/8/2025 Born: Caracas, Venezuela • Resides: Fulshear, Texas

CAM **DEVANNEY**

INF • R/R • 6'1" • 195 • Born 4/13/1997 (Age 27) Traded from Milwaukee – 12/14/2023 Drafted by Milwaukee – 2019, Round 15 (Elon) Born: Nashua, NH • Resides: Hudson, NH

TYLER GENTRY

OF • R/R • 6'2" • 215 • Born 2/1/1999 (Age 26) 2020 MLB Draft – Round 3 (Alabama) Born: Memphis, TN • Resides: Arlington, TN

JORDAN GROSHANS

INF • R/R • 6'2" • 200 • Born 11/10/1999 (Age 25) Signed as a Minor League Free Agent – 11/23/2024 Drafted by Toronto – 2018, Round 1/12" (Magnolia HS) Born/Resides: Magnolia, Texas

NICK LOFTIN

INF/OF • R/R • 6'0" • 180 • Born 9/25/1998 (Age 26)

✓ 2020 MLB Draft - Round 1/32ND (Baylor) Born/Resides: Corpus Christi, Texas

LUKE MAILE

C • R/R • 6'3" • 240 • Born 2/6/1991 (Age 34) Signed as a Minor League Free Agent – 3/25/2025 Drafted by Tampa Bay – 2012, Round 8 (*Kentucky*) Born: Edgewood, KY • Resides: Palm Harbor, FL

BRIAN O'KEEFE

C • R/R • 6′1″ • 215 • Born 7/15/1993 (Age 31) Signed as a Minor League Free Agent – 10/18/2024 Drafted by St. Louis – 2014, Round 7 (St. Joseph's) Born/Resides: Albany, New York

NICK PRATTO

1B/OF • L/L • 6'1" • 225 • Born 10/6/1998 (Age 26) 2017 MLB Draft – Round 1/14тн (Huntington Beach HS) Born/Resides: Huntington Beach, California

JOHN **RAVE**

OF · L/L · 6'0" · 200 · Born 12/30/1997 (Age 27) 2019 MLB Draft - Round 5 (Illinois State) Born: Canton, IL . Resides: Bloomington, IL

LUCA **TRESH**

C • R/R • 6'0" • 193 • Born 1/11/2000 (Age 25) 2021 MLB Draft - Round 17 (NC State) Born: Clearwater, Florida • Resides: Safety Harbor, Florida

NELSON VELÁZQUEZ

OF • R/R • 6′0″ • 190 • Born 12/26/1998 (Age 26) Traded from Chicago (NL) − 7/31/2023 Drafted by Chicago (NL) − 2017, Round 5 (*P.J. Education HS*) Born/Resides: Carolina, Puerto Rico

DREW WATERS

OF • S/R • 6'0" • 185 • Born 12/30/1998 (Age 26) Traded from Atlanta – 7/11/2022 Drafted by Atlanta – 2017, Round 5 (Etowah HS) Born: Atlanta, GA • Resides: Marietta, GA

JOEY WIEMER

OF • R/R • 64" • 226 • Born 2/11/1999 (Age 26) Traded from Cincinnati – 11/22/2024 Drafted by Milwaukee – 2020, Round 8 (*Cincinnati*) Born: Sylvania, OH • Resides: Temperance, MI

QUICK NOTES

2025: As a non-roster invite, appeared in 19 Cactus League games with the Royals and hit . 333 (16-for-48) with a .870 OPS.

- Playing his 15th professional season this year, his 1st with KC ... Royals are his 3rd organization, has previously spent time with the Tigers and Rockies, and in Mexico ... has played 450 MLB games between 2018 and 2023 with DET and COL. HR 2 5/25/22@MINNESOTA
- Spent 2024 with Toros de Tijuana in the Mexican League, slashing .320/.366/.447 (106-for-331, .813 OPS) in 84 games.
- Has appeared in an MLB game at every defensive position except catcher, led by second base (153 games), shortstop (74), first base (68), third base (53), center field (46), left field (25), right field (14) and pitcher (9) .. is a career .278 (391-for-1406) hitter in 450 MLB games.

HIT STREAK: 3 Games (4/2 to 4/4) .364 (4-for-11), 1 2B ON-BASE STREAK: 3 Games (4/2 to 4/4) .364 (4-for-11), 2 BB

- 2025: As a non-roster invite, appeared in 16 Cactus League games with the Royals and hit .194 (6-for-31) with a .550 OPS. Playing his 6th professional season this year, his 2nd with KC ... Royals are his 2nd organization, drafted by the Brewers, traded with RHP Ryan Brady in exchange for now-Omaha teammate RHP Taylor Clarke on December 14, 2023.
- Spent all of 2024 with Omaha, tied 9th in the league in RBI (77) ... ranked 2nd on the Chasers in HR (19), 2nd in H (117) and 3rd in XBH (48) ... made 122 starts at SS, 3rd-most of any player at a single position in the Minors ... 62 of 77 RBI coming 8th or 9th in the order.
- Spent 2023 with the Nashville Sounds (AAA), hitting .27 (91-for-336) with a .823 OPS ... 2022 MiLB Organization All-Star with the Brewers. BB
- HIT STREAK: 5 Games (3/29 to 4/4). 529 (9-for-17), 12B, 4 HR

 ON-BASE 51REAK: 5 Games (3/29 to 4/4). 529 (9-for-17), 12B, 4 HR

 2025: Appeared in 10 Cactus League games with the Royals and hit .294 (5-for-17) with a .862 OPS ... optioned to Omaha on March 10.

 Playing his 5th professional season this year, all in the Royals organization ... played 5 MLB games with KC in 2024.

 Playing his 5th professional season this year, all in the Royals organization ... played 5 MLB games with KC in 2024.

 HR

 2 (2x) Last: 6/29/22 @ Amarillo HIT STREAK: 5 Games (3/29 to 4/4) .529 (9-for-17), 1 2B, 4 HR **ON-BASE STREAK:** <u>5 Games (3/29 to 4/4)</u> .529 (9-for-17), 3 BB, 1 HBP
- Spent most of **2024** with the Chasers, also played 3 MLB games with the Royals, made his MLB debut 8/25 vs. PHI ... tied 2nd on Omaha in HR 2 (2X) Last: 6/29/22 BB (53) and tied 4th in H (108) ... improved his average 69 points 1st half to 2nd half (.215 to .284), raising his OPS 166 points (.675 to .841). RBI 6 6/2/21 vs. Beloit
- Spent all of 2023 with Omaha and led the Storm Chasers in HR (16), RBI (71), H (120), 2B (28), XBH (46), TB (200), R (69) and BB (81). HIT STREAK: ON-BASE STREAK:
- 2025: Appeared in 16 Cactus League games with the Royals as a Minor League camp call-up and hit .353 (6-for-17) with a 1.097 OPS ... not on Omaha's roster but transferred to the Chasers on March 31.
- Playing his 7th professional season this year, his 1st with KC ... Royals are his 5th organization, has previously spent time with the Blue Jays, Marlins, Yankees and Athletics ... played 17 MLB games with Miami in 2022.
- Claimed off waivers by the Yankees from the Marlins in February 2024 but DFAd and sent outright to the Minors in March ... began the season with Scranton/WB (AAA), transferred to Somerset (AA) in late April, traded to Oakland in June to finish the year with Midland (AA) BB ... between the three teams he played for, combined to hit .235 (80-for-101) with a .629 OPS over 101 games.

 HIT STREAK: 2 Games (4/3 to 4/4) .600 (3-for-5), 1 2B ON-BASE STREAK: 2 Games (4/3 to 4/4) .600 (3-for-5)
- HIT STREAK: 2 Games (4/3 to 4/4).600 (3-for-5), 1 2B

 2025: Appeared in 16 Cactus League games with the Royals and hit .382 (3-for-34) with a 1.052 OPS ... optioned to Omaha on March 25.

 UN-BASE STREAK: 2 Games (4/3 to 4/4).600 (3-for-5), 1 2B

 UN-BASE STREAK: 2 Games (4/3 to 4/4).600 (3-for-5), 1 2B

 UN-BASE STREAK: 2 Games (4/3 to 4/4).600 (3-for-5), 1 2B

 UN-BASE STREAK: 2 Games (4/3 to 4/4).600 (3-for-5), 1 2B

 UN-BASE STREAK: 2 Games (4/3 to 4/4).600 (3-for-5), 1 2B

 UN-BASE STREAK: 2 Games (4/3 to 4/4).600 (3-for-5), 1 2B

 UN-BASE STREAK: 2 Games (4/3 to 4/4).600 (3-for-5), 1 2B

 UN-BASE STREAK: 2 Games (4/3 to 4/4).600 (3-for-5), 1 2B

 UN-BASE STREAK: 2 Games (4/3 to 4/4).600 (3-for-5), 1 2B

 UN-BASE STREAK: 2 Games (4/3 to 4/4).600 (3-for-5), 1 2B

 UN-BASE STREAK: 2 Games (4/3 to 4/4).600 (3-for-5), 1 2B

 UN-BASE STREAK: 2 Games (4/3 to 4/4).600 (3-for-5), 1 2B

 UN-BASE STREAK: 2 Games (4/3 to 4/4).600 (3-for-5), 1 2B

 UN-BASE STREAK: 2 Games (4/3 to 4/4).600 (3-for-5), 1 2B

 UN-BASE STREAK: 2 Games (4/3 to 4/4).600 (3-for-5), 1 2B

 UN-BASE STREAK: 2 Games (4/3 to 4/4).600 (3-for-5), 1 2B

 UN-BASE STREAK: 2 Games (4/3 to 4/4).600 (3-for-5), 1 2B

 UN-BASE STREAK: 2 Games (4/3 to 4/4).600 (3-for-5), 1 2B

 UN-BASE STREAK: 2 Games (4/3 to 4/4).600 (3-for-5), 1 2B

 UN-BASE STREAK: 2 Games (4/3 to 4/4).600 (3-for-5), 1 2B

 UN-BASE STREAK: 2 Games (4/3 to 4/4).600 (3-for-5), 1 2B

 UN-BASE STREAK: 2 Games (4/3 to 4/4).600 (3-for-5), 1 2B

 UN-BASE STREAK: 2 Games (4/3 to 4/4).600 (3-for-5), 1 2B

 UN-BASE STREAK: 2 Games (4/3 to 4/4).600 (3-for-5), 1 2B

 UN-BASE STREAK: 2 Games (4/3 to 4/4).600 (3-for-5), 1 2B

 UN-BASE STREAK: 2 Games (4/3 to 4/4).600 (3-for-5), 1 2B

 UN-BASE STREAK: 2 Games (4/3 to 4/4).600 (3-for-5), 1 2B

 UN-BASE STREAK: 2 Games (4/3 to 4/4).600 (3-for-5), 1 2B

 UN-BASE STREAK: 2 Games (4/3 to 4/4).600 (3-for-5), 1 2B

 UN-BASE STREAK: 2 Games (4/3 to 4/4).600 (3-for-5), 1 2B

 UN-BASE STREAK: 2 Games (4/3 to 4/4).600 (3-for-5), 1 2B

 UN-BASE STREAK: 2 Games (4/3 to 4/4).600 (3-for-5), 1 2B

 UN
- Playing his 5th professional season this year, all have come in the Royals organization ... has played 76 MLB games with Kansas City between 2023 and 2024 ... made his MLB debut on September 1, 2023 vs. Boston.
- Made his first MLB Opening Day roster in 2024 and appeared in 57 big league games for Kansas City over three stints ... reached base in RBI 5 4/22/22 @ Frisco 53 of 58 games with Omaha ... batting average was at or above .300 after 51 of 58 games he played ... hit safely in 18 consecutive games, BB 3 (6x) Last: 9/3/24 @ Memphis between May 14 and August 10, a streak that spanned parts of two stints, with two months in the big leagues in between.

ON-BASE STREAK: 6 Games (3/29 to 4/4) .316 (6-for-19), 9 BB HIT STREAK: 2 Games (4/3 to 4/4) .333 (2-for-6) 2025: As a non-roster invite, appeared in 10 Cactus League games with the Royals and hit .333 (7-for-21) with a .962 OPS ... opted out of his contract and was released on March 23, re-signed with KC on March 25.

- Playing his 13th professional season this year, 1st with KC ... Royals are his 7th organization, has spent time with the Rays, Blue Jays, Pirates, Brewers, Guardians and Reds ... has played 440 MLB games since **2015** with TB, TOR, MIL, CLE and CIN.
- Spent nearly all **2024** in the big leagues and appeared in 55 games with the Reds, including 49 games (44 starts) at catcher and 3 games at pitcher ...recognized with the Cincinnati Reds' <u>Joe Nuxhall Good Guy Award</u> ... spent 2 games with Louisville (AAA) while on rehab.

HIT STREAK:

ON-BASE STREAK: 3 Games (3/29 to 4/4) .455 (5-for-11), 2 BB, 1 HBP 2025: As a non-roster invite, appeared in 14 Cactus League games with the Royals and hit .217 (5-for-23) with a .656 OPS.

- Playing his 11th professional season this year, his 2nd with KC ... Royals are his 4th organization, has previously spent time with the RC ardinals, Mariners and Twins ... played 10 MLB games with Seattle between 2022 and 2023.

 Spent 2024 Spring Training with Minnesota, released March 27 and signed with the Royals April 1 ... reached base in 56 of 70 games with the Storm Chasers (80%) ... had career-best 22-game on-base streak June 11 to July 31 (483 OBP) ... tied career-best with a 12-game hit the Storm Chasers (80%) ... had career-best 22-game on-base streak June 11 to July 31 (483 OBP) ... tied career-best with a 12-game hit streak June 30 to July 27 (432 AVG ... started at C and hit 4th for all 4 of Omaha's postseason games and went 6-for-18 with 4 HR and 9 RBI.

HIT STREAK: 4 Games (3/28 to 4/4) .250 (4-for-16), 1 BB 2025: Appeared in 15 Cactus League games with the Royals and hit .200 (6-for-30) with a .684 OPS ... sent outright to Omaha on March 23.

- Playing his 8th professional season this year, all in the Royals organization ... played 145 MLB games with Kansas City between 2022 R 4 (3x) Last: 4/30/22 vs. To and 2023 ... in 2021, was awarded a Minor League Rawlings Gold Glove at first base ... selected to All-Star Futures Game in 2021 & 2022. HR 3 5/21/21 @ Springfield Popent most of 2024 in Omaha, hitting .242 (104-for-429) with a .734 OPS in 115 games ... tied 2nd on the Storm Chasers in BB (53), tied 2nd RB 6 5/21/21 @ Springfield in RBI (61), 3rd in R (70) and tied 4th in HR (16) ... on the MLB roster from June 11-13, is lone MLB appearance of the year came on June 11 by vs. the Yankees, when he pitched a 1-2-3 9th inning, with a strikeout of Jahmai Jones.
- HIT STREAK: ON-BASE STREAK: 2025: As a non-roster invite, appeared in 16 Cactus League games with the Royals and hit .290 (9-for-31) with a .726 OPS.
- Playing his 6th professional season this year, all have come in the Royals organization.
 Spent all of 2024 with Omaha and ranked 1st in the IL in R (93), 2nd in XBH (58), 4th in TB (234), tied 4th in 2B (32), tied 11th in H (129) ... led Chasers with career-best 21 HR, also led the team in BB (65), 3rd in SB (17) ... and hits in a team-best 90 games ... hit leadoff in 112 of Omaha's 148 games, most starts of any Storm Chaser at one spot in the batting order ... made at least 25 starts at all 3 outfield position.
- Among Royals Minor Leaguers over the last four years (since 2021), leads the system in RBI, tied 1st in hits ... is 2nd in G, 2B, HR, R & BB. HIT STREAK: ON-BASE STREAK: 6 Games (3/28 to 4/4) .238 (5-for-21), 6 BB 2025: As a non-roster invite, appeared in 12 Cactus League games with the Royals and hit .235 (4-for-17) with a .703 OPS .. not yet made his Triple-A debut.
- For a second straight year, spend the entire 2024 season at NW Arkansas (AA) and slashed .250/.323/.429 (88-for-352) across 97 games (66 starts at catcher, 28 starts at DH) ... tied a career-high with a 9-game hitting streak, June 22 to July 4.
- Split 2022 between Quad Cities (A+) and NW Arkansas (AA), recognized as a Royals MiLB.com Organization All-Star at catcher.
- Over the last three years (2022-24), ranks 3rd among Royals Minor Leaguers in RBI, tied 5th in home runs.
- HIT STREAK: ON-BASE STREAK:
- 2025: Appeared in 12 Cactus League games with the Royals and hit .208 (5-for-24) with a .595 OPS ... sent outright to Omaha on March 23. Playing his 8th professional season this year, his 3rd with KC ... Royals are his 2nd organization, drafted by the Cubs ... has played 194 MLB games between Chicago (NL) and Kansas City between 2022 and 2024.
- Made his first MLB Opening Day roster in 2024 with Kansas City, but hit .200 (41-for-205) with a .640 over 64 games, optioned to Omaha RBI 5 (Sx)Last 7/22/22@PHLADELPH/On June 24 to finish his season ... in 56 games with the Storm Chasers, hit .239 (45-for-188) with a .771 OPS ... had 2nd-best walk-to-strikeout ratio on Omaha (34 BB to 47 K, 0.72 BB/K) ... hit .284 (27-for-95) when playing LF, compared to a .194 average (19-for-93) as a DH.

 BB 3 (4x) Last: 3/29/25 @ lowa ON-BASE STREAK: HIT STREAK:
- 2025: Appeared in 19 Cactus League games with the Royals and hit .188 (6-for-32) with a .722 OPS ... optioned to Omaha on March 25.
- Playing his 8th professional season this year, his 4th with KC ... Royals are his 2nd organization, drafted by the Braves ... has played 137 MLB games with Kansas City between 2022 and 2024. Spent much of 2024 with Omaha, also appeared in 7 MLB games with the Royals over 2 stints ... ranked 6th in the IL in OPS (.873), 9th in SLG (.494), 10th in OBP (.379), 11th in AVG (.290), 3rd in 28 (33), tied 5th in R (84) & tied 9th in XBH (50) ... 2nd on the Chasers in SB (20), tied 2nd in RBI (61), 3rd in H (114)... twice named I.L. Player of the Week, July 8 to 14 and September 17 to 22.
 HIT STREAK: 2 Games (4/2 to 4/3), 750 (6-for-8), 2 2B, 1 3B, 2 HR
 ON-BASE STREAK: 4 Games (3/28 to 4/3), 400 (6-for-15), 3 BB
- 2025: Appeared in a team-best 22 Cactus League games with the Royals and hit .263 (10-for-38) with a .838 OPS ... optioned to
- Playing his 5th professional season this year, 1st with KC... Royals are his 3rd organization, has spent time with the Brewers and Reds has played 153 MLB games between 2023 and 2024 with Milwaukee and Cincinnati.
- Appeared in games for four different teams in 2024, beginning the year in the Brewers organization with the Nashville Sounds (AAA) and ending the year in the Reds organization with the Louisville Bats (AAA). appeared in Major League games with Milwaukee and Cincinnati... hit. 224 (66-for-295) with a .663 OPS over 83 Triple-A games and hit. 154 (4-for-26) with a .368 OPS in 21 ML Baames.

 HIT STREAK:

 ON-BASE STREAK: 5 Games (3/28 to 4/4) .158 (3-for-19), 3 BB, 1 HBP

RBI 5 (2x) Last: 8/28/22 @ TEXAS BB 3 9/16/23 vs. SAN FRANCISCO (3x) Last: 4/18/15 @ Bowie

CAREER HIGHS

H 4 (8x)Last:4/23/22vs.COLORADO

4 7/23/11 @ VSL Phillies

- 4 (2x) Last: 8/31/24 vs. St. Paul
- 3 (5x) Last: 7/13/24 vs. Toledo R
- HR 2 (5x) Last: 4/2/25 vs. Louisville **RBI** 6 8/31/24 vs. St. Paul
- 3 (5x) Last: 7/22/23 vs. Jacksonville SB 3 7/22/19 vs. AZL Athletics Gold
- BB 3 (8x)Last:9/12/23 vs. Indianapolis SB 2 9/17/23 vs. Indianapolis
- H 4 7/16/23 vs. Worcester R 3 (2x) Last: 7/4/24 vs. Amarillo
 - HR 2 6/25/21 @ Bowie 6 (2x) Last: 6/25/21 @ Bowie
 - 3 (4x) Last: 9/20/23 @ Nashville
- **SB** 1 (4x) Last: 6/8/22 vs. Memphis
 - HR 1 (48x) Last: 8/17/24vs. Louisville

 - SB 2 (2x) Last: 6/10/22 @ Tulsa
 - 3 (4x) Last: 5/23/22@HOUSTON
 - 2 5/11/18 vs. BOSTON 5 (2x) Last: 3/29/25 @ lowa
 - 3 (4x) Last: 9/24/21 vs. Columbus SB 1 (23x) Last: 6/22/24 vs. BOSTON
 - н 4 (4x)Last:4/2/23vs.OklahomaCity 4 6/28/18 vs. Bradenton
 - HR 3 7/2/22 vs. Salt Lake RBI 6 6/9/21 @ Springfield 4 8/19/21 @ Sacramento
- **SB** 1 (18x) 6/28/23 vs. Salt Lake Н 4 (3x)Last8/30/22@CHICAGO(AL) 4 (3x) Last: 4/30/22 vs. Toledo R
- 3 5/21/21 @ Springfield
- BB 3 (12x) Last: 9/26/22 @ St. Paul SB 2 (4x) Last: 4/14/24 vs. Gwinnett
- Н 4 (5x) Last: 8/9/24 vs. lowa R 5 4/18/23 vs. Amarillo HR 3 4/18/23 vs. Amarillo
- **RBI** 6 4/18/23 vs. Amarillo BB 3 (4x)Last:5/30/24@Indianapolis
- **SB** 3 8/22/21 @ South Bend Н 4 6/21/22 @ Wisconsin
- 4 4/24/22 @ Wisconsin R 2 (2x) Last: 6/25/24 @ Wichita HR
- **RBI** 5 4/16/23 @ Wichita
 - ВВ 5 5/23/23 @ Tulsa SB 1 (5x) Last: 5/23/23 @ Tulsa
 - H 4 (4x)Last:4/20/22 vs. Rocket City R 4 7/21/23 vs. Indianapolis
 - HR 2 (11x) Last: 9/12/24 vs. Toledo (5x)Last:7/22/22@PHILADELPHIA
 - SB 2 (7x) Last: 8/5/23 @ Louisville н 4 (14x) Last: 5/16/23 @ St. Paul
 - 4 7/8/17 @ GCL Tigers West R HR 2 (3x) Last: 5/21/23 vs. Toledo
 - **RBI 7** 4/11/23 vs. Gwinnett BB 3 8/4/21 vs. Charlotte
 - SB 3 7/27/22 @ Syracuse н
 - 4 (7x) Last: 7/3/24@ Memphis4 9/17/21@ Great Lakes R HR 2 (5x) Last: 6/7/23 vs. Baltimore
 - RBI 6 8/6/21 vs. Kannapolis
 - BB 3 (4x) Last: 7/26/24 vs. Charlotte
- SB 3 (2x) Last: 6/9/22 vs. Tennessee





HITTER HIGHLIGHTS

						SO	N	CE	, T	ΗE	ΥC	DIC) 	ÍΤ	WI(CE	(0	R I	10	RE,)									
PLAYER	M	JLTI-	Ніт	GAN	MES	Μι	JLTI-	RBI	GAI	MES	Μι	JLTI-	Run	GAI	MES	M	JLTI-	BB	GAN	ΛES	M	ULTI	-K	GAM	ES	M	ULTI-	SB	GAN	ΛES
PLATER	2	3	4	5+	T	2	3	4	5+	T	2	3	4	5+	T	2	3	4	5+	T	2	3	4	5+	T	2	3	4	5+	T
1 Castro, Harold	1	-	-	-	1	-	-	-	-	-	-	1	-	-	1	-	-	-	-	-	1	-	-	-	1	-	-	-	-	-
24 Devanney, Cam	4	-	-	-	4	1	-	1	-	2	-	1	-	-	-	1	-	-	-	1	1	1	-	-	2	-	-	-	-	-
28 Gentry, Tyler	-	-	-	-	-	-	-	-	-	-	-	-	-	-	-	-	-	-	-	-	1	-	-	-	1	-	-	-	-	-
14 Groshans, Jordan	1	-	-	-	1	-	-	-	-	-	1	-	-	-	1	-	-	-	-	-	-	-	-	-	-	-	-	-	-	-
12 Loftin, Nick	-	1	-	-	1	-	1	-	-	1	-	-	-	-	-	3	-	-	-	3	1	-	-	-	-	-	-	-	-	-
60 Maile, Luke	1	-	1	-	2	-	-	-	1	1	1	-	-	-	1	-	-	-	-	-	1	-	-	-	1	-	-	-	-	-
33 O'Keefe, Brian	1	-	-	-	-	-	-	-	-	-	-	-	-	-	-	-	-	-	-	-	1	-	-	-	1	-	-	-	-	-
32 Pratto, Nick	-	-	-	-	-	-	-	-	-	-	1	-	-	-	-	-	-	-	-	-	-	-	-	-	-	-	-	-	-	-
2 Rave, John	1	-	-	-	1	1	-	-	-	1	-	2	-	-	2	1	-	-	-	1	2	-	-	-	2	1	-	-	-	1
17 Velázquez, Nelson	-	-	-	-	-	-	-	-	-	-	-	-	-	-	-	-	-	-	-	-	-	-	-	-	-	-	-	-	-	-
8 Waters, Drew	-	-	-	-	-	-	-	-	-	-	-	-	-	-	-	-	1	-	-	1	1	-	-	-	1	-	-	-	-	-
19 Wiemer, Joey	-	1	1	-	2	1	-	-	1	2	1	-	-	-	-	-	-	-	-	-	-	1	-	-	1	-	-	-	-	-
Tolbert, Tyler	-	-	-	-	-	-	-	-	-	-	2	-	-	-	2	-	-	-	-	-	2	-	-	-	2	-	-	-		-
TEAM TOTALS	9	2	2	0	12	3	1	1	2	7	6	4	0	0	7	5	1	0	0	6	11	3	0	0	13	2	0	0	0	2

	0	MAHA	HI	TT	ING	ST	RE	A	KS			0	MAH/	10	N-B	AS	E ST	RI	A	KS	5	
PLAYER	CURRENT	LONGEST	. START		S/RES	ULTS /G	•			,	OPS	CURRENT	LONGEST	START			SULTS vg	•			•	ОВР
1 Castro, Harold	3	3	4/2	4/4	.364		1	0	0	0	.917	3	3	4/2	4/4	.364	(4- 11)	1	0	2	0	.462
24 Devanney, Cam	5	5	3/29	4/4	.529	(9- 17)	1	0	4	8	1.913	5	5	3/29	4/4	.529	(9- 17)	1	4	3	1	.619
28 Gentry, Tyler																						
14 Groshans, Jordan	2	2	4/3	4/4	.600	(3-5)	1	0	0	0	1.400	2	2	4/3	4/4	.600	(3- 5)	1	0	0	0	.600
12 Loftin, Nick	2	2 (2x)	4/3	4/4	.333	(2-6)	0	0	0	1	.777	6	6	3/28	4/4	.316	(6- 19)	1	0	9	0	.517
60 Maile, Luke	-	2	3/29	4/3	.625	(5-8)	0	0	1	5	1.667	3	3	3/29	4/4	.455	(5- 11)	0	1	2	1	.571
33 O'Keefe, Brian	-	3	3/28	4/2	.333	(4-12)	0	0	0	0	.666	4	4	3/28	4/4	.250	(4- 16)	0	0	1	0	.294
32 Pratto, Nick												-	3	3/28	4/3	.222	(4- 18)	2	1	5	0	.391
2 Rave, John	-	3	3/29	4/2	.308	(4-13)	2	0	1	2	1.092	6	5	3/28	4/2	.267	(4- 15)	2	1	4	0	.421
11 Tresh, Luca																						
17 Velázquez, Nelson																						
8 Waters, Drew	2	2	4/2	4/3	.750	(6-8)	2	1	2	7	2.778	4	4	3/28	4/3	.400	(6- 15)	2	2	3	0	.500
19 Wiemer, Joey	-	3	3/28	4/1	.273	(3-11)	0	0	1	2	.930	5	5	3/28	4/4	.158	(3- 19)	0	1	3	1	.304

BOLD indicates longest streak in 2025 among active players

Blue indicates career-best streak

Italics indicates longest personal streak in 2025 is active

						S	ГС	R	M	C	HASE	RS	S E	BA	T	ľΕ	R.	5 \	VS	L	0	UISVI	LL	Ε										
PLAYER							202	25									CA	RE	ER				V:	S. A	ΑΙ	RO	N١	NIL	KE	RS	10	1 (0	ARE	ER)
PLATER	G	AB	Н	HR	RB	I 2E	3 B	SC	ВВ	IBE	AVG OBP SLG	G	AB	Н	HR	RBI	2B	3B	so	ВВ	IBE	AVG OBP SLG	G	AB	Н	HR	RB	2B	3B	SO	ВВ	IBB	AVGO	BP SLG
36 Castro, Harold	4	15	4	0	0	1	0	4	2	0	.267 .353 .333	20	71	20	0	4	4	1	17	6	0	.282 .338 .366												
24 Devanney, Cam	4	12	7	3	7	1	0	1	3	0	.583 .688 1.417	28	95	33	7	19	7	1	18	11	0	.347 .431 .663												
28 Gentry, Tyler	3	12	1	0	1	0	1	3	0	0	.083 .077 .250	34	127	33	5	16	7	3	31	11	0	.260 .342 .480												
14 Groshans, Jordan	2	5	3	0	0	1	0	1	0	0	.600 .600 .800	8	27	9	0	1	2	0	3	3	0	.333 .400 .407												
12 Loftin, Nick	4	12	3	0	2	0	0	3	6	0	.250 .474 .250	31	115	31	4	19	4	0	22	16	0	.270 .363 .409												
60 Maile, Luke	2	7	3	0	0	0	0	2	1	0	.429 .556 .429	14	44	15	1	6	2	0	11	6	0	.341 .423 .455												
33 O'Keefe, Brian	3	12	3	0	0	0	0	4	1	0	.250 .308 .250	13	49	13	2	6	2	0	9	5	0	.265 .333 .429	1	2	0	0	0	0	0	1	0	0	.000.	000.000
32 Pratto, Nick	3	9	1	0	0	0	0	2	2	0	.111 .273 .111	35	132	35	8	27	6	2	47	11	0	.265 .336 .523												
2 Rave, John	4	14	3	2	3	1	0	5	3	0	.214 .353 .714	32	124	25	7	17	4	1	31	15	0	.202 .291 .419												
11 Tresh, Luca	1	4	1	1	1	0	0	0	0	0	.250 .250 1.000	1	4	1	1	1	0	0	0	0	0	.250 .250 1.000												
17 Velázquez, Nelson	1	4	0	0	0	0	0	1	0	0	.000.000.000	12	44	5	0	4	1	0	10	4	0	.114 .188 .136												
8 Waters, Drew	3	12	6	2	7	2	1	2	2	0	.500 .571 1333	38	136	40	7	24	10	2	33	22	0	.294 .398 .551												
19 Wiemer, Joey	3	11	1	1	1	0	0	3	3	0	.091 .286 364	9	31	5	1	3	1	0	10	9	0	.161 .350 .290												

				PINC	:н-нітті	NG LO	OG (1-	FOR-2)			
#	DATE	INNING	PINCH HITTER	HITTING FOR	RESULT	#	DATE	Inning	PINCH HITTER	HITTING FOR	RESUL
1.	3/28 @ lowa	▲ 9	Harold Castro	Cam Devanney	Groundout (4-3)						
2.	4/3 vs. Louisville	▼ 9	Jordan Groshans	Nick Pratto	Single						





GAMES SUMMARY

AFTER-	-INNIN	IG RECO	ORDS
	LEADING	TRAILING	TIED
AFTER 1 INNING	1-1	1-0	2-1
AFTER 2 INNINGS	1-1	2-1	1-0
AFTER 3 INNINGS	2-1	1-1	1-0
AFTER 4 INNINGS	2-1	1-1	1-0
AFTER 5 INNINGS	3-1	1-1	0-0
AFTER 6 INNINGS	3-0	1-2	0-0
A FTER 7 INNINGS	3-0	0-1	1-1

AFTER 8 INNINGS	3-0	0-2	1-0
TOTAL		TRAILING	TIED
INNINGS	27 (50.0%)	18 <i>(33.3%)</i>	9 (16.7%)

OMAHA B	IG INNIN	GS
DATE	INNING	RUNS

		S	CO	RE	BY	INI	NIN	GS					
REGULAR SEASON	1	2	3	4	5	6	7	8	9	10	11	12	TOTAL
STORM CHASERS	3	2	5	5	11	5	2	7	3				43
O PPONENTS	2	5	0	5	2	8	2	3	4				31
Difference	1	-3	5	0	9	-3	0	4	-1				12
VS. LOUISVILLE	1	2	3	4	5	6	7	8	9	10	11	12	TOTAL
STORM CHASERS	3	1	3	5	11	1	1	1	2				28
Bats	2	0	0	1	0	7	1	3	4				18
Difference vs. LOU	1	1	3	4	11	-6	0	-2	-2				10

		MUL	.TI-R	UN I	NNII	NGS				
	2 Runs	3 Runs	4 Runs	5 Runs	6 Runs	7 Runs	8 RUNS	9 Runs	10+	TOTAL
STORM CHASERS								-		
O PPONENTS	6	2	1	-	-	-	-	-	-	9

RE	COL	RD	BY F	RUN	IS S	COF	RED	/AL	LOV	VEC)		
0	1	2	3	4	5	6	7	8	9	10	11	12	13+
0 - 0	0 - 0	0 - 0	0 - 2	0 - 0	1 - 0	0 - 0	0 - 0	1 - 0	0 - 0	0 - 0	0 - 0	2 - 0	0 - 0
0 - 0	0 - 0	1 - 0	1 - 0	0 - 0	0 - 0	1 - 1	1 - 1	0 - 0	0 - 0	0 - 0	0 - 0	0 - 0	0 - 0
	0 0 - 0	0 1 0 - 0	0 1 2 0 - 0 0 - 0	0 1 2 3 0 - 0 0 - 0 0 - 2	0 1 2 3 4 0 - 0 0 - 0 0 - 0 0 - 2 0 - 0	0 1 2 3 4 5 0 - 0 0 - 0 0 - 0 0 - 2 0 - 0 1 - 0	0 1 2 3 4 5 6 0 - 0 0 - 0 0 - 2 0 - 0 1 - 0 0 - 0	0 1 2 3 4 5 6 7 0 - 0 0 - 0 0 - 2 0 - 0 1 - 0 0 - 0 0 - 0	0 1 2 3 4 5 6 7 8 0 - 0 0 - 0 0 - 0 0 - 2 0 - 0 1 - 0 0 - 0 0 - 0 1 - 0	0 1 2 3 4 5 6 7 8 9 0 - 0 0 - 0 0 - 2 0 - 0 1 - 0 0 - 0 0 - 0 1 - 0 0 - 0	0 1 2 3 4 5 6 7 8 9 10 0 - 0 0 - 0 0 - 2 0 - 0 1 - 0 0 - 0 1 - 0 0 - 0	0-0 0-0 0-0 0-2 0-0 1-0 0-0 0-0 1-0 0-0 0-0	RECORD BY RUNS SCORED/ALLOWED 0 1 2 3 4 5 6 7 8 9 10 11 12 0-0 0-0 0-0 0-2 0-0 1-0 0-0 1-0 0-0

	REC	ORD	BY MA	RGIN	OF VI	CTOR	Y/DEF	EAT	
1 Run	2 Runs	3 Runs	4 Runs	5 Runs	6 Runs	7 Runs	8 Runs	9 Runs	10+ Runs
0-0	1-0	0-1	0-1	1-0	2-0	0-0	0-0	0-0	0-0

EXTRA-INITING GAMES (U WINS, U LOSSES)	EXTRA-INNING GAMES () wins,	O LOSSES)
---	-----------------------------	---------	-----------

	GAME # DATE	OPPONENT	FINAL SCORE INNINGS WII	N LOSS	SAVE	EXTRA-INNING SCORING
--	-------------	----------	-------------------------	--------	------	----------------------

Bold Indicates Omaha Extra-Inning Win

			WALK-	OFF TRAC	KER (1 for,	0 AGAINST)			
GAME #	DATE	OPPONENT	FINAL (INNING)	PLAYER	WINNING RUN	PITCHER	HOW	OUTS	COUNT
5	April 3	vs. Louisville	W, 5-3 (9)	Cam Devanney	Harold Castro	Alan Busenitz	2-Run Home Run to LCF	2	0-2

Bold Indicates Omaha Walk-Off Win

	STORM CHASERS EJECTIONS (0)	
DATE	INNING WHO (POSITION) / # IN 2025 WHY	UMPIR

RE (Position)





LONG BALL LOG

HOME RUN BREAKDOWN															
RUNNERS ON SPLITS SCORE RECORD STATCAST MAX LAST									LAST						
PLAYER	TOTAL	0	1	2	3	VL	VR	HOME	AWAY	TIED GAME	GO AHEAD	TEAM W-L	EV (MPH)	DISTANCE (FT)	LAST HR
24 Cam Devanney	4	2	1	1	-	-	4	3	1	1	1	3-0	107.5	408	4/3 vs. LOU
2 John Rave	2	2	-	-	-	2	-	2	-	-	2	1-1	106.7	413	4/4 vs. LOU
8 Drew Waters	2	-	1	1	-	-	2	2	-	-	1	2-1	101.5	276	4/3 vs. LOU
11 Luca Tresh	1	1	-	-	-	1	-	1	-	1	-	0-1	107.8	408	4/1 vs. LOU
19 Joey Wiemer	1	1	-	-	-	1	-	1	-	-	-	0-1	99.4	378	4/1 vs. LOU
60 Luke Maile	1	-	-	-	1	1	-	-	1	-	1	1-0	103.0	-	3/29 @ IOW
TEAM TOTALS	11	6	2	2	1	5	6	9	2	-	-	-	107.8	413	-
OPPONENT TOTALS	5	3	1	1	-	2	3	3	2	-	-	-	105.5	426	-

	INNING DISTRIBUTION									
1st Inning	2nd Inning	3RD INNING	4TH INNING	5TH INNING	6TH INNING	7TH INNING	8TH INNING	9TH INNING	10TH INNING	11TH INNING
2		1	1	2	1	1	1	2	-	-

NOTABLE STORM CHASERS HOME RUNS

GRAND SLAMS (1) PLAYER (CAREER NO.)

DATE/OPPONENT (INN.)

Luke Maile (2nd) 3/29 @ lowa (▲ 8) BACK-TO-BACK HOMERS (0)
YERS DATE/OPPONENT

PLAYERS

2-HOMER GAMES (1)

PLAYER (CAREER NO.) DATE/OPPONENT Cam Devanney (5th) 4/2 vs. Louisville

LEADOFF HOMERS (2)

PLAYER (CAREER NO.) DATE/OPPONENT

John Rave (5th) 4/1 vs. Louisville John Rave (6th) 4/4 vs. Louisville BACK-TO-BACK-TO-BACK HOMERS (0)

PLAYERS DATE/OPPONENT 3-HOMER GAMES (0)

Drew Waters (1st)

DATE/OPPONENT (INN.) PLAYER (CAREER NO.)

PINCH-HIT HOMERS (0)

DATE/OPPONENT (INN.) **PLAYER (CAREER NO.)**

WALK-OFF HOMERS (1)

DATE/OPPONENT **PLAYER**

4/3 vs. Louisville

INSIDE-THE PARK HOMERS (1)

DATE/OPPONENT (INN.) PLAYER (CAREER NO.)

4/2 vs. Louisville (▼ 4)

NOTABLE OPPOSING HOME RUNS

BACK-TO-BACK HOMERS (0) GRAND SLAMS (0) 2-HOMER GAMES (0)

Cam Devanney

DATE/OPPONENT (INN.) **PLAYERS** DATE/OPPONENT PLAYER (CAREER NO.) DATE/OPPONENT PLAYER (CAREER NO.)

LEADOFF HOMERS (1)

PLAYER (CAREER NO.) DATE/OPPONENT

Tyler Callihan (1st) 4/2 vs. Louisville BACK-TO-BACK-TO-BACK HOMERS (0) **DATE/OPPONENT** PLAYERS


3-HOMER GAMES (0)

DATE/OPPONENT (INN.) PLAYER (CAREER NO.)

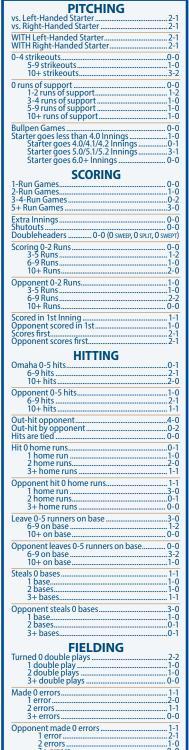
PINCH-HIT HOMERS (0) DATE/OPPONENT (INN.) PLAYER (CAREER NO.)

WALK-OFF HOMERS (0) DATE/OPPONENT PLAYER

INSIDE-THE PARK HOMERS (0) PLAYER (CAREER NO.) DATE/OPPONENT (INN.)



HIGHS AND LOWS



INDIVIDUAL BATTING				
SPLIT	#, PLAYER, GAME			
Most At-Bats	6, Tyler Gentry, 3/29 @ IOW			
Most Plate Appearances	6, 3x, last: Tyler Gentry, 3/29 @ IOW			
Most Runs	3, 4x, last: Cam Devanney, 4/2 vs. LOU			
Most Hits	4, Drew Waters, 4/2 vs. LOU			
Most Doubles	1, 10x, last: Harold Castro, 4/4 vs. LOU			
Most Triples	1, 2x, last: Tyler Gentry, 4/4 vs. LOU			
Most Extra-Base Hits	3, Drew Waters, 4/2 vs. LOU			
Most Home Runs	2, Cam Devanney, 4/2 vs. LOU			
Most Total Bases	10, Drew Waters, 4/2 vs. LOU			
Most RBI	5, 2x, last: Drew Waters, 4/2 vs. LOU			
Most Stolen Bases	2, 2x, last: John Rave, 3/28 @ IOW			
Most Caught Stealing	-			
Most Walks	3, Nelson Velázquez, 3/29 @ IOW			
Most Hit-By-Pitch	1, 3x, last: Luke Maile, 4/4 vs. LOU			
Most Strikeouts	3, 3x, last: Cam Devanney, 3/28 @ IOW			
Most Sac Hits	1, 4x, last: John Rave, 4/4 vs. LOU			
Most Sac Flies	1, 3x, last: Tyler Gentry, 4/4 vs. LOU			
Most GDP	1, 5x, last: Harold Castro, 4/3 vs. LOU			
Most Left On Base	6, 2x, last: Cam Devanney, 3/29 @ IOW			

TEAM RATTING

I EANI DAI	IING
SPLIT	#, GAME
Most At-Bats, Game	35, 3/29 @ IOW
Most Plate Appearances, Game	48, 3/29 @ IOW
Most Runs, Game	12, 2x, last: 4/2 vs. LOU
Most Runs, Inning	5, 4/4 vs. LOU
Most Hits, Game	12, 3/29 @ IOW
Most Hits, Inning	3, 3x, last: 4/3 vs. LOU
Fewest Hits, Game	5, 3/28 @ IOW
Most Doubles, Game	3, 3/29 @ IOW
Most Triples, Game	1, 2x, last: 4/4 vs. LOU
Most Extra-Base Hits, Game	6, 4/2 vs. LOU
Most Home Runs, Game	3, 2x, last: 4/2 vs. LOU
Most Home Runs, Inning	1, 11x, last: 4/4 vs. LOU
Most Total Bases, Game	24, 4/2 vs. LOU
Most RBI, Game	12, 3/29 @ IOW
Most Stolen Bases, Game	5, 3/28 @ IOW
Most Caught Stealing, Game	-
Most Walks, Game	10, 3/29 @ IOW
Most Hit-By-Pitch, Game	1, 3x, last: 4/4 vs. LOU
Most Strikeouts, Game	15, 3/28 @ IOW
Most Sac Hits, Game	2, 3/29 @ IOW
Most Sac Flies, Game	2, 4/4 vs. LOU
Most GDP, Game	2, 2x, last: 4/3 vs. LOU
Most Left On Base, Game	11, 4/4 vs. LOU

^ Indicates Storm Chasers Record Tied

* Indicates Storm Chasers Record Set

INDIVIDUAL PITCHING				
SPLIT	#, PLAYER, GAME			
Most Innings Pitched	5.2, Luinder Avila, 4/1 vs. LOU			
Most Runs Allowed	7, Chandler Champlain, 3/29 @ IOW			
Most Hits Allowed	7,2x,last:ChandlerChamplain,3/29@IOW			
Fewest Hits Allowed, Complete Game				
Most Earned Runs Allowed	7, Chandler Champlain, 3/29 @ IOW			
Most Home Runs Allowed	1, 5x, last: Thomas Hatch, 4/3 vs. LOU			
Most Walks Allowed	4, Chandler Champlain, 3/29 @ IOW			
Most Hit-By-Pitch	1, 3x, last: Jonathan Bowlan, 4/2 vs. LOU			
Most Strikeouts, Reliever	3, 3x, last: Andrew Hoffmann, 4/3 vs. LOU			
Most Strikeouts	11, Luinder Avila, 4/1 vs. LOU			

TEAM DITCHING

TEAMPTICE	
SPLIT	#, GAME
Innings Pitched, Game	9.0, 5x, last: 4/4 vs. LOU
Most Runs Allowed, Game	7, 2x, last: 4/1 vs. LOU
Most Runs Allowed, Inning	4, 2x, last: 4/2 vs. LOU
Fewest Runs Allowed, Game	2, 4/4 vs. LOU
Most Hits Allowed, Game	10, 2x, last: 3/29 @ IOW
Most Hits Allowed, Inning	5, 3/29 @ IOW
Fewest Hits Allowed, Game	2, 4/4 vs. LOU
Most Earned Runs Allowed, Game	7, 2x, last: 4/1 vs. LOU
Most Doubles Allowed, Game	4, 3/28 @ IOW
Most Triples Allowed, Game	1, 4/1 vs. LOU
Most Home Runs Allowed, Game	2, 3/28 @ IOW
Most Stolen Bases Allowed, Game	3, 4/1 vs. LOU
Most Walks Allowed, Game	7, 4/2 vs. LOU
Fewest Walks Allowed, Game	2, 3/28 @ IOW
Most Hit-By-Pitch, Game	1, 3x, last: 4/2 vs. LOU
Most Strikeouts, Game	15, 4/1 vs. LOU

TEAM MISC				
SPLIT	#, GAME			
Longest Game, Innings	9, 6x, last: 4/4 vs. LOU			
Longest Game, Time (9 Innings)	2:56, 4/1 vs. LOU			
Longest Game, Time (Extra Innings)	-			
Shortest Game, Time (9+ Innings)	2:29, 2x, last: 4/4 vs. LOU			
Largest Home Crowd	2,571, 4/1 vs. LOU			
Largest Road Crowd	7,226, 3/28 @ IOW			
Largest Winning Margin	6, 2x, last: 4/4 vs. LOU			
Largest Losing Margin	-4, 4/1 vs. LOU			
Largest Comeback Win	5, 3/29 @ IOW			
Largest Lead Blown In Loss	1, 4/1 vs. LOU			
Most Games Under .500	1, 2x, last: 4/1 (1-2)			
Most Games Over .500	2, 2x, last: 4/4 (4-2)			

TEAM FIELDING					
SPLIT	#, GAME				
Most Errors, Game	2, 2x, last: 4/2 vs. LOU				
Most Double Plays Turned, Game	2, 3/29 @ IOW				

2025 STATCAST LEADERS (Top 10)						
LONGEST MEASURED HOMER DISTANCE	HIGHEST BATTED BALL EXIT VELOCITY	FASTEST PITCH VELOCITY				
PLAYER DISTANCE (PITCH, PITCHER) DATE	PLAYER EXIT VELO (BATTED BALL TYPE) DATE	PLAYER PITCH VELO (PITCH RESULT) DATE				
1. John Rave 413 Parrish, D 4/1 vs. LOU	1. Joey Wiemer 109.7 Grounded Into DP 4/2 vs. LOU	1. Junior Fernandez 98.8 Strikeout 4/3 vs. LOU				
2. Luca Tresh 408 La Sorsa, J 4/2 vs. LOU	2. Cam Devanney 109.6 Single 4/4 vs. LOU	2. Junior Fernandez 98.3 Walk 4/1 vs. LOU				
3. Cam Devanney 408 Richardson, L 4/1 vs. LOU	3. Joey Wiemer 109.3 Fielders Choice 4/4 vs. LOU	3. Junior Fernandez 98.3 Called Ball 4/1 vs. LOU				
4. Joey Wiemer 378 Abbott, A 4/1 vs. LOU	4. Nelson Velázquez 108.0 Field Out 4/3 vs. LOU	4. Junior Fernandez 98.2 Single 4/1 vs. LOU				
5. Cam Devanney 372 Busenitz, A 4/2 vs. LOU	5. Luca Tresh 107.8 Home Run 4/1 vs. LOU	5. Steven Cruz 98.2 Foul Ball 4/1 vs. LOU				
6. John Rave 335 Abbott, A	6. Brian O'Keefe 107.7 Single 4/2 vs. LOU	6. Junior Fernandez 98.1 Called Ball 4/3 vs. LOU				
7.	7. Drew Waters 107.5 Double 4/2 vs. LOU	7. Junior Fernandez 98.1 Foul Ball 4/1 vs. LOU				
8.	8. Cam Devanney 107.5 Home Run 3/29 @ IOW	8. Junior Fernandez 97.7 Foul Ball 4/3 vs. LOU				
9.	9. Tyler Gentry 107.3 Field Out 4/2 vs. LOU	9. Junior Fernandez 97.6 Called Ball 4/3 vs. LOU				
10.	10. Cam Devanney 107.1 Home Run 4/3 vs. LOU	10. Junior Fernandez 97.5 Double Play 4/3 vs. LOU				



SPLIT

Grand Slam

Steal of Home

3+ Stolen Base Game

3+ Stolen Base Game



INDIVIDUAL BATTING

FOR THE STORM CHASERS
PLAYER, GAME
Luke Maile, 3/29/2025 @ IOW

Brian O'Keefe, 7/23/2024 @ STP Pinch-Hit Home Run Pinch-Hit Walk-Off Home Run 2 Home Run Game Cam Devanney, 4/2/2025 vs. LOU 3+ Home Run Game Ryan McBroom, 3, 6/13/2021 @ STP 2 Home Runs, One Inning Brett Eibner, 2, 5/12/2016 vs. MEM John Rave, 4/4/2025 vs. LOU **Leadoff Home Run** Walk-Off Home Run Cam Devanney, 4/3/2025 vs. LOU Walk-Off Grand Slam Jimmy Govern, 5/7/2022 vs. COL Cam Devanney, 4/3/2025 vs. LOU Walk-Off Win 5 Hit Game Rodolfo Durán, 9/3/2024 @ MEM 6+ Hit Game Matt Diaz, 6, 7/27/2005 @ POR 2 Hits, One Inning Ryan Fitzgerald, 8/10/2024 vs. IOW **5 RBI Game** Drew Waters, 4/2/2025 vs. LOU 6 RBI Game Cam Devanney, 8/31/2024 vs. STP 7 RBI Game Drew Waters, 4/11/2024 vs. GWN 8 RBI Game Jimmy Paredes, 5/12/2014 vs. NEW 9+ RBI Game Brett Eibner, 9, 4/9/2014 vs. MEM

AGAINST THE STORM CHASERS

SPLIT	PLAYER, GAME
Grand Slam	Will Robertson, 8/25/2024 @ BUF
Pinch-Hit Home Run	Brendt Citta, 9/11/2022 vs. IND
Pinch-Hit Walk-Off Home Run	Isaac Galloway, 4/13/2019 vs. NO (G2)
2 Home Run Game	Jace Jung, 7/12/2024 vs. TOL
3+ Home Run Game	Jhonkensy Noel, 3, 5/22/2024 vs. COL
2 Home Runs, One Inning	-
Leadoff Home Run	Tyler Callihan, 4/2/2025 vs. LOU
Walk-Off Home Run	Chase Strumpf, 7/5/2024 @ IOW
Walk-Off Grand Slam	Will Middlebrooks, 6/18/2016 @ COL
Walk-Off Win	Brady House, 7/31/2024 @ ROC
5 Hit Game	P.J. Higgins, 9/5/2023 @ IOW
6+ Hit Game	-
2 Hits, One Inning	Miles Mastrobuoni, 8/10/2023 vs. IOW
5 RBI Game	Hernán Pérez, 8/25/2023 vs. STP
6 RBI Game	Luis Vázquez, 8/9/2023 vs. IOW
7 RBI Game	Chase Strumpf, 8/9/2023 vs. IOW
8 RBI Game	Adolis García, 7/21/2019 vs. MEM
9+ RBI Game	-
Steal of Home	Luke Waddell, 4/19/2023 vs. GWN
3+ Stolen Base Game	J.P. Martínez, 3, 4/12/2024 vs. GWN
3+ Stolen Base Game	J.P. Martínez, 3, 4/12/2024 vs. GWN

TEAM BATTING

Nate Eaton, 6/15/2024 @ TOL

Samad Taylor, 4, 7/5/2023 @ GWN Samad Taylor, 4, 7/5/2023 @ GWN

FOR THE STORM CHAS	SERS	
SPLIT	GAME	SPL
4 Home Run Game	7/27/2024 @ STP	4 Ho
5 Home Run Game	7/9/2024 vs. TOL	5 Ho
6 Home Run Game	6/4/2019 vs. ABQ	6 Ho
7+ Home Run Game	7, 6/30/2024 @ COL	7+ H
3 Home Runs, One Inning	8/10/2024 vs. IOW	3 Ho
4+ Home Runs, One Inning	4, 5/21/2021 @ IOW	4+ H

AGAINST THE STORM CHASERS	
SPLIT	GAME
4 Home Run Game	7/30/2024 @ ROC
5 Home Run Game	5/22/2024 vs. COL
6 Home Run Game	7/12/2024 vs. TOL
7+ Home Run Game	7, 8/9/2023 vs. IOW
3 Home Runs, One Inning	7/28/2023 @ COL
4+ Home Runs, One Inning	4, 8/9/2023 vs. IOW

AGAINST THE STORM CHASERS

INDIVIDUAL PITCHING

FUR	I DE STOKIMI CHASEKS
SPLIT	PLAYER, GAME
No-Hitter	-
Complete Game	Arnaldo Hernandez, 9.0, 8/15/2018 vs. OKC
Complete Game, 1-Hitter	Luis Mendoza, 9.0, 7/18/2011 @ MEM
Complete Game, 2-Hitter	Arnaldo Hernandez, 7.0, 7/21/2018 vs. RR
Complete Game Shutout	Jake Kalish, 7.0, 7/2/2018 vs. NAS
10+ Strikeout Game	Luinder Avila, 11, 4/1/2025 vs. LOU
15+ Strikeout Game	-
4+ Strikeouts In An Inning	Walter Pennington, 4, 8/22/2023 vs. STP

EOD THE STORM CHASEDS

AGAINST THE STORM CHASERS

SPLIT	PLAYER, GAME
No-Hitter	Dustin Nippert, 7.0, 6/29/2008 vs. OKL
Complete Game	Daniel Ponce de Leon, 9.0, 7/15/2018 vs. MEM
Complete Game, 1-Hitter	Daniel Ponce de Leon, 9.0, 7/15/2018 vs. MEM
Complete Game, 2-Hitter	Michael McGreevy, 7.0, 9/5/2024 @ MEM (G2)
Complete Game Shutout	Doug Nikhazy, 7.0, 6/28/2024 @ COL (G2)
10+ Strikeout Game	Michael McGreevy, 10, 9/5/2024 @ MEM (G2)
15+ Strikeout Game	-
4+ Strikeouts In An Inning	Eric Hull, 4, 8/4/2007 vs. LV





STARTER SUMMARY



					B	POSI	TIO	N						BA	TTI	NG (ORD	ER		
PLAYER	GS	С	1B	2B	3B	SS	LF	CF	RF	OF	DH	1sт	2 _{ND}	3RD	4 тн	5 тн	6 тн	7 тн	8 тн	9тн
John Rave	6						3		2	5	1	6								
Nick Loftin	6			1	5								2	4						
Cam Devanney	6					6														6
Joey Wiemer	5						1	2	1	4	1			1	4					
Tyler Gentry	5						2		3	5				1	1	1	1	1		
Harold Castro	5		2	3												4	1			
Drew Waters	4							4		4			4							
Nick Pratto	4		4															3	1	
Brian O'Keefe	4	2									2						3	1		
Luke Maile	3	3													1	1	1			
Tyler Tolbert	2			2															2	
Nelson Velázquez	2										2							1	1	
Luca Tresh	1	1																	1	
Jordan Groshans	1				1														1	

	<u> </u>		
STORM	CHASERS I	OSITION	Production

		AVG	AB	Н	TB	2B	3B	HR	RBI	BB	SO	OBP	SLG	OPS	SAC	SF	HBP	GIDP
Ī	C	.391	23	9	15	0	0	2	6	2	6	.462	.652	1.114	0	0	1	1
	1B	.263	19	5	7	2	0	0	0	5	4	.417	.368	.785	1	0	0	0
	2B	.238	21	5	5	0	0	0	2	3	7	.320	.238	.558	1	1	0	1
	3B	.350	20	7	9	2	0	0	4	8	6	.536	.450	.986	0	0	0	0
	SS	.450	20	9	22	1	0	4	8	3	6	.542	1.100	1.642	0	0	1	0
	LF	.174	23	4	10	1	1	1	3	4	6	.286	.435	.721	1	1	0	1
	CF	.304	23	7	17	2	1	2	7	4	6	.429	.739	1.168	0	0	1	0
	RF	.136	22	3	10	1	0	2	5	3	5	.231	.455	.686	1	1	0	1
	DH	.136	22	3	4	1	0	0	1	5	10	.296	.182	.478	0	0	0	1

STORM CHASERS BATTING ORDER PRODUCTION

	AVG	AB	н	TB	2B	3B	HR	RBI	BB	SO	OBP :	SLG	OPS	SAC	SF	HBP	GIDP
1st	.238	21	5	13	2	0	2	4	6	6	.407	.619	1.026	2	0	0	0
2 ND	.455	22	10	21	3	1	2	11	6	6	.552	.955	1.507	0	1	0	0
3RD	.091	22	2	2	0	0	0	2	7	6	.310	.091	.401	0	0	0	0
4 тн	.136	22	3	6	0	0	1	2	3	7	.296	.273	.569	0	0	2	1
5 тн	.381	21	8	11	3	0	0	1	3	6	.440	.524	.964	1	1	0	0
6 тн	.217	23	5	8	0	0	1	5	3	6	.308	348	.656	0	0	0	2
7 тн	.238	21	5	7	0	1	0	1	4	7	.346	.333	.679	0	1	0	0
8тн	.273	22	6	10	1	0	1	2	2	6	.333	.455	.788	1	0	0	2
9тн	.429	21	9	22	1	0	4	8	3	6	.520	1.048	1.568	0	0	1	0

		OUTFIELD A	SSIST	LOG (0)		BY PLAYER
# OUTFIELDER	Pos. Arm (MPH) GAME	Inning Base Pitcher	BATTER	RUNNER OUT	PLAY	





MISCELLANEOUS STATS



	2025 STORM CHASER QUALITY STARTS (0)															
	STARTER (# IN 2025) GAME	DEC	IP	Н	R	ER HR HB	BB IBB S	O WP BK GI	DP	TBF % K/BF	NP-S	S %	FPS	FPS%	P/IP	CATCHER
1.																

		2025 RE	HAB ASSI	GNME	ENTS WIT	H OMAH	A (0)	
				HITTIN	IG (0)			
PLAYER	INJURY	DATES	AVG G AB I	R H TB	2B 3B HR RB	I BB IBB SO SB	CS OBP SLG OPS	PA SAC SF HBP GIDE
				PITCHII	NG (0)			
PLAYER	INJURY	DATES			GF HLD SV SVO	IP H R FR	HR HR BR IBB SO	AVG WP BK GIDP TBF
TEATER	поскі	DATES	W E Elix G	35 CG 5110	G. 1120 31 310		1111 110 00 100 30	AVG III DK GIDI IDI
		2025 S	TORM CH	ASER	AWARD V	VINNERS	(0)	
		INTER	RNATIONAL LI	EAGUE	PLAYER OF	THE WEEK (O))	
PLAYER	DATES	AVG G AB	PA R H T	3 2B 3	B HR RBI BB	B IBB SO SB	CS OBP SLG OP	S SAC SF HBP GDP
		INITED	NATIONAL LE	ACUE	NITCHED OF	TILE MEEL /	•	
DI AVED	DATEC		NATIONAL LE			THE WEEK (C		UD AVE WD DV CDD
PLAYER	DATES	W L ERA G	GS CG SHO GI	HLD SV	SVO IP H	K EK HK HB	BB IBB SO WH	IIP AVG WP BK GDP
		INTER	NATIONAL LE	AGUE P	LAYER OF T	HE MONTH (0)	
PLAYER	DATES	AVG G AB	PA R H TI				CS OBP SLG OP	S SAC SF HBP GDP
		INTERN	IATIONAL LEA	AGUE PI	TCHER OF T	HE MONTH	(0)	
PLAYER	DATES	W L ERA G	GS CG SHO GI	F HLD SV	SVO IP H	R ER HR HB	BB IBB SO WH	IIP AVG WP BK GDF





GAME-BY-GAME RESULTS

		OPPONENT MANUAL	Score	RECORD	STANDING		Win	Loss	SAVE	Темр.	1ѕт Рітсн	Тіме	Атт.	Номе Атт.		LO	R H	
1.	3/28	@ lowa	L, 6-3	0 - 1	^Т 11тн -		B. Kriske (1-0)	T. Guerrero (0-1)	D. Palencia (1)	78°	7:10 PM	2:29	7,226		3 5 0			1 6
2.	3/29 3/30	@ lowa	W, 12-7 Postponed:	1-1 Inclement	^т 9 тн - Weather (I		J. Bowlan (1-0)	B. Hughes (0-1)	-	68°	3:08 PM 1:08 PM CT	2:49	3,708		12 12 1	9	7 10	0 6
٥.	5,50	(C) @ 10114	. ostponeu.		rreatirer (i	,,,,,,,	ap 155)								ОМАН	Α	OPPO	NENT
		OPPONENT	Score	RECORD	STANDING		Win	Loss	Save	Темр.	1st Pitch	TIME	A TT.	HOME ATT.	RHE			
3. 4.	4/1 4/2	LOUISVILLE	L, 7-3 W, 12-6	1 - 2 2 - 2	^т 13тн -		A. Busenitz (1-0) N. Cameron (1-0)	S. Cruz (0-1) C. Petty (0-1)	-	51° 47 °	6:36 PM 12:06 PM	2:56 2:38	2,571 1,538	2,571 4,109	3 7 2 12 11 2		7 8 6 7	
5.	4/3	LOUISVILLE	W, 12-0 W, 5-3	3-2			J. Fernandez (1-0)	A. Busenitz (1-1)	_	54°	6:36 PM	2:51	1,619	5,728	5 9 0			
6.	4/4	LOUISVILLE	W, 8-2	4-2	5тн -		T. Guerrero (1-1)	D. Parrish (0-1)	-	50°	6:37 PM	2:29	1,144	6,872	8 9 1			
7.	4/5	LOUISVILLE									2:05 PM CT							
8.	4/6	LOUISVILLE									2:05 PM CT							
9.	4/8	🥻 @ St. Paul (a) St. Paul									6:37 PM CT							
10. 11.	4/9 4/10	35 @ St. Paul									6:37 PM CT 6:37 PM CT							
12.	4/11	St. Paul									6:37 PM CT							
13.	4/12										2:07 PM CT					İ		
14.	4/13	ॐ @ St. Paul									2:07 PM CT							
15.	4/15	NORFOLK									12:05 PM CT							
16. 17.	4/16 4/17	NORFOLK									11:05 AM CT 6:35 PM CT							
18.	4/18	NORFOLK									6:35 PM CT							
19.	4/19	NORFOLK									2:05 PM CT					i		
20.	4/20	NORFOLK									2:05 PM CT							
21.	4/22	@ Toledo @ Toledo									5:35 PM CT							
22. 23.	4/23 4/24	@ Toledo									5:35 PM CT 5:35 PM CT							
24.	4/24	@ Toledo									6:05 PM CT							
25.	4/26	@ Toledo @ Toledo @ Toledo									4:05 PM CT							
26.	4/27	767 @ Toledo									1:05 PM CT							
27.	4/29	INDIANAPOLIS									11:05 AM CT							
28.	4/30	INDIANAPOLIS									6:35 PM CT				ОМАН	Δ	OPPO	NENT
GM#	MAY	OPPONENT	Score	RECORD	STANDING	s, Lg	Win	Loss	SAVE	Темр.	1sт Р ітсн	Тіме	Атт.	Номе Атт.				
29.	5/1	INDIANAPOLIS									6:35 PM CT							
30.	5/2	INDIANAPOLIS									6:35 PM CT							
31. 32.	5/3 5/4	INDIANAPOLIS INDIANAPOLIS									6:35 PM CT 2:05 PM CT							
33.	5/6	@ Louisville									5:05 PM CT							
34.	5/7	唱@Louisville									10:05 AM CT							
35.	5/8	ᆁ용 @ Louisville									5:35 PM CT							
36.	5/9	@ Louisville									6:15 PM CT							
37. 38.	5/10 5/11	想 @ Louisville 唱 @ Louisville									6:15 PM CT 12:05 PM CT							
39.	5/13	COLUMBUS									6:35 PM CT							
40.	5/14	COLUMBUS									6:35 PM CT							
41.	5/15	COLUMBUS									6:35 PM CT							
42.	5/16	COLUMBUS									7:05 PM CT							
43. 44.	5/17 5/18	COLUMBUS									7:05 PM CT 2:05 PM CT							
45.	5/20	@ Salt Lake									7:35 PM CT							
46.	5/21	@ Salt Lake									7:35 PM CT					i		
47.	5/22	🌇 @ Salt Lake									7:35 PM CT							
48.	5/23	@ Salt Lake									7:35 PM CT							
49. 50.	5/24 5/25	@ Salt Lake @ Salt Lake									7:35 PM CT 1:05 PM CT							
51.	5/27	ST. PAUL									6:35 PM CT							
52.	5/28	ST. PAUL									6:35 PM CT							
53.	5/29	ST. PAUL									6:35 PM CT							
54.	5/30	ST. PAUL ST. PAUL									6:35 PM CT							
55.	5/31	39 31. PAUL									6:05 PM CT				ОМАН	Α	OPPO	NENT
		OPPONENT	Score	RECORD	STANDING	s, LG	Win	Loss	SAVE	Темр.	1 sт Р ітсн	TIME	Атт.	Номе Атт.				
56.	6/1	ST. PAUL									5:05 PM CT							
57. 58.	6/3 6/4	O IOWA									7:05 PM CT 7:05 PM CT							
59.	6/5	IOWA									7:05 PM CT							
60.	6/6	(iowa									7:05 PM CT							
61.	6/7	IOWA									6:05 PM CT							
62.	6/8	IOWA									5:05 PM CT							
63. 64.	6/10 6/11	@ Toledo									6:05 PM CT 6:05 PM CT							
65.	6/12	@ Toledo @ Toledo									6:05 PM CT							
66.	6/13	@ Toledo									6:05 PM CT							
67.	6/14										6:05 PM CT							
68.	6/15	@ Toledo									1:05 PM CT							
69. 70.	6/17 6/18	DURHAM DURHAM									12:05 PM CT 7:05 PM CT							
71.	6/19	DURHAM									7:05 PM CT							
		DURHAM									7:05 PM CT							
72.	6/20	DUNITAN																
	6/20 6/21 6/22	DURHAM									6:05 PM CT 5:05 PM CT							





GAME-BY-GAME RESULTS



655 #		•							_		_	_		ОМАНА	OPPONENT
GM #		OPPONENT @ Indianapolis	Score	RECORD	Standings, Lg	Win	Loss	Save	Темр.	1sт Рітсн 6:05 РМ СТ	TIME	Атт.	Номе Атт.	R H E LO	R H E LO
76. 77.	6/24 6/25	@ Indianapolis@ Indianapolis								12:35 PM CT					
78.	6/26	@ Indianapolis								6:05 PM CT					
79.	6/27	@ Indianapolis								6:05 PM CT					
80.	6/28	@ Indianapolis								6:05 PM CT					
81.	6/29	🤚 @ Indianapolis								12:35 PM CT					
GM#	JULY	OPPONENT	Score	RECORD	Standings, Lg	Win	Loss	Save	Темр.	1ѕт Рітсн	Тіме	Атт.	Номе Атт.	OMAHA R H E LO	OPPONENT R H E LO
82.	7/1	@ lowa		HECOND	Dirinomes, 20	22.11	2033	2/112		6:38 PM CT					
83.	7/2	© @ lowa								12:08 PM CT					
84.	7/3	™ @ lowa								7:08 PM CT					
85.	7/4	IOWA								7:05 PM CT					
86. 87.	7/5 7/6	IOWA								6:05 PM CT 5:05 PM CT					
88.	7/8	IOWA TOLEDO								12:05 PM CT					
89.	7/9	TOLEDO								7:05 PM CT					
90.	7/10	TOLEDO TOLEDO								7:05 PM CT					
91.	7/11	TOLEDO								7:05 PM CT					
92.	7/12	TOLEDO								6:05 PM CT					
93.	7/13	TOLEDO				ALI	L-STAR BREAK (JUL)	V 1/L-17)		2:05 PM CT					
94.	7/18	@ Buffalo				ALI	L-STAN DNEAR (JOE)	1 14-17)		5:35 PM CT					
95.	7/19	@ Buffalo @ Buffalo @ Buffalo								5:35 PM CT					
96.	7/20	💯 @ Buffalo								12:05 PM CT					
97.	7/22	@ Syracuse								5:35 PM CT					
98.	7/23	@ Syracuse								5:35 PM CT					
99. 100.	7/24 7/25	@ Syracuse								5:35 PM CT 5:35 PM CT					
101.	7/26	@ Syracuse								5:35 PM CT					
102.	7/27	@ Syracuse @ Syracuse @ Syracuse @ Syracuse @ Syracuse @ Syracuse								12:05 PM CT					
103.	7/29	THE LOUISVILLE								7:05 PM CT					
104.	7/30	B LOUISVILLE								12:05 PM CT					
105.	7/31	LOUISVILLE								7:05 PM CT				ОМАНА	OPPONENT
GM#	AUG.	O PPONENT	Score	RECORD	STANDINGS, LG	Win	Loss	SAVE	Темр.	1sт Р ітсн	Тіме	Атт.	Номе Атт.		
106.	8/1	LOUISVILLE								7:05 PM CT					
107.	8/2	LOUISVILLE								6:05 PM CT					
108.	8/3	LOUISVILLE								5:05 PM CT					
109. 110.	8/5 8/6	@ Indianapolis @ Indianapolis								5:35 PM CT 12:35 PM CT					
111.	8/7	@ Indianapolis								5:35 PM CT					
112.	8/8	@ Indianapolis								6:05 PM CT					
113.	8/9	@ Indianapolis								5:35 PM CT					
114.	8/10	@ Indianapolis ST. PAUL								12:35 PM CT					
115. 116.	8/12 8/13	ST. PAUL								6:35 PM CT 6:35 PM CT					
117.	8/14	ST. PAUL								6:35 PM CT					
118.	8/15	ST. PAUL								6:35 PM CT					
119.	8/16	ST PAUI								6:05 PM CT					
120.	8/17	ST. PAUL								5:05 PM CT					
121.	8/19	@ Columbus								5:15 PM CT					
122.	8/20	@ Columbus @ Columbus								5:15 PM CT					
123. 124.	8/21	@ Columbus								11:05 AM CT 6:05 PM CT					
124.	8/23	@ Columbus @ Columbus								4:05 PM CT					
126.	8/24	@ Columbus								12:05 PM CT					
127.	8/26	EHIGH VALLEY								6:35 PM CT					
128.	8/27	LEHIGH VALLEY								6:35 PM CT					
129. 130.	8/28 8/29	LEHIGH VALLEY LEHIGH VALLEY								6:35 PM CT					
131.	8/30	LEHIGH VALLEY								6:35 PM CT 6:05 PM CT					
132.	8/31	LEHIGH VALLEY								5:05 PM CT					
		_	_	_								_		ОМАНА	OPPONENT
GM # 133.		OPPONENT @ lowa	Score	RECORD	Standings, Lg	Win	Loss	Save	Темр.	1sт Рітсн 6:38 РМ СТ	Тіме	Атт.	Номе Атт.	R H E LO	K H E LO
133.	9/2 9/3	@ lowa								12:08 PM CT					
135.	9/4	@ lowa								12:08 PM CT					
136.	9/5	@ @ lowa @ @ lowa @ @ lowa @ @ lowa								7:08 PM CT					
		@ lows								6:08 PM CT					
137.	9/6	@ IOWa								1:08 PM CT					
137. 138.	9/6 9/7	™ @ lowa													
137. 138. 139.	9/6 9/7 9/9	CHARLOTTE								12:05 PM CT					
137. 138. 139. 140.	9/6 9/7 9/9 9/10	© CHARLOTTE CHARLOTTE								6:35 PM CT					
137. 138. 139. 140. 141.	9/6 9/7 9/9 9/10 9/11	CHARLOTTE CHARLOTTE CHARLOTTE CHARLOTTE								6:35 PM CT 6:35 PM CT					
137. 138. 139. 140.	9/6 9/7 9/9 9/10	© CHARLOTTE CHARLOTTE								6:35 PM CT					
137. 138. 139. 140. 141. 142. 143.	9/6 9/7 9/9 9/10 9/11 9/12 9/13 9/14	© CHARLOTTE CHARLOTTE CHARLOTTE CHARLOTTE CHARLOTTE CHARLOTTE CHARLOTTE CHARLOTTE								6:35 PM CT 6:35 PM CT 6:35 PM CT 6:05 PM CT 2:05 PM CT					
137. 138. 139. 140. 141. 142. 143. 144. 145.	9/6 9/7 9/9 9/10 9/11 9/12 9/13 9/14 9/16	© CHARLOTTE CHARLOTTE CHARLOTTE CHARLOTTE CHARLOTTE CHARLOTTE CHARLOTTE CHARLOTTE CHARLOTTE								6:35 PM CT 6:35 PM CT 6:35 PM CT 6:05 PM CT 2:05 PM CT 5:15 PM CT					
137. 138. 139. 140. 141. 142. 143. 144. 145. 146.	9/6 9/7 9/9 9/10 9/11 9/12 9/13 9/14 9/16	© CHARLOTTE CHARLOTTE CHARLOTTE CHARLOTTE CHARLOTTE CHARLOTTE CHARLOTTE CHARLOTTE CHARLOTTE								6:35 PM CT 6:35 PM CT 6:35 PM CT 6:05 PM CT 2:05 PM CT 5:15 PM CT 5:15 PM CT					
137. 138. 139. 140. 141. 142. 143. 144. 145. 146. 147.	9/6 9/7 9/9 9/10 9/11 9/12 9/13 9/14 9/16 9/17 9/18	© CHARLOTTE CHARLOTTE CHARLOTTE CHARLOTTE CHARLOTTE CHARLOTTE CHARLOTTE CHARLOTTE CHORLOTTE CHORLOTTE COlumbus COlumbus COlumbus COlumbus								6:35 PM CT 6:35 PM CT 6:35 PM CT 6:05 PM CT 2:05 PM CT 5:15 PM CT 5:15 PM CT 5:15 PM CT					
137. 138. 139. 140. 141. 142. 143. 144. 145. 146.	9/6 9/7 9/9 9/10 9/11 9/12 9/13 9/14 9/16 9/17 9/18 9/19	© CHARLOTTE CHARLOTTE CHARLOTTE CHARLOTTE CHARLOTTE CHARLOTTE CHARLOTTE CHARLOTTE CHORLOTTE COlumbus COlumbus COlumbus COlumbus COlumbus COCOlumbus COCOLUMBUS COCOLUMBUS COCOLUMBUS								6:35 PM CT 6:35 PM CT 6:35 PM CT 6:05 PM CT 2:05 PM CT 5:15 PM CT 5:15 PM CT					





SERIES-BY-SERIES STATS



HITTING

SERIES	OPPONENT	DATES	AVG	G	AB	R	н	ТВ	2B	3B	HR	RBI	ВВ	IBB	SO	SB	CS	OBP	SLG	OPS	PA	SAC	SF	НВР	GIDP
Series 1	@ lowa	3/28 - 3/30	.258	2	66	15	17	27	4	0	2	14	14	0	25	9	0	.390	.409	.799	84	2	1	1	0
Series 2	LOUISVILLE	4/1 - 4/6																							
SERIES 3	🥻 @ St. Paul	4/8 - 4/13																							
Series 4	NORFOLK	4/15 - 4/20																							
Series 5	💋 @ Toledo	4/22 - 4/27																							
Series 6	INDIANAPOLIS	4/29 - 5/4																							
Series 7	🕒 @ Louisville	5/6 - 5/11																							
Series 8	C COLUMBUS	5/13 - 5/18																							
Series 9	🗞 @ Salt Lake	5/20 - 5/25																							
Series 10	ST. PAUL	5/27 - 6/1																							
Series 11	© IOWA	6/3 - 6/8																							
Series 12	🧒 @ Toledo	6/10 - 6/15																							
Series 13	DURHAM	6/17 - 6/22																							
Series 14		6/24 - 6/29																							
	🍅 @ Iowa	7/1 - 7/3																							
	© IOWA	7/4 - 7/6																							
Series 17	TOLEDO	7/8 - 7/13																							
Series 18		7/18 - 7/20																							
Series 19	S @ Syracuse	7/22 - 7/27																							
Series 20		7/29 - 8/3																							
Series 21		8/5 - 8/10																							
	ST. PAUL	8/12 - 8/17																							
	@ Columbus	8/19 - 8/24																							
Series 24	EHIGH VALLEY	/ 8/26 - 8/31																							
	🧓 @ Iowa	9/2 - 9/7																							
	CHARLOTTE	9/9 - 9/14																							
Series 27	@ Columbus	9/16 - 9/21																							
									DI	TC	LIN	ıc													

PITCHING

									PI	ICH	HIA	J													
SERIES	OPPONENT	DATES	W	LE	RA C	i GS	CG	SHO	GF	HLD	SV	svo	IP	Н	R	ER	HR	НВ	BB	IBB	SO	AVG	WP	BK	GIDP
Series 1	(%) lowa	3/28 - 3/30	1	1 6	88 2	. 2	0	0	2	0	0	0	17.0	20	13	13	3	1	7	0	18	.294	1	0	2
Series 2	LOUISVILLE	4/1 - 4/6																							
Series 3	🥻 @ St. Paul	4/8 - 4/13																							
Series 4	MORFOLK	4/15 - 4/20																							
Series 5	🐲 @ Toledo	4/22 - 4/27																							
Series 6	INDIANAPOLIS	4/29 - 5/4																							
Series 7	B @ Louisville	5/6 - 5/11																							
Series 8	C COLUMBUS	5/13 - 5/18																							
Series 9	🧞 @ Salt Lake	5/20 - 5/25																							
Series 10	ST. PAUL	5/27 - 6/1																							
Series 11	© IOWA	6/3 - 6/8																							
	@ Toledo	6/10 - 6/15																							
Series 13	JI DURHAM	6/17 - 6/22																							
Series 14		6/24 - 6/29																							
	e lowa	7/1 - 7/3																							
	© IOWA	7/4 - 7/6																							
	TOLEDO	7/8 - 7/13																							
	📆 @ Buffalo	7/18 - 7/20																							
Series 19	S @ Syracuse	7/22 - 7/27																							
Series 20		7/29 - 8/3																							
Series 21		8/5 - 8/10																							
	ST. PAUL	8/12 - 8/17																							
	9. 0	8/19 - 8/24																							
	EHIGH VALLEY	/ 8/26 - 8/31																							
	@ lowa	9/2 - 9/7																							
	CHARLOTTE	9/9 - 9/14																							
Series 27	@ Columbus	9/16 - 9/21																							





SERIES-BY-SERIES PITCHING



STARTING PITCHERS

	let III i																								,			TBF
Series 1	🧓 @ Iowa	3/28 - 3/30	0	1 14.14	- 2	0	0	7.0	14	11	11	3	0	2	23	5	0	10	2.71	.424	1	1	0	0	2.00	147	82	39
Series 2	LOUISVILLE	4/1 - 4/6																										
SERIES 3	🥻 @ St. Paul	4/8 - 4/13																										
	NORFOLK	4/15 - 4/20)																									
Series 5	📆 @ Toledo	4/22 - 4/27	7																									
Series 6	INDIANAPOLIS	4/29 - 5/4																										
	📙 @ Louisville	5/6 - 5/11																										
Series 8	C COLUMBUS	5/13 - 5/18																										
	🗞 @ Salt Lake	5/20 - 5/25	5																									
Series 10	ST. PAUL	5/27 - 6/1																										
Series 11	© IOWA	6/3 - 6/8																										
Series 12	🧒 @ Toledo	6/10 - 6/15																										
	DURHAM	6/17 - 6/22																										
Series 14	@ Indianapolis	6/24 - 6/29)																									
	👸 @ lowa	7/1 - 7/3																										
Series 16		7/4 - 7/6																										
	~	7/8 - 7/13																										
		7/18 - 7/20	1																									
Series 19	S @ Syracuse	7/22 - 7/27	•																									
	LOUISVILLE	7/29 - 8/3																										
Series 21	🎉 @ Indianapolis	8/5 - 8/10																										
		8/12 - 8/17																										
	9. 6	8/19 - 8/24																										
	LEHIGH VALLEY	8/26 - 8/31	'																									
	🧓 @ lowa	9/2 - 9/7																										
	-	9/9 - 9/14																										
Series 27	🧷 @ Columbus	9/16 - 9/21																										

RELIEVERS

SERIES	OPPONENT	DATES	W	L ERA	G	HLD	SV :	svo	IP	Н	R	ER	2B :	3B	HR	ТВ	BB	IBB	SO	WHIP	AVG	НВР	WP	ВК	GDP	K/BE	NP	NS T	BF I	RI	RS
Series 1	(%) @ lowa	3/28 - 3/30	1	0 1.80	2	0	0	0	10.0	6	2	2	2	0	1	11	2	0	8	0.80	.171	0	0	0	2	4.00	125	87	37	4	0
Series 2		4/1 - 4/6																													
SERIES 3	🥻 @ St. Paul	4/8 - 4/13																													
Series 4	G	4/15 - 4/20																													
Series 5	🧒 @ Toledo	4/22 - 4/27																													
Series 6	INDIANAPOLIS	4/29 - 5/4																													
Series 7	🗓 @ Louisville	5/6 - 5/11																													
Series 8	COLUMBUS COLUMBUS	5/13 - 5/18																													
Series 9	🕵 @ Salt Lake	5/20 - 5/25																													
Series 10	- 1 - 5	5/27 - 6/1																													
Series 11		6/3 - 6/8																													
		6/10 - 6/15																													
	J DURHAM	6/17 - 6/22																													
	@ Indianapolis	6/24 - 6/29																													
	9 -	7/1 - 7/3																													
	IOWA	7/4 - 7/6																													
		7/8 - 7/13																													
		7/18 - 7/20																													
Series 19		7/22 - 7/27																													
	LOUISVILLE	7/29 - 8/3																													
Series 21																															
		8/12 - 8/17																													
	9	8/19 - 8/24																													
	LEHIGH VALLEY																														
	@ lowa	9/2 - 9/7																													
	CHARLOTTE	9/9 - 9/14																													
Series 27	@ Columbus	9/16 - 9/21																													



STATS BY MONTH & HALF



## The color of th	2	2	SF		\ \ \ \ \ \ \ \ \ \ \ \ \ \ \ \ \ \ \	
MONTH AVG G AB R H TB 2B 3B HR RBI BB IBB SO SB CS OBP SLG OPS MARCH .258 2 66 15 17 27 4 0 2 14 14 0 25 9 0 .390 .409 .799 APRIL .279 4 129 28 36 73 6 2 9 22 23 0 31 3 0 .391 .566 .957 MAY JUNE JULY 3 3 3 3 3 3 3 3 4 3 4 3 4 3 4 3 4 3 4 <th>2</th> <th>2</th> <th>CF</th> <th></th> <th></th> <th></th>	2	2	CF			
MARCH .258 2 66 15 17 27 4 0 2 14 14 0 25 9 0 .390 .409 .799 APRIL .279 4 129 28 36 73 6 2 9 22 23 0 31 3 0 .391 .566 .957 MAY JUNE JULY	2	2		НВР	GIDP	LO
APRIL .279 4 129 28 36 73 6 2 9 22 23 0 31 3 0 .391 .566 .957 MAY JUNE JULY			1	1	0	1:
IUNE IULY		2	2	2	5	2
JULY						
SEPTEMBER						
TOTAL .272 6 195 43 53 100 10 2 11 36 37 0 56 12 0 .391 .513 .904	4 4	4	3	3	5	4
PITCHING						
MONTH W L ERA G GS CG SHO GF HLD SV SVO IP H R ER HR HB BB	SO	SO	WP	BK	WHIP	A\
MARCH 1 1 6.88 2 2 0 0 2 0 0 17.0 20 13 13 3 1 7	18	18	1	0	1.59	.2
APRIL 3 1 3.75 4 4 0 0 4 2 0 2 36.0 24 18 15 2 2 18	46	46	4	0	1.17	.18
MAY						
JUNE JULY						
AUGUST						
SEPTEMBER						
TOTAL 4 2 4.75 6 6 0 0 6 2 0 2 53.0 44 31 28 5 3 25	64	64	5	0	1.30	.2
STARTING PITCHERS						
MONTH W L ERA G GS CG SHO QS IP H R ER HR HBP BB SO WP BK	WHIP	/HIP	AVG	TBF	BR	BI
MARCH 0 1 14.14 2 2 0 0 0 7.0 14 11 11 2 1 5 10 1 0	2.71	2.71	.424	39	3	(
APRIL 2 0 1.31 4 4 0 0 0 20.2 6 4 3 2 0 5 30 0 0	0.53	0.53	.091	72	1	•
MAY						
JUNE HILV						
JULY AUGUST						
SEPTEMBER						
TOTAL 2 1 4.55 6 6 0 0 0 27.2 20 15 14 4 1 10 40 1 0	1.08	1.08	.202	111	4	1
RELIEF PITCHERS						
MONTH W L ERA G GF HLD SV SVO IP H R ER HR HBP BB SO WP BK	WHIP	/LID				
		MIP	AVG	TBF	IR	IR
	0.8	0.8	.171	37	4	C
APRIL 1 1 7.04 4 4 2 0 2 15.1 18 14 12 0 2 13 16 4 0		0.8				(
APRIL 1 1 7.04 4 4 2 0 2 15.1 18 14 12 0 2 13 16 4 0 MAY	0.8	0.8	.171	37	4	C
APRIL 1 1 7.04 4 4 2 0 2 15.1 18 14 12 0 2 13 16 4 0 MAY JUNE	0.8	0.8	.171	37	4	C
APRIL 1 1 7.04 4 4 2 0 2 15.1 18 14 12 0 2 13 16 4 0 MAY	0.8	0.8	.171	37	4	C
APRIL 1 1 7.04 4 4 2 0 2 15.1 18 14 12 0 2 13 16 4 0 MAY IUNE IULY AUGUST	0.8	0.8	.171	37	4	C
APRIL 1 1 7.04 4 4 2 0 2 15.1 18 14 12 0 2 13 16 4 0 MAY IUNE IULY AUGUST SEPTEMBER	0.8 2.02	0.8 2.02	.171 .277	37	9	(
APRIL 1 7.04 4 4 2 0 2 15.1 18 14 12 0 2 13 16 4 0 MAY IUNE IULY AUGUST SEPTEMBER FOTAL 2 1 4.97 6 6 2 0 2 25.1 24 16 14 1 2 15 24 4 0	0.8 2.02	0.8 2.02	.171 .277	37 81	9	(
APRIL 1 1 7.04 4 4 2 0 2 15.1 18 14 12 0 2 13 16 4 0 MAY JUNE JULY AUGUST SEPTEMBER TOTAL 2 1 4.97 6 6 2 0 2 25.1 24 16 14 1 2 15 24 4 0	0.8 2.02	0.8 2.02	.171 .277	37 81	9	(
APRIL 1 1 7.04 4 4 2 0 2 15.1 18 14 12 0 2 13 16 4 0 MAY JUNE JULY AUGUST SEPTEMBER TOTAL 2 1 4.97 6 6 2 0 2 25.1 24 16 14 1 2 15 24 4 0 2025 STORM CHASERS BY HALF HITTING	0.8 2.02	0.8 2.02	.171 .277	37 81	13	4
APRIL 1 1 7.04 4 4 2 0 2 15.1 18 14 12 0 2 13 16 4 0 MAY JUNE JULY AUGUST SEPTEMBER TOTAL 2 1 4.97 6 6 2 0 2 25.1 24 16 14 1 2 15 24 4 0 2025 STORM CHASERS BY HALF HITTING MONTH AVG G AB R H TB 2B 3B HR RBI BB IBB SO SB CS OBP SLG OPS	0.8 2.02 1.54	0.8 2.02	.171 .277	37 81 118 HBP	4 9 13	4 4
APRIL 1 1 7.04 4 4 2 0 2 15.1 18 14 12 0 2 13 16 4 0 MAY JUNE JULY AUGUST SEPTEMBER TOTAL 2 1 4.97 6 6 2 0 2 25.1 24 16 14 1 2 15 24 4 0 2025 STORM CHASERS BY HALF HITTING MONTH AVG G AB R H TB 2B 3B HR RBI BB IBB SO SB CS OBP SLG OPS IST HALF .272 6 195 43 53 100 10 2 11 36 37 0 56 12 0 .391 .513 .904	0.8 2.02 1.54	0.8 2.02	.171 .277	37 81	13	
APRIL 1 1 7.04 4 4 2 0 2 15.1 18 14 12 0 2 13 16 4 0 MAY JUNE JULY AUGUST SEPTEMBER TOTAL 2 1 4.97 6 6 2 0 2 25.1 24 16 14 1 2 15 24 4 0 2025 STORM CHASERS BY HALF HITTING MONTH AVG G AB R H TB 2B 3B HR RBI BB IBB SO SB CS OBP SLG OPS 1ST HALF .272 6 195 43 53 100 10 2 11 36 37 0 56 12 0 .391 .513 .904 2ND HALF	0.8 2.02 1.54	0.8 2.02	.171 .277	37 81 118 HBP	4 9 13	/ LC
APRIL 1 1 7.04 4 4 2 0 2 15.1 18 14 12 0 2 13 16 4 0 MAY JUNE JULY AUGUST SEPTEMBER TOTAL 2 1 4.97 6 6 2 0 2 25.1 24 16 14 1 2 15 24 4 0 2025 STORM CHASERS BY HALF HITTING MONTH AVG G AB R H TB 2B 3B HR RBI BB IBB SO SB CS OBP SLG OPS 1ST HALF .272 6 195 43 53 100 10 2 11 36 37 0 56 12 0 .391 .513 .904 2ND HALF PITCHING	0.8 2.02	0.8 22.02	.171 .277 .240 .5F	37 81 118 HBP 3	4 9 13	
APRIL 1 1 7.04 4 4 2 0 2 15.1 18 14 12 0 2 13 16 4 0 MAY JUNE JULY AUGUST SEPTEMBER TOTAL 2 1 4.97 6 6 2 0 2 25.1 24 16 14 1 2 15 24 4 0 2025 STORM CHASERS BY HALF HITTING MONTH AVG G AB R H TB 2B 3B HR RBI BB IBB SO SB CS OBP SLG OPS IST HALF .272 6 195 43 53 100 10 2 11 36 37 0 56 12 0 .391 .513 .904 2ND HALF PITCHING MONTH W L ERA G GS CG SHO GF HLD SV SVO IP H R ER HR HB BB	0.8 2.02 1.54 5 SAC 4 SO	0.8 2.02 11.54 4	.171 .277 .240 .5F 3	37 81 118 HBP 3	4 9 13 GIDP 5	(
APRIL 1 1 7.04 4 4 2 0 2 15.1 18 14 12 0 2 13 16 4 0 MAY JUNE JULY ABUGUST SEPTEMBER TOTAL 2 1 4.97 6 6 2 0 2 25.1 24 16 14 1 2 15 24 4 0 COMMONTH AVG G AB R H TB 2B 3B HR RBI BB IBB SO SB CS OBP SLG OPS IST HALF .272 6 195 43 53 100 10 2 11 36 37 0 56 12 0 391 .513 .904 ZND HALF PITCHING MONTH W L ERA G GS CG SHO GF HLD SV SVO IP H R ER HR HB BB IST HALF 4 2 4.75 6 6 0 0 6 2 0 2 53.0 44 31 28 5 3 25	0.8 2.02	0.8 2.02 11.54 4	.171 .277 .240 .5F	37 81 118 HBP 3	4 9 13	4 LC 4
APRIL 1 1 7.04 4 4 2 0 2 15.1 18 14 12 0 2 13 16 4 0 MAY JUNE JULY AUGUST SEPTEMBER TOTAL 2 1 4.97 6 6 2 0 2 25.1 24 16 14 1 2 15 24 4 0 2025 STORM CHASERS BY HALF HITTING MONTH AVG G AB R H TB 2B 3B HR RBI BB IBB SO SB CS OBP SLG OPS 1ST HALF .272 6 195 43 53 100 10 2 11 36 37 0 56 12 0 391 .513 .904 2ND HALF PITCHING MONTH W L ERA G GS CG SHO GF HLD SV SVO IP H R ER HR HB BB 1ST HALF 4 2 4.75 6 6 0 0 6 2 0 2 53.0 44 31 28 5 3 25	0.8 2.02 1.54 5 SAC 4 SO	0.8 2.02 11.54 4	.171 .277 .240 .5F 3	37 81 118 HBP 3	4 9 13 GIDP 5	2 LC 4
APRIL 1 1 7.04 4 4 2 0 2 15.1 18 14 12 0 2 13 16 4 0 MAY JUNE JULY AUGUST SEPTEMBER TOTAL 2 1 4.97 6 6 2 0 2 25.1 24 16 14 1 2 15 24 4 0 2025 STORM CHASERS BY HALF HITTING MONTH AVG G AB R H TB 2B 3B HR RBI BB IBB SO SB CS 0BP SLG 0PS 1ST HALF .272 6 195 43 53 100 10 2 11 36 37 0 56 12 0 391 .513 .904 2ND HALF PITCHING MONTH W L ERA G GS CG SHO GF HLD SV SVO IP H R ER HR HB BB 1ST HALF 4 2 4.75 6 6 0 0 6 2 0 2 53.0 44 31 28 5 3 25 2ND HALF STARTING PITCHERS	0.8 2.02 1.54 5 SAC 4 4	0.8 2.02 11.54 4 SO 64	.171 .277 .240 .5F 3	37 81 118 HBP 3	4 9 13 GIDP 5 WHIP 1.30	LC 4
APRIL 1 1 7.04 4 4 2 0 2 15.1 18 14 12 0 2 13 16 4 0 MAY JUNE JULY AUGUST SEPTEMBER TOTAL 2 1 4.97 6 6 2 0 2 25.1 24 16 14 1 2 15 24 4 0 2025 STORM CHASERS BY HALF HITTING MONTH AVG G AB R H TB 2B 3B HR RBI BB IBB SO SB CS OBP SLG OPS IST HALF .272 6 195 43 53 100 10 2 11 36 37 0 56 12 0 391 .513 .904 PITCHING MONTH W L ERA G GS CG SHO GF HLD SV SVO IP H R ER HR HB BB IST HALF 4 2 4.75 6 6 0 0 6 2 0 2 53.0 44 31 28 5 3 25 STARTING PITCHERS MONTH W L ERA G GS CG SHO QS IP H R ER HR HBP BB SO WP BK	0.8 2.02 1.54 5 SAC 4 SO 64	0.8 2.02 11.54 4 50 64	.171 .277 .240 .5F 3 WP 5	37 81 118 HBP 3 BK 0	4 9 13 GIDP 5 WHIP 1.30	LC 4
APRIL 1 1 7.04 4 4 2 0 2 15.1 18 14 12 0 2 13 16 4 0 MAY JUNE JULY AUGUST SEPTEMBER TOTAL 2 1 4.97 6 6 2 0 2 25.1 24 16 14 1 2 15 24 4 0 2025 STORM CHASERS BY HALF HITTING MONTH AVG G AB R H TB 2B 3B HR RBI BB IBB SO SB CS 0BP SLG 0PS 1ST HALF .272 6 195 43 53 100 10 2 11 36 37 0 56 12 0 .391 .513 .904 PITCHING MONTH W L ERA G GS CG SHO GF HLD SV SVO IP H R ER HR HB BB 1ST HALF 4 2 4.75 6 6 0 0 0 6 2 0 2 53.0 44 31 28 5 3 25 NONTH W L ERA G GS CG SHO QS IP H R ER HR HBP BB SO WP BK 1ST HALF 2 1 4.55 6 6 0 0 0 0 27.2 20 15 14 4 1 10 40 1 0	0.8 2.02 1.54 5 SAC 4 4	0.8 2.02 11.54 4 50 64	.171 .277 .240 .5F 3	37 81 118 HBP 3	4 9 13 GIDP 5 WHIP 1.30	LC 4
APRIL 1 1 7.04 4 4 2 0 2 15.1 18 14 12 0 2 13 16 4 0 MAY RUNE RUNE RUGUST SEPTEMBER FOTAL 2 1 4.97 6 6 2 0 2 25.1 24 16 14 1 2 15 24 4 0 **TOTAL 2 1 4.97 6 1 2 1 2 1 2 1 2 1 2 1 2 1 2 1 2 1 2 1	0.8 2.02 1.54 5 SAC 4 SO 64	0.8 2.02 11.54 4 50 64	.171 .277 .240 .5F 3 WP 5	37 81 118 HBP 3 BK 0	4 9 13 GIDP 5 WHIP 1.30	LC 4
APRIL 1 1 7.04 4 4 2 0 2 15.1 18 14 12 0 2 13 16 4 0 MAY JUNE JULY AUGUST SEPTEMBER TOTAL 2 1 4.97 6 6 2 0 2 25.1 24 16 14 1 2 15 24 4 0	0.8 2.02 1.54 5 SAC 4 SO 64	0.8 2.02 1.54 5AC 4 5SO 64	.171 .277 .240 .240 SF 3 WP 5	37 81 118 HBP 3 BK 0	4 9 13 GIDP 5 WHIP 1.30	4 LCC 4
APRIL 1 1 7.04 4 4 2 0 2 15.1 18 14 12 0 2 13 16 4 0 MAY JUNE JULY AUGUST SEPTEMBER TOTAL 2 1 4.97 6 6 2 0 2 25.1 24 16 14 1 2 15 24 4 0 2025 STORM CHASERS BY HALF HITTING MONTH AVG G AB R H TB 2B 3B HR RBI BB IBB SO SB CS OBP SLG OPS 1ST HALF 2.72 6 195 43 53 100 10 2 11 36 37 0 56 12 0 .391 .513 .904 2ND HALF PITCHING MONTH W L ERA G GS CG SHO GF HLD SV SVO IP H R ER HR HB BB 1ST HALF 4 2 4.75 6 6 0 0 0 6 2 0 2 53.0 44 31 28 5 3 25 STARTING PITCHERS MONTH W L ERA G GS CG SHO QS IP H R ER HR HBP BB SO WP BK 1ST HALF 2 1 4.55 6 6 0 0 0 2.72 20 15 14 4 1 10 40 1 0 RELIEF PITCHERS	0.8 2.02 1.54 5 SAC 4 4 SO 64 WHIP 1.08	0.8 2.02 1.54 5AC 4 5SO 64	.171 .277 .240 .240 SF 3 WP 5	37 81 118 HBP 3 BK 0	4 9 13 GIDP 5 WHIP 1.30	44





2025 SEASON ROSTER



#	PITCHERS	ACTIVE DATES	CURRENT TEAM (IF NOT OMAHA)
25	Luinder Avila	3/28-	
62	Jonathan Bowlan	3/28-	
52	Noah Cameron	3/28-	
56	Chandler Champlain	3/28-	
45	Taylor Clarke	3/28-	
54	Austin Cox	3/28-	
46	Steven Cruz	3/28-	
40	Junior Fernandez	3/28-	
16	Tyson Guerrero	3/28-	
37	Thomas Hatch	3/28-	
57	Andrew Hoffmann	3/28-	
47	Cruz Noriega	3/28-	
43	Anthony Simonelli	3/28-	
22	Evan Sisk	3/28-	
58	Jacob Wallace	3/28-	
#	CATCHERS	ACTIVE DATES	CURRENT TEAM (IF NOT OMAHA)
60	Luke Maile	3/28-	
33	Brian O'Keefe	3/28-	
11	Luca Tresh	3/28-	
#	INFIELDERS	ACTIVE DATES	CURRENT TEAM (IF NOT OMAHA)
1	Harold Castro	3/28-	
24	Cam Devanney	3/28-	
14	Jordan Groshans	3/31-	
12	Nick Loftin	3/28-	
32	Nick Pratto	3/28-	
3	Tyler Tolbert	3/28-3/30	KANSAS CITY
#	OUTFIELDERS	ACTIVE DATES	CURRENT TEAM (IF NOT OMAHA)
28	Tyler Gentry	3/28-	
2	John Rave	3/28-	
17	Nelson Velázquez	3/28-	
8	Drew Waters	3/28-	
19	Joey Wiemer	3/28-	

Active Players in Bold

Rehab Appearances in Red

OMAHA FRANCHISE RETIRED NUMBERS

GEORGE BRETT – Omaha Royals Infielder (1973-1974)

DICK HOWSER – Kansas City Royals Manager (1981-1987)

FRANK WHITE – Omaha Royals Infielder (1973)

MIKE JIRSCHELE – Omaha Manager (1995-1997, 2003-2013, 2023-Present)

BRIAN POLDBERG – Omaha Manager (2014-2021)

JACK MCKEON – Inaugural Omaha Manager (1969-1973)

JACKIE ROBINSON – First Black player in MLB history

Number Retired Across Royals Organization

Number Retired Across Royals Organization

Number Retired Across Royals Organization

Number Retired Across Baseball



CHASERS NOTES



OUICK FACTS Location ..Papillion, Nebraska Founded. League Ownership. President.... . Diamond Baseball Holdings (Since 2024)Martie Cordaro **TEAM INFORMATION** 89-59 (.601 / 1st in IL) 2024 Overall Record 2024 1st Half Record .. 2024 2nd Half Record. ..49-24 (.671 / 1st in IL) .40-35 (.533 / 6th in IL) .3,916-3,887 (.502) 941-907 (.509) Overall Franchise Record. Storm Chasers Record (2011-Pres.). Home Record (Werner Park) International League Record (2021-Pres.). Franchise Playoff Record 301-270 (527 .57-56 (.504) **STADIUM INFORMATION** Facility. Werner Park (Since November 11, 2010) Capacity..... Dimensions . 9,023 (6,254 Fixed SeatsLF 310, CF 402, RF 315 **FIELD AND SUPPORT STAFF** Manager #23 Mike Jirschele (17™ Year in Omaha, 34™ with KC) 1,374-1,272 (.519) 1,156-1,156 (.500) All Time Managerial Record. Managerial Record with Omaha ..

PROSTER	R BR	EAK	DOWN
Age 23			1
Age 24			0
Age 25			
Age 26			
Age 27			
Age 28 Age 29			
Age 30			
Age 31			
Age 32			
Age 33			
Age 34			
Average Age Median Age			
Native of Canada			
Native of Dominicar	ı Republ	ic	2
Native of Puerto Ric	0		1
Native of United Sta	tes		22
Native of Venezuela			3
Acquired by Royals	via Fre	e Agency	10
(Major League)	0	(Undrafte	d)0
(Minor League)			
Acquired by Royals			
Acquired by Royals			
(High School)1	(Rounds	1-5)5	(2017-18 Drafts) 2
(2nd Year/College)0	(Rounds	6-10) 1	(2019 Draft)1
(3rd Year/College)8	(Rounds	11-20)3	(2020 Draft)2
(4th+ Year/College)0	(Rounds	21-40)0	(2021 Draft)4

PRO-MON-SE	E-AI-SHUNS
PLAY	'ERS
14 JORDAN GROSHANS	GROW-shens
17 NELSON VELÁZQUEZ	veh-LAZZ-kezz
19 JOEY WIEMER	WEE-mer
24 CAM DEVANNEY	duh-VAY-nee
25 LUINDER AVILA	loo-IN-durr AH-vee-lah
32 NICK PRATTO	praw-toh
43 ANTHONY SIMONELLI	SY-MON-ell-ee
47 CRUZ NORIEGA	nor-ee-AY-ga
56 CHANDLER CHAMPLAIN	sham-plain
60 LUKE MAILE	MAY-lee
62 JONATHAN BOWLAN	boh-lin
COAC	CHES
23 MIKE JIRSCHELE	jursh-LEE
51 DARIN EVERSON	EE-ver-son
DAVID LUNDQUIST	LUND-kwist
BIJAN RADEMACHER	bee-ZHON RAH-de-moch-err

O PRO-NUN-SEE-AV-SHUNS

2025 UNIFORM RECORDS

0

Throwback







Road: 0-0

Ø







Road: 0-0

Ø



Road: 0-0



Oat Milkers

Home: 0-0

Road: 0-0

SPECIALTY/THEME UNIFORMS



Road: 0-0





Road: 0-0

Home: 0-0 Road: 0-0

RECENT **'RANSACTIONS**

Kansas City Royals announce 2025 Breaking Roster 3/27

3/31 INF <u>Tyler Tolbert</u> selected by KANSAS CITY

+ INF Jordan Groshans transferred from NW Arkansas (AA) 4/1

29 DIFFERENT PLAYERS HAVE APPEARED IN A GAME FOR OMAHA IN 2025: 15 HITTERS, 14 PITCHERS

2025 BREAKING ROSTER

Pitchers (15): RHP Luinder Avila, RHP Jonathan Bowlan, LHP Noah Cameron, RHP Chandler Champlain, RHP Taylor Clarke, LHP Austin Cox, RHP Steven Cruz, RHP Junior Fernandez, LHP Tyson Guerrero, RHP Thomas Hatch, RHP Andrew Hoffmann, RHP Cruz Noriega, RHP Anthony Simonelli, LHP Evan Sisk, RHP Jacob Wallace

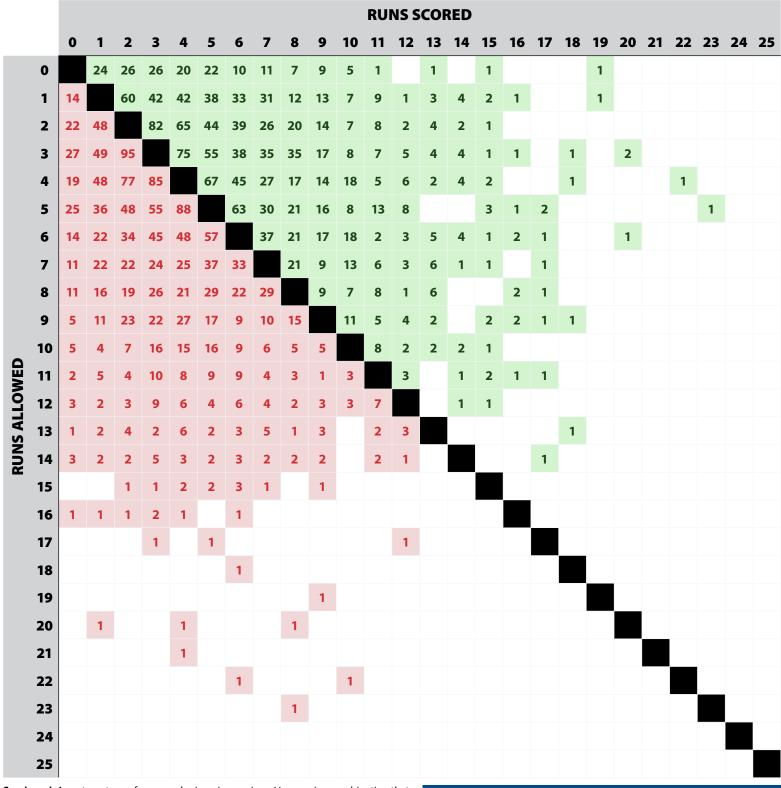
Catchers (3): Luke Maile, Brian O'Keefe, Luca Tresh

Infielders (5): Harold Castro, Cam Devanney, Nick Loftin, Nick Pratto, Tyler Tolbert Outfielders (5): Tyler Gentry, John Rave, Nelson Velázquez, Drew Waters, Joey Wiemer









Scorigami: A portmanteau of score and origami, a scorigami is a scoring combination that has never happened before in a team, sport or league's history. The term was originated by SB Nation writer Jon Bois for NFL scores.

Above is a matrix of every final score that has happened in a Triple-A Omaha game <u>since 2000</u>. Green squares represent Omaha wins, while red squares represent Omaha losses. The number inside the square refers to the number of times that result has occurred. Empty squares represent a scoring combination or result that has not happened.

Since 2000, there are **58** results in Triple-A Omaha games that have only happened once. **34** of those results (wins or losses) are a true scorigami, a scoring combination that has only happened once. Recent scorigami occurrences are listed to the right, with true scorigamis in bold.

	RECENT SCORIGAMI OCCURRENCES
SCORE	GAME
W, 16-3	August 10, 2024 vs. Iowa Cubs
W, 18-4	July 13, 2024 vs. Toledo Mud Hens
W, 18-9	April 11, 2024 vs. Gwinnett Stripers
L, 20-1	August 9, 2023 vs. Iowa Cubs
W, 15-7	June 8, 2023 @ Indianapolis Indians
W, 12-1	April 1, 2023 @ Indianapolis Indians
L, 19-9	September 11, 2022 vs. Indianapolis
L, 18-6	September 1, 2022 @ St. Paul Saints