
A

V

(O)



BOWIE BAYSOX (16-27) VS. HARRISBURG SENATORS (22-22)

RHP PETER VAN LOON (0-2, 5.79 ERA) VS. RHP MICHAEL CUEVAS (2-0, 4.79 ERA)

MAY 30, 2023 • 6:35 P.M. • PRINCE GEORGE'S STADIUM • BOWIE, MD GAME #44 • HOME GAME #24 • WNAV 1430AM • BAYSOX.COM/LISTEN • BALLY LIVE • MILB.TV

STANDINGS

| Sout | THWEST | | | | | Splits | |
|------|--------|-------|------|-----|------|-----------|-------|
| Rk | Tm | W-L | GB | Stk | % | | W-L |
| 1 | ERI | 24-21 | - | L1 | .533 | Home | 8-15 |
| 2 | ALT | 22-21 | 1.0 | W1 | .512 | Road | 8-12 |
| 3 | HBG | 22-22 | 1.5 | L3 | .500 | Vs. LH SP | 3-7 |
| 4 | AKR | 21-23 | 2.5 | W1 | .477 | Vs. RH SP | 13-20 |
| 5 | RIC | 21-23 | 2.5 | L4 | .477 | L10 | 6-4 |
| 6 | BOW | 16-27 | 7.0 | L1 | .372 | Extras | 0-3 |
| Nor | THEAST | | | | | One Run | 5-8 |
| Rk | Ture | W-L | GB | Stk | % | vs. W Rec | 7-16 |
| | Tm | | GD | | | Day | 5-6 |
| 1 | | 30-15 | | L2 | .667 | Night | 11-21 |
| 2 | | 25-19 | 4.5 | W1 | .568 | 5 | |
| 3 | BNG | 22-22 | 7.5 | W4 | .500 | | |
| 4 | NH | 22-22 | 7.5 | W2 | .500 | | |
| 5 | HFD | 21-23 | 8.5 | L1 | .477 | | |
| 6 | REA | 18-26 | 11.5 | W3 | .409 | | |
| | | | | | | | |

QUICK COMP. LEAGUE BATTING LEADERS Stats AKR BOW Stat Rk Player 43 AVG Prieto .360 44 AVG .238 .234 OPS 3 Kjerstad .971 OPS .707 .698 HR 3 Kierstad 10 R Prieto 178 188 H 1 59 HR 39 Kjerstad 48 31 2B 73 60 2B 1 Mayo 14 3B 9 368 152 SO 400 **LEAGUE PITCHING LEADERS** BB 220 SB 27 55 Stat Rk Player # LOB 290 338 ERA Armbruester 1.40 ERA 4 McDermott 2.70 ERA 3.99 4.47 WHIP 1.34 1.42 WHIP 4 Armbruester 1.09 IP 372.1 372.1 W 3 Povich 4 ĸ 403 353 3 Povich Δ BB 183 189 IP 3 Armbruester 45.0 K/BB K 1 Povich K 5 McDermott 2.20 1.87 61 HR 49 40 49 5 sv 11 16 BB McDermott 26 HR 2 Roth Opp 15 23 9

HEAD-TO-HEAD RESULTS

Opp

@ HBG

@ HBG

@ HBG

@ HBG

а́ нвс

@ HBG

@ HBG

@ HBG

@ HBG

@ HBG

@ HBG @ HBG

Time

6:30PM

11.00AM

7:00PM

6:00PM

1.00PM

6:35PM

6:35PM

6:35PM

7:05PM

6:35PM

1.05PM

6:35PM

6:35PM

6:35PM

7:05PM

6:35PM

1:05PM

6:30PM

6:30PM

6:30PM

7:00PM

1.00PM

1:00PM

5/10 6:05PM

Date

5/9

5/11

5/12

5/13

5/14

5/30

5/31

6/1

6/2

6/3

6/4

7/18

7/19

7/20

7/21

7/22

7/23

9/12

9/13

9/14

9/15

9/16

9/17

UPCOMING SCHEDULE AND PROBABLE STARTERS

| 5/31 | v HBG | 6:35 PM | RHP Chayce McDermott (3-3, 2.70 ERA) vs. LHP Alemao Hernandez (0-1, 3.86 ERA) |
|------|-------|---------|--|
| 6/1 | v HBG | 6:35 PM | RHP Houston Roth (0-2, 6.07 ERA) vs. RHP Jackson Rutledge (4-1, 3.18 ERA) |
| 6/2 | v HBG | 7:05 PM | RHP Justin Armbruester (3-1, 1.40 ERA) vs. LHP Mitchell Parker (3-3, 6.57 ERA) |

LAST GAME

H2H Rec

0-1

0-2

1-2 1-3

1-5

Final

L/5-1

L/3-2

W / 11-2

L/3-2

L/3-2

L/8-0

The Baysox dropped the finale of their six-game set with the Akron RubberDucks, 5-4 on Sunday evening. A four-run top of the fourth powered Bowie to the lead, highlighted by a Donta' Williams three-run home run, in addition to a Noelberth Romero RBI single. Akron would get a run back in the bottom half against Baysox starter Cade Povich, when Bryan Lavastida doubled home Juan Brito to make it a 4-1 contest. Povich, who had struck out six across his first four frames, eventually ran into trouble in the fifth, when the first four Akron batters reached in the frame, including a two-run single from Michael Amditis to cut the Baysox lead to 4-3. Povich was lifted with one out in the frame for right-hander Tyler Burch, who allowed both inherited runners to score on RBI knocks from Lavastida and Angel Martinez to give the RubberDucks a 5-4 lead they would not relinquish, as Bowie managed just two base runners after the fourth inning in the defeat.

TODAY'S OPPONENT

The Senators enter play this week with a record of 22-22 - good for third place in the Southwest division and a game-and-a-half out of first. The Double-A affiliate of the Washington Nationals, Harrisburg split a six-game series in Reading last week, losing each of the last three contests. The Senators won five of six in Harrisburg against the Baysox back in the second week of May. Harrisburg has the fewest home runs (31) and road home runs (14) hit in the Eastern League, and the second fewest in Double-A, while the Bowie staff has allowed the second-most home runs at home (35) in the league. The Senators' roster is highlighted by the Nationals' top two prospects, according to MLB Pipeline - James Wood (No. 1 WSH/No. 7 overall) and Robert Hassell III (No. 2 WSH/No. 44 overall) patrolling the outfield. RHPs Jackson Rutledge (No. 11 WSH) and Gerrardo Carrillo (No. 27 WSH) alongside LHP Mitchell Parker (No. 23 WSH) feature on the Harrisburg pitching staff.

TODAY'S OPPOSING STARTER

Right-hander Michael Cuevas is scheduled to get the start on the mound for Harrisburg tonight. Cuevas last started this past Wednesday against Reading, where he took the win after going six innings, allowing just two runs on three hits and a walk, while striking out a Double-A career-high eight batters. Cuevas faced the Baysox earlier this month in Harrisburg, where he also went six frames of two-run baseball, despite allowing a season-high eight hits in the process. Still just 21 years old, Cuevas was a 23rd round pick of the Nationals back in 2019 out of Brennan High School in San Antonio, Texas. He has progressed steadily through the Washington farm through his first four professional seasons, ranking towards the top of the system with 114.1 innings (5th) and 24 starts (1st) while maintaining a 4.64 ERA (3rd) with High-A Wilmington last season. Tonight will be the 14th appearance for Cuevas against an Orioles' affiliate.

CITY ISLAND SETBACK

Bowie's bats enjoyed plenty of success last-time out against Harrisburg, but struggled when it came to crucial execution. The Baysox outhit the Senators in five of the six games played in Harrisburg earlier this month, by a 47-39 total. Despite this, Bowie scored two runs or fewer in five of the six games, hitting just .140 (7-for-50) with runners in scoring position. On the season, the Baysox are hitting .225 with runners in scoring position - the third-lowest mark in the Eastern League. Bowie is 13-11 in games where it has outhit its opponent this season.

SLIPPING UP

The 46 errors committed by the Baysox this season are the most at the Double-A level. This comes after a season where Bowie had a lauded infield defense, and committed only 100 errors, an average number in the Eastern League. At this point in the season, Bowie is on pace for 148 total errors

TERRY TATERS

TT Bowens has helped rejuvenate the Baysox lineup the past two weeks. Since making his Double-A debut on 5/16, Bowens leads Bowie with a .325 average and three home runs. Bowens' four doubles and seven extra-base hits in that span are tied with Coby Mayo for the team lead as well. The Baysox lineup is averaging 4.75 runs per game in the past two series, after averaging 3.90 runs per game prior

STARTING STRONG

Starting pitching has been exceptional for the Baysox throughout the 2023 season thus far. Bowie's ERA from starting pitchers this season is 3.23 the best in the Eastern League and the second-best in all of Double-A. Three of the eight lowest ERAs as starters in Double-A (min. 25 IP) come from Baysox pitchers (Justin Armbruester, 2nd - 1.40; Garrett Stallings, 3rd - 1.44; Chayce McDermott, 8th - 2.73). However, Bowie's 4.98 ERA from relievers is the second-worst mark in the Eastern League.

AY'S STARTING PITCHER

| GAME LUGS | | | | | | | | | | | | *RELIEF A | PPEARANCE |
|-------------|-----|-----|---|---|----|----|---|----|----|---------|----|-----------|-----------|
| Game | Dec | IP | Н | R | ER | BB | Κ | HR | WP | Pit/Stk | BF | ERA | Res |
| 4/8 @ HFD* | | 2.0 | 2 | 1 | 1 | 0 | 1 | 0 | 0 | 26/21 | 7 | 4.50 | L |
| 4/29 v RIC | | 2.0 | 1 | 0 | 0 | 0 | 3 | 0 | 0 | 34/22 | 7 | 2.25 | L |
| 5/6 v ERI | | 2.0 | 2 | 1 | 1 | 2 | 3 | 1 | 0 | 40/24 | 9 | 3.00 | L |
| 5/12 @ HBG* | L | 1.1 | 3 | 3 | 3 | 3 | 2 | 1 | 0 | 51/25 | 11 | 6.14 | L |
| 5/18 v ALT | L | 2.2 | 6 | 4 | 4 | 2 | 5 | 0 | 0 | 60/35 | 15 | 8.10 | L |
| 5/24 @ AKR* | Sv | 4.0 | 1 | 0 | 0 | 2 | 6 | 0 | 0 | 66/44 | 15 | 5.79 | W |

CAREER STATISTICS

GAME LOCS

| Yr | Tm | G/S | W-L | Sv/O | ERA | IP | Н | R | ER | К | BB | HR | WHIP |
|------|--------|-------|------|------|------|-------|-----|----|----|-----|----|----|------|
| 2021 | DEL | 6/2 | 0-1 | 0/1 | 3.46 | 13.0 | 11 | 5 | 5 | 16 | 0 | 1 | 0.85 |
| 2022 | ABD | 24/14 | 11-4 | 0/0 | 3.25 | 88.2 | 80 | 37 | 32 | 97 | 32 | 7 | 1.26 |
| 2023 | BOW | 6/3 | 0-2 | 1/2 | 5.79 | 14.0 | 15 | 9 | 9 | 20 | 9 | 2 | 1.71 |
| | CAREER | 36/19 | 11-7 | 1/3 | 3.58 | 115.2 | 106 | 51 | 46 | 133 | 41 | 10 | 1.27 |

CAREER VS. THIS ORGANIZATION

| Date | Gm | W-L | IP | Н | R | ER | K | BB | HR | 1 |
|-----------|--------------|-----|-----|---|---|----|---|----|----|---|
| 8/17/2021 | DEL vs. FBG* | | 1.0 | 1 | 0 | 0 | 2 | 0 | 0 | |
| 8/21/2021 | DEL vs. FBG* | | 1.0 | 1 | 0 | 0 | 2 | 0 | 0 | 1 |
| 9/9/2021 | DEL vs. FBG | | 4.0 | 1 | 0 | 0 | 4 | 0 | 0 | |
| 4/13/2022 | ABD vs. WIL | | 3.0 | 4 | 3 | 2 | 5 | 0 | 1 | |
| 5/26/2022 | ABD vs. WIL* | W | 4.0 | 5 | 2 | 2 | 4 | 1 | 0 | |
| 6/24/2022 | ABD vs. WIL | | 4.0 | 3 | 0 | 0 | 4 | 2 | 0 | |
| 8/7/2022 | ABD vs. WIL | L | 3.0 | 3 | 3 | 2 | 2 | 2 | 0 | |
| 8/26/2022 | ABD @ WIL | W | 5.0 | 2 | 1 | 0 | 4 | 3 | 0 | 1 |
| 5/12/2023 | BOW @ HBG* | L | 1.1 | 3 | 3 | 3 | 2 | 3 | 1 | |

CAREER VS. THIS TEAM

| AB | 2B | 3B | HR | RBI | ĸ | BB | GIDP | |
|----|---------------------------------------|---|--|---|---|---|--|---|
| 2 | 0 | 0 | 0 | 0 | 1 | 0 | 0 | • |
| 0 | 0 | 0 | 0 | 0 | 0 | 1 | 0 | |
| 2 | 1 | 0 | 0 | 1 | 0 | 0 | 0 | |
| 1 | 0 | 0 | 0 | 0 | 0 | 0 | 0 | |
| 0 | 0 | 0 | 0 | 0 | 0 | 0 | 0 | • |
| 1 | 0 | 0 | 1 | 2 | 0 | 0 | 0 | |
| 0 | 0 | 0 | 0 | 0 | 0 | 1 | 0 | |
| | AB 2 0 2 1 0 1 0 | AB 2B 2 0 0 0 2 1 1 0 0 0 1 0 0 0 | AB 2B 3B 2 0 0 0 0 0 2 1 0 1 0 0 0 0 0 1 0 0 1 0 0 0 0 0 | AB 2B 3B HR 2 0 0 0 0 0 0 0 2 1 0 0 1 0 0 0 0 0 0 0 1 0 0 0 1 0 0 1 0 0 0 1 | AB 2B 3B HR RBI 2 0 0 0 0 0 0 0 0 0 2 1 0 0 1 1 0 0 0 0 0 0 0 0 0 1 0 0 0 0 0 0 0 1 2 0 0 0 1 2 | AB 2B 3B HR RBI K 2 0 0 0 1 0 0 0 0 0 2 1 0 0 1 0 1 0 0 0 0 0 0 0 0 0 0 0 0 0 0 0 0 0 0 0 0 0 0 0 0 0 0 0 0 0 0 | AB 2B 3B HR RBI K BB 2 0 0 0 0 1 0 0 0 0 0 0 1 0 1 0 0 1 0 0 0 0 1 0 0 0 0 0 0 0 0 0 0 0 0 0 0 0 1 0 0 1 2 0 0 0 0 0 0 1 2 0 0 0 0 0 0 0 0 0 0 1 1 | $ \begin{array}{cccccccccccccccccccccccccccccccccccc$ |

SPLIT STATISTICS

| | | | | | | | | | | | | | | | • |
|-------------|------|-----|------|------|----|----|----|------|------------------|------|------|----|----|----|------|
| Split | GP/S | Rec | ERA | IP | Κ | BB | HR | WHIP | Split | BAA | WHIP | Κ | BB | HR | |
| Home Games | 3/3 | 0-1 | 6.75 | 6.2 | 11 | 4 | 1 | 1.95 | Scoring Position | .375 | 1.75 | 4 | 1 | 1 | |
| Away Games | 3/0 | 0-1 | 4.91 | 7.1 | 9 | 5 | 1 | 1.50 | Bases Loaded | .500 | 3.00 | 2 | 0 | 0 | • |
| Day Games | 1/0 | 0-0 | 4.50 | 2.0 | 1 | 0 | 0 | 1.00 | Leading Off | .364 | 3.43 | 5 | 4 | 1 | |
| Night Games | 5/3 | 0-2 | 6.00 | 12.0 | 19 | 9 | 2 | 1.83 | vs Right | .333 | 2.10 | 9 | 5 | 1 | Not |
| April | 2/1 | 0-0 | 2.25 | 4.0 | 4 | 0 | 0 | 0.75 | vs Left | .231 | 1.43 | 11 | 4 | 1 | Νοτι |
| May | 4/2 | 0-2 | 7.20 | 10.0 | 16 | 9 | 2 | 2.10 | | | | | | | 4/8 |
| Starter | 3/3 | 0-1 | 6.75 | 6.2 | 11 | 4 | 1 | 1.95 | | | | | | | 4/0 |
| Reliever | 3/0 | 0-1 | 4 91 | 71 | a | 5 | 1 | 1 50 | | | | | | | |

STATISTICS BY INNING

| Split | 1 | 2 | 3 | 4 | 5 | 6 | 7 | 8 | 9 | - 5/6 |
|------------|-------|-------|-------|-------|-------|-------|-------|-------|-------|-------|
| R / ER | 0 / 0 | 1 / 1 | 4 / 4 | 1 / 1 | 0 / 0 | 2 / 2 | 1 / 1 | 0 / 0 | 0 / 0 | |
| ERA | 0.00 | 3.00 | 54.00 | 9.00 | 0.00 | 9.00 | 6.75 | 0.00 | 0.00 | |
| WHIP HR | 1.67 | 0.33 | 10.50 | 2.00 | 0.00 | 2.00 | 2.25 | 2.00 | 0.00 | 5/1 |

Advanced Statistics (per fangraphs)

| BABIP | GB/FB | HR/FB | LD% | Pull% | Cent% | Oppo% | SwStr% | Pitches/IP | 5/24 |
|-------|-------|-------|-------|-------|-------|-------|--------|------------|------|
| .316 | 0.97 | 0.07 | 16.0% | 44.0% | 21.4% | 34.6% | 14.0% | 16.6 | |

| | Season | н Ніднз | | CAREER | Ніднз | |
|---------|--------|------------|---------|--------|---------------|---------|
| Stat | Stat | Game | Dec/Res | Stat | Game | Dec/Res |
| IP | 4.0 | 5/24 @ AKR | ND/W | 6.0 | 6/30/22 v WS | W/W |
| Н | 6 | 5/18 v ALT | L/L | 6 | 5/18/23 v ALT | L/L |
| R | 4 | 5/18 v ALT | L/L | 5 | 7/13/22 v JS | L/L |
| ER | 4 | 5/18 v ALT | L/L | 4 | 5/18/23 v ALT | L/L |
| HR | 1 | 5/12 @ HBG | L/L | 2 | 7/24/22 @ GVL | W/W |
| K | 6 | 5/24 @ AKR | ND / W | 8 | 5/19/22 v ROM | W/W |
| BB | 3 | 5/12 @ HBG | L/L | 4 | 9/1/22 v HIC | W/W |
| Pitches | 66 | 5/24 @ AKR | ND / W | 87 | 9/1/22 v HIC | W/W |
| Strikes | 44 | 5/24 @ AKR | ND / W | 55 | 6/30/22 v WS | W / W |

ACTIVE ROTATION

| Pitcher | W | L | ERA | WHIP | G | GS | IP | ER | R | Κ | BB | HR | BAA | GIDP | HBP | WP | PO |
|--------------------|---|---|------|------|---|----|------|----|----|----|----|----|------|------|-----|----|----|
| Justin Armbruester | 3 | 1 | 1.40 | 1.09 | 9 | 9 | 45.0 | 7 | 11 | 35 | 15 | 4 | .209 | 5 | 2 | 1 | 1 |
| Chayce McDermott | 3 | 3 | 2.70 | 1.18 | 9 | 7 | 40.0 | 12 | 13 | 49 | 26 | 5 | .153 | 4 | 0 | 2 | 1 |
| Cade Povich | 4 | 4 | 4.50 | 1.25 | 9 | 9 | 40.0 | 20 | 21 | 61 | 17 | 2 | .223 | 2 | 1 | 1 | 2 |
| Houston Roth | 0 | 2 | 6.07 | 1.42 | 8 | 3 | 29.2 | 20 | 20 | 31 | 16 | 9 | .241 | 2 | 2 | 1 | 0 |
| Peter Van Loon | 0 | 2 | 5.79 | 1.71 | 6 | 3 | 14.0 | 9 | 9 | 20 | 9 | 2 | .283 | 1 | 0 | 0 | 0 |

QUALIFIED PITCHING LEADERS

| Player | W | Player | L | Player | SV | Player | ERA | Player | IP | Starters | | Relievers |
|--------------------|------|--------------------|----|--------------------|----|--------------------|------|--------------------|------|-----------|-------|--------------|
| Cade Povich | 4 | Cade Povich | 4 | Wandisson Charles | 3 | Justin Armbruester | 1.40 | Justin Armbruester | 45.0 | 12-15 | W-L | 4-12 |
| Justin Armbruester | 3 | Chavce McDermott | 3 | Connor Gillispie | 2 | Chavce McDermott | 2.70 | Chavce McDermott | 40.0 | 3.23 | ERA | 4.98 |
| Chayce McDermott | 3 | Houston Roth | 2 | Nolan Hoffman | 2 | Cade Povich | 4.50 | Cade Povich | 40.0 | 189.2 | I IP | 182.2 |
| Connor Gillispie | 2 | Garrett Stallings | 2 | Jensen Elliott | 1 | | | Garrett Stallings | 33.2 | 207 78 | K | 196 |
| Wandisson Charles | 1 | Carlos Tavera | 2 | Chavce McDermott | 1 | | | Connor Gillispie | 32.2 | 22 | BB | 105 |
| Player | WHIP | Plaver | K | Plaver | BB | Plaver | HR | Plaver | Н | .201 | BAA | .251 |
| Justin Armbruester | 1.09 | Cade Povich | 61 | Chavce McDermott | 26 | Houston Roth | 9 | Garrett Stallings | 35 | 1.13 | WHIP | 1.55 |
| Chavce McDermott | 1.18 | Chavce McDermott | 49 | Carlos Tavera | 18 | Garrett Stallings | 6 | Justin Armbruester | 34 | .620 | Strk% | 610 |
| Cade Povich | 1.25 | Justin Armbruester | 35 | Cade Povich | 17 | Chavce McDermott | 5 | Cade Povich | 33 | 0.82 | GO/AO | .610 1.08 |
| | | Garrett Stallings | 33 | Houston Roth | 16 | Justin Armbruester | 4 | Connor Gillispie | 29 | 2.65 | K/BB | 1.87 |
| | | Houston Roth | 31 | Justin Armbruester | 15 | Tyler Burch | 3 | Houston Roth | 26 | 6.50 | H/9 | 8.82 |

STATISTICS WITH BOWIE ONLY

PETER VAN LOON

R/R | 6'5" | 210 LBS | 2/18/1999 DRAFT - 16TH ROUND 2021 (UC IRVINE)

| 93 | Qиіск Нітs |
|--------|---|
| | Was a part of a combined no-hitter with Daniel Lloyd and Xavier 1 Moore on June 18, 2022, where he started and contributed five scoreless frames. |
| | 2 Most wins and tenth most innings across Orioles' system in 2022. |
| Baysox | 3 Struck by a line drive on his forearm in his Double-A debut on 4/8 in Hartford and missed three weeks. |
| 54 7 | |

| | EAM (93-97) RELESS STRE | SPLITTER (84-87) AK^ | | 80) CUTTER CORELESS STR | |
|-----|----------------------------|-------------------------|-----|------------------------------|-------------|
| 4.0 | 5/24- | 1H, 2BB, 6K | 4.0 | 4/8-5/6 | 2H, 2BB, 4K |

CAREER NOTES

- Pitched to a 0.96 ERA in the month of June, allowing just three runs across 28 innings, while striking out 32 compared to just 10 walks. Also held opponents to .188 average in the month of June.
- Went four or more scoreless innings seven times on the season.

Started two postseason contests for the IronBirds, allowing a single run over nine innings, including going four scoreless frames in the South Atlantic League Championship Series.

Pitched two seasons at UC Irvine, where he posted a 4.03 career ERA in 19 appearances (18 starts) across 96 innings.

Transferred to UC Irvine in 2020 after spending two seasons at Ohlone College, pitching 26 games (22 starts) with an ERA of 2.19, striking out 133 batters and walking just 33 in 119 innings.

Pitched sparingly at California High School in San Ramon and entered college with a mid-80s fastball before truly developing his game at Ohlone. Oldest of six siblings.

TES BY START

4/29

5/18

Double-A debut. Pitched in tandem to Cade Povich's start. Third pitch thrown went for a double, and an error that should have ended the inning allowed the runner to score. Across a 1-2-3 inning in the next frame, was struck by a line drive on the forearm before assisting on the out at first. Left the game.

Second game of a doubleheader, only baserunner allowed was a double with two outs in the first. 22 pithes in the first, just 12 in the second.

Walked two batters in the first, but a caught stealing kept inning scoreless. Allowed a solo home run to lead off the second.

Relieved Garrett Stallings with Bowie up 2-0. Allowed double to first batter, and two-run home run to fourth. Walked first two batters in next inning and allowed go-ahead single. Thanks to a double play, faced the minimum in the first two innings, and struck out the side in the second. Allowed the first four batters to reach in the third inning, allowing five

total hits and two walks in the frame before being pulled. Pitched in relief of Garrett Stallings. Walked the first batter he saw, then retired next six

to open a scoreless outing.

Reliever Miscellaneous[^]

| | | _ | | | | | |
|-------------------|------------------------------------|----|-----|------|----|-----|-----|
| Pitcher | 1st Batter Faced/Retired (HR/K/BB) | Sv | SVO | Sv% | IR | IRS | % |
| Tyler Burch | 10/6 (1 / 1 / 2) | 0 | 0 | | 4 | 2 | 50% |
| Wandisson Charles | 8/7 (0/5/1) | 3 | 3 | 100% | 6 | 0 | 0% |
| Jensen Elliott | 8/6 (0/2/2) | 1 | 1 | 100% | 5 | 0 | 0% |
| Connor Gillispie | 9/7 (0/2/1) | 2 | 2 | 100% | 3 | 2 | 67% |
| Nolan Hoffman | 10/5 (0 / 3 / 0) | 2 | 2 | 100% | 6 | 3 | 50% |
| Conner Loeprich | 9/6 (0/3/3) | 0 | 2 | 0% | 4 | 3 | 75% |
| Easton Lucas | 9/6 (1/2/1) | 0 | 0 | | 5 | 0 | 0% |
| Xavier Moore | 8/4 (0 / 3 / 2) | 0 | 0 | | 5 | 4 | 80% |
| Garrett Stallings | 8/7 (0 / 2 / 0) | 0 | 0 | | 0 | 0 | |
| Kade Strowd | 10/6 (2 / 1 / 1) | 0 | 0 | | 7 | 3 | 43% |
| Carlos Tavera | 8/6 (0/4/2) | 0 | 0 | | 0 | 0 | |

| 04 | | Dellering |
|----------|-------|-----------|
| Starters | - | Relievers |
| 12-15 | W-L | 4-12 |
| 3.23 | ERA | 4.98 |
| 189.2 | IP | 182.2 |
| 207 | K | 196 |
| 78 | BB | 105 |
| 22 | HR | 27 |
| .201 | BAA | .251 |
| 1.13 | WHIP | 1.55 |
| .620 | Strk% | .610 |
| 0.82 | GO/AO | 1.08 |
| 2.65 | K/BB | 1.87 |
| 6.50 | H/9 | 8.82 |

PITCHING INFORMATION

TYLER BURCH

| | La | st Five G | ames | (^GS / * | GF) | | | | | Splits (\ | Nith BOV | V) |
|------------|-------|-----------|-------|----------|--------|-------|-------|------|-------|-----------|----------|---------|
| Date | Dec | IP(Pit) | R/ER | ` H/HI | R ́ K | (/BB | IR/ | S | Split | ' BAÀ | HR | ΄ Κ/BB |
| 4-29 v RIC | ND* | 1.0(23) | 0/0 | 0/0 | | 3/1 | 0/0 |) | Home | .250 | 3 | 1.1 |
| 5-5 v ERI | ND* | 2.0(38) | 0/0 | 2/0 | | 1/2 | 0/0 |) | Away | | 0 | 3 |
| 5-10 @ HBG | ND | 1.1(25) | 0/0 | 0/0 | | 1/1 | 0/0 |) | VLHP | .294 | 3 | 1 |
| 5-16 v ALT | ND | 1.2(30) | 0/0 | 2/0 | | 0/1 | 0/0 |) | VRHF | .136 | 0 | 1.7 |
| 5-21 v ALT | Н | 0.1(11) | 0/0 | 0/0 | | 1/1 | 2/0 | | RISP | .000 | 0 | 3.5 |
| | | | | | Career | | | | | | | |
| Yr | W-L | Sv/O/H | ERA | GP/S | 5/F | IP | K/B | В | R/ER | H/HR | WHIP | HBP/WP |
| 2019 | 4-1 | 1/1/1 | 1.51 | 12/4 | | 35.2 | 34/ | 6 | 8/6 | 29/2 | 0.98 | 1/1 |
| 2021 | 5-3 | 7/9/7 | 4.12 | 35/0/ | | 3.2 | 64/1 | 14 | 26/20 | 37/8 | 1.17 | 2/6 |
| 2022 | 0-5 | 2/4/1 | 5.40 | 33/0/ | 12 4 | 5.0 | 45/1 | 17 | 33/27 | 45/10 | 1.38 | 3/4 |
| 2023 | 0-1 | 0/0/2 | 3.48 | 9/0/ | 3 1 | 0.1 | 10/ | 7 | 4/4 | 8/3 | 1.45 | 1/0 |
| Career | 9-10 | 10/14/11 | 3.81 | 89/4/ | 40 1 | 34.2 | 153/ | 44 | 71/57 | 119/23 | 3 1.21 | 7/11 |
| | | | | | Hig | hs | | | | | | |
| | IP | н | | R | ER | | HR | | < | BB | Pit | Stk |
| Season | 2.0(1 | x) 2(3 | | 2(2x) | 2(2x) | | (1x) | 3(| 1x) | 2(1x) | 38(1x) | 24(1x) |
| Season | 5-5 | 5 5-1 | 6 | 4-25 | 4-25 | 4 | -25 | | 29 | 5-5 | 5-5 | 5-5 |
| Career | 5.0(1 | lx) 5(1) | <) · | 4(2x) | 4(1x) | 2 | (2x) | 6(2 | 2x) | 2(7x) | 65(1x) | 43(1x) |
| Career | 8-24- | 19 5-26 | ·22 6 | 5-2-22 | 6-2-22 | 2 4-2 | 25-23 | 8-29 | 9-19 | 5-5-23 | 7-31-19 | 7-31-19 |
| | | Scorele | | | | | | | | Adv. | | |
| Active | 7.1 | | 4/20- | | | 6BB, | | | | GB/FB | LD% | HR/FB |
| Longest | 7.1 | | 4/20- | | 4H, | 6BB, | 6K | 9.6 | 5% | 1.0 | 28.6% | 0.3 |
| | | | | | Quick | Hit: | | | | | | |

R/R | 6'2" | 190 LBS | 9/2/1997

R/R 6'4 250 LBS 0/7/1006

TRADE - 2021 (PHI)

Quick Hit: Opponents hit. 388 against him with RISP in 2022. Finished final two months of the season with a 2.75 ERA in 16.11P but missed the last series of the 2022 season due to injury. Walked off in his first series against the Phillies' organization after being traded - Allowed a one-out two-RBI single in the 11th inning on 513, and a leadoff solo home run by Logan O'Hoope in the seventh inning on 5/15 @ Reading, // In 2021, appeared for four different Minor League teams between two organizations. He made nine appearances with Neoretaences with Aberdeen, eight appearances with Jersey Shore, (High-A, PHI) and 15 appearances with Clearwater (Low-A, PHI) // Traded to Baltimore on July 30, 2021, in exchange for SS Freddy Galvis, // In 2019, was the final pitcher for a combined no-hitter with the GCL Phillies West, throwing a perfect ninth inning to complete the 5-0 win against the GCL Phillies East, his own tearmmates. // Initially signed by the Phillies as a Non-Drafted Free Agent in 2019 out of Lewis-Clark State College in his home state of Idaho.

| WAND | DIS. | SON | Ch | IAR | <u>L</u> E | S | | | ~ | / 104 | | B FA - 2022 |
|------------|-------|-----------|---------|----------|------------|--------|---------|-----|---------|-----------|---------|-------------|
| | La | st Five G | ames (| (^GS / ' | GF) | | | | | Splits (V | Vith BO | |
| Date | Dec | IP(Pit) | R/ER | | | K/BE | B IR/ | S | Split | BAÀ | HR | ΄ Κ/BB |
| 5-10 @ HBG | ND* | 1.0(17) | 0/0 | 1/0 | | 3/1 | 0/0 | | Home | .118 | 0 | 3.5 |
| 5-13 @ HBG | L* | 1.2(16) | 1/0 | 0/0 | | 2/0 | 0/0 | | Away | | 0 | 2.5 |
| 5-16 v ALT | W* | 1.1(22) | 0/0 | 1/0 | | 1/0 | 2/0 | | vLHÞ | .083 | 0 | 2.3 |
| 5-21 v ALT | Sv* | 1.0(11) | 0/0 | 0/0 | | 1/0 | 0/0 | | VRHP | .167 | 0 | 5 |
| 5-27 @ AKR | Sv* | 0.2(10) | 1/1 | 1/0 |) | 0/1 | 0/0 | 0 | RISP | .000 | 0 | 00 |
| | | | | | Care | er Sta | ats | | | | | |
| Yr | W-L | Sv/O/H | ERA | GP/S | 5/F | IP | K/B | BB | R/ER | H/HR | WHIP | HBP/WP |
| 2015 | 1-5 | 0/0/0 | 4.12 | 12/12 | 2/0 | 39.1 | | 38 | 23/18 | 31/0 | 1.75 | 3/11 |
| 2016 | 5-1 | 2/4/1 | 7.12 | 14/0 | /3 | 36.2 | 48/3 | 33 | 31/29 | 39/0 | 1.96 | 1/19 |
| 2017 | 2-0 | 5/6/0 | 3.43 | 15/0 | /9 | 21.0 | 29/* | 18 | 10/8 | 15/1 | 1.57 | 1/8 |
| 2018 | 0-0 | 0/1/2 | 4.91 | 12/1 | /6 | 11.0 | 19/* | 19 | 7/6 | 6/1 | 2.27 | 1/4 |
| 2019 | 4-0 | 2/4/5 | 2.89 | 40/0 | /9 | 62.1 | 93/4 | 43 | 28/20 | 35/3 | 1.25 | 4/15 |
| 2022 | 2-0 | 0/1/4 | 11.43 | 30/0/ | 10 | 37.0 | 34/3 | 38 | 51/47 | 57/6 | 2.57 | 1/5 |
| 2023 | 1-1 | 3/3/0 | 1.08 | 8/0/ | 7 | 8.1 | 12/ | 4 | 2/1 | 4/0 | 0.96 | 0/1 |
| Career | 15-7 | 12/19/12 | 5.38 | 131/13 | 3/44 | 215.2 | 2 272/ | 193 | 152/12 | 9 187/11 | 1.76 | 11/63 |
| | | | | | Н | ighs | | | | | | |
| | IP | | | R | EF | रॅ | HR | | K | BB | Pit | Stk |
| Season | 1.2(1 | | <) ^ | 1(2x) | 1(1 | x) | 0(8x) | 3 | (2x) | 1(4x) | 22(1x) | 15(1x) |
| Season | 5-1 | | | 5-27 | 5-2 | 7 | 5-27 | | -10 | 5-27 | 5-16 | 5-16 |
| Coroor | 5.0(3 | | | 6(1x) | 6(1 | | 1(11x) | 6 | (4x) | 6(1x) | 50(1x) | 31(1x) |
| Career | 7-22- | 15 6-23- | ·16 4- | 21-22 | 4-21· | -22 E | 3-26-22 | 8-2 | 28-16 7 | ′-1¥-16 | 5-9-19 | 6-23-16 |
| | | Scorele | ss Stre | eaks | | | | | | Adv. S | Stats | |
| Active | | | | | | | | | | GB/FB | LD% | HR/FB |
| Longest | 4.2 | 2 4 | /26-5/ | 13 | 2H | I, 3BE | 3, 8K | 17 | 7.0% | 1.8 | 21.4% | 0.0 |

 Arsenal:
 4 Seam
 Splitter
 Sinker
 Slider

 Signed by the Orioles as an MiLB free agent on 12/19/22 after electing free agency from the Oakland Athletics organization on 11/10/22. If Highest ERA in the As system with at least 30 inings last season. Opposing average was also second highest in the As organization (min. 30 IP). Allowed a. 403 average with runners in scoring position last season. Walked 18.8% of batters faced. // Had not pitched in MILB in previous two seasons due to injury (2021) and the COVID cancelled season (2020). Threw 2.1 innings combined in the Dominican Winter League across those two seasons for Toros del Este. // Split time eveny ju 2019 between Advanced-A Stockton and Single-A Beloit. before being called up to Double-A Midland on 7/27/19, allowing just three eared runs in 14.1 innings. // Pitched 11 innings in Single-A Beloit in 2018 after being promoted on 6/21 and suffering an IL stint on 8/4 for the remainder of the 2018 season. If gined by the As as an intermational free agent on 4/24/15, pitching his first professional season in the Dominican Summer League. Worked primarily as a starter in the DSL before transitioning to a relief role beginning in 2016.

| CONN | OR | GIL | LIS | PIE | | | | | | | | 11/10/1997 2019 (VCU) |
|------------|-------|-----------|------|--------|--------|--------------|-------|-----|-------|-------------------|---------------|--------------------------|
| | La | st Five G | ames | (^GS / | *GF) | | | | | Splits () | Nith BO | N) |
| Date | Dec | IP(Pit) | R/ER | H/H | IR | K/BB | IR/ | S | Split | | HR | ΄ K/BΒ |
| 5-4 v ERI | W* | 4.0(49) | 1/0 | 1/ |) | 2/2 | 0/0 | | Hom | e .250 | 2 | 2.2 |
| 5-11 @ HBG | Sv* | 3.2(67) | 0/0 | 4/ |) | 3/2 | 3/2 | 2 | Awa | | 0 | 1.7 |
| 5-17 v ALT | ND | 3.0(63) | 6/3 | 6/ |) | 2/2 | 0/0 | | VLH | ⁵ .193 | 2 | 3 |
| 5-23 @ AKR | Sv* | 4.0(56) | 0/0 | 2/ |) | 3/1 | 0/0 |) | vRHI | P.269 | 0 | 1.4 |
| 5-28 @ AKR | ND* | 3.0(40) | 0/0 | 2/ | | 2/1 | 0/0 |) | RISF | .222 | 1 | 8 |
| _ | | | | | Caree | | | | | | | |
| Yr | W-L | Sv/O/H | ERA | GP/S | | IP | K/B | | R/EF | | | HBP/WP |
| 2019 | 0-0 | 4/5/0 | 1.77 | 14/0 | | 20.1 | 21/ | | 4/4 | 13/0 | 0.89 | 1/0 |
| 2021 | 4-8 | 2/3/1 | 4.97 | 21/1 | | 79.2 | 78/2 | | 46/44 | | | 2/4 |
| 2022 | 8-5 | 0/1/0 | 3.79 | 25/1 | | 97.1 | 113/ | | 47/4 | | | 8/6 |
| 2023 | 2-1 | 2/2/0 | 2.48 | 9/2 | | 32.2 | 25/ | | 13/9 | | 1.29 | 3/0 |
| Career | 14-14 | 8/11/1 | 3.83 | 69/28 | | <u>230.0</u> | 237/ | 95 | 110/9 | 8 184/3 | <u>3 1.21</u> | 14/10 |
| | | | | | Hi | ghs | | | | | | |
| | IP | H | | R | ER | | HR | | K | BB | Pit | Stk |
| Season | 4.0(5 | | | 6(1x) | 4(1x | | 1(2x) | | (1x) | 2(5x) | 67(1x) | 42(1x) |
| 0003011 | 5-23 | | | 5-17 | 4-26 | | 4-26 | | -13 | 5-17 | 5-11 | 5-17 |
| Career | 6.0(5 | | | 7(2x) | 7(1x |) 4 | 4(2x) | | (2x) | 6(1x) | 91(1x) | 58(1x) |
| Garoon | 7-4-2 | | | 20-21 | 6-20-2 | 21 6- | 29-22 | 5-1 | 9-22 | <u>5-31-22</u> | 7-4-22 | 6-29-22 |
| | | Scorele | | | | | | | | Adv. | | |
| Active | 7.0 | | | 4 | H, 2BE | 3, 5K | | | Str% | GB/FB | LD% | HR/FB |
| Longest | 7.0 | 5/2 | 3- | 4 | H, 2BE | | | 10 |).3% | 1.1 | 19.5% | 0.1 |
| | | | | | Quic | k Hit: | | | | | | |

Sixth-most strikeouts and innings across the Orioles' system in 2022, along with the third-most wins. Held opponents to a .183 average with runners in scoring position. // Threw four, one-hit, shutout innings and picked up a save for Aberdeen in the South Atlantic League pitvision Series vs Brockly.../ Named South Atlantic League pitcher of the Week on May 15, after twirling six shutout innings with eight strikeouts against Hudson Valley. Part of a month where he pitched to a 1.64 ERA and held opponents to a .116 average.../ Ryen all three seasons in Aberdeen, but due to the reclassification of minor league baseball, advanced to High-A from Single-A short season in between 2019 and 2021.../ Spen three seasons starting games for VCU. Was first-learn all-conference as a senior, posting a 2.50 ERA through 20 starts and 86.1 innings. His 118 strikeouts in 2019 are fourth-most in program history.

NOLAN HOFFMAN

R/R | 6'4" | 190 LBS | 8/9/1997 MILB RULE 5 DRAFT - 1ST ROUND 2021 (SEA)

| | La | st Five G | ames | ^GS / * | GF) | | | | | Splits (| With BO | N) |
|------------|-------|-----------|-------|--------------|--------|-------|-------------|---------------------------|-------------|-------------------|---------|---------|
| Date | Dec | IP(Pit) | R/ER | H/HF | R΄K/ | BB | IR/S | S | Spli | | | K/BB |
| 5-5 v ERI | ND | 0.1(3) | 0/0 | 1/0 | 0 | 0/0 | 2/1 | | Hom | e .222 | 1 | 9 |
| 5-7 v ERI | Н | 1.0(30) | 2/2 | 2/0 | 1 | /1 | 0/0 | | Awa | y .450 | 0 | 4 |
| 5-14 @ HBG | ND | 1.0(31) | 1/1 | 3/0 | 2 | 2/1 | 0/0 | | vLHI | ⁵ .409 | 1 | 7 |
| 5-19 v ALT | ND | 2.0(25) | 0/0 | 0/0 | 5 | 5/0 | 0/0 |) | vRH | P.240 | | 6 |
| 5-27 @ AKR | Н | 0.2(8) | 0/0 | 0/0 | 1 | /0 | 1/0 |) | RISE | P.455 | 1 | 4 |
| - | | | | | Career | | | | | | | |
| Yr | W-L | Sv/O/H | ERA | GP/S/ | /F I | P | K/BI | В | R/EF | R H/HF | R WHIP | HBP/WP |
| 2018 | 2-3 | 4/5/3 | 2.16 | 21/0/1 | 2 | 5.0 | 23/8 | 8 | 10/6 | 20/0 | 1.12 | 4/5 |
| 2019 | 0-1 | 4/4/0 | 1.08 | 9/0/7 | | 3.1 | 7/4 | | 2/1 | 4/0 | 0.96 | 0/0 |
| 2021 | 1-2 | 6/7/2 | 3.53 | 37/2/2 | 25 5 | 1.0 | 55/1 | 4 | 21/2 | 0 40/2 | 1.06 | 2/2 |
| 2022 | 2-2 | 0/2/1 | 3.62 | 20/0/ | | 7.1 | 25/9 | | 15/1 | 1 28/1 | 1.35 | 3/1 |
| 2023 | 0-1 | 2/2/2 | 6.35 | 10/0/ | | 1.1 | 13/2 | | 9/8 | | | 1/2 |
| Career | 5-9 | 16/20/8 | 3.37 | 97/2/5 | 54 12 | 23.0 | 123/3 | 37 | 57/4 | 6 107/4 | 1.17 | 10/10 |
| | | | | | High | | | | | | | |
| | IP | | | R | ER | | R | | K | BB | Pit | Stk |
| Season | 2.0(2 | | | 3(1x) | 3(1x) | | 1x) | | 1x) | 1(2x) | 31(1x) | 20(1x) |
| Season | 5-1 | | | 4-21 | 4-21 | | 16 | | 19 | 5-14 | 5-14 | 5-14 |
| Career | 3.0(1 | | | 6(1x) | 5(1x) | | 4x) | | 2x) | 2(7x) | 41(1x) | 29(1x) |
| Career | 9-15- | | | -7-22 | 9-8-21 | 4-16 | <u>3-23</u> | 5-1 | <u>9-23</u> | 9-16-22 | 8-17-21 | 8-17-21 |
| | | Scorele | | | | | | | | | Stats | |
| Active | 2.2 | | 5/19- | | | BB, 6 | | | Str% | GB/FB | LD% | HR/FB |
| Longest | 2.2 | 2 | 5/19- | | 0H, 0 | BB, 6 | K | 10 | .3% | 1.6 | 30.3% | 0.1 |
| Arsena | al: | 4 S | 8-90 | Change/86-88 | | | | Slider/75-77 Cutter/83-85 | | | | |

Assisted in the fifth nine-inning no-hitter in team history on 5/19. Fired a perfect 6th and 7th innings, while striking out five batters. // Has missed 191 games between two seasons of injury. // Pitched for Scottadel in the 2022 on Arizona Fail League. Allowed 5 EFk in 12, IP, with 17 strikeouts compared to just 2 walks. // Missed 71 games on the 5 njurs final 6 on time began on May 31 st And 4EFk in 8.27, inning ingented to just 2 walks. // Missed 71 games on 10 innings in a month (May) 31 st And 4EFk in 8.27, inning ingented to just 2 walks. // Missed 71 games on 10 innings in a month (May) 31 st And 4EFk in 8.27, inning ingented to just 2 games for 10 innings in a month (May) 31 season. // Steriet 4 st He first overall pick in the Minor League portion of the Rule 5 draft in December 2021. // In 2021, appeared in 13 games for High-A Evenett, and 24 games for Low-A Modesto. // His 37 appearances were the sixth-most in the Seatter organization, while his 25 games finished were the most in the system. // Only made nine appearances in 2019 before being shut down at the end of April and requiring Tommy John surgery. // Initially drafted by Seatter in the Strike draft out of Texas A&M. University. // Played two seasons at Hutchison Valley CC prior to transferring to Texas A&M.

CONNER LOEPRICH

R/R | 6'3" | 215 LBS | 9/13/1997 TRADE - 2020 (PIT)

| | | | | | | | | | | | IRADE - | 2020 (FII) |
|------------|---------------------------|------------|---------|--------|-------|--------------|--------|-----|---------------------------|----------------|---------|------------|
| | La | ist Five G | ames | (^GS / | *GF) | | | | | Splits (V | Vith BO | N) |
| Date | Dec | IP(Pit) | R/ER | ` H/H | RÍ | K/BB | IR/ | S | Split | | HR | K/BB |
| 5-2 v ERI | ND* | 1.0(12) | 0/0 | 0/0 |) | 2/0 | 0/0 | | Home | e .250 | 1 | 3 |
| 5-5 v ERI | ND | 0.2(23) | 0/0 | 1/0 |) | 1/2 | 2/2 | 2 | Away | | 0 | 1.6 |
| 5-9 @ HBG | ND* | 2.0(33) | 0/0 | 1/0 |) | 2/1 | 0/0 |) | VLHĚ | .083 | 0 | 2 |
| 5-17 v ALT | ND* | 2.0(32) | 2/0 | 4/0 |) | 3/0 | 0/0 |) | VRHF | .290 | 1 | 2.7 |
| 5-20 v ALT | ND* | 1.1(30) | 2/2 | 2/1 | 1 | 3/1 | 0/0 |) | RISP | .200 | 0 | 2 |
| | | | | | Caree | er Sta | ts | | | | | |
| Yr | W-L | Sv/O/H | ERA | GP/S | S/F | IP | K/B | В | R/ER | H/HR | WHIP | HBP/WP |
| 2018 | 1-4 | 7/7/1 | 2.83 | 22/0/ | /16 | 28.2 | 31/1 | 14 | 12/9 | | 1.12 | 1/2 |
| 2019 | 5-4 | 1/2/6 | 3.94 | 33/8 | 8/7 | 96.0 | 95/2 | 25 | 51/42 | 2 112/6 | 1.43 | 5/10 |
| 2021 | 2-5 | 0/0/0 | 5.63 | 14/1: | 2/1 | 56.0 | 57/1 | 16 | 35/35 | 61/11 | 1.38 | 1/9 |
| 2022 | 3-1 | 6/6/4 | 4.50 | 32/3/ | 13 | 72.0 | 77/2 | 27 | 36/36 | 5 73/10 | 1.39 | 0/10 |
| 2023 | 0-1 | 0/2/0 | 1.69 | 9/0/ | 6 | 10.2 | 17/ | 7 | 6/2 | 10/1 | 1.59 | 1/3 |
| Career | 11-15 | 14/17/11 | 4.24 | 110/23 | 3/43 | 263.1 | 277/ | 89 | 140/12 | 24 274/29 | 9 1.38 | 8/34 |
| | | | | | Hi | ighs | | | | | | |
| | IP | | | R | ER | | HR | | K | BB | Pit | Stk |
| Season | 2.0(2 | | | 2(3x) | 2(1) | | 1(1x) | | 2x) | 2(1x) | 33(1x) | 23(1x) |
| Season | 5-1 | | | 5-20 | 5-20 | | 5-20 | | -20 | 5-5 | 5-9 | 5-17 |
| Career | 6.0(3 | | | 7(1x) | 7(1) | | 3(1x) | | (1x) | 4(1x) | 91(1x) | 62(1x) |
| Career | 8-27- | | | 16-21 | 7-16- | <u>21 4</u> | -12-22 | 7-5 | 5-19 | <u>8-28-21</u> | 9-15-21 | 8-27-19 |
| | | Scorele | ss Stre | eaks | | | | | | Adv. S | | |
| Active | | | | | | | | | | GB/FB | LD% | HR/FB |
| Longest | 4.2 | 2 | 4/27-5 | /9 | 2H | <u>, 3BB</u> | , 7K | 10 | .4% | 0.8 | 27.3% | 0.0 |
| 4 Seam/ | 4 Seam/92-95 Change/85-87 | | | | | | 80 | 9 | Slider/80-83 Cutter/87-90 | | | |

4 Seam/92-95 Change/85-87 Curve/80 Slider/80-83 Cutter/87-90 Led the Baysox in saves last season while ranking 5th in the Orioles' system. Also had the 4th-most strikeouts and innings in Bowie. // Second pitch thrown in his Double-A career was a solo HR. Loeprich would go on to allow a career-high three home runs to the Rumble Ponies in a 9-4 Bowie loss on 4/12. Pitched four, one-hit, shutout innings to pick up the save against Harrisburg on 67. After pitching to a 10.01 ERA in April and May, rebounded with a 1.71 ERA through the month of August. Pitched to a 0.90 ERA in 20 IP during day games, as opposed to a 5.88 ERA in 52 IP during night games. // In 2021, made 11 appearances for High-A Aberdeen, and three for FCL Orioles. // Made six appearances (four starts) with the Mesa Solar Sox in the Arizona Fall League in 2021, 2-1 / 8.38 ERA / 15 K / 18 BB / 19.1 IP // Traded to Baltimore on September 20, 2020 from Pittsburgh in exchange for cash and International bonus pool capacity. // from menicscus in his left knee kept him from making his start in 2021 until late June // Return to High-A after recovering from menicscus in too flowing 38 innings to complete the season. () After initially being drafted as a reliever, began the transition into more starting roles in May 2019. Made 33 appearances out of the bulgen before making his first career start. // Initially drafted in the 20th round of the 2018 draft by Pittsburgh out of Saint Mary's College of California // Only a part-time starter at Saint Mary's. made 11 starts in 38 career appearances. Piayed with 2021 NL Cy Young Award Winner Corbin Burnes during his freshman season at Saint Mary's.

EASTON LUCAS

L/L | 6'4" | 180 LBS | 9/23/1996 TRADE - 2019 (MIA)

| | | | | | | | | | | | 2019 (11114) |
|-------|---|---|---|---|--|--|--|--|--|---|---|
| La | | | | | | | | | | | N) |
| Dec | IP(Pit) | R/ER | | | | | | | | HR | K/BB |
| | | | | | | | | Home | | | 6.5 |
| | | | | | | | | | | | 4 |
| | | | | | | | | | | | 3.5 |
| | | | | | | | | | | | 7 |
| Н | 2.2(38) | 0/0 | 2/0 | | | |) | RISF | <u>.083</u> | 0 | 2.3 |
| | | | | Caree | er Sta | ats | | | | | |
| W-L | Sv/O/H | ERA | GP/S | S/F | IP | K/B | в | R/EF | R H/HR | WHIP | HBP/WP |
| 1-2 | 0/0/1 | 3.63 | 13/9 | /0 | 34.2 | | | 14/14 | 29/3 | 1.10 | 2/1 |
| 3-1 | 1/2/1 | 3.96 | 27/0 | /8 | 38.2 | 50/ | 13 | 19/17 | 7 35/5 | 1.24 | 3/2 |
| 3-1 | 1/3/5 | 4.76 | 32/0 | /9 | | | 25 | 32/30 |) 50/6 | 1.32 | 3/4 |
| 1-0 | 0/0/2 | 1.84 | 9/0/ | 3 | | | 4 | 3/3 | 9/2 | 0.89 | 0/0 |
| 8-4 | 2/5/9 | 3.98 | 81/9/ | 20 | 144.3 | 2 177/ | 51 | 68/64 | 123/16 | 1.20 | 8/7 |
| | | | | Hi | ghs | | | | | | |
| IP | | | R | | | HR | | | BB | Pit | Stk |
| | | | | | | | | | | 43(1x) | 28(1x) |
| | | | | | | | | | | 5-7 | 5-27 |
| 4.0(1 | x) 9(1 | x) (| 5(1x) | 6(1) | () | 2(2x) | 8 | (1x) | 2(12x) | 55(1x) | 39(1x) |
| 8-2-1 | 19 8-18 | -19 8- | 18-19 | 8-18- | 19 | 5-7-23 | 8- | 7-19 | 8-23-22 | 8-7-19 | 8-7-19 |
| | | | | | | | | | | | |
| | | | | | | | | | GB/FB | LD% | HR/FB |
| 6.0 | | 5/12- | | 3H | , 1BE | 3, 9K | 17 | .4% | 2.0 | 18.2% | 0.3 |
| al: | 4 S | eam/9 | 2-96 | Cha | inge/ | 83-87 | | Slider/8 | 30-82 | Cutte | r/89-92 |
| | Dec ND ND* ND* H 1-2 3-1 3-1 3-1 1-0 8-4 IP 2.2(2 5-2 4.0(1 8-2-7 6.0 6.0 6.0 | Dec IP(Pft) ND 1.0(22) ND 2.2(43) ND* 2.2(43) ND* 2.0(26) H 2.2(38) W-L Sv/0/H 1-2 0/0/1 H 2.2(38) W-L Sv/0/H 1-2 0/0/2 8-4 2/5/9 IP H 1.2(2x) 4(1 5-27 5- 4.0(1x) 9(1 8-2 9, 8-18 Scorele 6.0 6.0 | Dec IP(Pit) R/ER ND 1.0(22) 1/1 ND 2.2(23) 2/2 ND* 1.2(30) 0/0 ND* 2.0(26) 0/0 MD* 2.0(28) 0/0 W-L SV/O/H ERA 1-2 0/0/1 3.63 3-1 1/2/1 3.96 1-0 0/0/2 1.84 8-4 2/5/9 3.98 IP H 2.2(2x) 4(1x) 5-27 5-7 4.0(1x) 9 (1x) 8-2-19 8-18-19 8 Scoreless Stre 6.0 6.0 5/12-6 6.0 | Dec IP(Pit) R/ER H/H ND 1.0(22) 1/1 2/2 ND 2.2(243) 2/2 4/2 ND* 1.2(30) 0/0 1/2 ND* 2.0(26) 0/0 0/0 H 2.2(28) 0/0 2/2 W-L SV/O/H ERA GPS 1-2 0/0/1 3.63 13/5 3-1 1/2/1 3.96 27/0 3-1 1/2/1 3.96 27/0 3-1 1/2/1 3.96 27/0 3-1 1/2/1 3.96 27/0 3-1 1/2/1 3.96 27/0 3-1 1/2/1 3.96 27/0 3-1 1/2/1 3.96 27/0 1-0 0/0/2 1.84 9/0 8-219 H R 8 5-27 5-7 5-7 4.0(1x) 9(1x) 6(1x) 8-2-19 8-18-19 | $\begin{array}{c c c c c c c c c c c c c c c c c c c $ | $\begin{array}{c c c c c c c c c c c c c c c c c c c $ | $\begin{array}{c c c c c c c c c c c c c c c c c c c $ | Dec IP(Pit) R/ER H/IHR K/BB IR/S ND 1.0(22) 1/1 2/0 3/1 0/0 ND 2.2(22) 1/1 2/0 3/1 0/0 ND 2.2(23) 1/2 4/2 2/1 0/0 ND* 2.0(26) 0/0 1/0 4/1 3/0 ND* 2.0(26) 0/0 0/0 2/0 0/0 H 2.2(38) 0/0 2/0 2/0 0/0 H 2.2(38) 0/0 2/0 2/0 0/0 H Sw0/H ERA GP/S/F IP K/BB 1/21 3.96 27/0/8 38.2 50/13 3-1 1/2/1 3.96 27/0/8 38.2 50/13 3-1 1/2/1 3.96 27/0/8 38.2 50/13 3-1 1/2/1 3.98 81/9/20 144.2 177/51 H H R ER HR | Dec IP(Pit) RER H/IR K/BB IR/S Split ND 1.0(22) 1/1 2/0 3/1 0/0 Home ND 2.2(43) 2/2 4/2 2/1 0/0 Home ND* 1.2(30) 0/0 1/0 4/1 3/0 VLHF ND* 2.0(26) 0/0 0/0 2/0 2/0 0/0 RISF W-L Sv/0/H ERA GP/3/P P K/BB R/ER 1-2 0/0/1 3.63 13/9/0 34.2 41/9 14/1/3 3-1 1/2/1 3.96 27/0/8 38.2 50/13 19/17 3-1 1/3/5 4.76 32/0/9 56.2 65/25 32/33 1-0 0/0/2 1.84 9/0/3 1.42 2/1/4 3/3 5-27 5-7 5-7 5-7 5-7 5-7 5-7 5-7 4.0(1x) 2(1x) 2(1x) 2(1x) <td>Dec IP(Pit) R/ER H/HR K/BB IR/S Split BAA ND 1.0(22) 1/1 2/0 3/1 0/0 Home 200 ND 2.2(23) 2/2 4/2 2/1 0/0 Away .143 ND* 1.2(30) 0/0 1/0 4/1 3/0 VLHP .190 ND* 2.0(26) 0/0 0/0 2/0 0/0 RISP .083 Career Stats Career Stats - - Career Stats - </td> <td>Last Five Games (^GS / *GF) Splits (With BOX Dec IP(Pit) RIER H/HR K/BB IR/S Split BAA HR ND 1.0(2) 1/1 2/0 3/1 0/0 Home 2.00 2 ND 2.2(43) 2/2 4/2 2/1 0/0 Home 2.00 2 ND* 2.2(30) 0/0 1/0 4/1 3/0 VLHP 190 0 ND* 2.2(38) 0/0 2/0 0/0 VRHP 167 2 H 2.2(26) 0/0 0/0 3/0 VLHP 180 0 H 2.2(26) 0/0 0/0 3/2 0/0 VRHP 167 2 H Z.2(38) 0/0 2/0 2/0 0/0 RISP 0.00 VRHP 167 2 H'-2 0/01 3.63 3/3/9/0 3.42 41/9 14/14 2/3 1.10</td> | Dec IP(Pit) R/ER H/HR K/BB IR/S Split BAA ND 1.0(22) 1/1 2/0 3/1 0/0 Home 200 ND 2.2(23) 2/2 4/2 2/1 0/0 Away .143 ND* 1.2(30) 0/0 1/0 4/1 3/0 VLHP .190 ND* 2.0(26) 0/0 0/0 2/0 0/0 RISP .083 Career Stats Career Stats - - Career Stats - | Last Five Games (^GS / *GF) Splits (With BOX Dec IP(Pit) RIER H/HR K/BB IR/S Split BAA HR ND 1.0(2) 1/1 2/0 3/1 0/0 Home 2.00 2 ND 2.2(43) 2/2 4/2 2/1 0/0 Home 2.00 2 ND* 2.2(30) 0/0 1/0 4/1 3/0 VLHP 190 0 ND* 2.2(38) 0/0 2/0 0/0 VRHP 167 2 H 2.2(26) 0/0 0/0 3/0 VLHP 180 0 H 2.2(26) 0/0 0/0 3/2 0/0 VRHP 167 2 H Z.2(38) 0/0 2/0 2/0 0/0 RISP 0.00 VRHP 167 2 H'-2 0/01 3.63 3/3/9/0 3.42 41/9 14/14 2/3 1.10 |

Arsenal: 4 Searniy2-90 Criangeros-of SinderRod-oz Cutter/os-92 Completed the fifth inte-integrating no-hitter in team history on 5/19, throwing a perfect kith and 9th. // Conceded 4 ER in 11 IP for Scottsdale in the 2022 Arizona Fall League – striking out 14 and walking 7. // Tied for the second-most appearances for the Baysox and the seventh-most through the Orioles system in 2022. Heid left-handed hitters to a 2.03 average. // Allowed 20 ER over 20 IP in May and June, before not allowing a run in 10 IP during the month of July. Ended an up-and-down 2022 season on a sour note, allowing 7 ER across his final 8.2 IP through the month of September. If 27 appearances for Aberdeen in 2021 was one shy of tying the team high. // Second season in the Orioles organization after being traded from Miami in exchange for 2B Jonathan Villar in December of 2019, who has now been a part of eight organizations, and is currently a FA. // Initially drafted in the 14th round of the 2019 draft by Miami out of Pepperdine. Threw a complete game on 3/23/19 against Gonzaga. // Oldest of seven children.

PITCHING INFORMATION

XAVIER MOORE

| | La | st Five G | ames (| | 1 | Splits (With BOW) | | | | | | |
|------------|-------|-----------|---------------|-------|--------------|-------------------|-------|-----|--------------|---------|---------|---------|
| Date | Dec | IP(Pit) | R/ER | H/H | Rĺ | K/BB | IR/ | | Spli | t 'BAÀ | HR | ΄ Κ/BB |
| 5-2 v ERI | ND | 1.2(36) | 1/1 | 2/0 | | 2/1 | 1/1 | 1 | Hom | e .280 | 0 | 2.2 |
| 5-6 v ERI | ND | 1.1(34) | 0/0 | 0/0 |) | 3/3 | 2/1 | 1 | Awa | y .273 | 1 | 1.2 |
| 5-14 @ HBG | ND* | 1.0(28) | 0/0 | 0/0 |) | 2/3 | 0/0 | | VLH | 5 .200 | 0 | 2.2 |
| 5-18 v ALT | ND | 0.1(8) | 0/0 | 0/0 |) | 0/0 | 0/0 | | vRH | | | 1.4 |
| 5-25 @ AKR | ND* | 1.0(10) | 0/0 | 0/0 |) | 1/0 | 0/0 |) | RISE | D .429 | 1 | 1 |
| | | | | | Career | r Stats | 5 | | | | | |
| Yr | W-L | Sv/O/H | ERA | GP/S | | IP | K/B | В | R/EF | | R WHIP | HBP/WP |
| 2017 | 0-0 | 2/2/0 | 3.60 | 12/0 | /6 | 15.0 | 17/ | 8 | 8/6 | | 1.53 | 2/3 |
| 2018 | 0-1 | 0/1/0 | 5.30 | 13/0 | /6 | 18.2 | 21/1 | | 12/1 | 1 20/2 | 1.61 | 1/4 |
| 2019 | 2-1 | 0/0/0 | 5.59 | 9/4/ | | 19.1 | 16/1 | 11 | 13/1 | 2 18/1 | | 1/4 |
| 2021 | 2-4 | 0/0/3 | 5.97 | 21/3 | | 37.2 | 50/2 | | 29/2 | | | 4/5 |
| 2022 | 2-4 | 10/10/1 | 1.36 | 30/0/ | | 33.0 | 58/1 | | 11/5 | | | 2/8 |
| 2023 | 0-0 | 0/0/0 | 7.00 | 8/0/ | | 9.0 | 16/ | | 7/7 | | | 0/3 |
| Career | 6-10 | 12/13/4 | 4.48 | 93/7 | | 132.2 | 178/ | 78 | 80/6 | 6 108/1 | 2 1.40 | 10/27 |
| | | | | | Hig | | | | | | | |
| | IP | | | R | ER | | HR | | K | BB | Pit | Stk |
| Season | 2.0(1 | | | l(1x) | 4(1x) | | (1x) | | (3x) | 3(2x) | 36(2x) | 26(1x) |
| ocason | 4-1 | | | 4-18 | 4-18 | | -18 | | 5-6 | 5-14 | 5-2 | 4-11 |
| Career | 4.0(4 | | | 5(3x) | 5(2x) | | (1x) | | (1x) | 5(1x) | 66(1x) | 39(2x) |
| Garcer | 5-20- | | <u>-19 7-</u> | | 7-20-2 | <u>21 7-2</u> | 20-21 | 5-1 | 4-21 | 7-25-21 | 5-26-21 | 5-26-21 |
| | | Scorele | | aks | | | | | | | Stats | |
| Active | 3.1 | | 5/2- | | | 4BB, | | | Str% | GB/FB | LD% | HR/FB |
| Longest | | | | | | 0H, 4BB, 4K 16 | | | | 0.9 | 27.8% | 0.1 |
| Arsena | al: | 4 S | eam/9 | 3-95 | Change/80-83 | | | | Slider/80-83 | | | |

 Arsenal:
 4 Seam/93-95
 Change/80-83
 Slider/80-83

 ERA and BAA was lowest, and 15.82 K/9 was highest through Orioles' system. M'Was a part of a combined no-hitter with Daniel Lloyd and Peter Van Loon on 6/18/2022 where he contributed a scoreless ninth inning. Did not allow an earned run in 6 of final 17 appearances (18.1 ninnings) in 2022, a flat recording two shutout innings and a save in postseason action for first-half champion High-A Aberdeen. Named SAL 2022 Postseason All-Star. // Began 2021 with Single-A Delmarva, posting a 2.89 ERA through 18.2 linnings, before promotion to Aberdeen on 6/25/2021. Allowed 19 earned runs in as many innings for the IronBirds. // Pitched to a 5.59 ERA through 19.1 innings in 2019 for the GCL Orioles. Never appeared for Twins organization but pitched in 25 games in the Texas Rangers organization across the Arizona Complex League and Single-A short season Spokane after being selected by Texas in the 16th round in the 2017 draft.

| NICA K | | НМС | ON | D | | | | R/ | | | 4/2/1998 Sent - 2022 |
|-----------|---------------|-----------|---------|--------------|----------|---------|-----|-------|-----------|---------|-------------------------|
| | Las | st Five G | ames | (^GS / | *GF) | | | | Splits (V | Vith BO | N) |
| | Dec | IP(Pit) | R/ER | H/H | IR K/ | | /S | Split | BAÀ | HR | K/BB |
| 5-9 v HV | | 2.1(28) | 0/0 | 2/0 | | | 0 | Home | ; | | |
| | ND* | 1.0(4) | 0/0 | 0/0 | | /0 0. | | Away | | | |
| | ND | 0.2(8) | 0/0 | 0/0 | | | 0 | ∨LHṔ | | | |
| | ND | 0.1(8) | 1/1 | 3/0 | | | 2 | VRHF | | | |
| 5-25 v JS | ND | 1.2(34) | 0/0 | 1/(| | | 2 | RISP | | | |
| | | | | | Career S | | | | | | |
| | | Sv/O/H | ERA | GP/S | | | BB | R/ER | | | HBP/WP |
| | 0-0 | 1/2/1 | 2.70 | 5/0 | | .2 8 | | 3/2 | 8/1 | 1.35 | 0/0 |
| | 2-1 | 0/0/1 | 8.86 | 16/0 | | | 19 | 30/21 | | 2.11 | 6/10 |
| | 0-1 | 2/2/2 | 3.60 | 19/0 | | 5.0 26 | | 12/10 | | 1.12 | 4/2 |
| | 1-0 | 1/1/1 | 0.73 | 11/0 | | | /5 | 1/1 | 8/0 | 1.05 | 0/0 |
| Career | 3-2 | 4/5/5 | 4.68 | 51/0 | | | /36 | 46/34 | 59/5 | 1.45 | 10/12 |
| | | | | | High | | | | | | |
| | IP | Н | | R | ER | HR | | K | BB | Pit | Stk |
| Season | 2.1(1) | | | 1(1x) | 1(1x) | 0(11x) | 4 | (1x) | 2(1x) | 34(1x) | 21(1x) |
| | 5-9 | 5-2 | | 5-23 | 5-23 | 5-25 | | Ś-9´ | 5-25 | 5-25 | 5-25 |
| | 2.2(1) | | <) (| 6(2x) | 5(1x) | 1(5x) | 4 | (1x) | 3(1x) | 53(1x) | 34(1x) |
| Carcer | <u>7-19-2</u> | | | <u>-3-21</u> | 8-31-21 | 9-15-21 | 5- | 9-23 | 8-6-21 | 9-3-21 | 9-3-21 |
| | | Scorele | ss Stre | eaks | | | | | Adv. S | | |
| Active | | | | | | | | | GB/FB | LD% | HR/FB |
| Longest | | | | | | | 9 | .5% | 3.3 | 11.8% | 0.0 |

Began 2023 season with High-A Aberdeen, where he only surrendered a single earned run in 11 appearances, while also picking up a save and a hold. // Acquired by the Orioles as a free agent on 5/25/2022 after being released by the Tigers in December. // Assigned to Single-A Delmarva on 6/6, where he allowed two earned runs in three appearances across 4.2 innings, before promotion to High-A Aberdeen on 6/21. Pitched in 16 games the remainder of the season for the IronBirds, posting 3.5 dE FRA across 20.1 innings, picking up a pair of saves. Threw 2.1 scoreless innings across the postseason for Aberdeen. Only allowed two earned runs through his last 11 appearances (13.2 IP) of the season. // Pitched for Scottadale in Arizona Fall League following the season. //Pitched exclusively for the GCL Tigers while with Detroit from 2019-2021, registering a collective 7.39 ERA. // Was originally signed as an undrafted free agent by Detroit on 7/1/2019 out of Pfeitfer University, where he had a 1.82 ERA in his final season as a junior.

| GARR | ET 1 | r st/ | 4 <i>L</i> I | .IN | GS | | | R, | ′R 6′2″ | | 8/8/1997 2020 (LAA) |
|------------|-------|-----------|--------------|----------|-----------|-------|-------------|--------|-----------------|---------|------------------------|
| | La | st Five G | ames | (^GS / ' | GF) | | | | Splits (| With BO | N) |
| Date | Dec | IP(Pit) | R/ER | | | 3B | IR/S | Split | | | K/BB |
| 4-29 v RIC | L | 3.0(70) | 5/5 | 6/1 | 1/ | 2 | 0/0 | Hom | e .313 | 4 | 5.6 |
| 5-6 v ERI | L | 0.2(34) | 6/6 | 7/1 | | 0 | 0/0 | Awa | | 2 | 3 |
| 5-12 @ HBG | | 5.0(74) | 0/0 | 2/0 | | | 0/0 | VLH | | 1 | 3 |
| 5-18 v ALT | ND* | 5.0(91) | 4/4 | 6/1 | | | 0/0 | vRHI | | 5 | 5.6 |
| 5-24 @ AKR | W^ | 5.0(71) | 0/0 | 5/0 | | | 0/0 | RISE | <u>.350</u> | 1 | 2.5 |
| _ | | | | | Career S | | | | | | |
| Yr | W-L | Sv/O/H | ERA | GP/S | | | K/BB | R/EF | | | HBP/WP |
| 2021 | 10-6 | 0/1/0 | 4.67 | 23/19 | | 96/20 | 59/5 | | | 3/2 | |
| 2022 | 6-10 | 0/0/0 | 6.28 | 26/22 | | | 24/29 | | | | 3/7 |
| 2023 | 1-2 | 0/0/0 | 5.08 | 8/5/ | | | 33/7 | 19/19 | | 1.25 | 0/4 |
| Career | 17-18 | 0/1/0 | 5.46 | 57/46 | | | 53/56 | 168/1 | <u>57 286/5</u> | 2 1.32 | 6/13 |
| | | | | | Highs | | | | | | |
| | IP | H | | R | ER | HR | | K | BB | Pit | Stk |
| Season | 6.0(1 | | | 6(1x) | 6(1x) | 2(1) | | 8(1x) | 2(2x) | 91(1x) | 58(1x) |
| ocason | 4-10 | | | 5-6 | 5-6 | 4-2 | | 5-18 | 4-29 | 5-18 | 5-18 |
| Career | 7.0(2 | | | 0(1x) | 10(1x) | 3(4) | <) <u>1</u> | l0(1x) | 4(2x) | 98(1x) | 66(1x) |
| | 9-16- | | | 26-22 | 6-26-22 | 6-26- | 22 / | 7-2-22 | <u>8-21-22</u> | 9-16-22 | 9-16-22 |
| | | Scorele | ss Stre | eaks | | | | | Adv. | | |
| Active | 7.0 | | 140 | 01 | | IZ . | | wStr% | GB/FB | LD% | HR/FB |
| Longest | 7.0 | 4/11-4 | 1/10 | 21 | H, 0BB, 4 | | 1 | 12.0% | 1.4 | 22.1% | 0.2 |
| | | | | | Quick I | Hit: | | | | | |

Quick Hit: Set a franchise record in 2022 for most home runs allowed (27). // Record the fifth-most strikeouts and the secondmost starts in the Orioles' system in 2022, all while throwing the second-most innings and giving up the most hits. Also gave up the second-highest batting average and slugging percentage amongst Baysox arms with at least 30 innings. // Stats toid the story of a very mixed bag in 2022. Was a part of the 11th no-hitter in Baysox franchise history on 5/8 against Harrisburg, alongside Morgan McSweeney – pitched six of the seven innings in what was the front end of a doubleheader, allowing just two walks. Shifted to the bullpen in July from the rotation after allowing 43 runs in 17 innings from 5/27-6/26. Proceed to win Orioles Minor League Pitcher of the Month in July, pitching to a 1.46 ERA in 5 appearances (1 start), which included a career-high 10 strikeouts in 4 innings against Richmond on 7/2. // Held right-handed hitters to a .236 average, as opposed to a .345 average for right-handers. Held opponents to a .176 average in 19 innings as a reliever // Began 2021 season in High- Aberdeen with a 4.39 ERA in 80 innings before being promoted to Bowie on 8/17. // Traded to the Orioles in December of 2020 in the Jose Iglesias deal alongside fellow Baysox arm Jean Pitch. // Never made an appearance for the Angels' organization after being draft but was taken earlier by the Angels. // Threw two complete game shutouts in his junior season at Tennessee. He earned two SEC Pitcher of the Week awards, and was also named to the 2019 SEC All-Defensive team

KADE STROWD

R/R | 6'2" | 175 LBS | 1/7/1999

TRADE - 2019 (TEX)

R/R | 6'2" | 200 LBS | 9/17/1997 DRAFT - 12TH RD 2019 (WEST VIRGINIA)

| | | | | | | | | DRAFT | 121H KD 2 | 1019 (VVES | I VIRGINIA) |
|-----------------|-------------------------------------|------------|---------|--------|---------|------------------|------|--------------|-----------|------------|-------------|
| | La | ast Five G | ames | (^GS / | *GF) | | | | Splits (| With BOV | V) |
| Date | Dec | IP(Pit) | R/ER | È Η/Η | IR ′K/ | | R/S | Spli | t BAÀ | | K/BB |
| 5-3 v ERI | ND | 0.1(25) | 5/5 | 5/1 | 1 1 | /1 | 0/0 | Hom | e .414 | | 0.8 |
| 5-6 v ERI | ND | 2.1(42) | 1/1 | 1/(|) 4 | | 2/2 | Awa | | | 0.7 |
| 5-13 @ HBG | ND | 2.0(30) | 0/0 | 0/0 |) (|)/2 | 0/0 | VLH | Ř.321 | 2 | 0.6 |
| 5-18 v ALT | ND | 1.0(34) | 5/5 | 4/* | 1 C |)/1 | 3/0 | VRH | P .258 | 1 | 1.2 |
| 5-25 @ AKR | ND | 1.1(41) | 2/2 | 4/* | 1 2 | 2/1 | 0/0 | RIS | P .304 | 1 | 0.8 |
| | | | | | Career | Stats | | | | | |
| Yr | W-L | Sv/O/H | ERA | GP/S | 5/F I | IP k | (/BB | R/EI | R H/HF | WHIP | HBP/WP |
| 2019 | 2-0 | 3/3/1 | 0.00 | | | 7.0 [·] | 19/7 | 1/0 | 11/0 | 1.06 | 0/3 |
| 2021 | 0-3 | 1/3/4 | 8.05 | | | 38.0 45/15 | | | | | 2/6 |
| 2022 | 2-1 | 1/1/2 | 1.06 | | | | 24/6 | | | | 1/1 |
| 2023 | 0-1 | 0/0/1 | | | | | 1/14 | | | | 1/1 |
| Career | 4-5 | 5/7/8 | 5.19 | 57/3 | /24 8 | 6.2 9 | 9/42 | 2 61/5 | 0 85/11 | 1.47 | 4/11 |
| | | | | | High | | | | | | |
| | IP | | | R | ER | | | | BB | Pit | Stk |
| Season | 3.0(1 | 1x) 5(1 | x) | 5(2x) | 5(2x) | 1(3x |) | 4(1x) | 2(4x) | 42(1x) | 25(1x) |
| Jeason | 4-1 | | | 5-18 | 5-18 | 5-25 | | 5-6 | 5-13 | 5-6 | 5-25 |
| Career | 3.0(3 | | | 6(1x) | 6(1x) | 2(1x | | 5(1x) | 3(3x) | 57(1x) | 41(1x) |
| Carcer | 4-18- | | | | 7-16-21 | 5-18-2 | 21 7 | 7-16-21 | | 7-16-21 | 7-16-21 |
| | | Scorele | ess Str | eaks | | | | | | Stats | |
| Active | | | | | | | | SwStr% | GB/FB | LD% | HR/FB |
| Longest | | | | | | BB, 2K | | 7.5% | 1.8 | 9.8% | 0.2 |
| Arsena | Arsenal: 4 Seam | | | | | | | Curve Slider | | | |
| 2022 Casina Tas | Arsenal: 4 Seam Change Curve Slider | | | | | | | | | | |

Arsenal. Arsenal. Also and the search of the

| | | | | | | | | | | B 41.41 | | |
|------------|-----------------------|-----------|---------|--------|-----------|------|---------|------|--------|---|---------|-------------------------|
| CARLC |)S ' | TAV | ER. | A | | Draf | T - 5TP | 4 Ro | | | | 10/6/1998 Arlington) |
| | | st Five G | | | | | | | | | With BO | |
| Date | Dec | IP(Pit) | R/EF | | | BB | IR/ | S | Split | | | K/BB |
| 5-3 v ERI | L^ | 3.2(73) | 4/4 | 3/2 | | /1 | 0/0 |) | Home | | 3 | 1.6 |
| 5-9 @ HBG | ND | 2.0(58) | 3/2 | 4/0 | 3 | /3 | 0/0 |) | Away | | 0 | 1 |
| 5-14 @ HBG | L^ | 3.0(61) | 3/3 | 4/0 | | /2 | 0/0 | | VLHÉ | | 1 | 1.6 |
| 5-21 v ALT | ND | 2.2(74) | 1/0 | 2/0 | | /2 | 0/0 | | VRHF | | | 1 |
| 5-26 @ AKR | W^ | 5.0(68) | 0/0 | 0/0 | | /2 | 0/0 |) | RISF | <u>.333</u> | 1 | 2.3 |
| | | | | | Career \$ | | | | | | | |
| Yr | W-L | Sv/O/H | ERA | | | P | K/B | | R/EF | | | |
| 2021 | 0-0 | 0/0/0 | 2.25 | | 2.0 | 13/ | | 3/3 | 4/0 | 1.33 | 0/3 | |
| 2022 | 3-3 | 0/0/0 | 4.40 | | | 7.1 | 81/3 | | 28/28 | | | |
| 2023 | 1-2 | 0/0/1 | 5.47 | | | 5.1 | 26/ | | 19/16 | | | |
| Career | 4-5 | 0/0/1 | 4.42 | 30/23 | | 5.2 | 120/ | 64 | 50/47 | 7 69/11 | 1.39 | 3/11 |
| | | | | _ | High | s | | | | | | |
| | IP | | | R | ER | | IR | | K | | | |
| Season | 5.0(1 | | | 5(1x) | 4(2x) | | 1x) | | (2x) | | | |
| ocason | 5-2 | | | 4-26 | 5-3 | | -3 | | -26 | | | |
| Career | 6.0(1 | | | 7(1x) | 7(1x) | | 3x) | |)(1x) | | | |
| Carcer | 6-8- | | | 6-1-22 | 6-1-22 | 5-3 | 3-23 | 6-1 | 4-22 | | | 6-8-22 |
| | | Scorele | ess Str | eaks | | | | | | | | |
| Active | | | | | | | | | Str% | | | |
| Longest | | | | | Chang | | | | .7% | | | |
| Arsena | Arsenal: 4 Seam/93-95 | | | | | | | | Curve/ | 8 43/8 1.34 2/2 6 22/3 1.52 1/6 7 69/11 1.39 3/11 BB Pit Stk 3(3x) 75(1x) 45(1x) 5-9 4-19 5-3 6(1x) 87(1x) 53(2x) 9-3-21 6-8-22 6-8-22 Adv. Stats GB/FB LD% HR/FB 1.0 22.2% 0.1 | | |

Arsertal: 4 Seath/35/93 Citalige/82-80 Curve/16-80 Silice/164-86 Ninth most starts in the Crioles' system in 2022. // Had a stellar month of May, where he pitched to a 0.49 ERA and held opponents to a .098 average - was named South Atlantic League Pitcher of the Month. Struggled in the two months afterward, moving on-and-off the 7-day injured list while positing a 6.57 ERA through June and July, before being placed on the injured list for the remainder of the season on August 4. Control issues also resurfaced in June in July with twice as many walks in each month as he had in April or May, // Pitched two seasons Texas-Arlington, where he set a single-season program record for strikeouts as a junior in 2021 with 117. Also pitched nine no-hit innings as part of an 11-inning combined no-hitter against Little Rock on May 1. // Transferred to UT-Arlington from Weatherford College in 2020, after pitching at Weatherford for two seasons.

| ANTO | NIC |) VE | LE. | Ζ | | | | L | /L 6'1" | | 3/31/1997 2022 (MIA) |
|------------|-------|-----------|--------|--------|----------|------|---------------|--------|-----------|---------------|---|
| | | st Five G | | | *GF) | | | 1 | Splits (V | | |
| Date | Dec | IP(Pit) | R/ER | | R K/ | 3B | IR/S | Spli | | HR | K/BB |
| 4-11 v AKR | L | 3.0(40) | 3/2 | 3/1 | | | 0/0 | Hom | | 2 | 1.5 |
| 4-16 v AKR | ND | 2.0(36) | 2/2 | 2/1 | | /1 | 0/0 | Awa | | 1 | 1 |
| 4-23 @ ALT | ND | 2.0(35) | 2/2 | 4/1 | 1 1 | 1 | 0/0 | VLHI | 5 .200 | 0 | 2 |
| _ | | | | | | | | VRH | | 3 | 1 |
| | | | | | | | | RIS | .375 | 1 | ~~~~~~~~~~~~~~~~~~~~~~~~~~~~~~~~~~~~~~~ |
| | | | | | Career S | | | | | | |
| Yr | W-L | Sv/O/H | ERA | | | Þ | K/BB | R/EF | | WHIP | HBP/WP |
| 2021 | 7-2 | 0/0/1 | 2.55 | 23/1 | | | 93/11 | 34/2 | | | 4/4 |
| 2022 | 2-9 | 0/0/0 | 5.60 | 16/1 | | | 68/16 | 47/4 | | | 3/3 |
| 2023 | 0-1 | 0/1/0 | 7.71 | 3/0/ | | | 4/3 | 7/6 | | 1.71 | 0/0 |
| Career | 9-12 | 0/1/1 | 3.91 | 42/2 | | | <u>165/30</u> | 88/7 | 4 155/26 | <u>3 1.09</u> | 7/7 |
| | | | | | High | | | | | | |
| | IP | Н | | R | ER | HF | | K | BB | Pit | Stk |
| Season | 3.0(1 | | | 3(1x) | 2(3x) | 1(3 | | 2(2x) | 1(3x) | 40(1x) | 26(1x) |
| Couson | 4-1 | | | 4-11 | 4-23 | 4-2 | | 4-11 | 4-23 | 4-11 | 4-11 |
| Career | 8.0(1 | | | 7(1x) | 7(1x) | _5(1 | | 10(1x) | 3(2x) | 100(1x) | 72(1x) |
| | 7-29- | | | -24-22 | 5-24-22 | 5-24 | <u>-22 8</u> | 3-4-21 | 4-17-22 | 7-23-21 | 7-23-21 |
| | | Scorele | ss Str | eaks | | | | 01.0/ | Adv. S | | 110/50 |
| Active | | | | | | | | wStr% | GB/FB | LD% | HR/FB |
| Longest | | | | | | | 1 | 11.8% | 3.7 | 17.6% | 0.7 |
| | | | | | Quick I | Hit: | | | | | |

Suffered IL stints on three separate occasions with Bowie last season – in May, June, and July. Did not appear in another game for the Baysox after 7/8 but did have six appearances between the FCL Orioles and High-A Aberdeen, including a relief spell in the postseason for the IronBirds. Allowed 5 home runs across 5 innings in an outing against Erie on 5/24 – a team high for the season. // Acquired by Baltimore on 4/4/22 in a trade with the Miami Marlins. Reported to Bowie on 4/6, pitched on 4/10. // Originally ranked as the Marins No. 34 prospect by Baseball America. Also listed as the Best Changeup and Best Control in the Marlins system. // Originally signed as a minor league free agent by Miami in July of 2020, after being born in the city. // Played two seasons at Florida State with a 6-2 record and a 3.16 ERA in 62.2 innings, with 71 strikeouts to just 14 walks. Pitched at Hillsboro Community College prior to joining Florida State.

BATTING INFORMATION

QUALIFIED BATTING LEADERS

| Player | AVG | Player | HR | Player | RBI | Player | SB | Player | OPS |
|-----------------|------|-----------------|----|-----------------|-----|------------------|----|-----------------|------|
| Cesar Prieto | .360 | Heston Kjerstad | 10 | Coby Mayo | 22 | Donta' Williams | 7 | Heston Kjerstad | .971 |
| Heston Kjerstad | .304 | Coby Mayo | 7 | Heston Kjerstad | 21 | Billy Cook | 5 | Coby Mayo | .907 |
| Coby Mayo | .272 | Billy Cook | 4 | John Rhodes | 20 | Zach Watson | 4 | Cesar Prieto | .903 |
| John Rhodes | .236 | Cesar Prieto | 4 | Billy Cook | 19 | Heston Kjerstad | 3 | John Rhodes | .701 |
| Billy Cook | .214 | Zach Watson | 4 | Cesar Prieto | 17 | Cesar Prieto | 3 | Billy Cook | .665 |
| Player | 2B | Player | 3B | Player | XBH | Player | K | Player | BB |
| Coby Mayo | 14 | Heston Kjerstad | 3 | Heston Kjerstad | 22 | Coby Mayo | 46 | Coby Mayo | 25 |
| Heston Kjerstad | 9 | Billy Cook | 1 | Coby Mayo | 22 | Donta' Williams | 42 | Donta' Williams | 19 |
| Cesar Prieto | 9 | Coby Mayo | 1 | Cesar Prieto | 14 | Billy Cook | 41 | Billy Cook | 14 |
| Zach Watson | 8 | Cesar Prieto | 1 | Zach Watson | 13 | Anthony Servideo | 37 | Heston Kjerstad | 13 |
| Billy Cook | 6 | John Rhodes | 1 | Billy Cook | 11 | John Rhodes | 33 | John Rhodes | 13 |

| GAMES BY LINEU | P Positio | ON (OPS) | | | | | | | | Mul | ті-Н | IT G | 1 | NULI | rı-Rl | BI G | | Ном | e Ru | л Т | RACK | (ER | | |
|------------------|-----------|------------|-----------|-----------|-----------|-----------|-----------|-----------|-----------|--------|--------|---------|----------|------|----------|-----------|------------|------|------|-----|------|-----|--------|------------|
| Player | 1st | 2nd | 3rd | 4th | 5th | 6th | 7th | 8th | 9th | 2 H | 3 H | 4+ H | Tot H | | 3 RBI | 4+ RBI | Tot RBI | Solo | 2R | 3R | GS | Tot | GA Tie | Last |
| Isaac Bellony | | | | | | 2 (.661) | 1 (1.000) | | | 2 | | | 2 | | | | 0 | | | | | 0 | | |
| TT Bowens | | | | 3 (.595) | 4 (.643) | 1 (2.050) | 3 (1.615) | | | 1 | 2 | | 3 | 1 | 1 | | 2 | 2 | 1 | | | 3 | 1 | 5/27 @ AKR |
| Billy Cook | 6 (.507) | | | 3 (.808) | 3 (.322) | 9 (.810) | 11 (.730) | 2 (1.225) | 3 (.111) | 5 | 1 | | 6 | 3 | 3 | | 6 | | 3 | 1 | | 4 | 2 | 5/19 v ALT |
| Randy Florentino | | | | | 1 (.000) | 1 (1.000) | 1 (.200) | 5 (.600) | 9 (.167) | | 1 | | 1 | | | | 0 | | | | | 0 | | |
| Shayne Fontana | | | | 1 (.000) | 3 (.717) | | 2 (.873) | 1 (1.000) | | 2 | | | 2 | | | | 0 | | | | | 0 | | |
| Heston Kjerstad | 16 (.838) | 17 (1.116) | 7 (.922) | | | | | | | 11 | 3 | | 14 | 3 | 1 | | 4 | 10 | | | | 10 | 4 | 5/23 @ AKR |
| Mark Kolozsvary | | | 1 (.750) | 1 (.500) | 3 (.705) | | | | | | | | 0 | 1 | | | 1 | | 1 | | | 1 | 1 | 5/16 v ALT |
| Gilbert Lara | | | | | 1 (1.750) | 1 (.000) | 4 (.867) | 2 (.250) | 8 (.452) | 4 | 1 | | 5 | 2 | 1 | | 3 | | | 1 | | 1 | 1 | 5/7 v ERI |
| Coby Mayo | 1 (.400) | 26 (.928) | 14 (.952) | 1 (.200) | | | | | | 7 | 6 | | 13 | 3 | 2 | 1 | 6 | 4 | 3 | | | 7 | 3 | 5/26 @ AKR |
| Connor Pavolony | | | | | | | | 4 (.250) | 1 (.000) | | | | 0 | | | | 0 | | | | | 0 | | |
| Erison Placencia | | | | | | | | 1 (.500) | 1 (.333) | | | | 0 | | | | 0 | | | | | 0 | | |
| Cesar Prieto | 14 (.763) | 1 (1.500) | 17 (.946) | 9 (.990) | | | | | | 11 | 5 | 1 | 17 | 2 | 1 | 1 | 4 | 2 | 1 | | 1 | 4 | 2 | 5/18 v ALT |
| John Rhodes | | | 2 (.543) | 11 (.858) | 14 (.573) | 3 (.899) | | | | 6 | | | 6 | 4 | 1 | | 5 | | 2 | | | 2 | 2 | 5/23 @ AKR |
| Ramon Rodriguez | | | 1 (2.083) | 1 (2.333) | 3 (.091) | | 4 (.393) | 5 (.801) | 2 (1.000) | 2 | 1 | | 3 | | | | 0 | | | | | 0 | | |
| Noelberth Romero | | | | 1 (.000) | | | 2 (.286) | 2 (.286) | 12 (.401) | 1 | | | 1 | | | | 0 | 1 | | | | 1 | | 5/13 @ HBG |
| Anthony Servideo | | | | | | 1 (.000) | 2 (.236) | 6 (.633) | 9 (.436) | 2 | | | 2 | | | | 0 | | | | | 0 | | |
| Tim Susnara | | | | | | | 1 (.000) | 5 (.192) | | | | | 0 | | | | 0 | | | | | 0 | | |
| Jacob Teter | | | | 1 (1.000) | | 3 (.666) | 9 (.268) | 9 (.531) | 1 (.500) | 3 | | | 3 | | | | 0 | | | | | 0 | | |
| Zach Watson | 5 (.768) | | 1 (.250) | 10 (.696) | 4 (1.305) | 6 (.340) | 1 (.500) | 1 (.000) | 1 (1.250) | 7 | | | 7 | 3 | 2 | | 5 | 2 | 2 | | | 4 | 1 | 5/6 v ERI |
| Donta' Williams | 1 (.000) | | | 3 (1.042) | 8 (.496) | 17 (.535) | 2 (.619) | 2 (.536) | | 2 | | | 2 | 1 | 2 | 1 | 4 | | 1 | 1 | | 2 | 1 | 5/28 @ AKR |
| Team Totals | | | | | | | | | | 66 | 20 | 1 | 87 | 23 | 14 | 3 | 40 | 21 | 14 | 3 | 1 | 39 | 17 1 | |

FIELDING STATISTICS

| LF | CF | RF |
|--|--|---|
| Name G GS A E John Rhodes 14 14 1 1 Billy Cook 8 7 1 0 Donta' Williams 7 7 0 0 Zach Watson 7 6 0 0 Shayne Fontana 3 3 1 0 Heston Kjerstad 2 2 0 1 Isaac Bellony 2 2 1 0 Noelberth Romero 1 1 0 0 | Fid% Name G GS A E Fid% .958 Donta' Williams 22 21 0 1 .976 1.000 Zach Watson 16 15 1 .978 1.000 Billy Cook 7 7 1 0 1.000 1.000 Jointa' Williams 22 21 0 1 .978 1.000 Jointa' Watson 16 15 1 1 .978 1.000 Jointa' Watson 7 7 1 0 1.000 1.000 Jointa' Watson 7 7 1 0 1.000 .000 | Name G GS A E Fld% Heston Kjerstad 15 15 0 0 1.000 Billy Cook 13 13 2 1.941 John Rhodes 11 11 0 0 1.000 Zach Watson 2 2 0 0 0.000 Donta' Williams 1 1 0 0 1.000 TT Bowens 1 1 0 0 1.000 |
| TT Bowens 1 1 0 0 | 1.000 SS 2B Name G GS DP Fld% Gilbert Lara 16 16 9 4 .938 Anthony Servideo 14 14 6 2 .953 Cesar Prieto 13 13 3 2 .947 Noelberth Romero 1 0 0 .000 Anthony Servideo 4 4 5 | 3 .967 5 .902 |
| Same G GS DP E Coby Mayo 35 35 5 8 Cesar Prieto 8 7 1 0 Noelberth Romero 1 1 0 0 | FId% .895 1.000 1.000 C Name G GS SB CS SB% PB E FId% ERA CI Randy Elorentino 16 14 19 3 864 2 3 981 6 13 0 | IB Name G GS DP E FId% Jacob Teter 20 19 13 1 .993 Heston Kjerstad 14 14 11 3 .972 TT Bowens 7 7 5 0 1.000 Coby Mayo 2 2 1 0 1.000 Shayne Fontana 1 1 0 0 1.000 |

| | | | | - | | | | | | |
|------------------|----|----|----|----|-------|----|---|-------|------|----|
| Name | G | GS | SB | CS | SB% | PB | E | Fld% | ERA | CI |
| Randy Florentino | 16 | 14 | 19 | 3 | .864 | 2 | 3 | .981 | 6.13 | 0 |
| Ramon Rodriguez | 15 | 14 | 11 | 3 | .786 | 1 | 1 | .992 | 3.78 | 0 |
| Tim Susnara | 6 | 6 | 2 | 0 | 1.000 | 1 | 0 | 1.000 | 2.25 | 0 |
| Connor Pavolony | 5 | 5 | 3 | 3 | .500 | 1 | 0 | 1.000 | 2.51 | 0 |
| Mark Kolozsvary | 4 | 4 | 4 | 1 | .800 | 0 | 0 | 1.000 | 2.78 | 0 |
| | | | | | | | | | | |

BATTING INFORMATION

R/R | 6'4" | 235 LBS | 5/27/1998 TT BOWENS NDFA - 2020 (CENTRAL CONNECTICUT STATE) Last Five Games H-AB RBI HR Splits (With BOW) K/BB Date BB SB Split AÙG HR 5-24 @ AKR 5-25 @ AKR 5-26 @ AKR 5-27 @ AKR .444 .227 .250 0-4 0 0 Home 0.5 2.6 0 0 0 1-3 0-4 02 Away 0 0 0 ∞ 1.4 5-27 AKR 1-4 VRHP 344 28 @ AKF 0-1 ñ RISP Career RBI Stats OPS G AVG HR 2B BB SB R .781 .768 .944 18 7 4 2021 93 .244 55 17 61 114 34 4 2022 2023 106 16 .248 126 15 45 20 51 11 66 3 ŏ 42 Career 215 .249 29 109 788 123 255 105 Highs HF Adv. State 40.0% 25.0% Pull% RB BB SB 3(2x) 1(4x) 2(5x) Oppo% 3(2x) 1(5x) 0(16x) Season 5-23 5-18 5-27 5-28 5-28 5-28 2(1x) SwStr% 16.7% 0.9 4(2x) 4(1x) 1(29x) 4(3x) 3(3x GB/FB 6-25-21 J Hitting Caree 8-4-21 | On-Base 5-19-22 5-27-23 Pit/PA 4-8-2 7-24-2 3.3 Streaks Active _1 0-3 +2 1-7 5/16-5/25 +6 5/16-5/23 11-21 +8 12-28 Lonaest -1 5/26 0-4 -1 5/26 0-4 Quick Hit:

Quick Hit: Began the season on the Bowie Injured List, and made his season debut with High-AAberdeen on a rehab assignment, going 3-for-16 at the plate with a home run and three RBI. // Entered 2023 with a career .325 average against left-handed pitching. // Had the third-most triples and fourth-most strikeouts across the Orioles system in 2022. // Went 4-for-8 with a home run and our runs batted in last postseason after winning the first-half tille with High-AAberdeen, // Began 2021 season in Single-A Delmarva, where he slashed 2371.320/.466 in 64 games, with 1 home runs and 46 runs batted in. Made debut for Aberdeen on August 7, before returning to Delmarva for a week, then joining Aberdeen for the remainder of the season and August 7, before returning to and slashed 259/.325/.446 with five home runs and time runs batted in for the IronBirds. // Signed for Orioles as an undrafted free agent after the shortened draft in 2020. // Worked out with current Orioles hitting coach and former minor league hitting coach Ryan Fuller in months leading up to his draft selection. //Played collegitately at Central Connecticut State, where he was part of two conference championship teams, coming back from ACL tears in both legs // Named top pro prospect in the New England Collegitate Basteball League in 2019, where he set a league record with 53 runs batted in, and led the league with 16 home runs.

| BILLY | COO | K | | | | | R/R Draft - 10 | 6′1″ 200 тн Rd 202 | | |
|------------|------------|-------------|--------|-------|---------|---------|---------------------|-------------------------|--------|-------|
| | | Last Five C | Games | | | | Sp | lits (With | BOW | /) |
| Date | H-A | B RBI | HR | K | BB | SB | Split | AÙG | HR | K/BB |
| 5-24 @ AKI | R 1-4 | 4 1 | 0 | 1 | 1 | 1 | Home | .238 | 4 | 2.7 |
| 5-25 @ AKI | R 0-3 | 3 0 | 0 | 0 | 0 | 0 | Away | .191 | 0 | 3.1 |
| 5-26 @ AKI | | 3 0 | 0 | 1 | 1 | 0 | VLHÝ | .214 | 1 | 2.7 |
| 5-27 @ AKI | R 2-4 | 4 0 | 0 | 1 | 0 | 0 | VRHP | .214 | 3 | 3 |
| 5-28 @ AKI | R 1-4 | 4 0 | 0 | 2 | 0 | 0 | RISP | .316 | 3 | 3 |
| | | | (| Caree | r Stats | ; | | | | |
| Yr | G | AVG | HR | RBI | OPS | S 2B | R | K | BB | SB |
| 2021 | 29 | .263 | 6 | 29 | .819 | 98 | 20 | 41 | 9 | 10 |
| 2022 | 11: | 2 .221 | 15 | 65 | .720 |) 21 | 49 | 139 | 34 | 25 |
| 2023 | 38 | .214 | 4 | 19 | .665 | 56 | 20 | 41 | 14 | 5 |
| Career | 17 | 9.227 | 25 | 113 | .727 | 7 35 | 89 | 221 | 57 | 40 |
| | | | Highs | | | | | Ad | v. Sta | its |
| | н | RBI | HR | | K | BB | SB | Pull% | 3 | 38.6% |
| Season | 3(1x) | 3(3x) | 1(4x) | 3 | (3x) | 2(1x) | 1(5x) | Oppo% | 2 | 29.5% |
| Season | 5-7 | Ś-7´ | 5-19 | | -11 | 5-17 | 5-24 | SwStr% | 5 1 | 13.1% |
| Career | 4(1x) | 9(1x) | 3(1x) | 4 | (6x) | 2(7x) | 2(5x) | GB/FB | | 0.6 |
| Career | 9-4-21 | 9-4-21 | 9-4-21 | 5-2 | 21-22 | 5-17-23 | 8-31-22 | Pit/PA | | 3.9 |
| Streaks | | Hitt | ing | | | | | -Base | | |
| Active | +3 | 5/26- | - L | 1-11 | | +3 | 5/26- | | 4-11 | |
| Longest | +5 | 5/3-5/7 | | 9-19 | | +8 | 4/6-4/16 | | 5-33 | |
| Longest | -5 | 4/15-4/20 | 0 |)-16 | | -3 | 4/23-4/25 | | 0-12 | |
| | | | | Quic | k Hit: | | | | | |

UIICK TIII: Finished with the second-most triples, fourth-most stolen bases, and sixth most strikeouts across the Orioles' system in 2022. Also finished with the seventh-most extra-base hits, eighth-most home runs and RBI, and ninth-most doubles, all with the seventh-most games played across the system. // Had best month of the season in August, where he hit :305 with five home runs, 21 RBI, seven stolen bases, and a .977 OPS. // Hit .263 (5-for-19) with a double, four RBI and three stolen bases in postseason action with High-A Aberdeen. // Began 2021 season with seven games in the Florida Complex League before being promoted to Single-A Delmarva on August 17. Batted .258 for the Shorebirds across 22 games with six home runs, 25 RBI and seven steals. Had a historic three home run, nine RBI performance, which included two grand slams, for the Shorebirds on September 4, 2021, against the Carolina Mudcats. // Regular starter all four years at Pepperdine, where he finished ninth in program history with 26 home runs, including a conference-leading 17 as a senior in 2021. Had a three-home run performance on May 22 against BYU.

DANDV ELODENTINO

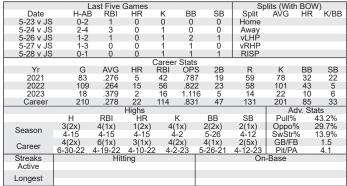
L/R | 5'11" | 182 LBS | 7/5/2000

| KANU | і Гь | JKEľ | | | | MILB FR | EE AGEN | IT - 2023 | | |
|------------|----------------|----------|--------|------|-------------|------------|-----------|------------|---------|--------|
| | L | ast Five | Games | | | | Sp | lits (Witl | h BOW | ') |
| Date | H-AE | 3 RBI | HR | Κ | BB | SB | Split | AÙG | HR | K/BB |
| 5-14 @ HBC | G 0-2 | 0 | 0 | 0 | 1 | 0 | Home | .042 | 0 | 1.2 |
| 5-18 v ALT | 0-5 | 0 | 0 | 2 | 0 | 0 | Away | .050 | 0 | 0.6 |
| 5-20 v ALT | | 1 | 0 | 0 | 0 | 0 | VLHP | .063 | 0 | 5 |
| 5-24 @ AKF | | 0 | 0 | 2 | 1 | 0 | VRHP | .036 | 0 | 0.3 |
| 5-26 @ AKF | R 3-4 | 0 | 0 | 1 | 0 | 0 | RISP | .000 | 0 | 1.5 |
| | | | (| | r Stats | | | | | |
| Yr | G | AVG | HR | RBI | OPS | | R | K | BB | SB |
| 2018 | 60 | .309 | 6 | 35 | 1.00 | | 48 | 51 | 53 | 8 |
| 2019 | | | | | .677 | | 18 | 41 | 25 | 0 2 |
| 2021 | 52 | .148 | 3 | 12 | .491 | 15 | 19 | 54 | 20 | 2 |
| 2022 | 51 | .242 | 4 | 25 | .684 | 4 3 4 2 | 24 | 44 | 21 | 2 |
| 2023 | 19 | .154 | 0 | 4 | .454 | 12 | 3 | 8 | 7 | 0 |
| Career | 222 | .234 | 15 | 97 | .716 | 3 32 | 112 | 198 | 126 | 12 |
| | | | Highs | | | | | A | dv. Sta | ts |
| | Н | RBI | ЪНR | | K | BB | SB | Pull% | 5 4 | 2.9% |
| Season | 3(2x) | 2(1x) | 0(19x) | 2(| 2x) | 2(1x) | 0(19x) | Oppo | % 3 | 5.7% |
| Season | 5-26 | 4-14 | 5-26 | 5 | -24 | 5-3 | 5-26 | SwStr | | 0.1% |
| Career | 3(10x) | 4(1x) | 2(1x) | 4(| 2x) 3-22 | 3(6x) | 1(12x) | GB/FI | | 1.2 |
| Career | 5-26-23 | 6-9-18 | 6-9-18 | 9-3 | 3-22 | 8-20-22 | 8-20-22 | Pit/P/ | 4 | 3.5 |
| Streaks | | Hitt | ing | | | | | -Base | | |
| Active | | | | | | +2 | 5/24- | | 3-7 | |
| Longest | est +1 5/6 1-3 | | | | | +3 | 4/27-5/6 | | 1-8 | |
| Longest | -9 | 5/7-5/24 | (|)-26 | | -2 | 5/18-5/20 | | 0-7 | |
| | | | | Quic | k Hit: | | | | | |

Began 2023 in Single-A Delmarva, where he went 3-for-4 at the plate with a double and 2 RBI in a single game of action on 4/14. // Claimed by the Orioles' organization off waivers from the Texas Rangers' system on 12/7/22. // Spent all of 2022 at High-A Hickory, where he hit. 242 in 51 games with four home runs and 25 runs batted in. // Spent 2021 at Single-A Down East. Hit. 148 in 52 games, with just three home runs and 12 runs batted in. // The majority of his 2019 season was played with the AL Rangers, where he hit. 243 in 39 games, and was promoted to Short-A Spokane at the end of the season, where he only featured in one contest. // Was a DSL All-Star in 2018, when he hit. 309 in 60 games, with 29 of his 59 hits joing for extra bases. // Signed by the Rangers an international free agent in July of 2017 out of San Juan De La Manguana in the Dominican Republic.

HUDSON HASKIN

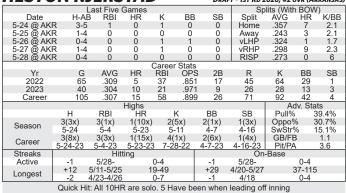
R/R | 6'2" | 200 LBS | 12/31/1998 DRAFT - 2ND RD 2020 (TULANE)



Quick Hit: Began the season with Triple-A Norfolk, where he hit .379 with two home runs in 18 games. // Missed three games after being hit by a pitch on 4/13/22. Returned on 4/19 to go 3-for-5 at the plate against Akron with a career-high six RBI and a grand slam, his fourth home run, and the first grand slam of this a slugging percentage of 1.583, thanks to a career-high three doubles on Opening Day, and a historic three home run day on the third day of the season. // Haskin's three home runs user guist the sixth time in franchise history that a Baysox player collected three home runs in a game, and the first since Tucker Nathans on 5/13/17. // Did not get to see the full 2021 season due to a thumb fracture in late August. // Previously drafted by Oakland in the 2018 draft out of high school, but elected not to sign. // Graduated from Avon Old Farms School, a notable all-male boarding school in Connecticut with many notable alumni, including 2017 World Series ByFinger School record for stolen bases at Avon Old Farms. // Swing draws comparisons to Hunter Pence, but eliminated a leg kick from his swing that was used throughout his time at Tulane.

Quick Hit:

L/R | 6'3" | 205 LBS | 2/12/1999 HESTON KJERSTAD DRAFT - 1ST RD 2020, #2 OVR (ARKANSAS)



Quick Hit: All 10HR are solo. 5 Have been when leading off inning Enters 2023 as the No. 6 overall prospect in the Orloise' system, and the 80th overall prospect in baseball, per MLB com // Went 12-for-27 (444 BA) for the Orloise in Spring Training, including hitting two home runs in his spring training debut, finishing with a team-high three. // 2022 Arizona F all League MVP, where he slashed an Organization All-Star for the Orloise and 17 RBI through 22 games for Scottsdale. // Was named an Organization All-Star for the Orloise after a successful 2022 cameping hetween Single-A Delmarva and High-AAberdeen. Missed the first two months of 2022 with a hamstring injury sustained in Spring Training. Upon activation on 6/10, hit 463 with a 1,201 OPS and 17 RBI for Delmarva in 22 games, before being promoted to Aberdeen on 7/13. Struggled to maintain torrid offensive pace with the IronBirds but finished the regular season going 9-for-31 with four exits base hits before going 6-for-23 with six RBI in six postseason contests. // Did not participate in game action each of his first two seasons with the organization, due to myocardits. U/ Did not participate in game action each of his first two seasons with the organization. // Selected second overall by the Croiles in 2020 out of Arkansas. Was a three-year starter for the Razorbacks, finishing with a career -343 BA, 2019, 2x Golden Spikes Watch List (2019, 2020), Preseason First Team All-American (2020), Freshman All-American and SEC Freshman of the Year (2018). Made College World Series with Razorbacks, including the Finals in 2018. // Selected in the 36th round of the 2017 MLB Draft by Seattle prior to deciding to play at Arkansas.

| COBY | ΜΑΥ | ' 0 | | DrA | AFT - 4T | н Rd 2020 | R/R 6' | 5″ 215 LE Stonemai | | |
|------------|---------|-------------|---------|-------|----------|-----------|-----------|-------------------------|--------|--------|
| | | Last Five (| Games | | | | Sp | lits (With | BOW | /) |
| Date | H-A | B RBI | HR | K | BB | SB | Split | AÙG | HR | ′ K/BB |
| 5-24 @ AKI | R 3-5 | 4 | 1 | 1 | 0 | 0 | Home | .273 | 1 | 2.0 |
| 5-25 @ AKI | R 0-3 | | 0 | 0 | 1 | 0 | Away | .270 | 6 | 1.6 |
| 5-26 @ AKI | R 1-4 | 2 | 1 | 1 | 1 | 0 | VLHÝ | .176 | 3 | 1.5 |
| 5-27 @ AKI | R 1-4 | 0 | 0 | 2 | 1 | 0 | VRHP | .299 | 4 | 1.9 |
| 5-28 @ AKI | R 1-4 | 0 | 0 | 2 | 0 | 0 | RISP | .300 | 0 | 1.2 |
| | | | (| Caree | r Stats | | · · | | | |
| Yr | G | AVG | HR | RBI | OPS | 5 2B | R | K | BB | SB |
| 2021 | 53 | .319 | 9 | 41 | .981 | 1 14 | 46 | 40 | 29 | 11 |
| 2022 | 104 | 19 | 69 | .782 | 2 20 | 72 | 114 | 40 | 5 | |
| 2023 | 42 | | 7 | 22 | .907 | | 24 | 46 | 25 | 0 |
| Career | 199 | .270 | 35 | 132 | .860 |) 48 | 142 | 200 | 94 | 16 |
| | | | Highs | | | | | Ad | v. Sta | its |
| | н | RBI | HR | | K | BB | SB | Pull% | | 19.5% |
| Season | 3(2x) | 4(1x) | 1(7x) | 3(| (3x) | 2(6x) | 0(44x) | Oppo% | 5 | 28.2% |
| Season | 5-24 | 5-24 | 5-26 | 5 | -23 | 5-16 | 5-28 | SwStr% | b í | 10.4% |
| Career | 3(10x) | 6(1x) | 2(3x) | 4(| (2x) | 3(2x) | 2(2x) | GB/FB | | 0.9 |
| Career | 5-24-23 | 9-15-22 | 5-19-22 | 9-1 | 8-22 | 9-11-22 | 8-6-21 | Pit/PA | | 4.2 |
| Streaks | | Hitt | | | | | | -Base | | |
| Active | +3 | 5/26- | | 3-12 | | +14 | 5/13- | | 15-53 | |
| Longest | +6 | 5/18-5/24 | | -25 | | +14 | 5/13- | | 15-53 | |
| Longest | -3 | 4/11-4/13 | 0-1 | 4, 3K | | -2 | 4/11-4/12 | 0 | -9, 2k | (|
| | | | | Quic | k Hit: | | | | | |

Quick Hit: 5 for 18 with 3 doubles for the Orioles in 2023 Spring Training, including multiple balls with an exit velo above 109 mph – one of only two Orioles to do so on record this spring. // Enters 2023 season as the 10th overall Orioles prospect and the Np. 4 bird base prospect in batchal, ptM Moat RB are, // Finishth-moat Web with the hummost of games. Also had the system's eighth-best slugging percentage last season. To zerors were fifth-most in the Orioles' system. His 7 errors for Bowie were third-most on the Baysox. // Promoted to Bowie en 6/28, but only featured in three games before being put on the IL on 7/11 through 8/0 due to back spasms. Had a career-high 6 RBI against Akron on 9/15 – had two hits on the night, including a grand slam. // Began the season with High-A Aberdeen, slashing .250/326/479 in 63 games with 13 home runs and 42 RBI. Half of his hits (32 of 64) were for extra bases. // Split time in 2021 between the FCL Orioles and Single-A Delmarva. Earned promotion to the Shorebirds on 8/17 after hitting .329 in 26 games between the FCC Orioles guads. Played 27 games in Delmarva, finding his power swing with 14 XBH and 26 RBI offa .311 average. // Attended Majory Stoneman Douglas HS in Florida, the same school that three-time All-Star Anthony Rizzo attended, in addition to Marins starting pitcher Jesus Luzardo. Mayo was originally committed to play at the University of Florida before signing.

BATTING INFORMATION

CESAR PRIETO

L/R | 5'9" | 175 LBS | 5/10/1999 INTERNATIONAL FREE AGENT - 2022

| | | ast Five | | | | | Sp | lits (With | | |
|------------|----------------|----------|------------------|---------|--------------|-------|----------|------------|-------|--------|
| Date | H-AE | | HR | ĸ | BB | SB | Split | AVG | HR | ′ K/BB |
| 5-23 @ AKI | | 0 | 0 | 0 | 0 | 0 | Home | .322 | 3 | 0.8 |
| 5-25 @ AKI | | 0 | 0 | 1 | 0 | 0 | Away | .405 | 1 | 1 |
| 5-26 @ AKI | | 0 | 0 | 1 | 1 | 0 | VLHP | .308 | 2 | 1 |
| 5-27 @ AKI | | 0 | 0 | 0 | 1 | 0 | VRHP | .376 | 2 | 0.8 |
| 5-28 @ AKI | R 1-4 | 0 | 0 | 1 | 0 | 0 | RISP | .270 | 2 | 3 |
| | | | | | r Stats | | | | | |
| Yr | G | AVG | HR | RBI | OPS | | R | K | BB | SB |
| 2022 | 115 | .273 | 11 | 57 | .718 | | 57 | 74 | 20 | 5 |
| 2023 | 41 | .360 | 4 | 17 | .903 | | 24 | 10 | 11 | 3 |
| Career | 156 | .296 | 15 Highs | 74 | .766 | 6 37 | 81 | 84 | 31 | 8 |
| | | | | lv. Sta | | | | | | |
| | н | RBI | HR 1(4x) | | K 10x) | BB | SB | Pull% | | 43.7% |
| Season | 4(1x) | 5(1x) | 2(1x) | 1(3x) | Oppo% | | 34.4% | | | |
| Ocason | 5-11 | 5-18 | 5-18 | | -28 | 4-19 | 4-25 | SwStr% | | 6.6% |
| Career | 4(3x) | 5(2x) | 2(1x) 4-22-22 | | 15x) 5-22 | 2(2x) | 1(8x) | GB/FE | | 1.6 |
| - | <u>5-11-23</u> | 5-18-23 | 4-19-23 | 4-25-23 | Pit/PA | ۱ | 3.3 | | | |
| Streaks | | Hitt | | | -Base | | | | | |
| Active | +3 | 5/26- | | -11 | | +3 | 5/26- | | 3-11 | - |
| Longest | | 4/7-4/20 | | | | +11 | 4/7-4/20 | 20 | IR | |
| Longest | -1 | 5/25 | (|)-4 | | -1 | 5/25 | | 0-4 | |
| 0. | ملليفتا المامن | J DOD OL | | 0 | I and C | | - 6 41 | | 4 - 1 | |

Quick Hit: Had B2B 3H games in 2nd and 3rd game of the season, 5 total Enters the 2023 season as the No. 18 overall prospect in the Orioles' system, per MLB Pipeline. // 2023 NRI – 3-for-14 in game action. // Hit. 186 in 10 games for Scottsale in the 2022 Arizona Fall League, with five of his ten hits being for extra bases. // Tenth in Orioles' system in overall average and fifth in doubles. // 22 doubles for Bowie was third-highest total on Baysox in 2022. // Hit. 221 overall vs LHP and. 285 vs RHP. // Spent nine days on the Injured List in early May with a Grade 1 Hamstring Sprain. // 2022 was his professional season in America. Opened the year with High-A Aberdeen, and slashed 340/381/.619 with seven home runs and 20 RBI in 25 games. Finished his stint in High-A with a 10-game hit streak. Upon promotion, saw his average drop each of his four months in Bowie starting in June, going from. 281 to hitting, 163 in September, but maintained steady power numbers, despite being heralded as more of a contact hitter prior to signing with the Orioles. // Played for parts of four seasons in the Cuban National Series, the primary professional league in the country. He played most of his career with Elefantes de Cienfuegos in his hometown. In his complete foreign career, he slashed .370/.433/.520 with 11 home runs and 29 runs driven in over 157 games. He was amid a league-corod 44-game hitting streak when his career in Cuba ended upon defecting. // Played with the Cuban National Team Grive Load In Mainto complete the 2021 Olympic Baseball Qualifiers. // Upon arriving in the United States, trained with 10-year MLB vet Andres Blanco as a fielding coach. Quick Hit: Had B2B 3H games in 2nd and 3rd game of the season, 5 tota

| ANTHONY SERVIDEO L/R 5'10" 175 LBS 3/11/199 Drak FT - 3pk RD 2020 (MISSISSIPP | | | | | | | | | | | | | | |
|---|---------|-----------|---------|-----------|---------------|------|-----------|------------|--------|-------|--|--|--|--|
| | | Last Five | Games | | | | Sp | lits (With | BOW | () | | | | |
| Date | H-AI | B RBI | HR | K E | BB : | SB | Split ' | AÙG | HR | K/BB | | | | |
| 5-20 v ALT | | | 0 | | 0 | 0 | Home | .194 | 0 | 4.4 | | | | |
| 5-21 v ALT | | | 0 | 2 | 1 | 0 | Away | .130 | 0 | 00 | | | | |
| 5-23 @ AKI | R 0-4 | 0 | 0 | 3 | 0 | 0 | VLHP | .200 | 0 | 4.5 | | | | |
| 5-24 @ AKI | | 1 | 0 | | 0 | 0 | VRHP | .159 | 0 | 9.3 | | | | |
| 5-25 @ AKI | R 1-3 | 0 | 0 | | 0 | 0 | RISP | .000 | 0 | 4 | | | | |
| | | | | areer Sta | | | | | | | | | | |
| Yr | G | AVG | HR | | | 2B | R | K | BB | SB | | | | |
| 2021 | 20 | 0 .246 0 | | | 00 | 4 | 24 | 26 | 28 | 4 | | | | |
| 2022 | 24 | .123 | 1 | | 59 | 1 | 6 | 33 | 16 | 0 | | | | |
| 2023 | 29 | .161 | 1 | | 32 | 4 | 16 | 54 | 17 | 0 | | | | |
| Career | 73 | .172 | 2 | 17 .5 | 90 | 9 | 46 | 113 | 61 | 4 | | | | |
| | | | Highs | | | | | | v. Sta | | | | | |
| | н | RBI | HR | K | B | | SB | Pull% | | 7.5% | | | | |
| Season | 2(3x) | 2(1x) | 1(1x) | 4(2x) | 4(1 | | 0(29x) | Oppo% | | 25.0% | | | | |
| Jeason | 5-11 | 4-21 | 4-21 | 5-24 | 5-1 | | 5-25 | SwStr% | | 4.1% | | | | |
| Career | 3(1x) | 3(1x) | 1(2x) | 5(1x) | 4(1 | | 1(4x) | GB/FB | | 1.4 | | | | |
| - | 5-23-21 | 5-23-21 | 4-21-23 | 8-18-22 | <u>2 5-18</u> | 3-23 | 5-23-21 | Pit/PA | | 4.4 | | | | |
| Streaks | | Hitt | | | | | | -Base | | | | | | |
| Active | +1 | 5/25- | | -3 | + | | 5/25- | | 1-3 | | | | | |
| Longest | +3 | 5/3-5/11 | | -12 | +; | | 5/3-5/11 | | | | | | | |
| Longest | -3 | 5/21-5/24 | 0 | -10 | -2 | 2 | 5/23-5/24 | | 0-8 | | | | | |

Quick Hit:

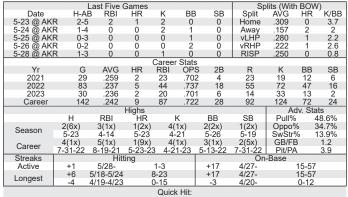
Quick Hit: Began season in Single-A Delmarva. // Last season, was promoted to Delmarva on 6/21/22 but was placed on injured list after just nine Single-A Deamost was promoted to Delmarva on 6/21/22 but was placed on season with FCL Orioles. // Spent all of 2021 with Single-A Delmarva but was limited to 20 games after being placed on the 7-day injured list on 6/6 and transferred to the 60-day injured list on 7/28 after having sports hernia surgery - ending his season. // Drafted by the Orioles out of Ole Miss, where he was two-year collegiate teammates with Baysox plicher Houston Roth. 2020 Second Team All-American after ranking top-10 nationally with 24 walks (2nd) and a. 575 on-base percentage (10th). 2018 SEC All-Freshman Team selection. // Played on 2019 Hyannis Harbor Hawks in the Cape Cod Collegiate Summer League with fallow Orioles prospect Jordan Westburg. // Grandfather, Curt Blefary, had 8-year MLB career that included a 1965 AL Rookie of the Year award and 1966 World Series championship with the Baltimore Orioles.

| TIM S | USN/ | ARA | | | | | L/R 5' | 10" 185 MILB FRI | | | |
|------------|---------|-------------|---------|--------|--------------|---|-----------|-------------------------|---------|--------|--|
| | | Last Five (| Games | | | | Sp | lits (With | 1 BOW |) | |
| Date | H-AI | B RBI | HR | K | BB | SB | Split | AÙG | HR | ′ K/BB | |
| 5-21 v ALT | 0-3 | 0 | 0 | 0 | 0 | 0 | Home | .000 | 0 | 00 | |
| 5-23 @ AK | | | 0 | 1 | 0 | 0 | Away | .071 | 0 | 4 | |
| 5-25 @ AK | | | 0 | 0 | 0 | 0 | VLHÝ | .000 | 0 | 0 | |
| 5-27 @ AK | | | 0 | 2 | 1 | 0 | VRHP | .053 | 0 | 5 | |
| 5-28 @ AK | R 0-3 | 0 | RISP | .000 | 0 | ~~~~~~~~~~~~~~~~~~~~~~~~~~~~~~~~~~~~~~~ | | | | | |
| | | | (| Caree | r Stats | | | | | | |
| Yr | G | AVG | HR | RBI | OPS | S 2B | R | K | BB | SB | |
| 2017 | 36 | .210 | 7 | 36 | 20 | 0 | | | | | |
| 2018 | 78 | .236 | 4 | 40 | .676 | | 32 | 78 | 37 | 1 | |
| 2019 | 74 | .170 | 4 | 24 | .508 | | 26 | 82 | 31 | 2 | |
| 2021 | 35 | .241 | 3 | 9 | .706 | | 9 | 47 | 15 | 0 | |
| 2023 | 6 | .050 | 0 | 2 | .145 | 5 0 | 0 | 5 | 1 | 0 | |
| | | | Highs | | | | | A | dv. Sta | ts | |
| | н | RBI | HR | | K | BB | SB | Pull% | | 1.5% | |
| Season | 1(1x) | 1(2x) | 0(6x) | 2(| (1x) | 1(1x) | 0(6x) | Oppo? | | 3.1% | |
| Season | 5-27 | 5-23 | 5-28 | | -27 | 5-27 | 5-28 | SwStr | | 2.7% | |
| Career | 4(1x) | 3(2x) | 1(11x) | | (2x) 2-21 | 3(1x) | 1(3x) | GB/FE | 3 | 2.3 | |
| - | 6-26-18 | 7-16-18 | 7-16-21 | 7-8-19 | Pit/PA | ۱ | 3.5 | | | | |
| Streaks | | Hitt | ing | | | | | -Base | | | |
| Active | -1 | 5/28- | | 0-3 | | -1 | 5/28- | | 0-3 | | |
| Longest | +1 | 5/27 | | 1-3 | | +1 | 5/27 | | 1-3 | | |
| Longest | -4 | 5/19-5/25 | 0 | -14 | | -4 | 5/19-5/25 | | 0-14 | | |
| | | | | Ouic | k Hit | | | | | | |

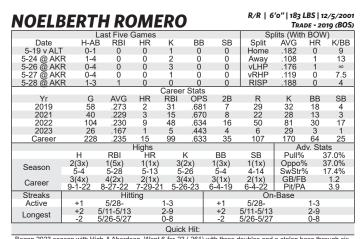
First game caught in Orioles organization (and first game caught since 2021) was Bowie's 12th no-hitter. // Had not played in MiLB since a stint with the Cubs organization, when he was signed in June of 2021 as a minor league free agent and finished out the season at Double-A Tennessee. Committed three errors and allowed five passed balls in 30 games, while catching 11 of 42 attempted steals against him. // Prior to signing with Chicago, spent three seasons with the Diamondbacks organization from 2017-2019. // Split time between Advanced-A Visalia and Full-A Kane County in 2019, hitting, 172 with four home runs and 20 RBI in 61 Advanced-A contests. // Spent all of 2018 with Full-A Kane County and 2017 with Short A Hillsboro. // Originally drafted by Arcona in th 8th round of the 2017 draft out of Oregon. // Started the majority of his three seasons for the Ducks with a .248 career average with 25 doubles, seven home runs, and a .346 on-base percentage. // Was drafted in the 34th round of the 2014 draft by the San Francisco Giants, but elected to attend Oregon.

JOHN RHODES

R/R | 6'0" | 200 LBS | 8/15/2000 DRAFT - 3RD RD 2021 (KENTUCKY)



Quick Hit: Hit the Injured List over the first half of May atter falling a ball of of his thigh. // Ranked as the No. 21 overall prospect in the Orioles' system entering the 2023 season, per MLB Pipeline. // Went 17-for-90 (189) with 9 RBI for the Baysot in 25 games to close last season, First Double-A hit was an RBI triple. // Promoted from High-A Aberdeen ahead of August after slashing 259/389/428 in 58 games. hitting five home runs, 35 RBI, and going 16-for-16 in stolen base attempts. // Roommates with Colton Cowser at High-A Aberdeen, revealed to Orioles reporters that Cowser was taking up the entire kitchen table while constructing a Lego Milenium Falcon from Star Wars. // Spent 2021 in the FCL as well as with Low-A Delmarva, but only appeared in 29 total games following his draft. // Spent two seasons at the University of Kentucky, and slashed. 294/.417/.548 in 69 games with 12 home runs and 55 RBI. // Was eligible for the draft after just two collegitate seasons when MLB moved the 2021 Draft from June to July, allowing his birthday to come before the 8/27 cutoff point. // National Co-Freshman of the Year in 2020, where he was second in the nation with 10 doubles, in addition to hitting. 426 with 19 RBI in just 17 games. // Was a clatcher until he broke his back his freshman year of high school and was told he could never cath again. 17 games. // catch again.



Quick Thi: Began 2023 season with High-A Aberdeen. Went 6-for-23 (.261) with three doubles and a stolen base through six games. // Spent all of 2022 at Single-A Delmarva. Hit. 309 against left-handed pitching in 2022 (17-for-55). Played across the infield with five starts at first base, 29 starts at second base, 14 starts at shortstop, and 43 starts at third base. However, his 12 errors were second-most on Shorebirds. // Injured at the end of the 2021 season playing for the FCL Orioles, ending his season on 97. // Was acquired by Baltimore in July of 2019 alongside OF Eli Prado when the Orioles sent RHP Andrew Cashner to the Boston Red Sox. Split time in 2019 between the Dominican Summer League teams for both the Orioles and Red Sox organizations. // Signed by the Red Sox in July of 2018 as an international free agent out of Caracas, Venezuela

DONTA' WILLIAMS

L/L | 5'10" | 185 LBS | 6/30/1999

| | I | _ast Five | Games | | | | Sp | lits (With | BOW | /) | | | | |
|------------|---------------|-------------|------------------------|---------------|-------------|---------|---------|------------|-----|-------|--|--|--|--|
| Date | H-AE | 3 RBI | HR | K | BB | SB | Split | AVG | HR | K/BB | | | | |
| 5-21 v ALT | | | 0 | 2 | 0 | 0 | Home | .095 | 0 | 2.7 | | | | |
| 5-23 @ AK | | | 1 | 0 | 2 | 1 | Away | .227 | 2 | 1.7 | | | | |
| 5-26 @ AK | | | 0 | 0 | 1 | 0 | VLHĎ | .148 | 0 | 7 | | | | |
| 5-27 @ AK | | | 0 | 3 | 0 | 0 | VRHP | .150 | 2 | 1.9 | | | | |
| 5-28 @ AK | R 1-3 | RISP | .179 | 1 | 3.6 | | | | | | | | | |
| | | | | | | | | | | | | | | |
| Yr | G | AVG .291 | HR 0 | RBI 11 | OPS .801 | 2B 4 | R | K | BB | SB | | | | |
| 2021 | 27 | 28 | 17 | 23 | 5 | | | | | | | | | |
| 2022 | 89 | .223 | 5 | .706 | 15 | 51 | 87 | 55 | 23 | | | | | |
| 2023 | 34 | .150 | 2 | 17 | .552 | | 18 | 42 | 19 | 7 | | | | |
| Career | 150 | .219 | 7 | 73 | .690 | 23 | 97 | 146 | 97 | 35 | | | | |
| | | | | v. Sta | ts | | | | | | | | | |
| | н | RBI | THR | K | | BB | SB | Pull% | 4 | 15.5% | | | | |
| Season | 2(2x) 5-23 | 4(1x) | 1(2x) | 3(3) | x) | 2(4x) | 1(7x) | Oppo% | | 31.8% | | | | |
| Season | 5-23 | 4-19 | 5-28 | 5-2 | | 5-23 | 5-28 | SwStr% | | 13.5% | | | | |
| Career | 3(4x) | 4(2x) | 1(7x) | 3(8) 5-27- | x) | 4(1x) | 2(4x) | GB/FB | | 2.1 | | | | |
| - | 8-17-22 | 4-19-23 | <u>5-28-23</u> ting | 5-27- | -23 | 9-7-21 | 6-5-22 | Pit/PA | | 4.3 | | | | |
| Streaks | | | -Base | | | | | | | | | | | |
| Active | +1 | 5/28- | +1 | 5/28- | | 1-3 | | | | | | | | |
| Longest | +3 | 4/6-4/10 | +6 | 4/14-4/23 | | 4-16 | | | | | | | | |
| Longest | -5 | 5/3-5/10 | 0 | -19 | | -2 | 5/5-5/6 | | 0-8 | | | | | |
| | | | | Quick | Hit | | | | | | | | | |

UIICK HII: Fifth-most steals across the Orioles' system in 2022. // Promoted to Bowie on September 16 from High-A Aberdeen. Homered to right-center field on the very first pitch he saw in Double-A and drew a season-high three walks in the same game. Also doubled the final game of the regular season. Spent his first 86 games with High-A Aberdeen, slashing. 222./349/.342 with four home runs and 42 RBI. Also stole 23 bases in 28 attempts. // Appeared in 21 games with Single-A Delmarva in his draft year, slashing 286/.343/.364 // Three-year starter at the University of Arizona, named an ABCA First Team All-American in his final season after hitting. 342 in 62 games with eight home runs and 49 RBI, while also drawing 50 walks and striking out only 40 times. Two-time Pac-12 All-Defensive Team (2019, 2021).

MISCELLANEOUS STATISTICS

| Split Records |
|---------------|
|---------------|

SINGLE-GAME HIGHS - TEAM

| | | Ovr | Home | Away | | | | Bov | /ie | | | | | | O | opone | nt | | | | | Теа | ams C | ombir | ned | | |
|----------|-----------------------|--------------|------|------------|-------|-------------------|-------------|----------------|-----|--------------|----------|------|--------------|----------|------|------------|---------|-----------|-----------|------------|--------------|--------------|-------|-----------|----------------|----------|--------------|
| | <3R Scored | 2-15 | 2-6 | 0-9 | | | | at PGS | | Away | | | at | PGS | | | | Away | | | at | PGS | | | Av | vay | |
| | 3-9R Scored | 12-11 | 5-8 | 7-3 | | Runs | 12 (1 | 1x 5-04 vERI) | 11 | (1x 5-11 v | HBG |) 1 | 13 (1x : | 5-18 v | ALT) |) 8 | 3 (2x 5 | 5-14 v | /HBG) | 2 | 24 (1x 5 | 5-18 vA | LT) | 13 (| (1x 5- | 11 vH | IBG) |
| | >9R Scored | 2-1 | 1-1 | 1-0 | | Hits | 16 (1 | lx 5-04 vERI) | | (1x 5-11 v | | | 16 (1x 🗄 | 5-18 v | ALT) |) . | 11 (1x | 4-21 | vALT) | 2 | 28 (1x 5 | 5-18 vA | LT) | 23 (| (1x 5- | 11 vH | IBG) |
| | <10 Hits | 11-24 | 6-12 | 5-12 | | Fewest Hits | 4 (2 | x 4-29 vRIC) | 2 (| 1x 5-14 vł | HBG) | | 0 (1x 5 | -19 v/ | ALT) | | 4 (3x 5 | 5-26 \ | /AKR) | | 6 (1x 4 | -29 vRI | C) | 8 (| (1x 4- | 18 vA | LT) |
| | ≥10 Hits | 5-3 | 2-3 | 3-0 | | Doubles | | x 5-04 vERI) | | 2x 5-23 v/ | | | 5 (2x 5 | | | | 3 (3x 5 | | | | | -04 vEF | | | 1x 5-1 | | |
| OFFENSE | W/o a HR | 2-13 | 2-6 | 0-7 | | Triples | | x 5-16 vALT) | , | 1x 5-11 vł | | | 1 (4x 4 | | | | 1 (2x 4 | | / | | , | -16 vAL | / | , | 1x 5-1 | | , |
| EN | | 14-14 | | 8-5 | | Home Runs | | x 5-18 vALT) | | 2x 5-23 v/ | | | 4 (1x 5 | | | | 3 (1x 4 | | | | · · | -07 vEF | / | | 1x 5-2 | | |
| FF | <10 Strikeouts | | 5-9 | 3-8 | | GIDP | | x 5-05 vERI) | | (4x 4-23 v | | | 3 (1x 5 | | | | 3 (1x 5 | | | | | -07 vEF | | | 1x 5- 1 | | |
| 0 | ≥10 Strikeouts | | 3-6 | 5-4 | | K, Batters | | 2x 4-27 vRIC) | | (1x 5-24 v | | / | 13 (4x ! | | | | · · | | vAKR) | / I | · · | 5-19 vA | / | | (1x 5- | | , |
| BOWIE | | 11-22 | | 4-11 | F | Fewest K, Batters | | x 5-20 vALT) | , | 2x 5-25 v/ | | _ | 3 (1x 5 | | | | 5 (1x 4 | | / | | , | 5-04 vE | ' | | (1x 4-: | | |
| N N | ≥5 Walks | 5-5 | 1-4 | 4-1 | | BB, Batters | | x 5-18 vALT) | | (1x 4-19 v | | · . | 9 (1x 5 | | | | | | /HBG) | | | 5-18 vA | | | (1x 4· | | , |
| BC | W/o a SB | 7-19 | | 3-8 | F | ewest BB, Batters | | x 5-19 vALT) | , | 2x 5-13 vł | | | 1 (3x 5 | | | | 2 (1x 4 | | | | , | -11 vAK | / | , | (1x 4-: | | , |
| | With a SB | 9-8 | 4-4 | 5-4 | | HBP | | 2x 5-19 vALT) | | 1x 4-06 vł | | | 1 (6x 5 | | | | 2 (1x 5 | | | | | -06 vEF | | | 2x 4-0 | | |
| | W/o an E | 6-9 | 3-4 | 3-5 | | Stolen Bases | | x 4-25 vRIC) | | 1x 4-07 vł | | | 2 (4x 5 | | | | | | /HBG) | | | -25 vRI | | | (1x 4-: | | |
| | | 10-18 | | 5-7 | | Caught Stealing | | x 4-25 vRIC) | , | 7x 5-27 v/ | | | 1 (2x 5 | | | | 2 (1x 4 | | | | · · | -25 vRI | / | (| 4x 5-0 | | , |
| | <3R Scored | 11-1 | | 6-1 | | Errors | 5 (1 | x 4-27 vRIC) | 3 (| (1x 4-20 v | ALT) | | 3 (2x 5 | i-02 vl | ERI) | | 2 (2x 5 | 5-27 \ | /AKR) | | 5 (2x 4 | -29 vRI | C) | 4 (| 1x 5-2 | 24 vA | KR) |
| | 3-9R Scored | 5-22 | | 2-11 | 1.000 | GEST HIT STREAKS | | | | | | | | | | | | | | | | | | | | | |
| | >9R Scored | 0-4 | 0-4 | 0-0 | | | | | | | | | | | | | | | | | | | | | | | |
| OFFENSE | | 16-17 | | 8-9 | G | PLAYER | DATES | STATS | | RUNS B | y Ini | NING | | | | | | | | | | | | | | | |
| E | ≥10 Hits | 0-10 | | 0-3 | 12 | Heston Kjerstad | 5/11-5/25 | 19-49/2 HR/7 R | | | | | 0 1 | 0 | | 411 | | | 011 | | 70 | 011 | 01 | | 4.011 | 1. | T () |
| Ľ | W/o a HR | 8-5 | 3-1 | 5-4 | 11 | Cesar Prieto | 4/7-4/20 | 20-45/1 HR/7 R | | Inning | 1: | | 2nd 17 | 3r 24 | | 4th 23 | | 5th 26 | 6th 38 | | 7th 27 | 8th 17 | 9t | | 10th 4 | | Total 197 |
| | With a HR | 8-22 | | 3-8 | 10 | Cesar Prieto | 5/2-5/12 | 20-40/2 HR/5 R | | Opp Bowie | | 2 | 15 | 15 | | 23 | | 20 19 | 35 | | 15 | 21 | 6 | | 4 | | 178 |
| N. | <10 Strikeouts | | | 3-8 | 7 | | 5/16-5/24 | 9-19/1 HR/5 R | | Diff | | 5 | -2 | -9 | | 4 | | -7 | -3 | | -12 | 4 | 1 | | -4 | | -19 |
| NE | ≥10 Strikeouts | | | 5-4 | 6 | Zach Watson | 4/18-4/25 | 9-23/1 HR/7 R | BI | | | - | | | - | | | | | | | | | - | | | |
| ō | | 14-14 | | 7-4 | | | | | | | | | | | | | | | | | | | | | | | |
| OPPONENT | ≥5 Walks W/o a SB | 2-13 9-10 | | 1-8 5-2 | | | | | | STATIST | | | | | | | | | | | | | | | | | |
| 0 | With a SB | 9-10 7-17 | | 3-10 | | GEST SCORELESS S | | | | JIAIISI | ics i | | | | | | | | | | | | | | | | |
| | With a SB W/a an E | 6-18 | | 3-10 | IP | PLAYER | DATE | S STATS | | | | AVG | OPS | | HR | | | | | Sv/O | | WHIP | Κ | BB | HR | SB | BAA |
| | With an E | 10-18 | | 5-2 | 13.0 | Chayce McDermo | ott 4/6-4/* | 18 4H, 7BB, 17 | κ | Overall | 43 | .238 | | | | | | | 6-27 | | 3.99 | 1.34 | | 183 | 49 | 39 | .227 |
| 0 | | 13-11 | | 7-6 | 9.0 | Justin Armbrueste | er 5/10-5/ | 16 4H, 1BB, 6 | ĸ | APR MAY | 19 24 | .213 | .637 .759 | | | 162 206 | | | | 4/7 7/8 | 3.43 4.43 | 1.25 1.42 | | 73 110 | 20 29 | 18 21 | .216 .236 |
| E | Outhit by Opp | | | 1-6 | | | | , , , | | JUN/22 | | .256 | | | | | | | | 8/13 | 4.43 | 1.42 | 232 | 76 | 29 31 | 21 | .236 |
| 3IN | 3R Games | 1-10 | 1-2 | 0-1 | 8.0 | Cade Povich | 4/21-5 | /5 2H, 2BB, 15 | ĸ | | 23 | .233 | .778 | | | | 83 | | | 8/10 | 3.21 | 1.13 | 226 | 60 | 26 | 17 | .202 |
| ME | 2R Games | 2-6 | 0-6 | 2-0 | | | | | | AUG/22 | | .265 | .790 | 178 | | | | | | 9/14 | 4.16 | 1.27 | 251 | 105 | 32 | 22 | .226 |
| COMBINED | 1R Games | 2-0 5-8 | 4-1 | 1-7 | | | | | | SEP/22 | 16 | .218 | .692 | 76 | 18 | 171 | 72 | 5 (| 6-10 | 3/6 | 4.48 | 1.27 | 155 | 45 | 21 | 12 | .242 |
| J | In Games | 0-0 | | 1-1 | 1 | | | | | | | | | | | | | | | | | | | | | | |

| Comeback Wins in Last Two In | ININGS | Shutouts | | | | Single-Game Highs - Individuals | | | | | | | | | |
|-------------------------------|--------------------------------|----------------------|----------------|-------------|------|---------------------------------|----------|--------------------|------|-----|--|--|--|--|--|
| DATE OPP DOWN FINAL | HOW | DATE OPP W/L FINAL | PITCHERS (V | VP BOLD) | | | Stat | Player | Date | Орр | | | | | |
| | | 4/6 HFD W/1 8-0 | Armbruester. | McDermott | | Hits | 4 (1x) | Cesar Prieto | 5/11 | HBG | | | | | |
| | | 4/29 RIC W/2 1-0 | Povich. Give | ne Elliott | | 2B | 2 (7x) | TT Bowens | 5/23 | AKR | | | | | |
| | | | | -, | | 3B | 1 (9x) | Billy Cook | 5/27 | AKR | | | | | |
| | | 5/14 HBG L/1 8-0 | Rutledge | , Pena | | HR | 1 (39x) | Donta' Williams | 5/28 | AKR | | | | | |
| | | 5/19 ALT W/3 4-0 | McDermott, Ho | ffman, Luca | s | BB | 4 (1x) | Anthony Servideo | 5/18 | ALT | | | | | |
| | | 5/24 AKR W/4 9-0 | Stallings, \ | /an Loon | | K | 4 (4x) | Anthony Servideo | 5/24 | AKR | | | | | |
| | | 0/21 / 444 (10/1 0 0 | otannigo, t | an Loon | | SB | 1 (27x) | Donta' Williams | 5/28 | AKR | | | | | |
| | | | | | | R | 3 (5x) | Heston Kjerstad | 5/24 | AKR | | | | | |
| | | | | | | RBI | 5 (1x) | Cesar Prieto | 5/18 | ALT | | | | | |
| BLOWN GAMES IN LAST TWO INNI | NGS | WALK-OFF PLAYS | | | | TB | 9 (1x) | Cesar Prieto | 5/11 | HBG | | | | | |
| DATE OPP LED FINAL | HOW | DATE OPP W/L FINAL | Batter/Run | Pitcher | Play | | Stat | Player | Date | Орр | | | | | |
| 4/8 HFD 5-3/M8 6-5/10 2 UEF | in 9th Walk Off Loss in 10 | 4/8 HFD L/1 6-5/10 | Palma/Goodman | Elliott | 1B | IP | 6.0 (2x) | Justin Armbruester | 5/16 | ALT | | | | | |
| 4/0 HFD 3-3/1010 0-5/10 2 UEF | CITIOLII, WAIK-OII LOSS III 10 | | | EIIIOU | | BB | 6 (1x) | Chayce McDermott | 5/25 | AKR | | | | | |
| | | 4/23 ALT L/2 5-4 | Sanchez/Macias | Strowd | SF8 | K | 10 (2x) | Cade Povich | 5/11 | HBG | | | | | |

Antuna/Cluff

Rhodes/Prieto

5/13 HBG L/3 3-2

5/16 ALT W/1 4-3

2 (7x) 91 (1x)

58 (1x)

Largest Crowd9469ERI5/6Longest Game3:01ALT5/18

Houston Roth

Garrett Stallings

Garrett Stallings

Stat Opp Date

5/20

5/18

5/18

ALT

ALT

ALT

HR

Pitches

Strikes

E5

WP

Charles

Minaya

| THE LAST TIME IT HAPPENE |
|--------------------------|
|--------------------------|

| Baysox Complete Game (9 innings) | Michael Baumann vs. RIC, 8/14/19 | Opponent's Three Home Run Game | Dylan Cozens (REA), 8/3/16 |
|--------------------------------------|---|---------------------------------------|---|
| Opponent's Complete Game (9 innings) | Sean Brady (ALT), 8/23/19 | Baysox Back-to-Back Home Runs | Coby Mayo (Solo) and Cesar Prieto @ HBG, 5/11/23 |
| Baysox CG Shutout | Michael Baumann vs. RIC, 8/14/19 | Opponent's Back-to-Back Home Runs | Elehuris Montero and Coco Montes vs. HFD, 7/25/21 |
| Opponent's CG Shutout | Chance Kirby (ERI), 5/27/22 (5 Innings) | Baysox Back-to-Back-to-Back Home Runs | Hudson Haskin (GS), Shayne Fontana, and Dylan Harris vs. AKR, 4/19/22 |
| Both teams score 10+, Game | 5/18/23 vs ALT (L, 13-11) | Baysox Walk-Off Home Run | Colton Cowser vs. Altoona, 8/28/22 |
| Baysox No-Hitter | Michael Baumann vs. Harrisburg, 7/16/19 | Opponent's Walk-Off Home Run | Logan O'Hoppe @ REA, 5/15/22 |
| Opponent's No-Hitter | Jimmy Journell (New Haven), 9/2/01 - G1 | Baysox Leadoff Home Run | Heston Kjerstad @ HBG, 5/11/23 |
| Baysox No-Hitter, Combined | Chayce McDermott, Nolan Hoffman, Easton Lucas vs. ALT 5/19/23 | Opponent's Leadoff Home Run | Liover Peguero (ALT), 5/20/23 |
| Opponent's No-Hitter, Combined | L. Severino, S. Semple, R. Marinaccio @ SOM, 8/8/21 | Baysox Pinch Hit Home Run | Malquin Canelo @ RIC, 7/30/21 |
| Baysox CG One-Hitter | Brandon Erbe vs. HBG, 9/5/09 - G1 | Opponent's Pinch Hit Home Run | Kevin Mahar (REA), 6/24/10 |
| Opponent's CG One-Hitter | Mitch Keller (ALT), 9/7/17 | Baysox Five-Hit Game | Cedric Mullins @ HBG, 9/7/19 (WDCS Game 4) |
| Baysox CG Two-Hitter | Terry Doyle @ AKR, 7/3/15 | Opponent's Five-Hit Game | Joey Terdoslavich (BNG), 7/25/18 |
| Opponent's CG Two-Hitter | Chance Kirby (ERI), 5/27/22 (5 Innings) | Baysox Triple Play | vs. HBG, 6/29/00 (7th) |
| Baysox Hit for the Cycle | Cedric Mullins @ HBG, 9/7/19 (WDCS Game 4) | Opponent's Triple Play | AKR, 7/3/09 (4th) |
| Opponent's Hit for the Cycle | Josh Satin (BNG), 6/24/11 | Six-Game Sweep, Home | vs. REA, 5/11 - 5/16/21 |
| Baysox Two Home Run Game | Connor Norby at ERI 8/30/22 | Six-Game Sweep, Road | @ HBG 8/2 - 8/7/22 |
| Opponent's Two Home Run Game | Julio Rodriguez (ERI), 5/3/23 | Opponent Six-Game Sweep, Home | None |
| Baysox Three Home Run Game | Hudson Haskin vs. RIC 4/10/22 | Opponent Six-Game Sweep, Road | None |

TEAM INFORMATION

TRANSACTIONS 161 IN 2022 First Half Transac Add RHP Kyle Bradish (Major League Rehab Assignment) Add C Randy Florentino from Single-A Delimarva Remove C Channo Pavolovij (Jured List) Add INF Nor-Benth Romeno from High-A Aberdeen Remove RHP Kyle Bradieh (Rehab Fektumed to Baltimore Orioles) Remove INF Gilbert Lara to Triple-A Norfolk Add INF Antonovy Sended from Single-A Delmarva Remove LHP Antonio Velaz (Development List) Add RHP Mychal Givens (Major League Rehab Assignment) Add RHP Gibert Lara from Triple-A Norfolk Remove NF Aohn Rhodes (Jingle-A Delmarva Add RHP Gibert Lara Triple-A Norfolk Remove RHP Onlen Tale Rehab transferred to Triple-A Norfolk Remove RHP Dillon Tale Rehab transferred to Triple-A Norfolk Remove RHP Dillon Tale Rehab transferred to Triple-A Norfolk Remove RHP Dillon Tale Rehab transferred to Triple-A Norfolk Add C dark Kolozsavy (Triple-A Norfolk) Remove RHP Dillon Tale Rehab transferred to Triple-A Norfolk Add C Jann Rhodes from the Injured List Remove RHP Dillon Tale Rehab transferred to Triple-A Norfolk Add C Gark Kolozsavy (Triple-A Norfolk) Remove RHP Dillon Tale Rehab transferred to Triple-A Norfolk) Remove RHP Dillon Tale Rehab transferred to Triple-A Norfolk) Remove RHP Mychal Givene (Triple-A Norfolk) Remove RHP Mychal Givene (Triple-A Norfolk) Remove RHP Mychal Givene (Triple-A Norfolk) Remove RHP Jensen Eiliot (Injured List) Add U HT Erison Pleacencia from the Duvels) Add U HT Erison Pleacencia Rehab transferred to Triple-A Norfolk) Remove RHP Jensen Eiliot (Injured List) Remove RHP Jensen Eiliot (Injured List) Remove NF Aedien Ymm Triple-A Norfolk) Remove NF Aedien Ymm Tripl Second Half Transactions Date First Half Transactions # Date 4/14 4/16 4/16 4/18 4/18 4/19 4/24 4/24 4/25 10 11 12 13 14 15 16 17 18 19 20 21 22 24 25 26 27 28 29 30 31 23 33 34 4/25 4/27 5/4 5/4 5/9 5/9 5/9 5/9 5/10 5/10 5/10 5/11 5/11 5/13 5/13 5/13 5/16 5/16 5/16 5/18 5/18 5/19 5/19 5/20 5/23 5/26 5/26

| Award Winners | | | | EJECTION | IS | | |
|-----------------|---------------------|-------|----------------------------------|----------|-------------|----------------|--------------------------------|
| PLAYER | AWARD | DATE | STATS | DATE | PERSONNEL | UMPIRE | REASON |
| Cade Povich | EL Pitcher OTW | 4/24 | 5.0 IP / 1 H / 0 R / 2 BB / 10 K | 4/21 | Zach Watson | Willie Traynor | Arguing Called Strike Three |
| Heston Kjerstad | BAL MiLB Player OTM | April | .284/.392/.612 | 4/21 | Kyle Moore | Willie Traynor | Arguing Watson Ejection |
| Cade Povich | EL Pitcher OTW | 5/8 | 5.0 IP / 3 H / 0 R / 1 BB / 10 K | 4/23 | Kyle Moore | Willie Traynor | Arguing Out Call at First Base |
| Carlos Tavera | EL Pitcher OTW | 5/22 | 5.0 IP / 0 H / 0 R / 2 BB / 5 K | 5/7 | Coby Mayo | Justin Juska | Arguing Balls and Strikes |

COACHING STAFF

Manager - Kyle Moore

2023 will be Kyle Moore's second season as the manager of the Baysox, and his 14th within the Orioles' organization. After leading Bowie to a division-best 1-28 through the back half of last season, Moore continues to display consistency at the helm of recent successful teams throughout the Orioles sys-tem. Moore led Class-A Delmarva to a minor league-best 90 wins as manager in 2019. The Shorebirds were named MiLB.com's Team of the Year and Moore won South Atlantic Manager of the Year honors. Moore's career managerial record sits at 254-216 (540) entering the 2023 season. Prior to his managerial career, Moore also spent three seasons as a player/coach in the Orioles managerial career, Moore also spent three seasons as a player/coach in the Orioles system (2013 Frederick Keys, 2014 Bowie Baysox, 2015 Delmarva Shorebirds). He then took a position as the Shorebirds hitting coach in 2016, before joining the Keys in the same role in 2017. Moore played collegiately at Alabama, before signing with Baltimore as an undrafted free agent in 2010. He currently resides in Sarasota alongside his wife Whitney, and his two daughters, Madilyn and Cameron. Hitting Coach - Sherman Johnson

Sherman Johnson makes his coaching debut, as he joins the Baysox staff as the hitting coach in 2023. Johnson had a brief stint in the major leagues with the Los Angeles Angels back in 2018 and spent parts of nine minor league seasons across the Angels, Reds and Minnesota Twins organizations. Johnson's Japking career most recently landed him in independent ball this past season with the Kane County Cougars. Johnson as Japked two seasons collegiately at Florida State.

Pitching Coach - Forrest Herrmann

Priching Coach - Forrest Herrmann Forrest Hermann joins the Bowie Baysox coaching staff in his second season with the Orioles organization. He served as the pitch-ing coach of the Aberdeen IronBirds during the 2022 season, helping Aberdeen clinch a first-half division title and make it all the way to game three of the South Atlantic League Championship Series. Hermann guided one of the best staffs in the SAL last season, which led the league in strikeouts. Prior to joining the Orioles organization, Hermann spent two seasons as a pltching coach within the Cincinnati Reds organization. Hermann also served as a pltching strategist in 2019 for the Seattle Mariners organization at their facility in Peoria. Hermann also worked with current Orioles left-hander John Means at P3 Premier Pltching Performance center in Missouri. He pltched for three seasons at the University of Evansville prior to his coaching career.

Fundamentals Coach - Tim DeJohn

Tim DeJohn returns to the Baysox in 2023 for a second season as Fundamentals coach. However, DeJohn also received a promotion this season and will also serve as the Minor League Infield Coordinator at all levels. DeJohn has been a part of the Onoles' staff since November 2019. Prior to joining the organization, DeJohn had an extensive background in the college ranks. He served as an assistant coach at the University of Memphis between 2017 and 2019 and was an assistant at the University of Hartford the two seasons prior. DeJohn played at Western Connecticut State from 2003-2008.

Development Coach - Rvan Goll

Ryan Goll, much like pitching coach Forrest Hermann, is making a jump from High-A in 2023. Goll serves as the Baysox develo-other filling the same role for Aberdean last season. Goll has also been promoted to Offseason Camp Coordinator entering 2023. Goll first served as a Player Development Intern for the Orioles organization in 2020, before joining the minor league staff full-time n 2021. Goll attended the University of Minnesota, where he began as a bullpen catcher and Head Student Manager from 2015-2018, before moving on to be a Student Undergraduate Assistant Coach in September of 2018.

GAME-BY-GAME

| 14 16 160 | Date | Time | Орр | Final | WP | LP | SV | Rec | TOG | Att St | k .50 | 0 Plc | GB I | | Date | Time | Орр | Final | WP | LP | SV | Rec | TOG | Att | Stk .50 | 0 Plc GB | 3 Note |
|--|------|------|------|---------|-------------|-----------|------------|-------|------|---------|-------|-------|------|-------|------|-------|------|-------|----|----|----|-----|-----|-----|---------|----------|--------|
| | 4/6 | 7:10 | | W/8-0 | Armbruester | Williams | McDermott | | | | | | | | | | | | | | | | | | | | |
| | 4/7 | 7:10 | @HFD | W/5-3 | Lucas | Quezada | Hoffman | 2-0 | 2:50 | 4413 + | 2 +2 | 2 1 | +1.0 | e | 6/29 | 6:35 | SOM | | | | | | | | | | |
| | | | | | | | | | | | | | | 10^ 6 | 6/30 | 7:05 | SOM | | | | | | | | | | |
| | | | | | | | | | | | | | | | | | | | | | | | | | | | |
| | | | | | | | | | | | | | | | | | | | | | | | | | | | |
| | 4/14 | 7:05 | AKR | L/7-5 | Hanner | Bradish | Smith | 3-4 | 2:36 | 3885 -2 | 2 -1 | Т4 | 1.0 | | | | | | | | | | | | | | |
| | 4/15 | 6:35 | AKR | W/6-2 | Povich | Stanley | | 4-4 | 2:33 | 4271 + | 1 0 | Т2 | 1.0 | | | | | | | | | | | | | | |
| | | | | | | | Smith | | | | | | | 10 | | | | | | | | | | | | | |
| | | | | | | | | | | | | | | | 7/7 | 6:35 | @RIC | | | | | | | | | | |
| | | | | | | | Toribio | | | | | | | | 7/8 | 6:05 | @RIC | | | | | | | | | | |
| | | | | | | | Tombio | | | | | | | | | | | | | | | | | | | | |
| | | | | | | | | | | | | | 1 | PPD | | | | | | | | | | | | | |
| | 4/23 | 1:00 | @ALT | L/5-4 | Thomas | Strowd | | 5-9 | 2:21 | 3432 -3 | 3 -4 | 6 | 3.5 | ^ | | | | | | | | | | | | | |
| | | | | | | | Burgos | | | | | | | | | | | | | | | | | | | | |
| image image <th< td=""><td></td><td></td><td></td><td></td><td></td><td></td><td></td><td></td><td></td><td></td><td></td><td></td><td></td><td></td><td></td><td></td><td></td><td></td><td></td><td></td><td></td><td></td><td></td><td></td><td></td><td></td><td></td></th<> | | | | | | | | | | | | | | | | | | | | | | | | | | | |
| | | | | L/1-2 | Rounguez | Tale | | J-12 | 2.20 | 1374 -0 | 5 -7 | 0 | | | | | HBG | | | | | | | | | | |
| No. 10 No. 10< | | | | W/1-0 | Povich | Teng | Elliott | 6-12 | 1:33 | 0 + | 1 -6 | 6 | | - | | | HBG | | | | | | | | | | |
| 91 92< | 4/29 | 5:40 | RIC | L/6-4 | Sanchez | Stallings | Miller | 6-13 | 2:08 | 9172 - | -7 | 6 | 6.5 | 7 7 | 7/22 | 6:35 | HBG | | | | | | | | | | |
| 1 | 4/30 | 1:05 | RIC | | | | | | | | | | I | | | | | | | | | | | | | | |
| Net <td></td> | | | | | | | | | | | | | | | | | | | | | | | | | | | |
| No | | | | | | | | | | | | | | | | | | | | | | | | | | | |
| No < | | | | | | | De Jesus | | | | | | | | | | | | | | | | | | | | |
| 1 | | | | | | | De besus | | | | | | | | | | | | | | | | | | | | |
| 10 | 5/7 | 1:05 | ERI | W/7-6 | McDermott | Hurter | Charles | 8-17 | 2:11 | 2884 + | 1 -9 | 6 | 7.5 | | | | | | | | | | | | | | |
| 91 92< | 5/9 | 6:30 | @HBG | L/5-1 | Rutledge | Roth | Willingham | 8-18 | 2:34 | 1875 - | I -1(| 06 | 7.5 | | | | | | | | | | | | | | |
| 91 90< | | | | | Parker | Givens | | 8-19 | 2:39 | 3858 -2 | 2 -1 | 16 | 7.5 | | 8/2 | 12:05 | POR | | | | | | | | | | |
| 91 80 80 80 80 80 80 91 100 80 80 80 80 80 91 80 80 80 80 80 80 80 91 80 81 104 80 80 80 80 91 80 81 104 80 80 80 80 91 80 81 104 80 80 80 80 91 80 81 40 80 90 80 80 91 80 81 40 80 90 80 80 91 80 81 40 80 90 80 80 91 80 80 80 80 80 80 91 80 80 80 80 80 80 91 80 80 80 80 80 80 91 80 80 80 80 80 80 91 80 80 80 80 80 91 80 80 80 80 80 91 80 | | | | | | | | | | | | | | | 8/3 | 6:35 | POR | | | | | | | | | | |
| 914 0 044 | | | | | | | Willingham | | | | | | | | 8/4 | 7:05 | POR | | | | | | | | | | |
| 9 A W VI-4 Man M VI-4 VI-4 Man M VI-4 VI-4 Man M | | | | | | | Pena | | | | | | | 1 | | | | | | | | | | | | | |
| 917 8.0 A.1 V114 Sullian Non- | | | - | | - | | | | | | | | | | | | | | | | | | | | | | |
| 10 10 <td< td=""><td>5/17</td><td>6:35</td><td>ALT</td><td>L/11-2</td><td>Sullivan</td><td>Povich</td><td></td><td>10-23</td><td>2:31</td><td>1254 -</td><td>I -1:</td><td>36</td><td>8.0</td><td></td><td></td><td></td><td></td><td></td><td></td><td></td><td></td><td></td><td></td><td></td><td></td><td></td><td></td></td<> | 5/17 | 6:35 | ALT | L/11-2 | Sullivan | Povich | | 10-23 | 2:31 | 1254 - | I -1: | 36 | 8.0 | | | | | | | | | | | | | | |
| a) A) wike wike <td< td=""><td>5/18</td><td>6:35</td><td>ALT</td><td>L/13-11</td><td>Shortridge</td><td>Van Loon</td><td>Garcia</td><td>10-24</td><td>3:01</td><td>1802 -2</td><td>2 -14</td><td>4 6</td><td>8.0</td><td></td><td></td><td></td><td></td><td></td><td></td><td></td><td></td><td></td><td></td><td></td><td></td><td></td><td></td></td<> | 5/18 | 6:35 | ALT | L/13-11 | Shortridge | Van Loon | Garcia | 10-24 | 3:01 | 1802 -2 | 2 -14 | 4 6 | 8.0 | | | | | | | | | | | | | | |
| 11 10.5 1.4.1 10.6 10.4.1 10.4.2 10.4.1 10.4.2 10.4.1 10.4.2 10.4.1 10.4.2 | | | | | | | | | | | | | | 8 | | | | | | | | | | | | | |
| Sect No. No. Lethick Galle No. | | | | | | | Charles | | | | | | | | 3/12 | 6:05 | @RIC | | | | | | | | | | |
| 914 9149 9149 9149 9149 9140 914 9 915 917< | | | | | | | | | | | | | | ε | 3/13 | 1:35 | @RIC | | | | | | | | | | |
| 0.0 0.00 0.01 | | | - | | | | | | | | | | | 8 | 3/15 | 6:35 | ALT | | | | | | | | | | |
| 03 03 03 03 03 03 03 03 03 04< | 5/25 | 6:35 | @AKR | L/4-1 | Stanley | McDermott | Labaut | 14-26 | 2:05 | 2202 - | I -13 | 26 | 7.5 | | | | | | | | | | | | | | |
| 101 1 | | | - | | | Arias | | | | | | | | | | | | | | | | | | | | | |
| brack BG BG BG 531 BG BG BG BG 633 BG BG BG BG 705 BG BG BG BG 835 BG BG BG BG 835 BG BG BG BG 835 BG BG BG BG 836 BG BG BG BG 836 BG BG BG BG 847 BG BG BG BG 848 BG BG BG BG 849 BG BG BG BG 8 | | | | | | | | | | | | | | | | | | | | | | | | | | | |
| SN 8HBGR2R2R2R2R210105HBGHBGR2R2R210105HBGR2R2R210105HBGR2R2R210105HBGR2R2R210105R2R2R2R210105R2R2R2R210105R2R2R2R210105R2R2R2R210105R2R2R2R211105R2R2R2R211105R2R2R2R211105R2R2R2R211105R2R2R2R211105R2R2R2R211105R2R2R2R211105R2R2R2R211105R2R2R2R211105R2R2R2R211105R2R2R2R211105R2R2R2R211105R2R2R211105R2R2R211105R2R2R211105R2R2R211105R2R2R2115105R2R2R211610 | | | | L/5-4 | Leitwich | Povich | Smin | 10-27 | 2:32 | 4000 - | 1 -1 | 1 0 | 7.0 | | | | | | | | | | | | | | |
| f4i63i64i64i63i64i2i24i64i64i64i64i2i64i64i64i64i64i2i64i64i64i64i64i7i64i64 <td></td> | | | | | | | | | | | | | | | | | | | | | | | | | | | |
| 64 HBG BC FAG 64 HBG BC GER 64 GER BC GER 67 GC GER BC 68 GER GER GER 69 GS GER GAR 69 GS GER GAR 61 GS RC GAR 61 GS RC GAR 61 SS RC GAR 61 RC SS NH | 6/1 | 6:35 | HBG | | | | | | | | | | | ε | 3/23 | 6:05 | @ERI | | | | | | | | | | |
| kii kii kii kiii kiii kiiii kiiiii kiiiiii kiiiiiiiii kiiiiiiiiiiiiiiiiiiiiiiiiiiiiiiiiiiii | 6/2 | 7:05 | HBG | | | | | | | | | | | ε | 3/24 | 6:05 | @ERI | | | | | | | | | | |
| 66 67 606 GERI 67 630 GERI 67 6.05 GERI 62 6.35 GAKR 670 6.05 GERI 63 6.35 GAKR 671 6.35 GERI 61 6.35 GAKR 671 6.35 GERI 61 7.35 GAKR 671 6.35 RC 91 7.05 GAKR 673 8.75 RC 92 6.35 NH 674 5.36 RC 93 6.35 NH 674 5.40 RC 93 6.35 NH 674 5.40 RC 94 5.35 NH 675 RC 92 6.35 NH 674 5.5 RC 93 6.35 NH 675 RC 94 5.35 NH 676 8.14 94 95 9.14 678 8.14 94 95 9.14 679 8.14 96 95 9.14 671 8.14 94 9.15 9.14 672 8.14 9.14 9.15 9.14 673 9 | | | | | | | | | | | | | | | | | | | | | | | | | | | |
| 64 645 647 648 648 64 648 648 648 648 648 648 648 648 648 649 653 644 648 638 644 649 654 641 638 644 649 654 641 638 644 640 643 643 635 644 641 643 641 641 641 643 641 641 641 641 644 641 641 641 641 645 644 641 641 641 645 642 642 642 642 645 642 642 642 643 645 644 641 642 643 645 644 64 64 645 645 64 64 645 644 645 64 64 64 64 645 64 64 64 64 645 64 64 64 64 646 644 64 64 64 646 644 <td< td=""><td></td><td></td><td></td><td></td><td></td><td></td><td></td><td></td><td></td><td></td><td></td><td></td><td></td><td></td><td></td><td></td><td></td><td></td><td></td><td></td><td></td><td></td><td></td><td></td><td></td><td></td><td></td></td<> | | | | | | | | | | | | | | | | | | | | | | | | | | | |
| abs abs back bis GERI bis back bis Back bis back bis Back bis back bis Back bis bis <td< td=""><td></td><td></td><td></td><td></td><td></td><td></td><td></td><td></td><td></td><td></td><td></td><td></td><td></td><td></td><td></td><td></td><td></td><td></td><td></td><td></td><td></td><td></td><td></td><td></td><td></td><td></td><td></td></td<> | | | | | | | | | | | | | | | | | | | | | | | | | | | |
| 635 @ERI 636 0.00 0.00 0.00 640 0.00 0.00 0.00 0.00 0.00 641 1.35 0ERI 0.00 0.00 0.00 0.00 641 1.35 0ERI 0.00 0.00 0.00 0.00 641 1.35 RC 0.00 0.00 0.00 0.00 641 5.35 RC 0.00 0.00 0.00 0.00 0.00 641 5.35 RC 0.00 0.00 0.00 0.00 0.00 641 5.00 0.00 0.00 0.00 0.00 0.00 0.00 642 0.00 0.00 0.00 0.00 0.00 | | | | | | | | | | | | | | | | | | | | | | | | | | | |
| 6/06/06/07.056/06/11.350ER927.056/06/136.35RC936.056/06/145.35RC936.050/06/156.35RC966.35NH6/167.05RC976.35NH6/167.05RC976.35NH6/167.05RC976.35NH6/176.35RC976.35NH6/168.15RC987.05NH6/178.168.16996.35NH6/168.16998.15NH6/178.168.16998.156/168.16998.15NH6/178.16918.16NH6/188.178.178.16NH6/148.169.168.16NH6/158.178.178.16NH6/148.169.168.16NH6/158.178.178.169.166/148.169.169.169.166/148.169.169.166/159.169.169.16 | 6/9 | 6:35 | | | | | | | | | | | | | | | | | | | | | | | | | |
| 6/1135ØERI927.05ØARR6/136/25RC936/25ØARR6/145/35RC9/36/35NH6/156/35RC9/36/35NH6/166/35RC9/87/35NH6/176/35RC9/87/35NH6/166/35RC9/87/35NH6/176/35RC9/87/35NH6/176/35RC9/87/35NH6/186/15RC9/96/35NH6/14105RC9/96/35NH6/146/15RC9/169/169/166/146/156/15MAR9/169/166/146/156/156/15MAR9/166/146/156/156/156/156/156/146/156/156/156/156/156/146/15 | 6/10 | 6:05 | @ERI | | | | | | | | | | | | | | | | | | | | | | | | |
| file file <th< td=""><td></td><td></td><td></td><td></td><td></td><td></td><td></td><td></td><td></td><td></td><td></td><td></td><td></td><td></td><td></td><td></td><td></td><td></td><td></td><td></td><td></td><td></td><td></td><td></td><td></td><td></td><td></td></th<> | | | | | | | | | | | | | | | | | | | | | | | | | | | |
| 614540RC9156.35NH6156.35RC9169169169166167.05RC9169169169166176.05GALT9179169169166189.149179189189189186199.159.159.169189189186109.149.149189189189186129.159.159.169189189186139.159.159.169189189186149.019.159.169189189186159.019.159.169189189186169.159.169189189189186179.019.159189189189186189.15918918918918918619919918918918918918619919918918918918918619919918918918918918619919918918918918918619919918918918918918619919918918918918918619919918918918918918619919918918918918 </td <td></td> <td>9/3</td> <td>6:05</td> <td>@AKR</td> <td></td> | | | | | | | | | | | | | | | 9/3 | 6:05 | @AKR | | | | | | | | | | |
| 645 635 RC 646 635 RC 647 635 RC 648 635 RC 649 635 RC 640 RC 84 641 645 RC 642 RC 94 643 RC 94 644 RC 94 645 RC 94 646 RC 94 647 RC 94 648 RC 94 649 RC 94 640 RC 94 641 RC 94 642 RC 94 643 RC 94 644 RC 94 645 RC 94 646 RC 94 647 RC 94 648 RC 94 649 RC 94 640 RC 94 641 RC 94 642 RC 94 643 RC 94 644 RC 94 645 94 646 94 647 <td></td> | | | | | | | | | | | | | | | | | | | | | | | | | | | |
| 6167.05RC6177.05RC618623RC619610RC610624GALT612635GALT613643GALT614634GALT615644GALT616645GALT6176406416186416196416196416106416116416126416136416146416156416166416176416186416196416106416116416126416136416146416156416166416176416186416196416196416106416116416126416136416146416156416166416176416186416196416196416196416196416196416196416106416116416126416136416146416156416166416176 | | | | | | | | | | | | | | | | | | | | | | | | | | | |
| 613613614613616919613NH6146106146109101.05NH6126136416146126136HB6126136416146136146146126106416416146136HB6126106416416157106HB6126106416416157106HB6136106416416166HB6146106416166HB6156106416HB6HB6166166166HB6176166HB6HB6186166HB6HB6196166HB6196166HB6106166HB6116166HB6126166HB6136HB6146166HB6156HB6166HB6176HB6186HB6196HB6196HB6196HB6196HB6196HB6106HB6106HB6116HB6126HB6136HB6146HB6156HB6156HB6166HB6166HB6176HB6186HB | 6/16 | 7:05 | RIC | | | | | | | | | | | | | | | | | | | | | | | | |
| No.No.610600601100105NH6214306ALT9106126300HBG6226406ALT9146100HBG6236406ALT9146100HBG6246006ALT9149157006256006ALT914916918626641641916916 | | | | | | | | | | | | | | | | | | | | | | | | | | | |
| 612 613 614 6 | | | | | | | | | | | | | | | | | | | | | | | | | | | |
| 6/21 4:35 @ALT 9/13 6:30 @HBG 6/22 6:00 @ALT 9/14 6:30 @HBG 6/23 6:00 @ALT 9/15 7:00 @HBG 6/24 6:00 @ALT 9/16 1:00 @HBG | | | | | | | | | | | | | | | | | | | | | | | | | | | |
| 6/22 6:00 @ALT 9/14 6:30 @HBG 6/23 6:00 @ALT 9/15 7:00 @HBG 6/24 6:00 @ALT 9/16 1:00 @HBG | | | | | | | | | | | | | | | | | | | | | | | | | | | |
| 6/23 6:00 @ALT 9/15 7:00 @HBG 6/24 6:00 @ALT 9/16 1:00 @HBG | | | | | | | | | | | | | | g | 9/14 | | | | | | | | | | | | |
| | 6/23 | 6:00 | | | | | | | | | | | | 9 | 9/15 | 7:00 | @HBG | | | | | | | | | | |
| 6/25 6:00 @ALT 9/17 1:00 @HBG | | | | | | | | | | | | | | | | | | | | | | | | | | | |
| | 6/25 | 6:00 | @ALT | | | | | | | | | | | 9 | 9/17 | 1:00 | @HBG | | | | | | | | | | |