
A

(O)



BOWIE BAYSOX (4-6) VS. ALTOONA CURVE (4-6) RHP CARLOS TAVERA (0-0, 3.00 ERA) VS. RHP JUSTIN MEIS (0-1, 6.43 ERA)

APRIL 19, 2023 • 11:00 A.M. • PEOPLES NATURAL GAS FIELD • ALTOONA, PA

GAME #11 • ROAD GAME #5 • WNAV 1430AM • BAYSOX.COM/LISTEN • BALLY LIVE • MILB.TV

STANDINGS

		100				-	
Sou	THWEST					SPLITS	
Rk	Tm	W-L	GB	Stk	%		W-I
1	AKR	6-4	-	W2	.600	Home	2-4
2	RIC	6-4	-	W1	.600	Road	2-2
3	ERI	5-5	1.0	L1	.500	Vs. LH SP	0-2
4	HBG	5-5	1.0	L1	.500	Vs. RH SP	4-4
5	ALT	4-6	2.0	W1	.400	L10	4-6
6	BOW	4-6	2.0	L2	.400	Extras	0-2
Nor	THEAST					One Run	1-2
Rk	Tm	W-L	GB	Stk	%	Day	4-5
1	POR	7-3		L2	.700	Night	0-2
2	SOM	6-4	1.0	W1	.600		
3	HFD	5-5	2.0	L2	.500		
4	NH	5-5	2.0	L1	.500		
5	BNG	4-6	3.0	W2	.400		
6	REA	3-7	4.0	W2	.300		

QUICK COMP. LEAGUE BATTING LEADERS Stats BOW ALT Stat Rk Player 10 HR Kierstad 10 Rhodes AVG .214 .229 RBI 2 10 OPS .655 .715 R Kjerstad 11 R H 1 Prieto 59 15 40 HR 10 13 2B 15 14 3B 0 100 SO 92 BB 33 50 SB 9 11 LOB 70 81 2.78 ERA 3.80 WHIP 1.14 1.36 LEAGUE PITCHING LEADERS IP 90.2 90.0 Player ĸ 92 90 Stat Rk BB 38 44 McDermott 0.68 ERA 3 2.05 K/BB WHIP 2 Stallings 0.60 2.42 IP McDermott HR 12 8 3 13.1 sv Κ 3 McDermott 17 5 HR Opp Δ 1 Roth

HEAD-TO-HEAD RESULTS

	TO TIEAE	NESCENS		
Date	Time	Орр	Final	H2H Rec
4/18	6:00PM	@ ALT	L/6-1	0-1
4/19	11:00AM	@ ALT		
4/20	6:00PM	@ ALT		
4/21	6:00PM	@ ALT		
4/22	4:00PM	@ ALT		
4/23	1:00PM	@ ALT		
5/16	6:35PM	ALT		
5/17	6:35PM	ALT		
5/18	6:35PM	ALT		
5/19	7:05PM	ALT		
5/20	6:35PM	ALT		
5/21	1:05PM	ALT		
6/20	6:00PM	@ ALT		
6/21	6:00PM	@ ALT		
6/22	6:00PM	@ ALT		
6/23	6:00PM	@ ALT		
6/24	6:00PM	@ ALT		
6/25	6:00PM	@ ALT		
8/15	6:35PM	ALT		
8/16	6:35PM	ALT		
8/17	6:35PM	ALT		
8/18	7:05PM	ALT		
8/19	6:35PM	ALT		
8/20	1:05PM	ALT		

UPCOMING SCHEDULE AND PROBABLE STARTERS

1	4/20	@ ALT	6:00 PM	RHP Justin Armbruester (1-1, 2.00 ERA) vs. RHP Jared Jones (0-1, 3.12 ERA)
l	4/21	@ ALT	6:00 PM	LHP Cade Povich (1-0, 2.25 ERA) vs. RHP Sean Sullivan (0-0, 0.00 ERA)
1	4/22	@ ALT	4:00 PM	RHP Garrett Stallings (0-0, 1.80 ERA) vs. RHP Aaron Shortridge (1-1, 8.00 ERA)

LAST GAME

A relatively quiet night interrupted by one half inning, the Bowie Baysox fell to the Altoona Curve on Tuesday night at Peoples Natural Gas Field in Altoona. After trading scoreless innings over the first half of the contest, Altoona exploded for six runs in the fifth inning, and rode that frame to a 6-1 final. Both Chayce McDermott for Bowie and Kyle Nicolas for Altoona tossed up four scoreless frames to open the night. McDermott (L, 1-1) only detait with two runners in scoring position over those first four innings, but he struck out five batters in the span. Nicolas (W, 1-1) only struck out two batters over five scoreless innings, but he did not allow a single runner past first base. With two runners on base and one out in the fifth inning, Bowie dipped in to their bullpen for Xavier Moore, but the right-hander allowed both inherited runners to score on base hits, before loading the bases and allowing a grand slam to Matt Gorski. The six-run explosion dwarfed Bowie's offensive attempts on the night, but it did not keep Coby Mayo from blasting his second home run of the season, a solo shot in the sixth.

TODAY'S OPPONENT

The Altoona Curve are off to a 3-6 start and currently bottom of the Southwest division, albeit only two games out of first place. The Double-A affiliate of the Pittsburgh Pirates, Altoona currently roster six of the organization's top-30 prospects, via MLB Pipeline. Headlining the roster is C Henry Davis (No. 3 PIT/ No. 57 overall), who is hitting .226 entering the series with a pair of home runs, six runs batted in and an OBP of .385. Other top prospects include INF Liover Peguero (No. 6 PIT), RHPs Jared Jones (No. 11 PIT) and Kyle Nicolas (No. 20 PIT), along with OF Matt Gorski (No. 17 PIT) and Matt Frazier (No. 23 PIT). Notable standouts through the first nine games include Frazier, who's hitting a team-high .313 and slugging a team-best .594. His 10 hits and five extra-base hits are both fourth-most in the Eastern League. As a team, the Curve enter the series tied atop the Eastern League with 12 home runs and second with a .730 OPS. However, Altoona also enters tied for the most errors in the league with 13, along with the second-worst team fielding percentage at .960. The Curve are led by first-year manager Callix Crabbe, who managed in the Pirates' system in High-A Greensboro last season.

TODAY'S OPPOSING STARTER

The Curve project to start right-hander Justin Meis. A 10th round selection by the Pirates back in 2021 out of Eastern Michigan University, Meis already has two starts in what is his debut season in Double-A. So far, he's allowed seven runs, five of which are earned, across seven innings. Meis has pitched to a lot of contact, with nine hits surrendered already on the season and opponents hitting, 300 against him in the limited sample size in 2023. Meis last pitched in Erie on Thursday, where he allowed four of his earned runs on five hits across four innings. He was much more effective last season between High-A Greensboro and Single-A Bradenton, where he combined to be fourth in the Pirates' system in innings (114), starts (23) and strikeouts (116), while maintaining an impressive 4.11 ERA and .226 opposing average. Meis has an arsenal which consists of a mid-90s fastball, low-80s curveball and slider, alongside a mid-80s changeup.

HAIL CÉSAR

INF César Prieto has had a phenomenal start at the plate to begin the 2023 season. Prieto leads the Eastern League with 15 hits. Last night's first inning single extended his hitting streak to nine games – a new career-best at the Double-A level. That streak is also the longest across the Eastern League thus far in 2023. Prieto had an 8-game hitting streak for Bowie last season that spanned from 5/28-6/7, including a 8-for-22 (.364) series in Altoona. Prieto's longest hit-streak in Minor League Baseball is 12 games, with 10 of those contests coming at the High-A level with Aberdeen before he was initially called up to Bowie on 5/24/22 for the final two games of that streak.

THE RHODE LESS TRAVELED

The production of OF John Rhodes has somewhat flown under the radar for a Baysox team struggling offensively early in 2023. Bowie is hitting just .161 with runners in scoring position. Rhodes himself is hitting .267 in such scenarios, and his four hits with runners in scoring position are more than any other Baysox player. His 10 RBI leads the Eastern League, and already surpasses his total from last season (25 games). In total, six of Rhodes' eight hits on the season have plated runs for the Baysox. His refined plate approach at Double-A goes beyond his clutch hitting, as his on-base percentage has also climbed 76 points from 2022.

TODAY'S STARTING PITCHER

CARLOS TAVERA

GAME L	.0GS										*RELI	EF APPE	ARANCE	R/R 6'1" 195 LBS 10/6/1998 Draft - 5th Round 2021 (Univ of Texas-Arlington)
Gan 4/12 v /		IP H 3.0 2	<u>R ER</u> 1 1	BB 2	K HR 3 1	WP 0		/Stk /35		3F 13	ER/ 3.00		Res W	Quick Hits
														1 Ninth most starts in the Orioles' system in 2022.
Yr 2021 2022 2023	Tm DEL ABD BOW CAREER	G/S 6/3 16/16 1/0	W-L 0-0 3-3 0-0 3-3	Sv/O 0/0 0/0 0/0 0/0	ERA 2.25 4.40 3.00 3.98	IP 12.0 57.1 3.0 72.1	H 4 43 2 49	R 3 28 1 32	ER 3 28 1 32	K 13 81 3 97	BB 12 34 2 48	HR 0 8 1 9	WHIP 1.33 1.34 1.33 1.34	Pitched two seasons Texas-Arlington, where he set a single- 2 season program record for strikeouts as a junior in 2021 with 117.
	_													 Pitched nine no-hit innings as part of an 11-inning combined no-hitter against Little Rock on 5/1/22 with UTA
Date		Gm	W-	L	IP	Н	R	EF		K	BE	3	HR	
4/23/2	022 ABI) @ GBO			3.0	6	5	5		3	1		2	ACTIVE SCORELESS STREAK LONGEST SCORELESS STREAK

CAREER VS. THIS TEAM

_											CAREER NOTES
	Player	н	٨R	28	3B	HD	DBI	K	BB	CIDD	
	Flayer		AD	20	50	1111	RDI	N	DD	GIDE	 2022: Had a d

SPLIT STATISTICS[^]

							_							_
Split	GP/S	Rec	ERA	IP	Κ	BB	HR	WHIP	Split	BAA	WHIP	Κ	BB	HR
Home Games	1/0	0-0	3.00	3.0	3	2	1	1.33	Scoring Position					
Night Games	1/0	0-0	3.00	3.0	3	2	1	1.33	Leading Off	.000	1.50	1	1	0
April	1/0	0-0	3.00	3.0	3	2	1	1.33	vs Right	.333	1.50	0	0	0
									vsleft	125	1 29	3	2	1

2022: Had a stellar month of May, where he pitched to a 0.49 ERA and held opponents to a .098 average - was named South Atlantic League Pitcher of the Month.

Struggled in the two months afterward, moving on-and-off the 7-day injured list while posting a 6.57 ERA through June and July, before being placed on the injured list for the remainder of the season on August 4. Control issues also resurfaced in June in July with twice as many walks in each month as he had in April or May.

College: Transferred to UT-Arlington from Weatherford College in 2020, after pitching at Weatherford for two seasons.

STATISTICS BY INNING[^]

Split	1	2	3	4	5	6	7	8	9
R / ER						0/0	0/0	1/1	
ERA						0.00	0.00	9.00	
WHIP						2.00	0.00	2.00	
HR						0	0	1	

|--|

BABIP	GB/FB	HR/FB	LD%	Pull%	Cent%	Oppo%	SwStr%	Pitches/IP
.289	0.98	0.16	20.5%	51.2%	21.7%	27.1%	15.6%	17.4

	Season	NHIGHS		CAREER	HIGHS	
Stat	Stat	Game	Dec/Res	Stat	Game	Dec/Res
IP	3.0	4/12 v AKR	ND/W	6.0	6/8/22 @ BRK	W/W
н	2	4/12 v AKR	ND / W	6	6/19/22 @ JS	ND / W
R	1	4/12 v AKR	ND / W	7	6/1/22 v HV	L/L
ER	1	4/12 v AKR	ND / W	7	6/1/22 v HV	L/L
HR	1	4/12 v AKR	ND / W	2	6/1/22 v HV	L/L
K	3	4/12 v AKR	ND / W	10	6/14/22 @ JS	W / W
BB	2	4/12 v AKR	ND / W	6	9/3/21 @ CAR	ND / W
Pitches	58	4/12 v AKR	ND / W	87	6/8/22 @ BRK	W / W
Strikes	35	4/12 v AKR	ND / W	53	6/8/22 @ BRK	W/W

RELIEVER MISCELLANEOUS

Antonio Velez

Ist Batter Faced/Retired (HR/K/BB) Sv SVO Sv% 2/1 (0/0/1) 0 ACTIVE ROTATION Pitcher Tyler Burch Jensen Elliott Connor Gillispie Nolan Hoffman Conner Loeprich Easton Lucas Xavier Moore W L ERA WHIP G GS IP ER R K BB HR BAAGIDP HBP WP PO 1 1 2.00 1.44 2 9.0 2 2 7 4 0.273 1 0 1 0 1 1 0.68 0.90 3 2 13.1 1 2 17 7 0.109 1 0 0 1 0 2.25 1.38 2 2 10 5 0.200 0 0 1 0 0 1.80 0.60 2 2 10 5 0.200 0 0 1 0 0 0 3.00 0.60 2 2 10 2 1.71 0 1 0 0 3.00 1.33 1 0 3.0 1 1 3 2 1.82 0 0 0 Pitcher Justin Armbruester Chayce McDermott Cade Povich Garrett Stallings Carlos Tavera Xavier Moore Houston Roth Kade Strowd Peter Van Loon

QUALIFIED PITCHING LEADERS

Discours	14/	Blasser		Blasser	01/	Discours	EDA	Discours	ID	Starters		Relievers
Player	W	Player	L	Player	SV	Player	ERA	Player	IP		-	
Justin Armbruester	1	Justin Armbruester	1	Nolan Hoffman	2	Chayce McDermott	0.68	Chayce McDermott	13.1	3-3	W-L	1-3 4.27
Easton Lucas	1	Kyle Bradish	1	Chayce McDermott	1	Garrett Stallings	1.80	Garrett Stallings	10.0	2.03	ÉRA	4.27
Chayce McDermott	1	Jensen Elliott	1			Justin Armbruester	2.00	Justin Armbruester	9.0	44.1	I IP	46.1
Cade Povich	1	Nolan Hoffman	1			Cade Povich	2.25	Cade Povich	8.0	44	BB	48
		Chavce McDermott	1					Connor Gillispie	7.0	1/	HR	21
Player	WHIP	Player	K	Player	BB	Player	HR	Player	Н	.196	BAA	.196
Garrett Stallings	0.60	Chayce McDermott	17	Chayce McDermott	7	Houston Roth	3	Justin Armbruester	9	1.11	WHIP	1.17
Chayce McDermott	0.90	Cade Povich	10	Cade Povich	5	Antonio Velez	2	Xavier Moore	8	.620	Strk%	630
Cade Povich	1.38	Connor Gillispie	9	Houston Roth	5	Kyle Bradish	1	Houston Roth	8	1.12	GO/AO	.630
Justin Armbruester	1.44	Justin Armbruester	7	Justin Armbruester	4	Tyler Burch	1	Cade Povich	6	2.59	K/BB	2.29
		Garrett Stallings	7	Kade Strowd	4	Connor Gillispie	1	Garrett Stallings	6	6.50	H/9	6.41

^STATISTICS WITH BOWIE ONLY

IR IRS

2 0 100.0% 0.0% 0 Ő 50.0%

0 0

2 0 0 0.5

0 0

0

SPLITS

0 0

%

100.0%

PITCHING INFORMATION

TYLER BURCH

			-							TRADE	2021(111)
	La	st Five G	ames	(^GS / *	GF)				Splits (\	Nith BOV	V)
Date	Dec	IP(Pit)	R/ER				IR/S	Spli		HR	΄ Κ/BB
4-8 @ HFD	Н	1.0(23)	0/0	1/0	2	/0	0/0	Hom	e .250	1	1
4-15 v AKR	ND	1.0(28)	2/2	1/1	1	/1	0/0	Awa		0	00
								VLH	⁵ .400	1	00
								VRH	P .000	0	2
								RISE	O00.	0	00
					Career S	Stats					
Yr	W-L	Sv/O/H	ERA	GP/S	F I	P ł	K/BB	R/EF	R H/HR	WHIP	HBP/WP
2019	4-1	1/1/1	1.51	12/4/	2 35	5.2	34/6	8/6	29/2	0.98	1/1
2021	5-3	7/9/7	4.12	35/0/2	23 43	3.2 6	64/14	26/2	0 37/8	1.17	2/6
2022	0-5	2/4/1	5.40	33/0/1	2 45	5.0 4	15/17	33/2	7 45/10	1.38	3/4
2023	0-0	0/0/1	9.00	2/0/0) 2	.0	3/1	2/2	2/1	1.50	1/0
Career	9-9	10/14/10	3.92	82/4/3	37 12	6.1 1	46/38	8 69/5	5 113/2 ⁻	1 1.20	7/11
					High	s					
	IP	Н		R	ER	HR		K	BB	Pit	Stk
0	1.0(2	2x) 1(2)	()	2(1x)	2(1x)	1(1x	0	2(1x)	1(1x)	28(1x)	16(1x)
Season	4-1			4 ` -15	4 ` -15	4-15	5	<i>à-</i> 8′	4-15́	4-15	4-15
0	5.0(1	1x) 5(1)	()	4(2x)	4(1x)	2(1x	0	6(2x)	2(6x)	65(1x)	43(1x)
Career	8-2À-	-19 5-26-	·22 6	-2-22	6-2-22	5-26-2	Ź2 8	3-29-19	6-18-22	7-31-19	7-31-19
		Scorele	ss Stre	eaks					Adv.	Stats	
Active							15	SwStr%	GB/FB	LD%	HR/FB
Longest	1.0) 4/8	3	1⊦	, 0BB, 2	2K		17.4%	1.0	0.0%	0.0
					Quick	Hit:					

Quick Htt: Opponents hit .388 against him with RISP in 2022. Finished final two months of the season with a 2.75 ERA in 16.1 IP but missed the last series of the 2022 season due to injury. Walked off in his first series against the Phillies' organization after being traded - Allowed a one-out two-RBI single in the 11th inning on 5/13, and a leadoff solo home run by Logan O'Hoppe in the seventh inning on 5/15 @ Reading. // In 2021, appeared for four different Minor League teams between two organizations. He made nine appearances with Bowle, three appearances with Aberdeen, eight appearances with Jersey Shore, (High-A, PHI) and 15 appearances with Clearwater (Low-A, PHI) // Traded to Baltimore on July 30, 2021, in exchange for SS Freddy Galvis. // In 2019, was the final pitcher for a combined no-hitter with the GCL Phillies West, throwing a perfect ninth inning to complete the 5-0 win against the GCL Phillies East, his own teammates. // Initially signed by the Phillies as a Non-Drafted Free Agent in 2019 out of Lewis-Clark State College in his home state of Idano.

			~	-				R	R 6'6"	231 LBS	4/8/1997
JENSE	NĖ	: <i>LLI</i> Q					Dra		•		AHOMA ST.)
	La	st Five G	ames ((^GS / *	GF)				Splits (V	Vith BO	\overline{N}
Date	Dec	IP(Pit)	R/ER			BB I	R/S	Split	BAÀ	HR	K/BB
4-8 @ HFD	L*	1.2(21)	1/0	1/0	1	/1	0/0	Hom	e .000	0	~~~~~~~~~~~~~~~~~~~~~~~~~~~~~~~~~~~~~~~
4-14 v AKR	ND*	1.1(20)	0/0	0/0	1	/0	2/0	Away	.200	0	1
		. ,						VLHÉ	000.	0	1
								VRH	.200	0	~~~~~~~~~~~~~~~~~~~~~~~~~~~~~~~~~~~~~~~
								RISF	.333	0	0
					Career	Stats					
Yr	W-L	Sv/O/H	ERA	GP/S	/F I	P k	K/BB	R/EF	H/HR	WHIP	HBP/WP
2019	0-0	0/0/2	1.40	10/7/	0 2	5.2 2	5/10	4/4	16/0	1.01	0/3
2021	4-2	0/1/0	4.65	22/6/	4 50).1 3	9/13	35/26	65/4	1.55	4/5
2022	7-3	2/7/6	4.26	36/0/	11 63	3.1 4	8/15	35/30) 80/9	1.50	3/3
2023	0-1	0/0/0	0.00	2/0/2	2 3	.0	2/1	1/0	1/0	0.67	0/0
Career	11-6	2/8/8	3.79	70/13/	17 14	2.1 1	14/39	75/60) 162/13	3 1.41	7/11
					High	s					
	IP	Н		R	ER	HR		K	BB	Pit	Stk
Season	1.2(1	x) 1(1	X) 1	1(1x)	0(2x)	0(2x) 1	(2x)	1(1x)	21(1x)	13(1x)
Season	4-8	3 4-6	В́	4- 8	4-14	4-14		1-14´	4- 8′	4 ` -8 ´	4-8
Caraar	5.0(1	x) 9(1	x) 5	5(1x)	4(3x)	2(1x) 6	i(3x)	3(2x)	69(1x)	42(1x)
Career	9-1 4 -	21 5-4-	2 [′] 2 5	-4-22	5-4-22	9-18-2	22 4- ⁻	Ì5-22	7-29-19	9-14-21	9-14-21
		Scorele	ss Stre	aks					Adv. S	Stats	
Active	1.1	4/1	5-	01	I, 0BB, 1	1K	Sv	vStr%	GB/FB	LD%	HR/FB
Longest	1.1	4/1	5-		I, 0BB,		14	4.6%	0.7	28.6%	0.0
	L LLitte F	Dealt a w	alk off I						an his 26		

Longest 1.1 4/10- UH, UBB, 1K | 14.6% 0.7 28.6% 0.0 Quick Hit: Dealt a walk-off L in HFD for BOW's first L of the yr (on his 26th B-Day) Third-most appearances across Onoles' system in 2022. // Joined Bowie on 5/4 after starting the season with High-A Aberdeen // Made four appearances with the iroback of the season with a soft and walked one. // In 2021, made most of his appearances with the voltage but most of June with injury before a short rehab stint in the Florida Complex League. // With Delmarva in 2021, he went 4-1 with a 4.37 ERA, striking out 34 and only walking nine in 45.1 innings. // Spent flore reseason pitching at Oklahoma State University but missed the majority of two seasons due to Tommy John Surgery. // Brother Jake was drafted by the Chicago White Sox, and most recently played in the Toronto organization, appeared with New Hampshire in 2022. Had signed to play with Atlanta in 2023, but elected retirement.

C	ONN	IOR	GIL	LIS	PIE	
		La	st Five G	ames ((^GS / *GF)	
	Data	Dec	ID(Dit)	D/ED	` ц/цр (K/

R/R | 5'11" | 185 LBS | 11/10/1997

R/R | 6'2" | 190 LBS | 9/2/1997

TRADE - 2021 (PHI)

COMM	UK	GIL	LIJ	PIE				Ľ	ORAFT - 9TH	ROUND	2019 (VCU)
	La	st Five G	ames	(^GS /	*GF)				Splits (V	Vith BO	N)
Date	Dec	IP(Pit)	R/ER	È Η/Η	R ′K/	BB	IR/S	Spli	t BAÀ	HR	K/BB
4-7 @ HFD	ND^	3.0(61)	0/0	3/0) 4	/2	0/0	Hom	e .077	1	5
4-13 v AKR	ND*	4.0(56)	1/1	1/*	5	/1	0/0	Awa		0	2 5 2
								VLH		1	5
								vRH		0	2
								RISE	O00. C	0	00
					Career S						
Yr	W-L	Sv/O/H	ERA				K/BB				HBP/WP
2019	0-0	4/5/0	1.77	14/0/			21/5	4/4		0.89	1/0
2021	4-8	2/3/1	4.97	21/1			78/29				2/4
2022	8-5	0/1/0	3.79	25/1			13/48				8/6
2023	0-0	0/0/0	1.29	2/1/	17	.0	9/3	1/1	4/1	1.00	1/0
					High						
	IP	Н		R	ER	HR		K	BB	Pit	Stk
Season	4.0(1		X)	1(1x)	1(1x)	1(1)		5(1x)	2(1x)	61(1x)	37(1x)
Jeason	4-13			4-13	4-13	4-1		4-13	4-7	4-7	4-7
Career	6.0(5			7(2x)	7(1x)	4(2)		8(2x)	6(1x)	91(1x)	58(1x)
Career	7-4-2			-20-21	6-20-21	6-29-	22 5	5-19-22	5-31-22	7-4-22	6-29-22
		Scorele	ss Str	eaks					Adv. S		
Active								SwStr%	GB/FB	LD%	HR/FB
Longest								13.8%	3.0	25.0%	0.3
					Quick	Hit:					

Sixth-most strikeouts and innings across the Orioles' system in 2022, along with the third-most wins. Held opponents to a .183 average with runners in scoring position. // Threw four, one-hit, shutout innings and picked up a save for Aberdeen in the South Atlantic League Division Series vs Brooklyn. // Named South Atlantic League pitcher of the Week on May 15, after twirling six shutout innings with eight strikeouts against Hudson Valley. Part of a month where he pitched to a 1.64 ERA and held opponents to a .116 average. // Spent all three seasons in Aberdeen, but due to the reclassification of minor league baseball, advanced to High-A from Single-A short season in between 2019 and 2021. // Spent three seasons starting games for VCU. Was first-leam all-conference as a senior, posting a 2.50 ERA through 20 starts and 86.1 innings. His 118 strikeouts in 2019 are fourth-most in program history.

NOLAN HOFFMAN

R/R | 6'4" | 190 LBS | 8/9/1997 MILB RULE 5 DRAFT - 1ST ROUND 2021 (SEA)

	12	ist Five G	ames	(AGS / *	GE)				-	Splite (With BO	٨/)
Date	Dec	IP(Pit)	R/ER		R K	(/BB	IR/S	\$	Split			K/BB
4-7 @ HFD	Sv*	1.0(12)	1/1	2/0		0/0	0/0		Home			N/DD ∞
4-12 v AKR	Sv*	1.0(12)	0/0	0/0		1/0	0/0					õ
4-12 V AKR	L*	2.0(20)	2/1	2/1		2/0	0/0		Away			0
4-10 V AKK	L	2.0(20)	2/1	Z/ 1		2/0	0/0	,	VRHF			~
									RISF		1	00
					Caraar	Ctata			RISP	<u>.333</u>		
Yr	14/1	Sv/O/H	ERA		Career	IP	K/B	D		H/HF	WHIP	
	W-L								R/EF			HBP/WP
2018	2-3	4/5/3	2.16	21/0/		25.0	23/		10/6			4/5
2019	0-1	4/4/0	1.08	9/0/		8.1	7/4		2/1	4/0	0.96	0/0
2021	1-2	6/7/2	3.53			51.0	55/1		21/20			2/2
2022	2-2	0/2/1	3.62	20/0		27.1	25/		15/11		1.35	3/1
2023	0-1	2/2/0	4.50	3/0/		4.0	3/0		3/2	4/1	1.00	0/0
Career	5-9	16/20/6	3.11	90/2/		15.2	113/3	<u>35</u>	51/40) 96/4	1.13	9/8
					Hig							
	IP			R	ER		IR	k		BB	Pit	Stk
Season	2.0(1			2(1x)	1(2x)		1x)	2(1		0(3x)	20(1x)	17(1x)
Jeason	4-1			4-16	4-16		-16	4-		4-16	4-16	4-16
Career	3.0(1			6(1x)	5(1x)	1(4x)	5(1	lx)	2(7x)	41(1x)	29(1x)
Career	9-15	21 9-7-	22 9	9-7-22	9-8-21	4-1	6-23	9-15	5-21	9-16-22	8-17-21	8-17-21
		Scorele	ss Str	eaks						Adv.	Stats	
Active								SwS		GB/FB	LD%	HR/FB
Longest	2.0) 4/1:	2-	OF	H, 0BB,	3K		7.7	7%	1.5	16.7%	0.3
					Quick	Hit:						

Has missed 191 games between two seasons of injury. // Pitched for Scottsdale in the 2022 Arizona Fall League. Allowed 5 ER in 12.1 IP, with 17 strikeouts compared to just 2 walks. // Missed 71 games on the Injured List stint that began on May 31st. Activated on 8/23, finishing the season with scoreless performances in 5 of his final 6 outings, despite allowing 6 runs (4 ER) in an inning to Richmond on 9/7. Did not throw more than 10 innings in a month (May) all season. // Selected as the first overall pick in the Minor League portion of the Rule 5 draft in December 2021. // In 2021, appeared in 13 games for High-A Everett, and 24 games for Low-A Modesto. // His 37 appearances were the sixth-most in the Seattle organization, while his 25 games finished were the most in the system. // Only made nine appearances in 2019 before being shut down at the end of April and requiring Tommy John surger, // Initially drafted by Seattle in the 5th round of the 2018 draft out of Texas A&M University. // Played two seasons at Hutchison Valley CC prior to transferring to Texas A&M. by Seattle in the 5th round or the 2010 CC prior to transferring to Texas A&M.

CONNED I OEDDICH

R/R | 6'3" | 215 LBS | 9/13/1997

CONN	EK	LUE	PK	СП							TRADE -	2020 (PIT)
	La	ist Five G	ames	(^GS /	*GF)			1			Nith BO	
Date	Dec	IP(Pit)	R/ER			K/BB	IR/S		Split		HR	K/BB
4-8 @ HFD	ND	0.2(15)	0/0	0/0		2/1	2/1		Hom		0	1
4-15 v AKR	ND*	1.0(13)	0/0	0/0)	1/1	0/0)	Away		0	2 2
									VLHF		0	2
									vRH		0	1
									RISF	000. °	0	2
					Caree			-	-			
Yr	W-L	Sv/O/H	ERA	GP/S		IP	K/B		R/EF			HBP/WP
2018	1-4	7/7/1	2.83	22/0		28.2	31/1		12/9		1.12	1/2
2019	5-4	1/2/6	3.94	33/8		96.0	95/2		51/42			5/10
2021	2-5	0/0/0	5.63	14/1		56.0	57/1		35/35			1/9
2022	3-1	6/6/4	4.50	32/3		72.0	77/2		36/36			0/10
2023	0-0	0/1/0	0.00	2/0		1.2	3/2		0/0	0/0	1.20	0/1
Career	11-14	14/16/11	4.32	103/2		254.1	263/	<u>84</u>	134/12	22 264/2	3 1.37	7/32
						ghs						
	IP			R	ER		HR		K	BB	Pit	Stk
Season	1.0(1	(2) Ix) 0(2)	<) (0(2x)	0(2x)(2x)		1x)	1(2x)	15(1x)	8(1x)
Ocason	4-1			4-15	4-15		4-15		-8	4-15	4-8	4-8
Career	6.0(3			7(1x)	7(1x		3(1x)		(1x)	4(1x)	91(1x)	62(1x)
Carcer	8-27-			-16-21	7-16-2	<u>21 4-</u>	12-22	7-	5-19	<u>8-28-21</u>	9-15-21	8-27-19
		Scorele								Adv.		
Active	1.2				H, 2BB				Str%	GB/FB	LD%	HR/FB
Longest	1.2	2 <u>4/8-P</u>	res	0	H, 2BB	<u>3, 3K</u>		13	.3%	0.0	0.0%	0.0
	Qu	ick Hit: A	lowed	2 IR to	score	in sea	ason de	ebut	, blowi	ing a sav	е	

Quick Hit: Allowed 2 IR to score in season debut, blowing a save Led the Baysox in saves last season while ranking 5th in the Orioles' system. Also had the 4th-most strikeouts and innings in Bowie. // Second pitch thrown in his Double-A career was a solo HR. Leoprich would go on to allow a career-high three home runs to the Rumble Ponies in a 9-4 Bowie loss on 4/12. Pitched four, one-hit, shutout innings to pick up the save against Harribsurg on 67. After pitching to a 10.61 ERA in April and May, rebounded with a 1.71 ERA through the month of August. Pitched to a 0.90 ERA in 201P during day games, as opposed to a 5.88 ERA in 52 IP during night games. (Ji ni 2021, made 11 appearances for High-A bedreden, and three for FCL Orioles. // Made six appearances (four starts) with the Mesa Solar Sox in the Arzona Fall League in 2021. 2-1 8.38 ERA 115 K / 18 BB / 19.1 IP./ Traded to Baitimore on September 20, 2020 from Pitsburgh in exchange for cash and International bonus pool capacity. // Tom meniscus in his left knee kept him from making his start in 2021 turili late June // Return to High-A after recovering from his torm meniscus was tough, allowed T earned runs over eight linnings, including five home runs. Allowed only 18 earned runs over his following 38 innings to complete the season. // After initially being drafted as a reliever, began the transition into more starting roles in May 2019. Made 33 appearances out of the bullpen before of California // Only a part-time starter at Saint Mary's. made 11 starts in 38 career appearances. Played with 2021 NL Cy Young Award Winner Corbin Burnes during his freshman season at Saint Mary's. appear Mary's.

EASTON LUCAS

L/L | 6'4" | 180 LBS | 9/23/1996

LAJIC		LUC								IRA	DE - 2	019 (MIA)
	La	ist Five G	ames	(^GS /	*GF)				Splits	(With I	BOW	/)
Date	Dec	IP(Pit)	R/ER	È H/H	R ′K/	BB	IR/S	S Sp	it ḋBA	νÀ Η	R	΄ Κ/BB
4-7 @ HFD	W	1.0(20)	0/0	0/0) 2	2/0	0/0	Hon	ne .00)0 00)	~~~~~~~~~~~~~~~~~~~~~~~~~~~~~~~~~~~~~~~
4-15 v AKR	ND	2.0(28)	0/0	0/0) 4	/0	0/0	Awa	ay .00)0 ()	~
		. ,						VLH	IŘ .00)0 ()	00
								VRH	IP .00)0 00)	00
					Career							
Yr	W-L	Sv/O/H	ERA			Р	K/BI					HBP/WP
2019	1-2	0/0/1	3.63			4.2	41/9				10	2/1
2021	3-1	1/2/1	3.96	27/0		3.2	50/1				24	3/2
2022	3-1	1/3/5	4.76	32/0		6.2	65/2				32	3/4
2023	1-0	0/0/0	0.00	2/0/		.0	6/0				00	0/0
Career	8-4	2/5/7	4.13	74/9/	17 13	3.0	162/4	47 65/6	61 114	/14 1.	21	8/7
					High	IS						
	IP			R	ER	н		K	BB	P		Stk
Season	2.0(1			0(2x)	0(2x)	0(2		4(1x)	0(2x)			18(1x)
0003011	4-1			4-15	4-15	4-		4-15	4-15			4-15
Career	4.0(1			6(1x)	6(1x)	2(1		8(1x)	2(12x			39(1x)
Galeer	8-2-			-18-19	8-18-19	8-18	<u>3-19</u>	8-7-19	8-23-2			8-7-19
		Scorele								v. Stats		
Active	3.0				H, 0BB,			SwStr%	GB/FE			HR/FB
Longest	3.0) <u>4/7-</u> F	res	0	H, 0BB,	6K		5.0%	1.0	0.0	%	0.0
					Quick	Hit:						

Conceded 4 ER in 11 IP for Scottsdale in the 2022 Arizona Fall League – striking out 14 and walking 7. // Tied for the second-most appearances for the Baysox and the seventh-most through the Orioles' system in 2022. Held left-handed hitters to a .203 average. // Allowed 20 ER over 20 IP in May and June, before not allowing a run in 10 IP during the month of July. Ended an up-and-down 2022 season on a sour note, allowing 7 ER across his final 8.2. IP through the month of September. // 27 appearances for Aberdeen in 2021 was one shy of tyng the team high. // Second season in the Orioles organization after being traded from Miami in exchange for 28 Jonathan Villar in December of 2019, who has now been a part of eight organizations, and is currently a FA. // Initially drafted in the 14th round of the 2019 draft by Miami out of Pepperdine. Threw a complete game on 3/23/19 against Gonzaga. // Oldest of seven children.

PITCHING INFORMATION

XAVIER MOORE

XAVIE	DЛ	AOO	DE					~	/ 102		1/// 1999
VUAL											2019 (TEX)
	La	st Five G								Vith BO	
Date	Dec	IP(Pit)	R/ER	H/HF			r/S	Split		HR	K/BB
4-11 v AKR	ND*	2.0(36)	2/2	5/0	3/		/0	Home		0	00
4-18 @ ALT	ND	0.2(28)	4/4	3/1	2/	1 2	/2	Away		1	2
-								VLHP		0	2
								VRHF		1	00
								RISP	.625	1	2
					Career S						
Yr	W-L	Sv/O/H	ERA	GP/S/			BB	R/ER			HBP/WP
2017	0-0	2/2/0	3.60	12/0/6			7/8	8/6	15/0	1.53	2/3
2018	0-1	0/1/0	5.30	13/0/6			/10	12/11		1.61	1/4
2019	2-1	0/0/0	5.59	9/4/0			/11	13/12		1.50	1/4
2021	2-4	0/0/3	5.97	21/3/			/25	29/25		1.38	4/5
2022	2-4	10/10/1	1.36	30/0/2			/15	11/5	18/1	1.00	2/8
2023	0-0	0/0/0	20.25	2/0/1			/1	6/6	8/1	3.38	0/0
Career	6-10	12/13/4	4.63	87/7/4			7/70	79/65	5 106/12	2 1.39	10/24
					Highs						
	IP			R	ER	HR		K	BB	Pit	Stk
Season	2.0(1			(1x)	4(1x)	1(1x)		(1x)	1(1x)	36(1x)	26(1x)
Season	4-1			1-18	4-18	4-18		1-11	4-18	4-11	4-11
Career	4.0(4	lx) 6(1	x) 5	5(3x)	5(2x)	3(1x)	7	(1x)	5(1x)	66(1x)	39(2x)
Carcer	5-20-				<u>7-20-21</u>	7-20-21	1 5-1	14-21	<u>7-25-21</u>	5-26-21	5-26-21
		Scorele	ss Stre	aks					Adv. S		
Active									GB/FB	LD%	HR/FB
Longest							19	9.4%	2.0	62.5%	0.0
Quick	< Hit [.] A	llowed a	arand s	slam afte	er allowi	na two ii	nheri	ted runi	ners horr	e on 4/1	8

GUICK FIIT: Allowed a grand slam after allowing two inherited runners home on 4/18 ERA and BAA was lowest, and 15.82 K/9 was highest through Orioles' system among players with at least 30 innings 1022: Had the second-most saves across the Orioles' system. If Was a part of a combined no-fitter with Daniel Lloyd and Peter Van Loon on 6/18/2022 where he contributed a scoreless inith inning. Did not allow an earned run in 6 of final 17 appearances (18.1 innings) in 2022; Alter recording two shutout innings and a save in postseason action for first-half champion High-Aberdeen. Named SAL 2022 Postseason All-Star. // Began 2021 with Single-A Delmarva, posting a 2.89 ERA through 18.2 innings, before promotion to Aberdeen on 6/25/2021. Allowed 19 earned runs in as many innings for the IronBirds. // Pitched to a 5.59 ERA through 19.1 innings in 2019 for the GCL Orioles. Never appeared for Twins organization but pitched in 25 games in the Texas Rangers organization across the Arizona Complex League and Single-A short season Spokane after being selected by Texas in the 16th round in the 2017 draft.

				-				R/F	8 6'2"	220 LBS	3/9/1998
HOUS	τοι	N RC)Tł	1			D				Aississippi)
	Las	st Five G	ames	(^GS / *	GF)		-	<u> </u>	Splits (V	Vith BOV	N)
Date	Dec	IP(Pit)	R/ER	H/H	R K/	BB IR	r/s	Split	BAA	HR	K/BB
4-7 @ HFD		4.0(64)	2/2	4/1			/0	Home		2	1
4-14 v AKR	ND	2.2(74)	3/3	4/2	2 3/	/3 0	/0	Away		1	1
								VLHÝ		2	0.7
								VRHP		1	2
								RISP	.167	1	1
			_		Career S						
Yr		Sv/O/H	ERA	GP/S			BB	R/ER			
2019	4-0	0/0/1	1.42	10/4			/13	5/5	19/1	1.01	0/0
2021	8-4	2/2/0	4.54	23/10			/31	48/41	69/8	1.23	4/7
2022	10-5	0/0/0	4.49	26/16			8/42	53/50			4/5
2023	0-0	0/0/1	6.75	2/0/			/5	5/5	8/3	1.95	1/1
Career	22-9	2/2/2	4.13	61/30			9/91	111/10	1 189/22	2 1.27	9/13
					High						
	IP	Н		R	ER	HR		K	BB	Pit	Stk
Season	4.0(1			3(1x)	3(1x)	2(1x)		B(1x)	3(1x)	74(1x)	41(1x)
000001	4-7			4-14	4-14	4-14		4-14	4-14	4-14	4-14
Career	5.2(1			6(4x)	6(4x)	2(4x)		B(1x)	4(2x)	86(1x)	54(1x)
Oaroor	5-11-2			-21-22	6-21-22	4-14-23	<u>3 6-</u>	15-22 8		5-17-22	5-17-22
		Scorele						7. 6/	Adv. S		
Active	3.0	4/7-P	res	11	H, 1BB, 2	2K			GB/FB	LD%	HR/FB
Longest							1:	3.0%	1.1	15.0%	0.4
					Quick I	dit:					

Quick Hit: One of five Orioles' minor league arms to throw over 80 innings each of the past two seasons. // Fifth most innings, eighth most strikeouts and second most wins across the Orioles' system in 2022. // Struck out a career-high eight in four shubut, one-hit innings against Jersey Shore on June 15. Allowed only one earned run across his last 29.2 innings of the season, including four scoreless innings across two postseason outings. // Also spent 2019 in Aberdeen when it was the Single-A short season affiliate of the Orioles, before spending 2020 in Single-A Delmarva. // Pitched in both a starting and relief role for three seasons at Iole Miss after growing up and attending high school in Oxford. Named a Freshman All-American in 2017, with a staff low 1.57 ERA. // Had a 20-strikeout complete game for Elmira in the Perfect Game Collegiate Baseball League in the summer of 2017.

KADE	ST	ROV	VD				L				9/17/1997 T Virginia)
	La	st Five G	ames	(^GS / 3	*GF)			1	Splits ()	With BO	N)
Date	Dec	IP(Pit)	R/ER	H/H	R K/	BB IR	/S	Split			K/BB
4-8 @ HFD	н	1.1(35)	2/0	0/0) 2	/2 0	0	Hom		0	0
4-13 v AKR	ND	1.0(16)	0/0	0/0			/1	Awa		Õ	1
4-18 @ ALT	ND*	3.0(37)	0/0	0/0			/0	VLH		Õ	0.2
		()					-	VRH		Õ	00
								RISE		Õ	0
					Career S	Stats					
Yr	W-L	Sv/O/H	ERA	GP/S			BB	R/EF	R H/HR	WHIP	HBP/WP
2019	2-0	3/3/1	0.00	13/1/		7.0 19	9/7	1/0	11/0	1.06	0/3
2021	0-3	1/3/4	8.05	21/1			/15	34/34		1.63	2/6
2022	2-1	1/1/2	1.06	13/1			/6	6/2	10/2	0.94	1/1
2023	0-0	0/0/1	0.00	3/0/			/4	2/0	0/0	0.75	0/1
Career	4-4	5/7/8	4.19	50/3/			/32	43/30	68/8	1.29	3/11
					High						
	IP	Н		R	ER	HR		К	BB	Pit	Stk
Season	3.0(1	x) 0(3	x) 2	2(1x)	0(3x)	0(3x)	2	(1x)	2(1x)	37(1x)	21(1x)
Season	4-1			<i>à-8</i> ′	4-18	4-18		à-8´	<u>4-8</u>	4-18	4-18
0	3.0(3	3x) 8(1	x) (6(1x)	6(1x)	2(1x)	5	(1x)	3(3x)	57(1x)	41(1x)
Career	4-18-			16-21	7-16-21				4-15-22	7-16-21	7-16-21
		Scorele		aks					Adv.		
Active	4.0				H, 2BB, 1	1K	Sw	/Str%	GB/FB	LD%	HR/FB
Longest	4.0) 4/1	3-		H, 2BB, 1		7	.8%	1.5	0.0%	0.0
					Quick	Hit:					

2023 Spring Training NRI – Allowed an earned run with four walks and two strikeouts in two-thirds of an inning against Detroit on 226. // Limited to 17 regular season innings in 2022 due to injury. Placed on the IL on 5/21 after eight innings and just one earned run allowed to start the season for High-AAberdeen. Sent on a rehab assignment on 8/12 to the FCL Orioles, before being sent back to Aberdeen four days later. Plitched 11 innings to close out the season for the IronBirds, including four innings of postseason action, which ended with him allowing three earned runs in the seventh inning of game three in the South Atlantic League Championship Series – a game the IronBirds would lose 4-0. // Saw 2021 season end in late August, also due to injury in Aberdeen. His EFA and BAA were both a team worst for any picher with at least 20 innings. // Piched for the IronBirds in 2019 as the A-SS affiliate for the Orioles in 2019. // Played three seasons for West Virginia – two as a full-time starter. His 36 career starts are eighth in school history. in school history

PETER VAN LOON

R/R | 6'2" | 175 LBS | 1/7/1999

R/R | 6'5" | 210 LBS | 2/18/1999 DRAFT - 16TH ROUND 2021 (UC IRVINE)

								PRATT	10111110	DIAD FOFI	(oc invince)
	La	st Five G	ames	(^GS /						With BO	
Date	Dec	IP(Pit)	R/ER			BB	IR/S	Spli			K/BB
4-8 @ HFD	ND	2.0(26)	1/1	2/0) 1	/0	0/0	Awa		0	00
_								VLH			~~~~~~~~~~~~~~~~~~~~~~~~~~~~~~~~~~~~~~~
								VRH		0	0
								RISI	D .333	0	0
					Career						
Yr	W-L	Sv/O/H	ERA	GP/S		P	K/BB				HBP/WP
2021	0-1	0/1/1	3.46	6/2/		3.0	16/0			0.85	0/1
2022	11-4	0/0/0	3.25	24/14		3.2	97/32			1.26	7/2
2023	0-0	0/0/0	4.50	1/0/		.0	1/0	1/1	2/0	1.00	0/0
Career	11-5	0/1/1	3.30	31/1	6/3 10	3.2	114/3	2 43/3	8 93/8	1.21	7/3
					High						
	IP	Н		R	ER		R	K	BB	Pit	Stk
Season	2.0(1			1(1x)	1(1x)	0(1		1(1x)	0(1x)	26(1x)	21(1x)
Jeason	4-8			4-8	4-8	4-		4-8	4-8	4-8	4-8
Career	6.0(1			5(1x)	4(1x)	2(2		8(1x)	4(1x)	87(1x)	55(1x)
Carcer	6-30-			-13-22	7-13-22	7-24	1-22 {	<u>5-19-22</u>	9-1-22	9-1-22	6-30-22
		Scorele								Stats	
Active	1.0				H, 0BB,		5	SwStr%	GB/FB	LD%	HR/FB
Longest	1.0) <u>4/8-</u> F	res	0	H, 0BB,			11.5%	0.5	50.0%	0.0
					Quick	Hit:					

Most wins and tenth most innings across Orioles' system in 2022. // Pitched to a 0.96 ERA in the month of June, allowing just three runs across 28 innings, while striking out 32 compared to just 10 walks. Also held opponents to .188 average in the month of June. Was a part of a combined no-hitter with Daniel Loyd and Xavier Moore on June 18, where he started and contributed five scoreless frames. Went four or more scoreless innings seven times on the season. Started two postseason contests for the IronBirds, allowing a single run over nine innings, including going four scoreless frames in the South Atlantic League Championship Series. // Pitched two seasons at UC Irvine, where he posted a 4.03 career ERA in 19 appearances (18 starts) across 96 innings. // Transferred to UC Irvine in 2020 after spending two seasons at Ohne College, pitching 26 games (22 starts) with an ERA of 2.19, striking out 133 batters and walking just 33 in 119 innings. // Pitched two leason and entered college with a mid-80s fastball before truly developing his game at Ohlone. // Oldest of six siblings.

		D VE st Five G			*GE)			1	Splite ()	Vith BOV	2022 (MIA)
Date	Dec	IP(Pit)	R/ER	H/H	IR K/I	SB IE	R/S	Spli		HR	K/BB
4-11 v AKR	L	3.0(40)	3/2	3/1			/0	Hom		2	1.5
4-16 v AKR	ND	2.0(36)	2/2	2/1			/0	VLH		ō	1
- 10 77444	ND	2.0(00)	2/2	2)	,		10	VRH		2	2
								RISE		1	~
								1.001	.000		
					Career S	Stats					
Yr	W-L	Sv/O/H	ERA	GP/S	S/F II	р K/	BB	R/EF	R H/HR	WHIP	HBP/WP
2021	7-2	0/0/1	2.55	23/14	4/3 99	.0 93	/11	34/2	3 74/10	0.86	4/4
2022	2-9	0/0/0	5.60	16/13	3/0 64	.1 68	/16	47/4) 72/13	1.37	3/3
2023	0-1	0/1/0	7.20	2/0/			/2	5/4	5/2	1.40	0/0
Career	9-12	0/1/1	3.85	41/2	7/3 16	3.1 164	4/29	86/7	2 151/25	5 1.07	7/7
					High	S					
	IP	Н		R	ER	HR		K	BB	Pit	Stk
Season	3.0(1			3(1x)	2(2x)	1(2x)		2(2x)	1(2x)	40(1x)	26(1x)
Season	4-1			4-11	4-16	4-16		1-11	4-16	4-11	4-11
Career	8.0(1			7(1x)	7(1x)	5(1x)	1(D(1x)	3(2x)	100(1x)	72(1x)
Carcer	7-29-			24-22	5-24-22	5-24-22	<u>2 8</u> -	4-21	4-17-22	7-23-21	7-23-21
		Scorele	ss Stre	eaks					Adv. S		
Active								vStr%	GB/FB	LD%	HR/FB
Longest							11	1.8%	3.7	17.6%	0.7

ULICK TIII: Suffered IL stints on three separate occasions with Bowie last season – in May, June, and July. Did not appear in another game for the Baysox after 7/8 but did have six appearances between the FCL Orioles and High-A Aberdeen, including a relief spell in the postseason for the IronBirds. Allowed 5 home runs across 5 innings in an outing against Erie on 5/24 – a team high for the season. // Acquired by Baltimore on 4/4/22 in a trade with the Miami Marins. Reported to Bowie on 4/6, pitched on 4/10. // Originally ranked as the Marlins No. 34 prospect by Baseball America. Also listed as the Best Changeup and Best Control in the Marins ystem. // Originally signed as a minor league free agent by Miami in July of 2020, after being born in the city. // Played two seasons at Florida State with a 6-2 record and a 3.16 ERA in 62.2 innings, with 71 strikeouts to just 14 walks. Pitched at Hillsboro Community College prior to joining Florida State.

ATTING INFORMATION

QUALIFIED BATTING LEADERS

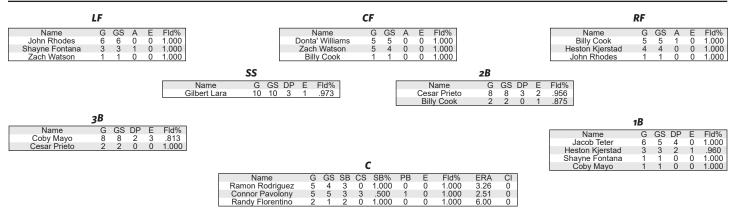
Player	AVG	Player	HR	Player	RBI	Player	SB	Player	OPS
Cesar Prieto	.349	Heston Kjerstad	5	John Rhodes	10	Heston Kjerstad	3	Heston Kjerstad	1.109
Heston Kjerstad	.282	Coby Mayo	2	Heston Kjerstad	7	Billy Cook	2	Cesar Prieto	.866
John Rhodes	.276	Cesar Prieto	1	Coby Mayo	5	Cesar Prieto	2	John Rhodes	.847 .736
Donta' Williams	.238	John Rhodes	1	Cesar Prieto	5	Donta' Williams	2	Coby Mayo	.736
Coby Mayo	.225	Zach Watson	1	Gilbert Lara	3	Shayne Fontana	1	Donta' Williams	.718
Player	2B	Player	3B	Player	XBH	Player	K	Player	BB
Cesar Prieto	3	•		Heston Kjerstad	7	Billy Čook	13	Heston Kjerstad	5
John Rhodes	3			Coby Mayo	4	Donta' Williams	11	Billy Cook	4
Heston Kjerstad	2			Cesar Prieto	4	Heston Kjerstad	10	Shayne Fontana	4
Coby Mayo	2			John Rhodes	4	Jacob Ťeter	10	Ramon Rodriguez	4
Donta' Williams	2			Donta' Williams	2	Coby Mayo	9	Gilbert Lara	3

GAMES BY LINEUP POSITION (OPS)

MULTI-HIT G MULTI-RBI G Home Run Tracker

Player	1st	2nd	3rd	4th	5th	6th	7th	8th	9th	2	3	4+	Tot	2	3	4	Tot	Solo :	2R	3R	GS	Tot	GA Tie	Last
Billy Cook	6 (.507)			2 (.111)	1 (.250)								0				0					0		
Randy Florentino									1 (.333)				0				0					0		
Shayne Fontana				1 (.000)	3 (.717)		2 (.873)	1 (1.000)		2			2				0					0		
Heston Kjerstad	2 (.476)	8 (1.249)								2	1		3	2			2	5				5	3	4/15 v AKR
Gilbert Lara						1 (.000)	1 (.000)	1 (.000)	7 (.504)	2			2	1			1					0		
Coby Mayo		2 (.555)	8 (.780)							2			2	1			1	2				2		4/18 @ ALT
Connor Pavolony								4 (.250)	1 (.000)				0				0					0		
Cesar Prieto	2 (.583)		2 (.777)	6 (.984)						2	2		4		1		1	1				1	1	4/11 v AKR
John Rhodes					5 (.818)	3 (.899)				2			2	3	1		4		1			1	1	4/9 @ HFD
Ramon Rodriguez							2 (.250)	2 (1.000)	1 (.000)				0				0					0		
Jacob Teter				1 (1.000)			2 (.125)	3 (.311)					0				0					0		
Zach Watson					1 (.500)	3 (.222)	1 (.500)		1 (1.250)				0				0	1				1		4/15 v AKR
Donta' Williams				1 (1.167)		4 (.650)	2 (.619)						0		1		1					0		
Team Totals										12	3	0	15	7	3	0	10	9	1	0	0	10	5 0	

FIELDING STATISTICS



$ \begin{array}{c ccccccccccccccccccccccccccccccccccc$	'1999 DINE)
Date H-AB RBI HR K BB SB Split AVG HR K 4-12 v AKR 1-3 0 0 1 1 0 Home .150 0 2 4-13 v AKR 1-5 0 0 2 0 0 Away .118 0 3 4-15 v AKR 0-3 0 0 1 1 0 vLHP .000 0 4-16 v AKR 0-4 0 0 2 1 0 RHP .167 0 2 4-18 @ALT 0-4 0 0 1 0 0 RISP .000 0 2 4-18 @ALT 0-4 0 1 0 0 RISP .000 0 2 Yr G AVG HR RBI OPS 2B R K BB S 2021 29 263 6 29 .819 <td></td>	
4-13 v AKR 1-5 0 0 2 0 0 Away 118 0 4 4-15 v AKR 0-3 0 0 1 1 0 vLHP .000 0 4 4-15 v AKR 0-4 0 0 2 1 0 vLHP .000 0 4 4-16 v AKR 0-4 0 0 2 1 0 RHP .167 0 3 4-18 @ALT 0-4 0 0 1 0 0 RISP .000 0 2 4-18 @ALT 0-4 0 0 1 0 0 RISP .000 0 2 Yr G AVG HR REI OPS 2B R K BB S 2021 12 221 15 65 .720 21 49 139 34 2 2023 9 .135 0	/BB
$ \begin{array}{c ccccccccccccccccccccccccccccccccccc$	2.6
4-16 v AKR 0-4 0 0 2 1 0 VRHP .167 0 2 4-18 @ ALT 0-4 0 0 1 0 0 RISP .000 0 2 Yr G AVG HR RBI OPS 2B R K BB S 2021 29 .263 6 29 .819 8 20 41 9 1 2022 112 .221 15 65 .720 21 49 139 34 2 2023 9 .135 0 0 .400 1 6 13 4 2 Career 150 .224 21 94 .719 30 75 193 47 3 Adv. Stats Xats Xats Xats Xats Xats	5
4-18 @ ALT 0-4 0 1 0 0 RISP .000 0 2 Yr G AVG HR RBI OPS 2B R K BB S 2021 29 .263 6 29 .819 8 20 41 9 1 2022 112 .221 15 65 .720 21 49 139 34 2 2023 9 .135 0 .400 1 6 13 4 .3 Career 150 .224 21 94 .719 30 75 193 47 .3 Highs Adv. Stats Adv. Stats .4 .4 .24	4
Yr G AVG HR RBI OPS 2B R K BB S 2021 29 .263 6 29 .819 8 20 41 9 1 2022 112 .221 15 65 .720 21 49 139 34 2 2023 9 .135 0 .400 1 6 13 4 .2 Career 150 .224 21 94 .719 30 75 193 47 3 Highs Idsp Idsp Idsp Idsp Idsp .244 Stats	3
Yr G AVG HR RBI OPS 2B R K BB SS 2021 29 .263 6 29 .819 8 20 41 9 1 2022 112 .221 15 65 .720 21 49 139 34 2 2023 9 .135 0 0 .400 1 6 13 4 2 Career 150 .224 21 94 .719 30 75 193 47 3 Highs Adv. Stats	2.5
2021 29 263 6 29 819 8 20 41 9 1 2022 112 .221 15 65 .720 21 49 139 34 2 2023 9 .135 0 0 .400 1 6 13 4 2 Career 150 .224 21 94 .719 30 75 193 47 3 Highs Adv. Stats	
2022 112 .221 15 65 .720 21 49 139 34 2 2023 9 .135 0 .400 1 6 13 4 .2 Career 150 .224 21 94 .719 30 75 193 47 3 Highs Adv. Stats	SB
2023 9 .135 0 .400 1 6 13 4 .71 Career 150 .224 21 94 .719 30 75 193 47 3 Highs Adv. Stats	10
Career 150 .224 21 94 .719 30 75 193 47 3 Highs Adv. Stats	25
Highs Adv. Stats	2
	37
Season 1(5x) 0(9x) 0(9x) 3(1x) 1(4x) 1(2x) Oppo% 28.6%	
4-13 4-18 4-18 4-8 4-16 4-7 SWStr% 13.9	
Career 4(1x) 9(1x) 3(1x) 4(6x) 2(6x) 2(5x) GB/FB 1.2	2
9-4-21 9-4-21 9-4-21 5-21-22 8-27-22 8-31-22 PIt/PA 3.8	3
Streaks Hitting On-Base	
Active -3 4/15- 0-11 -1 4/18- 0-4	
Longest +4 4/8-4/13 4-18 +8 4/6-4/16 5-33	
<u>-3 4/15- 0-11</u>	

Quick Hit:

Quick Hit: Finished with the second-most triples, fourth-most stolen bases, and sixth most strikeouts across the Orioles' system in 2022. Also finished with the seventh-most extra-base hits, eighth-most home runs and RBI, and ninth-most doubles, all with the seventh-most games played across the system. // Had best month of the season in August, where he hit. 305 with five home runs, 21 RBI, seven stolen bases, and a. 977 OPS. // Hit. 253 (5-for-19) with a double, four RBI and three stolen bases in postseason action with High-AAberdeen. // Began 2021 Batted .258 for the Shorebirds across 22 games with six home runs, 25 RBI and seven steals. Had a historic three home run, nine RBI performance, which included two grand stams, for the Shorebirds on September 4, 2021, against the Carolina Mudcats. // Regular starter all four years at Pepperdine, where he finished ninth in program history with 26 home runs, including a conference-leading 17 as a senior in 2021. Had a three-home run performance on May 22 against BYU.

DANDY ELODENTINO

L/R | 5'11" | 182 LBS | 7/5/2000

KAND	I FLC	JKEI	N I I I	U				MILB FR	ee Agei	NT - 2023
	L	ast Five	Games				Sp	lits (With	n BOW	()
Date	H-AB		HR	K	BB	SB	Split	AÙG	HR	′ K/BB
4-14 v KAN	V 3-4	2	0	0	0	0	Home	.000	0	0
4-16 v AKF		0	0	0	0	0	Away	.000	0	0
4-18 @ AL	T 0-2	0	0	0	0	0	VLHP	.000	0	0
-							VRHP	.000	0	0
					er Stats					
Yr	G	AVG	HR	RBI	OPS		R	K	BB	SB
2018	60	.309	6	35	1.00		48	51	53	8
2019	40	.243	2	21	.67		18	41	25	0 2 2
2021	52	.148	3	12	.49		19	54	20	2
2022	51	.242	4	25	.684		24	44	21	
2023	3	.500	0	2	1.23		0	0	0	0
Career	206	.243	15	95	.742	2 31	109	190	119	12
			Highs						dv. Sta	
	Н	RBI	HR		K	BB	SB	Pull%		25.0%
Season	3(1x)	2(1x)	0(3x)		(3x)	0(3x)	0(3x)	Oppo ⁹		50.0%
000000	4-14	4-14	4-18		-18	4-18	4-18	SwStr		0.0%
Career	3(9x)	4(1x)	2(1x)	4	(2x)	3(6x)	1(12x)	GB/FE		3
-	4-14-23	6-9-18	6-9-18	9-	<u>3-22</u>	8-20-22	8-20-22	Pit/PA	4	2.2
Streaks			ting					-Base		
Active	-1	4/18-		0-2		+1	4/18-		0-2	
Longest										
	I									
				Quic	k Hit					

Quick Hit: Began 2023 in Single-A Delmarva, where he went 3-for-4 at the plate with a double and 2 RBI in a single game of action on 4/14. // Claimed by the Orioles' organization off waivers from the Texas Rangers' system on 12/722. // Spent all of 2022 at High-A Hickory, where he hit 242 in 51 games with four home runs and 25 runs batted in. // The majority of his 2019 season was played with the ALT Rangers, where he hit .243 in 39 games, and was promoted to Short-A Spokane at the end of the season, where he only featured in one contest. // Was a DSL All-Star in 2018, when he hit .309 in 60 games, with 29 of his 59 hits joing for extra bases. (I) Signed by the Rangers as an international free agent in July of 2017 out of San Juan De La Manguana in the Dominican Republic.

BATTING INFORMATION

HESTON KJERSTAD

Last Five Games Splits (With BOW) Date H-AB RBI HR K BB Splits AVG HR K/BE 4-13 v AKR 3-4 2 1 0 0 0 Home 348 4 3.5 4-14 v AKR 1-4 1 1 0 0 Away 1.88 1 1 4-15 v AKR 2-4 1 2 0 0 VIHP 333 0 1 4-16 v AKR 1-3 0 0 1 1 1 VRHP 273 5 2.2 4-18 @ALT 0-4 0 0 1 0 RISP 1.43 0 0											
$ \begin{array}{c ccccccccccccccccccccccccccccccccccc$											
$ \begin{array}{c ccccccccccccccccccccccccccccccccccc$				HR		BB	SB	Split			K/BB
4-15 v AKR 2-4 1 1 2 0 0 VLHP 333 0 1 4-16 v AKR 1-3 0 0 1 1 1 vRHP .333 0 1 4-16 v AKR 1-3 0 0 1 1 1 vRHP .333 0 1 4-18 (2) ALT 0-4 0 0 1 0 0 RISP .143 0 0 Career Stats Yr G AVG HR RBI <ops< td=""> 2B R K BB SB 2022 65 .309 5 37 .851 17 45 64 29 1 2023 10 .282 5 7 1.109 2 11 10 5 3 Career 75 .305 10 44 .887 19 56 74 .34 4</ops<>				1	0			Home			3.5
4-16 v AKR 1-3 0 0 1 1 1 VRHP 273 5 2.2 4-18 @ ALT 0-4 0 0 1 0 0 RISP 143 0 0 Career Stats Yr G AVG HR RBI OPS 2B R K BB SB 2022 65 309 5 37 851 17 45 64 29 1 2023 10 282 5 7 1.109 2 11 10 5 3 Career 75 .305 10 44 .887 19 56 74 34 4				1	1						1
4-18 @ ALT 0-4 0 1 0 RISP .143 0 0 Career Stats Career Stats Career Stats K K BB SB 2022 65 .309 5 37 .851 17 45 64 29 1 2023 10 .282 5 7 1.109 2 11 10 5 3 Career 75 .305 10 44 .887 19 56 74 34 4				1	2	0	0				1
Career Stats Yr G AVG HR RBI OPS 2B R K BB SB 2022 65 .309 5 37 .851 17 45 64 29 1 2023 10 .282 5 7 1.109 2 11 10 5 3 Career 75 .300 10 .44 .887 19 56 74 .34 4					1	1	1				
Yr G AVG HR RBI OPS 2B R K BB SB 2022 65 .309 5 37 .851 17 45 64 29 1 2023 10 .282 5 7 1.109 2 11 10 5 3 Career 75 .305 10 44 .887 19 56 74 34 4	4-18 @ AL	<u>.T 0-4</u>	0		1	<u> </u>	0	RISP	.143	0	0
2022 65 309 5 37 851 17 45 64 29 1 2023 10 .282 5 7 1.109 2 11 10 5 3 Career 75 .305 10 44 .887 19 56 74 34 4											
2023 10 .282 5 7 1.109 2 11 10 5 3 Career 75 .305 10 44 .887 19 56 74 34 4											SB
Career 75 .305 10 44 .887 19 56 74 34 4	2022	65				.851		45			1
	2023	10			7	1.109		11	10		3
Highs Adv. Stats	Career	75	.305	10	44	.887	19	56	74	34	4
				Highs							its
H RBI HR K BB SB Pull% 34.6%											
Season 3(1x) 2(2x) 1(5x) 2(2x) 2(1x) 1(3x) Oppo% 15.4%	Season	3(1x)									
4-13 4-15 4-15 4-16 SwStr% 16.4%	Season										
Career 3(6x) 3(2x) 1(10x) 4(1x) 2(6x) 1(4x) GB/FB 0.8	Caroor		3(2x)								
4-13-23 7-6-22 4-15-23 7-28-22 4-7-23 4-16-23 PII/PA 3.9	Career	4-13-23			7-28	3-22	4-7-23				3.9
Streaks Hitting On-Base			Hitt						-Base		
Active -1 4/18- 0-4 -1 4/18- 0-4	Active										
Longest +4 4/13-4/16 7-13, 3HR +9 4/6-4/16 11-35, 5HR	Longest						+9	4/6-4/16	11-	35, 5ŀ	HR
-1 4/7 0-3	Longest	-1	4/7	C)-3						

L/R | 6'3" | 205 LBS | 2/12/1999

DRAFT - 1ST RD 2020, #2 OVR (ARKANSAS)

Quick Hit: Quick Hit: Enters 2023 as the No. 6 overall prospect in the Orioles' system, and the 80th overall prospect in baseball, per MLB.com // Went 12-for-27 (.444 BA) for the Orioles in Spring Training, including hitting two home runs in his spring training debut, finishing with a team-high three. // 2022 Arizona Fall League MVP, where he slashed .357/.385/.622 with five home runs, nine doubles and 17 RBI through 22 games for Scottsdale. // Was named an Organization All-Star for the Orioles after a successful 2022 campaign between Single-A Delmarva and High-A Aberdeen. Missed the first two months of 2022 with a hamstring rinury sustained in Spring Training. Upon activation on 6/10, hit. 463 with a 1.201 OPS and 17 RBI for Delmarva in 22 games, before being promoted to Aberdeen on 7/13. Struggled to maintain tordi offensive pace with the IroBrids but finished the regular season going 9-for-31 with four extra base hits before going 6-for-23 with six RBI in six postseason contests. // Did not participate in game action each of his first two seasons with the organization, due to myocarditis. Did not make professional debut until two years and one day after his draft selection. // Selected second overall by the Orioles in 2020 out of Arkanass. Was a three-year starter for the Razonback, finishing with a career .343 BA, 421 OBP, 129 RBI and 37 HR (7th in school history). Honors in college include 2x All-SEC Second Team (2018, 2019), 2x Golden Spikes Watch List (2019, 2020), Presesson First Team All-American (2020), Freshman All-American and SEC Freshman of the Year (2018). Made College World Series twice with Razonbacks, including the Finals in 2018. // Selected in the 36th round of the 2017 MLB Draft by Seattle prior to deciding to play at Arkansas.

G	ILBE								MILB FR	EE AGEN	IT - 2023
		L	ast Five	Games				Sc	olits (with	BOW)
	Date	H-AE	B RBI	HR	Κ	BB	SB	Split	AÙG	HR	K/BB
	4-13 v AKF	R 1-4	0	0	1	0	0	Home	.227	0	6
	4-14 v AKF	R 0-4	0	0	1	0	0	Away	.000	0	0.5
	4-15 v AKF	R 0-4	0	0	2	0	0	VLHÝ	.125	0	00
	4-16 v AKF		0	0	1	1	0	VRHP	.148	0	1.3
	4-18 @ AL	Г 0-3	0	0	0	0	0	RISP	.091	0	3
				0	Caree	r Stats					
	Yr	G	AVG	HR	RBI	OPS	2B	R	K	BB	SB
	2015	63	.240	1	30	.606	7	31	53	14	3
	2016	59	.250	2	28	.613		30	59	12	2
	2017	68	.198	3	23	.504	6	18	80	9	0
	2018	115	.249	5	46	.634	26	45	94	18	1
	2019	133	.242	13	68	.655		60	123	25	3
	2021	109	.233	6	45	.617	22	29	102	16	1
	2022	88	.217	7	31	.593	7	21	90	16	0
	2023	10	.143	0	3	.354	0	1	7	3	0
	Career	645	.234		274	.609	100	235	608	113	10
				Highs						dv. Sta	
		Н	RBI	THR		K	BB	SB	Pull%		8.0%
	Season	2(2x) 4-16	2(1x)	0(10x)	2((1x)	2(1x)	0(10x)	Oppo?		2.0%
	Season		4-11	4-18		-15	4-7	4-18	SwStr		9.1%
	Career	4(4x)	5(1x)	1(37x)		(3x)	2(8x)	1(10x)	GB/FE		1.4
	-	4-27-18	7-16-16	8-28-22	8-2	3-19	4-7-23	9-7-21	Pit/PA	۱	3.3
	Streaks		Hit	ting					-Base		
	Active	-1	4/18-)-3		-1	4/18-		0-3	
	Longest	+1	4/16		2-3		+1	4/16		2-3	
	Longoot	-3	4/6-4/8	0	-10		-1	4/8		0-4	
					Quic	k Hit:					

Quick Hit: Signed by the Orioles in February as a minor league free agent after he elected to enter free agency from the Nationals' organization in November. // In total across two seasons for Double-A Harrisburg: 151 GP, 232 BA, 11 home runs, 24 doubles, 63 runs batted in, 140 strikeouts, 25 walks, one stolen base. //258 BA lifetime vs Bowie // Had a season-high 3-game on-base streak between 6/19/22 and 7/2/22 for Double-A Harrisburg: 151 GP, 232 BA, 11 home runs, 24 doubles, 63 runs and a career task between 6/19/22 and 7/2/22 for Double-A Harrisburg. // Started 2021 in High-A Wilmington. Hit. 220 in 39 games before initial promotion to Double-A, where he hit. 252 in 63 games with four home runs and a career-high 17 doubles. Promoted on 9/21/21 to Triple-A Rochester for seven games, where he went 3-for-23 with his first career Triple-A home run. // Split 2019 with 83 games in Single-A full season Hagerstown, hitting, 248 with a career-best nine home runs and 49 RBI in 52 games. // Acquired by the Nationals from the Brewers' organization on 8/31/18 as a part of the Gio Gonzalez trade. // Spent all of 2018 and the majority of 2017 in Single-A full season Wisconsin, playing only one game in 2017 for Rokie-level Helena. // Spent aftrety of 2016 in Helena at the same level, hitting. 250 in 65 games. // Originally promoted to Helena on 8/27/15 from the AZL Brewers after 12 games with them, going 9-for-44. Hit .246 for Helena in 51 games that season. Jiggined by Nilwakee on 77/214 as an international free agent for a \$3.2 million signing bonus, which remains a record for Brewers international spending.

R/R | 6'5" | 215 LBS | 12/10/2001 **COBY MAYO** DRAFT - 4TH RD 2020 (MARJORY STONEMAN DOUGLAS HS) Last Five Games Splits (With BOW) Date H-AB RBI HR BB SE Split AÙG K/BB 4-13 v AKR 4-14 v AKR 4-15 v AKR 0-5 0 0 Home .208 0 0 0 0 0 6 1.5 .250 .250 .000 0 0 Away vLHP 1-3 0 0 2.3 4-16 v AKR 0-5VRHF 0 281 167 0 ň 4-18 @ ALT 1_1 ñ RISP Career RBI Stats OPS G AVG HR 2B R BB SB 2021 2022 2023 .319 .247 .225 53 104 9 41 98 14 20 46 40 29 40 11 19 69 782 72 5 114 50 10 736 9 2 2 30 123 Career 167 .267 115 840 36 163 16 Adv. Pull% Oppo% SwStr% Highs HF State 44.4% 22.2% 11.9% RB RR SE 2(2x) 4-14 0(12x) 1(2x) 4-18 2(2x) 2(1x) 4-7 2(1x) 4-6 Season 4-16 **4-18** 3(8x) 8-31-22 4(2x) 9-8-22 3(2x) 9-11-2 GB/FB Pit/PA 6(1x) 2(3x)2(2x) 0.7 Career 5-19-22 8-<u>6-2</u> 9-15-2 Streaks Hitting On-Base 4/18 Active +11-4. HR 4/18-1-4, HR 5-15, HR +4 4/6-4/10 5-15, HR 4/6-4-10 Longest 4/11-4/13 4/11-4/12 0-14, 3K 0-9, 2K -3 Quick Hit:

Quick Hit: Got 18 with 3 doubles for the Orioles in 2023 Spring Training, including multiple balls with an exit vale above 109 moh – one of only two Orioles to do so on record this spring, // Enters 2023 season as the 10th overall Orioles prospect and the No. 9 third base prospect in baseball, per MLB Projene, // Finished 2022 tied for the third-most home runs across the Orioles' system, along with the sixth-most RBI and the eighth-most XBH despite missing 36 games. Also had the system's eighth-best slugging percentage last season. 17 errors were fifth-most in the Orioles' system. His 7 errors for Bowie were third-most on the Baysox. // Promoted to Bowie on 6/28, but only featured in three games before being put on the IL on 7/11 through 8/9 due to back spasms. Had a career-high 6 RBI against Akron on 9/15 – had two hits on the night, including a grand siam. // Began the season with High-A Aberdeen, Isashing. 250/280/479 in 63 games with 13 home runs and 42 RBI. Haif of his hits (32 of 64) were for extra bases. // Split time in 2021 between the FCL Orioles and Single-A Delmarva. Eamed promotion to the Shorebirds on 8/17 after hitting. 329 in 26 games between the FCL Orioles and Single A Delmarva. Ended promotion to Douglas HS in Florida, the same school that three-time All-Star Anthony Rizco attended, in addiory Stoneman Douglas HS in Florida, the same school that three-time All-Star Anthony Rizco attended, in addiory Stoneman Douglas HS in Florida, before baing up and Blay at the University of Florida before signing.

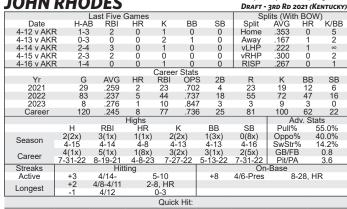
CESAR	PRI	FTO					L/R 5 INTERNAT	'9" 175 L		
CEORIN										
		Last Five						lits (With		
Date	H-AI		HR	Κ	BB		Split	AVG	HR	K/BB
4-13 v AKF	R 1-4	. 0	0	0	0	0	Home	.320	1	00
4-14 v AKF	R 1-4	0	0	0	0	0	Away	.389	0	2
4-15 v AKF	R 1-4	. 0	0	1	0	0	VLHÝ	.200	0	00
4-16 v AKE	R 2-5	1	0	1	0	1	VRHP	.394	1	2
4-18 @ AL			Õ	0	Õ	Ó	RISP	.300	Ó	00
			C	aree	r Stats					
Yr	G	AVG	HR	RBI	OPS	S 2B	R	К	BB	SB
2022	115	.273	11	57	.718	3 28	57	74	20	5
2023	10	.349	1	5	.866	3 3	3	4	1	2
Career	125	.280	12	62	.730) 31	60	78	21	7
			Highs					Ac	lv. Sta	ts
	Н	RBI	HR		K	BB	SB	Pull%		7.1%
0	3(2x)	3(1x)	1(1x)	1((4x)	1(1x)	1(2x)	Oppo%	6 4	5.7%
Season	4-8	4-7	4-11		-16	4-7´	4-16	SwStr?		7.4%
0	4(2x)	5(1x)	2(1x)	20	15x)	2(1x)	1(7x)	GB/FE	3	1.8
Career	6-30-22	6-29-22	4-22-22		5-22	4-21-22	4-16-23	Pit/PA		3.3
Streaks		Hit	ting				On	-Base		
Active	+9	4/7-Pres		8, HF	۲ ا	+9	4/7-Pres	15	-38, H	R
Langest										
Longest	-1	4/6	0-	5, K		-1	4/6		0-5, K	
	Quiek Lli		2011		0		ma of the			

Quick Hit: Had B2B 3H games in 2nd and 3rd game of the season

Quick Hit: Had B2B 3H games in 2nd and 3rd game of the season Enters the 2023 season as the No. 18 overall prospect in the Orioles' system, per MLB Pipeline. // 2023 NRI – 3-for-14 in game action. // Hit :189 in 10 games for Scottsale in the 2022 Arizona Fail League, with five of his ten hits being for extra bases. // Tenth in Orioles' system in overall average and fifth in doubles. // 22 doubles for Bowle was third-highest total on Baysos in 2022. // Hamstring Sprain. // 2022 was his professional season in America. Opened the year with High-A Aberdeen, and slashed. 340/.381/.619 with seven home runs and 20 RBI in 25 games. Finished his stint in High-A with a 10-game hit streak. Upon promotion, saw his average drop each of his four months in Bowle starting in June, going from. 281 to hitting. 163 in September, but maintained steady power numbers, despite being heralded as more of a contact hitter prior to signing with the Orioles. // Played for parts of four seasons in the Cuban National Series, the primary professional league in the country. He played most of his career with Elefantes de Clenfuegos in his hometown. In his complete foreign career, he slashed. 370/.433/.520 with 11 home runs and 39 runs driven in over 157 games. He was amid a league-corod 44-game hitting streak when his career in Cuba ended upon defecting. // Played with the Cuban National Team for four seasons, before defecting on May 27th, 2021, when the Cuban National Team arrived in Miami to complete the 2021 Olympic Baseball Qualifiers. // Upon arriving in the United States, trained with 10-year MLB vet Andres Blanco as a fielding coach.

JOHN RHODES

R/R | 6'0" | 200 LBS | 8/15/2000



Quick Hit: Quick Hit: Ranked as the No. 21 overall prospect in the Orioles' system entering the 2023 season, per MLB Pipeline. // Went 17-for-90 (.189) with 9 RBI for the Baysox in 25 games to close last season. First Double-A hit was an RBI triple. // Promoted from High-A Aberdeen ahead of August after slashing .259/.389/.428 in 58 games, hitting five home runs, 35 RBI, and going 16-for-16 in stolen base attempts. // Roommates with Colon Cowser at High-A Aberdeen, revealed to Orioles reporters that Cowser was taking up the entire kitchen table while constructing a Lego Milenium Falcon from Star Wars. // Spent two seasons at the University of Kentucky, and siashed .294/.417/.548 in 69 games with 12 home runs and 55 RBI. // Was eligible for the darf after just two collegiate seasons when MLB moved the 2021 Draft from June to July, allowing his birthday to come before the 8/27 cutoff point. // National Co-Freshman of the Year in 2020, where he was second in the nation with 10 doubles, in addition to hitling. 426 with 19 RBI in just 17 games. // Was a catcher until he broke his back his freshman year of high school and was told he could never catch again. with 19 RBI in just 17 games. // told he could never catch again.

BATTING INFORMATION

RAMON RODRIGUEZ

	L	ast Five	Games				Sp	lits (With	1 BOW	()
Date	H-AB	RBI	HR	K	BB	SB	Split	AVG	HR	K/BB
4-8 @ HFI	D 1-3	1	0	0	0	0	Home	.000	0	0.7
4-12 v AKF		0	0	0	2	0	Away	.333	0	0
4-14 v AKF	R 0-4	0	0	2	0	0	VLHP	.250	0	0.5
4-15 v AKF		0	0	0	0	0	VRHP	.000	0	1
4-16 v AKF	R 0-2	0	0	1	2	0	RISP	.000	0	0
					r Stats					
Yr	G	AVG	HR	RBI	OPS		R	K	BB	SB
2016	1	.000	0	0	.000		0	0	0	0
2017	32	.315	2	24	.837	8	17	17	10	0
2018	70	.230	1	26	.582		22	30	22	0
2019	36	.283	3	16	.791		11	25	12	0
2021	54	.253	5	29	.688		20	39	13	0
2022	63	.272	3	27	.676		26	27	15	7
2023	5	.091	0	1	.515		0	3	4	0
Career	261	.261	14	123	.687	42	96	141	76	7
			Highs						dv. Sta	
	н	RBI	HR		K	BB	SB	Pull%		11.1%
Season	1(1x)	1(1x)	0(5x)	2((1x)	2(2x)	0(5x)	Oppo ⁹	6 4	4.4%
Couson	4-8	4-8	4-16		-14	4-16	4-16	SwStr		2.1%
Career	4(1x)	4(3x)	2(1x)		(2x)	3(2x)	2(1x)	GB/FE		0.7
	7-2-18	7-9-22	7-24-21	9-3	3-21	7-26-18	<u>5-10-22</u>	Pit/PA	۱	4.1
Streaks			ting					-Base		
Active	-3	4/14-		0-7		+1	4/16-		0-3	
Longest	+1	4/8		1-3		+2	4/8-4/13		1-6	

R/R | 6'0" | 210 LBS | 10/30/1998

MILB FA - 2021

Quick Hit:

Curick Hit: Stats overall for the Baysox: 5-for-24, 3 doubles, RBI // 2023 Spring Training NRI – 1-for-3 at the plate in Grapefruit League action. // Participated in the Puerto Rican Winter League for the second straight season in 2022-23. Hit 148 in 26 games en route to a league championship with Indios de Mayaguez. // Had a brief stint in Triple-A Norfolk in the beginning of September, going 10-for-17 with a home run and 6 RBI in five games, but ended 2022 with a two-game came on Bowie, where he hit a pair of doubles in seven at-bats. Began the season with High-A Aberdeen, slashing. 257/320/361 in 31 games, hitting one home run and colleng 13 RBI. // Spent 2021 mostly split between Low-A Delmava and High-A Aberdeen but made three separate two-game stints with Bowie in July, August, and September, going a combined 3-for-17 with a double and an RBI. // Originally drafted by the Los Angeles Dodgers in the 30th round of the 2016 draft from the Puerto Rico Basebal/Academy, the same academy as Carlos Correa. // Has not played in more than 70 games in a single season in his career.

NOELE	BERT	H R(ЭМЕ	RC)		R/R 6	'0" 183 Trai		2/5/2001 19 (BOS)
	L	ast Five	Games				Sp	lits (With	BOW	/)
Date	H-AE	3 RBI	HR	Κ	BB	SB	Split	AÙG	HR	K/BB
4-12 @ H\		0	0	1	0	0	Home			
4-13 @ H\	/ 1-4	0	0	0	0	0	Away			
4-14 @ H\		0	0	0	0	1	VLHP			
4-15 @ H\		0	0	2	0	0	VRHP			
4-16 @ H\	/ 0-3	0	0	1	1	0	RISP			
_					er Stats					
Yr	G	AVG	HR	RBI	OPS		R	K	BB	SB
2019	58	.273	2	31	.681	7	29	32	18	4
2021	40	.229	3	15	.670	8	22	28	13	3
2022	104		9	48	.634	16	50	81	30	17
2023	6	.261	0	0	.683	3	1	6	1	1
Career	208	.243	14	94	.655	34	102	147	62	25
			Highs						lv. Sta	
	н	RBI	HR		K	BB	SB	Pull%		17.1%
Season	2(2x)	0(6x)	0(6x)		(2x)	1(1x)	1(1x)	Oppo%		35.3%
ocason	4-14	4-16	4-16		-15	4-16	4-14	SwStr%		16.5%
Career	3(4x)	4(2x)	2(1x)	3	(2x)	3(1x)	2(1x)	GB/FE		1.8
	9-1-22	8-27-22	7-29-21	6-	<u>9-22</u>	6-4-19	6-4-22	Pit/PA		3.3
Streaks		Hit	tting				On	-Base		
Active										
Longest										
				Ouic	k Hit [.]					

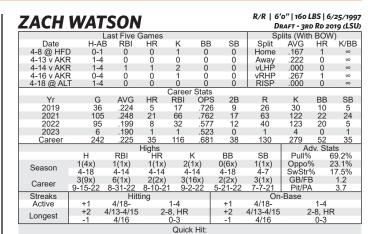
QUICK HIT

Began 2023 season with High-A Aberdeen. Went 6-for-23 (261) with three doubles and a stolen base through six games. // Spent all of 2022 at Single-A Delmarva. Hit. 309 against left-handed pitching in 2022 (17-for-55). Played across the infield with five starts at first base, 29 starts at second base, 14 starts at shortstop, and 43 starts at third base. However, his 12 errors were second-most on Shorebirds. // Injured at the end of the 2021 season playing for the FCL Orioles, ending his season on 97. // Was acquired by Baltimore in July of 2019 alongside OF Eli Prado when the Orioles sent RHP Andrew Cashner to the Boston Red Sox. Split time in 2019 between the Dominican Summer League teams for both the Orioles and Red Sox organizations. // Signed by the Red Sox in July of 2018 as an international free agent out of Caracas, Venezuela

JACOB	TET	ER				DRAFI	L/L 6′ - 13тн Rd 2	6″ 225 L 2021 (FLOR		
	L	ast Five	Games				Sp	lits (With	BOW	/)
Date	H-AE	3 RBI	HR	K	BB	SB	Split	AVG	HR	K/BB
4-11 v AKR	R 0-4	0	0	3	0	0	Home	.091	0	6
4-14 v AKR	R 0-3	0	0	3	0	0	Away	.000	0	2
4-15 v AKR		0	0	0	1	0	VLHP	.000	0	~~
4-16 v AKR		0	0	0	0	0	VRHP	.083	0	3
4-18 @ ALT	Г 0-2	0	0	1	1	0	RISP	.000	0	1
_					r Stats					
Yr	G	AVG	HR	RBI	OPS		R	K	BB	SB
2021	31	.305	3	22	.893		18	31	18	0
2022	37	.285	4	26	.810		16	43	15	1
2023	6	.063	0	0	.274		1	10	3	0
Career	74	.280	7	48	.814	4 21	35	84	36	1
			Highs						lv. Sta	
	н	RBI	HR		K	BB	SB	Pull%		10.0%
Season	1(1x)	0(6x)	0(6x)		3x)	1(3x)	0(6x)	Oppo%		10.0%
Season	4-16	4-18	4-18	4	-14	4-18	4-18	SwStr%		3.8%
Career	2(22x)	4(1x)	1(7x)	4(1x)	3(3x)	1(1x)	GB/FE		1
-	6-16-22	8-31-21	5-27-22	4-2	6-22	5-14-22	5-19-22	Pit/PA	<u>ا</u>	5
Streaks		Hitt						-Base		
Active	-1	4/18-		0-2		+3	4/15-		1-5	
Longest	+1	4/16		1-3		+3	4/15-		1-5	
Longest	-3	4/7-4/15	C)-10		-2	4/11-4/14		0-7	

Quick Hit:

Dealt with injuries in the second half of 2022 that halted his production. Hit .308 in the month of May with three home runs, six doubles, and 17 runs batted in, but only registered 12 at-bats the remainder of the season. Placed on the injured list June 21, before being briefly removed, then reinstated on July 3 for the remainder of the season. // Begag 1021 playing seven games for the FCL Orioles before promotion to Single-A Delmarva, where he slashed .316/.420/.516 across 24 games, with three home runs and 20 runs batted in. // Started all four years at Division II Forida Southerm, where he finished third in program history with 33 home runs, despite having two seasons shortened due to the COVID-19 pandemic (146 GP).



Quick Hit: Second-most strikeouts on the Baysox and the eighth-most across the Orioles' system in 2022. // Hit a season-high, 290 in the month of September to close the season and hit. 269 with a .333 OBP against left-handed pliching, versus a .186 average and .236 OBP vs right-handers. // Had a brieft Listint in late Mayleard y June and a brief developmental list stirit from 8/17-8/30. Went on an 0-for-21 skif from 5/3 to 5/13, broke out of it on 5/13 when he began a stretch of five at bats where he hit for the cycle. Went 3-6r-5 on 5/13 with he first three legs, including an RBI triple in the tenth inning of a Bowie loss, and hit a solo home run of his first at bat of the following game on 5/15. // Listed as the best defensive outfielder in the Orioles' organization entering 2022. // 21 home runs in 2021 ranked fourth in the Orioles system, behind only Kyle Stowers, Adley Rutschman, and Patrick Dorrian. Despite the high home run number, his .768 OPS was only good for 39th in the organization. // When combined with his 24 stolen bases, Watson was the only player in the system with a 20-20 season in 2021, and the first since DJ Stewart 10201. // First selected by Boston in the 40th round of the 2018 draft but elected not to sign. // Played 49 games in Bowie, 56 in Aberdeen. In 2019, played 16 games in Delmarva, 20 in Aberdeen. // Two-time ABCA Gold Glove Team and SEC Ali-Defensive Team (2018, 2019) at LSU. Also was named to 2017 College World Series Ali-Tournament Team, as he went 9-for-26 (.346) with LSU losing in the Finals to Florida. // Played 16 infield before arriving at LSU and was heralded as the fastest player in the state of Louisiana in high school.

DONT	A' W	ILLIA	MS				L/L 5'1 Draft			'30/1999 Arizona)	
		_ast Five	Games				Sp	lits (With	BOW	()	
Date	H-AE		HR	K	BB	SB	Split	AVG	HR	K/BB	
4-12 v AKF			0	1	0	0	Home	.231	0	3	
4-14 v AKF			0	1	1	0	Away	.250	0	5	
4-15 v AKF	R 1-3	3	0	2	1	0	VLHÝ	.250	0	00	
4-16 v AKF		0	0	0	0	0	VRHP	.235	0	3.3	
4-18 @ AL	T 0-2	0	0	2	1	0	RISP	.250	0	2	
			C	areer	Stats						
Yr	G	AVG	HR	RBI	OPS	5 2B	R	K	BB	SB	
2021	27	.291	0	11	.801		28	17	23	5	
2022	89	.223	5	45	.706		51	87	55	23	
2023	8	.238	0	3	.718	2	6	11	3	2	
Career	124	.238	5	59	.727	21	85	115	81	30	
Highs Adv. S											
	н	RBI	HR	ŀ	<	BB	SB	Pull%	6	60.0%	
Season	1(5x)	3(1x)	0(8x)	2(4	4x)	1(3x)	1(2x)	Oppo%	62	20.0%	
Season	4-15	4-15	4-18	4-	18	4-18	4-11	SwStr		8.7%	
Career	3(4x)	4(1x)	1(5x)	3(5		4(1x)	2(4x)	GB/FE		4	
Caleel	8-17-22	8-31-21	9-16-22	7-10)-22	9-7-21	6-5-22	Pit/PA		4.5	
Streaks			ting					-Base			
Active -1 4/18- 0-2 +3									2-8		
Longest	+3	4/6-4/10		-10		+3	4/6-4/10		4-10		
Longest	-1	4/11	0-	<u>3, K</u>		-1	4/11		<u>0-3, K</u>		
				Quick	Hit:						

Fifth-most steals across the Orioles' system in 2022. // Promoted to Bowie on September 16 from High-A Aberdeen. Homered to right-center field on the very first pitch he saw in Double-A and drew a season-high three walks in the same game. Also doubled the final game of the regular season. Spent his first 86 games with High-A Aberdeen, slashing, 222/349/342 with four home runs and 42 RBI. Also stole 23 bases in 28 attempts. // Appeared in 21 games with Single-A Delmarva in his draft year, slashing, 286/434/364 // Three-year starter at the University of Arizona, named an ABCA First Team All-American in his final season after hitting, 342 in 62 games with eight home runs and 49 RBI, while also drawing 50 walks and striking out only 40 times. Two-time Pac-12 All-Defensive Team (2019, 2021).

MISCELLANEOUS STATISTICS

	SPLIT RECORD	s			SINGL	E-GAME HIGHS	- TEAN																			
		Ovr	Home	Awav				В	owie						Or	poner	t				Теа	ms Co	ombir	ned		
	<3R Scored	1-3	1-2	0-1				at PGS		Away			at	PGS				way		at	PGS			Aw	ay	
	3-9R Scored	3-3	1-2	2-1		Runs	6 (1)	4-15 vAKR)	8	(1x 4-06 vl	HFD)		7 (2x 4·	-14 vA	(KR)	6	(2x 4-	18 vAL	T) ⁻	12 (1x 4	-14 vAł	(R)	11 ((1x 4-0	8 vHF	D)
	>9R Scored	0-0	0-0	0-0		Hits	10 (1	x 4-11 vAKR)	9	(2x 4-08 vl	HFD)	1	2 (1x 4	-11 v/	AKR)	9	(1x 4-	07 vHF	D) 1	22 (1x 4	-11 vAk	R)	17	(1x 4-0	8 vHF	D)
	<10 Hits	4-5	2-3	2-2		Fewest Hits	5 (1)	4-12 vAKR)	3	(1x 4-18 v	ALT)	:	3 (1x 4-	-15 vA	AKR)	5	(2x 4-	18 vAL	T) ⁻	10 (2x 4	-15 vAł	(R)	8 (1x 4-1	8 vALT)
	≥10 Hits	0-1	0-1	0-0		Doubles	3 (2)	4-15 vAKR)	2	(2x 4-08 vl	HFD)		2 (2x 4-	-12 vA	AKR)	3	(1x 4-	07 vHF	D)	3 (4x 4-	-15 vAK	R)	4 (2x 4-0	8 vHFC))
SE	W/o a HR	1-1	1-1	0-0		Triples	0 (6)	4-16 vAKR)	0	(4x 4-18 v	ALT)	- ·	1 (2x 4-	-14 vA	AKR)	1	(1x 4-	07 vHF	D)	1 (2x 4-	-14 vAK	R)	1 (1x 4-0	7 vHFC))
OFFENSE	With a HR	3-5	1-3	2-2		Home Runs	2 (2)	4-14 vAKR)	1	(4x 4-18 v	ALT)	;	3 (1x 4-	-14 vA	AKR)	1	(2x 4-	18 vAL	T)	5 (1x 4-	-14 vAK	R)	2 (2x 4-1	8 vALT)
E	<10 Strikeouts	3-2	1-1	2-1		GIDP	1 (2)	4-16 vAKR)	1	(1x 4-18 v	ALT)	- I -	1 (4x 4-	-16 vA	AKR)	1	(1x 4-	06 vHF	D)	2 (2x 4-	-16 vAK	R)	1 (2x 4-1	8 vALT)
	≥10 Strikeouts	1-4	1-3	0-1		K, Batters	14 (1	x 4-11 vAKR)	11	(1x 4-08 v	HFD) 1	3 (1x 4	-15 v/	AKR)) 1'	(1x 4	-08 vHF	D) 2	23 (2x 4	-15 vAł	(R)	22	(1x 4-0	8 vHF))
BOWIE	<5 Walks	3-5	2-3	1-2	Fe	west K, Batters	6 (1)	4-12 vAKR)	5	(1x 4-18 v	ALT)	(6 (1x 4-	-16 vA	AKR)	8	(2x 4-	18 vAL	T) '	15 (1x 4	-13 vAł	(R)	13	(1x 4-	18 vAL	Γ)
N S	≥5 Walks	1-1	0-1	1-0		BB, Batters	5 (1)	4-16 vAKR)	8	(1x 4-07 vl	HFD)		5 (1x 4-	-13 vA	AKR)			08 vHF		8 (2x 4-	-15 vAK	R)			7 vHF	
8	W/o a SB	1-3	1-2	0-1	Fev	vest BB, Batters		(4-11 vAKR)		(1x 4-08 vl			1 (2x 4-				,	06 vHF	,	,	-11 vAK	/	,		8 vALT	/
	With a SB	3-3	1-2	2-1		HBP		4-16 vAKR)		(1x 4-06 vl		_	1 (1x 4-				•	08 vHF	/	· ·	-14 vAK	,	,		8 vHFC	'
	W/o an E	1-2	0-2	1-0		Stolen Bases		4-16 vAKR)		(1x 4-07 vl			1 (2x 4-				,	18 vAL	/	,	-12 vAK	/	,		6 vHFC	/
	With an E	3-4	2-2	1-2	C	aught Stealing		4-16 vAKR)		(2x 4-08 vl) (6x 4-				·	07 vHF	/		-16 vAK	/	,		7 vHFC	/
	<3R Scored	3-0	2-0	1-0		Errors	2 (2)	4-14 vAKR)	1	(3x 4-18 v	ALT)		3 (1x 4-	-13 vA	AKR)	1	(2x 4-	08 vHF	D)	3 (2x 4-	-14 vAK	R)	2 (2x 4-0	8 vHFC	ו)
	3-9R Scored	1-6	0-4	1-2	Lover	ST HIT STREAKS																				
ы	>9R Scored	0-0	0-0	0-0						RUNS B	y In	NING														
OFFENSE	<10 Hits	4-5	2-3	2-2	G	PLAYER	DATES	STATS		_															_	_
E.	≥10 Hits	0-1	0-1	0-0						Inning	1		2nd	3rc		4th	5t		3th	7th	8th	9t		10th	Tot	
Ë	W/o a HR	1-1	0-0	1-1						Opp Bowie) 6	2 5	2		6 10	1) C		2 7	4	7 8	3		3	36	
	With a HR	3-5	2-4	1-1						Diff		5 5	3	-1		4	-1		5	-3	0	-1		-3	40	
Z	<10 Strikeouts ≥10 Strikeouts		0-4 2-0	1-1 1-1								5	5	- 1		-	-1	0	5	-0				-0		
ž	<5 Walks	3-1 4-3	2-0	2-0						~																
õ	<5 Walks ≥5 Walks	4-3 0-3	2-3 0-1	0-2						STATIST	ics	BY MO	ONTH													
OPPONENT	W/o a SB	1-4	0-1	1-0	Lover	ST SCORELESS STR					G	AVG	OPS	R	HR	ΚI	BB S	3 Rec	Sv/O	ERA	WHIP	Κ	BB	HR	SB B	AA
0	With a SB	3-2	2-0	1-2					-	Overall		.214	.655		10		33 1		3/5	2.78	1.14	92	38	12		196
	W/a an E	1-2	0-1	1-2	IP	PLAYER	DATE	S STAT	5	APR	10	.214	.655		10		33 1		3/5	2.78	1.14		38	12		196
	With an E	3-4	2-3	1-1	13.0	Chayce McDermott	4/6-4/1	8 4H, 7BB,	17K	MAY/22		.246	.749			217 1				5.46	1.47		77	44		278
P	Outhit Opp	2-4	1-3	1-1						JUN/22 JUL/22		.253 .247	.760	136		231 213	95 2 33 7) 13-1 15-8		4.74 3.21	1.33 1.13		76 60			262 220
NEI.	Outhit by Opp	1-2	0-1	1-1						AUG/22						267 1				4.16	1.13	251				226
BI	3R Games	0-1	0-1	0-0						SEP/22			.692				72 5			4.48	1.27	155				242
N	2R Games	1-2	0-2	1-0						-																
COMBINED	1R Games	1-2	1-1	0-1											C.		GAM		is - Inc	ייחועור	A1 6					
-															3	NGLE	GAM	EING	13 - INL		MLJ					

COMEBACK WINS IN LAST TWO	Innings	Shutouts					Stat	Player	Date	Орр
DATE OPP DOWN FINAL	HOW	DATE OPP W/L FINAL	PITCHERS (V	VP BOLD)		Hits	3 (3x)	Heston Kjerstad	4/13	AKR
	11011	4/6 HFD W 8-0	Armbruester.	McDermott		2B	2 (1x)	John Rhodes	4/14	AKR
			, and a cotor,	inobonniou		3B	2 (1x)	Hudson Haskin	8/2/2022	HBG
						HR	1 (10x)	Coby Mayo	4/18	ALT
						BB	2 (5x)	Ramon Rodriguez	4/16	AKR
						K	4 (1x)	Connor Pavolony	4/11	AKR
						SB	1 (11x)	Cesar Prieto	4/16	AKR
						R	3 (1x)	Heston Kjerstad	4/6	HFD
						RBI	3 (3x)	Donta' Williams	4/15	AKR
						TB	7 (1x)	Heston Kjerstad	4/13	AKR
BLOWN GAMES IN LAST TWO INI	NINGS	WALK-OFF PLAYS					Stat	Player	Date	Орр
DATE OPP LED FINAL	HOW	DATE OPP W/L FINAL	Batter/Run	Pitcher	Play	IP	6.0 (1x)	Garrett Stallings	4/16	AKR
						BB	3 (4x)	Chayce McDermott	4/18	ALT
4/8 HFD 5-3/M8 6-5/10 2 UE	ER in 8th, Walk-Off Loss in 10	4/8 HFD L 6-5/10	Palma/Goodman	Elliott	1B	K	7 (1x)	Cade Povich	4/15	AKR
						HR	2 (1x)	Houston Roth	4/14	AKR
						Pitches	82 (1x)	Kyle Bradish	4/14	AKR
						Strikes	51 (1x)	Kyle Bradish	4/14	AKR

StatOppDateLargest Crowd5706@ HFD4/8Longest Game2:50@ HFD4/7

THE LAST TIME IT HAPPENED

Baysox Complete Game (9 innings)	Michael Baumann vs. RIC, 8/14/19	Opponent's Three Home Run Game	Dylan Cozens (REA), 8/3/16
Opponent's Complete Game (9 innings)	Sean Brady (ALT), 8/23/19	Baysox Back-to-Back Home Runs	Maverick Handley (Solo) and Chris Givin vs. RIC 9/9/22
Baysox CG Shutout	Michael Baumann vs. RIC, 8/14/19	Opponent's Back-to-Back Home Runs	Elehuris Montero and Coco Montes vs. HFD, 7/25/21
Opponent's CG Shutout	Chance Kirby (ERI), 5/27/22 (5 Innings)	Baysox Back-to-Back-to-Back Home Runs	Hudson Haskin (GS), Shayne Fontana, and Dylan Harris vs. AKR, 4/19/22
Both teams score 10+, Game	6/2/22 @ ALT (L, 13-12)	Baysox Walk-Off Home Run	Colton Cowser vs. Altoona, 8/28/22
Baysox No-Hitter	Michael Baumann vs. Harrisburg, 7/16/19	Opponent's Walk-Off Home Run	Logan O'Hoppe @ REA, 5/15/22
Opponent's No-Hitter	Jimmy Journell (New Haven), 9/2/01 - G1	Baysox Leadoff Home Run	Connor Norby @ AKR, 9/14/22
Baysox No-Hitter, Combined	Garrett Stallings, Morgan McSweeney, 5/8/22 G1 vs. HBG	Opponent's Leadoff Home Run	Jose Tena (AKR) 9/14/22
Opponent's No-Hitter, Combined	L. Severino, S. Semple, R. Marinaccio @ SOM, 8/8/21	Baysox Pinch Hit Home Run	Malquin Canelo @ RIC, 7/30/21
Baysox CG One-Hitter	Brandon Erbe vs. HBG, 9/5/09 - G1	Opponent's Pinch Hit Home Run	Kevin Mahar (REA), 6/24/10
Opponent's CG One-Hitter	Mitch Keller (ALT), 9/7/17	Baysox Five-Hit Game	Cedric Mullins @ HBG, 9/7/19 (WDCS Game 4)
Baysox CG Two-Hitter	Terry Doyle @ AKR, 7/3/15	Opponent's Five-Hit Game	Joey Terdoslavich (BNG), 7/25/18
Opponent's CG Two-Hitter	Chance Kirby (ERI), 5/27/22 (5 Innings)	Baysox Triple Play	vs. HBG, 6/29/00 (7th)
Baysox Hit for the Cycle	Cedric Mullins @ HBG, 9/7/19 (WDCS Game 4)	Opponent's Triple Play	AKR, 7/3/09 (4th)
Opponent's Hit for the Cycle	Josh Satin (BNG), 6/24/11	Doubleheader Sweep, Home	vs. AKR, 7/15/22
Baysox Grand Slam	Cesar Prieto vs. RIC 6/29/22	Doubleheader Sweep, Road	@ HBG, 9/8/21
Opponent's Grand Slam	Jordan Groshans vs. New Hampshire, 6/25/21	Six-Game Sweep, Home	vs. REA, 5/11 - 5/16/21
Baysox Two Home Run Game	Connor Norby at ERI 8/30/22	Six-Game Sweep, Road	@ HBG 8/2 - 8/7/22
Opponent's Two Home Run Game	Dane Myers (ERI), 6/22/22	Opponent Six-Game Sweep, Home	None
Baysox Three Home Run Game	Hudson Haskin vs. RIC 4/10/22	Opponent Six-Game Sweep, Road	None

BOWIE BAYSOX GAME NOTES

TEAM INFORMATION

#	Date First Half Transactions	#	Date	Second Half Transactions
1	Late 11st Add RHP Kyle Bradish (Major League Rehab Assignment) 4/16 Add C Randy Florentino from Single-A Delmarva 4/16 Remove C Conor Pavolony (Injured Laberden 4/18 Add INF Neelberth Romero from High-A Aberden 4/18 Remove OF Shayne Fontana to Triple-A Norfolk			
2	4/16 Remove C Connor Pavolony (Injured List)			
4 5	4/18 Add INF Noelberth Romero from High-A Aberdeen 4/18 Remove OF Shavne Fontana to Triple-A Norfolk			

PLAYER

Award Winners

AWARD

STATS

EJECTIONS

DATE PERSONNEL

COACHING STAFF

Manager - Kyle Moore

2023 will be Kyle Moore's second season as the manager of the Baysox, and his 14th within the Orioles' organization. After leading Bowie to a division-best 14-28 through the back half of last season, Moore continues to display consistency at the helm of recent successful teams throughout the Orioles sys-tem. Moore led Class-A Delmarva to a minor league-best 90 wins as manager in 2019. The Shorebirds were named MiLB.com's Team of the Year and Moore won South Atlanic Manager of the Year honors. Moore's career managerial record sits at 254-216 (540) entering the 2023 season. Prior to his managerial career, Moore also spent three seasons as a player/coach in the Orioles managerial career, Moore also spent three seasons as a player/coach in the Orioles system (2013 Frederick Keys, 2014 Bowie Baysox, 2015 Delmarva Shorebirds). He then took a position as the Shorebirds hitting coach in 2016, before joining the Keys in the same role in 2017. Moore played collegiately at Alabama, before signing with Battimore as an undrafted free agent in 2010. He currently resides in Sarasota alongside his wife Whitney, and his two daughters, Madilyn and Cameron. Hitting Coach - Sherman Johnson

DATE

Sherman Johnson makes his coaching debut, as he joins the Baysox staff as the hitting coach in 2023. Johnson had a brief stint in the major leagues with the Los Angeles Angels back in 2018 and spent parts of nine minor league seasons across the Angels, Reds and Minnesota Twins organizations. Johnson's playing career most recently landed him in independent ball this past season with the Kane County Cougars. Johnson also played two seasons collegiately at Florida State.

Pitching Coach - Forrest Herrmann

Priching Coach - Forrest Herrmann Forrest Hermann joins the Bowie Baysox coaching staff in his second season with the Orioles organization. He served as the pitch-ing coach of the Aberdeen IronBirds during the 2022 season, helping Aberdeen clinch a first-half division title and make it all the way to game three of the South Atlantic League Championship Series. Hermann guided one of the best staffs in the SAL last season, which led the league in strikeouts. Prior to joining the Orioles organization, Hermann spent two seasons as a pltching coach within the Cincinnati Reds organization. Hermann also served as a pltching strategist in 2019 for the Seattle Mariners organization at their facility in Peoria. Hermann also worked with current Orioles left-hander John Means at P3 Premier Pltching Performance center in Missouri. He pltched for three seasons at the University of Evansville prior to his coaching career.

Fundamentals Coach - Tim DeJohn

UMPIRE

Tim DeJohn returns to the Baysox in 2023 for a second season as Fundamentals coach. However, DeJohn also received a promotion this season and will also serve as the Minor League Infield Coordinator at all levels. DeJohn has been a part of the Onoles' staff since November 2019. Prior to joining the organization, DeJohn had an extensive background in the college ranks. He served as an assistant coach at the University of Memphis between 2017 and 2019 and was an assistant at the University of Hartford the two seasons prior. DeJohn played at Western Connecticut State from 2003-2008.

Development Coach - Ryan Goll

REASON

Ryan Goll, much like pitching coach Forrest Hermann, is making a jump from High-A in 2023. Goll serves as the Baysox develo-other filling the same role for Aberdean last season. Goll has also been promoted to Offseason Camp Coordinator entering 2023. Goll first served as a Player Development Intern for the Orioles organization in 2020, before joining the minor league staff full-time n 2021. Goll attended the University of Minnesota, where he began as a bullpen catcher and Head Student Manager from 2015-2018, before moving on to be a Student Undergraduate Assistant Coach in September of 2018.

161 IN 2022

GAME-BY-GAME

Date 1	Fime	Орр	Final	WP	LP	SV	Rec	TOG Att St	k.5	00Plc GB	NoteD	ate	Time	Opp	Final	WP	LP	SV	Rec TOG Att Stk.500 Plc GB Note
-				Armbruester				2:37 5625 +7						SOM					
4/7	7:10	@HFD	W/5-3	Lucas	Quezada	Hoffman	2-0	2:50 4413 +2	2 +	2 1 +1.0	6	/29	6:35	SOM					
		@HFD		Kitchen	Elliott	0.11		2:49 5706 -1											
		AKR		Daniels McDermott	Velez Leftwich	Smith Hoffman		2:31 3504 -2 2:04 1144 +1						SOM SOM					
		AKR			Armbruester			2:36 1322 -1						SOM					
4/14	7:05	AKR	L/7-5	Hanner	Bradish	Smith	3-4	2:36 3885 -2	2 -	1 T4 1.0	7	7/4	6:35	@RIC					
4/15 6	6:35	AKR	W/6-2	Povich	Stanley		4-4	2:33 4271 +7	1 (0 T2 1.0	7	7/5	6:35	@RIC					
		AKR		Hanner	Hoffman	Smith		2:27 3198 -1						@RIC					
		@ALT	L/6-1	Nicolas	McDermott		4-6	2:06 2474 -1	-	2 T5 2.0				@RIC					
		@ALT @ALT												@RIC @RIC					
		@ALT												AKR					
4/22	4:00	@ALT									7	/15	6:35	AKR					
4/23	1:00	@ALT									7	/16	1:05	AKR					
4/251														HBG					
4/26 (4/27 (HBG HBG					
4/28														HBG					
4/29 6														HBG					
4/30	1:05	RIC									7	/23	1:05	HBG					
5/2 11														@SOM					
5/3 6		ERI												@SOM					
5/4 (5/5 7		ERI ERI												@SOM @SOM					
5/6 6		ERI												@SOM					
5/7	1:05	ERI												@SOM					
		@HBG												POR					
		@HBG												POR					
		@HBG @HBG												POR POR					
		@HBG												POR					
5/14	1:00	@HBG									8	3/6	1:05	POR					
5/16 0														@RIC					
5/17 (5/18 (@RIC @RIC					
5/19														@RIC					
5/20	6:35	ALT												@RIC					
5/21	1:05	ALT												@RIC					
		@AKR												ALT					
		@AKR @AKR											6:35 6:35	ALT ALT					
		@AKR												ALT					
5/27	7:05	@AKR									8	/19	6:35	ALT					
		@AKR												ALT					
5/30 (5/31 (@ERI					
		HBG												@ERI @ERI					
		HBG												@ERI					
		HBG												@ERI					
		HBG												@ERI					
		@ERI @ERI												@AKR @AKR					
		@ERI												@AKR					
		@ERI												@AKR					
		@ERI												@AKR					
		@ERI												@AKR					
6/13 (6/14 (6:35 6:35	NH NH					
6/15 6													6:35						
6/16													7:05						
6/17													6:35	NH					
6/18 ·		RIC @ALT												NH @HBG					
		@ALT												@HBG					
		@ALT												@HBG					
		@ALT												@HBG					
		@ALT												@HBG					
		@ALT Plaved	Other TI	han 9 PPF) - Postnone	d I CLD - C	ancel	ed * - Game	e C	ompleted F				@HBG Off Win		alk-Off Loss			
		you						i Cunic				•							