# OMAHA STORM CHASERS GAME NOTES

Will Dion (LHP)

Franco Aleman (RHP)

Guardians No. 27

Guardians No. 29

Jhonkensy Noel (OF/INF) Guardians No. 28 Guardians No. 29

@ COLUMUS CLIPPERS

RHP Jonathan Bowlan (0-0, -.-- ERA) @ RHP Xzavion Curry (0-0, -.-- ERA) Wednesday, April 3, 2024 | Game #4 | Road Game #1 5:15 CT First Pitch | Huntington Park | Columbus, Ohio

Radio: News Talk 1290 KOIL | TV: Bally Live, MiLB.TV

Strikeouts (K/9)...

Saves/Opportunities..

.... 33 (9.9)

#### Triple-A Affiliate of the Kansas City Royals | 12356 Ballpark Way, Papillion, Nebraska 68046 | (402) 738-5100 | omahastormchasers.com | @OMAStormChasers **UPCOMING SCHEDULE & PROBABLE PITCHERS UPCOMING GAMES OPPONENT** TIME (CT) **PROBABLE PITCHERS** Thursday, April 4 [G1] @ Columbus 3:15 p.m. CT LHP Anthony Veneziano (0-0, 3.00 ERA) @ RHP Ben Lively (0-0, -.-- ERA) RHP Luis Cessa (0-0, 3.38 ERA) @ RHP Hunter Stanley (0-0, 0.00 ERA) Thursday, April 4 [G2] @ Columbus **TBD** Friday, April 5 @ Columbus 5:15 p.m. CT RHP Andrew Hoffmann (0-1, 3.60 ERA) @ LHP Will Dion (0-1, 13.50 ERA) Saturday, April 5 LHP Daniel Lynch IV (0-0, 7.20 ERA) @ RHP Connor Gillispie (0-0, 2.25 ERA) @ Columbus 1:05 p.m. CT THE MATCHUP **SUNDAY'S GAME AT A GLANCE** (UNDERLINE = MiLB LEADER) (BOLD = TRIPLE-A LEADER) (ITALICS = TRIPLE-A WORST) **STREAKS** 1 2 3 4 5 6 7 8 9 R H E LO **Current Streak** 2 0 0 0 0 0 0 0 0 2 7 0 5 0 0 0 0 0 0 0 0 0 6 0 8 lowa Longest Win Streak .215 (12тн) < AVG .162 (20тн) 3.60 (6TH) < ERA 5.40 (14<sub>TH</sub>) Omaha Longest Loss Streak.. 5 (20<sub>TH</sub>) 1.33 (8TH) **<WHIP** WIN: Riley Thompson (1-0) | LOSS: Andrew Hoffmann (0-1) | SAVE: Riley Martin (1) $12 (^{T}14_{TH}) < \mathbf{R}$ 1.42 (12<sub>TH</sub>) 23 (10тн) < H 11 (20<sub>TH</sub>) 259 (14тн) AVG > .221 (10TH) PAPILLION, NEBRASKA - The Omaha Storm Chasers could not complete a weekend sweep Sunday, dropping the series finale at Werner Park to the Iowa Cubs, 2-0. The I-Cubs worked onto the board almost immediately, as a walk and home run 2 (T14TH) 1 (<sup>т</sup>17тн) 30.0 (1st) < **IP** < HR 18.1 (20<sub>TH</sub>) Last 5 Games ... 12 (<sup>т</sup>11тн) < BB 5 (20тн) 28 (T14TH) н 15 (2<sub>ND</sub>) In el-Cubs worked onto the board almost immediately, as a walk and home run put Omaha down two batters into the game ... from there, starting pitcher Andrew Hoffmann settled into a groove, limiting the Cubs to four singles through the fifth inning, with five strikeouts ... the right-hander retired his final seven hitters of the game but received little in the way of run support. Behind Hoffmann, the Storm Chasers bullpen continued to have a strong weekend as the arms of Walter Pennington, Dan Altavilla, Steven Cruz and Will Klein combined for 4.0 scoreless frames ... Pennington and Klein each struck out three, for 11 total strikeouts as a staff, the third straight game with 10+ strikeouts as a team. Omaha struggled offensively held to five to three singles through the first five Last 10 Games. .2-1 28 (<sup>T</sup>9TH) 30 (<sup>т</sup>12тн) 12 (<sup>т</sup>6тн) Κ R 13 (8<sub>TH</sub>) Last 20 Games. 3 (<sup>т</sup>6тн) < SB 2 (T13TH) 4 (T12TH) HR > 3 (<sup>T</sup>8TH) .298 (16тн) < **ОВР** .219 (20тн) 12 (T8TH) BB 11 (7<sub>TH</sub>) SPLIT SEASON .308 (<sup>т</sup>17тн) **< SLG** .265 (19тн) 33 (T3RD) 21 (18тн) 1st Half ..... . 2-1 .606 (18тн) < OPS .484 (20тн) 0 (T4TH) - SHO -0 (T4TH) 2nd Half ...0-0 11 total strikeouts as a staff, the third straight game with 10+ strikeouts as a team. Omaha struggled offensively, held to five to three singles through the first five innings and five singles across the first eight ... the closest the team came to getting on the scoreboard was the sixth inning, when a Nick Pratto single was sandwiched by walks from Nate Eaton and Tyler Gentry, but the tying run was left in scoring position as a double play ended the inning. Pratto's single increased his season-opening hitting streak to three, while CJ Alexander and Logan Porter each contributed two-hit games, while Nate Eaton. All-Time vs. Columbus ......43-32 (.573) .....15-9 (.625) in Omaha (Since 2005) HOME/AWAY in Columbus (Since 2005) ......18-12 (.600) Home Games. .2-1 Away Games ...... 0-0 2024 vs. Columbus ...... ..0-0 in Omaha .... .....0-0 **TIME OF DAY** in Columbus ....0-0 **NOTES AND NUGGETS** Night Games (5 p.m. or later).... 1-0 LOSS DATE H/R **SCORE** SAVE Day Games (Before 5 p.m.) .... **WALK-OFF WINNERS** PPD/Rain 4/2 COL Last weekend against lowa, Omaha won the first two games of the season in walk-off Last weekend against lowa, Omaha won the first two games of the season in walk-off fashion to start the season 2-0 On Opening Night (March 29) Cam Devanney scored from third on a passed ball with two outs in the bottom of the 11th inning ... the next day, on March 30, Mike Brosseau brought Devin Mann home from third on a sacrifice fly in the 10th. Prior to last weekend, the Storm Chasers had not won consecutive games in walk-off fashion since July 17 & 18, 2019 vs. New Orleans ... on July 17, Jecksson Flores brought home Brett Phillips on a sacrifice fly, for an 11-10 win in 9 innings ... on July 18, Erick Mejia scored Chase d'Arnaud on a sac fly as well, for a 10-9 win in 10 innings. In 2023, Omaha only walked off as winners four times, with the first walk-off win not coming until June 2 vs. Memphis ... the 2022 Chasers walked off 7 times, while the 2021 team had 6 walk-off wins and the 2019 Omaha club had 7 walk-off wins ... last year, the Storm Chasers suffered 12 walk-off losses (1/3 of the team's road losses. 4/3 COL **MONTH** 4/4[G1] COL March 2-1 4/4[G2] COL April... 0-0 4/5 COL Мау... ..0-0 COL 4/6 June. ..0-0 COL 4/7 July. ..0-0 5/21 OMA ..0-0 **August** 5/22 OMA September.... ...0-0 5/23 OMA 5/24 OMA **OPPONENT** 5/25 OMA **EXTRAS, EXTRAS, READ ALL ABOUT IT** vs. Columbus ...... . 0-0 5/26 OMA The Storm Chasers played extra-inning games in each of the first two games this season, the first time the club has played back-to-back extra-inning games since 2019 Omaha played back-to-back extra-inning games July 2 and 3 @ Round Rock, both games they lost ... the Express beat the Storm Chasers 7-6 in 10 innings on July 2 and Omaha lost 9-8 in 10 innings on July 3. Twice in 2017 Omaha played back-to-back extra-inning games but lost bethe cames vs. Gwinnett... ...0-0 6/25 COL vs. Indianapolis... ..0-0 6/26 COL vs. lowa... .2-1 6/27 COL vs. Jacksonville... .0-0 6/28 COL Twice in 2017, Omaha played back-to-back extra inning games but lost both games, both times ... the last time the Storm Chasers won back-to-back extra inning games was July 6, 2016, when Omaha won both games of a day/night doubleheader in lowa against the Cubs ... the Chasers won the first game, 4-3 in 8 innings, then won vs. Louisville... .0-0 6/29 COL vs. Memphis..... ...0-0 6/30 COL vs. Nashville... .0-0 the second game, 7-5 in 9 innings. **RAISING ROYALTY** vs. Rochester.... ..0-0 **RELIEF AID** vs. St. Paul ...... ..0-0 5 Omaha players appear on a Top-30 Royals prospects ranking Omaha's bullpen was one of the best in Triple-A during the season's first weekend, as the relievers combined for a 2.65 ERA over the first three games. A 2.65 ERA (4 ER in 17.0 IP) ranks 3rd out of the 20-team International League and 6th among the 30 Triple-A teams ... 17.0 innings pitched by the bullpen ranks sixth among Triple-A teams over the first weekend. 13 of 15 individual relief appearances by Storm Chaser bullpen arms have been scoreless over the first three games of the season ... 4 of the 5 runs allowed by Omaha relievers came from one pitcher, when John McMillon allowed 4 earned runs in 0.1 innings on March 30 vs. lowa. 8 of those 15 appearances have been both hitless and scoreless, with 4 perfect outlings so far from Omaha relievers. vs. Toledo .. ..0-0 Pîpelîne 🕕 Baseball America PLAYER (Position) Royals No. 10 Royals No. 13 **DAY OF THE WEEK** Tyler Gentry (OF) Anthony Veneziano (LHP) on Monday.. ..0-0 Royals No. 14 Royals No. 5 on Tuesday 0-0 John McMillon (RHP) Royals No. 18 Royals No. 17 Will Klein (RHP) Royals No. 19 Royals No. 18 on Wednesday ...... 0-0 Jonathan Bowlan (RHP) Royals No. 19 on Thursday ... ...1-0 on Friday .. **SCOUTING COLUMBUS** outings so far from Omaha relievers. on Saturday... .1-0**CLIPPING COLUMBUS** on Sunday... ..0-1 Today marks the first of 18 games against the Clippers in 2024 for Omaha, the first of 12 games the Storm Chasers will play at Huntington Park. In 2023, Omaha went 13-5 against the Clippers, including 7-5 on the road at Columbus ... the Chasers' 3.98 ERA (70 ER in 158.1 IP) against the Clippers was the best of any team in the International League. Last year, few in the league put up better numbers against Columbus than John Rave ... among the 16 players that had at least 60 plate appearances against the Clippers in 2023, Rave's .311 average (19-for-61) ranked 4th, while his .960 OPS ranked 6th, both marks that led Omaha against Columbus. The best arm in the league last year against Columbus was Walter Pennington ... he worked a league-best 0.90 ERA (1 ER in 10.0 IP) with 10 strikeouts ... he ranked 1st among IL pitchers (min, 10 IP) in ERA and WHIP (0.70) against the Clipppers, with 2 H. 8 Columbus players appear on a Top-30 Guardians prospects ranking **PLAYER (Position)** Pîpelîne 🕮 Baseball America **LAST WEEKEND'S SERIES** Kyle Manzardo (1B) CLENo.2/MLBNo.56 Guardians No. 4 Record. .1-0 Daniel Espino (RHP) Guardians No. 4 Guardians No. 3 Batting Average.... (.215)Juan Brito (OF) Guardians No. 7 Guardians No. 5 Runs/Per Game ..... 12/4.0 Johnathan Rodriguez (OF) Guardians No. 17 Guardians No. 25 Home Runs.... José Tena (SS) Guardians No. 23 Guardians No. 23 .3.60 (12 ER / 30.0 IP)

among IL pitchers (min. 10 IP) in ERA and WHIP (0.70) against the Clipppers, with 2 H.







	_							han Bow		-		-			r Seas											
Split	Team	W	L	ERA	G	GS	CG	SHO	sv	IP	Н	R	ER	HR	HB	ВВ	IBB	so	WHIP	AVG	AB	WP	BK	GIDP	TBF	NP-S
Home Games	OMA	3	2	4.76	6	5	0	0	0	28.1	27	15	15	2	0	17	0	30	1.55	.257	105	1	0	6	123	514 - 303
Away Games	OMA	3	4	5.59	8	7	0	0	1	38.2	45	25	24	10	0	15	0	28	1.55	.287	157	1	0	1	173	683 - 410
Day Games	OMA	2	1	4.61	3	2	0	0	0	13.2	14	8	7	2	0	7	0	15	1.54	.255	55	0	0	1	62	272 - 156
Night Games	OMA	4	5	5.40	11	10	0	0	1	53.1	58	32	32	10	0	25	0	43	1.56	.280	207	2	0	6	234	925 - 557
On Grass	OMA	6	6	5.24	14	12	0	0	1	67.0	72	40	39	12	0	32	0	58	1.55	.275	262	2	0	7	296	1197 - 713
June	OMA	1	0	7.20	1	1	0	0	0	5.0	7	4	4	3	0	1	0	2	1.60	.318	22	0	0	0	23	89 - 55
	OMA	2	2	3.74	5	3	0	0	1		20	9	9	2	0		0			.238	84	1	0	1	97	396 - 235
July										21.2						13		18	1.52				-			
August	OMA	1	3	6.75	5	5	0	0	0	24.0	28	18	18	3	0	15	0	28	1.79	.308	91	0	0	3	108	442 - 260
September	OMA	2	1	4.41	3	3	0	0	0	16.1	17	9	8	4	0	3	0	10	1.22	.262	65	1	0	3	68	270 - 163
On Tuesdays	OMA	1	1	4.22	2	2	0	0	0	10.2	10	5	5	3	0	2	0	4	1.13	.238	42	1	0	0	44	168 - 103
On Wednesdays	OMA	1	1	3.72	2	2	0	0	0	9.2	10	4	4	0	0	6	0	8	1.66	.278	36	1	0	3	42	167 - 102
On Thursdays	OMA	1	1	12.91	2	2	0	0	0	7.2	13	11	11	4	0	4	0	6	2.22	.382	34	0	0	0	39	163 - 96
On Fridays	OMA	0	1	2.93	3	2	0	0	1	15.1	14	5	5	1	0	9	0	17	1.50	.250	56	0	0	1	65	262 - 156
On Saturdays	OMA	1	1	6.30		2	0	0	0		11	7	7	2	0	4	0	8	1.50	.282	39	0	0	2	44	165 - 100
					2					10.0																
On Sundays	OMA	2	1	4.61	3	2	0	0	0	13.2	14	8	7	2	0	7	0	15	1.54	.255	55	0	0	1	62	272 - 156
In games following a win	OMA	3	2	4.62	5	5	0	0	0	25.1	27	13	13	6	0	9	0	14	1.42	.270	100	2	0	3	109	424 - 260
In games following a loss	OMA	3	4	5.62	9	7	0	0	1	41.2	45	27	26	6	0	23	0	44	1.63	.278	162	0	0	4	187	773 - 453
Starter	OMA	5	6	5.83	12	12	0	0	0	58.2	66	39	38	12	0	26	0	47	1.57	.286	231	2	0	7	259	1037 - 619
Reliever	OMA	1	0	1.08	2	0	0	0	1	8.1	6	1	1	0	0	6	0	11	1.44	.194	31	0	0	0	37	160 - 94
First Half	OMA	1	0	7.20	1	1	0	0	0	5.0	7	4	4	3	0	1	0	2	1.60	.318	22	0	0	0	23	89 - 55
		-						-							-								-			
Second Half	OMA	5	6	5.08	13	11	0	0	1	62.0	65	36	35	9	0	31	0	56	1.55	.271	240	2	0	7	273	1108 - 658
Second Half	OMA	1	4	4.50	12	11	0	0	0	60.0	58	31	30	7	1	27	0	56	1.42	.254	228	5	0	5	259	1014 - 643
						Jon	athan l	Bowlan -	Орро	sing Hit	ting -	Stat Spl	its - 20	23 - Re	gular S	Season	(Triple-	A Onl	1)							
Split	Team	ΑV	G	G	AB	R			2B	3B	HR	RBI	ВЕ		ВВ	so	SB	cs	,	P S	SLG	OPS	HBP	SAC	s	F GIDP
vs Left	OMA	.27	7	14	148			41	6	0	9	23	19	)	0	32			.35	5 .	500	.855	0	0	2	2 3
vs Right	OMA	.27		14	114				8	0	3	9	13		0	26			.34		421	.767	0	0	0	
Team is ahead	OMA	.24		9	108				5	0	5	9	15		0	23			.33		426	.757	0	0	1	
Team is behind	OMA	.28		8	73				4	0	2	12	10		0	11			.37		425	.798	0	0	C	
Score is tied	OMA	.30		11	81				5	0	5	11	7		0	24			.36		556	.916	0	0	1	
Batting First	OMA	.25	7	14	35			9	3	0	0	2	4		0	3			.33	3 .	343	.676	0	0	C	) 2
Batting Second	OMA	.27	'3	14	33			9	1	0	3	5	5		0	9			.36	8 .	576	.944	0	0	C	) 1
Batting Third	OMA	.42		14	35			15	6	0	1	2	2		0	9			.45			1.145	0	0	C	
Batting Fourth	OMA	.40		14	30				3	0	1	6	4		0	2			.47			1.071	0	0	0	-
									1																	
Batting Fifth	OMA	.07		14	28			-	•	0	1	1	5		0	6			.21		214	.426	0	0	C	
Batting Sixth	OMA	.24		14	25				0	0	3	6	4		0	6			.33		600	.933	0	0	1	
Batting Seventh	OMA	.22	2	14	27			6	0	0	1	2	1		0	7			.24	1.	333	.574	0	0	1	1 0
Batting Eighth	OMA	.32	0:	14	25			8	0	0	0	5	3		0	9			.39	3 .	320	.713	0	0	C	) 1
Batting Ninth	OMA	.20	18	14	24			5	0	0	2	3	4		0	7			.32	1 .	458	.779	0	0	C	0
Leading Off	OMA	.31		14	63			20	5	0	3	3	9		0	8			.40		540	.943	0	0	C	
First Inning	OMA	.25		12	48	7			6	0	2	6	3		0	12	1	0	.29		500	.794	0	0	C	
													7		0											
Second Inning	OMA	.26		12	45	5			0	0	0	5				17	1	2	.35		267	.625	0	0	1	
Third Inning	OMA	.32		13	52	7			2	0	3	6	4		0	9	0	0	.37		538	.913	0	0	C	) 2
Fourth Inning	OMA	.28	13	12	46	10	)	13	4	0	5	10	7		0	9	1	0	.37	0 .	696	1.066	0	0	1	1 1
Fifth Inning	OMA	.25	0	11	36	9		9	0	0	2	5	4		0	6	2	0	.32	5 .	417	.742	0	0	C	) 1
Sixth Inning	OMA	.23	88	7	21	1		5	2	0	0	0	3		0	1	1	1	.33	3 .	333	.666	0	0	C	) 2
Seventh Inning	OMA	.42		3	7	1			0	0	0	0	2		0	0	0	0	.55		429	.985	0	0	0	
									0	-			1		-		0									-
Eighth Inning	OMA	.25		1	4	0		•	-	0	0	0			0	1	-	0	.40		250	.650	0	0	C	
Ninth Inning	OMA	.00		1	3	0			0	0	0	0	1		0	3	0	0	.25		000	.250	0	0	C	
Bases Empty	OMA	.31		14	150				11	0	9	9	16		0	32			.38		567	.947	0	0	C	
Runner at 1st	OMA	.17	4	14	46			8	1	0	1	2	6		0	12			.26	9 .	261	.530	0	0	C	) 4
Runner at 2nd	OMA	.12	20	12	25			3	1	0	1	3	6		0	7			.29	0 .	280	.570	0	0	C	0
Runner at 3rd	OMA	.50		7	6				1	0	0	4	0		0	0			.42			1.096	0	0	1	
Runners at 1st & 2nd	OMA	.27		12	22				0	0	1	3	1		0	4			.30		409	.713	0	0		
								-	-	-					-								-	-		
Runners at 1st & 3rd	OMA	.66		4	3				0	0	0	2	0		0	0			.66			1.334	0	0	C	
Runners at 2nd & 3rd	OMA	.50		3	4				0	0	0	4	1		0	1			.60			1.100	0	0	C	
Bases Loaded	OMA	.16	7	6	6			1	0	0	0	5	2		0	2			.33	3 .	167	.500	0	0	1	
Runners On	OMA	.22	23	14	112			25	3	0	3	23	16	3	0	26			.31	5 .	330	.645	0	0	2	2 7
Scoring Position	OMA	.25		14	66				2	0	2	21	10		0	14			.34		379	.725	0	0	2	
No Outs	OMA	.28		14	97				6	0	4	8	16		0	16			.38		474	.857	0	0	2	
One Out																										
CITE CITE	OMA	.25		14	82				4	0	5	9	7		0	24			.31		488	.803	0	0	0	
	OMA	.27		14	83				4	0	3	15	9		0	18			.34		434	.782	0	0	C	
Two Outs		.24	0	14	75			18	4	0	1	8	0		0	29			.24	0 .	333	.573	0	0	C	) 1
	OMA			14	84			28	5	0	9	17	32	2	0	9			.51	3 .	714	1.227	0	0	1	1 1
Two Outs	OMA OMA	.33	13								1		0		0	0										
Two Outs Ahead in Count				14				9	1	0	- 1	2	U						.28	1 .	406	.687	0	0	C	) 2
Two Outs Ahead in Count Behind in Count 0-0 Count	OMA OMA	.33	1	14	32							2			0											
Two Outs Ahead in Count Behind in Count 0-0 Count 0-1 Count	OMA OMA	.33 .28 .33	31 3	14 14	32 24			8	1	0	0	4	0		0	0			.33	3 .	375	.708	0	0	C	) 1
Two Outs Ahead in Count Behind in Count 0-0 Count 0-1 Count 0-2 Count	OMA OMA OMA	.33 .28 .33	31 33 37	14 14 14	32 24 15			8	1	0	0	4 0	0		0	7			.33	3 . 7 .	375 333	.708 .600	0	0	C	1 0
Two Outs Ahead in Count Behind in Count 0-0 Count 0-1 Count 0-2 Count 1-0 Count	OMA OMA OMA OMA	.33 .28 .33 .26	31 33 37 30	14 14 14 14	32 24 15 12			8 4 3	1 1 0	0 0 0	0 0 3	4 0 3	0 0 0		0	0 7 0			.33 .26 .25	3 . 7 . 0 1	375 333 .000	.708 .600 1.250	0 0	0 0 0	0	0 1 0 0 1
Two Outs Ahead in Count Behind in Count 0-0 Count 0-1 Count 0-2 Count 1-0 Count 1-1 Count	OMA OMA OMA OMA OMA	.33 .28 .33	31 33 37 30	14 14 14	32 24 15 12 24			8 4 3 9	1 1 0 3	0	0	4 0 3 0	0 0 0		0 0 0	0 7 0 0			.33 .26 .25	3 . 7 . 0 1	375 333 .000 500	.708 .600 1.250 .875	0	0 0 0	C C C	0 1 0 0 0 1 0 1
Two Outs Ahead in Count Behind in Count 0-0 Count 0-1 Count 0-2 Count 1-0 Count	OMA OMA OMA OMA	.33 .28 .33 .26	31 33 37 30 75	14 14 14 14	32 24 15 12			8 4 3 9	1 1 0	0 0 0	0 0 3	4 0 3	0 0 0		0	0 7 0			.33 .26 .25	3 . 7 . 0 1	375 333 .000	.708 .600 1.250	0 0	0 0 0	0	0 1 0 0 0 1 0 1
Two Outs Ahead in Count Behind in Count 0-0 Count 0-1 Count 0-2 Count 1-0 Count 1-1 Count 1-2 Count	OMA OMA OMA OMA OMA OMA	.33 .28 .33 .26 .25 .37	31 33 37 30 35 37	14 14 14 14 14 14	32 24 15 12 24 36			8 4 3 9 6	1 1 0 3 2	0 0 0 0	0 0 3 0	4 0 3 0 4	0 0 0 0		0 0 0	0 7 0 0 22			.33 .26 .25 .37	3 . 7 . 0 1 5 . 7 .	375 333 .000 500 306	.708 .600 1.250 .875 .473	0 0 0 0	0 0 0 0	0 0 0 0	0 1 0 0 0 1 0 1
Two Outs Ahead in Count Behind in Count 0-0 Count 0-1 Count 0-2 Count 1-0 Count 1-1 Count 1-2 Count 1-2 Count	OMA OMA OMA OMA OMA OMA OMA	.33 .28 .33 .26 .25 .37 .16	31 37 50 75 57	14 14 14 14 14 14 14	32 24 15 12 24 36 13			8 4 3 9 6 5	1 1 0 3 2	0 0 0 0 0	0 0 3 0 1 3	4 0 3 0 4 4	0 0 0 0 0		0 0 0 0	0 7 0 0 22 0			.33 .26 .25 .37 .16	3 . 7 . 0 1 5 . 7 .	375 333 .000 500 306 .154	.708 .600 1.250 .875 .473 1.539	0 0 0 0 0	0 0 0 0 0	C C C C	1 0 0 1 1 0 1 0 0
Two Outs Ahead in Count Behind in Count 0-0 Count 0-1 Count 0-2 Count 1-0 Count 1-1 Count 1-2 Count 2-0 Count 2-1 Count	OMA OMA OMA OMA OMA OMA OMA OMA	.33 .28 .33 .26 .25 .37 .16 .38	33 57 50 75 57 55	14 14 14 14 14 14 14 14	32 24 15 12 24 36 13			8 4 3 9 6 5	1 0 3 2 1	0 0 0 0 0 0	0 0 3 0 1 3	4 0 3 0 4 4 2	0 0 0 0 0 0		0 0 0 0 0	0 7 0 0 22 0			.33 .26 .25 .37 .16 .38	3 . 7 . 0 1 5 . 7 . 5 1 4 .	375 333 .000 500 306 .154 611	.708 .600 1.250 .875 .473 1.539 1.055	0 0 0 0 0 0	0 0 0 0 0 0	0 0 0 0 0	1 0 0 0 0 0 0 1 0 0 0 0 0 0 0 0 0 0 0 0
Two Outs Ahead in Count Behind in Count 0-0 Count 0-1 Count 0-2 Count 1-0 Count 1-1 Count 1-2 Count 1-2 Count 2-1 Count 2-1 Count 2-2 Count 2-2 Count	OMA	.33 .28 .33 .26 .25 .37 .16 .38 .44	33 37 30 37 30 35 37 35 34	14 14 14 14 14 14 14 14 14	32 24 15 12 24 36 13 18			8 4 3 9 6 5 8	1 0 3 2 1 0	0 0 0 0 0 0 0	0 0 3 0 1 3 1	4 0 3 0 4 4 2 5	0 0 0 0 0 0		0 0 0 0 0 0	0 7 0 0 22 0 0			.33 .26 .25 .37 .16 .38 .44	3 . 7 . 0 1 5 . 7 . 5 1 4 .	375 333 .000 500 306 .154 611 255	.708 .600 1.250 .875 .473 1.539 1.055	0 0 0 0 0 0	0 0 0 0 0 0	0 0 0 0 0 0 0	1 0 0 1 0 0 1 1 0 0 0 0 0 0 0 0 0 0 1 2
Two Outs Ahead in Count Behind in Count 0-0 Count 0-1 Count 0-2 Count 1-0 Count 1-1 Count 1-2 Count 1-2 Count 2-0 Count 2-1 Count 3-0 Count 3-0 Count	OMA	.33 .26 .33 .26 .37 .16 .38 .44 .17	31 33 37 30 35 37 35 34 70	14 14 14 14 14 14 14 14 14 14	32 24 15 12 24 36 13 18 47			8 4 3 9 6 5 8 8	1 0 3 2 1 0 1	0 0 0 0 0 0 0	0 0 3 0 1 3 1 1	4 0 3 0 4 4 2 5	0 0 0 0 0 0 0		0 0 0 0 0 0 0	0 7 0 0 22 0 0 22 0			.33 .26 .25 .37 .16 .38 .44 .16	3	375 333 .000 500 306 .154 611 255 000	.708 .600 1.250 .875 .473 1.539 1.055 .422 1.000	0 0 0 0 0 0 0	0 0 0 0 0 0 0	0 0 0 0 0	1 0 0 0 0 0 1 0 0 0 0 0 0 0 0 0 0 0 0 0
Two Outs Ahead in Count Behind in Count 0-0 Count 0-1 Count 0-2 Count 1-0 Count 1-1 Count 1-2 Count 1-2 Count 2-1 Count 2-1 Count 2-2 Count 2-2 Count	OMA	.33 .28 .33 .26 .25 .37 .16 .38 .44	31 33 37 30 35 37 35 34 70	14 14 14 14 14 14 14 14 14	32 24 15 12 24 36 13 18			8 4 3 9 6 5 8 8	1 0 3 2 1 0	0 0 0 0 0 0 0	0 0 3 0 1 3 1	4 0 3 0 4 4 2 5	0 0 0 0 0 0		0 0 0 0 0 0	0 7 0 0 22 0 0			.33 .26 .25 .37 .16 .38 .44	3	375 333 .000 500 306 .154 611 255	.708 .600 1.250 .875 .473 1.539 1.055	0 0 0 0 0 0	0 0 0 0 0 0	0 0 0 0 0 0 0	1 0 0 1 0 0 1 1 0 0 0 0 0 0 0 0 0 0 0 0



## **#62 JONATHAN BOWLAN**

BATS RIGHT / THROWS RIGHT / HEIGHT 6'6" / WEIGHT 240

FULL NAME: Jonathan Bowlan

BORN: December 1, 1996 in Arlington, Tennessee (Age 27)

DRAFTED: Round 2 - 2018 (58th Overall, Kansas City Royals)

**COLLEGE:** University of Memphis (Memphis, Tennessee)

HIGH SCHOOL: Bartlett High School (Bartlett, Tennessee)

MLB DEBUT: September 27, 2023 (Kansas City) 2.0 IP, 3 H, 1 ER, 2 K@ Detroit

SEASON WITH STORM CHASERS: 2nd Season

MLB SERVICE TIME (ENTERING 2024): 0.013

SCOUTING RE	EPORT (4S	FB, SL, 2S	FB, CH, CB	) <u>2023 AA</u>	<u> 4 GAMES</u>
PITCHES	4-SEAM FB	SLIDER	2-SEAM FB	CHANGEUP	CURVEBALL
USEAGE (TOTAL):	39.3%	21.5%	17.6%	14.0%	7.5%
AVERAGE VELOCITY:	94.3мрн	85.5мрн	93.8мрн	87.4мрн	79.0мрн
WHIFF RATE:	12.3%	19.1%	5.8%	14.0%	4.6%
STRIKEOUTS:	28	17	4	7	2
HOME RUNS:	6	0	1	3	2
OPPONENT AVG:	.349 (29-for-83)	.200 (11-for-55)	.228 (13-for-57)	.241 (13-for-54)	.462 (6-for-13)

## **TODAY'S START**

- Bowlan is making his **1st start** of the season after being optioned to Omaha on March 7.
- Ranked by Baseball America as the No. 19 Royals prospect.

### **LAST OUTING**

Making his first start of the 2024 season ... made his final big league Spring Training appearance on February 28, pitching in MiLB camp after

#### 2024 HIGHLIGHTS

Appeared in 2 Cactus League games (0 starts) and went 2-0 with a 5.40 ERA (2 ER in 3.1 IP), with 2 strikeouts.

#### CAREER NOTES

#### 2023

- After opening the year at NW Arkansas (AA), Bowlan earned a promotion to 0 maha on June 20 and made 14 appearances (12 starts) for the Storm Chasers, before earning his first big league call-up on September 19.

  Having not pitched into the 6th inning in over two years, did so in five of his final seven outings with 0 maha ... three of his last four starts with the Chasers were quality starts 8/30 vs. L0U (6.0 IP, 1 ER), 9/5 @ 10W (6.0 IP, 2 ER) & 9/16 vs. IND (6.0 IP, 2 ER).

  669 days after being added to the 40-man roster (on 11/19/21), was called up by the Royals for the first time on September 19 and made his Major League debut 8 days later on September 27 at DET as KC's opener, his first of two MLB outings ... struck out Parker Meadows to begin the game and allowed a solo home run to Miguel Cabrera in the 2nd inning, Miggy's final MLB homer.

## 2022

- After undergoing Tommy John Surgery in 2021, returned to the mound June 17 in the Arizona Complex League and made seven starts with the ACL Royals (R), one start with Quad Cities (A+) and finished the year with NW Arkansas (AA) for his final nine starts.
- Was named Texas League Pitcher of the Week for the week of August 22 to 28, after throwing 5.0 scoreless innings on August 28 vs. Springfield (STL) and allowing just two hits with two strikeouts to earn his first win of 2022 with the Naturals.
- After allowing two home runs in each of his first two starts, allowed three homers over his last seven starts ... 10 of 33 runs (30%) allowed with NWA came on home runs.

Began the season with NW Arkansas (AA) and started four games for the Naturals, going 2-0 with a 1.59 ERA (3 ER in 17.0 IP). Left his start May 23 @ Springfield (STL) after striking out two and throwing 10 pitches ... missed the rest of the season after undergoing Tommy John surgery on June 1. Ø

## 2019

- Split the year between Lexington (A) and Wilmington (A+), combining to go 11-5 with a 3.14 ERA (51 ER in 146.0 IP) with 150 strikeouts (9.24 K/9), compared to just 23 walks (1.42 BB/9).
- Among Royals farmhands, ranked tied second in wins, third in strikeouts, fifth in innings, eighth in starts (23) ... among pitchers who threw at least 80.0 innings, ranked first in strikeouts/walk ratio (6.52), second in WHIP (0.99) and eighth in ERA (3.14).
- Threw the second no-hitter in Wilmington (A+) history on July 15 vs. Carolina (MIL), with 9 strikeouts and 0 walks on 98 pitches (63 strikes) ... the lone base runner reached on an error in the second inning ... earned Carolina League Pitcher of the Week honors on July 21.

Made nine starts for Idaho Falls (R) during his first pro season ... pitched to a 2.25 ERA (4 ER in 16.0 IP) in his first 4 starts, culminating in his first victory on July 7 @ Orem (LAA), allowing 1 run on 2 hits over 5.0 innings, with a season-high 6 strikeouts.

#### COLLEGE (2017-2019)

- Pitched collegiately at the University of Memphis for three seasons, where he posted a 3.71 ERA (35 ER in 85.0 IP) with 104 strikeouts in 2018 as a junior for the Tigers.
- Notched double-digit strikeouts three times in 2018 and fanned a school record (and 2018 Division 1-best) 18 hitters in a complete game win over South Florida on April 28.

## MISCELLANEOUS

- 2015: Graduated from Bartlett High School (Tennessee) where he was named Male Athlete of the Year as a senior ... played the first three years of high school baseball at Arlington High School, helped them to a state championship in 2012 as a freshman. His father, Mark, threw the lone perfect game in the history of the University of Memphis program (1987 1989) and pitched two seasons (44 games) in the St. Louis Cardinals' organization (1989 & 1991).

Season & Career H	lighs	
SEASON	CAREE	R
INNINGS PITCHED	9.0	7/15/2019 vs. Carolina (MIL)
HITS ALLOWED	12	7/21/2018 @ Missoula (AZ)
RUNS ALLOWED	7 (3x)	Last: 8/24/2023 vs. St. Paul (MIN)
EARNED RUNS ALLOWED	7 (3x)	Last: 8/24/2023 vs. St. Paul (MIN)
HOME RUNS ALLOWED	3 (2x)	Last: 6/22/2023 @ Rochester (WAS)
WALKS ALLOWED	4 (6x)	Last: 8/18/2023 @ Toledo (DET)
STRIKEOUTS	12	7/11/2022 vs. ACL Dodgers (LAD)
BATTERS FACED	28	7/15/2019 vs. Carolina (MIL)
PITCHES THROWN	99	8/18/2023 @ Toledo (DET)
SCORELESS STREAK	11.0 IP	4/18/2019 to 4/30/2019

	202	4 Ku	N SU	PPOR	т (Оі	MAHA	STA	RTS 🕻	)NLY)		
<b>RUNS SCORED</b>	0	1	2	3	4	5	6	7	8	9	10+
GAMES											
PLAYER W-L											
Team W-L											

|--|

**OMAHA STORM CHASERS, AAA** DATE OPPONENT RESULT LEFT GAME DEC IP H R ER HR HB BB SO BF NP-S

(O) Indicates Quality Start

\* Indicates Relief Appearance

	2	023	BATTE	BAL	L STAT	ISTICS	(AA +	- AAA	<b>(</b> )	
BABIP	GB/FB	LD%	GB%	FB%	IFFB%	HR/FB	Pull%	Cent%	Oppo%	SwStr%
.337	1.14	24.4%	40.3%	35.3%	15.0%	17.8%	42.5%	25.6%	31.8%	11.8%

vs. Columbus in 2024 W L ERA G GS CG SHO GF HLD SV SVO IP H R ER HR HB BB IBB SO WHIP AVG

vs. Columbus Hitters in 2024 AVG AB H 2B 3B HR RBI BB SO PLAYER AVG AB H 2B 3B HR RBI BB

										C	ARE	ER I	PIT	CHII	NG							+ IN	DICAT	ES RE	НАВ А	SSIGN	IMENT
SEASON	I TEAM	W	L	ERA	G	GS	CG	SHO	SV	SVO	IP	Н	R	ER	HR	HB	BB	IBB	50	WHIP	AVG	AB	WP	BK	GIDP	TBF	NP-S
2018	Idaho Falls Chukars (R)	1	4	6.94	9	9	0	0	0	0	35.0	51	30	27	6	0	9	0	23	1.71	.329	155	0	0	5	165	572 - 380
2019	Lexington Legends (A)	6	2	3.36	13	11	0	0	1	1	69.2	55	30	26	4	8	10	0	74	0.93	.216	255	3	1	4	278	1033 - 684
	Wilmington Blue Rocks (A+)	5	3	2.95	13	12	1	1	0	0	76.1	66	25	25	5	0	13	0	76	1.03	.237	278	2	0	5	294	1198 - 777
2020	•										Did	not play	(No Min	or League	e season)												
2021	NW Arkansas Naturals (AA)	2	0	1.59	4	4	0	0	0	0	17.0	13	3	3	0	0	3	0	25	0.94	.206	63	0	0	0	66	266 - 177
2022	ACL Royals (R) +	0	1	5.12	7	7	0	0	0	0	19.1	29	11	11	1	1	4	0	26	1.71	.354	82	2	0	1	89	160 - 139
	Quad Cities River Bandits (A+) +	0	0	0.00	1	1	0	0	0	0	4.0	6	0	0	0	0	1	0	6	1.75	.333	18	0	0	0	19	76 - 51
	NW Arkansas Naturals (AA)	1	3	6.92	9	9	0	0	0	0	39.0	51	33	30	7	4	17	0	30	1.74	.317	161	2	1	4	183	685 - 429
2023	NW Arkansas Naturals (AA)	1	5	7.20	10	9	0	0	0	0	35.0	44	30	28	7	3	13	0	47	1.63	.301	146	4	1	1	164	669 - 431
	Omaha Storm Chasers (AAA)	6	6	5.24	14	12	0	0	- 1	1	67.0	72	40	39	12	0	32	0	58	1.55	.275	262	2	0	7	296	1197 - 713
	KANSAS CITY ROYALS	0	1	3.00	2	1	0	0	0	0	3.0	5	11	1	1	0	0	0	3	1.67	.357	14	0	0	0	14	56 - 37
2024	Omaha Storm Chasers (AAA)																										
MAJOR	LEAGUE TOTALS (1 SEASON)	0	1	3.00	2	1	0	0	0	0	3.0	5	1	1	1	0	0	0	3	1.67	.357	14	0	0	0	14	56 - 37
Mino	r League Totals (5 Seasons)	22	24	4.69	80	74	1	1	2	2	362.1	387	202	189	42	16	102	0	365	1.35	.273	1420	15	3	27	1554	5856 - 3781



## BULLPEN BRIEFS



## **PLAYER**

## DAN **ALTAVILLA**

RHP • R/R • 5'11" • 220 lbs • Born: 9/8/1992 (Age 31) Signed as a Minor League Free Agent — 12/7/2023 Drafted by Seattle — 2014, Round 5 (Mercyhurst) Born: McKeesport, Penn. • Resides: Bridgeville, Penn

**STEVEN** CRUZ

RHP • R/R • 6'7" • 225 lbs • Born: 6/15/1999 (Age 24) Traded from Minnesota — 1/24/2023 Originally signed by Minnesota — 3/20/2017 Born/Resides: Tenares, Dominican Republic

JONAH **DIPOTO** 

**RHP** • R/R • 6'1" • 225 lbs • Born: 9/3/1996 (Age 27) 2019 MLB Draft — Round 35 (UC San Dieao) Born: Queens, New York • Resides: San Diego, California

**TYLER** 

RHP • R/R • 6'3" • 220 lbs • Born: 12/27/1990 (Age 33) Signed as a Minor League Free Agent — 1/10/2024 Drafted by Minnesota — 2012, Round 5 (*Rice*) Born/Resides: Houston, Texas

WILL

RHP • R/R • 6'5" • 230 lbs • Born: 11/28/1999 (Age 24) 2020 MLB Draft — Round 5 (Eastern Illinois)
Born: Maryville, Tenn. • Resides: Bloomington, Indiana

SAM LONG

LHP - L/L - 6'1" - 185 lbs - Born: 7/8/1995 (Age 28) Signed as a Minor League Free Agent — 12/10/2023 Drafted by Tampa Bay — 2016, Round 18 (Sacramento State) Born: Fair Oaks, California - Resides: Scottsdale, Arizona

JOHN McMILLON

**RHP** • L/R • 6'3" • 230 lbs • Born: 1/27/1998 (Age 26) Signed as an Undrafted Free Agent — 6/23/2020 (*Texas Tech*) Born: Lufkin, Texas • Resides: Jasper, Texas

**LHP** • L/L • 6'2" • 209 lbs • Born: 4/23/1997 (Age 26) Traded from Minnesota — 1/24/2023 Drafted by St. Louis — 2018, Round 16 (College of Charleston) Born: Pineville, N.C. • Resides: Chester, S.C.

JACOB WALLACE

RHP • R/R • 6'1" • 190 lbs • Age 25 (8/13/1998) Traded from Boston — 12/16/2022 Drafted by Colorado — 2019, 3rd Round *(Connecticut)* Born: Lawrence, Mass. • Resides: Methuen, Mass.

## **QUICK NOTES**

2024: Appeared in 6 Cactus League games with the Royals, pitching to a 9.00 ERA (6 ER in 6.0 IP) with 6 hits, 4 walks and 5 strikeouts.

- Joins the Royals in 2024 to mark his 4th MLB organization ... spent parts of the first 7 seasons of his professional career from 2014-20 with Seattle before being traded to San Diego for two seasons (2020-21) and spending two season with Boston (2022-23) ... signed as a minor league free agent with the Royals last December.
- Over parts of Major League seasons, he has appeared in 119 MLB games (all in relief) with a 8-7 record and 4.03 ERA (52 ER in 116.0 IP) and 129 strikeouts to 60 walks... his last MLB outing was on April 16, 2021 vs. Los Angeles (NL) ... has had five Injured List stints since reaching the Majors, including four for right arm injuries ... spent all of 2022 and most of 2023 rehabbing from Tommy John Surgery he underwent in April 2021, after pitching just two games that season with the Padres.

  In 12023, he made 8 rehab appearances between the FCL Red Sox (R) and Greenville Drive (A+), with 7 strikeouts in 12.0 innings during July and August.

4SFB (96-98), SL (88.7)

CONSECUTIVE BATTERS RETIRED: 1 (3/29)

SCORELESS STREAK: 1.2 IP (3/29)

2024: Appeared in 5 Cactus League games with the Royals, pitching to a 9.00 ERA (5 ER in 5.0 IP) with 6 hits, 3 walks and 6 strikeouts.

- Made his Major League debut with Kansas City on August 29, 2023 vs. Pittsburgh ... after giving up 4 runs on 2 hits and 3 walks in his debut, Cruz made 9 MLB appearances and pitched to a 2.25 ERA (3 ER in 12.0 IP) while holding opponents to a .182 average (8-for-44) ... was an opener for the Royals 4 times in September.
- Acquired by the Royals on January 23, 2023 from Minnesota as part of the package for OF Michael A. Taylor ... in his first season in the Royals organization in 2023, he recorded 9 saves in 43 appearances with a 3.81 ERA (21 ER in 49.2 IP) and 64 strikeouts (11.6 K/9) between NW Arkansas (AA) and Omaha ... pitched a career-high 67.1 innings, including 49.2 innings in the minors, 12.2 innings in the big leagues and 5.0 innings in the Dominican Winter League.
- 💋 Over six minor league season's (2017-23) in the Twins and Royals systems, he's recorded 323 strikeouts in 242.0 innings (12.0 K/9) ... 9 of his 18 career saves came in 2023.

**4SFB** (96-99), **SL** (89.6), **SNK** (97.2), **CUT** (93.4) **CONSECUTIVE BATTERS RETIRED:** 3 (3/29)

SCORELESS STREAK: 1.0 IP (3/29)

- 2024: Appeared in 8 Cactus League games with the Royals, pitching to a 1.50 ERA (1 ER in 6.0 IP) with 2 hits, 3 walks and 3 strikeouts.

  In 2023, went 3-2 with a 3.55 ERA (20 ER in 50.2 IP) and 60 strikeouts in 43 relief appearances between NW Arkansas (AA) and Omaha ... pitched to a 0.87 ERA (1 ER in 10.1 IP) in 7 outings in Double-A before he was promoted to Triple-A on May 3.
- ir) in 7 durings in Double-A Deriore ne was promoted to Inpie-A on may 3.

  9 In 2022, Birched in 42 games for IWA frakansas (AA) and worked a 3.68 ERA (26 ER in 63.2 IP) with 84 strikeouts (11.9 K/9) ... after the Minor League regular season, pitched for the Surprise Saguaros in the Arizona Fall League and allowed 2 runs over 9.1 innings (1.93 ERA) with 14 strikeouts and 1 walk (40.0% strikeout rate).
- 🍠 Is the son of Seattle Mariners President of Baseball Operations, <u>Jerry Dipoto</u> ... Jonah's first Cactus League outings in 2022 and 2023 were scoreless innings against Seattle.

SNK (93-95), SL (80.9), CUT (86.8)

CONSECUTIVE BATTERS RETIRED: 4

SCORELESS STREAK: 1.1 IP (3/30)

2024: Appeared in 2 Cactus League games with the Royals with 2.0 scoreless innings ... his last spring was on February 26, missed time remove a cancerous mole from his back.

- Joins the Royals in 2024 to mark his 5th MLB organization ... spent the first 11 years of his professional career from 2012-22 with the Twins before being released in August 2022 and signing minor league deals with the Rangers (2022), Yankees (2022) and clubs (2023).
   Over parts of 8 Major League seasons, with the Twins (2015-22) and Clubs (2023), he has appeared in 296 MLB games (37 starts) with a 4.57 ERA (242 ER in 477.0 IP) and 469 strikeouts to 137 walds ... since converting to the bullpen in 2017, his 3.49 K/BR rate ranks 15th among 52 MLB pitchers that have appeared in at least 200 games with 0 starts.
   In 2023, pitched 39 games in the Minors, including 36 with the lowa Cubs (AAA), combined for a 3.47 ERA (19 ER in 49.1 IP) ... pitched 1 big league game, October 1 for the Cubs.

4SFB (90-93), KNC (80.4), SL (80.6), SNK (92.1), CH (83.2) CONSECUTIVE BATTERS RETIRED: 0

SCORELESS STREAK: 0.0 IP

Ranked by MLB Pipeline as the No. 19 Royals prospect ... Ranked by Baseball America as the No. 18 Royals prospect

- 2024: Appeared in 5 Cactus League games with the Royals, pitching to a 3.86 ERA (2 ER in 4.2 IP) La Pitch 2 bits, 3 walks and 8 strikeouts.

  Was added to Kansas City's 40-man roster on November 14, 2023 ... in the 2023 season, he made 49 appearances between NW Arkansas (AA) and Omaha, with a 4.62 ERA (33 ER in 64.1 IP) and 93 strikeouts ... his 13.01 K/9 led all Royals Minor Leaguers (min. 60.0 IP) ... represented the Royals organization at the 2023 SiriusXM All-Star Futures Game.

  Did not allow a run over his first 12 outings (15.2 IP) with Omaha ... over a stretch from May 20 to July 26, he pitched to a 1.01 ERA (3 ER in 26.2 IP).
- Following the 2021 season, was recognized as the Royals Pitching Prospect of the Year by MLB Pipeline ... his 121 strikeouts were the most in MiLB by pitchers with no starts.

4SFB (96-96), CUT (88.3), CB (81.1)

CONSECUTIVE BATTERS RETIRED: 3 (3/29)

SCORELESS STREAK: 1.0 IP (3/29)

- 2024: Appeared in 7 Cactus League games with the Royals, pitching to a 1.04 ERA (1 ER in 8.2 IP) with 5 hits, 1 walk and 15 strikeouts (48.3% strikeout rate).
  Joins the Royals in 2024 to mark his 5th MLB organization ... spent the first two seasons of his professional career from 2016-17 with the Rays before being released in Spring Training 2018 and signing minor league deals with the White Sox (March 2019) and Giants (November 2020) ... was traded to Oakland in April 2023 for cash considerations and signed to a minor league contract with the Royals in December 2023.
- Over parts of 3 Major League seasons with the Giants (2021-22) and Athletics (2023), he has pitched in 80 MLB games (12 starts) with a 4.92 ERA (70 ER in 128.0 IP)... in 2023, he appeared in 40 games with Oakland and went 0-1 with 2 saves, 5 holds, a 5.60 ERA (28 ER in 45.0 IP) and 32 strikeouts ... in 2022 with San Francisco, he went 1-3 with a 3.61 ERA (17 ER in 42.1 IP) and 33 strikeouts in 28 games ... in his MLB debut on June 9, 2021 @ Texas, he struck out 7 batters over 4.0 relief innings.

4SFB (93-95), CB (77.1), SL (84.7), SPL (86.8), CH (83.9) CONSECUTIVE BATTERS RETIRED: 1 (3/30)

Ranked by MLB Pipeline as the No. 18 Royals prospect ... Ranked by Baseball America as the No. 17 Royals prospect

- 2024: Appeared in 2 Cartus League games with the Royals, pitching to a .0.0 ERA (OFE in 2.0 IP) with 2 hits, 1 walk and 1 strikeout.

  Pitched at four different levels in 2023, starting at Columbia (A) before stops in Quad Cities (A+) and NW Arkansas (AA) led to his Major League debut on August 17 vs. Seattle, just 103 days after his final game in Low-A... in 37 outings across three Minor League levels, worked a 2.10 ERA (12 ER in 51.1 IP) with 91 strikeouts (15.95 K/9).

  In 39 Minor League games between 2021 and 2022, worked a 6.56 ERA (35 ER in 48.0 IP), with 51 walks and 77 strikeouts (9.56 BB/9 and 14.44 K/9)

  Attended Texas Tech University, where he recorded a 3.41 ERA (55 ER in 145.1 IP) over four seasons in Lubbock and signed with the Royals as an undrafted free agent in 2020 ... was twice previously drafted, by the Tigers in 2019 (11th round) after his Junior year of college and by the Rays in 2016 (21st round) after his senior year of high school.

4SFB (98-100), SL (86.8)

CONSECUTIVE BATTERS RETIRED: 0

SCORELESS STREAK: 0.0 IP

- WALTER
  PENNINGTON

  2024: Appeared in 9 Cactus League games with the Royals, pitching to a 1.23 ERA (1 ER in 7.1 IP) with 16 strikeouts of 31 batters faced (51.6% strikeout rate).

  Began the 2023 season with NW Arkansas (AA), where he made 8 scoreless appearances with 11 strikeouts in 9.2 innings ... promoted to Omaha on May 3, where he made 41 appearances and went 7-2 with a 3.69 ERA (25 ER in 61.0 IP) ... led Omaha's pitching staff in wins (7), ranked 2nd in appearances (41), tied 4th in strikeouts (64) and tied 6th in innings pitched (61.0 IP) ... worked a 4-strikeout thin inning on August 22, 2023 vs. St. Paul, third Omaha pitcher since 2005 to record a 4-strikeout for him innings pitched (61.0 IP) ... worked a 4-strikeout thin and NW Arkansas (AA) with a 3.18 ERA (25 ER in 70.2 IP) ... after the Minor League regular season, pitched 8 games for the Surprise Saguaros in the Arizona Fall League and struck out 10 batters over 9.1 innings for the AFL Champions, with 6 scoreless outings.

  Graduated from the Colorado School of Mines with a mechanical engineering degree ... worked a 4.73 ERA (118 ER in 224.2 IP) and hit .288 with a 1.142 OPS as an outfielder.

**SNK** (92-94)**, SL** (83.4)**, CH** (85.8)

**CONSECUTIVE BATTERS RETIRED:** 4 (3/29)

SCORELESS STREAK: 1.1 IP (3/29)

2024: Appeared in 8 Cactus League games with the Royals, pitching to a 2.57 ERA (2 ER in 7.0 IP) with 6 hits, 2 walks and 8 strikeouts

- Since being drafted in 2018, Sisk's 208 appearances are tied for the 4th-most of any Minor League pitches.
   Acquired by the Royals on January 23, 2023 from Minnesota as part of the package for 0F Michael A. Taylor ... spent all of the 2023 season with Omaha and went 2-4 with a 6.34 ERA (43 ERI in 61.0 IP) and 6.2 strikeouts in a team-leading \$8 outings (3 starts) ... ranked 4th in Mill B in appearances, the only to pitch in 50+ games without a save.
   Drafted by 5t. Louis and traded to Minnesota on July 30, 2021, he earned Twins Mill.b.com Organization All-Start nhones as a reliever in his first full season with Minnesota in 2022, going 5-1 with a 1.57 ERA (11 ERI in 63.0 IP) over 50 games with Wichita (AA) and 5t. Paul (AAA) ... among all Minor League relievers that made 50 or more appearances and threw a minimum of 60.0 innings in 2022, Sisk had the lowest ERA (1.57), while holding lefties to a .085 batting average (9-for-106).

SNK (90-93), SL (79.5), CH (84.2), CUT (89.2), 4SFB (91.1) CONSECUTIVE BATTERS RETIRED: 2

SCORFLESS STREAK: 1 0 IP (3/30)

2024: Appeared in 4 Cactus League games with the Royals, pitching to a 0.00 ERA (0 ER in 3.1 IP) with 3 hits, 1 walk and 3 strikeouts.

- Has spent the entirety of the last two years in Double-A, with Northwest Arkansas (Kansas City) in 2023 and Portland (Boston) in 2022... his 96 appearances at the Double-A level over those two seasons are the second-most of any pitcher, while he's worked a 3.99 ERA (47 ER in 106.0 IP) in that span ... the Royals are his 3rd MLB organization, after stints in the Minor Leauges with Colorado (2019) and Boston (2021-22).
- In 2023, he set the NW Arkansas franchise record for games pitched with 49 appearances, which tied for the league lead in games pitched, while tied 2nd on the team with 5 saves ... did not allow an earned run over his first 10.1 innings with NWA, or across his final 7.1 innings of the season ... only allowed 1 home run all season, his 0.18HR/9 led the Texas League (min. 35.0 IP).

SCORELESS STREAK: 1.0 IP (3/30)

CAREER HIGHS (RELIEF)

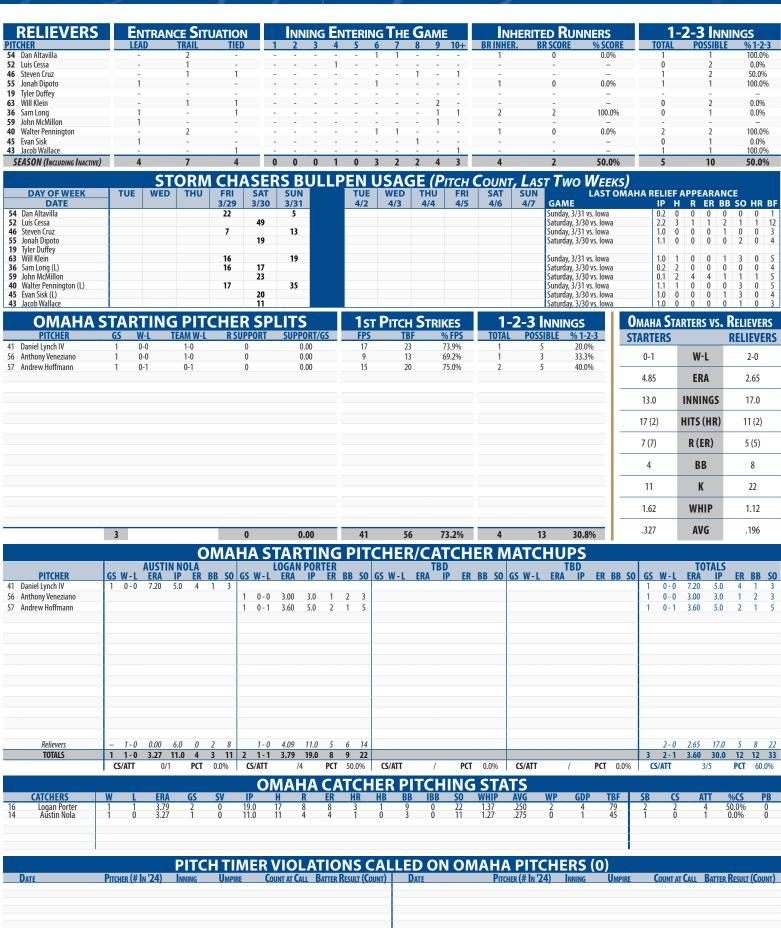
- IP 3.0 (2x) Last: 8/27/17 @ NEW YORK (AL) K (9x) Last: 5/3/19 @ Frisco
- BB 5/12/19 @ BOSTON Н (7x) Last: 8/25/18 vs. El Paso
- ER (2x) Last: 8/26/19 @ Fresno
- 45 8/27/17 @ NFW YORK (AL) NP
- ΙP 3.1 (2x) Last: 6/17/21 vs. Lakeland
- K (2x) Last: 8/25/19 vs. Danville
- BB (2x) Last: 7/18/21 vs. Jupiter
- Н (3x) Last: 5/14/21 vs. Clearwater
- ER 6 (2x) Last: 8/10/23 vs. lowa
- NP 50 (2x) Last: 8/25/19 vs. Danville
- ΙP 3.0 (6x) Last: 8/24/23 vs. St. Paul
- K 5/16/21 vs. Cedar Rapids
- BB (2x) Last: 4/8/22 @ Springfield
- Н 6 8/24/23 vs St Paul
- ER (3x) Last: 8/11/23 vs. lowa
- 50 NP 8/24/22 vs. Sprinafield
- ΙP 4.0 6/24/18 vs. Scranton/WB
- K (2x) Last: 5/26/19 vs. CHICAGO (AL)
- BB 4/6/23 @ St. Paul
- Н (13x) Last: 8/4/22 vs. TORONTO
- ER 4/6/23 @ St. Paul
- NP 55 5/4/18 vs. Lehigh Valley
- ΙP 3.0 (5x) Last: 8/12/21 vs. Beloit
- K (6x) Last: 9/25/21 vs. Cedar Rapids
- BB 6/2/22 vs. Corpus Christi
- Н 8/24/22 vs. Springfield
- ER 8/24/22 vs. Springfield
- NP 56 7/1/21 vs. Cedar Rapids
- IP 5.0 6/15/21 vs. ARIZONA
- K 7 6/9/21@TEXAS BB (3x) Last: 9/5/23 vs. TORONTO
- Н
- 6 8/29/21 @ ATLANTA
- ER 8/29/21 @ ATLANTA NP 90 8/29/21 @ ATLANTA
- ΙP 2.0 (21x) Last: 8/13/23 vs. Wichita
- K (4x) Last: 5/27/23 vs. Beloit
- ВВ 5/18/22 vs. Myrtle Beach
- Н 5 7/31/21 vs. ACL Royals Blue
- ER 7/31/21 vs. ACL Rovals Blue
- NP 48 4/30/23 vs. Augusta
- 3.2 7/16/21 @ Myrtle Beach
- K 5 (3x) Last: 9/6/23 @ lowa
- BB (3x) Last: 8/17/22 vs. San Antonio
- Н (4x) Last: 8/13/22 @ Arkansas
- ER 6 8/17/22 vs. San Antonio
- NP 56 (2x) Last: 9/2/23 vs. Louisville
- ΙP 3.0 (4x) Last: 6/18/21 @ Wichita
- K (4x) Last: 8/20/21 @ Springfield (5x) Last: 6/28/23 vs. lowa
- BB
- Н (3x) Last: 8/12/21 @ Tulsa
- ER (4x) Last: 8/9/23 vs. lowa NP 8/20/21 @ Springfield
- ΙP 2.2 8/16/22 @ Reading
- K (2x) Last: 8/8/21 vs. Rome
- BB (4x) Last: 5/9/23 @ Arkansas
- Н (5x) Last: 8/12/23 vs. Wichita
- ER 5 4/29/22 @ Somserset
- NP 45 7/5/23 vs. Arkansas





## **BULLPEN BRIEFS**







## HITTER HIGHLIGHTS



## **PLAYER**

# **ALEXANDER**

INF/OF - L/R - 6'3" - 215 - Born: 7/17/1996 (Age 27) Traded from Atlanta — 7/11/2022 Drafted by Atlanta — 2018, Round 20 (State College of Florida) Born: Merrillville, Indiana - Resides: Surprise, Arizona

## MIKE BROSSEAU

INFIELDER • R/R • 5'11" • 203 • Born: 3/15/1994 (Age 30) Signed 12/7/23 as a Minor League Free Agent Originally signed by Tampa Bay – 6/23/2016 (Oakland) Born: Munster, Indiana • Resides: Scottsdale, Arizona

## CAM **DEVANNEY**

INFIELDER - R/R • 617\* • 195 • Born: 4/13/1997 (Age 26) Traded from Milwaukee — 12/14/2023 Drafted by Milwaukee — 2019, Round 15 (*Elon*) Born: Nashua, NH • Resides: Hudson, NH

## NATE **EATON**

INF/OF • R/R • 5'11" • 200 • Born: 12/22/1996 (Age 27) 2018 MLB Draft — Round 21 (*Virginia Military Institute*) Born/Resides: Chester, Virginia

#### RYAN 22 **FITZGERALD**

INF/OF - L/R - 6'0" - 186 - Born: 6/17/1994 (Age 29) Selected in Minor League Rule 5 Draft — 12/6/2023 Originally signed by Boston — 5/8/2018 (Mil.B.F.A.) Born: Hinsdale, Illinois - Resides: Burr Ridge, Illinois

#### TYLER 28 **GENTRY**

**OUTFIELDER** • R/R • 6'2" • 215 • Born 2/1/1999 (Age 25) 2020 MLB Draft – Round 3 (Alabama)
Born: Memphis, Tennessee • Resides: Arlington, Tennessee

#### DEVIN 34 **MANN**

INF/OF - R/R - 6'3" - 210 - Born 2/11/1997 (Age 27) Traded from Los Angeles (NL) – 8/1/2023 Drafted by Los Angeles (NL) – 2018, Round 5 (Louisville) Born/Resides: Columbus, Indiana

## BRIAN O'KEEFE

CATCHER- R/R • 6'0" • 210 • Born 7/15/1993 (Age 30) Signed as a Minor League Free Agent – 4/1/2024 Drafted by St. Louis – 2014, Round 7 (St. Joseph's) Born/Resides: Albany, New York

## LOGAN PORTER

CATCHER - R/R - 6'0" - 200 - Born 7/12/1995 (Age 28) Signed as a Minor League Free Agent — 11/18/2023 Originally signed as an Undrafted Free Agent — 6/18/2018 (Dide State) Born/Resides: Surprise, Arizona

## NICK PRATTO

**1B/OF** • L/L • 6'1" • 225 • Born 10/6/1998 (Age 25) 2017 MLB Draft —Round 1/14<sub>TH</sub> (*Huntington Beach HS*) Born/Resides: Huntington Beach, California

## JOHN **RAVE**

**OUTFIELDER** • L/L • 6'0" • 200 • Born 12/30/1997 (Age 26) 2019 MLB Draft —Round 5 *(Illinois State)* Born: Canton, Illinois • Resides: Bloomington, Illinois

## TYLER **TOLBERT**

INF/OF • R/R • 6'0" • 160 • Born 1/27/1998 (Age 26) 2019 MLB Draft —Round 13 (Alabama-Birmingham) Born: Birmingham, Alabama • Resides: Trussville, Alabama

## **DREW WATERS**

OUTFIELDER • 5/R • 6'0" • 185 • Born 12/30/1998 (Age 25) Traded from Atlanta — 7/11/2022 Drafted by Atlanta — 2017, Round 2/41sr (Etowah HS) Born: Atlanta, Georgia • Resides: Marietta, Georgia

## **QUICK NOTES**

- 2024: Appeared in 17 Cactus League games with the Royals and hit .241 (7-for-29) with 3 RBI and a .655 OPS ... led the Chasers with 8 total bases and 4 RBI last weekend vs. lowa.

  Began his career in the Braves system before being acquired by the Royals on July 11, 2022 with Andrew Hoffmann and Drew Waters for the 35th pick in the 2022 MLB Draft.

  Opened the 2023 season with Omaha and played 44 of the first 60 games but landed on the Injured List 6/11 and at 1th teinne, led the team with 10 home runs ... activated 7/14, after hitting 412 on rehab in 6 games with the ALC Royals 4 HR, 15 RBI and a 1 a.835 OPS ... had 3 of Omaha's 10 hardest-hit base hits, including the highest single exit velocity.

  Brother, Blaze Alexander, is the Arizona Diamondbacks No. 21 prospect ... father, Chuck Alexander, pitched five years in Cleveland's system... uncle, Dan Plesac, pitched 18 MLB seasons and is an MLB Network analyst ... second cousin, Zach Pleasac, has pitched 5 years in the Major Leagues and is currently in Tiple-A with the Angels.

## ON-BASE BASE STREAK:

- 2024: Appeared in 12 Cactus League games with the Royals and hit .156 (5-for-32) with 2 RBI and a .362 OPS.

  Joins the Royals to mark his 3rd MLB organization after spending the last 2 seasons in the big leagues with Milwaukee (2022-23) and 3 MLB seasons with Tampa Bay (2019-21), as well as four years in the Rays minor league system (2016-19) ... also played in Japan in 2023, for the Chiba Lotte Marines of Nippon Professional Baseball (NPB).

  Broke camp in 2023 with Milwaukee (nis 4th straight MLB Opening Day roster) but with 1 a .205 average (15-for-73) over 29 games, optioned to Nashville (AAA) for a month before being designated for assignment on July 5 and outrighted off the 40-man roster July 9 ... the Brewers released him on July 27 to pursue an opportunity in Japan.

  In the Major Leagues, has made 10 appearances on the mound as a position player pitching, with a 2.79 ERA (3 ER in 9.2 IP) with 1 strikeout.

#### ON-BASE BASE STREAK:

- 2024: Appeared in 15 Cactus League games with the Royals and hit .208 (5-for-24) with 5 RBI and a .602 OPS.

  Joins the Royals for his 2nd MLB organization, after being acquired via trade with Ryan Brady from Milwaukee for Taylor Clarke in December 2023.

  Opened the 2023 season on the 7-Day Injured List for Nashville (AAA) but was activated April 20 and played 103 games, slashed .271/.363/.461 (91-for-336) ... led the Sounds in games and runs scored (57), while tied 6th among Brewers Minor League players in extra-base hits (40) ... made a start at every spot in the Batting order except leadoff.

  Between 2019 and 2023, he had the most doubles (81) of any Brewers Minor League hitter, while he ranked 2nd in games played (379), 3rd in hits (324) and tied 4th in runs batted in (179) ... his .766 OPS since being drafted ranks 5th among Milwaukee Minor Leaguers with at least 1,000 plate appearances.

#### ON-BASE BASE STREAK: 2 Games (3/29 to 3/30) .250 (2-for-8), BB

- 2024: Appeared in 17 Cactus League games with the Royals and hit .258 (8-for-31) with 5 RBI and a .851 OPS.

  Made his first Opening Day roster with Royals in 2023, but hit .075 (4-for-53) in 28 games over 4 stints with KC... had hits in first 2 AB's with Omaha and homered in his first plate appearance of his first stint on 4/27 @ Nashville, again to open his third stint on 6/17 vs. Columbus ... 7 of 15 HR this year have come on the first pitch ... DFAd 11/2, outrighted 11/8.

  Threw a scoreless inning April 10, 2023 @ Texas, allowed 2 hits and recorded 1 strikeout, while his fastball sat 91-95 ... outside of pitching, has played six different positions in his career, with the largest portion of his playing time at third base (2017.2 innings) ... has also played RF, GF, BL, F and SS .... drafted as a catcher, hasn't played there professionally.

  Since he was drafted in 2018, Eaton's 455 hits are the second-most of any Royals Minor League hitter ... 278 runs scored, and 1,937 plate appearances rank third.

#### HIT STREAK: ON-BASE BASE STREAK:

- 2024: Appeared in 12 Cactus League games with the Royals and hit .308 (4-for-13) with 3 RBI and a 1.092 OPS.

  2024: Appeared in 12 Cactus League games with the Royals and hit .308 (4-for-13) with 3 RBI and a 1.092 OPS.

  3 Joins the Royals for his 2nd MLB organization, after being selected by Kansas City from Boston in the Minor League phase of the Rule 5 Draft in December 2023.

  3 Spent most of the 2023 season with Worcester (AAA) but missed 25 games on the Injured List and had a 4-game rehabs timt with the FCL Red Sox (R) ... combined to slash .268/348/49 (90-for-336) with 25 doubles, 7 triples, 12 home runs and 60 runs batted in.

  5 Awarded a key to the city of Worcester, Massachusetts in September 2023 ... played 235 games with the Worcester Red Sox between 2021 and 2023, the most of any WooSox player in that span ... in that stretch, led the club in plate appearances (936), doubles (52), triples (11), runs scored (115), runs batted in (137) and walks (94), played collegiately at Creighton University from 2013-16 and slashed .253/336/356 (159-for-629) over 4 seasons (183 games) ... graduated with a BS in Business Administration.

#### ON-BASE BASE STREAK: HIT STREAK:

- Ranked by MLB Pipeline as the No. 10 Royals prospect ... Ranked by Baseball America as the No. 13 Royals prospect

  2024: Appeared in 10 Cactus League games with the Royals and hit .118 (2-for-17) with 3 RBI and a .505 0PS ... optioned to Omaha on March 12.

  Added to Kansas City's 40-man roster on November 14, 2023 ... named an Mila Bryanization All-Star each of the last two years, a stretch where his 251 hits, 50 doubles and 157 runs batted in are the most of any Royals Minor League hitter ... 37 home runs are tied for the organization lead since 2023 season in Omaha and led the team in most offensive categories, including home runs (16), runs batted in (71), hits (120), doubles (28), extra-base hits (46), total bases (200), runs scored (69) and walks (81) ... ranked 3rd among Royals farmhands in 2023 in batted in and ranked 4th in home runs.

  Named Kansas City's George Brett Hitter of the Year in 2022, as well as the Double-A Player of the Year with NW Arkansas (Ah) and a 2nd Team Baseball America Mila Ball-Star.
- HIT STREAK: ON-BASE BASE STREAK: 3 Games (3/29 to 3/31) .182 (2-for-11), 3 BB

- 2024: Appeared in 15 Cactus League games with the Royals and hit .250 (6-for-24) with 1 RBI and a .625 OPS.

  2024: Appeared in 15 Cactus League games with the Royals and hit .250 (6-for-24) with 1 RBI and a .625 OPS.

  30 Ioins the Royals for his 2nd MLB organization, after being acquired via trade with 0 F Derlin Figuenea for LHP Ryan Yarbough from the Dodgers on August 1, 2023.

  40 Opened the year with the Oklahoma City Dodgers (AAA) and played 89 games for OKC, slasshed .307/.402/.541 (101-for-329, 943 OPS) with 33 doubles, 14 homers and 50 walks before being traded ... between the Dodgers and Chasers, was 1st among ALL Triple-A hitters with 42 doubles, tied 3rd with 63 extras-base hits and tied 15th with 69 walks.

  40 Reached base in a career-best 30 straight games with OKC in 2023, between May 2 and June 13, a stretch where he slasshed .318/.500/.695 (40-for-105) with 8 homers, 34 RBI and 24 BB. ... reached base in 31 of 37 games with DMAnha (81%) in 1023, including 13 straight games from August 22 to September 7.

  41 Has played 7 positions in the field in his career, with the latest portion of time at second base (175.12 innings) and at least 5 different positions each of the last 3 seasons.

#### ON-BASE BASE STREAK: HIT STREAK:

- ON-BASE BASE STREAK:

  2024: Signed with Minnesota as a Minor League free agent on February 6 and appeared in 15 Grapefruit League games with the Twins, hitting .368 (7-for-19) with a .876 OPS ... reelased by Minnesota on March 27, signed with Kansas City April 1 and assigned to Omaha.

  Joins the Royals in 2024 to mark his 4th MLB organization ... spent the first 7 years of his professional career from 2014-20 with the Cardinals, reaching as high as Double-A over 6 seasons in the Minors with 5t Louis ... spent the last 3 years (2021-23) with the Mariners and played 10 games in the Majors with Seattle and 230 games at Triple-A Iacoma.

  Spent most of 2022 in Triple-A and made his MLB debut on 1071/22 vs. Osalkand, oping 1-for-2 with one value. re-siqued a Minor League deal for 2023 and again spent the bulk of the season with Tacoma, but has his contract purchased by the Mariners on August 16 and played in 8 games for Seattle from August 17 to September 11, 2023.

  Named the Pacific Coast League Player of the Week August 1-6 after batting .357 (10-for-28) with 5 doubles, 3 home runs and 12 RBI with a 1.236 OPS in 6 games.
- ON-BASE BASE STREAK: HIT STREAK:

- Also peared in 16 Cactus League games with the Royals and hit .190 (4-for-21) with 1 RBI and a .482 OPS.

  Opened the 2023 season with Omaha and reached base in 87 of 108 games played (80.6%) for the Chasers ... contract was selected by the Royals on September 11 and ended the year in the big leagues ... appeared in 11 of Kansas City's final 18 games with 9 starts at catcher, including his MLB debut on September 12 @ Chicago (AL), where he went 2-for-4 with 2 RBI ... hit his 1st MLB homer in his 2nd game on September 16 vs. Houston ... DFAd when the season ended, re-signed to an Milt B deal in November.

  Among qualified full-season Minor League hitters in 2022, ranked third in on-base percentage (.442) ... his 7 walks were the most in the Royals system that season.

  Since reaching full-season ball in 2021, his 192 walks are the most of any Royals Minor League hitter ... his .386 0BP is the 2nd-highest among players with at least 500 PA.

  Grew up down the street from Surprise Stadium, was a dubbie for the AZL Royals the summer of 2011 while in high school, also caught bullpens for the team.

#### HIT STREAK: 2 Games (3/30 to 3/31) .429 (3-for-7) ON-BASE BASE STREAK: 2 Games (3/30 to 3/31) .429 (3-for-7), 1 BB

- ON-BASE BASE STREAK: 2 Games (3/30 to 3/31), 4.29 (3-10c-7), 1 BB 2024: Appeared in 13 Cactus League games with the Royals and hit. 412 (16-for-38) with 13 RB and a 1.292 OPS. ... led the Royals in Spring Training RBI and tied for the team lead in home runs (4) ... optioned to Omaha on March 22 ... led the Chasers with 5 hits last weekend vs. lowa.

  After making his MBI debut with the Royals in 2022 and appeared in 49 games that season, appeared in 95 games with the Royals in 2023 ... opened the year with Omaha and was recalled on April 5, optioned two days later ... recalled for his second stint on April 28 and landed on the 10-day injured List in July with a left groin strain in ... appeared in 12 games over two rehab stints with Omaha before being reinstated on September 7 to end the season with Kansas City.

  Since being drafted in 2017, his 2,289 plate appearances in the Minor Leagues are the 2nd-most of anyone the Royals organization (behind Brewer Hicklen's 2,323) ... in that timespan, he ranks 2nd in the organization in doubles (111), 3rd in hits (472) and 3rd in runs scored (278).

#### ON-BASE BASE STREAK: 3 Games (3/29 to 3/31) .417 (5-for-12), 2 BB HIT STREAK: 3 Games (3/29 to 3/31) .417 (5-for-12), 22B

- All SiteAk: 3 Games (37/29 to 3/31), 417 (5-10r-12), 2 BB

  2024: Appeared in 13 Cactus League games with the Royals and hit .280 (7-for-25) with 4 RBI and a .773 OPS.

  2024: Appeared in 13 Cactus League games with the Royals and hit .280 (7-for-25) with 4 RBI and a .773 OPS.

  3024: Appeared in 13 Cactus League games with the Royals and hit .280 (7-for-25) with 4 RBI and a .773 OPS.

  4035: After opening 2023 with Double-A MW Arkansas (54 games), ended the year at Triple-A Omaha (70 games) and combined to hit .253 (117-for-463) with a .749 OPS, 62 runs batted in and 10 steals ... carried an on-base streak from Double-A into Triple-A and reached base in 31 straight games between May 31 and July 14, his final 10 games in MWA and first 21 with DMA ... in that stretch, went 36-for-114 (.316) at the plate with 13 extra-base hits (9 doubles, 1 triple & 3 home runs) and 20 RBI, along with 20 walks.

  4 Manong Royals Minor League players between 2021 and 2023, Rave's 192 runs batted in rank as the 2nd-most over those three seasons, while he ranks 3rd in the organization with 323 games played, 1364 plate appearances, 297 hits and 173 walks.

  5 Man Sare Rose CSTRAN.

  5 Man Rose Rose CSTRAN.

## ON-BASE BASE STREAK:

- 2024: Appeared in 15 Cactus League games with the Royals and hit .241 (7-for-29) with 3 RBI and a .618 OPS.

  Spent the entire 2023 season with NW Arkansas (AA), appearing in 126 games with the Naturals, where he was named Kansas City's George Brett Hitter of the Year ... produced a .276/.336/.419 (143-for-518) slashline, with career-bests in batting average, slugging percentage and OPS (.755) ... raised his average 52 points from 2022 (.224).

  As a professional, he is 193-for-204 (94.6% success rate) in stolen base attempts ... 193 steals is the most of ANY player in MiLB since 2019 and 27d in that time among ALL players ... he has the most steals in that span of any Royals Minor League player, while 31 triples and 276 runs scored also rank as the most of any player in KC system.

  Has two cousins in the NFL: quarterback Joshua Dobbs, whose 9,360 yards at Tennessee rank third in school history and wide receiver Parker Washington.

#### HIT STREAK: ON-BASE BASE STREAK:

- ON-BASE BASE STREAK:

  2024: Appeared in 12 Cactus League games with the Royals and hit. 276 (8-for-29) with 1 RBI and a .792 OPS ... optioned to Omaha on March 22.

  § Spent the first 4 ½ seasons of his career in the Atlanta Braves organization and opened 2022 with Gwinnett (AAA) before being acquired by the Royals on July 11 with Andrew Hoffmann and CJ Alexander for the 35th pick in the 2022 MLB Draft ... reported to Omaha before making his MLB debut with Kansas City in August 2022.

  © Opened 2023 on the Injured List with a left oblique strain and played rehab 13 games with Omaha (AAA) before being reinstated on May 26 to finish the year in KC, played 98 games in the big leagues ... in In the first 6 games of his rebab assignment with Omaha, went 1-for-22 (Oxl-16) ... over his last 7 games, hit .531 (16-for-30) with a 1.063 OPS.

  © In 2023, ranked tied eighth in the American League in triples (5), trailing teammate Bobby Witt Jr.'s MLB-leading 11... 6 assists as a right fielder were tied 8th most in the AL, while he tied third among MLB center fielders with a 92.8mph arm strength

HIT STREAK: HIT STREAK: 2 Games (3/30 to 3/31) .500 (3-for-6)

ON-BASE BASE STREAK: 2 Games (3/30 to 3/31) .500 (3-for-6), 1 BB

## **CAREER HIGHS**

- H 3 (19x) Last: 7/6/23 @ ACL Cubs
- 4 8/17/22 vs. San Antonio R 2 (5x) Last: 8/11/22 @ Arkansas
- 7 7/6/23 @ ACL Cubs RBI
- BB 3 (3x) Last: 7/6/23 @ ACL Cubs
- SB 2 (2x) Last: 5/26/22 @ Pensacola
- **H** 4 (7x) Last: 4/4/19 @ Albuquerque
- R 4 (2x) Last: 7/1/13 vs. Orem
- HR 3 6/28/13 vs. Orem
- RRI 7 6/28/13 vs. Orem
- 3 7/18/11 @ DSL Padres BB
- SB 3 6/21/10 vs. DSL Diamondbacks
- H 4 (5x) Last: 8/18/17 vs. Asheville
- R 4 6/26/16 @ Grand Junction
- HR 7/19/19 @ Amarillo
- RBI 5 7/17/22 @ Rochester
- 3 (3x) Last: 7/6/23 @ ACL Cubs BB

- SB 2 (2x) Last: 5/26/22 @ Pensacola
- H 6 (7x) Last: 4/4/19 @ Albuquerque
- R 4 (2x) Last: 7/1/13 vs. Orem
- HR 6/28/13 vs. Orem
- RBI 4 6/28/13 vs. Orem 3 7/18/11 @ DSL Padres BB
- SR 3 6/21/10 vs. DSL Diamondbacks
- н 4 (5x) Last: 8/18/17 vs. Asheville
- R 3 6/26/16 @ Grand Junction
- 2 7/19/19 @ Amarillo HR
- 4 7/17/22 @ Rochester RBI
- BB 4 (3x) Last: 7/6/23 @ ACL Cubs
- SB 3 (2x) Last: 5/26/22 @ Pensacola
- н 4 (7x) Last: 4/4/19 @ Albuquerque
- R (2x) Last: 7/1/13 vs. Orem
- HR 6/28/13 vs. Orem RRI 6 6/28/13 vs. Orem
- BB 2 7/18/11 @ DSL Padres
- SB 1 6/21/10 vs. DSL Diamondbacks
- **H** 4 (5x) Last: 8/18/17 vs. Asheville
- R 4 6/26/16 @ Grand Junction 2 7/19/19 @ Amarillo HR
- RBI 6 7/17/22 @ Rochester
- BB (3x) Last: 7/6/23 @ ACL Cubs
- SB 2 (2x) Last: 5/26/22 @ Pensacola
- H 4 (4x) Last: 4/2/23 vs. Oklahoma City
- R 4 6/28/18 vs. Bradenton
- 3 7/2/22 vs. Salt Lake HR
- RBI 6 6/9/21@Springfield BB 4 8/19/21 @ Sacramento
- **SB** 1 (18x) 6/28/23 vs. Salt Lake
- **H** 3 (5x) Last: 8/18/17 vs. Asheville R 3 6/26/16 @ Grand Junction
- 2 7/19/19 @ Amarillo HR 4 7/17/22 @ Rochester RBI
- BB (3x) Last: 7/6/23 @ ACL Cubs
- SB 1 (2x) Last: 5/26/22 @ Pensacola
- H 4 (7x) Last: 4/4/19 @ Albuquerque R 4 (2x) Last: 7/1/13 vs. Orem
- HR 2 6/28/13 vs. Orem 5 6/28/13 vs. Orem RRI
- BB 7/18/11 @ DSL Padres SB 2 6/21/10 vs. DSL Diamondbacks
- Н 4 (7x) Last: 4/4/19 @ Albuquerque
- 5 (2x) Last: 7/1/13 vs. Orem R
- HR 3 6/28/13 vs. Orem RBI 6 6/28/13 vs. Orem
- BB 3 7/18/11 @ DSL Padres
- SB 3 6/21/10 vs. DSL Diamondbacks H 4 (5x) Last: 8/18/17 vs. Asheville
- R 4 6/26/16 @ Grand Junction HR 2 7/19/19 @ Amarillo
- RBI 5 7/17/22@Rochester 4 (3x) Last: 7/6/23 @ ACL Cubs BB
- **SB** 4 (2x) Last: 5/26/22 @ Pensacola
- H 4 (7x) Last: 4/4/19 @ Albuquerque R 3 (2x) Last: 7/1/13 vs. Orem HR 2 6/28/13 vs. Orem
- 5 6/28/13 vs. Orem RBI
- 3 7/18/11 @ DSL Padres BB
- SB 3 6/21/10 vs. DSL Diamondbacks





## **HITTER HIGHLIGHTS**

So Nice, They Did it	Μι	JLTI-	Ніт	GA	MES	Mι	ILTI-İ	Run	GA	MES	Μι	ILTI-	RBI	GAI	MES	Mu	JLTI-	BB	GAI	MES	M	ULTI	-K (	GAM	ES	M	ULTI:	-SB	GAI	MES
Twice (Or More)	2	3	4	5+	T	2	3	4	5+	T	2	3	4	5+	T	2	3	4	5+	T	2	3	4	5+	T	2	3	4	5+	T
31 CJ Alexander	2	-	-	-	2	-	-	-	-	-	-	-	1	-	1	-	-	-	-	-	1	-	-	-	1	-	-	-	-	-
25 Mike Brosseau	-	-	-	-	-	-	-	-	-	-	-	-	-	-	-	-	-	-	-	-	-	-	-	-	-	-	-	-	-	-
24 Cam Devanney	1	-	-	-	1	-	-	-	-	-	-	-	-	-	-	-	-	-	-	-	1	-	-	-	1	-	-	-	-	-
18 Nate Eaton	-	-	-	-	-	-	-	-	-	-	-	-	-	-	-	1	-	-	-	1	-	-	-	-	-	-	-	-	-	-
22 Ryan Fitzgerald	-	-	-	-	-	-	-	-	-	-	-	-	-	-	-	-	-	-	-	-	1	-	-	-	1	-	-	-	-	-
28 Tyler Gentry	1	-	-	-	1	-	-	-	-	-	-	-	-	-	-	-	-	-	-	-	-	-	-	-	-	-	-	-	-	-
26 Kyle Hayes	-	-	-	-	-	-	-	-	-	-	-	-	-	-	-	-	-	-	-	-	-	-	-	-	-	-	-	-	-	-
34 Devin Mann	-	-	-	-	-	-	-	-	-	-	-	-	-	-	-	-	-	-	-	-	-	1	-	-	1	-	-	-	-	-
14 Austin Nola	-	-	-	-	-	-	-	-	-	-	-	-	-	-	-	-	-	-	-	-	-	1	-	-	1	-	-	-	-	-
33 Brian O'Keefe	-	-	-	-	-	-	-	-	-	-	-	-	-	-	-	-	-	-	-	-	-	-	-	-	-	-	-	-	-	-
16 Logan Porter	1	-	-	-	1	-	-	-	-	-	-	-	-	-	-	-	-	-	-	-	1	-	-	-	1	-	-	-	-	-
32 Nick Pratto	2	-	-	-	2	1	-	-	-	1	-	-	-	-	-	-	-	-	-	-	-	-	-	-	-	-	-	-	-	-
2 John Rave	-	-	-	-	-	1	-	-	-	1	1	-	-	-	1	-	-	-	-	-	-	1	-	-	1	-	-	-	-	-
3 Tyler Tolbert	-	-	-	-	-	-	-	-	-	-	-	-	-	-	-	-	-	-	-	-	2	-	-	-	2	-	-	-	-	-
6 Drew Waters	1	-	-	-	1	-	-	-	-	-	-	-	-	-	-	-	-	-	-	-	-	-	-	-	-	-	-	-	-	-
	8	0	0	0	8	2	0	0	0	2	1	0	1	0	2	1	0	0	0	1	6	3	0	0	9	0	0	0	0	0

			Нітті	NG S	TRE	EAKS								Dn-B	ASE	STF	REAKS					
PLAYER	CURRENT	LONGEST		D/	ATES/I	RESULTS	(OF	LONG	EST)			CURRENT	LONGEST		D	ATES/I	RESULTS (	(OF LO	ONGE	ST)		
PLATER	CORNEINI	LUNGEST	START	END	_ A	VG	2B	3B	HR	RBI	OPS	CONNENT	LUNGESI	START	END		AVG	2B	HR	BB	HBP	OBP
31 CJ Alexander																						
25 Mike Brosseau																						
24 Cam Devanney												-	2	3/29	3/30	.250	(2 - 8)	1	0	1	0	.333
<b>18</b> Nate Eaton																						
22 Ryan Fitzgerald																						
28 Tyler Gentry												3	3	3/29	3/31	.182	(2 - 11)	0	0	3	0	.357
<b>34</b> Devin Mann																						
33 Brian O'Keefe																						
16 Logan Porter	2	2	3/30	3/31	.429	(3 - 7)	0	0	0	0	.929	2	2	3/30	3/31	.429	(3 - 7)	0	0	1	0	.500
32 Nick Pratto	3	3	3/29	3/31	.417	(5 - 12)	2	0	0	1	1.083	3	3	3/29	3/31	.417	(5 - 12)	2	0	2	0	.500
2 John Rave	-	2	3/29	3/30	.250	(2 - 8)	0	0	1	2	.958	-	2	3/29	3/30	.250	(2 - 8)	0	1	1	0	.333
3 Tyler Tolbert																						
6 Drew Waters	2	2	3/30	3/31	.500	(3 - 6)	0	0	0	0	1.000		2	3/30	3/31	.500	(3 - 6)	0	0	0	0	.500
	BOLD indicates longe	st streak in 202	24 among	active	player	S		Italics	indicat	es long	est pers	ional streak in 202	4 is active	Go	ld indica	tes care	er-best str	eak				

PITCHT	IMER VIOL	ATIONS	CALLED	ON OMAH	A HITTERS (0)
DATE	Inning	UMPIRE	HITTER	COUNT AT CALL	BATTER RESULT (COUNT)

		Pine	сн- <b>ŀ</b>	ITTING	Log (2)	
#	DATE		INNING	PINCH HITTER	HITTING FOR	RESULT
1.	3/30 vs. lowa		▼ 8	Nate Eaton	Drew Waters	Lineout, L9
2.	3/31 vs. lowa		<b>▼</b> 6	Nate Eaton	Drew Waters	Walk
		0	maha Dir	nch Hittors: N-fa	or_1 RR	





## **HIGHS AND LOWS**



PITCHING	Т	EAM HIGHS	
vs. Left-Handed Starter1-0 vs. Right-Handed Starter1-1	LONGEST WIN STREAK LONGEST LOSING STREAK	2 Games	March 29 - 30
WITH Left-Handed Starter2-0 WITH Right-Handed Starter0-1	LONGEST HOME WINNING STREAK  LONGEST HOME LOSING STREAK  LONGEST ROAD WINNING STREAK	2 Games	
0-4 strikeouts0-0 5-9 strikeouts0-0	LONGEST ROAD LOSING STREAK LARGEST MARGIN OF VICTORY	1 Run (2x)	Last: 3/30 vs. lowa (7-6 Win, 10 Innings)
10+ strikeouts2-1 0 runs of support2-1	LONGEST GAME, INNINGS	11 Innings	3/29 vs. lowa (5-4 Win, 11 Innings)
1-2 runs of support0-0 3-4 runs of support0-0	LONGEST 9-INNING GAME, TIME SHORTEST 9-INNING GAME, TIME	2:27 2:27	3/31 vs. lowa (2-0 Loss) 3/31 vs. lowa (2-0 Loss)
5-9 runs of support0-0 10+ runs of support0-0	LARGEST COMEBACK WIN  LARGEST MARGIN OF LEAD SURRENDERED (LOSS)	4 Runs, After 5th Inning	3/31 vs. lowa (2-0 Loss) 3/29 vs. lowa (5-4 Win, 11 Innings)
<b>SCORING</b> 1-Run Games2-0	LONGEST WIN STREAK LONGEST LOSING STREAK LONGEST HOME WINNING STREAK LONGEST HOME LOSING STREAK LONGEST HOME LOSING STREAK LONGEST ROAD WINNING STREAK LONGEST ROAD LOSING STREAK LARGEST MARGIN OF VICTORY LARGEST MARGIN OF DEFEAT LONGEST GAME, INNINGS LONGEST GAME, INNINGS LONGEST GAME, INNING GAME, TIME SHORTEST 9-INNING GAME, TIME SHORTEST GAME, TIME LARGEST COMEBACK WIN LARGEST MARGIN OF LEAD SURRENDERED (LOSS) MOST ERRORS, TEAM MOST ERRORS, TEAM MOST ERRORS, PLAYER LARGEST CROWD, HOME LARGEST CROWD, HOME LARGEST CROWD, ROAD	1	3/30 vs. lowa (7-6 Win, 10 Innings) 3/30 vs. lowa (7-6 Win, 10 Innings)
2-Run Games	LARGEST CROWD, HOME LARGEST CROWD, ROAD WARMEST FIRST PITCH COLDEST FIRST PITCH	4,035	3/29 vs. lowa (5-4 Win, 11 Innings)
Extra Innings2-0 Shutouts0-1			Last: 3/31 vs. lowa (2-0 Loss)
Doubleheaders	TEAM C	FFENSIVE HIGHS	2/20 vs. love /7.6 Win. 10 Innings)
3-5 Runs1-0 6-9 Runs1-0	MOST RUNS SCORED, INNING	3 (3x)Last:	
10+ Runs	FEWEST HITS, GAME	69	3/31 vs. Iowa (2-0 Loss) 3/30 vs. Iowa (7-6 Win, 10 Innings)
3-5 Runs	MOST DOUBLES, GAME MOST TRIPLES, GAME MOST HOME RUNS. GAME	2	3/29 vs. Iowa (5-4 Win, 11 Innings)
10+ Runs0-0 Scored in 1st Inning0-0	MÖST EXTRA-BASE HITS, GAME	3	
Scored in 1st Inning         0-0           Opponent scored in 1st         1-1           Scores first         0-0           Opponent scores first         2-1	MOST RONNERS LOB, GAME	10	Last: 3/29 vs. Iowa (7-6 Win, 11 Innings) Last: 3/30 vs. Iowa (7-6 Win, 10 Innings) 3/30 vs. Iowa (7-6 Win, 10 Innings)
	MÖST STRIKEOUTS, GAME FEWEST STRIKEOUTS, GAME	11 9	3/29 vs. lowa (5-4 Win, 11 Innings) 3/31 vs. lowa (2-0 Loss)
Omaha 0-5 hits0-0 6-9 hits2-1	MOST RUNS SCORED, GAME MOST RUNS SCORED, INNING MOST RUNS SCORED, INNING MOST CONSECUTIVE INNINGS SCORED FEWEST HITS, GAME MOST HITS, GAME MOST DOUBLES, GAME MOST TOUBLES, GAME MOST HOME RUNS, GAME MOST TRIPLES, GAME MOST TEXTRA-BASE HITS, GAME MOST RUNNERS LOB, GAME MOST RUNNERS LOB, GAME MOST TOTAL BASES, GAME MOST STRIKEOUTS, GAME MOST STRIKEOUTS, GAME FEWEST STRIKEOUTS, GAME MOST STOLEN BASES, GAME MOST STOLEN BASES, GAME MOST HIT BY PITCHES MOST DOUBLE PLAYS GROUNDED INTO, GAME		
10+ hits0-0 Opponent 0-5 hits0-0	INDIVIDUA	I OFFENSIVE HIGHS	3, 3 1 V3. 10 W4 (2 V 2035)
6-9 hits0-1 10+ hits2-0	MOST RUNS, GAME	2 (2x)Last: Jo	hn Rave, 3/30 vs. lowa (7-6 Win, 10 Innings)
Out-hit opponent         0-0           Out-hit by opponent         2-1           Hits are tied         0-0	MOST RUNS, GAME MOST RUNS, GAME MOST HITS, GAME MOST DOUBLES, GAME MOST TRIPLES, GAME MOST TRIPLES, GAME MOST TOTAL BASES, GAME MOST TOTAL BASES, GAME MOST RBI, GAME MOST RBI, GAME MOST STRIKEOUTS, GAME MOST STRIKEOUTS, GAME MOST STOLEN BASES, GAME MOST SACRIFICE FLIES, GAME MOST DOUBLE PLAYS GROUNDED INTO, GAME	2, Nick Pratto	3/29 vs. Iowa (5-4 Win, 11 Innings)
Hit 0 home runs0-1	MOST HOME RUNS GAME MOST TOTAL BASES, GAME	1 (2x) Last: John 5, CJ Alexander Last: John 4. CJ Alexander	Rave on 3/30 vs. Iowa (7-6 Win, 10 Innings) 3/29 vs. Iowa (5-4 Win, 11 Innings) 3/29 vs. Iowa (5-4 Win, 11 Innings)
1 home run	MÖST WALKS, GAME MOST STRIKEOUTS, GAME	2, Nate Eaton	3/31 vs. lowa (2-0 Loss) Last: 3/31 vs. lowa (2-0 Loss)
Opponent hit 0 home runs0-0 1 home run1-1	MOST STOLEN BASES, GAME	1 (3X) 1, Tyler Tolbert 1. Mike Brosseau	
2 home runs			gs,
Leave 0-5 runners on base0-0 6-9 on base1-1	MOST RUNS ALLOWED, GAME	PITCHING HIGHS	3/30 vs. lowa (7-6 Win 10 Innings)
10+ on base1-0 Opponent leaves 0-5 runners on base0-1	MOST RUNS ALLOWED, GAME	4, 9th Inning	
10+ on base	MOST HITS ALLOWED, GAME MOST TOTAL BASES ALLOWED, GAME FEWEST STRIKEOUTS. GAME	18 (2x) 11 (3x)	
Steals 0 bases1-1 1 base0-0	MOST STRIKEOUTS, GAME FEWEST WALKS ALLOWED, GAME	11 (3x) 3 (2x)	Last: 3/31 vs. lowa (2-0 Loss)
2 bases0-0 3+ bases1-0	MOST HOME RUNS ALLOWED, GAME MOST WILD PITCHES	2 2	
Opponent steals 0 bases0-0 1 base2-1 2 bases0-0	MOST HIT BATTERS	1	3/30 vs. lowa (7-6 Win, 10 Innings)
3+ bases0-0	MOST RUNS ALLOWED. GAME	AL PITCHING HIGHS	AcMillon, 3/30 vs. lowa (7-6 Win, 10 Innings)
Turned 0 double plays0-0 1 double play1-0	MOST EARNED RUNS ALLOWED, GAME. FEWEST HITS ALLOWED, GAME (STARTER)	4 (2x)Last: John N 3, Anthony Veneziano	AcMillon, 3/30 vs. lowa (7-6 Win, 10 Innings) 
2 double plays	MOST HOME RUNS ALLOWED, GAME MOST STRIKEOUTS	1 (4x)Last: 5, Andrew Hoffmann	
Made 0 errors1-1 1 error1-0	MOST RUNS ALLOWED, GAME MOST EARNED RUNS ALLOWED, GAME FEWEST HITS ALLOWED, GAME (STARTER) MOST HITS ALLOWED, GAME (STARTER) MOST HOME RUNS ALLOWED, GAME MOST STRIKEOUTS MOST CONSECUTIVE STRIKEOUTS MOST WALKS ALLOWED, GAME MOST WALKS ALLOWED, GAME MOST WILD PITCHES, GAME MOST WILD PITCHES, GAME MOST WILD PITCHES, TARTER MOST PITCHES THROWN, STARTER MOST INNINGS PITCHED, RELIEVER MOST PITCHES THROWN, RELIEVER	2 (3x)Last: 2 (2x)Last	Walter Pennington, 3/31 vs. lowa (2-0 Loss) t: Two on 3/30 vs. lowa (7-6 Win, 10 Innings)
2 errors0-0 3+ errors0-0	MÖST WILD PITCHES, GÄME MOST INNINGS PITCHED, STARTER	1 (2x)Lasi	t: Two on 3/30 vs. lowa (7-6 Win, 10 Innings) Last: 3/31 vs. lowa (2-0 Loss)
Opponent made 0 errors2-1 1 error0-0	MOST PITCHES THROWN, STARTER MOST INVINGS PITCHED, RELIEVER MOST BITCHES THROWN BEILEVER	84, Daniel Lynch IV	
2 errors0-0 3+ errors0-0	^ Indicates Storm Chasers Record Tied	* tuis Cessa***********************************	s Storm Chasers Record Set
	STATCAST LEADERS (1	'on 10)	

LONGEST MEASURED HOMER DISTANCE HIGHEST BATTED BALL EXIT VELOCITY HIGHEST PITCH VELOCITY HIGHEST PITCH SPIN RATE	te
	te
Player Distance (Pitch, Pitcher) Date   Player Exit Velo (Batted Ball Type) Date   Player Pitch Velo (Pitch Result) Date   Player Spin Rate (Pitch Type) Dat	
John Rave 399 (Sweeper off Sam McWilliams) 3/30 vs. IOW CJ Alexander 109.7 (Home Run vs. Keegan Thompson) 3/29 vs. IOW Will Klein 98.7 (4-Seam FB, Swinging Strike) 3/31 vs. IOW Jacob Wallace 2,965 (Slider, Called Strike) 3/30	0 vs. IOW
Drew Waters 109.7 (Single vs. Hayden Wesneski) 3/31 vs. IOW Will Klein 98.5 (4-Seam FB, Called Ball) 3/29 vs. IOW Jacob Wallace 2,960 (Slider, Swinging Strike) 3/30	0 vs. IOW
CJ Alexander 109.0 (Single vs. Hayden Wesneski) 3/31 vs. 10W Will Klein 98.3 (4-Seam FB, Strikeout) 3/31 vs. 10W Jacob Wallace 2,941 (Slider, Groundout) 3/30	0 vs. IOW
CJ Alexander 108.4 (Lineout vs. Edwin Escobar) 3/29 vs. 10W Will Klein 97.9 (4-Seam FB, Called Ball) 3/31 vs. 10W Jacob Wallace 2,925 (Slider, Blocked Ball) 3/30	0 vs. IOW
John Rave 107.0 (Home Run vs. Sam McWilliams) 3/30 vs. 10W   Steven Cruz 97.9 (Sinker, Called Ball) 3/31 vs. 10W   Jacob Wallace 2,916 (Slider, Called Ball) 3/30	0 vs. IOW
Devin Mann 106.7 (Flyout vs. Thomas Pannone) 3/29 vs. IOW Will Klein 97.7 (4-Seam FB, Called Ball) 3/31 vs. IOW Jonah Dipoto 2,828 (Slider, Popout) 3/30	0 vs. IOW
Cam Devanney 106.2 (Double vs. Daniel Palencia) 3/30 vs. IOW Will Klein 97.6 (4-Seam FB, Called Strike) 3/31 vs. IOW Jonah Dipoto 2,815 (Slider, Strikeout Swinging) 3/30	0 vs. IOW
Logan Porter 103.8 (Lineout vs. Hayden Wesneski) 3/31 vs. IOW Will Klein 97.4 (4-Seam FB, Called Ball) 3/31 vs. IOW Jonah Dipoto 2,805 (Slider, Called Ball) 3/30	0 vs. IOW
Tyler Gentry 103.7 (Lineout vs. Richard Lovelady) 3/31 vs. IOW Will Klein 97.4 (4-Seam FB, Called Ball) 3/29 vs. IOW Jonah Dipoto 2,788 (Slider, Called Ball) 3/30	0 vs. IOW
John Rave 103.3 (Single vs. Thomas Pannone) 3/29 vs. IOW Will Klein 97.4 (4-Seam FB, Called Ball) 3/31 vs. IOW Jonah Dipoto 2,786 (Slider, Called Strike) 3/30	0 vs. IOW





THE LAST	TIME OMAHA  June 13 to June 18, 2023 vs. Columbu
	June 13 to June 18, 2023 vs. Columbu June 6 to June 10, 2023 @ Indianapoli 
IHREW A PERFECT GAME ITHEW A 9-INNING NO-HITTER ITHREW A 7-INNING NO-HITTER ITHREW A COMBINED NO-HITTER 4/17/	6/20/1988 vs. Columbus (Luis Aquino, 2-0 wir 
THREW A COMBINED 1-HITTER (9 Innings)	
THREW A COMBINED 2-HITTER (9 Innings) — Pitchers: Anthony Venezi THREW A COMBINED 2-HITTER (7 Innings) — Pitchers: Dan  SOT NO-HIT (9 INNINGS) — Pitchers: Dan  OOT 1-HIT GOT 2-HIT.  FITCHERS THAN 9 INNINGS) — PITCHERS THAN 9 INNINGS	8/26/2019 vs. Nashville (5-0 Wir
ITHREW A COMBINED 9-INNING SHUTOUT  PIRCHES ANTHONY VenezI  THREW BACK-TO-BACK SHUTOUTS  GOT SHUT OUT (9 INNINGS)  GOT SHUT OUT (9 INNINGS)  GOT SHUT OUT IN 3 STRAIGHT GAMES  GOT SHUT OUT IN BACK-TO-BACK GAMES  GOT SHUT OUT (LESS THAN 9 INNINGS)	7/18/2023 vs. St. Paul (1-0 Wir ano (5.0 JP), James McArthur (2.2 IP), & Walter Pennington (1.1 II 2018 vs. Salt Lake and 8/9 and 8/10/2018 @ Round Rock(5-0, 9-0, 2- 8/9 and 8/10/2018 @ Round Rock(9-0 Win & 2-0 Wir 8/20/2023 @ Toledo (3-0 Los 7/23 and 7/24/2022 vs. Iowa (10-0 Loss, 7-0 Los 
HAD A 11-GAME WINNING STREAK. HAD A 10-GAME WINNING STREAK. HAD A 9-GAME WINNING STREAK HAD A 8-GAME WINNING STREAK HAD A 7-GAME WINNING STREAK HAD A 7-GAME WINNING STREAK	
IAD A 11-GAME LOSING STREAK. IAD A 10-GAME LOSING STREAK. IAD A 9-GAME LOSING STREAK. IAD A 8-GAME LOSING STREAK. IAD A 8-GAME LOSING STREAK. IAD A 6-GAME LOSING STREAK. IAD A 6-GAME LOSING STREAK.	August 1 to August 12, 202 August 6 to August 16, 200 April 28 to May 5, 200 June 6 to June 14, 201 April 20 to April 28, 201 May 4 to May 9, 201
SCORED 20+ RUNS IN ONE GAME SCORED 15+ RUNS IN ONE GAME SCORED 10+ RUNS IN ONE GAME ALLOWED 20+ RUNS IN ONE GAME ALLOWED 15+ RUNS IN ONE GAME ALLOWED 10+ RUNS IN ONE GAME	7/4/2022 vs. Toledo (20 6/8/203 © Indianapolis (1 9/17/2023 vs. Indianapolis (1 8/9/2033 vs. lowa (20 8/9/2033 vs. lowa (20 9/1/2023 vs. Louisville (1
HAD 27+ HITS IN ONE GAME HAD 25+ HITS IN ONE GAME HAD 20+ HITS IN ONE GAME HAD 15+ HITS IN ONE GAME HAD 10+ HITS IN ONE GAME HAD 10+ HITS IN ONE GAME ALLOWED 22+ HITS IN ONE GAME ALLOWED 20+ HITS IN ONE GAME ALLOWED 10+ HITS IN ONE GAME ALLOWED 10+ HITS IN ONE GAME ALLOWED 10+ HITS IN ONE GAME	7/4/2022 vs. Toledo (2: 8/15/2023 @ Toledo (1: 9/15/2023 ws. Toledo (1: 9/15/2023 vs. Toledo (1: 9/1/2023
WALKED 14+ TIMES IN ONE GAME WALKED 10+ TIMES IN ONE GAME WALKED 8+ TIMES IN ONE GAME ALLOWED 13+ WALKS IN ONE GAME ALLOWED 10+ WALKS IN ONE GAME ALLOWED 8+ WALKS IN ONE GAME	4/14/2022 vs. Louisville (14 9/6/2023 @ lowa (15 9/21/2023 @ Columbus (8 5/8/2007 vs. Sacramento (1 8/9/2023 vs. lowa (11 8/9/2023 vs. lowa (11
HIT 9+ HOME RUNS IN A GAME HIT 7+ HOME RUNS IN A GAME HIT 5+ HOME RUNS IN A GAME HIT 3+ HOME RUNS IN A GAME ALLOWED 7+ HOME RUNS IN A GAME ALLOWED 5+ HOME RUNS IN A GAME ALLOWED 3+ HOME RUNS IN A GAME	7,3/2022 vs. Toledo ( 7,73/2022 vs. Toledo ( 7,730/2023 @ Columbus ( 9723/2023 @ Columbus ( 8/97/2023 vs. lowa) 9/1/2023 vs. Louisville ( 9/9/2023 vs. louisville (
HAD 2 PLAYERS HIT 2 HOME RUNS IN A GAMEHIT BACK-TO-BACK HOME RUNS	Nate Eaton & Roman Quinn, 7/4/2022 vs. Toledo (20-6 wi 9/5/2023 @ Iowa (3rd inning – 10-9 Wi Logan Porter (solo) & Angelo Castellano (solo 5/21/2021 @ Iowa, 9th inning (9-8 Ios erson Miller (2-run), Sebastian Rivero (solo), Gabriel Cancel (sol
SCORED 10+ RUNS IN AN INNING SCORED 7+ RUNS IN AN INNING SCORED 5+ RUNS IN AN INNING SCORED 5+ RUNS IN AN EXTRA INNING ALLOWED 10+ RUNS IN AN INNING ALLOWED 7+ RUNS IN AN INNING ALLOWED 5+ RUNS IN AN INNING ALLOWED 5+ RUNS IN AN EXTRA INNING	
WON A GAME BY 15+ RUNS WON A GAME BY 10+ RUNS LOST A GAME BY 15+ RUNS LOST A GAME BY 10+ RUNS	
CORED 12+ RUNS IN CONSECUTIVE GAMES CORED 10+ RUNS IN CONSECUTIVE GAMES CORED JUST ONE RUN WITHOUT AN RBI CORED MULTIPLE RUNS WITHOUT AN RBI CORED MORE RUNS THAT RECORDED HITS	9/25/2021 and 9/26/2021 vs. Indianapolis (12-3 Win & 17-12 los:
FURNED 6 DOUBLE PLAYS IN ONE GAME TURNED 5 DOUBLE PLAYS IN ONE GAME TURNED 4 DOUBLE PLAYS IN ONE GAME TURNED 3+ DOUBLE PLAYS IN ONE GAME TURNED 3+ DOUBLE PLAYS IN ONE GAME TURNED A TRIPLE PLAY  HT INTO A TRIPLE PLAY  LAY	#25/08 vs. New Orlea 4/1/2023 @ Indianapol 5/9/2023 @ Scranton/Wilkes-Bar 9/1/2023 vs. Louisville (3 5/13/2023 @ Scranton/WB, 5th Inning (8-6 los mad Taylor to C.I Alexander to Nick Loftin   Batter: Ben Rortved -,7/9/2023 @ Gwinnett, Adeiny Hechavarria, 7th Inning (8-1 los 3 (Fielders: Daniel Robertson to Vaughn Grissom to Joe Dunanc
COMMITTED 6 ERRORS COMMITTED 5 ERRORS COMMITTED 4 ERRORS COMMITTED 3 ERRORS	3 (Fielders: Daniel Robertson to Vaugnin Grisson to Joe Dunanc ————————————————————————————————————
	HAD A HIT 9/17/2023 vs. Indianapoli SCORED A RUN 6/17/2023 vs. Columbu D A HIT AND SCORED A RUN 6/17/2023 vs. Columbu 3rd and 4th Innings – 6/17/2023 vs. Columbu
	<b>OFF WIN)</b>
	### 8/22/2022 vs. Scranton/Wilkes-Barre (9-4 Win & 12-10 Wir **LEHEADER
	Christian Encarnacion-Strand, 5/4/2023 vs. Louisvil

THE LAST TIME AN	OMAHA HITTER
HAD 6 HITS IN ONE GAME HAD 5 HITS IN ONE GAME HAD 4 HITS IN ONE GAME HAD 4 HITS IN ONE GAME HAD 3 HITS IN ONE GAME	Matt Diaz, 7/27/2005 @ Portland Dairon Blanco, 9/15/2022 @ Columbus Tyler Gentry, 9/16/2023 vs. Indianapolis Morgan McCullough, 9/17/2023 vs. Indianapolis
HIT 3 HOME RUNS IN ONE GAME HIT 2 HOME RUNS IN ONE GAME HIT 2 TRIPLES IN ONE GAME HIT 4 DOUBLES IN ONE GAME HIT 3 DOUBLES IN ONE GAME HIT 3 DOUBLES IN ONE GAME HIT 2 DOUBLES IN ONE GAME HIT 2 DOUBLES IN ONE GAME HIT 2 SACRIFICE FLIES IN ONE GAME	Ryan McBroom, 6/13/2021 @ St. Paul  Nick Pratto, 9/1/2023 vs. Louisville  Angel Franco, 5/6/2016 @ lowa  Jordan Parraz, 5/18/2010 @ Las Vegas  Dairon Blanco, 9/15/2022 @ Columbus  Nick Pratto, 3/29/2024 vs. lowa  Samad Taylor, 4/30/2023 @ Nashville
HIT A GRAND SLAM. HIT AN INSIDE-THE PARK HOME RUN. LED OFF A HOME GAME WITH A HOME RUN. LED OFF A ROAD GAME WITH A HOME RUN. HIT A PINCH-HIT HOME RUN. HIT A WALK-OFF HOME RUN. HIT A WALK-OFF GRAND SLAM. HIT A WALK-OFF PINCH-HIT HOME RUN. HIT A WALK-OFF FINCH-HIT HOME RUN.	Adeiny Hechavarria, 6/22/2023 @ Rochester John Rave, 6/18/2023 vs. Columbus Mate Eaton, 6/17/2023 vs. Columbus Drew Waters, 8/16/2022 @ Lousville Elier Hemândez, 5/22/2019 vs. lovia Nate Eaton, 5/31/2022 vs. Indianapolis Jimmy Govern, 5/7/2022 Vs. Columbus Chad Santos, 8/23/2005 vs. New Orleans Jimmy Paredes, 5/12/2014 vs. New Orleans
HAD 11 RBI IN ONE GAME HAD 10 RBI IN ONE GAME HAD 9 RBI IN ONE GAME HAD 8 RBI IN ONE GAME HAD 7 RBI IN ONE GAME HAD 7 RBI IN ONE GAME HAD 6 RBI IN ONE GAME HAD 6 RBI IN ONE GAME HAD 4 RBI IN ONE GAME HAD 4 RBI IN ONE GAME	Mike Moustakas, 8/30/2010 vs. Round Rock  Brett Eibner, 4/9/2014 vs. Memphis  Jimmy Paredes, 5/12/2014 vs. New Orleans  Brett Hayes, 4/14/2013 vs. Nashville  Freddy Fermin, 4/8/2023 vs. Toledo  Edward Olivares, 8/15/2023 @ Toledo  CJ Alexander, 3/29/2024 vs. Iowa
SCORED 5 RUNS IN ONE GAMESCORED 4 RUNS IN ONE GAMESCORED 3 RUNS IN ONE GAME	Brett Eibner, 5/12/2014 vs. New Orleans Maikel Garcia, 9/15/2022 @ Columbus Tyler Gentry, 9/16/2023 vs. Indianapolis
	Samad Taylor, 7/26/2023 @ ColumbusTyler Gentry, 9/12/2023 vs. Indianapolis
STOLE 4 BASES IN ONE GAME STOLE 3 BASES IN ONE GAME STOLE 2 BASES IN ONE GAME STOLE HOME	Samad Taylor, 7/5/2023 @ Gwinnett
STRUCK OUT 5 TIMES IN ONE GAMESTRUCK OUT 4 TIMES IN ONE GAMESTRUCK OUT 3 TIMES IN ONE GAME	
REACHED BASE 6 TIMES IN ONE GAMEREACHED BASE 5 TIMES IN ONE GAMEREACHED BASE 4 TIMES IN ONE GAME	
REACHED BASE IN EVERY TRIP TO THE PLATE (6 PA)	Brett Eibner, 4/9/2014 vs. Memphis Tyler Gentry, 9/6/2023 @ lowa John Rave, 7/28/2023 @ Columbus Angelo Castellano, 9/20/2033 @ Columbus
HAD 2 HOME RUNS IN THE SAME INNING HAD 2 DOUBLES IN THE SAME INNING HAD 2 HITS IN THE SAME INNING HAD 2 WALKS IN THE SAME INNING REACHED 2 TIMES IN THE SAME INNING SCORED 2 RUNS IN THE SAME INNING Dairon B	Brett Eibner: 5th inning, 5/12/2015 vs. Memphis Clay Dungan: 6th inning, 6/26/2022 vs. Columbus ——Angelo Castellano: 3rd Inning, 7/2/2023 @ Indianapolis ——Samad Taylor: 5th Inning, 6/8/2023 @ Indianapolis Angelo Castellano: 3rd Inning, 7/2/2023 vs. Iowa [G1] Islanco & Samad Taylor: 5th Inning, 6/8/2023 @ Indianapolis
HIT HOME RUNS IN 6 STRAIGHT GAMES. HIT HOME RUNS IN 5 STRAIGHT GAMES. HIT HOME RUNS IN 4 STRAIGHT GAMES. HIT HOME RUNS IN 3 STRAIGHT GAMES. HIT HOME RUNS IN BACK-TO-BACK GAMES. HIT HOME RUNS IN BACK-TO-BACK GAMES. HIT HOME RUNS IN BOTH GAMES OF A DOUBLEHEADE. HIT HOME RUNS FROM BOTH SIDES OF THE PLATE, GAI. HIT HOME RUNS IN FIRST OMAHA AT-BAT. HIT HOME RUNS IN CONSECUTIVE INNINGS. HIT HOME RUNS IN CONSECUTIVE AT-BATS	Steve Sisco, June 13 to June 21, 1998 Cory Aldridge, July 27 to August 8, 2009 José Briceño, September 17 to September 22, 2023 Brent Rooker, September 23 to September 26, 2023 Logan Porter, August 29 and 30, 2023 R. Nick Pratto, 4/7/2022 @ Indianapolis ME Tim Raines Jr., 8/20/2009 @ Tacoma Jakson Reetz, 8/28/2022 vs. Scranton/WB [G1] Drew Waters, 3rd and 4th innings, 5/21/2023 vs. Toledom
HAD 2+ HITS IN 7 STRAIGHT GAMES HAD 2+ HITS IN 6 STRAIGHT GAMES HAD 2+ HITS IN 5 STRAIGHT GAMES HAD 2+ HITS IN 4 STRAIGHT GAMES	Johnny Giavotella, August 3 to August 14, 2014 Dairon Blanco, September 10 to September 17, 2022 MJ Melendez, September 25 to October 2, 2022 Mate Eaton, August 11 to August 17, 2023
HAD A 20+ GAME HITTING STREAK HAD A 18+ GAME HITTING STREAK HAD A 16+ GAME HITTING STREAK HAD A 14+ GAME HITTING STREAK HAD A 12+ GAME HITTING STREAK HAD A 10+ GAME HITTING STREAK	Frank Schwindel, 20 Games: July 22 to August 13, 2018 Frank Schwindel, 20 Games: July 22 to August 13, 2018 Frank Schwindel, 20 Games: July 22 to August 13, 2018 Dairon Blanco, 15 Games: May 15 to July 10, 2022  Mikk Loftin, 12 Games: May 16 to May 30, 2023 Samad Taylor, 11 Games: June 1 to June 15 2023
HAD A 40+ GAME REACHED BASE STREAK HAD A 35 TO 39 GAME REACHED BASE STREAK HAD A 30 TO 34 GAME REACHED BASE STREAK HAD A 25 TO 29 GAME REACHED BASE STREAK HAD A 20 TO 24 GAME REACHED BASE STREAK	Shane Costa, 46 Games: April 14 to August 8, 2007Alex Gordon, 39 Games: May 9 to June 19, 2010Logan Porter, 30 Games: May 25 to July 5, 2023
THE LAST TIME AN	OMAHA PITCHER
THREW A 1-HITTER (9 Innings) THREW A 1-HITTER (7 Innings) THREW A 2-HITTER (9 Innings) THREW A 2-HITTER (7 Innings)	Luis Mendoza, 7/18/2011 @ Memphis
	Luis Mendoza, 7/18/2011 @ Memphis  Jake Kalish, 7/2/2018 vs. Nashville [G1]

THREW A 2-HITTER (7 Innings)	Arnaido Hernandez, 7/21/2018 vs. Round Rock [G1
THREW A 9-INNING COMPLETE GAME SHUTOUT THREW A 7-INNING COMPLETE GAME SHUTOUT THREW A 5-INNING COMPLETE GAME SHUTOUT	Jake Kalish, 7/2/2018 vs. Nashville [G1]
THREW A 9-INNING COMPLETE GAME THREW AN B-INNING COMPLETE GAME THREW A 7-INNING COMPLETE GAME THREW A 6-INNING COMPLETE GAME THREW A 5-INNING COMPLETE GAME	John Lannan 6/16/2016 @ Oklahoma City
STRUCK OUT 12 IN A GAME STRUCK OUT 11 IN A GAME STRUCK OUT 10 IN A GAME	Jakob Junis, 5/26/2017 @ Nashville John Lamb, 7/9/2014 vs. Iowa Anthony Veneziano, 8/10/2023 vs. Iowa

WALKED 6 IN A GAME	Josh Staumont, 5/24/2017 @ Nashville ———————————————————————————————————
ALLOWED 6 HOME RUNS IN A GAME ALLOWED 5 HOME RUNS IN A GAME ALLOWED 4 HOME RUNS IN A GAME ALLOWED 3 HOME RUNS IN A GAME ALLOWED 2 HOME RUNS IN A GAME	Matt Wright, 8/18/2007 vs. Albuguerque — Austin Cox, 5/31/2023 vs. Memphis — Andrew Hoffmann, 9/1/2023 vs. Louisville — Max Castillo, 7/28/2023 @ Columbus — Max Castillo, 9/20/2023 @ Columbus

ALLOWED 2 HOME RONS IN A GAME	IVIAX Castillo, 3/20/2023 @ Columbus
THREW 120+ PITCHES IN A GAME	Brett Tomko, 5/8/2014 @ Round Rock (127) Luke Farrell, 6/8/2017 vs. Nashville (116)
THREW 115+ PITCHES IN A GAME	Luke Farrell, 6/8/2017 vs. Nashville (116)
THREW 110+ PITCHES IN A GAME	Christian Binford, 9/3/2017 vs. Iowa (110)
THREW 100+ PITCHES IN A GAME	Anthony Veneziano, 8/10/2023 vs. Iowa (104) ————————————————————————————————————
THREW 95+ PITCHES IN A GAME	Jonathan Bowlan, 9/10/2023 @ Iowa (95)
THREW 90+ PITCHES IN A GAME	
THREW A QUALITY START	Jonathan Bowlan, 9/16/2023 vs. Indianapolis Jonathan Bowlan, 6/22/2023 @ Rochester
WON HIS OMAHA DEBUT	Jonathan Bowlan, 6/22/2023 @ Rochester
STRUCK OUT 4 IN AN INNING	Walter Pennington, 8th Inning - 8/22/2023 vs. St. Paul
THREW A AN IMMACULATE INNING	
WAS A POSITION PLAYER	Angelo Castellano 8/9/023 vs. lowa
WAS AT OSTITORT EATER.	







After-Inning Records									
	LEADING	TRAILING	TIED						
After 1 Inning	0-0	1-1	1-0						
After 2 Innings	0-0	1-1	1-0						
AFTER 3 INNINGS	0-0	1-1	0-0						
AFTER 4 INNINGS	0-0	1-1	0-0						
After 5 Innings	1-0	1-1	0-0						
After 6 Innings	1-0	1-1	0-0						
AFTER 7 INNINGS	1-0	1-1	0-0						
AFTER 8 INNINGS	1-0	0-1	1-0						

STORM CHASERS	BIG INN	INGS
DATE	INNING	RUNS

Score By Innings												
	1	2	3	4	5	6	7	8	9	10	11+	TOTAL
Storm Chasers	0	0	0	0	3	6	0	1	0	1	1	12
Opponents	3	0	1	0	4	0	0	0	4	0	0	12
Difference	-3	0	-1	0	-1	6	0	1	-4	1	1	0
Score by Innings v. Columbus	1	2	3	4	5	6	7	8	9	10	11+	TOTAL
Omaha	0	0	0	0	0	0	0	0	0	0	0	0
Columbus	0	0	0	0	0	0	0	0	0	0	0	0
vs. Columbus Difference	0	0	0	0	0	0	0	0	0	0	0	0

Multi-Run Innings											
	2	3	4	5	6	7	8	9	10+	TOTAL	
Storm Chasers	-	3	-	-	-	-	-	-	-	3	
Opponents	1	1	1	-	-	-	-	-	-	3	

RECORD BY RUNS SCORED/ALLOWED														
RUNS	0	1	2	3	4	5	6	7	8	9	10	11	12	13+
Scored	0 - 1	0 - 0	0 - 0	0 - 0	0 - 0	1 - 0	0 - 0	1 - 0	0 - 0	0 - 0	0 - 0	0 - 0	0 - 0	0 - 0
ALLOWED	0 - 0	0 - 0	0 - 1	0 - 0	1 - 0	0 - 0	1 - 0	0 - 0	0 - 0	0 - 0	0 - 0	0 - 0	0 - 0	0 - 0

Record By Margin of Victory/Defeat										
1 Run	2 Runs	3 Runs	4 Runs	5 Runs	6 Runs	7 Runs	8 Runs	9 Runs	10+ Runs	
2-0	0-1	0-0	0-0	0-0	0-0	0-0	0-0	0-0	0-0	

<b>2024 STORM</b>	I CHASERS MOI	NTH BY MONTH

	HITTING																						
MONTH	AVG	G	AB	R	Н	TB	2B	3B	HR	RBI	BB	IBB	SO	SB	CS	OBP	SLG	OPS	SAC	SF	HBP	GIDP	LOB
March April May June July	.215	3	107	12	23	33	4	0	2	11	12	0	30	3	0	.298	.308	.606	1	1	1	1	26
AUGUST SEPTEMBER																							
TOTAL	.215	3	107	12	23	33	4	0	2	11	12	0	30	3	0	.298	.308	.606	1	1	1	1	26
										P	<b>ITCHI</b>	ING											
MONTH	W	L	ERA	G	GS	CG	SHO	GF	HLD	SV	SV0	IP	Н	R	ER	HR	HB	BB	SO	WP	BK	WHIP	AVG
MARCH April May	2	1	3.60	3	3	0	0	3	1	0	1	30.0	28	12	12	4	1	12	33	2	0	1.33	.259

APRIL																							
May June																							
JUNE																							
JULY AUGUST																							
August																							
SEPTEMBER																							
TOTAL	2	1	3.60	3	3	0	0	3	1	0	1	30.0	28	12	12	4	1	12	33	2	0	1.33	.259
													10				•						
					2	<u> 1024</u>	<b>↓ W</b>	4 L K	-OF	FI	AAC	KEF	<b>(2</b>	FOR,	<b>O</b> AC	SAINS	ST)						

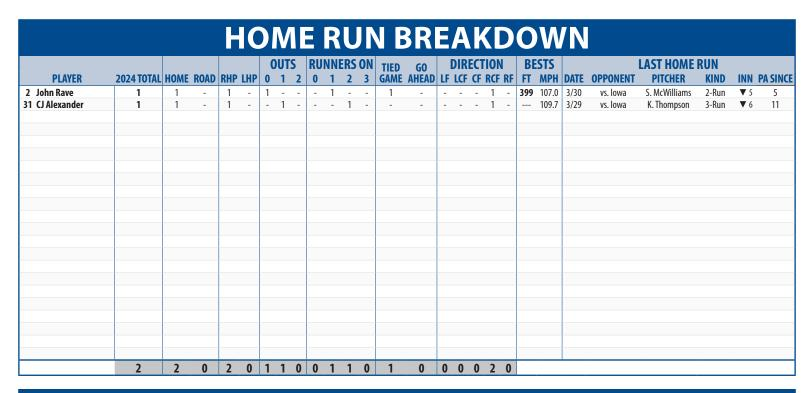
U	AIVIE #	DAIL	UPPUNENT	FINAL (INN.)	PLATER	MINIMIM VOIA	PIICHEN (# IN 24)	пом	UUIS	COUNT
	1.	March 29	vs. Iowa	W, 5-4 (11)	Cam Devanney	Cam Devanney	Riley Martin	Passed ball by Joe Hudson	2	1-0
	2.	March 30	vs. Iowa	W, 7-6 (10)	Mike Brosseau	Devin Mann	Colten Brewer	Sacrifice fly to CF, Mann scores	0	2-2
				, , ,				•		

**Bold Indicates Omaha Walk-Off Win** 

2024 STORM CHASERS EJECTIONS (1)
----------------------------------

DATE INNING WHO (Position) / # in 2021 WHY UMPIRE (Position)

1. Saturday, March 30 vs. lowa ▼ 9 CJ Alexander (First Base) / 1st Safe/Out Call at first base (5-3 groundout) Ray Valero (First Base Umpire)



				INNI	IG <b>D</b> ISTRIE	BUTION								
1st Inning	1st Inning   2nd Inning   3rd Inning   4th Inning   5th Inning   6th Inning   7th Inning   8th Inning   9th Inning   10th Inning   11th Inning													
_	-	-	-	1	1	-	-	-	-	-				

		Notae	BLE STORM C	HASERS HOME	Runs		
BACK-TO-B	ACK HOMERS (0)	2-HOMER G	AMES (0)	3-HOMER GA	AMES (0)	GRAND S	LAMS (0)
PLAYERS	DATE/OPPONENT (INN.)	PLAYER (CAREER NO.)	DATE/OPPONENT	PLAYER (CAREER NO.)	DATE/OPPONENT	PLAYER (CAREER NO.)	DATE/OPPONENT (INN.)

LEADOFF HO	OMERS (0)	INSIDE-THE PA	RK HOMERS (0)	PINCH-HIT I	HOMERS (0)	WALK-OFF	HOMERS (0)
PLAYER (CAREER NO.)	DATE/OPPONENT	PLAYER (CAREER NO.)	DATE/OPPONENT (INN.)	PLAYER (CAREER NO.)	DATE/OPPONENT (INN.)	PLAYER	DATE/OPPONENT

HOME RUN SITUATION	# OF	DATE OF LAST	BATTER ('23 HR #)	PITCHER	COUNT	<b>RUNNERS ON</b>	OUTS	INNING	SCORE @ HR	FINAL
GO-AHEAD HOME RUN	0									
GAME-TYING HOME RUN	0									

		No	TABLE OPPOS	SING HOME RUN	NS		
BACK-TO-B	ACK HOMERS (0)	2-HOMER G	AMES (0)	3-HOMER GA	AMES (0)	GRAND	SLAMS (0)
PLAYERS	DATE/OPPONENT (INN.)	PLAYER (CAREER NO.)	DATE/OPPONENT	PLAYER (CAREER NO.)	DATE/OPPONENT	PLAYER	DATE/OPPONENT (INN.)

LEADOFF	HOMERS (0)	INSIDE-THE F	PARK HOMERS (0)	PINCH-H	IT HOMERS (0)	WALK-OFI	F HOMERS (0)
PLAYER	DATE/OPPONENT	PLAYER	DATE/OPPONENT (INN.)	PLAYER	DATE/OPPONENT (INN.)	PLAYER	DATE/OPPONENT





# **GAME-BY-GAME RESULTS**



GM#	MARCH	0000000	Cons	Dream	C	Win	Lass	Save	Tour	1 cm Duncou	Tour	Λ	Haus Ass		RM CHASER H E			OPPONENT H E	
GM #	3/29	OPPONENT IOWA	Score W, 5-4 (11)	RECORD 1 - 0	STANDINGS, DIV T1st +0.5	S. Cruz (1-0)	Loss R. Martin (0-1)	SAVE -	Темр. 70°	1sт Рітсн 6:04 РМ	TIME 2:53	Атт. 4,035	Номе Атт. 4,035			10	R 4	11 0	
2.	3/30	IOWA	W, 7-6 (10	2 - 0	<sup>1</sup> 1st +0.5	J. Wallace (1-0)	C. Brewer (0-1)		52°	2:08 PM	3:11	2,024	6,059	7	9 1	8	6	10 0	10
3.	3/31	IOWA	L, 2-0 RCH Hitting Res	2-1 ults: 215/	<sup>T</sup> 2nd -0.5 298/ 308 (23-for-	R. Thompson (0-1)	A. Hoffmann (LO-1) 2 R, 12 BB, 3 SB // <b>MARCH Pi</b>	R. Martin (1)	52°	2:07 PM	2:27 0/1 SV 28	1,830 H 4 HR 17	7,889 BB 33 K 13		6 0 259 AVG	8	2	7 0	5
														STO	RM CHASER			OPPONEN	
GM #	APRIL 4/2	OPPONENT  @ Columbus	Score Postponed / Rai		STANDINGS, DIV	Win	Loss	Save	TEMP.	<b>1st Pitch</b> 5:15 PM CT	TIME	Атт.	Номе Атт.	R	H E	LO	R	H E	LO
5.	4/3	@ Columbus	rostponeu / nui	II (10 DE IIIUC	ie up он ярт 4)					5:15 PM CT									
5.	4/4 G1	@ Columbus								3:15 PM CT									
6. 7.	4/4 G2 4/5	@ Columbus @ Columbus								TBD 5:15 PM CT									
8.	4/6	@ Columbus								1:05 PM CT									
9.	4/7	@ Columbus								12:05 PM CT									
10.	4/9 4/10	GWINNETT GWINNETT								12:05 PM CT 12:05 PM CT									
11. 12.	4/10	GWINNETT								6:35 PM CT									
13.	4/12	GWINNETT								6:35 PM CT									
14. 15.	4/13 4/14	GWINNETT GWINNETT								2:05 PM CT 2:05 PM CT									
16.	4/14	@ Nashville								6:35 PM CT									
17.	4/17	@ Nashville								6:35 PM CT									
18.	4/18	@ Nashville								6:35 PM CT									
19. 20.	4/19 4/20	@ Nashville @ Nashville								6:35 PM CT 6:35 PM CT									
21.	4/21	@ Nashville								2:05 PM CT									
22.	4/23	INDIANAPOLIS								6:05 PM CT									
23.	4/24 4/25	INDIANAPOLIS INDIANAPOLIS								11:05 AM CT 6:35 PM CT						-			
25.	4/26	INDIANAPOLIS								6:35 PM CT									
26.	4/27	INDIANAPOLIS								6:05 PM CT									
27. 28.	4/28 4/30	INDIANAPOLIS  @ lowa								2:05 PM CT 6:38 PM CT									
20.	1/30	@ IOWu				APR	RIL Hitting Results: TBD // I	APRIL Pitching Resu	ı <b>lts:</b> TBD	0.50 T W C									
GM#	MAY	<b>O</b> PPONENT	Score	Dreepp	STANDINGS, DIV	Win	Loss	Save	Темр.	1 г Рітсн	TIME	Атт.	Hour Arr	STO	RM CHASER			OPPONENT H E	IT LO
29.	5/1	@ lowa	SCORE	KECORD	STANDINGS, DIV	VVIN	LOSS	SAVE	IEMP.	12:08 PM CT	TIME	ATT.	HOME ATT.	K	H E	נטן	K	н Е	LU
30.	5/2	@ lowa								12:08 PM CT									
31.	5/3	@ lowa								7:08 PM CT									
32. 33.	5/4 5/5	@ lowa @ lowa								3:08 PM CT 1:08 PM CT						-			
34.	5/7	JACKSONVILLE								6:35 PM CT									
35.	5/8	JACKSONVILLE								12:05 PM CT									
36. 37.	5/9 5/10	JACKSONVILLE JACKSONVILLE								6:35 PM CT 7:05 PM CT						$\dashv$			
38.	5/11	JACKSONVILLE								7:05 PM CT									
39.	5/12	JACKSONVILLE								2:05 PM CT									
40. 41.	5/14 5/15	@ St. Paul @ St. Paul								11:07 AM CT 6:37 PM CT									
42.	5/16	@ St. Paul								6:37 PM CT									
43.	5/17	@ St. Paul								6:37 PM CT									
44. 45.	5/18 5/19	@ St. Paul @ St. Paul								2:07 PM CT 2:07 PM CT									
45.	5/21	COLUMBUS								6:35 PM CT									
47.	5/22	COLUMBUS								6:35 PM CT									
48.	5/23	COLUMBUS								6:35 PM CT									
49. 50.	5/24 5/25	COLUMBUS COLUMBUS								6:35 PM CT 6:05 PM CT						$\dashv$			
51.	5/26	COLUMBUS								2:05 PM CT									
52.	5/27	@ Indianapolis								5:15 PM CT									
53. 54.	5/29 5/30	@ Indianapolis @ Indianapolis								5:35 PM CT 5:35 PM CT									
55.	5/31	@ Indianapolis								6:05 PM CT									
						M	AY Hitting Results: TBD // I	MAY Pitching Result	ts: TBD					CTO	OM CHACES	c I		OPPONEN	T
GM#	JUNE	<b>O</b> PPONENT	Score	RECORD	STANDINGS, DIV	Win	Loss	Save	TEMP.	1ѕт Рітсн	TIME	Атт.	Номе Атт.	S10    R	RM CHASER H E				II LO
56.	6/1	@ Indianapolis								5:35 PM CT									
57.	6/2	@ Indianapolis								12:35 PM CT									
58. 59.	6/4 6/5	MEMPHIS MEMPHIS								7:05 PM CT 7:05 PM CT						$\dashv$			
60.	6/6	MEMPHIS								7:05 PM CT									
61.	6/7	MEMPHIS								7:05 PM CT									
62. 63.	6/8 6/9	MEMPHIS MEMPHIS								6:05 PM CT 5:05 PM CT						$\dashv$			
64.	6/11	@ Toledo								6:05 PM CT									
65.	6/12	@ Toledo								6:05 PM CT									
66.	6/13	@ Toledo								6:05 PM CT									
67. 68.	6/14 6/15	@ Toledo @ Toledo								6:05 PM CT 6:05 PM CT									
69.	6/16	@ Toledo								1:05 PM CT									
70.	6/18	LOUISVILLE								12:05 PM CT									
71.	6/19	LOUISVILLE								7:05 PM CT						-			
72. 73.	6/20 6/21	LOUISVILLE LOUISVILLE								7:05 PM CT 7:05 PM CT						$\dashv$			
74.	6/22	LOUISVILLE								6:05 PM CT									
75.	6/23	LOUISVILLE					IF II'u' - D. I. TOO	A LIME BY		5:05 PM CT									
						1st HA	LF Hitting Results: TBD // '	ist HALF Pitching Re	esuits: IBD										





# GAME-BY-GAME RESULTS



GM#	JUNE	<b>O</b> PPONENT	Score Rec	ORD STAND	DINGS, DIV WIN	Loss	Save	Темр.	1 т Рітсн	TIME	Атт.	Номе Атт.	STORM CHASERS R H E LO		OPPONENT H E	LO
76.	6/25	@ Columbus							6:05 PM CT							
77.	6/26	@ Columbus							6:05 PM CT							
78.	6/27	@ Columbus							11:05 AM CT							
79.	6/28	@ Columbus							6:05 PM CT							
80. 81.	6/29 6/30	@ Columbus @ Columbus							6:05 PM CT 12:05 PM CT							
						JUNE Hitting Results: TBD // JUN	IE Pitching Re	sults: TBD					STORM CHASERS		OPPONENT	
<b>GM #</b> 82.	<b>JULY</b> 7/1	OPPONENT IOWA	Score Rec	ORD STANE	DINGS, DIV WIN	Loss	Save	TEMP.	<b>1sт Рітсн</b> 7:05 РМ СТ	Тіме	Атт.	Номе Атт.	R H E LO	R	H E	LO
83.	7/2	IOWA							7:05 PM CT							
84.	7/3	IOWA							7:05 PM CT							
85.	7/4	@ lowa							7:08 PM CT							
86.	7/5	@ lowa							7:08 PM CT							
87. 88.	7/6 7/9	@ lowa TOLEDO							6:08 PM CT 7:05 PM CT							
89.	7/10	TOLEDO							12:05 PM CT							
90.	7/11	TOLEDO							7:05 PM CT							
91.	7/12	TOLEDO							7:05 PM CT							
92.	7/13	TOLEDO							6:05 PM CT							
93.	7/14	TOLEDO				ALL-STAR BREAK (JULY	15-18)		5:05 PM CT							
94.	7/19	INDIANAPOLIS				,			7:05 PM CT							
95.	7/20	INDIANAPOLIS							6:05 PM CT							
96.	7/21	INDIANAPOLIS  @ St. Paul							5:05 PM CT 7:07 PM CT							
97. 98.	7/23 7/24	@ St. Paul							1:07 PM CT							
99.	7/25	@ St. Paul							7:07 PM CT							
100.	7/26	@ St. Paul							7:07 PM CT							
101.	7/27	@ St. Paul							6:37 PM CT							
102.	7/28	@ St. Paul							2:07 PM CT							
103. 104.	7/30 7/31	@ Rochester @ Rochester							5:45 PM CT 12:05 PM CT							
						JULY Hitting Results: TBD // JUL	Y Pitching Re	sults: TBD					STORM CHASERS		OPPONENT	
	AUGUST	<b>O</b> PPONENT	Score Rec	ORD STANE	DINGS, DIV WIN	Loss	Save	Темр.	1ѕт Рітсн	TIME	Атт.	Номе Атт.	R H E LO		H E	LO
105.	8/1	@ Rochester							5:45 PM CT							
106. 107.	8/2 8/3	@ Rochester @ Rochester							5:45 PM CT 5:45 PM CT							
107.	8/4	@ Rochester							12:05 PM CT							
109.	8/6	IOWA							7:05 PM CT							
110.	8/7	IOWA							7:05 PM CT							
111.	8/8	IOWA							7:05 PM CT							
112. 113.	8/9 8/10	IOWA							7:05 PM CT 6:05 PM CT							
114.	8/11	IOWA							5:05 PM CT							
115.	8/13	LOUISVILLE							6:35 PM CT							
116.	8/14	LOUISVILLE							6:35 PM CT							
117.	8/15	LOUISVILLE							6:35 PM CT							
118.	8/16	LOUISVILLE							6:35 PM CT							
119. 120.	8/17 8/18	LOUISVILLE LOUISVILLE							6:05 PM CT 5:05 PM CT							
121.	8/20	@ Buffalo							5:35 PM CT							
122.	8/21	@ Buffalo							12:05 PM CT							
123.	8/22	@ Buffalo							5:35 PM CT							
124.	8/23	@ Buffalo							6:05 PM CT							
125. 126.	8/24 8/25	@ Buffalo @ Buffalo							5:35 PM CT 12:05 PM CT							
127.	8/27	ST. PAUL							6:35 PM CT							
128.	8/28	ST. PAUL							6:35 PM CT							
129.	8/29	ST. PAUL							6:35 PM CT							
130. 131.	8/30 8/31	ST. PAUL ST. PAUL							6:35 PM CT 6:05 PM CT							
151.	0/51	JI. I NOL				AUGUST Hitting Results: TBD// AUG	GUST Pitching	Results: TBD	0.05 T W CT							
GM # SI	EPTEMBER	<b>O</b> PPONENT	Score Rec	ORD STANE	DINGS, DIV WIN	Loss	Save	Темр.	1ѕт Рітсн	Тіме	Атт.	Номе Атт.	STORM CHASERS R H E LO		OPPONENT H E	LO
132.	9/1	ST. PAUL							2:05 PM CT							
133.	9/3	@ Memphis							6:45 PM CT							
134.	9/4	@ Memphis							6:45 PM CT							
135. 136.	9/5 9/6	@ Memphis @ Memphis							6:45 PM CT 7:05 PM CT							
137.	9/0	@ Memphis							6:05 PM CT							
138.	9/8	@ Memphis							1:05 PM CT							
139.	9/10	TOLEDO							12:05 PM CT							
140.	9/11	TOLEDO							6:35 PM CT							
141.	9/12	TOLEDO TOLEDO							6:35 PM CT							
142. 143.	9/13 9/14	TOLEDO							6:35 PM CT 6:05 PM CT							
144.	9/14	TOLEDO							2:05 PM CT							
145.	9/17	@ Louisville							5:35 PM CT							
146.	9/18	@ Louisville							11:05 AM CT							
	0/10	@ Louisville							5:35 PM CT							
147.	9/19															
147. 148.	9/20	@ Louisville							6:15 PM CT							
147.		@ Louisville @ Louisville @ Louisville							6:15 PM CT 6:15 PM CT 12:05 PM CT							





## **STARTER SUMMARY**

LF

John Rave, 3 (2-1)

CF

Drew Waters, 2 (1-1) Nate Eaton, 1 (1-0) RF

Tyler Gentry, 3 (2-1)

SS

Cam Devanney, 3 (2-1)

**2B** 

Tyler Tolbert, 2 (1-1) Ryan Fitzgerald, 1 (1-0)

**3B** 

CJ Alexander, 2 (1-1) Mike Brosseau, 1 (1-0) SP

Daniel Lynch IV, 1 (1-0) Anthony Veneziano, 1 (1-0) Andrew Hoffmann, 1 (1-0) **1B** 

Nick Pratto, 2 (1-1) CJ Alexander, 1 (1-0)

DH

Devin Mann, 2 (1-1) Nick Pratto, 1 (1-0)

Logan Porter, 2 (1-1) Austin Nola, 1 (1-0)

1	2	3	4	5	6	7	8	9
Tyler Tolbert, 2 (1-1) Drew Waters, 1 (1-0)	Nate Eaton, 1 (1-0) Ryan Fitzgerald, 1 (1-0) Drew Waters, 1 (0-1)	Nick Pratto, 3 (2-1)	Tyler Gentry, 3 (2-1)	CJ Alexander, 3 (2-1)	Devin Mann, 2 (1-1) Mike Brosseau, 1 (1-0)	Cam Devanney, 3 (2-1)	Logan Porter, 2 (1-1) Austin Nola, 1 (1-0)	John Rave, 3 (2-1)





## **STARTER SUMMARY**

					P	DSI	TIC	N					E	BAT	TIN	IG (	OR	DE	R	
PLAYER	GS	С	1B	2B	3B	SS	LF	CF	RF	OF	DH	1st	<b>2</b> ND	3RD	<b>4</b> тн	<b>5</b> тн	<b>6</b> тн	<b>7</b> тн	<b>8</b> тн	<b>9</b> тн
Nick Pratto	3		2								1			3						
Tyler Gentry	3								3	3					3					
CJ Alexander	3		1		2											3				
Cam Devanney	3					3												3		
John Rave	3						3			3										3
Tyler Tolbert	2			2								2								
Devin Mann	2										2						2			
Drew Waters	2							2		2		1	1							
Logan Porter	2	2																	2	
Nate Eaton	1							1		1			1							
Austin Nola	1	1																	1	
Ryan Fitzgerald	1			1									1							
Mike Brosseau	1				1												1			

# # OF LINEUP COMBOS

**3** Games **3** Unique Lineup Combinations Used

			S	ΓΟΙ	RM	CH	IAS	ER:	s P	osi	TIC	n P	RO	DUC	CTIC	ON				Sī	OR	M	Сн	ASE	RS	B	<b>ATT</b>	ING	0	RDE	R F	RO	DU	CTI	ON	
	AV	G	AB	н	TB	2B	3B	HR	RBI	BB	S0	OBP	SLG	<b>OPS</b>	SAC	SF	HBP	GIDP		AVG	AB	Н	TB	2B	3B	HR	RBI	BB	S0	OBP	SLG	OPS	SAC	SF	HBP	GIDP
(	.27	'3	11	3	3	0	0	0	0	1	5	.333	.273	.606	1	0	0	0	1st	.154	13	2	2	0	0	0	0	0	4	.214	.154	.368	0	0	1	0
1B	.23	1	13	3	5	2	0	0	0	1	3	.286	.385	.671	0	0	0	0	2nd	.091	11	1	1	0	0	0	1	3	2	.286	.091	.377	0	0	0	0
2B	.00	0	12	0	0	0	0	0	1	1	6	.143	.000	.143	0	0	1	0	3rd	.417	12	5	7	2	0	0	1	2	2	.500	.583	1.083	0	0	0	0
3B	.38	35	13	5	9	1	0	1	5	0	2	.357	.692	1.049	0	1	0	1	4th	.182	11	2	2	0	0	0	1	3	2	.357	.182	.539	0	0	0	0
SS	.16	7	12	2	3	1	0	0	1	1	4	.231	.250	.481	0	0	0	0	5th	.286	14	4	8	1	0	1	4	0	3	.286	.571	.857	0	0	0	1
LF	.18	32	11	2	5	0	0	1	2	1	3	.250	.455	.705	0	0	0	0	6th	.167	12	2	2	0	0	0	1	1	5	.214	.167	.381	0	1	0	0
CF	.27	'3	11	3	3	0	0	0	0	1	0	.333	.273	.606	0	0	0	0	7th	.167	12	2	3	1	0	0	1	1	4	.231	.250	.481	0	0	0	0
RF	.18	32	11	2	2	0	0	0	1	3	2	.357	.182	.539	0	0	0	0	8th	.273	11	3	3	0	0	0	0	1	5	.333	.273	.606	1	0	0	0
DH	.25	0	12	3	3	0	0	0	1	2	5	.357	.250	.607	0	0	0	0	9th	.182	11	2	5	0	0	1	2	1	3	.250	.455	.705	0	0	0	0
										(	<b>DU</b>	TF	ΙEΙ	D.	AS	SI	ST	LO	G (	1)											E	3 <b>Y</b> I	PL	ΑY	ER	

				OU	I FIELD A.	99191 L	<b>.</b> 00(1)		DIFL	AIEN
# OUTFIELDER	Pos.	ARM (MPH)	) GAME	Inning	Base Pitcher	BATTER	RUNNER OUT	PLAY	JOHN RAVE	<i>LF</i> 1
1. John Rave	LF	0.0	3/29 vs. lowa	▲ 5	Home Daniel Lynch IV	Owen Caissie	Alexander Canario	Caissie double, Canario out at home (9-6-2)		
2.										
3.										
4.										
5.										





	• سال الساليات													F			- 4	Κ.			- 1		
3/29 3/30 3/31	OPPONENT IOWA IOWA	RESULT W, 5-4 (11) W, 7-6 (10) L, 2-0 PPD	11.0 10.0 9.0	<b>H</b> 11 10 7	R E 4 4 6 6 6 2 2	R BB	B SO 11 11 11	2B 2 2 1	3B 1 0 0	HR 1 2	18 18 18 11	(.275) (.270) (.226)	(1.27) (1.60) (1.11)	<b>WP</b> 0 2 0	0 0 0	<b>HB</b> 0 1 0	1 2 2	0 0 0	<b>TBF</b> 45 45 34	0 0 0	5 <b>VO</b> 0 1 0	6.00 3.50 3.33	
4/2 4/3 4/4 G1 4/4 G2	@ Columbus @ Columbus @ Columbus @ Columbus	PPD	7.0		-							(.220)	(1.11)				<u> </u>	v	JT	v		3.33	
4/6 4/7 4/9 4/10	IOWA IOWA IOWA IOWA OWA © Columbus GWINNETI @ Wastwille																						
4/11 4/12 4/13 4/14 4/16	GWINNETT GWINNETT GWINNETT @ Nashville																						
4/1/ 4/18 4/19 4/20 4/21	@ Nashville																						
4/23 4/24 4/25 4/26 4/27	@ Nashville @ Nashville @ Nashville INDIANAPOLIS INDIANAPOLIS INDIANAPOLIS INDIANAPOLIS INDIANAPOLIS INDIANAPOLIS INDIANAPOLIS INDIANAPOLIS																						
4/28 4/30 5/1 5/2 5/3	@ lowa @ lowa @ lowa																						
5/4 5/5 5/7 5/8 5/9	@ lowa @ lowa JACKSONVILLE JACKSONVILLE JACKSONVILLE																						
5/10 5/11 5/12 5/14 5/15	JACKSONVILLE JACKSONVILLE JACKSONVILLE @ St. Paul @ St. Paul																						
DATE 37,90 37,90 37,90 37,90 37,90 37,91 3	© lova JACKSONVILLE JACKSONVILL																						
5/22 5/23 5/24 5/25 5/26	COLUMBUS COLUMBUS COLUMBUS COLUMBUS COLUMBUS																						
5/27 5/29 5/30 5/31 6/1	@ Indianapolis @ Indianapolis @ Indianapolis @ Indianapolis @ Indianapolis @ Indianapolis																						
6/2 6/4 6/5 6/6 6/7	© Indianapolis MEMPHIS MEMPHIS MEMPHIS MEMPHIS																						
6/8 6/9 6/11 6/12 6/13	MEMPHIS MEMPHIS @ Toledo @ Toledo @ Toledo																						
6/14 6/15 6/16 6/18 6/19	@ Toledo @ Toledo @ Toledo LOUISVILLE LOUISVILLE																						
6/20 6/21 6/22 6/23 6/25	LOUISVILLE LOUISVILLE LOUISVILLE LOUISVILLE @ Columbus																						
6/26 6/27 6/28 6/29 6/30	@ Columbus @ Columbus @ Columbus @ Columbus @ Columbus																						
7/1 7/2 7/3 7/4 7/5	@ Columbus @ Columbus @ Columbus IOWA IOWA @ Iowa @ Iowa																						
7/6 7/9 7/10 7/11 7/12	TOLEDO																						
7/13 7/14 7/19 7/20 7/21	IOLEDO TOLEDO TOLEDO TOLEDO TOLEDO TOLEDO TOLEDO TOLEDO INDIANAPOLIS INDIANAPOLIS INDIANAPOLIS INDIANAPOLIS OST. Paul																						
7/23 7/24 7/25 7/26 7/27	@ St. Paul @ St. Paul @ St. Paul @ St. Paul @ St. Paul																						
7/28 7/30 7/31 8/1 8/2	© St. Paul  @ Rochester  @ Rochester  @ Rochester  @ Rochester  @ Rochester																						
8/3 8/4 8/6 8/7 8/8	© Rochester © Rochester IOWA IOWA IOWA																						
7/11 7/12 7/13 7/14 7/14 7/17 7/14 7/17 7/16 7/17 7/16 7/17 7/18 8/17 7/18 8/17 7/18 8/17 7/18 8/17 8/17	@ Rochester I/OWA																						
8/15 8/16 8/17 8/18 8/20	LOUISVILLE LOUISVILLE LOUISVILLE LOUISVILLE @ Buffalo																						
8/21 8/22 8/23 8/24 8/25	@ Buffalo @ Buffalo @ Buffalo @ Buffalo @ Buffalo																						
8/27 8/28 8/29 8/30 8/31	ST. PAUL ST. PAUL ST. PAUL ST. PAUL ST. PAUL																						
9/1 9/3 9/4 9/5 9/6	ST, PAUL ST, PAUL ST, PAUL ST, PAUL ST, PAUL Memphis Memphis Memphis Memphis Memphis TOLEDO T																						
9/7 9/8 9/10 9/11 9/12	@ Memphis @ Memphis TOLEDO TOLEDO TOLEDO																						
9/13 9/14 9/15 9/17 9/18	TOLEDO TOLEDO TOLEDO @ Louisville @ Louisville																						
9/19 9/20 9/21 9/22	@ Louisville @ Louisville @ Louisville @ Louisville @ Louisville @ Louisville																						

DATE	OPPONENT	RESULT W. 5-4 (17) W. 7-6 (10) L. 2-0 PPB	<b>AB</b> 39 36 32	<b>R</b> 5 7 0	<b>H</b> 8 9 6	<b>TB</b> 13 13 7	2B 2 1	3B 0 0	HR 1 1 0	<b>XBH</b> 3 2 1	<b>RBI</b> 4 7 0	<b>BB</b> 4 5 3	1BB 0 0 0	<b>SO</b> 11 10 9	<b>SB</b> 0 3 0	<b>CS</b> 0 0 0 0	HBP 1 0 0	<b>SAC</b> 1 0 0	<b>SF</b> 0 1 0	<b>GIDP</b> 0 0 1	<b>LOB</b> 10 8 8	AVG (SEASON) .300 .341 .331
3/31 4/2 4/3 4/4 G1 4/4 G2 4/5	IOWA IOWA IOWA IOWA IOWA We Columbus @ Mashwile @ Nashwile @ Nashwile @ Nashwile @ Nashwile @ Nashwile NDAMAPOLIS INDIAMAPOLIS INDIAMAPOL	1,2-0 PPD	32	Ó	6	7	1	Ŏ	Ó	î	Ó	3	Ŏ	9	Ő	Ŏ	Ŏ	Ŏ	Ó	Ĭ	8	.331
4/6 4/7 4/9 4/10 4/11 4/12 4/13	@ Columbus @ Columbus GWINNETT GWINNETT GWINNETT GWINNETT																					
4/14 4/16 4/17 4/18 4/19 4/20	GWINNETT  @ Nashville @ Nashville @ Nashville @ Nashville @ Nashville @ Nashville																					
4/21 4/23 4/24 4/25 4/26 4/27	@ Nashville INDIANAPOLIS INDIANAPOLIS INDIANAPOLIS INDIANAPOLIS INDIANAPOLIS																					
4/30 5/1 5/2 5/3 5/4 5/5	@ lowa @ lowa @ lowa @ lowa @ lowa @ lowa																					
5// 5/8 5/9 5/10 5/11 5/12 5/14	JACKSONVILLE JACKSONVILLE JACKSONVILLE JACKSONVILLE JACKSONVILLE JACKSONVILLE Ø St. Paul																					
5/15 5/16 5/17 5/18 5/19 5/21	@ St. Paul @ St. Paul @ St. Paul @ St. Paul @ St. Paul COLUMBUS																					
5/23 5/24 5/25 5/26 5/27 5/29	COLUMBUS COLUMBUS COLUMBUS COLUMBUS @ Indianapolis @ Indianapolis																					
5/30 5/31 6/1 6/2 6/4 6/5	@ Indianapolis @ Indianapolis @ Indianapolis @ Indianapolis MEMPHIS MEMPHIS MEMPHIS																					
6/7 6/8 6/9 6/11 6/12 6/13	MEMPHIS MEMPHIS MEMPHIS @ Toledo @ Toledo @ Toledo																					
6/14 6/15 6/16 6/18 6/19 6/20	@ Ioledo @ Toledo @ Toledo LOUISVILLE LOUISVILLE IOUISVILLE																					
6/22 6/23 6/25 6/26 6/27 6/28	LOUISVILLE LOUISVILLE @ Columbus @ Columbus @ Columbus @ Columbus																					
6/30 7/1 7/2 7/3 7/4 7/5	© Columbus IOWA IOWA IOWA @ lowa @ lowa																					
7/6 7/9 7/10 7/11 7/12 7/13 7/14	@ lowa TOLEDO TOLEDO TOLEDO TOLEDO TOLEDO TOLEDO TOLEDO																					
7/19 7/20 7/21 7/23 7/24 7/25	INDIANAPOLIS INDIANAPOLIS INDIANAPOLIS @ St. Paul @ St. Paul @ St. Paul																					
7/26 7/27 7/28 7/30 7/31 8/1 8/2	@ St. Paul @ St. Paul @ St. Paul @ Rochester @ Rochester @ Rochester																					
8/3 8/4 8/6 8/7 8/8 8/9	@ Rochester @ Rochester IOWA IOWA IOWA IOWA																					
8/11 8/13 8/14 8/15 8/16 8/17	IOWA LOUISVILLE LOUISVILLE LOUISVILLE LOUISVILLE LOUISVILLE																					
8/18 8/20 8/21 8/22 8/23 8/24 8/25	LOUISVILLE @ Buffalo @ Buffalo @ Buffalo @ Buffalo @ Buffalo @ Buffalo																					
3/29 3/31 3/31 3/31 3/31 3/31 3/31 3/31 3/3	© lowa   Ø l																					
9/3 9/4 9/5 9/6 9/7 9/8 9/10	@ Memphis @ Memphis @ Memphis @ Memphis @ Memphis @ Memphis TOLEDO																					
9/11 9/12 9/13 9/14 9/15 9/17	TOLEDO TOLEDO TOLEDO TOLEDO TOLEDO TOLEDO TOLEDO @ Louisville																					
9/18 9/19 9/20 9/21 9/22	@ Louisville @ Louisville @ Louisville @ Louisville @ Louisville																					





## **SERIES-BY-SERIES STATS**



## **HITTING**

SERIES	OPPONENT	DATES	AVG	G	AB	R	Н	TB	2B	3B	HR	RBI	BB	IBB	SO	SB	CS	OBP	SLG	OPS	PA	SAC	SF	HBP	GIDP
Series 1	IOWA	3/29 - 3/31	.215	3	107	12	23	33	4	0	2	11	12	0	30	3	0	.298	.308	.606	122	1	1	1	1
Series 2	@ Columbus	4/2 - 4/7																							
Series 3	GWINNETT	4/9 - 4/14																							
Series 4	@ Nashville	4/16 - 4/21																							
Series 5	INDIANAPOLIS	4/23 - 4/28																							
Series 6	@ lowa	4/30 - 5/5																							
Series 7	JACKSONVILLE	5/7 - 5/12																							
Series 8	@ St. Paul	5/14 - 5/19																							
Series 9	COLUMBUS	5/21 - 5/26																							
Series 10	@ Indianapolis	5/27 - 6/2																							
Series 11	MEMPHIS	6/4 - 6/9																							
Series 12	@ Toledo	6/11 - 6/16																							
Series 13	LOUISVILLE	6/18 - 6/23																							
Series 14	@ Columbus	6/25 - 6/30																							
Series 15	IOWA	7/1 - 7/3																							
Series 16	@ lowa	7/4 - 7/6																							
Series 17	TOLEDO	7/9 - 7/14																							
Series 18	INDIANAPOLIS	7/19 - 7/21																							
Series 19	@ St. Paul	7/23 - 7/28																							
Series 20	@ Rochester	7/30 - 8/4																							
Series 21	IOWA	8/6 - 8/11																							
Series 22	LOUISVILLE	8/13 - 8/18																							
Series 23	@ Buffalo	8/20 - 8/25																							
Series 24	ST. PAUL	8/27 - 9/1																							
Series 25	@ Memphis	9/3 - 9/8																							
Series 26	TOLEDO	9/10 - 9/15																							
Series 27	@ Louisville	9/17 - 9/22																							

## PITCHING

											ICH															
SERIES	OPPONENT	DATES	W	L	ERA	G	GS	CG	SHO	GF	HLD	SV	SVO	IP	Н	R	ER	HR	НВ	BB	IBB	SO	AVG	WP	BK	GIDP
Series 1	IOWA	3/29 - 3/31	2	1	3.60	3	3	0	0	3	1	0	1	30.0	28	12	12	4	1	12	0	33	.259	2	0	5
Series 2	@ Columbus	4/2 - 4/7																								
Series 3	GWINNETT	4/9 - 4/14																								
Series 4	@ Nashville	4/16 - 4/21																								
Series 5	INDIANAPOLIS	4/23 - 4/28																								
Series 6	@ lowa	4/30 - 5/5																								
Series 7	JACKSONVILLE	5/7 - 5/12																								
Series 8	@ St. Paul	5/14 - 5/19																								
Series 9	COLUMBUS	5/21 - 5/26																								
Series 10	@ Indianapolis	5/27 - 6/2																								
Series 11	MEMPHIS	6/4 - 6/9																								
Series 12	@ Toledo	6/11 - 6/16																								
Series 13	LOUISVILLE	6/18 - 6/23																								
Series 14	@ Columbus	6/25 - 6/30																								
Series 15	IOWA	7/1 - 7/3																								
Series 16	@ lowa	7/4 - 7/6																								
Series 17	TOLEDO	7/9 - 7/14																								
Series 18	INDIANAPOLIS	7/19 - 7/21																								
Series 19	@ St. Paul	7/23 - 7/28																								
Series 20	@ Rochester	7/30 - 8/4																								
Series 21	IOWA	8/6 - 8/11																								
Series 22	LOUISVILLE	8/13 - 8/18																								
Series 23	@ Buffalo	8/20 - 8/25																								
Series 24	ST. PAUL	8/27 - 9/1																								
Series 25	@ Memphis	9/3 - 9/8																								
Series 26	TOLEDO	9/10 - 9/15																								
Series 27	@ Louisville	9/17 - 9/22																								







## CTARTING DITCHERS

										51	IAI	KH	NG	ı۲I	TC	HE	KS														
SERIES	OPPONENT	DATES	W	L	<b>ERA</b>	G	CG	SH0	IF	P	Н	R	ER	<b>2B</b>	3B	HR	TB	BE	3 IB	BB S	0 V	/HIP	AVG	HBP	WP	BK	GD	P K/BB	NP	NS	TBF
Series 1	IOWA	3/29 - 3/31	0	1	4.85	3	0	0	13.	.0	17	7	7	2	1	2	27	4	(	) 1	1	1.62	.327	0	0	0	3	2.75	205	137	56
Series 2	@ Columbus	4/2 - 4/7																													
Series 3	GWINNETT	4/9 - 4/14																													
Series 4	@ Nashville	4/16 - 4/21																													
Series 5	INDIANAPOLIS	4/23 - 4/28																													
Series 6	@ lowa	4/30 - 5/5																													
Series 7	JACKSONVILLE	5/7 - 5/12																													
Series 8	@ St. Paul	5/14 - 5/19																													
Series 9	COLUMBUS	5/21 - 5/26																													
Series 10	@ Indianapolis	5/27 - 6/2																													
Series 11	MEMPHIS	6/4 - 6/9																													
Series 12	@ Toledo	6/11 - 6/16																													
Series 13	LOUISVILLE	6/18 - 6/23																													
Series 14	@ Columbus	6/25 - 6/30																													
Series 15	IOWA	7/1 - 7/3																													
Series 16	@ lowa	7/4 - 7/6																													
Series 17	TOLEDO	7/9 - 7/14																													
Series 18	INDIANAPOLIS	7/19 - 7/21																													
Series 19	@ St. Paul	7/23 - 7/28																													
Series 20	@ Rochester	7/30 - 8/4																													
Series 21	IOWA	8/6 - 8/11																													
Series 22	LOUISVILLE	8/13 - 8/18																													
Series 23	@ Buffalo	8/20 - 8/25																													
Series 24	ST. PAUL	8/27 - 9/1																													
Series 25	@ Memphis	9/3 - 9/8																													
Series 26	TOLEDO	9/10 - 9/15																													
Series 27	@ Louisville	9/17 - 9/22																													
												RI	ELII	EVI	RS																
SERIES	OPPONENT	DATES	W	L	ERA	G I	łLD	SV S	<b>VO</b>	IP	Н	R					TB	BB	IBB	SO	WH	IP AV	G HE	BP WI	P BK	GDP	K/BB	NP	NS T	BF II	R IRS
Series 1	IOWA	3/29 - 3/31	2	0	2.65	3	1	0	1 1	17.0	11	5	5	3	0	2	20	8	0	22	1.1	2 .19	96 1	2	0	2	2.75	289	172	68 5	2

SERIES	OPPONENT	DATES	W	L	ERA	G	HLD	SV	SV0	IP	Н	R	ER	2B	3B	HR	TB	BB	IBB	S0	WHIP	AVG	HBP	WP	BK	GDP	K/BB	NP	NS	TBF	IR	IRS
Series 1	IOWA	3/29 - 3/31	2	0	2.65	3	1	0	1	17.0	11	5	5	3	0	2	20	8	0	22	1.12	.196	1	2	0	2	2.75	289	172	68	5	2
Series 2	@ Columbus	4/2 - 4/7																														
Series 3	GWINNETT	4/9 - 4/14																														
Series 4	@ Nashville	4/16 - 4/21																														
Series 5	INDIANAPOLIS	4/23 - 4/28																														
Series 6	@ lowa	4/30 - 5/5																														
Series 7	JACKSONVILLE	5/7 - 5/12																														
Series 8	@ St. Paul	5/14 - 5/19																														
Series 9	COLUMBUS	5/21 - 5/26																														
Series 10	@ Indianapolis	5/27 - 6/2																														
Series 11	MEMPHIS	6/4 - 6/9																														
Series 12	@ Toledo	6/11 - 6/16																														
Series 13	LOUISVILLE	6/18 - 6/23																														
Series 14	@ Columbus	6/25 - 6/30																														
Series 15	IOWA	7/1 - 7/3																														
Series 16	@ lowa	7/4 - 7/6																														
Series 17	TOLEDO	7/9 - 7/14																														
Series 18	INDIANAPOLIS	7/19 - 7/21																														
Series 19	@ St. Paul	7/23 - 7/28																														
Series 20	@ Rochester	7/30 - 8/4																														
Series 21	IOWA	8/6 - 8/11																														
Series 22	LOUISVILLE	8/13 - 8/18																														
Series 23	@ Buffalo	8/20 - 8/25																														
Series 24	ST. PAUL	8/27 - 9/1																														
Series 25	@ Memphis	9/3 - 9/8																														
Series 26	TOLEDO	9/10 - 9/15																														
Series 27	@ Louisville	9/17 - 9/22																														





# MISCELLANEOUS STATS



			20	)24	Sī	ORN	<b>CH</b>	IAS	ER (	QUA	LIT	Y ST	ΓAR	TS (0)						
STARTER (# IN 2	024) GAME	DEC	IP	Н	R	ER H	R HB	BB	BB S	O WF	BK	GIDP	TBF	% K/BF	NP-S	<b>S</b> %	FPS	FPS%	P/IP	CATCHER
1.	'																			
2.																				
3.																				
4.																				
5.																				

2024 REHAB ASSIGNMENTS WITH OMAHA (0) HITTING																									
									PLAYER	INJURY	DATES	AVG	G	AB	R	Н	TB	2B	3B	HR	RBI	BB	IBB	<b>SO</b>	SB
								PIT	СНІ	NG															
PLAYER	INJURY	DATES		W L	. ERA	G					.D SV	SVO	) IF	Н	R	ER	HR	нв в	B IE	B SC	AVO	i WP	BK	GIDP TI	3F



# **2024 SEASON ROSTER**



#	PITCHERS	ACTIVE DATES	CURRENT TEAM (IF NOT OMAHA)
54	Dan Altavilla	3/29-	
62	Jonathan Bowlan	3/29-	
52	Luis Cessa	3/29-	
46	Steven Cruz	3/29-	
55	Jonah Dipoto	3/29-	
19	Tyler Duffey	3/29-	
57	Andrew Hoffmann	3/29-	
63	Will Klein	3/29-	
36	Sam Long	3/29-	
41	Daniel Lynch IV	3/29-	
59	John McMillon	3/29-	
40	<b>Walter Pennington</b>	3/29-	
45	Evan Sisk	3/29-	
56	Anthony Veneziano	3/29-	
43	Jacob Wallace	3/29-	
#	CATCHERS	ACTIVE DATES	CURRENT TEAM (IF NOT OMAHA)
26	Kyle Hayes	3/30-4/1	Omaha Development List
33	Brian O'Keefe	4/3-	
14	Austin Nola	3/29-3/29	Omaha Injured List
16	Logan Porter	3/29-	
#	INFIELDERS	ACTIVE DATES	CURRENT TEAM (IF NOT OMAHA)
31	CJ Alexander	3/29-	
25	Mike Brosseau	3/29-	
24	Cam Devanney	3/29-	
22	Ryan Fitzgerald	3/29-	
34	Devin Mann	3/29-	
32	Nick Pratto	3/29-	
3	Tyler Tolbert	3/29-	
#	OUTFIELDERS	ACTIVE DATES	CURRENT TEAM (IF NOT OMAHA)
18	Nate Eaton	3/29-	
28	Tyler Gentry	3/29-	
2	John Rave	3/29-	
	Drew Waters	3/29-	

**Active Players in Bold** 

Rehab Assignments in Red







#### **OUICK FACTS** Location . Papillion, Nebraska Founded Colors.... **Ownership** President **TEAM INFORMATION** 68-77 (.469 / 16th in IL)) ....38-34 (.528 / 7th in IL) ..30-43 (.411 / 18th in IL) 2023 Overall Record . 2023 1st Half Record 2023 2nd Half Reco Overall Franchise Record.....Triple-A East/International League Record ('21-Pres.) ..3,829-3,829 (.500) ...... 214-212 (.502) Home Record (Werner Park) 449-406 (.525) STADIUM INFORMATION ... Werner Park (Since November 11, 2010 Year Opened ...... First Storm Chasers Game . April 16, 2011 vs. Nashville Sounds . 9,023 (6,254 Fixed Seat Capacity. Dimensions ..LF 310, CF 402, RF 315 FIELD AND SUPPORT STAFF IELD AND SUPPORI STAFF #23 Mike Jirschele (16th Year in Omaha, 33rd with KC) #94 Dave Lundquist (1st Year in Omaha, 5th with KC) #94 Dave Lundquist (1st Year in Omaha, 1st with KC) 99 Bijan Rademacher (2nd Year in Omaha, 2nd with KC) #4 David Noworyta (2nd Year in Omaha, 3rd with KC) #17 Tripp Keister (1st Year in Omaha, 1st with KC) James Stone (6th Year in Omaha, 1st with KC) Danny Accola (1st Year in Omaha, 9th with KC) Mike Brown (16th Year in Omaha, 5th with KC) Mike Brown (16th Year in Omaha, 1sth with KC) ..#99 Bijan Rad Athletic Trainer....... Asst. Athletic Trainer Strength & Conditioning. Clubhouse Operations. . Mike Brown (16th Year in Omaha, 16th with KC)

ROSTER	RBREAK	DOWN							
Age 24		3							
Age 25		5							
Age 26		6							
Age 27									
T	Age 282								
Age 291									
Age 302									
Age 31									
Age 33									
Average Age27 Years 351 Days Median Age27									
Native of Dominican Republic									
Native of Mexico1									
Native of United States26									
Acquired by Royals via Free Agency9									
(Major League)0	(Minor League)6	(Undrafted)3							
Acquired by Royals via	Acquired by Royals via Trade8								
Acquired by Royals via Rule 5 Draft1									
Acquired by Royals via First Year Player Draft10									
(High School)1	(Rounds 1-5)6	(2017 Draft)1							
(2nd Year/College)0	(Rounds 6-10)1	(2018 Draft)3							
(3rd Year/College)8	(Rounds 11-20)1	(2019 Draft)4							
(4th+ Year/College) 1	(Rounds 21-40)2	(2020 Draft)2							

	PRO-NUN-SI	EE-AY-SHUNS
.3 .5	PLA	YERS
.6	24 CAM DEVANNEY	(duh-VAY-nee)
.6 .2	25 MIKE BROSSEAU	(BRAH-soh)
.1	32 NICK PRATTO	(praw-toh)
.2 .2	<b>35</b> LUIS CESSA	(SESS-uh)
. 1 vs	54 DAN ALTAVILLA	(ahl-tuh-VILL-uh)
,3 !7	55 JONAH DIPOTO	(dih-POH-to)
1	56 ANTHONY VENEZIANO	(vuh-NEE-zee-ah-no)
1	62 JONATHAN BOWLAN	(boh-lin)
9		
3	COA	CHES
8	4 DAVID NOWORYTA	(Nova-REE-tah)
1 0	17 TRIPP KEISTER	(KEY-sterr)
1	23 MIKE JIRSCHELE	(jursh-LEE)
3	94 DAVID LUNDQUIST	(LUND-kwist)
4	99 BIJAN RADEMACHER	(bee-ZHON RAH-de-moch-err)

DDO NUM CEE AV CHUNC

## **STANDARD UNIFORMS F** Blue Vortex Blue O-Bolt (**1-0**) Home: 1-0 (**1-0**) Home: 1-0 Road: 0-0 Road: 0-0

**Road Grey** 

Home: 0-0


Road: 0-0



Road: 0-0



Road: 0-0









Ø

**Patriotic** 





Road: 0-0

**SPECIALTY/THEME NIGHT UNIFORMS (0-0)** 

Throwback

0



Home: 0-0

Road: 0-0





Home: 0-0

Road: 0-0

Golden Spikes



Home: 0-0

Road: 0-0

0

Rockets

Home: 0-0



Home: 0-0

Road: 0-

9

Marvel

#### RECENT **TRANSACTIONS**

2024 UNIFORM RECORDS

Black O-Bolt

Home: 0-0

3/30

Home White

Home: 1-0

Road: 0-0

C Austin Nola placed on the 10-Day Injured List C Kyle Hayes activated from the Development List C Brian O'Keefe assigned to Omaha

Road: 0-0

4/1 4/2

C Kyle Hayes transferred to the Development List

## 26 DIFFERENT PLAYERS HAVE APPEARED IN A GAME FOR OMAHA IN 2024: 13 HITTERS, 13 PITCHERS

## 2024 BREAKING ROSTER

Pitchers (15): RHP Dan Altavilla, RHP Jonathan Bowlan, RHP Luis Cessa, RHP Steven Cruz, RHP Jonah Dipoto, RHP Tyler Duffey, RHP Andrew Hoffmann, RHP Will Klein, LHP Sam Long, LHP Daniel Lynch IV, RHP John McMillon, LHP Walter Pennington, LHP Evan Sisk, LHP Anthony Veneziano, RHP Jacob Wallace

Catchers (2): Austin Nola, Logan Porter

Infielders (4): CJ Alexander, Mike Brosseau, Cam Devanney, Ryan Fitzgerald, Devin Mann, Nick Pratto, Tyler Tolbert

Outfielders (4): Nate Eaton, Tyler Gentry, John Rave, Drew Waters