

FOR OVER 35 YEARS, BASEBALL AMERICA HAS PROVIDED UNPARALLELED COVERAGE & AUTHORITY.

Baseball America identifies future stars of the game ... today.

With an editorial staff of experts at every level of the game (from high school to college to international to minor league), we deliver a scoutslevel of expertise and insight to our readers.

For \$7.50 a month (\$89.97 a year), you'll receive the print edition (every two weeks).



TO SUBSCRIBE:

VISIT WWW.BASEBALLAMERICA.COM CALL (800) 845-2726

TABLE OF CONTENTS

CLUB INFORMATION

Media and Ballpark Info	6-7
Front Office Staff Directory	8
Chuck Greenberg	.9-10
Ryan Moore/Kristin Call	11
Sam Weiderhaft	12

COACHING STAFF

Buddy Bailey - Manager14-2	15
D'Angelo Jimenez - Bench Coach?	16
Roberto Vaz - Hitting Coach	17
George Thanopoulos - Pitching Coach?	18
Armando Gabino - Asst. Pitching Coach	19
Maggie Lowenhar - Athletic Trainer	20
Allen Cooper - Strength Coach	21

2023 IN REVIEW

Day-by-Day Results	22-24
2023 Standings	25
2023 Season Individual Statistics	26-27
2023 Split Statistics	28-34
2023 Full Roster	35-36
2023 Highs and Lows	37-38
2023 Transactions	39

HISTORY

Franchise History41-70)
Postseason History71-73	,
Pelicans in the All-Star Game 74-75	,
From the Beach to the Bigs76-77	'
All-Time Roster78-86	5
Before the Pelicans87	'

RECORD BOOKS

All-Time Team Records	89
Single Season Records	90-95
Career Records	96-102
Single Game Records	103-104
Streaks and Feats	105-108

CAROLINA LEAGUE

Carolina League Information ...110-111 All-Time League Club Nicknames ...112

Opponents

Quick Reference Guide	113
Augusta GreenJackets	
Carolina Mudcats	115
Columbia Fireflies	116
Charleston RiverDogs	
Delmarva Shorebirds	118
Down East Wood Ducks	119
Fayetteville Woodpeckers	s120
Fredericksburg Nationals	121
Kannapolis Cannon Balle	rs122
Lynchburg Hillcats	
Salem Red Sox	

CHICAGO CUBS

Chicago Cubs Directory	.126
Affiliates	.127
Iowa Cubs	.128
Tennessee Smokies	.129
South Bend Cubs	130

NOTES

Notes13	1
---------	---



BALLPARK GUIDE



PELICANS BALLPARK FACTS

- **Original name of the ballpark**: Coastal Federal Field (changed to BB&T Coastal Field on August 18, 2007; changed to TicketReturn.Com Field at Pelicans Ballpark on March 20, 2012)

- Groundbreaking for stadium: March 11, 1998

- Cost of construction: Approximately \$13 million

- **Seating bowl**: Seats are from Fulton County Stadium, former home of the Atlanta Braves

- **How Pelicans Ballpark stacks up**: In 2009, Baseball America ranked Pelicans Ballpark as the top ballpark in the Carolina League. Stadium Journey ranked the Pelicans tops in the league from 2011-2015 and third in the minors in 2011-2013. Stadium Journey also ranked the stadium experience in the top 25 in all of sports in 2012 and 2013.

2024 will mark the 25th season of Myrtle Beach Pelicans baseball and the club's 10th as an affiliate of the Chicago Cubs. Entering 2024, the Pelicans have seen 214 players make their MLB debuts. Myrtle Beach has previously been an affiliate of the Atlanta Braves (1999-2010) and the Texas Rangers (2011-2014).

2024 CLUB INFORMATION

MyrtleBeachPelicans.com

CONTACT INFORMATION Press Box

Media Relations: (843) 918-6080 Home Radio: (843) 918-6064 Press Area: (843) 918-6052 Production: (843) 918-6010

Media Contacts

Sam Weiderhaft Media Relations Manager and Broadcaster Office: (843) 918-6080 E-mail: Media@MyrtleBeachPelicans.com

PREGAME SCHEDULE

6:05 PM

7:05 PM

4:00-4:15 Pelicans Infield 4:15-5:00 Pelicans BP 5:00-5:15 Visitors Infield 5:15-6:10 Visitors BP 6:15-7:00 Field Prep 7:05 First pitch 3:00-3:15 Pelicans Infield 3:15-4:00 Pelicans BP 4:00-4:15 Visitors Infield 4:15-5:10 Visitors BP 5:15-6:00 Field Prep 6:05 First pitch

Official Scorer Rick Bayless
PA AnnouncerMatt Parris
Scoreboard OperatorMatt
Bernacchi

Pelicans Front Office

Main Phone: (843) 918-6000 Ticket Line: (843) 918-6000 Toll Free: (877) 918-TIXX (8500) Main Fax: (843) 918-6001

CREDENTIALS: All working members of the media are required to have a press pass. Requests for credentials must be made at least 24 hours prior to game time. Credentials will only be issued to legitimate working media and will be made available at the Pelicans Will Call window at the box office. Season credentials are issued to news agencies that cover the Pelicans on a daily basis.

Media credentials issued by the Myrtle Beach Pelicans are deemed as nontransferable personal licenses and must be clearly displayed at all times. The credential provides evidence that the bearer has been authorized to enter as a working member of the media. The credential is the property of the Myrtle Beach Pelicans and is revocable by the Pelicans staff at any time. The bearer of Pelicans media credentials: 1) agrees to careful search and inspection of prohibited items and/or confiscation of prohibited items; 2) agrees to comply with all ballpark and Myrtle Beach Pelicans rules and regulations; 3) assumes all risks and dangers incidental to attendance at the events, whether occurring prior to, during, or after the events; 4) understands that the requesting of autographs or equipment from players and coaches is strictly prohibited and that such requests will result in ejection and confiscation of credential.

PHOTOGRAPHERS: Photographers will receive a pass that will allow for photography throughout the stadium, provided it does not interfere with the action on the field or with a fan's view of the game. A photography pit is located in each of the home and away dugouts on the far ends closest to the outfield. Photographers are required to stay within the specified areas of the ballpark. There is no photography of any kind allowed in the clubhouse.

PRESS BOX: Members of the media may access the Pelicans press box by taking the elevator located just inside Gate 2. The press box is viewable immediately after exiting the elevator to the right. Game notes, team stats, starting lineups, starting pitcher day-to-day stats, rosters, transactions and other pertinent information will be made available to the media prior to and during each game in the press box. Wireless internet access is available; contact the Pelicans media relations staff for information.

2024 Myrtle Beach Pelicans Media & Information Guide

The 2024 Myrtle Beach Pelicans Media Guide was produced by the Pelicans Media Relations Department, under the direction of Sam Weiderhaft. All information is current as of March 21, 2024 unless otherwise indicated.

Statistical information provided in part by Major League Baseball Advanced Media (MLBAM), 75 Ninth Avenue, Fifth Floor, New York, NY 10011.

Layout, design, and editing by Sam Weiderhaft. Photography included in the 2024 Myrtle Beach Pelicans Information Guide is by Robbie Gurganus, Larry Kave, Brian Principe (Charleston RiverDogs). Alex Symcak, Steve Green/Chicago Cubs, Roger C. Hoover/Tennessee Smokies, Atlanta Braves, Kelly Gavin and Alex Yocum-Beeman/Texas Rangers, Hickory Crawdads, Spokane Indians, Round Rock Express, Potomac Nationals, Nikolaus (Carolina Mudcats) and Kane County Cougars as well as the following photographers from MilB.com: Carl Kline and Ken Inness.

Special thanks to former Broadcasters/Media Relations personnel Noah Cloonan, Zach Bigley, Scott Kornberg, Nathan Barnett, Tyler Maun, Joel Godett and Travis Lucian, current Pelicans General Manager Kristin Call, President Ryan Moore, the Chicago Cubs Media Relations department, Brett Taylor of Bleacher Nation and Josh Timmers of Bleed Cubbie Blue.

Additional information on the 2024 Myrtle Beach Pelicans is available through the Pelicans Media Relations Department by calling Sam Weiderhaft at (843) 918-6080 or via e-mail at Media@MyrtleBeachPelicans.com.

TEAM INFORMATION

Year Established Major League Affiliation League/Division Years in the League Team Colors 1999 Chicago Cubs (since 2015) Carolina League (South) 25th season (24th in Carolina League) Sun Gold, Midnight Blue, and Pelicans Blue

PELICANS BALLPARK

Name Opened Original Cost Ballpark (Seating Capacity) Luxury Suites Pelicans Ballpark 1999 \$12.8 million 4,800 fixed seats, 6,599 capacity with standing room 9

OUTFIELD DIMENSIONS

Left Field Center Field Right Field Wall Height 308 ft. 400 ft. 328 ft. RF-LC: 8 ft., LC-LF: 6 ft.

PELICANS BALLPARK FIRSTS:

First	Details
First game	April 12, 1999
First crowd	5,521
First pitch	April 12, 1999 — 7:14 p.m.
First temperature	74 degrees
First MB pitcher	Luis Rivera
First opponent	Potomac
First batter	Esix Snead (POT)
First hit	Andy Bevins (POT) — HR
First MB hit	Ryan Lehr — HR
First MB error	Marcus Giles
First walk received	Marcus Giles
First stolen base	Jeff Spencer
First cycle	Dee Brown (WIL)
First grand slam	Ryan Lehr (8/28/99)
First streaker	Unknown nude fan (9/1/99)
First car through OF wall	August 29, 2000

DIRECTIONS

From Georgetown, Pawleys Island, Murrells Inlet, Surfside, and points south

Take Highway 17 Bypass North past Coastal Grand Mall and over Highway 501. Take a right onto 10th Ave. N (Bojangles will be on your right). After about a mile you'll come to a four-way intersection where you'll take a left onto Grissom Parkway. After half a mile you'll see the TicketReturn.Com Field at Pelicans Ballpark sign, and you'll take a left into the Pelicans main parking lot.

From North Myrtle Beach, Little River, North Carolina, and points north

Take Highway 17 Bypass South to Grissom Parkway. Follow the signs to Grissom Parkway and veer right onto Grissom heading south towards downtown Myrtle Beach. On Grissom Parkway you'll pass Broadway At The Beach, which is located on the right. Go through the next intersection, which is 21st Ave. N. and take a right into the Pelicans main parking lot (marked by the TicketReturn.Com Field at Pelicans Ballpark sign on the right), which is the first right after crossing 21st Ave. N.

From Conway, Galivants Ferry, and points west

Take Highway 501 East heading toward Myrtle Beach. After going underneath the overpass (17 bypass), go approximately one mile while staying in the left lane. Take a left onto Grissom Parkway, on Grissom Parkway go through the 10th Ave. N. intersection and take a left into Pelicans main parking lot.

FRONT OFFICE STAFF

CONTACT INFO Office: 843-918-6002 Tickets: 843-918-6000 Fax: 843-918-6001 info@MyrtleBeachPelicans.com



ADDRESS

Pelicans Ballpark 1251 21st Avenue North Myrtle Beach, SC 29577

EXECUTIVE TEAM

Chairman & Managing Partner	Chuck Greenberg
President	-
General Manager	Kristin Call

TICKETING & SPONSORSHIP SALES

Assistant General Manager	Ryan Cannella
Director of Ticket Sales	Todd Chapman
Corporate Sales Manager	Eric Theiss
Ticket Sales Associate	Jeremy Simon
Ticket Sales Associate	Kayli Kunzler
Ticket Sales Associate	Kevin Beard
Partnership Services Coordinator	Cassie Wishner
Box Office Manager	Shannon Barbee
FAN ENGAGEMENT	

Assistant General Manager	Hunter Horenstein
Social Media Assistant	Jalen Banks
Promotions & Fan Engagement Assistant	Peter Brandy
Marketing & Sponsorship Activation Assistant	
BROADCASTING & MEDIA R	ELATIONS

BROADCASTING & MEDIA RELATIONS

Media Relations Manager & Broadcaster	Sam Weiderhaft
Video Production Assistant	Adam Cook
Video Production Assistant	Rolph Mejia
Video Production Assistant	Kayleigh Aitchison
Team Photographer	Larry Kave

BALLPARK OPERATIONS

Director of Retail & Ballpark Operations	Dan Bailey
Sports Turf Manager	Jordan Barr
Ballpark Operations Assistant, Visiting Clubhouse Manager	
Sports Turf Assistant	
Home Clubhouse Manager	

FOOD & BEVERAGE

Director of Food & Beverage	Brad Leininger
Chef	Tiffany Sharp

ADMINISTRATION & FINANCE

COACHING STAFF

Manager	Buddy Bailey
Bench Coach	D'Angelo Jimenez
Hitting Coach	Roberto Vaz
Pitching Coach	George Thanopoulos
Assistant Pitching Coach	Armando Gabino
Development Coach	Daniel Wasinger
Athletic Trainer	Maggie Lowenhar
Strength & Conditioning Coach	Allen Cooper



CHUCK GREENBERG

CHAIRMAN & MANAGING PARTNER



For more than two decades, Myrtle Beach Pelicans Chairman and Managing Partner, Chuck Greenberg, has built his reputation as an innovative franchise owner and operator, corporate and sports attorney, dealmaker, advisor, and expert on the business and economics of major professional sports.

Chuck's involvement with the Pelicans began on May 31, 2006, when his ownership group finalized the purchase of the franchise from Capitol Broadcasting Company. He subsequently spearheaded an effort to enhance TicketReturn.Com Field at Pelicans Ballpark in Myrtle Beach and make it among the most fan-friendly venues in Minor League Baseball. Within his first two years as Team President and Managing Partner, Chuck's group invested nearly \$2.5 million to enhance the Pelicans' home ballpark, including the installation

of a state-of-the-art, 550-sq. ft. video board, a new Outfield Reserved Bleacher Seating section, and the opening of Pelicans Beach, which was subsequently dubbed "the only baseball-front beach in America." The Major League-quality video board was the largest in the Carolina League at the time of installation and ranks among the largest in all of Minor League Baseball.

In addition to his role as Pelicans' Chairman & Managing Partner, he currently holds the same title with the State College (Pa.) Spikes, the Class-A Short Season affiliate of the St. Louis Cardinals. He is also the General Partner and CEO of the Frisco RoughRiders, the Double-A affiliate of the Texas Rangers, a team that he purchased along with RoughRiders President and co-General Partner Scott Sonju in 2014.

In November 2009, Chuck announced the formation of Greenberg Sports Group (GSG), which provides management, consulting and marketing services to the sports industry across the country. GSG also manages the overall operations of Pelicans, RoughRiders, and Spikes.

Well respected across baseball, Chuck has the distinguished honor of serving on the Minor League Baseball Board of Trustees, a position to which he was elected to in December 2007. The 12-person Board has exclusive power to determine policies and to enact rules and regulations for Minor League Baseball and its member clubs.

Among Chuck's leadership roles in the industry, he has helped to launch Minor League Baseball's "Project Brand" initiative, which was announced at the 2012 Baseball Winter Meetings. "Project Brand" is a transformational new national marketing program designed to attract major national sponsors by creating one cohesive brand encompassing all 160 member clubs. Previously, he served on the inaugural Board of Directors of the Baseball Internet Rights Company (BIRCO), which holds the digital media rights of its member Minor League Baseball clubs and leagues and partners in a strategic venture with Major League Baseball Advanced Media (MLBAM). Chuck is also a co-Chair of Minor League Baseball's Diversity Committee, where he was tapped for a leadership position by Minor League Baseball President Pat O'Conner, in part for his success in attracting substantial minority investment to his ownership groups.

Chuck is the former Managing Partner & CEO of the Texas Rangers, a role he assumed in 2010 after his group of investors (Rangers Baseball Express, LLC), which included Baseball Hall of Famer Nolan Ryan, acquired the Major League Baseball franchise from Tom Hicks and Hicks Sports Group.

His tenure as Rangers' Managing Partner & CEO was highlighted by the club winning the American League Pennant and reaching first World Series in the history of the franchise. Off the field, Chuck spearheaded the development of an enhanced senior management staff, overhauled the fan experience at Globe Life Park in Arlington, constructed and installed a new state-of-the-art video board, game entertainment control room, and technological overhaul of Globe Life Park, and helped re-establish a sense of trust and excitement between the franchise and community. He was also the architect of a lucrative and landmark deal with Fox Sports Southwest that has since changed the landscape of regional television rights deals throughout the sports industry.

Chuck's professional baseball career began in October 2001, when he led an ownership group that

CLUB INFORMATION | FRONT OFFICE STAFF

purchased the Double-A Eastern League's Altoona Curve. During his time as the Curve's President & Managing Partner (2002-08), the club set numerous single-game and season attendance records, continually reinvested private money into capital improvement projects at Blair County Ballpark, and helped the franchise gain national stature as one of the most creative and innovative teams in professional sports.

The Curve won the prestigious Larry MacPhail Promotional Award in 2004, the 2006 Baseball America Freitas Award as the top Double-A franchise, and added the highest honor bestowed annually upon a Minor League Baseball club, the John H. Johnson President's Trophy, in 2006. Altoona became only the 11th franchise to receive all three major awards, and was the first team to accomplish the feat in less than three years.

The Pittsburgh native had a long and successful career as a corporate and sports attorney, and currently serves as counsel with the globally-based law firm Reed Smith LLP. Prior to joining Reed Smith in 2010, Chuck was a Partner in the Pennsylvania-based law firm Pepper Hamilton, LLP, which he joined in 1998. He headed the firm's sports practice and was a member of its Executive Committee. Throughout his career, he has lent his expertise to the acquisition and sale of more than two dozen franchises in baseball, football, basketball, hockey, soccer and lacrosse.

Among his work in the sports industry, Chuck was instrumental in helping put together the deal that landed a group led by National Hockey League Hall of Famer Mario Lemieux and renowned businessman Ron Burkle ownership of the bankrupt Pittsburgh Penguins in 1999 and saved the franchise for Pittsburgh and Western Pennsylvania. In 2007, he represented Lemieux, Burkle and the Penguins in successful negotiations with the Commonwealth of Pennsylvania, the City of Pittsburgh and Allegheny County which resulted in a deal to build a brand-new, state-of-the-art arena in downtown Pittsburgh and secure the future of the Penguins in Pittsburgh for at least another 30 years.

Chuck has been featured in numerous articles and has made frequent television and radio appearances concerning the business and economics of sports, particularly regarding sports franchises and facilities. He has also been a frequent speaker and panelist at the annual National Sports Forum and Baseball Winter Meetings. In 2008, he was named to the Sports Business Research Advisory Board at Penn State University, representing team owners in the work of the Center for Sports Business Research, which focuses on the development of first-rate academic and applied empirical research in the sports industry while helping to define educational opportunities for students looking to start careers in sports business.

He also serves on the board of directors of the Mario Lemieux Foundation and also served on the executive committee of the Mario Lemieux Celebrity Golf Invitational, which was held for nearly 20 years.

Chuck graduated from Upper St. Clair High School in Pittsburgh in 1978 and four years later received his B.A. from Tufts University in Massachusetts. In 1985, he graduated from the University of Michigan Law School. Chuck makes his home in Westlake, Texas. He has adult sons (Jeff, Jack and Ben).

Ownership / Myrtle Beach Pelicans LP

Chuck Greenberg - Chairman & Managing Partner Fernando Aguirre - Vice Chairman Brad and Niti Ross The Robert Brooks Family C.D.S. Sports, LLC Abbot Friedland Bob & Marybeth Miller Jim & Margot Murray The Rogal Family John D. Whalen





RYAN MOORE

PRESIDENT



Ryan Moore first joined the Pelicans organization in 2008 as a Ticket Sales Representative. In 2015 Ryan rejoined the Myrtle Beach Pelicans as the Vice President of Business Operations before being promoted to General Manager in 2018. He was elevated to President in 2020.

Ryan previoulsy served as the General Manager of the Jupiter Hammerheads, the Miami Marlins Class A-Advanced affiliate. He also worked as the Assistant General Manager of Roger Dean Stadium, the Spring Training location for the St. Louis Cardinals and the Miami Marlins. From 2010-2014 Ryan worked for the Gwinnett Braves, the Atlanta Braves Triple-A affiliate, overseeing their ticket sales efforts.

Originally a Connecticut native, Ryan has spent the past 15 years living in the Southeast.

Upon his return to Myrtle Beach Ryan became involved with Habitat for Humanity and currently serves on their board. He is also an alum of Leadership Grand Strand 37. A 2006 graduate of Elon University, Moore earned a degree in Sports Management. During his time at Elon, he completed internships with the Greensboro Coliseum and Elon University's Athletic Department. Moore resides in Myrtle Beach with his wife Alexandra, son Austin, and their two dogs, Cooper and Charlie.



KRISTIN CALL General Manager

Kristin moved to South Carolina to join the Pelicans organization in October of 2013 as the Senior Director of Marketing. She was promoted to Assistant General Manager in 2019, then to Associate General Manager in 2020. She was elevated to General Manager in December of 2021. For her efforts on the Grand Strand, she earned the Carolina League's Female Executive of the Year award in 2015 and 2019. A leader in the Pelicans marketing efforts, Call helped Myrtle Beach set several attendance records and create some of the most creative promotions in all of Minor League Baseball.

Kristin's career in the minors began with the West Virginia Power in 2006 as an intern. Prior to the 2007 season she was hired full time as the Director of Promotions. Over the course of her eight years with the Power her roles included Director of Marketing and finally Assistant General Manager, Marketing. A highlight of her time with the Power was the team's creation and execution of a healthy lifestyle program in which they promoted the importance of

healthy living to over 20,000 kids including appearances at over 100 schools.

Call's industry accolades include 2012 South Atlantic League Female Executive of the Year, 2015 and 2019 Carolina League Female Executive of the Year.

Kristin is originally from Barboursville, WV and a graduate of Cabell Midland High School. In 2002 she entered West Virginia State University on a 4-year academic and volleyball scholarship and in 2006 graduated Magna Cum Laude with a B.A. in Communications and a focus in Public Relations.

During her time in WV, Kristin was also an assistant coach for Charleston Catholic High School's Varsity Volleyball team. During her eight year stint the team enjoyed seven State Tournament appearances and captured two State Titles. Call is also proud to serve her community through involvement with the Myrtle Beach Area Hospitality Association, and as the assistant coach for the Myrtle Beach High School Varsity Volleyball team.



SAM WEIDERHAFT

MEDIA RELATIONS MANAGER & BROADCASTER

Sam Weiderhaft returns for his fourth season as the Media Relations/ Broadcaster for the Pelicans in 2024. Sam is a 2020 graduate of Butler University in Indianapolis with a degree in sports media. In the baseball offseason, Weiderhaft serves as the ESPN+ broadcaster at Coastal Carolina University in Conway, South Carolina for soccer, women's basketball, baseball and softball. He is also the PA announcer at Chanticleer football and men's basketball games. At Butler, Sam was the lead student broadcaster for football, women's basketball, soccer, softball, and baseball. He also worked with Franklin College as the football broadcaster for the 2018 and 2019 seasons.

In his three seasons with the Myrtle Beach Pelicans, Weiderhaft has broadcasted every home game on MiLB.tv, while also appearing on the Marquee Sports Network for select game broadcasts.

Weiderhaft spent the summer of 2019 in the prestigious Cape Cod Baseball League as the playby-play broadcaster for the Bourne Braves. Sam has also interned with WISH TV Channel 8 Indianapolis and spent time as a sideline reporter for the Big East Digital Network on Fox Sports GO. Weiderhaft is from Carmel, Indiana where he enjoys attending Butler basketball games, spending time with friends and family, and of course, watching baseball.



2024 will see the return of Buddy Bailey to lead the Pelicans roster, the winningest active manager in Minor League Baseball. Bailey enters the season with 2,355 career wins, ranking fourth all-time in MiLB. The Norristown, PA native managed the Birds from 2016-2018, and returned in 2021. 2024 will be Bailey's 36th season as a minor league manager and 18th in the Cubs organization.

2024 COACHING STAFF

MyrtleBeachPelicans.com

COACHING STAFF

BUDDY BAILEY

MANAGER

RESIDES: Lynchburg, VA BORN: March 28, 1957 (age 67) Norristown, PA LAST SEASON: Manager — Myrtle Beach Pelicans MILB SERVICE (player): 4 seasons MILB SERVICE (coach): 36th season MANAGING EXPERIENCE: 36th season YEARS WITH THE CUBS: 18th season (as coach) YEARS WITH THE PELICANS: 7th season



Entering his 36th season as a minor league manager, Buddy Bailey will make his return to Myrtle Beach to manage the Pelicans for the 2024 season. After leading the South Bend Cubs to the 2019 Midwest League championship, the Pennsylvania native will continue his second stint with the Pelicans after managing the club from 2016-2018. During his first three years with Myrtle Beach, Bailey collected three half-season Southern Division Championship titles, one Southern Division Championship title, and the Carolina League Championship in 2016. In 2022, Bailey led the Pelicans to the Carolina League South Division First Half title with a franchise record 47 wins and the first playoff appearance since 2017. Bailey once again pushed the Pelicans to their straight playoff appearance in 2023 after winning the South Division First Half championship. For his career, Bailey owns 2,355 victories, making him one of just 11 minor league managers to reach the 2,000-win plateau in history. 2024 will mark Bailey's 18th season as a manager in the Chicago Cubs organization.

YEAR	TEAM	LG	LVL	Aff	AGE	w	L	W-L %
1983	Pulaski	AL	R	ATL	26	45	26	.634
1984	Pulaski	AL	R	ATL	27	69	37	.536
1985	Sumter	SAL	А	ATL	28	72	63	.533
1986	Durham	CL	А	ATL	29	72	68	.514
1987	Sumter	SAL	А	ATL	30	75	62	.547
1988	Greenville	SL	AA	ATL	31	87	57	.604
1988	Durham	CARL	А	ATL	31	82	58	.586
1989	Greenville	SOUL	AA	ATL	32	70	69	.504
1990	Greenville	SOUL	AA	ATL	33	57	87	.396
1991	Lynchburg	CARL	A+	BOS	34	67	72	.482
1992	Lynchburg	CARL	A+	BOS	35	77	58	.570
1993	Pawtucket	IL	AAA	BOS	36	60	82	.423
1994	Pawtucket	IL	AAA	BOS	37	78	64	.549
1995	Pawtucket	IL	AAA	BOS	38	70	71	.496
1996	Pawtucket	IL	AAA	BOS	39	78	64	.549
2002	Pawtucket	IL	AAA	BOS	45	60	84	.417
2003	Pawtucket	IL	AAA	BOS	46	83	61	.576
2004	Pawtucket	IL	AAA	BOS	47	73	71	.507
2006	Daytona	FLOR	A+	CHC	49	71	66	.518
2007	lowa	PCL	AAA	CHC	50	79	65	.549
2008	Tennessee	SOUL	AA	CHC	51	62	77	.446
2009	Daytona	FLOR	A+	CHC	52	64	71	.474
2010	Daytona	FLOR	A+	CHC	53	75	64	.540
2011	Daytona	FLOR	A+	CHC	54	76	61	.555
2012	Tennessee	SOUL	AA	CHC	55	72	68	.514
2013	Tennessee	SOUL	AA	CHC	56	76	62	.551
2014	Tennessee	SOUL	AA	CHC	57	66	73	.475
2015	Tennessee	SOUL	AA	CHC	58	76	63	.547


MILB MANAGING EXPERIENCE



2016	Myrtle Beach	CARL	A+	CHC	59	82	57	.590
2017	Myrtle Beach	CARL	A+	CHC	60	73	67	.521
2018	Myrtle Beach	CARL	A+	CHC	61	61	78	.439
2019	South Bend	MIDW	А	CHC	62	76	61	.555
2021	Myrtle Beach	Low-A E	А	CHC	64	59	61	.492
2022	Myrtle Beach	CAR	А	CHC	65	78	53	.595
2023	Myrtle Beach	CAR	А	CHC	66	75	55	.577

TOTALS (35 seasons)

2,355 2,252 .511



After spending 2019 with the South Bend Cubs, Buddy Bailey returned to manage the Pelicans in 2021 after leading the club from 2016-2018. (Larry Kave/ Myrtle Beach Pelicans)



	PELIC	:ANS	MANAG	ERIAL	DATA	<u>W-L</u> Jason Woo	<u>%</u> d	YEAR(S)	<u>FINISH</u>	
	<u>N-L</u> Brian Snitke	<u>%</u> er	YEAR(S)	<u>FINISH</u>		223-194	.535	'11–'13	1st/4th	2011
	238-179	.571	'99-'01						3rd/2nd	2012
Е				3rd/1st	1999#				1st/2nd	2013
Е				1st/1st 2nd/3rd	2000* 2001	Joe Mikulik				
Е				2110/510	2001	82-56	.594	'14		
E	Randy Ingle	2							1st/1st	2014
2	271-285	.487	'02-'05							
Е				1st/2nd 4th/4th	2002 2003	Mark Johns 81-57	<u>son</u> .587	'15		
Е				2nd/3rd	2003	01-37	.307	13	1st/2nd	2015*
Е				3rd/4th	2005					
Е						Buddy Baile		(
	Rocket Wh		(00 /40			428-371	.536	'16-'18, '21-'2	3 2nd/1st	2016*
13	331-365	.476	'06-'10	3rd/3rd	2006				1st/5th	2018
Е				4th/3rd	2000				5th/4th	2018
Е				1st/1st	2008				2nd	2021
Е				4th/4th	2009				1st/5th	2022
				4th/3rd	2010				1st/2nd	2023
						Steve Leruc	1			
			Champions			55-81	.404	'19	E .1 (0, 1	0010*
ŧ	+-Carolina	League C	Co-Champions						5th/3rd	2019*





BORN: December 21, 1977 in Santo Domingo, Dominican Republic LAST SEASON: Bench Coach - South Bend Cubs MLB SERVICE (player): 8 seasons MiLB SERVICE (player): 13 seasons MiLB SERVICE (coach): 6th season YEARS WITH THE CUBS: 6th season YEARS WITH THE PELICANS: 1st season



The Pelicans' Bench Coach for 2024 will be D'Angelo Jimenez, whose professional playing career began in 1994 when he was signed as an amateur free agent by the Yankees. While he made his MLB debut the Yankees, the infielder went on to play for six other teams (Padres, White Sox, Reds, Rangers, A's, and Nationals) and throughout his 8-year MLB career recorded 2,159 at bats with a .263 career batting average. Jimenez joined the Cubs organization as a hitting coach in the DSL Cubs (2018-19, 2021) and has served as the bench coach for the South Bend Cubs the past two seasons. Prior to joining Chicago's coaching staff, he spent several years coaching in the Dominican League, namely with the Tigres del Licey.

YEAR	TEAM	LVL	BA	OBP	SLG	G	AB	R	Н	2B	3B	HR	RBI	BB	SO	SB
1999	Yankees	MLB	.400	.478	.500	7	20	3	8	2	0	0	4	3	4	0
2001	Padres	MLB	.276	.355	.367	86	308	45	85	19	0	3	33	39	68	2
2002	Padres	MLB	.240	.311	.327	87	321	39	77	11	4	3	33	34	63	4
	White Sox	MLB	.287	.384	.407	27	108	22	31	4	3	1	11	16	10	2
2003	White Sox	MLB	.255	.332	.410	73	271	35	69	11	5	7	26	32	46	4
	Reds	MLB	.290	.365	.421	73	290	34	84	13	2	7	31	34	43	7
2004	Reds	MLB	.270	.364	.394	152	563	76	152	28	3	12	67	82	99	13
2005	Reds	MLB	.229	.319	.295	35	105	14	24	7	0	0	5	14	23	2
2006	Rangers	MLB	.211	.328	.316	20	57	7	12	3	0	1	8	10	6	0
	Athletics	MLB	.071	.350	.071	8	14	1	1	0	0	0	0	6	7	0
2007	Nationals	MLB	.245	.379	.373	73	102	14	25	7	0	2	10	21	22	2
MAJO	R LEAGUE TOTALS		.263	.351	.377	641	2159	290	568	105	17	36	228	291	391	36

MAJOR LEAGUE STATS



BORN: March 15, 1975 in Brooklyn, NY

LAST SEASON: Hitting coach - Myrtle Beach Pelicans

MLB SERVICE (player): N/A

MiLB SERVICE (player): 7 seasons

MiLB SERVICE (coach): 2nd season

YEARS WITH THE CUBS: 2nd season

YEARS WITH THE PELICANS: 2nd season



Hitting Coach Roberto Vaz returns to Myrtle Beach for his second season with the Cubs organization. In 2014, Vaz began his eight year assistant coach stint with LSU-Eunice Baseball. He also served as an Assistant Coach for the USA Baseball U18 team in 2022. Vaz, originally from Brooklyn, NY, was drafted by Oakland Athletics in 1997. He spent his seven year playing career with the Oakland A's and Texas Rangers organizations. In 1999, Vaz helped the Vancouver Canadians win the Triple-A World Series.



MINOR LEAGUE STATS

YEAR	TEAM	LVL	BA	OBP	SLG	G	AB	R	н	2B	3B	HR	RBI	BB	SO	SB
1997	Southern Oregon	A (short)	.321	.379	.513	22	78	11	25	6	0	3	15	7	4	5
	Visalia	A (Adv)	.356	.420	.548	19	73	9	26	5	0	3	13	8	10	2
1998	Huntsville	AA	.295	.369	.409	131	457	54	135	18	5	8	62	56	63	23
1999	Midland	AA	.406	.500	.594	10	32	4	13	3	0	1	12	8	5	0
	Vancouver	AAA	.264	.355	.392	109	367	54	97	18	4	7	38	51	72	7
2000	Sacramento	AAA	.289	.362	.425	114	426	56	123	22	3	10	72	49	72	20
2001	Modesto	A (Adv)	.294	.377	.383	48	180	24	53	13	0	1	25	23	35	19
2002	Rangers	Rk	.333	.500	.333	1	3	0	1	1	0	0	0	1	0	0
	Port Charlotte	A (Adv)	.250	.400	.500	2	4	1	1	1	0	0	1	1	0	0
	Tulsa	AA	.241	.330	.410	24	83	10	20	8	0	2	8	9	15	0
2003	Frisco	AA	.000	.125	.000	8	14	1	0	0	0	0	0	2	1	0
MINO	R LEAGUE TOTA	LS	.288	.367	.418	488	1717	224	494	94	12	35	246	215	277	76



GEORGE THANOPOULOS

PITCHING COACH

BORN: January 18, 1993 in Highland, CA LAST SEASON: Rehab Pitching Coordinator - Chicago Cubs MLB SERVICE (player): 2 seasons MiLB SERVICE (coach): 2nd season PITCHING COACH EXPERIENCE: 1st season YEARS WITH THE CUBS: 4th season YEARS WITH THE PELICANS: 1st season



Coaching Staff



eorge Thanopoulos joins the Pelicans as the Pitching Coach for 2024. Thanopoulos, originally from Gright Highland, CA, was drafted by the Colorado Rockies in 2016 where he played two seasons for the Boise Hawks (Class A affiliate). He joined the Cubs organization in 2021 as a Development Coach. In 2022 Thanopoulos transitioned to Manager of Minor League Pitching Development before moving to the role of Rehab Pitching Coordinator for the 2023 season. Between his time with the Rockies and Cubs, his experience includes time as a coach for Envoy Baseball as part of MLB's initiative to promote and spread the game of baseball in China, and an assistant coach for Pomona College. Thanopoulos is a graduate of Columbia University where he earned his Bachelor's degree in Psychology as well as a Certificate in Sports Industry Essentials from their School of Professional Studies.

MILB STATS

YEAR	TEAM	LVL	w	L	ERA	G	GS	sv	IP	Н	R	ER	HR	BB	so	HBP	WP
2016	Boise	А	1	1	4.30	18	0	0	23.0	20	14	11	0	15	21	3	6
2017	Boise	А	1	0	3.00	8	0	0	9.0	8	4	3	0	6	6	1	1
MINOR	LEAGUE TOTALS		2	1	3.94	26	0	0	32.0	28	18	14	0	21	27	4	7



BORN: August 31, 1983 in Santiago, Dominican Republic LAST SEASON: Pitching Coach - ACL Cubs MLB SERVICE (player): 2 seasons MILB SERVICE (coach): 9th season PITCHING COACH EXPERIENCE: 9th season YEARS WITH THE CUBS: 9th season YEARS WITH THE PELICANS: 1st season



Armando Gabino will join the staff as the Assistant Pitching Coach for 2024. Gabino, originally from Santiago, Dominican Republic, was drafted by Cleveland. He began his career as a third baseman but was converted to a pitcher in 2004. He went on to play for the Minnesota Twins beginning in 2005 and made his MLB debut with the club on August 25, 2009. The next two seasons he played for Baltimore and spent time between AA, AAA, the Majors. In 2015 Gabino began his coaching career with the Cubs organization. He served as a Pitching Coach for the DSL Cubs through 2016 before moving to the Arizona League Cubs in 2017. The following two seasons were spent with the Eugene Emeralds where he helped claim the 2018 Northwest League Championship alongside former Pelicans skipper Steve Lerud. Most recently, Gabino has served as a Pitching Coach in the Arizona Complex League (2021-23).

MLB STATS

YEAR	TEAM	LVL	w	L	ERA	G	GS	sv	IP	н	R	ER	HR	BB	so	нвр	WP
2009	Twins	MLB	0	0	17.18	2	1	0	3.2	9	7	7	1	5	2	0	0
2010	Orioles	MLB	0	0	13.50	5	0	0	4.2	9	7	7	3	3	2	0	0
MAJOR	LEAGUE TOTA	LS	0	0	15.12	7	1	0	8.1	18	14	14	4	8	4	0	0



ATHLETIC TRAINER

RESIDES: South Bend, IN

LAST SEASON: Athletic Trainer - Myrtle Beach Pelicans ATHLETIC TRAINING EXPERIENCE: N/A YEARS WITH THE CUBS: 3rd season YEARS WITH THE PELICANS: 2nd season



The Athletic Trainer for the Pelicans, Maggie Lowenhar, is a returnee from the 2023 season. Prior to her time in Myrtle Beach she served as the Athletic Training Intern for the Arizona Complex League Cubs. Lowenhar is a 2019 graduate of Indiana University - Bloomington where she earned her Bachelor's degree in Athletic Training, and a 2021 graduate of the University of North Carolina – Chapel Hill where she earned her Masters of Arts in Athletic Training.

Coaching Staff



COACHING STAFF | ALLEN COOPER



RESIDES: Mesa, AZ LAST SEASON: Strength Coach - ACL Cubs COACHING EXPERIENCE: 2nd season YEARS WITH THE CUBS: 2nd season YEARS WITH THE PELICANS: 1st season



Allen Cooper rounds out the 2024 staff as the Strength and Conditioning Coach. Cooper joined the Cubs organization in March of 2023 after serving as the Head Strength and Conditioning Coach at Eastside Catholic School. He graduated from San Diego State University and went on to earn a Masters in Sports Management from Southern Nazarene College in 2018.





For the second year in a row, the Pelicans clinched a playoff spot with the 2023 Carolina League South Division First-Half title. The half-season championship was the 15th in franchise history, as the Birds made a trip to the playoffs for the 13th time. For the first time since 2015, the Pelicans led the Carolina League in winning percentage, going 75-55 in the campaign.

UDUEN

IN REVIEW MyrtleBeachPelicans.com

2023 SEASON

2023 DAY-BY-DAY RESULTS

Date 0	3m #	<u>Opponent</u>	<u>Game Time</u>	<u>W-L</u>	<u>Score</u>	Record	<u>Pos</u>	<u>GA</u>	<u>GB</u>	Winning Pitcher	Losing Pitcher	<u>Save</u>	<u>Time</u>	<u>Att</u>	<u>Home</u> <u>No.</u>	<u>Road</u> <u>No.</u>	
132 GAM	LF (39	-26)															
April (12- 4/6 4/7	8) 1 2	Charleston Charleston	7:05 p.m. 7:05 p.m.	w	2-6 13-1	0-1 1-1	6th 5th		-1.0 -0.5	Junior William (1-0) Kevin Valdez (1-0)	Grant Kipp (0-1) Jonny Cuevas (0-1)	-	2:2: 2:2:	6,600 3,690			
4/11 4/12 4/13 4/14 4/15 4/16	3 4 5 6 7 8	 Lynchburg Lynchburg Lynchburg Lynchburg Lynchburg Lynchburg Lynchburg Lynchburg 	6:30 p.m. 6:30 p.m. 6:30 p.m. 6:30 p.m. 6:30 p.m. 2:00 p.m.	U L U L U U U U U U U U U U U U U U U U	6-4 1-3 7-4 (5)	1-2 2-2 2-3 3-3 3-4 4-4	5th 3rd 4th 3rd 5th 4th		-1.0 -1.0 -2.0 -2.0 -3.0 -2.0	Braunny Munoz (1-0) Jack Aldrich (1-0) Parker Messick (1-0) Angel Gonzalez (1-0) Alonzo Richardson (1-0) Nick Hull (1-0)	Michael Arias (0-1) Austin Peterson (0-1) Grant Kipp (0-2) Yorman Gomez (0-1) Koen Moreno (0-1) Miguel Vinicio (0-2)	- Angel Gonzalez (1) Juan Zapata (1) - -	2:49 2:5: 2:00 2:00 2:5: 2:44	1,341 1,595 1,350 2,721		1 2 3 4 5 6	
4/18 4/19 4/20 4/21 4/23	9 10 11 12 13	Augusta Augusta Augusta Augusta Augusta	7:05 p.m. 7:05 p.m. 7:05 p.m. 7:05 p.m. 6:05 p.m.	W L W L	2-1 (10) 1-2 3-2		3rd 3rd 3rd 4th 4th			Johzan Oquendo (1-0) Jhancarlos Lara (1-1) Marino Santy (1-0) Jared Johnson (1-0)	Jason Franks (0-1) Saul Gonzalez (0-1) Spencer Schwellenbach (0-1) Angel Hernandez (0-1) JR Ritchie (0-1)	- Adam Shoemaker (1) Jack Aldrich (1) Elison Joseph (2) Nick Hull (1)	2:34 2:20 2:10 2:40 2:11	3,036 2,786 3,130 4,530	3 4 5 6		
4/25 4/26 4/26 4/27 4/28 4/29 4/30	14 15 16 17 18 19 20	@ Charleston @ Charleston (DH) vs. Charleston (DH @ Charleston @ Charleston @ Charleston @ Charleston			2-5 7-2 (7) 8-2 (7) 10-9 15-2 1-2 (5) 8-3	7-7 8-7 9-7 10-7 11-7 11-8 12-8	4th 3rd 3rd 2nd 2nd 3rd 3rd		-2.0 -2.0 -1.0 -0.5 -1.0	Johzan Oquendo (2-0) Jack Aldrich (2-0) Nick Hull (2-0)	Yovanny Cabrera (0-1) Marcus Johnson (0-1) Cade Halemanu (0-2) Drew Sommers (0-1) Yoniel Curet (0-1) Koen Moreno (0-2) Michael Sansone (1-1)	- - - Samuel Mejia (1) Saul Gonzalez (1)	2:14 1:39 2:00 3:09 2:53 1:44 2:29	2,411 2,411 3,601 4,269 4,434		7 8 9 10 11 12	
May (13- 5/2		@ Columbia	7:05 p.m.		0-12	12-8	3rd			David Sandlin (3-0)	Michael Arias (0-2)	-	2:3			13	
5/3 5/4 5/5 5/6 5/7	22 23 24 25 26	 Columbia Columbia Columbia Columbia Columbia Columbia 	7:05 p.m. 7:05 p.m. 7:05 p.m. 6:05 p.m. 5:05 p.m.	W W U		12-10 12-11 13-11 14-11 14-12	3rd 3rd 2nd 2nd 2nd		-2.5 -3.5 -2.5 -1.5 -2.5	Chazz Martinez (1-3) Ben Kudrna (2-2) Kevin Valdez (2-0) Johzan Oquendo (3-0) Samuel Valerio (1-0)	Yovanny Cabrera (0-2) Grant Kipp (0-3) Frank Mozzicato (0-1) Marcus Olivarez (0-1) Erian Rodriguez (1-1)	- - - John McMillon (4)	2:4 2:1 2:3 2:3 2:3 2:4	4,061 5,015 7,026		14 15 16 17 18	iew
5/9 5/10 5/11 5/12 5/13 5/14	27 28 29 30 31 32	Lynchburg Lynchburg Lynchburg Lynchburg Lynchburg Lynchburg Lynchburg	7:05 p.m. 7:05 p.m. 7:05 p.m. 7:05 p.m. 6:05 p.m. 6:05 p.m.			14-13 14-14 14-15 14-16 15-16 16-16	3rd 4th 4th 4th 3rd 3rd		-3.5	Shawn Rapp (1-0) Parker Messick (2-0) Miguel Vinicio (1-2) Jack Jasiak (1-0) Erian Rodriguez (2-1) Brody McCullough (2-0)	Angel Hernandez (0-2) Michael Arias (0-3) Angel Gonzalez (1-1) Dominic Hambley (0-1) Adam Tulloch (2-1) Austin Peterson (0-3)	- Magnus Ellerts (1) Samuel Vasquez (2) - Saul Gonzalez (2)	2:43 2:30 2:53 2:53 2:53 2:22 2:23	2,659 7 3,752 1 3,333 2 4,111	10 11 12 13		n Review
5/16 5/17 5/18 5/19 5/20	33 34 35 36 37	Augusta Augusta Augusta Augusta Augusta (DH)	7:05 p.m. 7:05 p.m. 7:05 p.m. 7:05 p.m. 4:30 p.m.	W L W	0-5 10-8 1-8 3-1 (7)	16-17 16-18 17-18 17-19 18-19	4th 4th 4th 4th 4th		-4.5	Nolan Martinez (2-0) Spencer Schwellenbach (1-1) Angel Hernandez (1-2) Owen Murphy (1-2) Nick Hull (3-0)	Johzan Oquendo (3-1) Michael Arias (0-4) Jason Franks (0-3) Branden Noriega (0-1) Adam Shoemaker (0-2)	- Jorge Bautista (1) Saul Gonzalez (3) - Didier Vargas (1)	2:34 2:11 3:17 2:44 1:36	5 1,570 7 2,050 5 2,901 5 4,114	16 17 18 19		023 i
5/20 5/21	38 39	Augusta (DH) Augusta	6:51 6:05 p.m.	W	6-3 (7) 1-3	19-19 19-20	3rd 4th		-3.5 -4.0	Johzan Oquendo (4-1) Chad Bryant (1-0)	Landon Harper (3-2) Brody McCullough (2-1)	- Elison Joseph (3)	2:02				2
5/23 5/24 5/25 5/26 5/28 5/28	40 41 42 43 44 45	 @ Fayetteville @ Fayetteville @ Fayetteville @ Fayetteville @ Fayetteville (DH @ Fayetteville (DH 		W W W W W	3-1 6-5 2-0 6-1 2-0 (7) 3-1 (7)	20-20 21-20 22-20 23-20 24-20 25-20	3rd 3rd 2nd 2nd 2nd		-4.0 -4.0 -4.0 -2.5 -3.0	Jordan Holloway (1-0) Yovanny Cabrera (1-2) Starlyn Pichardo (1-0) Erian Rodriguez (3-1) Jordan Holloway (2-0) Brody McCullough (3-1)	Nolan DeVos (2-1) Deury Carrasco (1-1) Jose Fleury (0-3) Alimber Santa (1-4) Deury Carrasco (1-2) Trey Dombroski (1-4)	Saul Gonzalez (4) Angel Gonzalez (2) Johzan Oquendo (1) - Saul Gonzalez (5) Johzan Oquendo (2)	2:1 3:1 2:3 2:4 1:5 1:5	2,092 3,173 4,783 2,211		19 20 21 22 23 24	
5/30 5/31	46 47	Salem Salem	7:05 p.m. 7:05 p.m.		2-3 (11) 0-3	25-21 25-22	2nd 3rd			Felix Cepeda (2-2) Elmer Rodriguez-Cruz (4-1)	Starlyn Pichardo (1-1) Erian Rodriguez (3-2)	Jonathan Brand (1) Marques Johnson (2)	2:3				
June (17-																	
6/1 6/2 6/3 6/4	48 49 50 51	Salem Salem Salem Salem	7:05 p.m. 7:05 p.m. 6:33 p.m. 6:05 p.m.	w w w w	7-6 (10) 7-5 5-2 (7) 6-3	26-22 27-22 28-22 29-22	3rd 2nd 2nd 2nd		-2.0 -1.0 	Johzan Oquendo (5-1) Saul Gonzalez (2-1) Scarlyn Lebron (1-0) Brody McCullough (4-1)	Jonathan Brand (2-1) Luis Talavera (0-1) Luis Perales (0-4) Jedixson Paez (0-3)	- - Angel Gonzalez (3) Johzan Oquendo (3)	3:1: 2:0) 1:5: 2:1)	2 3,013 3 4,123	25 26		
6/6 6/7 6/8 6/9 6/10 6/11	52 53 54 55 56 57	 Augusta Augusta Augusta Augusta Augusta Augusta Augusta Augusta Augusta 	7:05 p.m. 7:05 p.m. 7:05 p.m. 7:05 p.m. 6:05 p.m. 1:35 p.m.	W W U W W	8-1 (7) 7-3 10-2 8-11 7-5 8-3	30-22 31-22 32-22 32-23 33-23 34-23	2nd 1st 1st 1st 1st 1st	2.0		Grant Kipp (1-3) Michael Arias (1-4) Yovanny Cabrera (2-2) Chad Bryant (2-1) Koen Moreno (1-2) Angel Gonzalez (2-1)	Jorge Bautista (3-3) Spencer Schwellenbach (2-2) Jhancarlos Lara (2-3) Erian Rodriguez (3-3) Adam Shoemaker (0-3) Elison Joseph (3-2)	- Saul Gonzalez (6) - Ronaldo Alesandro (1 Saul Gonzalez (7) -	2:2: 2:2: 1) 3:00 2:30 2:45	4,109 4,485 4,783 4,787		25 26 27 28 29 30	
6/13 6/14 6/15 6/16 6/17 6/18	58 59 60 61 62 63	Fredericksburg Fredericksburg Fredericksburg Fredericksburg Fredericksburg Fredericksburg	7:05 p.m. 7:05 p.m. 7:05 p.m. 7:05 p.m. 6:35 p.m. 6:35 p.m.	U W U U W W	1-0 7-3	34-34 35-24 36-24 36-25 37-25 38-25	1st 1st 1st 1st 1st 1st	1.0 2.0 3.0 3.0 3.0 4.0		Miguel Gomez (5-4) Erian Rodríguez (4-3) Koen Moreno (2-2) Kevin Rodríguez (1-0) Angel Hernandez (2-2) Brody McCullough (5-1)	Grant Kipp (1-4) Pedro Gonzalez (3-2) Luke Young (0-2) Nick Hull (3-1) Riley Cornelio (2-3) Mason Denaburg (3-3)	Marquis Grissom Jr. (2) Angel Gonzalez (4) - Holden Powell (1) Yovanny Cabrera (1) -	2:24 2:14 2:35 2:00 2:20 2:21	 3,419 4,057 6,261 4,269 	29 30 31 32		
6/20 6/21 6/22 6/23 SECOND		 @ Kannapolis @ Kannapolis @ Kannapolis @ Kannapolis (36-29) 	Canceled 7:00 p.m. 7:00 p.m. 7:00 p.m.	W L W	9-3 4-5 (5) 8-7 (10)		1st 1st 1st	4.5 4.0 1.0		Grant Kipp (2-4) Ben Beutel (2-0) Johzan Oquendo (1-0)	Shane Murphy (2-3) Erian Rodriguez (4-4) Nick Gallagher (0-1)	- Manuel Veloz (1) -		1,802 2,495 3,692		31 32 36	
6/23 6/24 6/25	67 68 69	@ Kannapolis @ Kannapolis @ Kannapolis	7:00 p.m. 7:00 p.m. 1:00 p.m.	W L	0-8 3-1 10-11	39-27 40-27 40-28	6th 5th 6th		-1.0	Tyler Schweitzer (6-2) Yovanny Cabrera (3-2) Manuel Veloz (7-1)	Nick Hull (3-2) Oriel Castro (0-2) Brody McCullough (5-2)	Drew McDaniel (1) Angel Gonzalez (5)	2:10 2:22 2:44	4,365		33 34 35	
6/28 6/29 6/30 July (13-1	70 71 72	Charleston Charleston Charleston	7:05 p.m. 7:05 p.m. 7:05 p.m.	W W	6-5 (13) 6-1 5-7		5th 3rd 5th		-1.0 -1.0	Starlyn Pichardo (2-1)	Michael Sansone (3-2) Alex Ayala Jr. (0-4) Marino Santy (1-1)	-	3:33 2:43 2:49	6,422 4,739	34 35		
7/1 7/2 7/3	73 74 75	Charleston Charleston Charleston	7:05 p.m. 7:05 p.m. 7:05 p.m.	W L L		43-29 43-30 43-31	4th 5th 6th			Nick Hull (4-2) Jonny Cuevas (3-6) Matt Wyatt (2-4)	Marcus Johnson (1-4) Yovanny Cabrera (3-3) Luis Rujano (0-1)	Johzan Oquendo (4) Drew Sommers (5) -	2:21 2:34 2:22	5,618	38		
7/4 7/5 7/6 7/7 7/8 7/9	76 77 78 79 80 81	@ Augusta @ Augusta @ Augusta @ Augusta @ Augusta @ Augusta	6:05 p.m. 7:05 p.m. 7:05 p.m. 7:05 p.m. 6:05 p.m. 1:35 p.m.	W W W	3-4 9-3 6-5 5-4 5-6 7-1	43-32 44-32 45-32 46-32 46-33 47-33	6th 5th 4th 3rd 4th 4th		-2.0 -1.0 -1.0 	Jorge Bautista (6-4) Jose Romero (1-0) Yovanny Cabrera (4-3) Scarlyn Lebron (2-0) Chad Bryant (3-1) Koen Moreno (4-2)	Grant Kipp (2-5) Jhancarlos Lara (2-5) Ronaldo Alesandro (0-1) Owen Murphy (3-3) Stephen Gonsalves (0-1) Adam Shoemaker (0-5)	Elison Joseph (7) - Johzan Oquendo (5) Scott Kobos (1) Jason Franks (4) -	2:02 2:44 2:43 2:43 2:43 2:33 2:33) 2,916 3 3,881 8 4,445		36 37 38 39 40 41	

2023 IN REVIEW | DAY-BY-DAY RESULTS

Date	<u>Gm</u> #	<u>Opponent</u>	<u>Game Time</u>	<u>w -</u>	L	<u>Score</u>	<u>Record</u>	Pos	<u>GA</u>	<u>GB</u>	Winning Pitcher	Losing Pitcher	<u>Save</u>	<u>Time</u>	<u>Att</u>	Hon No	ne Road
ALL ST	AR BREA	K 7/10-7/13															
7/14 7/15 7/16	82 83 84	Carolina Carolina Carolina	7:05 p.m. 6:35 p.m. 6:35 p.m.	w w	-	3-5 6-5 8-0	47-34 48-34 49-34	4th 3rd 3rd		-1.0 -1.0 -1.0	Will Rudy (4-2) Scott Kobos (1-0) Scarlyn Lebron (3-0)	Erian Rodriguez (4-5) Jeison Pena (4-2) Will Childers (2-2)	Yerlin Rodriguez (3) - -	2:3 3:0 2:2	3 4,14	9 41	
7/18 7/19	85 86	Columbia Columbia	7:05 p.m. 7:05 p.m.	w	L	13-2 2-3	50-34 50-35	2nd 2nd		-1.0 -1.0	Nick Hull (5-2) Chase Wallace (3-1)	Andres Diaz (0-1) Jackson Ferris (0-1)	- Ben Sears (6)	2:5			
7/20	87	Columbia	7:05 p.m.		L	1-4	50-36	3rd		-1.5	Eduardo Herrera (6-1)	Scarlyn Lebron (3-1)	Cooper McKeehan (11)	4:40 (1:49			
7/21	88	Columbia	7:05 p.m.		L	0-4	50-37	4th		-2.5	Oscar Rayo (3-0)	Grant Kipp (2-6)	-	2:2		0 46	
7/22	89	Columbia	6:35 p.m.		L	0-4	50-38	4th		-4.0	Ryan Ramsey (1-0)	Drew Gray (0-1)	Ben Sears (7)	3:09 (0:49			
7/23	90	Columbia	6:35 p.m.	w		5-0	51-38	3rd		-4.0	Mauricio Veliz (1-5)	Marino Santy (2-1)	-	2:11 (0:42) 6,02	4 48	
7/25	91	@ Fredericksburg		W		11-6	52-38	3rd		-4.0	Nick Hull (6-2)	Jarlin Susana (1-6)	-	2:5			42
7/26	92	@ Fredericksburg		w		10-5 12-0	53-38	2nd		-4.0	Koen Moreno (5-2)	Riley Cornelio (2-7)	-	3:1			43
7/27 7/28	93 94	 @ Fredericksburg @ Fredericksburg 		w		12-0 9-1	54-38 55-38	2nd 2nd		-3.0 -3.0	Starlyn Pichardo (3-1) Grant Kipp (3-6)	Erik Tolman (0-2) Mason Denaburg (4-4)	-	2:3			44 45
7/29	95	@ Fredericksburg		~~		2-12	55-39	2nd		-3.5	Drew Gray (0-2)	Luke Young (2-4)	- Matt Merrill (2)	2:3			46
7/30	96	@ Fredericksburg				8-9	55-40	3rd		-3.0	Franklin Marquez (5-2)	Jose Romero (1-1)	Marquis Grissom Jr. (6)	2:5			47
Augus	t (15-11) 97		7:00 n m		1	6-8	55-41	3rd		-4.0			Anthony Hoopii-Tuionetoa (2	2-3	5 1.01		48
8/1 8/2	97	@ Down East @ Down East	7:00 p.m. 7:00 p.m.			3-4	55-41 55-42 (7)	3rd 4th		-4.0 -5.0	Dylan MacLean (6-2) Aidan Curry (6-2)	Nick Hull (6-3) Jackson Ferris (0-2)	- Anthony Hoopii-Tuionetoa (2	1:5			48 49
8/3	99	@ Down East	7:00 p.m.	W		6-0	56-42	2nd		-5.0	Yovanny Cabrera (5-3)	Wilian Bormie (0-1)		2:2	1,35	0	50
8/4 8/5	100 101	@ Down East @ Down East	7:00 p.m. 5:00 p.m.			1-7 2-3	56-43 56-44	2nd 4th		-6.0 -6.0	Joseph Montalvo (7-1) Damian Mendoza (5-4)	Grant Kipp (3-7) Kevin Valdez (2-1)	Alberto Mota (2) Adrian Rodriguez (7)	2:0			51 52
8/6	101	@ Down East	1:00 p.m.	w	L	2-5	57-44	4th		-5.0	Starlyn Pichardo (4-1)	Brayan Mendoza (1-2)	Yovanny Cabrera (2)	2:0			52
8/8 8/9	103 104	Fayetteville Fayetteville	7:05 p.m. 7:05 p.m.	w		14-2 4-2	58-44 59-44	4th 3rd		-4.0 -3.0	Koen Moreno (6-2) Erian Rodriguez (5-5)	Alimber Santa (2-8) Carlos Espinosa (2-3)	- Scarlyn Lebron (1)	2:5 2:2			
8/10	105	Fayetteville	7:05 p.m.	w		7-3	60-44	2nd			Jose Romero (2-1)	Trey Dombroski (4-9)	-	2:2			
8/11	106	Fayetteville	7:05 p.m.	w		7-4	61-44	2nd		-3.0	Yovanny Cabrera (6-3)	Jose Nodal (2-10)	-	2:3	0 4,64	9 52	
8/12	107	Fayetteville	6:35 p.m.		L	3-15	61-45	2nd		-4.0	Jose Fleury (3-3)	Drew Gray (0-3)	-	3:1			
8/13	108	Fayetteville	6:35 p.m.	w		8-1	62-45	2nd		-4.0	Eligio Paredes (1-0)	Andrew Taylor (4-7)	Jose Romero (1)	2:3	0 5,24	9 54	
8/15 8/16	109 110	@ Columbia @ Columbia	7:05 p.m. 7:05 p.m.	W		11-9 (10 7-4) 63-45 64-45	2nd 2nd		-3.0 -3.0	Starlyn Pichardo (5-1) Jackson Ferris (1-2)	Chazz Martinez (6-6) Ben Hernandez (1-2)	Gregori Montano (1) Jose Romero (2)	3:1			54 55
8/17	111	@ Columbia	7:05 p.m.		L	1-8	64-46	2nd		-4.0	Shane Panzini (3-9)	Luis Rujano (0-2)	-	2:3			56
8/18	112	@ Columbia	7:05 p.m.	W		5-3	65-46	2nd		-4.0	Landon Ginn (1-0)	Emmanuel Reyes (0-4)	Gregori Montano (2)	2:3			57
8/19	113	@ Columbia	6:05 p.m.			1-7	65-47	2nd		-5.0	Oscar Rayo (4-2)	Erian Rodriguez (5-6)		2:3			58
8/20	114	@ Columbia	5:05 p.m.			3-16	65-48	2nd		-5.0	Mauricio Veliz (4-6)	Marino Santy (2-2)	-	2:4			59
8/22	115	Kannapolis	7:05 p.m.	W		9-8 (10)	66-48	2nd			Starlyn Pichardo (6-1)	Ben Beutel (4-3)	-	4:0			
8/23 8/24	116 117	Kannapolis Kannapolis	7:05 p.m. 7:05 p.m.	w		3-2 6-5	67-48 68-48	2nd 2nd		-4.0 -3.0	Sam Armstrong (1-0) Jose Romero (3-1)	Connor Pellerin (0-2) Ben Beutel (4-4)	-	2:1			
8/25	118	Kannapolis	7:05 p.m. 7:05 p.m.	vv		8-10	68-49	2nd		-3.0	Connor Pellerin (1-2)	Kevin Valdez (2-2)	- Billy Seidl (14)	2.4	· · ·		
8/26	110	Kannapolis	6:05 p.m.			10-14	68-50	2nd		-4.0	Anderson Comas (1-0)	Grayson Moore (0-1)	-	2:4			
8/27	120	Kannapolis	7:31 p.m.	w		7-1 (7)	69-50	2nd		-5.0	Sam Armstrong (2-0)	Seth Keener (0-1)	-	2:0	0 4,09	8 60	
8/29	121	@ Charleston	7:05 p.m.	W		3-2	70-50	2nd			Koen Moreno (7-2)	Santiago Suarez (1-2)	Scarlyn Lebron (2)	2:2			60
8/31	122	@ Charleston	7:05 p.m.		L	2-6	70-51	2nd		-5.0	Jake Christianson (4-1)	Jackson Ferris (1-3)	-	2:2	5 4,05	4	61
Septer 9/1	nber (5-4 124	@ Charleston	7:05 p.m.		L	7-9	70-52	2nd		-6.0	Cade Halemanu (5-4)	Luis Rujano (0-3)	Gerlin Rosario (3)	3:0	3 5,45	3	63
9/2	125	@ Charleston	6:05 p.m.	w		7-1	71-52	2nd		-5.0	Marino Santy (3-2)	Gary Gill Hill (0-1)	-	2:4			64
9/3	126	@ Charleston	5:05 p.m.		L	0-10	71-53	2nd		-6.0	Alex Ayala Jr. (2-5)	Kevin Valdez (2-3)	-	2:2	4 5,80	7	65
9/5	127	Columbia	7:05 p.m.	w		5-2	72-53	2nd		-5.0	Landon Ginn (2-0)	Chase Isbell (0-1)	Jose Romero (3)	2:5			
9/6 9/7	128 129	Columbia Columbia	7:05 p.m. 7:05 p.m.	W	L	5-2 1-4	73-53 73-54	2nd 2nd		-5.0 -5.0	Jackson Ferris (2-3) Ben Hernandez (2-3)	Henry Williams (2-1) Luis Rujano (0-4)	Garrett Brown (1) Nicholas Regalado (3)	2:2 2:3			
9/8	129	Columbia	7:05 p.m. 7:05 p.m.			7-11	73-54	2nd 2nd		-5.0	Felix Arronde (1-0)	Luis Martinez-Gomez (0-1)	Oscar Ravo (2)	2:5			
9/9	131	Columbia	6:05 p.m.	w		1-0	74-55	2nd		-4.0	Kevin Valdez (3-3)	Emmanuel Reyes (1-5)	Garrett Brown (2)	2:3			
9/10	132	Columbia	6:05 p.m.	w		7-6	75-55	2nd		-3.0	Starlyn Pichardo (7-1)	Nicholas Regalado (1-1)	-	2:4			
PLAYO	FFS																
9/12		@ Charleston	7:05 p.m.	w	L	1-2	0-1				Gerlin Rosario (1-0)	Jackson Ferris (0-1)	-	2:2			
9/14 9/15		Charleston Charleston	7:05 p.m. 7:05 p.m.	vv		3-0 4-18	1-1				Kevin Valdez (1-0) Jake Christianson (1-0)	Marcus Johnson (0-1) Marino Santy (0-1)	Jose Romero (1)	2:1			
3/13	-	cital lest011	7.00 p.m.		L	4-10	2-2				save emistration (1-0)	warno sancy (U-1)		51	, 3,/5	-	



2023 CAROLINA LEAGUE OVERALL STANDINGS

NORTH	W	L	PCT	GB
Carolina*	72	55	.567	
Down East*	66	61	.520	6.0
Lynchburg	67	64	.511	7.0
Fredericksburg	65	63	.508	7.5
Salem	55	72	.433	17.0
Delmarva	56	74	.431	17.5
SOUTH Myrtle Beach* Kannapolis Charleston* Columbia Augusta Fayetteville	W 75 67 66 66 63 60	L 55 64 65 65 68 72	PCT .577 .511 .504 .504 .481 .455	GB 9.5 9.5 12.5 16.0

*= Clinched playoff

North Division Championship Down East def. Carolina 2-1

Game 1: Down East @ Carolina (Down East W 4-3) Game 2: Carolina @ Down East (Carolina W 6-5) Game 3: Carolina @ Down East (Down East W 4-3)

South Division Championship Charleston def. Myrtle Beach 2-1

Game 1: Myrtle Beach @ Charleston (Charleston W 2-1) Game 2: Charleston @ Myrtle Beach (Myrtle Beach W 3-0) Game 3: Charleston @ Myrtle Beach (Charleston W 18-4)

Carolina League Championship Charleston def. Down East 2-0

Game 1: Charleston @ Down East (Charleston W 4-2) Game 2: Down East @ Charleston (Charleston W 7-5)





RETURN OF THE CAROLINA LEAGUE

Following one season under the Low-A East title in 2021, the familiar Carolina League returned to Minor League Baseball with two six-team divisions. The Pelicans played in the original Carolina League from 1999-2019. Seven teams from the original Carolina League, which was formed in 1945, still compete in the division, including Myrtle Beach, Carolina, Lynchburg, Down East, Fayetteville, Salem, and Fredericksburg (formerly Potomac). 2022 also saw the return of a season divided into two halves, with the first half winner facing off against the second half winner in each division before the championship.



The Charleston RiverDogs continued their reign over the division with their third-consecutive championship in 2023. After taking down the Pelicans in the divisional round, the RiverDogs swept the Down East Wood Ducks in two games to claim their third league title in a row. (Charleston RiverDogs)

2023 SEASON INDIVIDUAL STATISTICS

2023 INDIVIDUAL PELICANS BATTING TOTALS

	20	23 11			AL PE		ANS	DA				L3				
PLAYER	G	AB	R	н	2B	3B	HR	RBI	SB	CS	BB	SO	BA	OBP	SLG	OPS
David Avitia	28	84	13	16	4	0	1	9	0	1	8	34	.190	.278	.274	.552
Moises Ballesteros	56	197	28	54	12	0	8	32	5	0	40	30	.274	.394	.457	.851
Brett Bateman	29	104	23	31	3	0	0	16	11	1	24	19	.298	.431	.327	.758
Michael Carico	3	7	1	2	0	0	1	2	0	0	1	1	.286	.444	.714	1.158
Parker Chavers	76	275	49	69	9	2	11	54	21	5	33	79	.251	.341	.418	.759
Jefferson Encarnacion	37	125	21	28	4	2	2	11	1	0	18	45	.224	.326	.336	.662
Leonel Espinoza	13	47	6	6	1	0	0	4	2	1	2	15	.128	.196	.149	.345
Miguel Fabrizio	27	96	8	21	4	0	1	12	3	2	3	35	.219	.250	.292	.542
Christian Franklin	11	42	8	10	3	1	1	7	4	0	5	14	.238	.373	.429	.802
Reivaj Garcia	92	366	72	112	21	3	3	41	21	8	41	71	.306	.372	.404	.776
Andy Garriola	103	382	43	86	23	0	12	60	11	3	19	82	.225	.280	.380	.660
Cristian Hernandez	106	385	46	86	12	3	4	40	27	5	39	118	.223	.302	.301	.603
Brian Kalmer	32	120	22	43	5	2	10	40	0	1	13	28	.358	.423	.683	1.106
Jonathan Long	23	77	11	20	3	0	6	12	0	0	11	18	.260	.380	.532	.912
Ismael Mena	56	212	27	50	5	4	3	16	13	5	12	54	.236	.277	.340	.617
Juan Mora	40	144	18	40	7	1	3	26	8	6	11	25	.278	.335	.403	.738
Cristian More	17	57	9	10	0	0	0	4	6	2	7	17	.175	.266	.175	.441
Rafael Morel	94	334	63	88	10	0	7	30	16	9	50	94	.263	.368	.356	.724
Christian Olivo	1	2	0	0	0	0	0	1	0	0	1	1	.000	.250	.000	.250
Miguel Pabon	83	276	36	65	14	1	1	25	3	1	27	70	.236	.312	.304	.616
Reginald Preciado	27	81	8	13	1	1	0	3	3	0	5	23	.160	.225	.198	.423
Malcom Quintero	21	48	10	10	1	0	2	5	2	0	11	14	.208	.387	.354	.741
Pedro Ramirez	104	354	53	94	19	3	8	54	17	7	49	71	.266	.358	.404	.762
Jefferson Rojas	70	272	48	73	14	1	7	31	13	4	23	61	.268	.345	.404	.749
Yeison Santana	5	18	2	7	1	1	0	3	0	1	0	4	.389	.389	.556	.945
Felix Stevens	55	187	30	54	10	1	13	33	4	2	24	67	.289	.380	.561	.941
TEAM TOTALS	130	4292	655	1088	186	26	104	571	191	64	477	1090	.253	.337	.382	.719







After playing for the Pelicans for two stints in 2021 and 2022, Reivaj Garcia spent the full season in Myrtle Beach in 2023 and claimed the Carolina League batting title with a .306 average. (Larry Kave/Myrtle Beach Pelicans)

2023 SEASON INDIVIDUAL STATISTICS

DELICANE DITCUING TOTAL

	Ľ	202	3 IND		DUA	L PI	ELICA	NS	PITC	HIN	GTO	ΣΤΑ	LS				
PLAYER	w	L	ERA	G	GS	sv	IP	н	R	ER	HR	BB	SO	WP	WHIP	GIDP	BAA
Jack Aldrich	2	0	5.68	6	0	1	6.1	8	6	4	0	7	9	4	2.37	0	.320
Michael Arias	1	4	2.55	11	11	0	42.1	24	12	12	1	25	64	6	1.16	3	.164
Sam Armstrong	2	0	5.27	8	0	0	13.2	11	8	8	0	8	10	3	1.39	1	.224
Garrett Brown	0	0	2.84	4	0	2	6.1	7	2	2	0	5	10	2	1.89	1	.280
Yovanny Cabrera	6	3	2.93	27	0	2	61.1	46	27	20	4	34	69	14	1.30	7	.215
Jackson Ferris	2	3	3.38	18	18	0	56.0	35	22	21	1	33	77	15	1.21	3	.179
Landon Ginn	2	0	4.66	6	0	0	9.2	11	7	5	0	7	5	2	1.86	1	.314
Stephen Gonsalves	0	1	3.00	3	0	0	3.0	1	1	1	0	2	4	1	1.00	1	.111
Angel Gonzalez	2	1	3.46	20	0	5	26.0	22	13	10	0	10	35	5	1.23	3	.224
Saul Gonzalez	2	1	2.67	15	0	7	27.0	24	8	8	1	6	29	4	1.11	3	.240
Drew Gray	0	3	4.23	11	11	0	27.2	19	13	13	0	23	45	7	1.52	3	.196
Dominic Hambley	0	1	10.29	3	0	0	7.0	7	10	8	0	11	8	1	2.57	1	.259
Angel Hernandez	2	2	4.14	32	0	0	54.1	42	29	25	1	45	79	11	1.60	4	.220
Jordan Holloway	2	0	1.69	4	0	0	5.1	2	1	1	0	3	9	1	0.94	0	.111
Cade Horton	0	0	1.26	4	4	0	14.1	8	2	2	1	4	21	0	0.84	0	.157
Nick Hull	6	3	4.30	18	15	1	75.1	58	42	36	4	34	77	6	1.22	7	.212
Grant Kipp	3	7	3.24	18	17	0	77.2	71	35	28	5	26	80	7	1.25	10	.247
Scott Kobos	1	0	2.79	8	0	1	9.2	8	3	3	1	3	13	0	1.14	0	.222
Scarlyn Lebron	3	1	6.36	23	0	2	46.2	49	35	33	4	22	40	8	1.52	2	.272
Brailyn Marquez	0	0	0.00	2	0	0	2.1	1	1	0	0	2	4	0	1.29	0	.125
Luis Martinez-Gomez	0	1	20.25	3	0	0	4.0	5	9	9	1	7	4	3	3.00	1	.313
Brody McCullough	5	2	2.86	12	12	0	50.1	29	18	16	3	17	74	2	0.91	1	.166
Gregori Montano	0	0	7.88	7	0	2	8.0	9	9	7	0	8	10	1	2.13	0	.273
Grayson Moore	0	1	11.37	4	0	0	6.1	7	8	8	0	3	6	1	1.58	1	.280
Koen Moreno	7	2	2.90	26	6	0	71.1	55	25	23	5	57	79	5	1.57	6	.224
Branden Noriega	0	1	9.42	7	1	0	14.1	15	16	15	1	24	21	1	2.72	0	.273
Johzan Oquendo	5	1	2.19	21	0	5	37.0	15	10	9	0	27	54	5	1.14	1	.121
Eligio Paredes	1	0	4.67	6	0	0	17.1	15	9	9	1	8	24	1	1.33	0	.234
Kenyi Perez	0	0	11.05	10	0	0	14.2	12	20	18	2	30	18	12	2.86	1	.226
Starlyn Pichardo	7	1	4.28	24	0	0	40.0	30	25	19	2	29	52	11	1.48	2	.205
Malcom Quintero	0	0	20.25	2	0	0	1.1	3	3	3	0	3	1	0	4.50	0	.429
Erian Rodriguez	5	6	6.49	26	3	0	69.1	71	54	50	5	45	74	6	1.67	4	.267
Jose Romero	3	1	2.77	28	0	3	48.2	35	17	15	3	23	68	10	1.19	1	.193
Luis Rujano	0	4	4.10	19	9	0	52.2	49	26	24	3	34	56	8	1.58	4	.246
Marino Santy	3	2	3.12	22	16	0	75.0	53	38	26	1	59	100	8	1.49	6	.196
Felix Stevens	0	0	13.50	1	0	0	0.2	1	1	1	0	1	0	0	3.00	0	.333
Kevin Valdez	3	3	3.46	12	7	0	39.0	21	16	15	2	25	37	8	1.18	3	.157
Didier Vargas	0	0	4.50	1	0	1	2.0	1	1	1	0	1	3	0	1.00	0	.143
TEAM TOTALS	75	55	4.07	130	130	32	1124.0	880	582	508	52	711	1369	179	1.42	81	.216



2022 Cubs' second-round pick Jackson Ferris started the most games for the Pelicans in 2023 with 18. (Larry Kave/ Myrtle Beach Pelicans) 2023 in Review



2023 HOME STATISTICS

				2 11 1												
PLAYER	G	AB	R	н	2B	3B	HR	RBI	BB	so	SB	CS	BA	OBP	SLG	OPS
David Avitia	13	35	8	10	3	0	1	8	5	12	0	1	.286	.372	.457	.829
Moises Ballesteros	31	100	15	27	6	0	2	11	27	14	4	1	.270	.423	.390	.813
Brett Bateman	16	54	15	16	2	0	0	5	16	8	8	1	.296	.465	.333	.798
Michael Carico	2	6	1	1	0	0	1	2	1	1	0	0	.167	.375	.667	1.042
Parker Chavers	43	147	21	31	3	1	4	24	22	43	11	3	.211	.326	.327	.653
Jefferson Encarnacion	17	59	11	12	1	2	1	6	7	24	0	0	.203	.288	.339	.627
Leonel Espinoza	6	21	3	4	1	0	0	4	2	6	1	0	.190	.261	.238	.499
Miguel Fabrizio	15	55	1	8	2	0	0	4	0	22	2	1	.145	.145	.182	.327
Christian Franklin	5	17	4	2	0	0	0	1	4	7	1	0	.118	.348	.118	.466
Reivaj Garcia	44	175	29	50	7	2	0	13	12	37	10	5	.286	.326	.349	.675
Andy Garriola	49	176	16	39	10	0	4	25	10	41	5	1	.222	.277	.347	.624
Cristian Hernandez	54	181	23	47	7	1	2	21	18	51	17	2	.260	.335	.343	.678
Brian Kalmer	17	64	17	24	3	0	7	27	5	17	0	0	.375	.417	.750	1.167
Jonathan Long	15	56	10	15	2	0	6	11	5	15	0	0	.268	.328	.625	.953
Ismael Mena	28	98	11	21	2	2	1	4	11	32	5	3	.214	.294	.306	.600
Juan Mora	23	80	10	21	5	1	0	13	7	14	4	4	.263	.326	.350	.676
Cristian More	7	26	2	2	0	0	0	0	0	7	1	1	.077	.077	.077	.154
Rafael Morel	50	176	33	46	6	0	4	18	25	44	10	5	.261	.364	.364	.728
Christian Olivo	1	2	0	0	0	0	0	1	1	1	0	0	.000	.250	.000	.250
Miguel Pabon	38	125	11	19	3	0	0	8	11	35	0	0	.152	.234	.176	.410
Reginald Preciado	12	34	3	5	0	1	0	2	2	6	1	0	.147	.189	.206	.395
Malcom Quintero	10	23	3	7	0	0	1	3	4	4	0	0	.304	.429	.435	.864
Pedro Ramirez	52	171	29	53	9	3	5	29	24	40	9	4	.310	.402	.485	.887
Jefferson Rojas	36	133	24	41	6	0	2	19	13	25	5	3	.308	.382	.398	.780
Yeison Santana	3	11	1	3	0	0	0	0	0	4	0	0	.273	.273	.273	.767
Felix Stevens	26	85	12	20	2	1	4	11	13	31	2	1	.235	.343	.424	.767
TEAM TOTALS	66	2110	313	524	80	14	45	270	245	541	96	35	.248	.333	.364	.697

2023 PELICANS BATTING TOTALS AT HOME





2023 in Review 📡



2023 HOME STATISTICS

2023 PELICANS PITCHING TOTALS AT HOME

PLAYER	w	L	ERA	G	GS	SV	IP	н	R	ER	HR	BB	so	WP	AVG
Jack Aldrich	0	0	0.00	2	0	1	1.2	2	0	0	0	0	4	0	.333
Michael Arias	0	2	0.82	5	5	0	22.0	10	2	2	0	8	37	2	.133
Sam Armstrong	2	0	5.79	5	0	0	9.1	8	6	6	0	3	6	2	.229
Garrett Brown	0	0	4.15	3	0	2	4.1	4	2	2	0	4	7	2	.235
Yovanny Cabrera	1	1	1.87	15	0	1	33.2	22	14	7	2	16	39	8	.188
Jackson Ferris	1	1	2.01	9	9	0	31.1	17	7	7	1	15	33	6	.160
Landon Ginn	1	0	4.76	4	0	0	5.2	8	5	3	0	5	3	1	.348
Stephen Gonsalves	0	0	0.00	1	0	0	1.0	0	0	0	0	0	1	0	.000
Angel Gonzalez	0	1	4.50	9	0	2	14.0	11	7	7	0	6	18	5	.220
Saul Gonzalez	1	1	2.77	6	0	2	13.0	11	4	4	1	4	17	3	.224
Drew Gray	0	2	4.40	6	6	0	14.1	9	7	7	0	14	21	4	.180
Dominic Hambley	0	1	13.50	2	0	0	4.0	3	6	6	0	8	6	1	.214
Angel Hernandez	2	2	3.38	17	0	0	29.1	21	14	11	1	24	37	3	.212
Jordan Holloway	0	0	3.86	2	0	0	2.1	2	1	1	0	0	5	1	.222
Cade Horton	0	0	0.00	1	1	0	4.0	0	0	0	0	3	7	0	.000
Nick Hull	3	1	1.21	8	7	1	37.1	18	7	5	1	11	43	4	.144
Grant Kipp	0	3	2.54	9	9	0	39.0	34	17	11	3	17	43	3	.238
Scott Kobos	1	0	6.23	4	0	0	4.1	5	3	3	1	1	6	0	.294
Scarlyn Lebron	2	1	5.26	11	0	1	25.2	22	16	15	2	11	25	3	.239
Luis Martinez-Gomez	0	1	15.43	2	0	0	2.1	1	4	4	1	5	4	2	.125
Brody McCullough	3	1	0.99	6	6	0	27.1	11	5	3	0	10	45	2	.120
Gregori Montano	0	0	9.82	3	0	0	3.2	4	5	4	0	5	5	0	.286
Grayson Moore	0	1	16.62	3	0	0	4.1	7	8	8	0	3	3	1	.368
Koen Moreno	3	0	4.05	12	2	0	33.1	26	16	15	3	25	37	1	.222
Branden Noriega	0	1	7.45	5	1	0	9.2	7	9	8	1	20	11	1	.212
Johzan Oquendo	4	1	2.87	9	0	2	15.2	7	6	5	0	16	26	4	.127
Eligio Paredes	1	0	5.68	4	0	0	12.2	12	8	8	1	7	15	1	.250
Kenyi Perez	0	0	9.00	6	0	0	9.0	6	9	9	1	17	9	7	.194
Starlyn Pichardo	3	1	2.86	13	0	0	22.0	13	10	7	1	14	24	6	.169
Malcom Quintero	0	0	9.00	1	0	0	1.0	2	1	1	0	1	1	0	.400
Erian Rodriguez	4	2	4.73	14	3	0	40.0	37	21	21	2	25	46	3	.248
Jose Romero	2	0	2.08	14	0	2	26.0	14	8	6	2	11	33	7	.157
Luis Rujano	0	2	4.44	10	4	0	24.1	23	12	12	0	17	24	6	.256
Marino Santy	2	1	2.09	12	10	0	43.0	29	18	10	0	29	55	4	.187
Felix Stevens	0	0	13.50	1	0	0	0.2	1	1	1	0	1	0	0	.333
Kevin Valdez	2	1	2.55	5	3	0	17.2	8	5	5	1	7	15	3	.133
Didier Vargas	0	0	4.50	1	0	1	2.0	1	1	1	0	1	3	0	.143
TEAM TOTALS	38	28	3.43	66	66	15	591.0	416	265	225	25	364	714	96	.199





Left-handed starter Marino Santy was a dominant force at home, with a 2.09 ERA through 43 innings. Santy threw a rainshortened five-inning no-hitter against the Columbia Fireflies on July 23rd at Pelicans Ballpark. (Larry Kave/Myrtle Beach Pelicans)

2023 ROAD STATISTICS

2023 PELICANS BATTING TOTALS ON THE ROAD

	_												_			
PLAYER	G	AB	R	н	2B	3B	HR	RBI	BB	so	SB	CS	BA	OBP	SLG	OPS
David Avitia	15	49	5	6	1	0	0	1	3	22	0	0	.122	.204	.143	.347
Moises Ballesteros	25	97	13	27	6	0	6	21	13	16	1	0	.278	.360	.526	.886
Brett Bateman	13	50	8	15	1	0	0	11	8	11	3	0	.300	.390	.320	.710
Michael Carico	1	1	0	1	0	0	0	0	0	0	0	0	1.000	1.000	1.000	2.000
Parker Chavers	33	128	28	38	6	1	7	30	11	36	10	2	.297	.359	.523	.882
Jefferson Encarnacion	20	66	10	16	3	0	1	5	11	21	1	0	.242	.359	.333	.692
Leonel Espinoza	7	26	3	2	0	0	0	0	0	9	1	1	.077	.143	.077	.220
Miguel Fabrizio	12	41	7	13	2	0	1	8	3	13	1	1	.317	.378	.439	.817
Christian Franklin	6	25	4	8	3	1	1	6	1	7	3	0	.320	.393	.640	1.033
Reivaj Garcia	48	191	43	62	14	1	3	28	29	34	11	3	.325	.411	.455	.866
Andy Garriola	54	206	27	47	13	0	8	35	9	41	6	2	.228	.281	.408	.689
Cristian Hernandez	52	204	23	39	5	2	2	19	21	67	10	3	.191	.272	.265	.537
Brian Kalmer	15	56	5	19	2	2	3	13	8	11	0	1	.339	.431	.607	1.038
Jonathan Long	8	21	1	5	1	0	0	1	6	3	0	0	.238	.484	.286	.770
Ismael Mena	28	114	16	29	3	2	2	12	1	22	8	2	.254	.261	.368	.629
Juan Mora	17	64	8	19	2	0	3	13	4	11	4	2	.297	.347	.469	.816
Cristian More	10	31	7	8	0	0	0	4	7	10	5	1	.258	.395	.258	.653
Rafael Morel	44	158	30	42	4	0	3	12	25	50	6	4	.266	.373	.348	.721
Miguel Pabon	45	151	25	46	11	1	1	17	16	35	3	1	.305	.376	.411	.787
Reginald Preciado	15	47	5	8	1	0	0	1	3	17	2	0	.170	.250	.191	.441
Malcom Quintero	9	25	7	3	1	0	1	2	7	10	2	0	.120	.353	.280	.633
Pedro Ramirez	52	183	24	41	10	0	3	25	25	31	8	3	.224	.318	.328	.646
Jefferson Rojas	34	139	24	32	8	1	5	12	10	36	8	1	.230	.310	.410	.720
Yeison Santana	2	7	1	4	1	1	0	3	0	0	0	1	.571	.571	1.000	1.571
Felix Stevens	28	102	18	34	8	0	9	22	11	36	2	1	.333	.410	.676	1.086
TEAM TOTALS	64	2182	342	564	106	12	59	301	232	549	95	29	.258	.340	.399	.739

2021 seventh-round pick out of Coastal Carolina Parker Chavers played 33 games on the road for the Pelicans in 2023 with seven home runs and a batting average of .297. (Larry Kave/Myrtle Beach Pelicans)





2023 ROAD STATISTICS

PLAYER	w	L	ERA	G	GS	sv	IP	н	R	ER	HR	BB	so	WP	AVG
Jack Aldrigh	2	0	7.71	4	0	0	4.2	6	6	4	0	7	5	4	.316
Michael Arias	1	2	4.43	6	6	0	20.1	14	10	10	1	17	27	4	.197
Sam Armstrong	0	0	4.15	3	0	0	4.1	3	2	2	0	5	4	1	.214
Garrett Brown	0	0	0.00	1	0	0	2.0	3	0	0	0	1	3	0	.375
Yovanny Cabrera	5	2	4.23	12	0	1	27.2	24	13	13	2	18	30	6	.247
Jackson Ferris	1	2	5.11	9	9	0	24.2	18	15	14	0	18	44	9	.200
Landon Ginn	1	0	4.50	2	0	0	4.0	3	2	2	0	2	2	1	.250
Stephen Gonsalves	0	1	4.50	2	0	0	2.0	1	1	1	0	2	3	1	.16
Angel Gonzalez	2	0	2.25	11	0	3	12.0	11	6	3	0	4	17	0	.229
Saul Gonzalez	1	0	2.57	9	0	5	14.0	13	4	4	0	2	12	1	.255
Drew Gray	0	1	4.05	5	5	0	13.1	10	6	6	0	9	24	3	.21
Dominic Hambley	0	0	6.00	1	0	0	3.0	4	4	2	3	2	2	0	.30
Angel Hernandez	0	0	5.04	15	0	0	25.0	21	15	14	0	21	42	8	.22
Jordan Holloway	2	0	0.00	2	0	0	3.0	0	0	0	0	3	4	0	.00
Cade Horton	0	0	1.74	3	3	0	10.1	8	2	2	1	1	14	0	.20
Nick Hull	3	2	7.34	10	8	0	38.0	40	35	31	3	23	34	2	.27
Grant Kipp	3	4	3.96	9	8	0	38.2	37	18	17	2	9	37	4	.25
Scott Kobos	0	0	0.00	4	0	1	5.1	3	0	0	0	2	7	0	.15
Scarlyn Lebron	1	0	7.71	12	0	1	21.0	27	19	18	2	11	15	5	.30
Brailyn Marquez	0	0	0.00	2	0	0	2.1	1	1	0	0	2	4	0	.12
Luis Martinez-Gomez	0	0	27.00	1	0	0	1.2	4	5	5	0	2	0	1	.50
Brody McCullough	2	1	5.09	6	6	0	23.0	18	13	13	3	7	29	0	.21
Gregori Montano	0	0	6.23	4	0	2	4.1	5	4	3	0	3	5	1	.26
Grayson Moore	0	0	0.00	1	0	0	2.0	0	0	0	0	0	3	0	.00
Koen Moreno	4	2	1.89	14	4	0	38.0	29	9	8	2	32	42	4	.22
Branden Noriega	0	0	13.50	2	0	0	4.2	8	7	7	0	4	10	0	.36
Johzan Oquendo	1	0	1.69	13	0	3	21.1	8	4	4	0	11	28	1	.11
Eligio Paredes	0	0	1.93	2	0	0	4.2	3	1	1	0	1	9	0	.18
Kenyi Perez	0	0	14.29	5	0	0	5.2	6	11	9	1	13	9	5	.27
Starlyn Pichardo	4	0	6.00	11	0	0	18.0	17	15	12	1	15	28	5	.24
Malcom Quintero	0	0	54.00	1	0	0	0.1	1	2	2	0	2	0	0	.50
Erian Rodriguez	1	4	8.90	12	0	0	29.1	34	33	29	3	20	28	3	.29
Jose Romero	1	1	3.57	14	0	1	22.2	21	9	9	1	12	35	3	.22
Luis Rujano	0	2	3.81	9	5	0	28.1	26	14	12	3	17	32	2	.23
Marino Santy	1	1	4.50	10	6	0	32.0	24	20	16	1	30	45	4	.20
Kevin Valdez	1	2	4.22	7	4	0	21.1	13	11	10	1	18	22	5	.17
TEAM TOTALS	37	27	4.78	64	64	17	533.0	464	317	283	27	347	655	83	.23





Right-hander Koen Moreno thrived as a starter and reliever for the Pelicans in 2023, holding down a 1.89 ERA on the road through 14 appearances. (Larry Kave/Myrtle Beach Pelicans)



2023 VS. RHP/LHP STATISTICS

2023 in Review

PLAYER	AB	G	н	2B	3B	HR	RBI	BB	so	HBP	GIDP	BA	OBP	SLG	OPS
David Avitia	65	26	13	2	0	1	6	5	25	3	0	.200	.280	.277	.557
Moises Ballesteros	164	55	47	9	0	8	31	36	21	0	3	.287	.409	.488	.897
Brett Bateman	88	29	25	3	0	0	12	23	16	0	0	.284	.432	.318	.750
Michael Carico	5	3	2	0	0	1	2	0	1	1	0	.400	.500	1.000	1.500
Parker Chavers	236	75	62	9	2	10	50	29	62	2	1	.263	.347	.445	.792
Jefferson Encarnacion	106	36	25	4	2	2	11	16	34	1	2	.236	.341	.368	.709
Leonel Espinoza	36	13	6	1	0	0	4	2	10	2	2	.167	.250	.194	.444
Miguel Fabrizio	88	26	18	4	0	1	11	2	32	0	3	.205	.222	.284	.506
Christian Franklin	34	11	8	2	1	1	7	4	11	3	4	.235	.366	.441	.807
Reivaj Garcia	299	88	93	19	3	2	34	38	56	0	2	.311	.383	.415	.798
Andy Garriola	307	99	66	19	0	7	39	13	69	11	8	.215	.269	.345	.614
Cristian Hernandez	318	102	73	10	3	2	33	32	102	4	5	.230	.306	.299	.605
Brian Kalmer	100	32	31	5	2	6	28	12	26	2	2	.310	.391	.580	.971
Jonathan Long	66	23	18	3	0	5	10	7	14	4	1	.273	.377	.545	.922
Ismael Mena	177	55	40	3	4	3	15	11	45	0	0	.226	.271	.339	.610
Juan Mora	117	37	31	5	1	3	22	9	21	4	2	.265	.328	.402	.730
Cristian More	47	16	10	0	0	0	4	6	12	0	0	.213	.302	.213	.515
Rafael Morel	276	92	76	9	0	5	20	44	76	3	4	.275	.381	.362	.743
Christian Olivo	2	1	0	0	0	0	1	1	1	0	0	.000	.250	.000	.250
Miguel Pabon	220	78	48	12	1	0	17	18	59	4	7	.218	.287	.282	.569
Reginald Preciado	66	24	10	1	1	0	3	4	19	1	0	.152	.208	.197	.405
Malcom Quintero	39	17	8	1	0	1	4	10	11	2	1	.205	.392	.308	.700
Pedro Ramirez	293	101	79	17	3	6	44	45	57	4	7	.270	.370	.410	.780
Jefferson Rojas	224	69	59	10	1	7	29	18	52	10	7	.263	.343	.411	.754
Yeison Santana	14	4	6	1	0	0	2	0	4	0	0	.429	.429	.500	.929
Felix Stevens	158	53	47	7	1	11	30	21	57	2	2	.297	.385	.563	.948
TEAM TOTALS	3545	129	901	156	25	82	469	406	893	63	63	.254	.339	.382	.721

PLAYER	AB	G	н	2B	3B	HR	RBI	BB	so	HBP	GIDP	BA	OBP	SLG	OPS
David Avitia	19	12	3	2	0	0	3	3	9	0	0	.158	.273	.263	.536
Moises Ballesteros	33	23	7	3	0	0	1	4	9	1	0	.212	.316	.303	.619
Brett Bateman	16	11	6	0	0	0	4	1	3	1	1	.375	.421	.375	.796
Michael Carico Parker Chavers	2 39	2 28	0 7	0	0	0	0 4	1 4	0 17	0 3	0	.000 .179	.333 .304	.000 .256	.333 .560
Jefferson Encarnacion	19	16	3	0	0	0	0	2	11	0	1	.158	.238	.158	.396
Leonel Espinoza	11	7	0	0	0	0	0	0	5	0	3	.000	.000	.000	.000
Miguel Fabrizio	8	8	3	0	0	0	1	1	3	1	0	.375	.500	.375	.875
Christian Franklin	8	8	2	1	0	0	0	1	3	1	0	.250	.400	.375	.775
Reivaj Garcia	67	40	19	2	0	1	7	3	15	1	1	.284	.319	.358	.677
Andy Garriola	75	47	20	4	0	5	21	6	13	0	1	.267	.321	.520	.841
Cristian Hernandez	67	47	13	2	0	2	7	7	16	1	4	.194	.280	.313	.593
Brian Kalmer	20	14	12	0	0	4	12	1	2	0	1	.600	.591	1.200	1.791
Jonathan Long	11	10	2	0	0	1	2	4	4	0	0	.182	.400	.455	.855
Ismael Mena	35	23	10	2	0	0	1	1	9	0	0	.286	.306	.343	.649
Juan Mora	27	14	9	2	0	0	4	2	4	0	1	.333	.367	.407	.774
Cristian More	10	8	0	0	0	0	0	1	5	0	0	.000	.091	.000	.091
Rafael Morel	58	38	12	1	0	2	10	6	18	3	1	.207	.309	.328	.637
Miguel Pabon	56	44	17	2	0	1	8	9	11	1	0	.304	.403	.393	.796
Reginald Preciado	15	12	3	0	0	0	0	1	4	1	0	.200	.294	.200	.494
Malcom Quintero	9	8	2	0	0	1	1	1	3	1	0	.222	.364	.556	.920
Pedro Ramirez	61	47	15	2	0	2	10	4	14	1	2	.246	.299	.377	.676
Jefferson Rojas	48	31	14	4	0	0	2	5	9	0	0	.292	.358	.375	.733
Yeison Santana	4	2	1	0	1	0	1	0	0	0	1	.250	.250	.750	1.000
Felix Stevens	29	22	7	3	0	2	3	3	10	2	0	.241	.353	.552	.905
TEAM TOTALS	747	66	187	30	1	22	102	71	197	18	17	.250	.327	.382	.709

2023 VS. RHB/LHB STATISTICS

2023 PELICANS vs. RHB

PLAYER	AVG	AB	н	2B	3B	HR	HB	BB	so	OBP	SLO
Jack Aldrich	.400	15	6	1	0	0	0	2	6	.444	.46
Michael Arias	.128	78	10	3	1	1	1	14	38	.269	.23
Sam Armstrong	.167	30	5	0	1	0	3	2	8	.286	.23
Garrett Brown	.556	9	5	2	0	0	0	4	1	.692	.77
Yovanny Cabrera	.186	118	22	5	1	2	5	16	42	.309	.29
Jackson Ferris	.150	127	19	4	1	1	6	25	47	.313	.22
Landon Ginn	.529	17	9	2	0	0	0	3	4	.600	.64
Stephen Gonsalves	.125	8	1	1	0	0	0	2	4	.300	.25
Angel Gonzalez	.128	47	6	2	0	0	2	3	20	.212	.17
Saul Gonzalez	.157	51	8	0	0	1	0	3	23	.196	.21
Drew Gray	.175	63	11	1	0	0	2	18	29	.373	.19
Dominic Hambley	.308	13	4	0	0	0	2	4	3	.500	.30
Angel Hernandez	.198	111	22	4	0	1	1	33	49	.378	.26
Jordan Holloway	.200	10	2	0	0	0	1	3	5	.429	.20
Cade Horton	.160	25	4	1	0	0	0	3	10	.250	.20
Nick Hull	.199	146	29	3	0	3	4	15	46	.291	.28
Grant Kipp	.224	147	33	2	2	4	1	13	46	.292	.34
Scott Kobos	.217	23	5	1	0	1	1	2	7	.308	.39
Scarlyn Lebron	.243	103	25	2	0	3	4	10	24	.328	.35
Brailyn Marquez	.000	3	0	0	0	0	1	2	1	.500	.00
Luis Martinez-Gomez	.375	8	3	0	0	1	0	4	2	.583	.75
Brody McCullough	.124	89	11	3	0	3	0	8	49	.192	.25
Gregori Montano	.318	22	7	1	0	0	3	4	8	.483	.36
Grayson Moore	.400	10	4	1	0	0	1	1	1	.500	.50
Koen Moreno	.168	125	21	1	0	2	2	36	48	.358	.22
Branden Noriega	.306	36	11	4	0	1	2	9	11	.468	.50
Johzan Oquendo	.078	64	5	1	0	0	2	12	33	.241	.09
Eligio Paredes	.220	41	9	1	0	1	1	4	15	.304	.31
Kenyi Perez	.250	28	7	1	0	1	7	16	9	.588	.39
Starlyn Pichardo	.232	82	19	3	0	2	1	15	30	.357	.34
Malcom Quintero	.400	5	2	1	0	0	0	0	1	.400	.60
Erian Rodriguez	.302	139	42	12	4	2	4	22	40	.412	.48
Jose Romero	.192	99	19	5	0	2	5	8	40	.286	.30
Luis Rujano	.262	107	28	5	2	1	4	12	31	.355	.37
Marino Santy	.178	174	31	7	0	1	5	40	67	.347	.23
Felix Stevens	.000	1	0	0	0	0	0	0	0	.000	.00
Kevin Valdez	.164	73	12	1	0	1	3	7	21	.265	.21
Didier Vargas	.200	5	1	0	1	0	0	1	2	.333	.60
TEAM TOTALS	.203	2252	458	81	13	35	74	376	821	.334	.29



2023 VS. RHB/LHB STATISTICS

2023 PELICANS vs. LHB

PLAYER	AVG	АВ	н	2B	3B	HR	НВ	BB	so	ОВР	SLG
Jack Aldrich	.200	10	2	0	0	0	3	5	3	.526	.200
Michael Arias	.206	68	14	2	0	0	0	11	26	.316	.235
Sam Armstrong	.316	19	6	1	0	0	0	6	2	.480	.368
Garrett Brown	.125	16	2	0	0	0	0	1	9	.176	.125
Yovanny Cabrera	.250	96	24	3	0	2	0	18	27	.356	.344
Jackson Ferris	.232	69	16	4	1	0	0	8	30	.312	.319
Landon Ginn	.111	18	2	1	0	0	0	4	1	.261	.167
Stephen Gonsalves	.000	1	0	0	0	0	0	0	0	.000	.000
Angel Gonzalez	.314	51	16	0	1	0	0	7	15	.383	.353
Saul Gonzalez	.327	49	16	4	1	0	1	3	6	.377	.449
Drew Gray	.235	34	8	0	1	0	3	5	16	.381	.294
Dominic Hambley	.214	14	3	0	0	0	0	7	5	.476	.214
Angel Hernandez	.250	80	20	2	0	0	2	12	30	.347	.275
Jordan Holloway	.000	8	0	0	0	0	0	0	4	.000	.000
Cade Horton	.154	26	4	0	0	1	0	1	11	.185	.269
Nick Hull	.228	127	29	6	1	1	1	19	31	.327	.315
Grant Kipp	.271	140	38	12	2	1	3	13	34	.344	.407
Scott Kobos	.231	13	3	0	0	0	0	1	6	.286	.231
Scarlyn Lebron	.312	77	24	8	1	1	0	12	16	.396	.481
Brailyn Marquez	.200	5	1	0	0	0	0	0	3	.200	.200
Luis Martinez-Gomez	.250	8	2	0	1	0	1	3	2	.500	.500
Brody McCullough	.209	86	18	4	0	0	1	9	25	.286	.256
Gregori Montano	.182	11	2	0	0	0	1	4	2	.438	.182
Grayson Moore	.200	15	3	0	1	0	0	2	5	.294	.333
Koen Moreno	.283	120	34	8	3	3	4	21	31	.404	.475
Branden Noriega	.211	19	4	1	1	0	1	15	10	.571	.368
Johzan Oquendo	.167	60	10	2	0	0	0	15	21	.333	.200
Eligio Paredes	.261	23	6	1	1	0	1	4	9	.393	.391
Kenyi Perez	.200	25	5	0	0	1	0	14	9	.475	.320
Starlyn Pichardo	.172	64	11	2	2	0	1	14	22	.329	.266
Malcom Quintero	.500	2	1	0	0	0	0	3	0	.800	.500
Erian Rodriguez	.228	127	29	1	2	3	5	23	34	.368	.339
Jose Romero	.195	82	16	2	1	1	3	15	28	.340	.280
Luis Rujano	.228	92	21	5	0	2	2	22	25	.388	.348
Marino Santy	.229	96	22	3	0	0	7	19	33	.387	.260
Felix Stevens	.500	2	1	1	0	0	0	1	0	.667	1.000
Kevin Valdez	.148	61	9	2	0	1	2	18	16	.354	.230
Didier Vargas	.000	2	0	0	0	0	0	0	1	.000	.000
TEAM TOTALS	.232	1816	422	75	20	17	42	335	548	.360	.324



2023_ Fl L ROSTER

PLAYER	No.	В	т нт	WT	BORN	BIRTHPLACE
Pitchers	#	В	T Ht	Wt	DoB	Birthplace
Aldrich, Jack	19	L	L 5′11	204	6/12/1999	Oak Park, CA
Arias, Michael	6	R	R 6'0	155	11/15/2001	Santo Domingo, Dominican Republic
Armstrong, Sam	12	R	R 6'2	245	9/26/2000	Newton, NJ
Brown, Garrett	30	L	R 6′7	218	11/6/1999	Stockbridge, GA
Cabrera, Yovanny	33	R	R 6'2	180	3/22/2001	Santiago, Dominican Republic
Ferris, Jackson	44	L	L 6'4	195	1/15/2004	Winston-Salem, NC
Ginn, Landon	55	S	R 6′3	200	7/19/2001	Goldsboro, NC
Gonsalves, Stephen	29	L	L 6′5	218	7/8/1994	San Diego, CA
Gonzalez, Angel	27	R	R 6′2	175	8/26/2002	Manati, Puerto Rico
Gonzalez, Saul	21	R	R 6′7	235	12/28/1999	Cidra, Puerto Rico
Gray, Drew	32	L	L 6′3	190	5/9/2003	Richmond Heights, MO
Hambley, Dominic	48	R	R 6′2	230	4/24/2003	Victoria, BC, Canada
Hernandez, Angel	56	L	L 6'2	180	5/6/2000	Ciudad Bolivar, Venezuela
Holloway, Jordan	29	R	R 6'6	230	6/13/1996	Arvada, CO
Horton, Cade	9	R	R 6′1	211	8/20/2001	Oklahoma City, OK
Hull, Nick	51	R	R 6′0	205	8/21/1999	Edmonds, WA
Kipp, Grant	16	R	R 6′6	220	11/11/1999	Dallas, TX
Kobos, Scott	6	L	L 6′2	200	8/3/1997	Charlotte, NC
Leboron, Scarlyn	19	R	R 6′3	178	1/2/2002	Las Matas de Farfan, Dominican Republi
Marquez, Brailyn	12	L	L 6′4	185	1/30/1999	Santo Domingo, Dominican Republic
Martinez-Gomez, Luis	51	R	R 6′2	178	5/27/2003	Pomona, CA
McCullough, Brody	30	R	R 6′4	205	6/30/2000	Lexington, NC
Montano, Gregori	8	R	R 5′11	175	8/18/1999	La Vega, Dominican Republic
Moore, Grayson	38	S	R 6′3	215	7/9/2001	Longwood, FL
Moreno, Koen	15	R	R 6′2	170	8/1/2001	Cary, NC
Noriega, Branden	54	L	L 6'2	180	7/9/2001	Miami, FL
Oquendo, Johzan	52	R	R 6′2	180	1/6/2001	Santruce, Puerto Rico
Paredes, Eligio	27	R	R 6′1	190	7/10/2002	La Romana, Dominican Republic
Perez, Kenyi	48	R	R 6′2	165	8/9/2001	Tamayo, Dominican Republic
Pichardo, Starlyn	57	R	R 6′0	175	1/12/2004	Santiago, Dominican Republic
Rodriguez, Erian	40	R	R 6′3	190	11/23/2001	Panama City, Panama
Romero, Jose	45	R	R 5'10	185	4/20/2001	Santa Barbara, Venezuela
Rujano, Luis	49	R	R 6′4	200	4/22/2003	Valencia, Venezuela
Santy, Marino	53	L	L 5′11	170	3/4/2002	Santo Domingo, Dominican Republic
Valdez, Kevin	35	R	R 6′4	185		Santo Domingo, Dominican Republic
Vargas, Didier	25	R	L 6'0	175	3/13/1999	San Miguelito, Panama
Catchers	#	В	T Ht	Wt	DoB	Birth Place
Avitia, David	25	R	R 5′9	205	9/20/1998	Phoenix, AZ
Ballesteros, Moises	12	L	R 5′7	195	11/8/2003	Los Teques, Venezuela
Carico, Michael	16	L	R 6'0	190	9/4/2002	Winston-Salem, NC
Pabon, Miguel	13	R	R 5′9	165	8/30/2000	Toa Alta, Puerto Rico
Quintero, Malcom	34	S	R 5'10	165	7/29/2000	Petare, Venezuela
Infielders	#	В	THt	Wt	DoB	Birth Place
Fabrizio, Miguel	38	L	R 5′9	178	9/26/2000	Maiquetia, Venezuela
Garcia, Reivaj	22	S	R 5'9	175	8/12/2001	Navajoa, Sonora, Mexico
Hernandez, Cristian	1	R	R 6'1	175	12/13/2003	• • •
Kalmer, Brian	41	R	R 6'2	215	8/17/2000	Phoenix, AZ
Long, Jonathan	41	R	R 6'0	210	1/20/2002	Orange, CA
Mora, Juan	9	R	R 5'9	176	9/30/1999	Mazatlan, Sinaloa, Mexico
Preciado, Reginald	7	S	R 6'3	185	5/16/2003	Boqueron, Panama
Ramirez, Pedro	5	S	R 5'8	165	4/1/2004	Temblador, Venezuela
Rojas, Jefferson	54	R	R 5 8 R 5'10	150	4/25/2004	Puerto Plata, Dominican Republic
Nojas, Jeneison	54	N	K 3 10	130	+/25/2005	r dento Flata, Dominican Republic



2022 FULL ROSTER (cont.)

PLAYER	No.	В	т нт	WT	BORN	BIRTHPLACE
Infielders (cont.)						
Stevens, Felix	55	R	R 6'4	225	7/30/1999	Havana, Cuba
Outfielders	#	В	T Ht	Wt	DoB	Birth Place
Bateman, Brett	7	L	L 5'10	170	3/19/2002	St. Paul, MN
Chavers, Parker	34	L	R 5′9	185	7/25/1998	Montgomery, AL
Encarnacion, Jefferson	8	L	L 6'1	185	8/28/2001	Bajos de Haina, Dominican Republic
Espinoza, Leonel	52	R	R 6'0	165	4/7/2003	Caracas, Venezuela
Franklin, Christian	25	R	R 5'8	195	11/30/1999	Overland Park, KS
Garriola, Andy	17	R	R 6'3	235	12/15/1999	Pasadena, CA
Mena, Ismael	39	L	L 6'3	185	11/30/2002	Santo Domingo, Dominican Republic
More, Cristian	27	L	L 5'10	170	8/11/2001	Villa Clara, Cuba
Morel, Rafael	11	R	R 6'0	170	11/22/2001	Santiago, Dominican Republic
Olivo, Christian	8	R	R 5′9	168	10/29/2001	Bayamon, Puerto Rico



The Pelicans opening day roster featured 2022 first-round pick Cade Horton, along with top prospects Cristian Hernandez, Moises Ballesteros, and Pedro Ramirez. (Larry Kave/Myrtle Beach Pelicans)

2023 HIGHS AND LOWS

TEAM BATTING

Most runs, game
Fewest runs, game
Runs, inning
Hits, game
Hits, inning
Fewest hits, game
Doubles, game
Triples, game
Home runs, game
Home runs, inning
Stolen bases, game
Walks, game
Strikeouts, game
Most GIDP
Men left on base

15 (4/28 at Charleston) 0 (10x, 9/3 at Charleston) 8 (4th, 4/7 vs. Charleston) 15 (2x, 9/2 at Charleston) 6 (4x, 7th, 6/25 at Kannapolis) 2 (7/3 vs. Charleston) 6 (7/18 vs. Columbia) 2 (2x, 7/25 at Fredericksburg) 4 (7/9 at Augusta) 2 (7x, 3rd, 9/8 vs. Columbia) 6 (8/13 vs. Fayetteville) 11 (8/8 vs. Fayetteville) 15 (2x, 5/30 vs. Salem) 3 (3x, 9/8 vs. Columbia) 17 (2x, 8/22 vs. Kannapolis)

TEAM PITCHING

Most runs allowed, game Fewest runs allowed, game
Most hits allowed, game
Fewest hits allowed, game
Strikeouts, game
Walks, game
Walks, inning
Runs allowed, inning
Hits allowed, inning
Home runs allowed, game
Most pitchers used, game
Errors, game
Total double plays turned

16 (8/20 at Columbia) 0 (9x, 9/9 vs. Columbia) 15 (2x, 8/20 at Columbia) 0 (7/23 vs. Columbia) 19 (2x, 9/2 at Charleston) 13 (5/18 vs. Augusta) 5 (1st, 8/12 vs. Fayetteville) 8 (6th, 8/26 vs. Kannapolis) 6 (2x, 6th, 9/3 at Charleston) 3 (8/12 vs. Fayetteville) 6 (2x, 8/12 vs. Fayetteville) 5 (6/23 at Kannapolis) 4 (7/22 vs. Columbia)

MISCELLANEOUS

Longest winning streak
Longest losing streak
Most runs, both teams
Most hits, both teams
Most home runs, both teams
Consecutive games with a home run
Consecutive games without a home run
Consecutive games without an error
Consecutive games with an error
Longest game
Shortest nine-inning game
Largest margin of victory
Largest margin of defeat
Largest crowd, home
Largest crowd, road
Largest deficit overcome in win
Largest lead surrendered in loss
Comeback wins
Comeback wins (trailing by 3+)
Comeback wins (trailing by 4+)
Comeback wins (trailing by 5+)
Hottest Game
Coldest Game

7 (6/1-6/8) 5 (5/7-5/12) 24 (8/26 vs. Kannapolis) 28 (7/26 at Fredericksburg) 5 (7/9 at Augusta) 7 (8/20-8/27) 7 (5/24-5/31) 7 (8/27-9/5) 8 (4/20-4/28) 4:09 (8/22 vs. Kannapolis) 2:00 (4/13 at Lynchburg) 13 (4/28 at Charleston) 13 (8/20 at Columbia) 6,600 (2x, 7/3 vs. Charleston) 7,026 (5/6 at Columbia) 7 (5/18 vs. Augusta) 6 (5/3 at Columbia) 32 6 5 3 95° (8/20 at Columbia) 64° (4/7 vs. Charleston)



INDIVIDUAL BATTING

Runs, game	4 (Avitia, 7/18 vs. Columbia)
Hits, game	4 (7x, Long, 8/22 vs. Kannapolis)
RBI, game	7 (Chavers, 8/8 vs. Fayetteville)
Doubles, game	3 (2x, Garriola, 7/26 at Freder-
icksburg)	
Triples, game	1 (26x, Pabon, 9/3 at Charleston)
Home runs, game	2 (2x, Ramirez, 8/25 vs. Kannapo-
lis)	
Extra-base hits, game	4 (Garriola, 7/26 at Fredericks-
burg)	
Walks, game	3 (10x, Ramirez, 8/22 vs. Kannap-
olis)	
Strikeouts, game	5 (Hernandez, 4/28 at Charles-
ton)	
Stolen bases, game	3 (3x, Mena, 9/6 vs. Columbia)
Hitting streak	11 (2x, Mena, 8/2-8/18)
On-Base streak	27 (Chavers, 5/31-7/14)
Longest Multi-Hit streak	4 (4x, Bateman, 8/25-8/30)
INDIVIDUAL PITCHING	
	$C \cap (A_{11} \cup A_{12}) = \overline{Z}(A_{12} \cup A_{22})$
Most innings pitched, starter	6.0 (4x, Hull, 7/1 vs. Charleston)
Most innings pitched, reliever	4.0 (9x, Santy, 9/2 at Charleston)
Fewest innings pitched, starter	4.0 (9x, Santy, 9/2 at Charleston) 0.2 (3x, Gray, 8/12 vs. Fayette-
Fewest innings pitched, starter ville)	0.2 (3x, Gray, 8/12 vs. Fayette-
Fewest innings pitched, starter ville) Most strikeouts, starter	
Fewest innings pitched, starter ville) Most strikeouts, starter burg)	0.2 (3x, Gray, 8/12 vs. Fayette- 10 (Arias, 6/14 vs. Fredericks-
Fewest innings pitched, starter ville) Most strikeouts, starter burg) Most strikeouts, reliever	0.2 (3x, Gray, 8/12 vs. Fayette- 10 (Arias, 6/14 vs. Fredericks- 8 (Santy, 9/2 at Charleston)
Fewest innings pitched, starter ville) Most strikeouts, starter burg) Most strikeouts, reliever Most walks issued	0.2 (3x, Gray, 8/12 vs. Fayette- 10 (Arias, 6/14 vs. Fredericks-
Fewest innings pitched, starter ville) Most strikeouts, starter burg) Most strikeouts, reliever Most walks issued gusta)	0.2 (3x, Gray, 8/12 vs. Fayette- 10 (Arias, 6/14 vs. Fredericks- 8 (Santy, 9/2 at Charleston) 6 (2x, Hernandez, 5/18 vs. Au-
Fewest innings pitched, starter ville) Most strikeouts, starter burg) Most strikeouts, reliever Most walks issued gusta) Most hits allowed	0.2 (3x, Gray, 8/12 vs. Fayette- 10 (Arias, 6/14 vs. Fredericks- 8 (Santy, 9/2 at Charleston) 6 (2x, Hernandez, 5/18 vs. Au- 8 (Kipp, 7/14 vs. Carolina)
Fewest innings pitched, starter ville) Most strikeouts, starter burg) Most strikeouts, reliever Most walks issued gusta) Most hits allowed Most runs allowed	0.2 (3x, Gray, 8/12 vs. Fayette- 10 (Arias, 6/14 vs. Fredericks- 8 (Santy, 9/2 at Charleston) 6 (2x, Hernandez, 5/18 vs. Au- 8 (Kipp, 7/14 vs. Carolina) 8 (2x, Rujano, 9/1 at Charleston)
Fewest innings pitched, starter ville) Most strikeouts, starter burg) Most strikeouts, reliever Most walks issued gusta) Most hits allowed Most runs allowed Most earned runs allowed	0.2 (3x, Gray, 8/12 vs. Fayette- 10 (Arias, 6/14 vs. Fredericks- 8 (Santy, 9/2 at Charleston) 6 (2x, Hernandez, 5/18 vs. Au- 8 (Kipp, 7/14 vs. Carolina) 8 (2x, Rujano, 9/1 at Charleston) 8 (Rujano, 9/1 at Charleston)
Fewest innings pitched, starter ville) Most strikeouts, starter burg) Most strikeouts, reliever Most walks issued gusta) Most hits allowed Most runs allowed Most earned runs allowed Most home runs allowed	0.2 (3x, Gray, 8/12 vs. Fayette- 10 (Arias, 6/14 vs. Fredericks- 8 (Santy, 9/2 at Charleston) 6 (2x, Hernandez, 5/18 vs. Au- 8 (Kipp, 7/14 vs. Carolina) 8 (2x, Rujano, 9/1 at Charleston) 8 (Rujano, 9/1 at Charleston) 2 (2x, Rujano, 9/1 at Charleston)
Fewest innings pitched, starter ville) Most strikeouts, starter burg) Most strikeouts, reliever Most walks issued gusta) Most hits allowed Most runs allowed Most earned runs allowed Most home runs allowed Longest no-hit bid	0.2 (3x, Gray, 8/12 vs. Fayette- 10 (Arias, 6/14 vs. Fredericks- 8 (Santy, 9/2 at Charleston) 6 (2x, Hernandez, 5/18 vs. Au- 8 (Kipp, 7/14 vs. Carolina) 8 (2x, Rujano, 9/1 at Charleston) 8 (Rujano, 9/1 at Charleston)
Fewest innings pitched, starter ville) Most strikeouts, starter burg) Most strikeouts, reliever Most walks issued gusta) Most hits allowed Most runs allowed Most earned runs allowed Most home runs allowed	 0.2 (3x, Gray, 8/12 vs. Fayette- 10 (Arias, 6/14 vs. Fredericks- 8 (Santy, 9/2 at Charleston) 6 (2x, Hernandez, 5/18 vs. Au- 8 (Kipp, 7/14 vs. Carolina) 8 (2x, Rujano, 9/1 at Charleston) 8 (Rujano, 9/1 at Charleston) 2 (2x, Rujano, 9/1 at Charleston)



2023 TRANSACTIONS

2023 Opening Day Roster

RHP (13): Michael Arias, Yovanny Cabrera, Angel Gonzalez, Saul Gonzalez, Cade Horton, Nick Hull, Grant Kipp, Brody McCullough, Koen Moreno, Johzan Oquendo, Erian Rodriguez, Jose Romero, Kevin Valdez

LHP (4): Jack Aldrich, Angel Hernandez, Branden Noriega, Marino Santy

C (2): Moises Ballesteros, Miguel Pabon

Brett Bateman

Brian Kalmer

7/31

7/31

Added to the roster

Added to the roster

OF (4): Parker Chavers, Jefferson Encarnacion, Christian Franklin, Andy Garriola

PLAYER DATE TRANSACTION DATE TRANSACTION PLAYER Malcom Ouintero 4/6Placed on Development List Erian Rodriguez 8/3 Reactivared from Injured List Christian Franklin 4/25 Promoted to High-A South Bend Johzan Oquendo 8/3 Promoted to High-A South Bend 4/27 Assigned to Double-A Tennessee Cristian More Added to the roster Scott Kobos 8/6 Jack Aldrich 5/1 Placed on IL Marino Santy 8/6 Activated off Development List 5/1 8/7 Jackson Ferris Added to the roster Grant Kipp Promoted to High-A South Bend Rafael Morel 5/6 Placed on Injured List Jonathon Long 8/7 Added to the roster Cade Horton 5/9 Promoted to High-A South Bend Sam Armstrong 8/11 Added to the roster Juan Mora 5/9 Added to roster Nick Hull 8/12 Promoted to High-A South Bend Kevin Valdez 5/12 Placed on Injured List Eligio Paredes 8/12 Added to the roster Jose Romero 5/12 Placed on Injured List Yovanny Cabrera 8/15 Promoted to High-A South Bend Malcom Quintero 5/12 Reactived from Development List Parker Chavers 8/15 Promoted to High-A South Bend Dominic Hambley 5/12 Added to the roster Leonel Espinoza 8/15 Added to the roster Luis Rujano 5/12 Added to the roster Landon Ginn 8/16 Added to the roster Rafael Morel 5/13 Reactived from Injured List Kenvi Perez 8/22 Placed on Development List Pedro Ramirez Assigned to Arizona Complex League 5/13 David Avitia 8/24 Assigned to Arizona Complex League Jordan Holloway 5/19 Added to the roster for rehab asignment Michael Carico 8/24 Added to the roster **Reginald Preciado** 5/19 Placed on Injured List Grayson Moore 8/25 Added to the roster Malcom Quintero 5/20 Placed on Development List Garrett Brown 8/25 Added to the roster Branden Noriega 5/20 Assigned to Arizona Complex League Starlyn Pichardo 8/26 Placed in Development List **Didier Vargas** 5/20 Added to the roster Luis Martinez-Gomez 8/26 Added to the roster Starlvn Pichardo 5/20 Added to the roster Michael Carico 9/1 Placed on Injured List Yeison Santana 5/20 Added to the roster David Avitia 9/1 Added to the roster Assigned to High-A South Bend **Didier Vargas** 5/20 Reivaj Garcia 9/8 Placed on Injured LIst Scarlvn Lebron 5/20 Added to the roster Chrstian Olivo 9/8 Added to the roster Dominic Hamblev 5/29 Assigned to Arizona Complex League Leonel Espinoza 9/9 Assigned to Arizona Complex League Activated off Development List Cristian More 5/29 Assigned to Arizona Complex League Starlyn Pichardo 9/9 Luis Martinez-Gomez 9/11 lose Romero 5/29 Added to the roster Assigned to Arizona Complex League 5/29 Zyhir Hope Added to the roster Pedro Ramirez Added to the roster 9/11 Assigned to Arizona Complex League Jefferson Encarnacion 5/31 Added to the roster Ismael Mena 5/31 Jordan Holloway 6/3 Assigned to Triple-A Iowa Yeison Santana 6/6 Assigned to Arizona Complex League Miguel Fabrizio 6/6 Assigned to Arizona Complex League Jefferson Rojas 6/6 Added to the roster 6/16 Malcom Quintero Activated from Development List Moises Ballesteros 6/20 Promoted to High-A South Bend Felix Stevens 6/20 Promoted to High-A South Bend David Avitia 6/20 Added to the roster Drew Grav 6/23 Added to the roster Michael Arias 6/27 Promoted to High-A South Bend Brody McCullough 6/29 Promoted to High-A South Bend Angel Gonzalez 6/30 Promoted to High-A South Bend Stephen Gonsalves 6/30 Added to the roster for rehab assignment Kenyi Perez 6/30 Added to the roster Scott Kobos 7/1 Added to the roster Brailyn Marquez 7/1 Added to the roster for rehab assignment Saul Gonzalez 7/6 Placed on Injured List Juan Mora 7/7 Placed on Injured List Stephen Gonsalves 7/13 Assigned to High-A South Bend Brailyn Marquez 7/13 Assigned to High-A South Bend Johzan Oquendo 7/14 Placed on Suspended List Cristian More 7/15 Added to the roster Johzan Oquendo 7/26 Reinstated from Suspended List Erian Rodriguez 7/26 Placed on Injured List 7/27 Gregori Montano Added to the roster Kevin Valdez 7/27 Added to the roster 7/27 Placed on Development List Marino Santy Cristian More 7/31 Assigned to Arizona Complex League

2023 in Review



INF (7): Miguel Fabrizio, Reivaj Garcia, Cristian Hernandez, Rafael Morel, Reginald Preciado, Pedro Ramirez, Felix Stevens

The Pelicans will be celebrating their 25th season in 2023. Beginning with the inaugural season in 1999, the Pelicans have won four Carolina League titles (1999, 2000, 2015, 2016). Myrtle Beach has reached the postseason 13 times, the most recently in 2023. They've won 15 Carolina League half-season championships, with back to back South Division First-Half championships in 2022 and 2023.

PELICANS HISTORY

MyrtleBeachPelicans.com

PELICANS FRANCHISE HISTORY

RIJIVKI | PELICANJ FRANCRIJE RIJIVK

In 1998, a new home for the new ballclub in town was built and was dubbed Myrtle Beach's "Field of Dreams." Baseball was officially back at the beach after a seven-year absence following the 1992 departure of the Myrtle Beach Hurricanes (Advanced-A affiliate of the Toronto Blue Jays). The Pelicans debuted in 1999 and with the team as green as the grass at the new ballpark, the victories began to mount. The newest and freshest team in the historic Carolina League burst onto the scene and made an immediate impact, storming through its inaugural season.

1999

The Birds advanced to the Mills Cup Championship in just their first year, squaring off against the Wilmington Blue Rocks (Kansas City Royals). With the championship series all locked up at two games apiece, Mother Nature decided the set with the arrival of Hurricane Floyd. The storm forced the cancellation of the series and ended the '99 season abruptly. The Blue Rocks and Pelicans were crowned as co-champs, an impressive accomplishment for the first-year Myrtle Beach squad.

That championship run was guided by future National League All-Star Marcus Giles. Giles led the Carolina League in batting average (.326), hits (162) and doubles (40), numbers good enough to earn him league MVP honors. Giles' double-play partner on the '99 Pelicans was his future Major League teammate Rafael Furcal. The small-statured shortstop dazzled Pelicans fans, hitting over .400 for the first month of his stay in Myrtle Beach. "Raffy" helped propel the Pelicans to their first championship and promptly found himself



in the big leagues the next season, where he won National League Rookie of the Year honors in 2000. Furcal was the first Pelican in team history to have



Marcus Giles was an N.L. All-Star in 2003 with the Braves

antine I



his jersey number (#2) retired, with that ceremony coming just one year later in 2001.

2000

The following year, the Pelicans closed out their unfinished business. With clear weather this time around for the championship series, Myrtle Beach swept the Lynchburg Hillcats to claim the franchise's first outright Carolina League crown. The Pelicans lived by the age-old adage, "pitching wins championships." While the team struggled at the plate, finishing with the lowest batting average in the league, Myrtle Beach's pitching staff dominated the rest of the league to the tune of a

league-best 2.51 ERA, more than a full run better than the second-place Salem Avalanche (3.82). Guided by legendary pitching coach Bruce Dal Canton, the pitching staff combined to record 27 shutouts, the most in professional baseball. Hurlers Horacio Ramirez and Christian Parra captained the staff, and finished the season first and second, respectively, in Carolina League wins.

The 2000 Birds finished 36 games above .500 (88-52), establishing a franchise record for wins in a season that would stand until 2008. That impressive mark was the best in the league by 15 games. With two years, two trips to the Mills Cup finals, and two Carolina League titles under their belts, the Pelicans looked toward 2001.



Christian Para went 17-4 with a 2.28 ERA in 2000

Year three was the first season the Pelicans did not qualify for the postseason. A respectable 71-67 record placed the club third in the Carolina League overall during the regular season. First baseman Adam LaRoche played his first full season with the Pelicans and showed early signs of his future big league potential, giving Pelicans fans a preview of things to come.

The 2001 campaign was the third and final for the Birds under manager Brian Snitker. "Snit" would later become the first former Pelicans skipper to manage in the big leagues when he took over as the manager of the Atlanta Braves in 2016.

2002

After a year absence, the Pelicans were back in the postseason in 2002, this time under the direction of a new field manager. Randy Ingle took the reins in Myrtle Beach after the club's first three unforgettable seasons under manager Brian Snitker. With Ingle leading the charge, the Pelicans jumped out to a 43-27 record to clinch the first half Southern Division title. With a playoff spot already secure, however, the Pelicans fell behind the Kinston Indians and finished four games out of first in the second half. The K-Tribe steamrolled into the playoffs, sweeping the Pelicans in the opening round on their way to the 2002 Carolina League title.

Aided by another strong season on the mound, the Pelicans finished 79-61. Pitcher Bubba Nelson dealt his way to the best ERA in the league (1.72). Teammate Daniel Curtis was not far behind, finishing with the third-best mark in the circuit (2.53) to go along with a league-high three complete games. Another standout on the mound was future World Series champion, Adam Wainwright, who led the league in strikeouts with 167. Highlights at the plate included LaRoche, who began 2001 in Myrtle Beach, making the midseason Carolina League All-Star Team before receiving a promotion to Double-A after hitting .336 with 9 home runs and 36 runs batted in.



RAFAEL FURCAL MLB STATS						
Year	Team	AVG	HR	RBI		
2000	Atlanta	.295	4	37		
2001	Atlanta	.275	4	30		
2002	Atlanta	.275	8	47		
2003	Atlanta	.292	15	61		
2004	Atlanta	.279	14	59		
2005	Atlanta	.284	12	58		
2006	L.A. (NL)	.300	15	63		
2007	L.A. (NL)	.270	6	47		
2008	L.A. (NL)	.357	5	16		
2009	L.A. (NL)	.269	9	47		
2010	L.A. (NL)	.300	8	43		
2011	LA/STL	.231	8	28		
2012	St. Louis	.264	5	49		
2013	St. Louis	DNP ("Tom	nmy John" su	irgery)		
2014	Miami	.171	0	2		

Furcal is a three-time All-Star and won a World Series with St. Louis in 2011.

Just 21 years old and in his third professional season, Rafael Furcal debuted mid-year with the Pelicans in 1999. The shortstop batted .293 and stole 23 bases in just 43 games with Myrtle Beach. His arrival helped launch the Birds to a co-Mills Cup championship in their first season of existence.

Furcal advanced to Double-A Greenville in 2001 but played only three games before flying to the major leagues. Just one year after playing on the Grand Strand, Furcal earned National League Rookie of the Year honors.

In 2001 Furcal was invited back to the beach to have his jersey number retired. He became the first Pelican to have his number retired. He is the only player in club history to ever have his number retired by the Birds.



After four straight winning seasons to begin franchise history, Pelicans fans endured their first losing campaign in 2003. The Pelicans struggled mightily, sputtering to a 56-82 record. The '03 Pelicans featured a roster loaded to the ceiling with top Braves prospects, but youth and inexperience led to struggles between the lines. The hottest prospect in the Atlanta system at the time, Andy Marte, wowed fans and performed as advertised, batting .285 and ripping 16 longballs.

2004

Following the toughest season in team history, the Pelicans were out to rebound in 2004. Myrtle Beach finished the first half with an impressive 40-28 record, but still were 4.5 games behind the Kinston Indians, who surged to the best record among Class A teams nationwide.



Jeff Francoeur went on to win a Gold Glove with Atlanta in 2007 and hit .261 over his 12-year career.

A Pelicans pitching staff that included three Carolina League All-Stars, and three others who received promotions during the season, pieced together another fine year on the hill. Blaine Boyer, Anthony Lerew and Matt Wright were all selected to the California/Carolina All-Star Game after strong firsthalf performances. Fireballer Jose Capellan, whose fastball hit triple digits, nearly tossed a no-hitter in early May against the Frederick Keys, but hit his pitch count after eight innings of no-hit ball, forcing his removal from the contest. The gem was broken up by Keys outfielder Woody Cliffords with a full count and two outs in the top of the 9th inning against reliever Ralph Roberts. Capellan breezed through Myrtle Beach and the rest of the Braves system, winding up in Atlanta by September. Another pitcher who impressed was Kyle Davies, who began the year in Myrtle Beach, tossing his way to a 9-2 record before receiving a promotion to Double-A and eventually Triple-A Richmond.

At the plate, the likes of 2002 first-round draft pick Jeff Francoeur, Scott Thorman, Gregor Blanco and Brian McCann put the pop in the Pelicans lineup. Francoeur and Thorman both finished the season in

Greenville. McCann went on to become the Braves everyday catcher and an NL All-Star. The healthy mix of strong pitching and solid hitting helped push the Pelicans to a 75-63 record, good enough for third in the Carolina League overall.

2005

The start of the 2005 season for the Myrtle Beach Pelicans was perfect, at least through the first six innings. Opening Day starting pitcher Chuck James gave the Pelicans' fans hope for a stellar season by tossing six perfect innings to lift the lid on the seventh season of Pelicans baseball on the Grand Strand.

The Pelicans rode the momentum of James' Opening Day start in the season's dawn, winning three of their first four games, but the early season success sizzle fizzled out. A number of injuries, promotions and transactions proved to be too much for the Pelicans to overcome. When the final pitch was tossed in early September, the Pelicans' record stood at 61-79.

Yet, despite the on-field struggles, there were success stories. James wore an Atlanta Braves uniform by



HISTORY | PELICANS FRANCHISE HISTORY



At 14 letters, Saltalamacchia is the longest last name in MLB history.

the end of the year and joined 17 other former Pelicans on the Braves roster in 2005. In late June, the Pelicans received the top '05 Braves draft pick, former North Carolina State University closer Joey Devine. Devine appeared in just four games with the Pelicans before breezing his way to the Major Leagues by the end of the year.

Catcher Jarrod Saltalamacchia (above left) put up massive numbers, hitting .314 with 19 home runs and 81 RBI, prompting *Baseball America* to rate the switch-hitting backstop as the top prospect in the Carolina League. "Salty" became the second Pelican in as many years to be named to that honor, along with Jeff Francoeur. His 81 RBIs broke the club's record for most runs driven in during one season, a record formerly belonging to Marcus Giles' 1999 mark of 73.

Salty wasn't the only one etching his name in the record books. Teammate Matt Esquivel matched the catcher's RBI production with 81 of his own.

2006

The 2006 season brought a world of change for the Myrtle Beach Pelicans Baseball Club. Just 10 days into the new year, Capitol Broadcasting Company of Raleigh, N.C. announced an agreement to sell the Pelicans to Myrtle Beach Pelicans LP, a group managed by Greensons Baseball. The new buying group already operated two Minor League Baseball franchises in Pennsylvania: the Altoona Curve of the Double-A Eastern League (sold in 2008) and the State College Spikes of the Class A-Short Season New York-Penn League.

Pittsburgh attorney Chuck Greenberg (pictured, left) headed the new ownership group. "We have had our eye on the Pelicans for some time and we are thrilled to become a part of the dynamic Myrtle Beach community," said Greenberg. "We salute Capitol Broadcasting for establishing an outstanding tradition of fun, affordable, family entertainment and pledge to build on their wonderful foundation for many years to come."



Chuck Greenberg joined the Pelicans during the 2006 season.

The Pelicans went into the 2006 baseball season under the ownership of Capitol Broadcasting until May 31, when the sale of the team became official, and Greensons Baseball took over. (Editor's note: Greensons Baseball became Greenberg Sports Group in 2008).

On the field, year eight for the Pelicans featured more ups than downs, and not just in the win and loss columns. During the season, a total of 15 players received promotions to Double-A or higher after starting the year in Myrtle Beach. Before receiving a promotion to Double-A Mississippi in late August, scrappy outfielder Matt Young literally walked his way into the Pelicans record book. Young drew 71 walks, breaking the previous record (67) set by Andy Marte in 1999.

Another Pelicans outfielder made history in 2006 as Carl Loadenthal claimed the Carolina League batting crown with a .323 average. The former Rider University standout became just the second Pelican in franchise history to win a batting title, joining Giles, who hit .326 in 1999. Loadenthal's .323 batting average ranks as the highest single-season average for a left-handed batter in club history.

Second baseman J.C. Holt pieced together a 20-game hitting streak (Aug. 2-23), at the time the longest in franchise history.



The Pelicans organization moved in a different direction after the 2006 season, introducing a new logo (pictured right) with a blue and gold scheme.

It replaced the old gold and green scheme and logo (pictured left)

Aside from individual accomplishments, the Pelicans as a team posted the third-best record in the league, and the best overall record of any team in the Atlanta Braves minor league system, at 72-68.

Under their new ownership group, the Pelicans re-branded themselves with a fresh and unique look, their first logo change since their inception in 1999. In November, the Pelicans introduced their new look, unveiling a fresh set of logos and upgraded uniforms.

The Pelicans modernized their identity to better connect with the lifestyle and personality of Myrtle Beach. The new look adopted the American White Pelican and South Carolina's iconic crescent moon surrounded by dock rope and the words "Myrtle Beach Pelicans" in a beach-themed script. The Pelicans' new colors, Midnight Blue, Sun Gold and Pelicans Blue, were designed to pay tribute to Myrtle Beach's laid-back Southern charm. The Pelicans are the only professional sports team to employ their unique shade of Pelicans Blue.

The new look ushered in entirely redesigned caps and uniforms, the new home kits featuring white sleeveless tops with Pelicans Blue sleeves and the new "Pelicans" script across the chest. The road uniforms feature gray sleeveless tops with Pelicans Blue sleeves and "Myrtle Beach" across the chest. Both the jerseys and pants have Pelicans Blue and Sun Gold piping. The club also introduced an alternate jersey in Pelicans Blue with "Pelicans" across the chest in Sun Gold. The new home cap features the unique Pelicans Blue color and the American White Pelican head. Road caps will be Pelicans Blue with the letters "MB."

2007

Not content with just a new look, the 2007 season brought a revitalization of the Pelicans home park, spearheaded by Greensons Baseball, LP. The group's \$2.5-million investment in the ballpark began with the installation of a brand new, state-of-the-art video board that would bring a big league feel to the Pelicans' ballpark. Then, the Pelicans added the only left-field bleacher seating in the Carolina League and the Pelicans Beach. The boost by Greensons Baseball made the park one of the premier venues in all of Minor League Baseball.

In their first full season under Greensons Baseball, the Pelicans reached new heights. In late May, the Pelicans were awarded the 2008 California/Carolina League All-Star Game. In addition, the Pelicans were a finalist for the prestigious Larry MacPhail Promotional Trophy, awarded to the minor league team that displays extraordinary promotions both on and off the field. The Pelicans' front office staff increased in size from eight to 20 full-time personnel, all with the distinct goal of making Pelicans baseball the best family entertainment option on the Grand Strand. The club added positions such as director of promotions, director of community relations and director of in-game entertainment.

On the playing field, individuals garnered most of the attention. Jordan Schafer was a machine at the plate, amassing a minor-league-leading 176 hits in 136 games. He finished fifth in the Carolina League with a .289 batting average and fifth in the league with 52 extra-base hits. Schafer's sparkling season earned him Pelicans team MVP honors. In 2007, power came by way of the franchise's career home run king, Isiah "KK" Ka'aihue. His total of 22 was just one shy of the single-season franchise record set by Mike Hessman in the team's inaugural 1999 season. Ka'aihue also hit for average, batting at a .298 clip,

HISTORY | PELICANS FRANCHISE HISTORY

good for fourth-best in the Carolina League. The other steady force the lineup was Roberto Alvarez, who finished with a .291 batting average, sixth-best in the league. The Pelicans were the only team to have three players finish in the top ten in the league in batting average.

Although the big three stole the spotlight at times, Quentin Davis literally tried to steal it back, swiping 37 bases in 2007, three shy of the Pelicans' franchise record at the time.

Overall, despite the efforts of manager Rocket Wheeler, the inexperience and ever-changing clubhouse doomed Myrtle Beach from a postseason run. The club stumbled to a 59-80 record, placing them last overall in the Carolina League Southern Division.



2007 Pelican Jordan Schafer played six seasons in the Major Leagues.

2008

The Pelicans 10th Anniversary season became one of the most remarkable seasons in the franchise's brief history on the Grand Strand. Rocket Wheeler returned to Myrtle Beach for a third season at the helm and guided the team to a sweep of the first and second half titles in the Southern Division and the franchise all-time wins record (89). Wheeler's Pelicans also broke the franchise record for wins in the first half (45).

The Pelicans hosted a venue attendance record (6,599) when it hosted the 2008 California-Carolina League All-Star Game in June. Myrtle Beach first baseman Ernesto Mejia highlighted the festivities by winning the Home Run Derby, besting teammate Brandon Hicks in the semifinals of the sudden-death showdown.

With their first-half title, the Pelicans ended a four-year run of first-half championships for Southern Division rival Kinston. The moment was made sweeter when the Birds claimed the title at Grainger Stadium in Kinston. With the first-half crown, Myrtle Beach also ended the longest active playoff drought in the Carolina League.

With the second-half title also in hand, the Pelicans matched up with the wild card winning Winston-Salem Warthogs (Chicago White Sox) in the divisional series.

Myrtle Beach ended the Warthogs' season by winning the series two-games-to-one. It would be the final games the Warthogs would play, as the club was renamed the Dash after the season.

Unfortunately for the Pelicans, a depleted bullpen was unable to get them through their Mills Cup Championship matchup with Potomac. With the series tied at a game apiece, the Pelicans took a threerun lead to the bottom of the ninth inning of game three but the Nationals forced extra-innings with a dramatic three-run rally and won the game in 10 innings. The Pelicans lost the series the following night.

The 2008 season will also be remembered as a tremendous time of loss for both the Pelicans and Braves organizations. In May, the only pitching coach in franchise history, Bruce Dal Canton, left the team after



Pictured in 2009, the Pelicans 2007 renovation project included a brand new video board.





being diagnosed with esophageal cancer. It marked the first time that Dal Canton wasn't in the Pelicans dugout. Unfortunately, he would not return. Dal Canton lost his battle with cancer after the season. The Pelicans retired his number 43 on Opening Day of the 2009 season.

The 2008 Pelicans were a record-breaking unit. Boasting the most prolific offense in franchise history, the Pelicans broke notable offensive marks: team batting average (.260), runs scored (764), home runs (153) and doubles (298). Additionally, Mejia broke the single-season records for doubles (47), RBIs (93) and at-bats (519).

Outfielder Willie Cabrera was named 2008 Myrtle Beach Pelicans MVP. Cabrera, a fiery outfielder from Los Angeles, batted .290 with 16 home runs and 78 RBI and was the vocal leader in the Birds' clubhouse.

Southpaw Scott Diamond led the Birds' pitching staff to the lowest ERA in the league (3.48) and was named Pelicans Pitcher of the Year. A league-best six Pelicans were midseason all-stars and a circuit-leading five were postseason selections. Wheeler was named Carolina League Manager of the Year and Minor League Manager of the Year by Baseball America, while Pelicans General Manager North Johnson was voted Carolina League Executive of the Year. The hardware continued to pile up when head groundskeeper Chris "Butter" Ball took home his third consecutive Sports Turf Manager of the Year award for maintaining the finest playing surface in the league. To cap off the season, the Pelicans were awarded the Myrtle Beach Chamber of Commerce's 2008 Community Service Award, representing the culmination of the team's re-dedication to its outstanding fan base and the Myrtle Beach community.

BRUCE DAL CANTON "Bruce was one of the greatest individuals to ever come through this park"

- Mike Snow, Pelicans Facility Operations Manager

Bruce Dal Canton served as Pelicans pitching coach from the team's inception in 1999 until 2007. He passed away in 2008 from esophageal cancer at 66 years of age. In 2009 the Pelicans' home clubhouse was named in his honor. His uniform number, 43, is retired and painted on the building's roof.

Dal Canton played 11 seasons in the Major Leagues, two with the Atlanta Braves, the club he also spent his entire 26-year career with as a coach. Dal Canton coached at every level, from rookie ball to the Major Leagues, and was the Atlanta Braves pitching coach from 1987-1990.

Signed by the Pirates out of an open tryout, Dal Canton left a career as a school teacher to pursue his baseball dream. He began playing at Double-A in 1966 and debuted in Pittsburgh just a season later. Over his career, Dal Canton went 51-49 with a 3.67 ERA.

Dal Canton began coaching in 1982 with the Braves Class A-Advanced Carolina League affiliate in Durham, NC. He also served as the Roving Pitching Coordinator throughout the Atlanta system. Within six years, Dal Canton was coaching in the Majors. Throughout his career, he worked with John Smoltz, Tom Glavine, Mark Wohlers, Pete Smith, Steve Avery, Kevin Millwood, John Rocker, Kerry Ligtenberg and most every arm that famously went on to help the Braves win 14 straight National League East titles.

History



With the bar set to perhaps its highest high after 2008, the Pelicans were tasked with following up a season that exceeded expectations in nearly every measurable category. On the field, the '09 season began with anticipation and question marks as a young Pelicans squad arrived in Myrtle Beach highlighted by the top two prospects in the Atlanta Braves minor league system: outfielder Jason Heyward and first baseman Freddie Freeman. The pair did not disappoint in their few months on the Grand Strand. When both were promoted to Double-A Mississippi just before July 4, Freeman was the team's leading everyday hitter with a .302 batting average, and Heyward battled through minor nagging injuries to post a .296 average with 10 home runs and 31 RBIs. The Georgia native would ride the momentum of his productive Pelicans season and further success at Mississippi and Triple-A Gwinnett to Minor League Player of the Year honors from USA Today and *Baseball America*.

The 2009 season was marked by the inexperience of a youthful roster still learning to compete in the Carolina League. The Pelicans set marks for most losses in a first half (42) and a season (84), but the team did experience its share of highlights as well. Myrtle Beach hosted its first Fourth of July home game to the tune of a near-capacity crowd of 5,681 and a 3-2 comeback victory over the Salem Red Sox. Outfielder Cody Johnson, a 2006 Braves' first-round draft pick, smashed team records all season while blasting 32 home runs, nine more than any other Pelican had ever hit in a single season in club history. In addition, Johnson became the first Carolina Leaguer to crack the 30-homer plateau since Daniel Peoples did it for the Kinston Indians in 1997. Johnson and Heyward were named to the 2009 California-Carolina League All-Star Game in Lake Elsinore, California, and Johnson was named to the Carolina League's Postseason All-Star team as well.



A Pelican back in 2004, Brian McCann made an encore appearance in 2009.

NOTABLE REHAB

Year	Player	Age
2000	Steve Avery	30
2002	Mark DeRosa	27
2007	Ryan Drese	31
2008	Tom Glavine	42
	Mike Hampton	35
2009	Tim Hudson	33
	Brian McCann	25
2015	Jorge Soler	23
2017	Willson Contreras	25
2019	Ben Zobrist	38

The Pelicans hosted a pair of Major League rehab appearances by key Braves during the '09 season as well. In late April, suffering from vision blurriness, former Pelican catcher Brian McCann returned to the Grand Strand, where he played in two games, doubling twice in six at-bats. July brought a pair of starts by two-time American League All-Star Tim Hudson. Recovering from Tommy John surgery, he threw 4.2 innings on his eventual road back to the big leagues.

On a late-season Saturday night in September, Pelicans manager Rocket Wheeler etched his name atop the Myrtle Beach record book as well. A 5-4 Pelicans win over Winston-Salem on September 5 made Wheeler the winningest manager in Pelicans history. The victory the Pawley's Island resident past former Pelicans skipper Randy Ingle, whose 271 wins now rank second in franchise history.

The 2009 season ended on a bittersweet note. On September 15, the club bid farewell to its mascot and beloved "Home

Run Dog," Dinger. The longtime mainstay had taken on a lighter role in recent seasons with his younger brother Deuce taking over duties as the club's canine ball caddy, but Dinger still left an indelible mark on the franchise. Upon the announcing of his passing, the Pelicans front office was flooded with cards, gifts, and well-wishes from fans across the nation.

Better news arrived just 10 days later, however. The Pelicans announced that they had been awarded the 2010 California-Carolina League All-Star Game, just one season after hosting the contest for the first time in 2008. Myrtle Beach became the first Carolina League repeat host of the ASG since the Pelicans franchise came into existence in 1999.

The 2010 campaign started with a bang, with the team playing host to the Wilmington Blue Rocks in front of a near-sellout crowd in a 4-1 Pelicans victory. The Pelicans made history a month later, when phenom pitching prospect Julio Teheran made his Carolina League debut. Throwing game two of a twin-bill against Winston-Salem on May 19th, Teheran whiffed 12 Dash batters in seven innings of work while allowing just one run. It was the middle of a long day though, as the Pelicans split the day's doubleheader with what turned into a 20-inning, 4-3 loss. The game was one inning shy of the Carolina League record.

Even with some struggles on the field, the first half was punctuated by a few outstanding pitching performances. At one point, the Pelicans boasted a starting rotation of four of the top five pitching prospects in the Atlanta Braves' minor league system: Teheran, Randall Delgado, Arodys Vizcaino and



Julio Teheran (Myrtle Beach) and Gregory Infante (Winston-Salem) walk the concourse at the All-Star game, hosted by the Pelicans.

J.J. Hoover. At that time, FanGraphs named the Pelicans rotation as the most talented in Minor League Baseball. From that list, Hoover, Teheran, and Delgado were each selected to represent the Pelicans in the 2010 California-Carolina League All-Star Game in Myrtle Beach on June 22. Vizcaino was named to the South Atlantic League All-Star Team before his call-up to Myrtle Beach in the second week of June.

After a troublesome first half, the Pelicans were a stronger ballclub entering the second half with a loaded pitching staff and an offense gaining traction behind added lineup anchors Mycal Jones, Mike Jones and Dan Nelson. June ended with a 3-4 record in the first week of the second half, and the Pelicans kept the bar set near the .500 mark for nearly the rest of the way. Behind their "big three" all-star rotation stalwarts of Delgado, Hoover and Teheran, the Birds did their best to stifle Carolina League lineups and remain in the hunt for the second-half Southern Division title. The stable was quickly plundered, though. Before July was done, the Birds lost two of their big guns when Delgado and Teheran were promoted to Double-A Mississippi. Hoover joined the duo after an August promotion.

After finishing 17 games out of the running in the first half, the Pelicans reasserted themselves contenders in the second half. Following a July 12 doubleheader sweep of the Wilmington Blue Rocks, the Pelicans remained within three-and-a-half games of first place for nearly the rest of the second half. Myrtle Beach's last road trip, however, was the club's downfall. The Pelicans suffered a three game sweep at Winston-Salem during their August 27 series. The Pelicans would be eliminated before their final home stand.

2011

The 2011 season brought a new era as the Pelicans began a new partnership with the Texas Rangers. The Birds' first season as the Rangers' Class Advanced-A affiliate was a great success, with the club winning the Southern Division first-half title and qualifying for the postseason for the first time since 2008.

On March 29, the Pelicans kicked-off the affiliation change, hosting the reigning AL champs for a preseason exhibition game against the Coastal Carolina Chanticleers. The Rangers won 6-2 in front of a sellout crowd.



HISTORY | PELICANS FRANCHISE HISTORY

In his first season with Myrtle Beach, Jason Wood made his managerial debut, piloting an Opening Day roster that featured eight of *Baseball America*'s top 30 Rangers' prospects.

Neil Ramirez got the Opening Day start for the Pelicans and took a no-hitter into the fifth. He didn't stay in town for long, as he was promoted to Triple-A Round Rock after just one start. Robbie Erlin dominated for the first two months of the season, putting up a 2.14 ERA with 62 strikeouts and only five walks in 54.2 innings, earning a promotion to Double-A Frisco. Robbie Ross was the league leader in wins at the break

and was named an All-Star for the third straight season. The lefty was promoted to Double-A August 2, but was still named Carolina League Pitcher of the Year. Finally, Barret Loux made his professional debut in 2011, skipping all lower levels and starting with Myrtle Beach at High-A. In 109 innings, Loux racked up 127 strikeouts to rank second in the league.

It was a historic day on May 3, when the Birds rocked Potomac 20-6, surpassing the 20-run mark for the first time in three years. Catcher Zach Zaneski had a recordbreaking game, setting the Pelicans' single-game record with seven runs batted in and tying the club record with five hits and four runs scored. Jared Prince also scored four runs to tie the team record and Strausborger got into the record books by tying the club mark with two triples. A day later, the Pelicans got a remarkable performance on the pitchers' mound, as Joe Wieland took a no-hitter into the fifth inning. He struck out 13 Nationals in six shutout innings.

June 12 was the longest day of the season for the Pelicans, playing a 23-inning marathon against Kinston. It was the longest contest in the 66-year history of the Carolina League. The extra innings were highlighted by spectacular



Rocket Wheeler won 331 games in five seasons with the Pelicans.

relief performances from Zach Osborne, who put up four scoreless innings, allowing two hits and striking out six, while Chad Bell, who struck out eight and held the Indians to one hit in five shutout frames. In the bottom of the 23rd inning, six hours and 27 minutes after the first pitch, Kinston's Casey Frawley singled off Kasey Kiker to score Roberto Perez with the winning run and beat the Birds 3-2. Zaneski caught all 23 innings for Myrtle Beach.

The first-half race came down to the final weekend. With the help of Wieland's pitching on June 17 against Frederick, the Birds came out on top to edge the Indians by two games and clinch the club's first playoff berth since 2008, setting off a wild celebration in front of the home fans. The Pelicans enjoyed playing in front of that crowd, going 23-9 on the Grand Strand in the first half.

The Birds finished a half-game behind Frederick for the best overall first-half mark in the CL at 40-29. They scored the most runs in the Carolina League (312) and allowed the fewest (246), giving them the best run differential in the circuit by far (+66). The offense, guided by hitting coach and 13-year minor league skipper Julio Garcia, also led the league in on base percentage and was second in batting average.

Under the tutelage of pitching coach Brad Holman, who worked with many of the hurlers at Low-A Hickory in 2009 and 2010, the pitching staff led the loop in ERA with a 3.14 mark. They racked up the most strikeouts and allowed the fewest home runs. The staff finished the half in second place in the league in opponent batting average and walks per nine innings. The team defense excelled as well, making only 60 errors in 69 games, tied for the fewest errors in the league.

Four Pelicans received All-Star nods and a trip to Modesto, California on June 21. Joe Wieland was tabbed



with the start for the CL team and was dominant in a 1-2-3 first inning, retiring the side on six pitches, all of them for strikes. Robbie Ross also tossed a 1-2-3 inning, posting two strikeouts as he dealt to a familiar face behind the plate. Catcher Zach Zaneski, center fielder Ryan Strausborger and Mike Olt were also named to the All-Star Team.

Olt was a headliner for Myrtle Beach, winning Rangers Minor League Player of the Month for April and continuing his stellar play for the first half. He cracked ten home runs to rank third in the league and led the circut in on-base percentage and walks. His season was interrupted on June 6 against Winston-Salem, when he suffered a broken collarbone in a collision at home plate. He missed more than two months due to the injury.

VEAD	14/10/0		100050		50.4		C 11/50	
YEAR	WINS		LOSSES		ERA		SAVES	
1999	Will Fleck	10	Will Fleck	10	Derrick Lewis	2.40	Ryan Greene	16
2000	Christian Parra	18	Horacio Ramirez	8	Christian Parra	2.28	Brad Voyles	19
2001	Trey Hodges	15	Jung Bong	9	Trey Hodges	2.76	Matt Gawer	14
2002	Chris Waters	13	Roman Colon	8	Kenny Nelson	1.72	Kevin Barry	26
2003	Macay McBride	9	Matt Coenen Zach Miner	10 10	Macay McBride	2.95	Ralph Roberts	8
2004	Blaine Boyer	10	Blaine Boyer	10	Blaine Boyer	2.98	Glenn Tucker	21
2005	Jake Stevens	10	Kelvin Villa	10	Jake Stevens	4.93	Manny Acosta	7
2006	Matt Harrison Kelvin Villa	8 8	James Parr	8	Kelvin Villa	3.83	Moises Hernandez	10
2007	Moises Hernandez	10	Jairo Cuevas	12	Jairo Cuevas	3.55	Sung Ki Jung	22
2008	Scott Diamond	12	Ryne Reynoso	6	Kyle Cofield	3.26	Bryan Dumesnil	12
2009	Erik Cordier	7	Richard Sullivan	12	Erik Cordier	3.87	Cory Gearrin	17
2010	J.J. Hoover	11	Matt Crim	11	Randall Delgado	2.76	Luis Avilan	9
2011	Robbie Ross	9	Wilfredo Boscan	12	Robbie Ross	2.26	Ryan Kelly	9
2012	Randol Rojas	9	Randy Henry	9	Kyle Hendricks	2.82	Ben Rowen	19
2013	Nick Martinez	10	Alec Asher	7	Alec Asher	2.90	Ryan Harvey	8
			Nick Martinez Victor Payano	7 7			, ,	
2014	Andrew Faulkner Luis Parra	10 10	Victor Payano	8	Sam Wolff	3.37	Jose Leclerc	14
2015	Jonathan Martinez	9	Jen-Ho Tseng	7	Jonathan Martinez	2.56	Jasvir Rakkar	16
2016	Jonathan Martinez	12	Zach Hedges	8	Trevor Clifton	2.72	Ryan McNeil	22
2017	Adbert Alzolay	7	Thomas Hatch	11	Thomas Hatch	4.04	, Pedro Araujo	10
2018	Tyson Miller	9	Bryan Hudson	11	Tyson Miller	3.54	Tyler Peyton	10
2019	Paul Richan	10	Javier Assad	10	Javier Assad	3.87	Jesus Camargo Ben Hecht Garrett Kelly Ethan Roberts	4 4 4
2021	Manuel Espinoza Jose Miguel Gonzalez Gabriel Jaramillo Carlos Ocampo Bailey Reid Didier Vargas	4	Manuel Espinoza Richard Gallardo	9	DJ Herz	3.43	Bailey Reid	7
2022	Tyler Santana	11	Richard Gallardo	6	Tyler Santana	2.28	Adam Laskey Sheldon Reed Alfredo Zarraga	4
2023	Koen Moreno Starlyn Pichardo	7	Grant Kipp	7	Brody McCullough	2.86	Saul Gonzalez	7

YEARLY PITCHING LEADERS



HISTORY | PELICANS FRANCHISE HISTORY

YEAR	INNINGS PITCHED		APPEARANCES		WALKS		STRIKEOUTS	
1999	Scott Sobkowiak	139.1	Ryan Greene	44	Derrick Lewis	81	Scott Sobkowiak	161
2000	Christian Parra	157.2	Brad Voyles	39	Christian Parra	56	Christian Parra	163
2001	Trey Hodges	173.0	Matt Gawer	42	Matt Butler	48	Jung Bong	145
2002	Chris Waters	182.2	Kevin Barry	47	Adam Wainwright	66	Adam Wainwright	167
2003	Macay McBride	164.2	Ralph Roberts	44	Matt Coenen	62	Macay McBride	139
2004	Blaine Boyer	154.0	Glenn Tucker	48	Matt Wright	58	Matt Wright	133
2005	Jake Stevens	148.0	Wes Letson	41	Jake Stevens	62	Jake Stevens	102
2006	James Parr	134.2	Michael Nix	36	Charlie Morton	54	James Parr	90
2007	Jairo Cuevas	132.0	Kevin Gunderson	44	Jairo Cuevas	71	Jairo Cuevas	116
2008	Ryne Reynoso	131.1	Nicholas Fellman	44	Kyle Cofield	66	Ryne Reynoso	105
2009	Erik Cordier	121.0	Tommy Palica	41	Erik Cordier	74	Cole Rohrbough	100
2010	Matt Crim	149.2	Angelo Paulino	41	Matt Crim	59	Randall Delgado	120
2011	Robbie Ross	123.1	Trevor Hurley	38	Kasey Kiker	52	Barret Loux	127
2012	Kyle Hendricks	130.2	Jimmy Reyes	41	Randol Rojas	37	Kyle Hendricks	112
					Wilmer Font	37		
2013	Alec Asher	133.1	Ryan Harvey	42	Victor Payano	57	Alec Asher	139
2014	Luis Parra	137.2	Jose Leclerc	42	Victor Payano	90	Victor Payano	86
2015	Daury Torrez	134.1	Jasvir Rakkar	38	Josh Conway	31	Jen-Ho Tseng	87
					Tyler Skulina	31		
2016	Jonathan Martinez	131.0	Ryan McNeil	44	Jonathan Martinez	43	Trevor Clifton	129
2017	Thomas Hatch	124.2	Pedro Araujo	44	Thomas Hatch	50	Thomas Hatch	126
2018	Tyson Miller	127.0	Tyler Peyton	38	Bryan Hudson	58	Tyson Miller	126
2019	Javier Assad	116.1	Jesus Camargo	36	Javier Assad	41	Javier Assad	91
2021	Manuel Espinoza	98.2	Bailey Reid	34	Jose Miguel Gonzalez	43	DJ Herz	105
2022	Tyler Santana	98.2	Johzan Oquendo	31	Luis Angel Rodriguez	51	Luis Angel Rodriguez	106
2023	Grant Kipp	77.2	Angel Hernandez	32	Marino Santy	59	Marino Santy	100

Outfielder Jared Prince also found a way to leave his mark, marching into the Carolina League record books in painful fashion. He was hit by a pitch 30 times to equal the single-season record. Prince, who started 4-for-45, batted .301 the rest of the way to finish at seventh in the league in hitting (.282). Prince made the year-end Carolina League All-Star Team and was voted by his teammates and coaches as the Pelicans' Most Valuable Player

The Pelicans went into the playoffs as Southern Division first-half champions, battling Kinston for a trip to the Mills Cup finals. Justin Grimm got the Game One start, tossing six innings of one-run ball, while catcher Vinny DiFazio cranked a two-run homer to give the Birds the opener, 4-1. Kinston came back to take Game Two and even the series before the set shifted to Kinston. The K-Tribe knocked out the Pelicans with 7-0 and 9-2 routs to win the best-of-five series three games to one.





For the second straight season, Jason Wood's Myrtle Beach Pelicans were impressive on the mound. With a 3.28 ERA — the team's best mark since 2002 — the Pelicans boasted a 3.30 ERA in Wood's first two seasons. Brad Holman, the Pelican's pitching coach during that stretch, was promoted to Triple-A Round Rock during the offseason.

The Pelicans finished 74-65, including a 38-31 second half that launched the team into the postseason.

Five pitching contributors on the 2012 squad enter 2013 at big league camp. Wilmer Font, who had made his MLB debut the previous September, was on the 40-man roster along with Roman Mendez; Cody Buckel and Nick Tepesch arrived as non-roster invitees.

With Buckel, Tepesch, Mendez and Font making regular starts in the first half, the Pelicans boasted a 3.14 earned run average in April and an even stingier 2.31 clip in the month of May. Kyle Hendricks was efficient out of the rotation for the Pelicans, compiling a 2.82 earned run average in 20 starts before being shipped to the Cubs as part of the Ryan Dempster deal in July.

Also included in that July 31 trade was infielder Christian Villanueva, who was one of the most productive members of an offense that struggled to score runs. The Pelicans amassed 1,587 total bases, the lowest in a single season in franchise history. The Myrtle Beach offense mustered 3.84 runs per contest and was shutout 11 times in 139 games. Villanueva's 10 home runs paced a Pelicans bunch that stroked a league-low 68 round-trippers.

Despite its offensive struggles, the Pelicans were able to return to the postseason for the second straight year. The Birds finished .500 or better in every month of the second half, including a 17-12 mark in June (first half ended June 17).

Because Winston-Salem posted the best record in the first and second half in the Southern Division, the Dash hosted all three postseason matchups with the Pelicans in the opening round. In 2012, the divisional series adopted a best-of-three format after being best-of-five for several years.

The series opened favorably for the Pelicans, who scored four sixth-inning runs and snatched game one by a 4-1 final. Tomas Telis tripled and knocked in three runs, while Luke Jackson struck out eight over five innings to claim the win. The Pelicans took a 2-1 lead into the sixth inning of game two before the Dash took control.

The Pelicans would score just one more run in the series. A three-run seventh sparked the Dash to a 5-3 series-evening triumph. Facing elimination, the Pelicans were blanked in game three, falling by a 9-0 margin with all of the game's runs coming in the second and third frames.



				YEARLY BATT					
	YEAR	AVG. (Min. 300 PA)		HITS		HOME RUNS		RBI	
	1999	Marcus Giles	.326	Marcus Giles	162	Mike Hessman	23	Marcus Giles	73
	2000	Travis Wilson	.275	Travis Wilson	133	Cory Aldridge	15	Cory Aldridge	64
						Troy Cameron	15		
	2001	Ryan Langerhans	.287	Ryan Langerhans	129	Jaeme Leal	15	Ryan Langerhans	48
	2002	Bill McCarthy		Richard Lewis		Kelly Johnson	12	Bill McCarthy	65
		,		Bill McCarthy	135	,		,	
	2003	Andy Marte	.285	Andy Marte		Andy Marte	16	Andy Marte	63
	2004	Brian McCann		Gregor Blanco		Brian McCann	16	Brian McCann	66
	2005	Jarrod Saltalamacchia				J. Saltalamacchia	19	J. Saltalamacchia	81
	2005	Junou Sultalumucemu	.514	3. Sultainindeenind	144	5. Sultainindeenind	15	Matt Esquivel	81
	2006	Carl Loadenthal	323	J.C. Holt	125	Van Pope	15	Van Pope	74
	2000	Isaiah Ka'aihue		Quentin Davis		Isaiah Ka'aihue	22	Quentin Davis	65
	2007	Willie Cabrera		Ernesto Mejia		Ernesto Mejia	21	Ernesto Mejia	93
	2009	Donell Linares		Donell Linares		Cody Johnson	32	Donell Linares	87
	2003	Mike Jones		Mike Jones		Gerry Rodriguez	13	Gerry Rodriguez	53
	2010	Jared Prince		Jared Prince		Mike Olt	14	Jared Prince	72
	2011	Christian Villanueva		Odubel Herrera		Christian Villanueva	14	Brett Nicholas	63
	2012	Rougned Odor				Kellin Deglin	10	Trever Adams	82
	2013			Trever Adams					77
		Nick Williams		Christopher Bostick		Joey Gallo	21	Preston Beck	
	2015	Chesny Young		Chesny Young		Jacob Rogers	12	Jacob Rogers	69
	2016	Gleyber Torres		Yasiel Balaguert		Yasiel Balaguert	19	Yasiel Balaguert	96
	2017	Tyler Alamo	.281	Tyler Alamo	120	Eddy Martinez	14	Jesse Hodges	63
				Jesse Hodges		Tyler Alamo	14		
	2018	Jhonny Pereda	.272	Jhonny Pereda	120	Jhonny Pereda	8	Jhonny Pereda	57
_						Tyler Alamo	8		
	2019	Cam Balego	.247	Cam Balego	96	Kevonte Mitchell	14	Miguel Amaya	57
	2021	Yohendrick Pinango	.272	Yohendrick Pinango	88	Jordan Nwogu	10	Jacob Wetzel	45
2	2022	Ezequiel Pagan		James Triantos	124	Kevin Alcantara	15	Kevin Alcantara	85
0	2023	Reivaj Garcia	.300	Reivaj Garcia	112	Felix Stevens	13	Andy Garriola	60
History	YEAR	RUNS SCORED		DOUBLES		TRIPLES		STOLEN BASES	
-	1999			Marcus Giles	40	Jason Ross		Jason Ross	
	1555	Marcus Giles	80	Marcus Glies	40	Jason Koss	13	Jason Ross	31
		Jason Ross	80						
	2000	Jason Ross Travis Wilson	80 62	Travis Wilson	33	Ryan Langerhans	7	Junior Brignac	27
~		Jason Ross	80			Ryan Langerhans Damien Jones	7 3		27
3.	2000 2001	Jason Ross Travis Wilson Ryan Langerhans	80 62 66	Travis Wilson Adam LaRoche	33 31	Ryan Langerhans Damien Jones Ryan Langerhans	7 3 3	Junior Brignac Ryan Langerhans	27 22
3	2000 2001 2002	Jason Ross Travis Wilson Ryan Langerhans Richard Lewis	80 62 66 82	Travis Wilson Adam LaRoche Bill McCarthy	33 31 26	Ryan Langerhans Damien Jones Ryan Langerhans Adam Stern	7 3 3 10	Junior Brignac Ryan Langerhans Adam Stern	27 22 40
<u>S</u>	2000 2001 2002 2003	Jason Ross Travis Wilson Ryan Langerhans Richard Lewis Andy Marte	80 62 66	Travis Wilson Adam LaRoche	33 31	Ryan Langerhans Damien Jones Ryan Langerhans Adam Stern Gregor Blanco	7 3 3 10 7	Junior Brignac Ryan Langerhans	27 22 40 34
	2000 2001 2002 2003 2004	Jason Ross Travis Wilson Ryan Langerhans Richard Lewis	80 62 66 82	Travis Wilson Adam LaRoche Bill McCarthy	33 31 26 35 35	Ryan Langerhans Damien Jones Ryan Langerhans Adam Stern	7 3 3 10	Junior Brignac Ryan Langerhans Adam Stern Gregor Blanco Onil Joseph	27 22 40 34 32
	2000 2001 2002 2003	Jason Ross Travis Wilson Ryan Langerhans Richard Lewis Andy Marte	80 62 66 82 69 73	Travis Wilson Adam LaRoche Bill McCarthy Andy Marte	33 31 26 35	Ryan Langerhans Damien Jones Ryan Langerhans Adam Stern Gregor Blanco	7 3 3 10 7	Junior Brignac Ryan Langerhans Adam Stern Gregor Blanco	27 22 40 34 32
	2000 2001 2002 2003 2004	Jason Ross Travis Wilson Ryan Langerhans Richard Lewis Andy Marte Gregor Blanco	80 62 66 82 69 73	Travis Wilson Adam LaRoche Bill McCarthy Andy Marte Brian McCann	33 31 26 35 35	Ryan Langerhans Damien Jones Ryan Langerhans Adam Stern Gregor Blanco Gregor Blanco	7 3 3 10 7 9	Junior Brignac Ryan Langerhans Adam Stern Gregor Blanco Onil Joseph	27 22 40 34 32 25
<u>S</u>	2000 2001 2002 2003 2004 2005	Jason Ross Travis Wilson Ryan Langerhans Richard Lewis Andy Marte Gregor Blanco Jarrod Saltalamacchia	80 62 66 82 69 73 70	Travis Wilson Adam LaRoche Bill McCarthy Andy Marte Brian McCann Jarrod Saltalamacchia	33 31 26 35 35 35	Ryan Langerhans Damien Jones Ryan Langerhans Adam Stern Gregor Blanco Gregor Blanco Carl Loadenthal	7 3 3 10 7 9 4	Junior Brignac Ryan Langerhans Adam Stern Gregor Blanco Onil Joseph Josh Burrus	27 22 40 34 32 25 35
	2000 2001 2002 2003 2004 2005 2006	Jason Ross Travis Wilson Ryan Langerhans Richard Lewis Andy Marte Gregor Blanco Jarrod Saltalamacchia Van Pope Jordan Schafer	80 62 66 82 69 73 70 78	Travis Wilson Adam LaRoche Bill McCarthy Andy Marte Brian McCann Jarrod Saltalamacchia Van Pope Jordan Schafer	33 31 26 35 35 35 35 31	Ryan Langerhans Damien Jones Ryan Langerhans Adam Stern Gregor Blanco Gregor Blanco Carl Loadenthal Steven Doetsch Quentin Davis	7 3 3 10 7 9 4 4	Junior Brignac Ryan Langerhans Adam Stern Gregor Blanco Onil Joseph Josh Burrus J.C. Holt Quentin Davis	27 22 40 34 32 25 35 37
	2000 2001 2002 2003 2004 2005 2006 2007	Jason Ross Travis Wilson Ryan Langerhans Richard Lewis Andy Marte Gregor Blanco Jarrod Saltalamacchia Van Pope	80 62 66 82 69 73 70 78 70 78 70	Travis Wilson Adam LaRoche Bill McCarthy Andy Marte Brian McCann Jarrod Saltalamacchia Van Pope Jordan Schafer Ernesto Mejia	33 31 26 35 35 35 35 31 34	Ryan Langerhans Damien Jones Ryan Langerhans Adam Stern Gregor Blanco Carl Loadenthal Steven Doetsch Quentin Davis Gorkys Hernandez	7 3 10 7 9 4 4 11	Junior Brignac Ryan Langerhans Adam Stern Gregor Blanco Onil Joseph Josh Burrus J.C. Holt	27 22 40 34 32 25 35 37 20
	2000 2001 2003 2004 2005 2006 2007 2008 2009	Jason Ross Travis Wilson Ryan Langerhans Richard Lewis Andy Marte Gregor Blanco Jarrod Saltalamacchia Van Pope Jordan Schafer Ernesto Mejia Cole Miles	80 62 66 82 69 73 70 78 70 78 70 93 64	Travis Wilson Adam LaRoche Bill McCarthy Andy Marte Brian McCann Jarrod Saltalamacchia Van Pope Jordan Schafer Ernesto Mejia Donell Linares	33 31 26 35 35 35 35 31 34 47 32	Ryan Langerhans Damien Jones Ryan Langerhans Adam Stern Gregor Blanco Carl Loadenthal Steven Doetsch Quentin Davis Gorkys Hernandez Cole Miles	7 3 10 7 9 4 4 11 6	Junior Brignac Ryan Langerhans Adam Stern Gregor Blanco Onil Joseph Josh Burrus J.C. Holt Quentin Davis Gorkys Hernandez Cole Miles	27 22 40 34 32 25 35 35 37 20 16
	2000 2001 2002 2003 2004 2005 2006 2007 2008	Jason Ross Travis Wilson Ryan Langerhans Richard Lewis Andy Marte Gregor Blanco Jarrod Saltalamacchia Van Pope Jordan Schafer Ernesto Mejia Cole Miles Cole Miles	80 62 66 82 69 73 70 78 70 93	Travis Wilson Adam LaRoche Bill McCarthy Andy Marte Brian McCann Jarrod Saltalamacchia Van Pope Jordan Schafer Ernesto Mejia Donell Linares Mike Jones	33 31 26 35 35 35 35 31 34 47	Ryan Langerhans Damien Jones Ryan Langerhans Adam Stern Gregor Blanco Carl Loadenthal Steven Doetsch Quentin Davis Gorkys Hernandez Cole Miles Cole Miles	7 3 3 10 7 9 4 4 11 6 7	Junior Brignac Ryan Langerhans Adam Stern Gregor Blanco Onil Joseph Josh Burrus J.C. Holt Quentin Davis Gorkys Hernandez Cole Miles	27 22 40 34 32 25 35 37 20 16 27
	2000 2001 2002 2003 2004 2005 2006 2007 2008 2009 2010 2011	Jason Ross Travis Wilson Ryan Langerhans Richard Lewis Andy Marte Gregor Blanco Jarrod Saltalamacchia Van Pope Jordan Schafer Ernesto Mejia Cole Miles Ryan Strausborger	80 62 66 73 70 78 70 78 70 93 64 55 71	Travis Wilson Adam LaRoche Bill McCarthy Andy Marte Brian McCann Jarrod Saltalamacchia Van Pope Jordan Schafer Ernesto Mejia Donell Linares Mike Jones Jared Prince	33 31 26 35 35 35 31 34 47 32 20 30	Ryan Langerhans Damien Jones Ryan Langerhans Adam Stern Gregor Blanco Carl Loadenthal Steven Doetsch Quentin Davis Gorkys Hernandez Cole Miles Ryan Strausborger	7 3 10 7 9 4 4 11 6 7 9 9 9	Junior Brignac Ryan Langerhans Adam Stern Gregor Blanco Onil Joseph Josh Burrus J.C. Holt Quentin Davis Gorkys Hernandez Cole Miles Ryan Strausborger	27 22 40 34 32 25 35 37 20 16 27 31
	2000 2001 2002 2003 2004 2005 2006 2007 2008 2009 2010 2011 2012	Jason Ross Travis Wilson Ryan Langerhans Richard Lewis Andy Marte Gregor Blanco Jarrod Saltalamacchia Van Pope Jordan Schafer Ernesto Mejia Cole Miles Cole Miles Ryan Strausborger Odubel Herrera	80 62 66 73 70 78 70 93 64 55 71 72	Travis Wilson Adam LaRoche Bill McCarthy Andy Marte Brian McCann Jarrod Saltalamacchia Van Pope Jordan Schafer Ernesto Mejia Donell Linares Mike Jones Jared Prince Brett Nicholas	33 31 26 35 35 35 31 34 47 32 20 30 33	Ryan Langerhans Damien Jones Ryan Langerhans Adam Stern Gregor Blanco Carl Loadenthal Steven Doetsch Quentin Davis Gorkys Hernandez Cole Miles Cole Miles Ryan Strausborger Odubel Herrera	7 3 10 7 9 4 4 11 6 7 9 9 9 6	Junior Brignac Ryan Langerhans Adam Stern Gregor Blanco Onil Joseph Josh Burrus J.C. Holt Quentin Davis Gorkys Hernandez Cole Miles Cole Miles Ryan Strausborger Odubel Herrera	27 22 40 34 32 25 35 37 20 16 27 31 27
8	2000 2001 2002 2003 2004 2005 2006 2007 2008 2009 2010 2011	Jason Ross Travis Wilson Ryan Langerhans Richard Lewis Andy Marte Gregor Blanco Jarrod Saltalamacchia Van Pope Jordan Schafer Ernesto Mejia Cole Miles Cole Miles Ryan Strausborger Odubel Herrera Luis Sardinas	80 62 66 73 70 73 70 78 70 93 64 55 71 72 69	Travis Wilson Adam LaRoche Bill McCarthy Andy Marte Brian McCann Jarrod Saltalamacchia Van Pope Jordan Schafer Ernesto Mejia Donell Linares Mike Jones Jared Prince	33 31 26 35 35 35 31 34 47 32 20 30	Ryan Langerhans Damien Jones Ryan Langerhans Adam Stern Gregor Blanco Carl Loadenthal Steven Doetsch Quentin Davis Gorkys Hernandez Cole Miles Ryan Strausborger	7 3 10 7 9 4 4 11 6 7 9 9 9	Junior Brignac Ryan Langerhans Adam Stern Gregor Blanco Onil Joseph Josh Burrus J.C. Holt Quentin Davis Gorkys Hernandez Cole Miles Cole Miles Ryan Strausborger Odubel Herrera Luis Sardinas	27 22 40 34 32 25 35 37 20 16 27 31 27 27
B.	2000 2001 2002 2003 2004 2005 2006 2007 2008 2009 2010 2011 2012 2013	Jason Ross Travis Wilson Ryan Langerhans Richard Lewis Andy Marte Gregor Blanco Jarrod Saltalamacchia Van Pope Jordan Schafer Ernesto Mejia Cole Miles Cole Miles Ryan Strausborger Odubel Herrera Luis Sardinas Trever Adams	80 62 66 73 70 78 70 93 64 55 71 72 69 69	Travis Wilson Adam LaRoche Bill McCarthy Andy Marte Brian McCann Jarrod Saltalamacchia Van Pope Jordan Schafer Ernesto Mejia Donell Linares Mike Jones Jared Prince Brett Nicholas Rougned Odor	33 31 26 35 35 31 34 47 32 20 30 33 33	Ryan Langerhans Damien Jones Ryan Langerhans Adam Stern Gregor Blanco Carl Loadenthal Steven Doetsch Quentin Davis Gorkys Hernandez Cole Miles Cole Miles Ryan Strausborger Odubel Herrera Drew Robinson	7 3 10 7 9 4 4 11 6 7 9 9 9 6 7	Junior Brignac Ryan Langerhans Adam Stern Gregor Blanco Onil Joseph Josh Burrus J.C. Holt Quentin Davis Gorkys Hernandez Cole Miles Cole Miles Ryan Strausborger Odubel Herrera Luis Sardinas Rougned Odor	277 222 40 34 32 255 35 37 20 16 27 31 27 27 27
3	2000 2001 2002 2003 2004 2005 2006 2007 2008 2009 2010 2011 2012 2013 2014	Jason Ross Travis Wilson Ryan Langerhans Richard Lewis Andy Marte Gregor Blanco Jarrod Saltalamacchia Van Pope Jordan Schafer Ernesto Mejia Cole Miles Cole Miles Ryan Strausborger Odubel Herrera Luis Sardinas Trever Adams Christopher Bostick	80 62 66 82 69 73 70 73 70 93 64 55 71 72 69 69 81	Travis Wilson Adam LaRoche Bill McCarthy Andy Marte Brian McCann Jarrod Saltalamacchia Van Pope Jordan Schafer Ernesto Mejia Donell Linares Mike Jones Jared Prince Brett Nicholas Rougned Odor Preston Beck	 33 31 26 35 35 31 34 47 32 20 30 33 33 33 33 	Ryan Langerhans Damien Jones Ryan Langerhans Adam Stern Gregor Blanco Carl Loadenthal Steven Doetsch Quentin Davis Gorkys Hernandez Cole Miles Ryan Strausborger Odubel Herrera Drew Robinson Chris Garia	7 3 3 10 7 9 4 4 11 6 7 9 9 9 6 7	Junior Brignac Ryan Langerhans Adam Stern Gregor Blanco Onil Joseph Josh Burrus J.C. Holt Quentin Davis Gorkys Hernandez Cole Miles Ryan Strausborger Odubel Herrera Luis Sardinas Rougned Odor Chris Garia	27 22 40 34 32 25 35 37 20 16 27 31 27 27 27 45
3	2000 2001 2002 2003 2004 2005 2006 2007 2008 2009 2010 2011 2012 2013	Jason Ross Travis Wilson Ryan Langerhans Richard Lewis Andy Marte Gregor Blanco Jarrod Saltalamacchia Van Pope Jordan Schafer Ernesto Mejia Cole Miles Cole Miles Ryan Strausborger Odubel Herrera Luis Sardinas Trever Adams	80 62 66 73 70 78 70 93 64 55 71 72 69 69	Travis Wilson Adam LaRoche Bill McCarthy Andy Marte Brian McCann Jarrod Saltalamacchia Van Pope Jordan Schafer Ernesto Mejia Donell Linares Mike Jones Jared Prince Brett Nicholas Rougned Odor	33 31 26 35 35 31 34 47 32 20 30 33 33	Ryan Langerhans Damien Jones Ryan Langerhans Adam Stern Gregor Blanco Carl Loadenthal Steven Doetsch Quentin Davis Gorkys Hernandez Cole Miles Cole Miles Ryan Strausborger Odubel Herrera Drew Robinson Chris Garia Pin-Chieh Chen	7 3 10 7 9 4 4 11 6 7 9 9 9 6 7	Junior Brignac Ryan Langerhans Adam Stern Gregor Blanco Onil Joseph Josh Burrus J.C. Holt Quentin Davis Gorkys Hernandez Cole Miles Cole Miles Ryan Strausborger Odubel Herrera Luis Sardinas Rougned Odor	27 22 40 34 32 25 35 37 20 16 27 31 27 27 27 27 45
8	2000 2001 2002 2003 2004 2005 2006 2007 2008 2009 2010 2011 2012 2013 2014 2014 2015	Jason Ross Travis Wilson Ryan Langerhans Richard Lewis Andy Marte Gregor Blanco Jarrod Saltalamacchia Van Pope Jordan Schafer Ernesto Mejia Cole Miles Cole Miles Cole Miles Ryan Strausborger Odubel Herrera Luis Sardinas Trever Adams Christopher Bostick Mark Zagunis	80 62 66 82 69 73 70 78 70 93 64 55 71 72 69 69 81 78	Travis Wilson Adam LaRoche Bill McCarthy Andy Marte Brian McCann Jarrod Saltalamacchia Van Pope Jordan Schafer Ernesto Mejia Donell Linares Mike Jones Jared Prince Brett Nicholas Rougned Odor Preston Beck Victor Caratini	 33 31 26 35 35 31 34 47 32 20 30 33 33 33 31 	Ryan Langerhans Damien Jones Ryan Langerhans Adam Stern Gregor Blanco Carl Loadenthal Steven Doetsch Quentin Davis Gorkys Hernandez Cole Miles Cole Miles Ryan Strausborger Odubel Herrera Drew Robinson Chris Garia Pin-Chieh Chen Mark Zagunis	7 3 3 10 7 9 4 4 4 11 6 7 9 9 6 7 11 5 5	Junior Brignac Ryan Langerhans Adam Stern Gregor Blanco Onil Joseph Josh Burrus J.C. Holt Quentin Davis Gorkys Hernandez Cole Miles Cole Miles Cole Miles Ryan Strausborger Odubel Herrera Luis Sardinas Rougned Odor Chris Garia Pin-Chieh Chen	27 22 40 344 32 25 35 37 20 16 27 31 27 27 27 27 27 27 20
3	2000 2001 2002 2003 2004 2005 2006 2007 2008 2009 2010 2011 2012 2013 2014 2015 2016	Jason Ross Travis Wilson Ryan Langerhans Richard Lewis Andy Marte Gregor Blanco Jarrod Saltalamacchia Van Pope Jordan Schafer Ernesto Mejia Cole Miles Cole Miles Cole Miles Ryan Strausborger Odubel Herrera Luis Sardinas Trever Adams Christopher Bostick Mark Zagunis	80 62 66 82 69 73 70 78 70 93 64 55 71 72 69 69 81 78 71	Travis Wilson Adam LaRoche Bill McCarthy Andy Marte Brian McCann Jarrod Saltalamacchia Van Pope Jordan Schafer Ernesto Mejia Donell Linares Mike Jones Jared Prince Brett Nicholas Rougned Odor Preston Beck Victor Caratini Charcer Burks	 33 31 26 35 35 35 31 34 47 32 20 30 33 33 33 31 28 	Ryan Langerhans Damien Jones Ryan Langerhans Adam Stern Gregor Blanco Carl Loadenthal Steven Doetsch Quentin Davis Gorkys Hernandez Cole Miles Ryan Strausborger Odubel Herrera Drew Robinson Chris Garia Pin-Chieh Chen Mark Zagunis Rashad Crawford	7 3 3 10 7 9 4 4 11 6 7 9 9 6 7 7 11 5 5 8	Junior Brignac Ryan Langerhans Adam Stern Gregor Blanco Onil Joseph Josh Burrus J.C. Holt Quentin Davis Gorkys Hernandez Cole Miles Cole Miles Ryan Strausborger Odubel Herrera Luis Sardinas Rougned Odor Chris Garia Pin-Chieh Chen	277 222 344 325 355 377 200 166 277 311 277 277 277 277 277 273 38
	2000 2001 2002 2003 2004 2005 2006 2007 2008 2009 2010 2011 2012 2013 2014 2015 2016 2017	Jason Ross Travis Wilson Ryan Langerhans Richard Lewis Andy Marte Gregor Blanco Jarrod Saltalamacchia Van Pope Jordan Schafer Ernesto Mejia Cole Miles Cole Miles Ryan Strausborger Odubel Herrera Luis Sardinas Trever Adams Christopher Bostick Mark Zagunis	80 62 66 82 69 73 70 78 70 93 64 55 71 72 69 69 81 78 71 78 71 78	Travis Wilson Adam LaRoche Bill McCarthy Andy Marte Brian McCann Jarrod Saltalamacchia Van Pope Jordan Schafer Ernesto Mejia Donell Linares Mike Jones Jared Prince Brett Nicholas Rougned Odor Preston Beck Victor Caratini Charcer Burks Jesse Hodges	 33 31 26 35 35 35 31 34 47 32 20 30 33 33 33 31 28 26 	Ryan Langerhans Damien Jones Ryan Langerhans Adam Stern Gregor Blanco Carl Loadenthal Steven Doetsch Quentin Davis Gorkys Hernandez Cole Miles Cole Miles Ryan Strausborger Odubel Herrera Drew Robinson Chris Garia Pin-Chieh Chen Mark Zagunis Rashad Crawford Daniel Spingola	7 3 3 10 7 9 4 4 4 11 6 7 9 9 6 7 7 11 5 5 8 6	Junior Brignac Ryan Langerhans Adam Stern Gregor Blanco Onil Joseph Josh Burrus J.C. Holt Quentin Davis Gorkys Hernandez Cole Miles Cole Miles Ryan Strausborger Odubel Herrera Luis Sardinas Rougned Odor Chris Garia Pin-Chieh Chen	277 222 400 344 325 355 377 200 166 277 311 277 277 277 277 277 277 277 277 277 2
3	2000 2001 2002 2003 2004 2005 2006 2007 2008 2009 2010 2011 2012 2013 2014 2015 2016 2017 2018	Jason Ross Travis Wilson Ryan Langerhans Richard Lewis Andy Marte Gregor Blanco Jarrod Saltalamacchia Van Pope Jordan Schafer Ernesto Mejia Cole Miles Cole Miles Cole Miles Ryan Strausborger Odubel Herrera Luis Sardinas Trever Adams Christopher Bostick Mark Zagunis	80 62 66 82 69 73 70 78 70 93 64 55 71 72 69 69 81 78 71 78 71 75 55 52	Travis Wilson Adam LaRoche Bill McCarthy Andy Marte Brian McCann Jarrod Saltalamacchia Van Pope Jordan Schafer Ernesto Mejia Donell Linares Jonell Linares Jared Prince Brett Nicholas Rougned Odor Preston Beck Victor Caratini Charcer Burks Jesse Hodges Wladimir Galindo	 33 31 26 35 35 31 34 47 32 20 30 33 33 33 33 28 26 21 	Ryan Langerhans Damien Jones Ryan Langerhans Adam Stern Gregor Blanco Carl Loadenthal Steven Doetsch Quentin Davis Gorkys Hernandez Cole Miles Ryan Strausborger Odubel Herrera Drew Robinson Chris Garia Pin-Chieh Chen Mark Zagunis Rashad Crawford Daniel Spingola Aramis Ademan	7 3 3 10 7 9 4 4 11 6 7 9 9 6 7 7 11 5 5 8 6 3	Junior Brignac Ryan Langerhans Adam Stern Gregor Blanco Onil Joseph Josh Burrus J.C. Holt Quentin Davis Gorkys Hernandez Cole Miles Ryan Strausborger Odubel Herrera Luis Sardinas Rougned Odor Chris Garia Pin-Chieh Chen Jeffrey Baez Robert Garcia Robert Garcia	277 222 340 344 32 255 355 377 20 166 277 311 277 277 277 277 277 277 277 277 277 2
8	2000 2001 2002 2003 2004 2005 2006 2007 2008 2009 2010 2011 2012 2013 2014 2015 2014 2017 2018 2019	Jason Ross Travis Wilson Ryan Langerhans Richard Lewis Andy Marte Gregor Blanco Jarrod Saltalamacchia Van Pope Jordan Schafer Ernesto Mejia Cole Miles Cole Miles Cole Miles Ryan Strausborger Odubel Herrera Luis Sardinas Trever Adams Christopher Bostick Mark Zagunis Charcer Burks Trent Giambrone Andruw Monasterio Cam Balego	80 62 66 73 70 77 70 93 64 55 71 72 69 69 81 78 71 65 52 53	Travis Wilson Adam LaRoche Bill McCarthy Andy Marte Brian McCann Jarrod Saltalamacchia Van Pope Jordan Schafer Ernesto Mejia Donell Linares Mike Jones Jared Prince Brett Nicholas Rougned Odor Preston Beck Victor Caratini Charcer Burks Jesse Hodges Wladimir Galindo Miguel Amaya	 33 31 26 35 35 31 34 47 32 20 30 33 33 33 33 33 28 26 21 24 	Ryan Langerhans Damien Jones Ryan Langerhans Adam Stern Gregor Blanco Carl Loadenthal Steven Doetsch Quentin Davis Gorkys Hernandez Cole Miles Cole Miles Cole Miles Ryan Strausborger Odubel Herrera Drew Robinson Chris Garia Pin-Chieh Chen Mark Zagunis Rashad Crawford Daniel Spingola Aramis Ademan	7 3 3 10 7 9 4 4 11 6 7 9 9 6 7 11 5 5 8 6 3 8 8	Junior Brignac Ryan Langerhans Adam Stern Gregor Blanco Onil Joseph Josh Burrus Josh Burrus Josh Burrus Gorkys Hernandez Cole Miles Cole Grana Rougned Odor Chris Garia Pin-Chieh Chen Jeffrey Baez Robert Garcia Roberto Caro Zach Davis	277 222 3440 34432 255 355 377 200 166 277 311 277 277 277 277 277 277 277 277 277 2
3	2000 2001 2002 2003 2004 2005 2006 2007 2008 2009 2010 2011 2012 2013 2014 2015 2014 2015 2016 2017 2018 2019 2021	Jason Ross Travis Wilson Ryan Langerhans Richard Lewis Andy Marte Gregor Blanco Jarrod Saltalamacchia Van Pope Jordan Schafer Ernesto Mejia Cole Miles Cole Miles Cole Miles Ryan Strausborger Odubel Herrera Luis Sardinas Trever Adams Christopher Bostick Mark Zagunis Charcer Burks Trent Giambrone Andruw Monasterio Cam Balego Yohendrick Pinango	80 62 66 73 70 78 70 93 64 55 71 72 69 69 81 78 78 71 65 52 53 50	Travis Wilson Adam LaRoche Bill McCarthy Andy Marte Brian McCann Jarrod Saltalamacchia Van Pope Jordan Schafer Ernesto Mejia Donell Linares Mike Jones Jared Prince Brett Nicholas Rougned Odor Preston Beck Victor Caratini Charcer Burks Jesse Hodges Wladimir Galindo Miguel Amaya Yohendrick Pinango	 33 31 26 35 35 31 34 47 32 20 30 33 31 33 31 28 26 21 24 16 	Ryan Langerhans Damien Jones Ryan Langerhans Adam Stern Gregor Blanco Carl Loadenthal Steven Doetsch Quentin Davis Gorkys Hernandez Cole Miles Cole Miles Ryan Strausborger Odubel Herrera Drew Robinson Chris Garia Pin-Chieh Chen Mark Zagunis Rashad Crawford Daniel Spingola Aramis Ademan Ryan Reynolds	7 3 3 10 7 9 4 4 11 6 7 9 9 4 4 11 6 7 9 9 6 7 7 11 5 5 8 6 3 8 8 4	Junior Brignac Ryan Langerhans Adam Stern Gregor Blanco Onil Joseph Josh Burrus J.C. Holt Quentin Davis Gorkys Hernandez Cole Miles Cole Miles Cole Miles Ryan Strausborger Atrausborger Odubel Herrera Luis Sardinas Rougned Odor Chris Garia Pin-Chieh Chen Jeffrey Baez Robert Garcia Roberto Caro Zach Davis Jordan Nwogu	277 222 340 344 3225 355 377 200 166 277 311 277 277 277 277 277 318 200 388 66 199 299 166
	2000 2001 2002 2003 2004 2005 2006 2007 2008 2009 2010 2011 2012 2013 2014 2015 2014 2017 2018 2019	Jason Ross Travis Wilson Ryan Langerhans Richard Lewis Andy Marte Gregor Blanco Jarrod Saltalamacchia Van Pope Jordan Schafer Ernesto Mejia Cole Miles Cole Miles Cole Miles Ryan Strausborger Odubel Herrera Luis Sardinas Trever Adams Christopher Bostick Mark Zagunis Charcer Burks Trent Giambrone Andruw Monasterio Cam Balego	80 62 66 73 70 77 70 93 64 55 71 72 69 69 81 78 71 65 52 53	Travis Wilson Adam LaRoche Bill McCarthy Andy Marte Brian McCann Jarrod Saltalamacchia Van Pope Jordan Schafer Ernesto Mejia Donell Linares Mike Jones Jared Prince Brett Nicholas Rougned Odor Preston Beck Victor Caratini Charcer Burks Jesse Hodges Wladimir Galindo Miguel Amaya Yohendrick Pinango Kevin Alcantara	 33 31 26 35 35 31 34 47 32 20 30 33 33 33 33 33 28 26 21 24 	Ryan Langerhans Damien Jones Ryan Langerhans Adam Stern Gregor Blanco Carl Loadenthal Steven Doetsch Quentin Davis Gorkys Hernandez Cole Miles Ryan Strausborger Odubel Herrera Drew Robinson Chris Garia Pin-Chieh Chen Mark Zagunis Rashad Crawford Daniel Spingola Aramis Ademan Aramis Ademan Ryan Reynolds Kevin Alcantara	7 3 3 10 7 9 4 4 11 6 7 9 9 6 7 11 5 5 8 6 3 8 8	Junior Brignac Ryan Langerhans Adam Stern Gregor Blanco Onil Joseph Josh Burrus Josh Burrus Josh Burrus Gorkys Hernandez Cole Miles Cole Grana Rougned Odor Chris Garia Pin-Chieh Chen Jeffrey Baez Robert Garcia Roberto Caro Zach Davis	277 222 340 344 3225 355 377 200 166 277 311 277 277 277 277 277 318 200 388 66 199 299 166
3	2000 2001 2002 2003 2004 2005 2006 2007 2008 2009 2010 2011 2012 2013 2014 2015 2014 2015 2016 2017 2018 2019 2021	Jason Ross Travis Wilson Ryan Langerhans Richard Lewis Andy Marte Gregor Blanco Jarrod Saltalamacchia Van Pope Jordan Schafer Ernesto Mejia Cole Miles Cole Miles Cole Miles Ryan Strausborger Odubel Herrera Luis Sardinas Trever Adams Christopher Bostick Mark Zagunis Charcer Burks Trent Giambrone Andruw Monasterio Cam Balego Yohendrick Pinango	80 62 66 73 70 78 70 93 64 55 71 72 69 69 81 78 78 71 65 52 53 50	Travis Wilson Adam LaRoche Bill McCarthy Andy Marte Brian McCann Jarrod Saltalamacchia Van Pope Jordan Schafer Ernesto Mejia Donell Linares Mike Jones Jared Prince Brett Nicholas Rougned Odor Preston Beck Victor Caratini Charcer Burks Jesse Hodges Wladimir Galindo Miguel Amaya Yohendrick Pinango Kevin Alcantara Juan Mora	 33 31 26 35 35 31 34 47 32 20 30 33 31 33 31 28 26 21 24 16 	Ryan Langerhans Damien Jones Ryan Langerhans Adam Stern Gregor Blanco Carl Loadenthal Steven Doetsch Quentin Davis Gorkys Hernandez Cole Miles Ryan Strausborger Odubel Herrera Drew Robinson Chris Garia Pin-Chieh Chen Mark Zagunis Rashad Crawford Daniel Spingola Aramis Ademan Ryan Reynolds Kevin Alcantara Ethan Hearn	7 3 3 10 7 9 4 4 11 6 7 9 9 4 4 11 6 7 9 9 6 7 7 11 5 5 8 6 3 8 8 4	Junior Brignac Ryan Langerhans Adam Stern Gregor Blanco Onil Joseph Josh Burrus J.C. Holt Quentin Davis Gorkys Hernandez Cole Miles Cole Miles Cole Miles Ryan Strausborger Atrausborger Odubel Herrera Luis Sardinas Rougned Odor Chris Garia Pin-Chieh Chen Jeffrey Baez Robert Garcia Roberto Caro Zach Davis Jordan Nwogu	277 222 340 344 3225 355 377 200 166 277 311 277 277 277 277 277 318 200 388 66 199 299 166
8	2000 2001 2002 2003 2004 2005 2006 2007 2008 2009 2010 2011 2012 2013 2014 2015 2016 2017 2018 2019 2021 2022	Jason Ross Travis Wilson Ryan Langerhans Richard Lewis Andy Marte Gregor Blanco Jarrod Saltalamacchia Van Pope Jordan Schafer Ernesto Mejia Cole Miles Cole Miles Ryan Strausborger Odubel Herrera Luis Sardinas Trever Adams Christopher Bostick Mark Zagunis Charcer Burks Trent Giambrone Andruw Monasterio Cam Balego Yohendrick Pinango Kevin Alcantara	80 62 66 73 70 78 70 93 64 55 71 72 69 69 81 72 69 69 81 71 65 52 53 50 76	Travis Wilson Adam LaRoche Bill McCarthy Andy Marte Brian McCann Jarrod Saltalamacchia Van Pope Jordan Schafer Ernesto Mejia Donell Linares Mike Jones Jared Prince Brett Nicholas Rougned Odor Preston Beck Victor Caratini Charcer Burks Jesse Hodges Wladimir Galindo Miguel Amaya Yohendrick Pinango Kevin Alcantara Juan Mora James Triantos	 33 31 26 35 35 35 31 34 47 32 20 30 33 33 33 31 28 26 21 24 16 19 	Ryan Langerhans Damien Jones Ryan Langerhans Adam Stern Gregor Blanco Carl Loadenthal Steven Doetsch Quentin Davis Gorkys Hernandez Cole Miles Cole Miles Cole Miles Ryan Strausborger Odubel Herrera Drew Robinson Chris Garia Pin-Chieh Chen Mark Zagunis Rashad Crawford Daniel Spingola Aramis Ademan Aramis Ademan Ryan Reynolds Kevin Alcantara Ethan Hearn James Triantos	7 3 10 7 9 4 4 11 6 7 9 9 6 7 11 5 5 8 6 3 8 4 6	Junior Brignac Ryan Langerhans Adam Stern Gregor Blanco Onil Joseph Josh Burrus Josh Burrus Gorkys Hernandez Cole Miles Ryan Strausborger Odubel Herrera Luis Sardinas Rougned Odor Chris Garia Pin-Chieh Chen Jeffrey Baez Robert Garcia Robert Caro Zach Davis Jordan Nwogu James Triantos	27 22 40 34 32 25 35 37 20 16 27 27 27 27 27 27 27 31 27 27 27 27 27 27 27 27 27 27 27 27 20 38 16 19 29 29 29 29 20 20 20 20 20 20 20 20 20 20 20 20 20
	2000 2001 2002 2003 2004 2005 2006 2007 2008 2009 2010 2011 2012 2013 2014 2015 2014 2015 2016 2017 2018 2019 2021	Jason Ross Travis Wilson Ryan Langerhans Richard Lewis Andy Marte Gregor Blanco Jarrod Saltalamacchia Van Pope Jordan Schafer Ernesto Mejia Cole Miles Cole Miles Cole Miles Ryan Strausborger Odubel Herrera Luis Sardinas Trever Adams Christopher Bostick Mark Zagunis Charcer Burks Trent Giambrone Andruw Monasterio Cam Balego Yohendrick Pinango	80 62 66 73 70 78 70 93 64 55 71 72 69 69 81 78 78 71 65 52 53 50	Travis Wilson Adam LaRoche Bill McCarthy Andy Marte Brian McCann Jarrod Saltalamacchia Van Pope Jordan Schafer Ernesto Mejia Donell Linares Mike Jones Jared Prince Brett Nicholas Rougned Odor Preston Beck Victor Caratini Charcer Burks Jesse Hodges Wladimir Galindo Miguel Amaya Yohendrick Pinango Kevin Alcantara Juan Mora	 33 31 26 35 35 31 34 47 32 20 30 33 31 33 31 28 26 21 24 16 	Ryan Langerhans Damien Jones Ryan Langerhans Adam Stern Gregor Blanco Carl Loadenthal Steven Doetsch Quentin Davis Gorkys Hernandez Cole Miles Ryan Strausborger Odubel Herrera Drew Robinson Chris Garia Pin-Chieh Chen Mark Zagunis Rashad Crawford Daniel Spingola Aramis Ademan Ryan Reynolds Kevin Alcantara Ethan Hearn	7 3 3 10 7 9 4 4 11 6 7 9 9 4 4 11 6 7 9 9 6 7 7 11 5 5 8 6 3 8 8 4	Junior Brignac Ryan Langerhans Adam Stern Gregor Blanco Onil Joseph Josh Burrus J.C. Holt Quentin Davis Gorkys Hernandez Cole Miles Cole Miles Cole Miles Ryan Strausborger Atrausborger Odubel Herrera Luis Sardinas Rougned Odor Chris Garia Pin-Chieh Chen Jeffrey Baez Robert Garcia Roberto Caro Zach Davis Jordan Nwogu	277 222 344 3225 353 353 377 277 277 277 277 277 277 277 277 27

VEADI V RATTING I FADEDS



Who Are The Myrtle Beach Mermen?

HBO's hit series 'Eastbound & Down,' which concluded in late 2013, filmed both during the 2011 summer and February 2012 at TicketReturn.Com Field at Pelicans Ballpark.

The show's star, Kenny Powers (played by Danny McBride), made his return to American professional baseball with a fictitious team known as the Myrtle Beach Mermen, the Double-A affiliate of a Major League team simply dubbed 'Texas.' Filming for the season brought a full host of stars to Myrtle Beach, including Danny McBride, Jason Sudeikis, Matthew McConaughey, Will Ferrell and Val Kilmer.

History

2013

The Pelicans continued to impress under the Rangers umbrella and the direction of third-year skipper and eventual 2013 Carolina League Manager of the Year, Jason Wood. The Pelicans would advance to the postseason for the third consecutive season for the first time in team history. They were also the only Carolina League team to make the postseason in each of the previous three campaigns and the only Rangers affiliate to do so as well.

Yet for the third straight year, the Birds couldn't make it out of the first round of the postseason. The eventual champs, the Salem Red Sox, swept the Pelicans with a pair of one-run wins.

The club was powered, once again, by the pitching staff. The Pelicans recorded the highest ERA of the Wood era, but it was still the Carolina League's second-lowest ERA (3.71).

Alec Asher made the jump from Spokane for his first full professional season, leading the team and the circuit with 139 strikeouts. He also ranked among the league leaders in ERA (fourth, 2.90), WHIP (fourth, 1.20), and wins (tied for seventh, nine).

Asher posted the most innings of any Pelicans hurler (133.1).

Jackson was the club's Opening Day starter and also got the nod for the Carolina League in the Carolina-California League All-Star Game before his first promotion to Double-A on August 1.

Nick Martinez had the league's third-lowest ERA (2.87) and 10th-most strikeouts (105). Texas promoted him along with Jackson on the same day.

The Rangers' first selection in the 2013 draft, RHP Alex "Chi Chi" Gonzalez, would fill one of those vacancies in the rotation and make his final five starts of the season with Myrtle Beach, allowing just one run over 12.0 IP in his last three regular season outings.



The Pelicans' offense was led by its middle infield combo of second baseman Rougned Odor and shortstop Luis Sardinas.

The 19-year-old Odor ranked among the CL leaders in batting (third, .305), doubles (tied for fifth, 33), and stolen bases (tied for fifth, 27) despite spending the final month of the season with Frisco.

Sardinas, who also joined Odor in Frisco in August, had the sixth-best average (.298) and tied for the fifthmost stolen bases (27) in the CL.

The Pelicans finished the season with the second-most wins in the Carolina League and had four different win streaks of at least six games, including a season-best eight games from May 7-14.

In addition to Jackson, the Pelicans had Asher, Martinez, Odor and Sardinas selected to the Carolina League-California League All-Star Game in San Jose, California.

2014

In what turned out to be the final year of the Pelicans in the Rangers system, the club posted one of its best years in franchise history. The best first half winning percentage in team history (.647) propelled the Pelicans to the playoffs for a fourth straight season, and the team made the Mills Cup Championship for the first time since 2008, only to fall to the Potomac Nationals.

With the most dominant offense in the league from start to finish, the Pelicans tore out of the gates with a 40-18 start despite an 0-4 opening series. Behind soon-to-be league MVP Joey Gallo, the Pelicans clubbed their way to victory. The slugger blasted 21 home runs in just 58 Carolina League games before his promotion to Double-A. The total was enough to pace the league all season, and it was the most homers in a single-season by a Pelicans since 2009, when Cody Johnson hit 32. Gallo homered three times in a game twice, something no Pelican had ever done. But he wasn't the only one with power. The team hit 111 long balls in 2015, the fourth-most in team history, and recorded the first 100-homer season for the franchise since 2009. Jorge Alfaro (13), Nick Williams (13), Preston Beck (11) and Christopher Bostick (11) all knocked out double-digits bombs.

The team could run as well. The Birds stole 154 bases, the most in team history and by far the most in the league that year. Chris Garia, an unheralded minor leaguer entering the season, set the club's singleseason stolen base record with 45 and might have had more had he not been injured the last two weeks of the year.

As was the case every year in the Rangers-era, the Pelicans were not too shabby on the hill either. The Pelicans placed a league-best and franchise record eight players on the mid-season All-Star team, three of whom were pitchers: starters Andrew Faulkner and Alex "Chi Chi" Gonzalez, and reliever Alexander Claudio joined position players Alfaro, Beck, Gallo, Garia and Williams. Faulkner spent most of the year near the top of the league in wins (10) and ERA (2.07), and did not allow a home run until his final High-A start on July 21, the latest of any qualifying pitcher in Minor League Baseball. Gonzalez took a no-hitter into the fifth inning on multiple occasions, and Claudio was dominant during 2015. He finished the season in Arlington with the Texas Rangers, marking only the second time that a player spent time with both the Pelicans and the Rangers in the same season.

The staff was second in the league in ERA for the year (3.43), and the bullpen blew just 14 saves all season, anchored by Jose Leclerc (14-for-16 in saves) and Abel De Los Santos (8-for-9).

The Pelicans ran away with the first half crown with a 44-24 record, 11 games up on second-place Salem. As was often the case during the four-year run with the Rangers, promotions hurt the Birds in the second half.



Despite the promotions of Gallo (June 8), Keone Kela (May 10), Odubel Herrera (May 12), Gonzalez (June 8), Will Lamb (June 16), Claudio (June 25), Hanser Alberto (July 4), Alfaro (August 4) and Nick Williams (August 15), the Pelicans scratched and clawed their way to the second-half title. It was only the third

time that the Pelicans had won both the first and second halves (2000, 2008), and they did it by finishing the season without their top three home run hitters, and three of their top five RBI producers.

The Pelicans avenged their 2014 series loss to Salem despite a heartbreaking Game One loss in extra-innings on a controversial home run call.

After winning back-to-back games to beat Salem 2-1 in the series, the Birds opened with a win against Potomac in the Mills Cup Championship Series. However, the P-Nats tied things up at one game apiece before heading back to Virginia for the final three games. There, Potomac outpaced the Pelicans in 12-7 and 5-1 wins to take the series, 3-1.

The 2014 year also saw a near-record number of former Pelicans make their big league debuts. Second to only the 2005 season (14), 2014 featured 13 Pelicans to make the Show for the first time.



Luke Jackson dominated the Carolina League in 2013 on his way to an August promotion to Double-A.

2015

The Pelicans' first year as a Cubs affiliate was a hit throughout the Grand Strand. Myrtle Beach captured the first-half Southern Division title en route to the best regular season record in the Carolina League by six games. The campaign culminated with a Mills Cup Championship for the first time since 2000, the Pelicans' third total and second outright title.

A wobbly April left Myrtle Beach at 10-9, but eventual Carolina League Manager of the Year Mark Johnson was able to steady the club's path as soon as the calendar flipped to May. The Pelicans began the month by winning 13 of the 16 games, including each the first five contests. Myrtle Beach finished the month 21-7 behind a torrid pitching staff backed by an airtight defense; the Pelicans surrendered more than four runs in just seven contests throughout the month, including each of the last 11.

That would prove to be a theme throughout the season. Myrtle Beach finished with a 3.01 ERA, the club's best since their 2000 championship season and the Carolina League's top mark since at least the 2005 season. Pelicans pitchers surrendered just 1035 hits in 2015 (7.9 H/9), the fewest among any team in the circuit. Myrtle Beach also issued only 339 walks in 1183.0 innings (2.6 BB/9), the second-fewest among any staff in the Carolina League.

At the forefront of the effort were a pair of Mid-Season All-Stars in Duane Underwood Jr. and Jonathan Martinez. The latter led the league in ERA at 2.56, surrendering just 82 hits in 116.0 frames to post a 9-2 record. Underwood Jr. finished 6-3 with a 2.58 ERA. Right-hander Jen-Ho Tseng also finished in the top 10 in the league in ERA at 3.55, registering a 7-7 record in 119.0 innings.

Myrtle Beach also received outstanding starting performances from Paul Blackburn (7-5, 3.11 ERA), Tyler Skulina (3-6, 3.11 ERA) and Daury Torrez (10-6, 3.75 ERA), but the staff's dominance was truly an amazing display of depth. Jasvir Rakkar (2.98 ERA) finished second in the league with 16 saves, and all but one of the 20 pitchers who tossed at least 15.0 innings posted an ERA below 4.00, with 13 compiled marks below 3.00.

While the club's pitching and defense starred, the Pelicans' patient offensive approach helped knock out talented starters early from games to reach the underbelly of opponents' bullpens. Myrtle Beach scored the second-most runs in the league (581) while also ranking second in both on-base percentage (.333) and slugging percentage (.365).

Mark Zagunis earned both Mid-Season and Postseason All-Star nominations, finishing second in the league in both OBP (.406) and walks (80), third in runs scored (78) and eighth in batting average (.271). Utility man Chesny Young also earned Postseason All-Star honors by being setting a Carolina League record with a 44-game on-base streak from June 6 through July 25. Young was the only player in the circuit to post an average above .300 at .321, 24 points higher than the second-place hitter. He finished second in total plate appearances per strikeout (10.27), third in OBP in .394 and in a tie for third in hits (129).

Jacob Rogers finished in the top-five in the league in home runs (12), batting .249/.347/.399 while Jeimer Candelario hit .270/.318/.415 in 82 games before earning a promotion to Double-A Tennessee.

The Pelicans sailed to the first-half division title with a 41-28 record. They went 40-29 in the second half to finish in second before taking care of Winston-Salem with a pair of one-run victories in Games 2 and 3 of the Southern Division Championship Series.

Myrtle Beach earned another one-run victory of Wilmington in Game 1 of the Mills Cup Championship Series before blanking the Blue Rocks 2-0 in Game 2. With Game 3 tied 2-2 with two outs in the bottom of the ninth, Pin-Chief Chen rolled a walk-off single to left to give the Pelicans a series sweep and their first championship in 15 seasons.

2016

Myrtle Beach's second season as a Cubs affiliate was just as big of a hit as their first, with the Pelicans becoming the Carolina League's first outright back-to-back champions since the Winston-Salem Spirits, who were also a Chicago Cubs affiliate at the time, did so in 1985-86. In addition to earning the fourth

title in Pelicans history, the Birds participated in their third consecutive Mills Cup Championship series, the Carolina League's longest run since Frederick went to three straight Mills Cup Finals from 2005-07.

Making the postseason for the sixth straight year took some heavy lifting. On July 21, the Pelicans found themselves with a 49-48 overall record. Three days later, right-hander Zach Hedges, who posted a sparkling 2.89 ERA in 16 starts, was promoted to Double-A Tennessee. On that same day, Myrtle Beach scratched shortstop Gleyber Torres and center fielder Rashad Crawford from the lineup. Both those key, up-the-middle players were traded on July 25 in a package that netted the Cubs lefthander Aroldis Chapman.

Despite losing three of their best players, the Pelicans took off. After the 24th, including the postseason, the Birds went 38-11 (.776). Myrtle Beach's 46-23 second half record was their best in club history and tops in the league in any half since Kinston went 47-23 in the first half of the 2006 campaign. The Pelicans' second half Southern Division Championships marked their fourth straight season with at least one division title and helped Myrtle Beach to their sixth consecutive winning season at 82-57.



Despite only 58 games in the Carolina League, third baseman Joey Gallo captured the league's MVP, joining Marcus Giles (1999) as the only Pelican to win the award.

During their second half ride, the Pelicans enjoyed arguably their most successful month in club history. Myrtle Beach finished August with a 22-5 record, their most victories in any month of recorded Pelicans history (through the 2005 season). In fact, the Birds tied with Short Season Class A Eugene, also a Cubs affiliate, for the best record in all of professional baseball during the month. Finishing behind the pair of Cubs affiliates was the Cubs themslves, with a mark of 22-6.

Myrtle Beach nipped Salem 2-1 in a decisive Game 3 of the SDCS for a berth in the Mills Cup Championship Series with the Lynchburg Hillcats. After losing Game 1 by a score of 4-3 in 12 innings, the Pelicans won 8-3 in Game 2 to even up the series. The Birds' pitching was masterful in a 7-0 shutout in Game 3, which put them on the precipice of their second straight title. In Game 4, right-hander James Pugliese whiffed seven in 4.1 scoreless innings of relief, and a three-run seventh inning propelled Myrtle Beach to a 5-3 win and the Mills Cup title.

Strong pitching and defense were constants for the Pelicans throughout the 2016 campaign. The Pelicans finished with the Carolina League's best ERA (3.47), while also issuing the fewest walks (411) and allowing the fewest home runs (65) and the second-fewest hits (1,176). Right-handed starter Trevor Clifton took home a number of honors, including both the Carolina League and Chicago Cubs Minor League Pitcher of the Year. The Maryville, Tenn., native led the circuit in ERA at 2.72, nearly a full run better than second-place Jordan Stephens of Winston-Salem. Clifton also paced the league in batting average against (.225) and WHIP (1.16) while coming in third in strikeouts (129). Among starters, the right-hander also placed third in strikeouts per nine innings (9.8).

The Pelicans were led offensively by first baseman Yasiel Balaguert and infielder David Bote. The former finished the season with 96 RBIs, the most ever in a campaign for a Myrtle Beach hitter. Over the year's final 49 games, including the postseason, Balaguert batted .318/.360/.521, driving in 41 runs. The Chicago Cubs' Minor League Player of the Month for August, Bote led all of the organization's farmhands with a .367 average and 16 runs scored during the month. His 15 extra-base hits were tied for the most in the system. The Longmont, Colo., native closed the regular year riding a 27-game on-base streak, the longest of any Pelican during the season, batting .365/.434/.583 with 21 RBIs during that stretch. He only continued to rake in the postseason, batting 15-for-26 (.577/.677/.769) with nine RBIs in seven playoff games en route to winning the Carolina League's postseason Most Valuable Player award.



The 2016 season also saw some special moments with Pelicans alumni. On May 17, the Atlanta Braves

A walk-off single by Pin-Chieh Chen gave the Pelicans a sweep in the Mills Cup Championship Series over Wilmington and their first championship since 2000.



HISTORY | PELICANS FRANCHISE HISTORY

named former Myrtle Beach skipper Brian Snitker their interim manager, making Snitker the first former Pelicans skipper to pilot a club in The Show.

2017

While their 2017 campaign did not end in a championship, Myrtle Beach did tie a Carolina League record with their seventh consecutive postseason appearance.

On May 24, the Pelicans were just 23-22, sitting in third place in the Southern Division, 4.0 games behind Buies Creek. The Birds then went on to rattle off 17 victories in 21 games to win the division, becoming the first team in all of Minor League Baseball to clinch a postseason spot with their 3-0 triumph over Frederick on June 14.

The Birds wound up finishing with the circuit's best first-half record at 43-27. However, Myrtle Beach cooled considerably in the second half, with the club's 30-40 mark tying for the league's second-worst record over the final 70 games. Still, though, the Pelicans registered their seventh consecutive winning season with a 73-67 overall record.

Nonetheless, the second half still had several memorable moments. On August 24, the Pelicans edged Down East 5-4, marking the 2,000th victory in manager Buddy Bailey's legendary career. That triumph made the Madison Heights, Va., native the 11th minor league skipper to ever reach the 2,000-win plateau, and the first since Johnny Lipon did so during the 1990 campaign with the High-A Lakeland Tigers.

Just a few weeks later, with Hurricane Irma bearing down on the southeastern United States, the Carolina League shortened the Mills Cup Playoffs, canceling the Mills Cup Championship Series. Thus, the circuit's title would be split between the winners of the now-best-of-three Southern Division Championship Series and Northern Division Championship Series.

Just before Game 1 of the SDCS, the Chicago Cubs announced that star catcher Willson Contreras would begin an injury rehabilitation assignment with the Pelicans. Contreras wound up going 1-for-4 over two

games, but it wasn't enough for Myrtle Beach, which was swept 2-0 by Down East in the rainshortened series to end the season.

Thirteen different former Pelicans would make their major league debut during the 2017 campaign, tied for the second-most in a single season in club history (2014, 14). That included right-hander Dillon Maples, who began the campaign on Myrtle Beach's Opening Day roster. The Sanford, N.C., native became the first Myrtle Beach alumnus since Alex Claudio in 2014 to play for the Birds and make his debut in The Show in the same season.



Trevor Clifton was named both the Chicago Cubs' and the Carolina League's Pitcher of the Year.



All good things must come to an end, and it was an impressive streak that concluded in 2018 as the Birds failed to make the playoffs for the first time since 2010. After tying the Carolina League record with sevenstraight appearances in the postseason in 2017, it was a struggling offense that held the Pelicans back in the franchise's 20th season.

The Myrtle Beach offense set nine new lows in the history of the Pelicans, including batting average (.232), hits (1,013), runs (468), at-bats (4,360), total bases (1,393), doubles (173), home runs (55), extra base hits (249) and RBIs (409). The offensive woes were somewhat offset by a stellar pitching staff that managed a 3.51 ERA, which placed third in the Carolina League.

In terms of the pitching staff, the highlight of the season was an incredible performance by Keegan Thompson on June 14. On a Thursday night in Myrtle Beach, Thompson threw seven brilliant, perfect innings with eight strikeouts. Due to a high pitch-count, he was removed from the game after the seventh, but that did nothing to diminish the dominance that he displayed on the hill in Pelicans Ballpark.



Keegan Thompson threw seven perfect innings on June 14th before being removed due to a high pitch count.

While mound saw most of the highlights for the Pelicans in 2018, there were plenty from the bats as well. On May 29th, Tyler Alamo broke a 2-2 tie in the bottom of the 10th inning against Winston-Salem with a walk-off grand slam. It marked the third straight season that the Birds had knocked a grand slam against the Dash. That was one of six walk-off wins for the Pelicans in 2018.

The Pelicans were paced on the offensive side by catcher Jhonny Pereda, who burst on the scene to hit .272/.347/.363 over the course of 122 games. Coming into the season, Pereda had only started 149 games at catcher over his last four seasons.

Pelicans' manager Buddy Bailey, who convinced the Cubs to let the catcher start in Myrtle Beach over going back to South Bend, started him behind the plate 83 times, and it paid off. The 23-year-old threw out 38 percent of base runners to go along with his stellar

offensive numbers.

Pereda was one of three mid-season All-Star selections for the Pelicans, with the other two being top-Cubs prospect and shortstop Aramis Ademan and reliever Tyler Peyton.

On the hill, Tyson Miller (3.54 ERA) and Alex Lange (3.74) placed sixth and seventh, respectively, in Carolina League ERA over their 23 starts apiece. Miller led the league in strikeouts (126), WHIP (1.09) and batting average against (.220) on the season.

Even with the strong staff, the Pelicans finished seven games out of first place in the first half and 15.5 out in the second half.

On the major-league side of things, seven former Pelicans made their way up to Chicago and other big league teams. Billy McKinney (New York Yankees), Pedro Araujo (Baltimore Orioles), David Bote (Cubs), Gleyber Torres (Yankees), Duane Underwood Jr. (Cubs), James Norwood (Cubs) and Ryan Cordell (Chicago White Sox) all made it to The Show in 2018.

History

After their streak of seven-consecutive postseason appearances was snapped during the 2018 season, the 2019 Pelicans faltered again and finished with the second fewest wins in club history. Myrtle Beach finished with a record of 55-81 and for the second straight season they finished ninth in the Carolina League. It was the first time since the 2009 and 2010 seasons in which the Birds failed to make the postseason in consecutive seasons.

The Pelicans set new franchise lows in batting average (.227), hits (972) and at-bats (4274), but their struggles on the offensive side were slightly offset by the pitching staff, especially in the second half. After the All-Star break the Pelicans' pitching staff was bolstered by promotions from Low-A South Bend and collected an ERA of 3.48 which ranked sixth in the league.

One standout on the mound was Jack Patterson who began the year in the Midwest League but was promoted to Myrtle Beach on July 5 and was brilliant. The southpaw delivered a historic run in which he made five starts with the Pelicans and did not give up an earned run in the 23.2 innings that he pitched. He continued that run after his promotion to Double-A Tennessee and ended up throwing 35.0 innings without being charged with an earned run.

The Pelicans were also given a major spark by the flamethrowing Brailyn Marquez, the Cubs' top pitching prospect who matched the temperatures in the month of August with his blistering fastball. In his Myrtle Beach debut, Marquez threw 13 pitches in the first inning, 12 of which were over 100 miles per hour. The lefty held opponents to a .214 batting average against and held a 1.71 ERA in his five appearances with the Birds.

Myrtle Beach was also treated to the loud home runs that Miguel Amaya provided throughout the summer. The Cubs' No. 1 catching prospect displayed his power as he mashed 11 homers and 24 doubles in 99 games. Not only was Amaya fun to watch at the plate, he was equally electric behind the plate as well. The 20-year-old threw out 46 runners, which ranked second in all of Minor League Baseball. Amaya was one of four players in the league to be selected to participate in the SiriusXM Futures Game held in Cleveland, OH during Major League Baseball's All-Star weekend.

One of the most memorable moments of the season came in an early May game against the Salem Red Sox. The Pelicans beat the Sox 12-2 that night, but it was a defensive web gem from the Pelicans' pitcher Javier Assad that was the star of the game. On a bunt up the first base side, Assad ran off the mound to field the ball, but when the baseball popped out of his glove, he instinctively kicked the ball to Cam Balego at first to record the out. The play was the No. 2 play on Sportscenter's Top 10 Plays the following day.

Assad was one of four Pelicans selected to the Mid-Season All-Star game which was held in Frederick. Pitchers Jesus Camargo and Paul Richan and catcher Tyler Payne were the other three representatives from Myrtle Beach.

The Pelicans received a boost offensively in early August when the Chicago Cubs assigned utility man Ben Zobrist to rehab in Myrtle Beach. During his three-game stint, Zobrist launched two home runs and was a vital influence in the clubhouse.

*1999	Myrtle/Wilmington	2006	Kinston	2013	Salem
2000	Myrtle Beach	2007	Frederick	2014	Potomac
2001	Salem	2008	Potomac	2015	Myrtle Beach
2002	Lynchburg	2009	Lynchburg	2016	Myrtle Beach
2003	Winston-Salem	2010	Potomac	2017	*Down East/Lynchburg
2004	Kinston	2011	Frederick	2018	Buies Creek
2005	Frederick	2012	Lynchburg	2019	Wilmington
2021	Charleston **	2022	Charleston	2023	Charleston
*Hurrica	ne Floyd **Low-	A East			

CAROLINA LEAGUE CHAMPIONS

Minor League Baseball and the Myrtle Beach Pelicans returned to the ballpark following the cancellation of the 2020 season due to COVID-19. The Pelicans finished two games under .500 at 59-61 in the newly formed Low-A East league, finishing second in the South Division.

2021 saw multiple changes to the schedule, including a 120 game slate and six-game series, taking place from Tuesday through Sunday. After competing in the Carolina League from 1999-2019, the Pelicans matched up against new South Division opponents, including the Augusta GreenJackets, Columbia Fireflies, and eventual champions Charleston RiverDogs for 90 of the 120 games. The Pelicans also played series against other teams from around the Low-A East and former Carolina League teams, including the Lynchburg Hillcats, Salem Red Sox, Down East Wood Ducks, and Fayetteville Woodpeckers.

For the first time under Cubs affiliation, the Pelicans saw an entirely new team come to Myrtle Beach, with each player on the roster wearing the Pelicans uniform for the first time. This was also the Pelicans' first season at the Low-A level with the Cubs, after being the Advance A affiliate of the Braves, Rangers, and Cubs from 1999-2020.

As a team, the Pelicans struggled on the hitting side for a majority of the season. Myrtle Beach posted a .229 batting clip for the year, ranking ninth out of 12 Low-A East teams. The pitching staff was more consistent through the summer, as the Pelicans held a 4.39 team ERA and 1,215 strikeouts, a number that ranked fourth in the league.

DJ Herz anchored the Pelicans' pitching staff with a 3.53 ERA through 65 2/3 innings and a team-leading 105 strikeouts in his 17 starts. After receiving a promotion to High-A South Bend in September, Herz was named the Vedie Himsl Cubs Minor League Pitcher of the Year at the conclusion of the season.

After a slow start to the season, outfielder Jordan Nwogu turned up the heat in the later months of the summer to lead the Pelicans with 10 home runs for the season. The Cubs 2020 3rd round draft pick hit just .147 in the first two months of the season before hitting .288 over July, August, and September with eight homers and 36 RBIs.

The roster was also highlighted by the 16th overall pick in the 2020 MLB draft, shortstop Ed Howard. Despite low batting numbers in his first season of professional baseball, Howard dazzled in the field playing shortstop and second base in 80 games.

Following an over 600 day absence, baseball returned to Pelicans Ballpark on May 11th for the home opener against the Augusta GreenJackets. The Birds rallied for three runs in the bottom of the eighth to take a 4-2 comeback victory in front of over 3,000 Grand Strand fans. The first home series of the season concluded with the only walk-off home run of the year, as first baseman Matt Mervis launched a three-run

big fly over the right field wall in the 10th inning to take down Augusta 9-7 on Sunday, May 16th.

The following month, the Pelicans recorded just the second no-hitter in franchise history and first since 2012 with a 5-0 win at Columbia on June 23rd. Herz started the game and lasted five innings with seven strikeouts to pick up his first win of the season. Jeremiah Estrada, Bailey Reid, and Danis Correa held the Fireflies hitless with Pablo Aliendo behind the plate.

DJ Herz was named Vedie Himsl Cubs Minor League Pitcher of the Year in 2021 after tallying 105 strikeouts for the Pelicans. (Larry Kave/Myrtle Beach Pelicans)





One of the most exciting moments at Pelicans Ballpark came on August 10th, as the Pelicans came from five runs down to defeat the Charleston RiverDogs 6-5. Following a two-run double to tie the game in the ninth, Yohendrick Pinango stole third on the first pitch of the next at-bat. After the throw to third went wild into left field, Pinango broke for the plate into a swarm of teammates to grab the Pelicans' seventh consecutive win. The victory launched Birds' manager Buddy Bailey into fourth place all-time with 2,186 career victories as a Minor League Baseball manager.



The Pelicans posted a 12-3 victory over the Down East Wood Ducks on the Fourth of July in 2021

In the return to Minor League Baseball, the Pelicans recorded four sellouts, with two coming on the Fourth of July weekend. In front of 6,599 fans, the Pelicans blew out the Down East Wood Ducks 12-3 on Independence Day, with the home crowd being treated to a postgame fireworks show.

	3
Ru	

HISTORY

Year	Total	Average
2005	198,092	2,871
2006	200,152	3,079
2007	215,059	3,117
2008	242,397	3,565
2009	238,287	3,610
2010	223,176	3,282
2011	213,200	3,280
2012	220,273	3,288
2013	222,406	3,370
2014	241,026	3,652
2015	240,357	3,877
2016	227,491	3,500
2017	233,126	3,587
2018	219, 589	3,327
2019	226, 247	3,377
2021	202,272	3,487
2022	252,213	3,821
2023	268,600	4,197



In 2017, manager Buddy Bailey became the 11th minor league skipper to reach 2,000 career victories. Bailey moved into 4th place all-time with his 2,186th win in 2021.

The 2022 season in Myrtle Beach was one that will be remembered as one of the best in franchise history. A number of top prospects in the Cubs organization created many incredible moments that led to the Pelicans' first postseason appearance since 2017.

The Carolina League title returned to the division after competing under the "Low-A East" tag in 2021. The league was restructured to two divisions, while also bringing back a season split into halves, each at 66 games apiece. With that saw the return of a divisional playoff round before the championship, with the first and second-half winners meeting for a best-of-three series to decide the North and South Division representatives for the championship. The Pelicans were placed in the South Division along with Augusta, Charleston, Columbia, Fayetteville, and Kannapolis.

In their eighth year being a Cubs affiliate, the Pelicans' Opening Day roster contained two of the top six Cubs prospects by MLB Pipeline in James Triantos and Pete Crow-Armstrong. 20 former Birds were also slated to return to the beach to make up the 2022 squad, led once again by Buddy Bailey, who led the ship for his fifth season in Myrtle Beach.

Offensively, the Pelicans had one of their best seasons in recent memory with a .253 batting average as a team, ranking second in the Carolina League. Their 113 home runs also trailed just Charleston (120) and were their most in a season since 2009 (114). 2022 saw the breakout of Kevin Alcantara, who ended the season as a top 100 prospect by MLB Pipeline. Alcantara led the Birds in home runs (15) and RBI (85) while playing 112 games, mostly in centerfield.

Crow-Armstrong also made a significant impression on the beach, making his Cubs affiliate debut after being acquired in the Javier Baez trade in the summer of 2021. Crow-Armstrong, nicknamed "PCA", played 38 games across April and May and ended his Pelicans tenure with a .354 batting average and 1.000 OPS, with seven home runs and 13 stolen bases. Crow-Armstrong ended the 2022 season as the top ranked prospect in the Cubs system and made an appearance in Los Angeles for the MLB All-Star Futures Game.

It was a tale of two halves for the Pelicans' pitching staff, as many starters received a promotion to High-A South Bend in the second half. Leading that starting rotation was Luis Devers, who ended his tenure in Myrtle Beach with a 2.58 ERA and a 9-3 record after pitching just over 66 innings. Devers ended the 2022 season as the Vedie Himsl Cubs Minor League Pitcher of the Year.

The Pelicans ended the first half as the leaders of the Carolina League in ERA (3.03), WHIP (1.24), and shutouts (8). Those numbers slipped in the second half, as the Birds posted a 4.84 ERA through 65 games to rank 11th in the league. Their 345 walks also ranked as the second most in the league for the second half. For the season, the Pelicans struck out 1,393 batters, the most in franchise history.

Another pitcher that led the staff throughout the whole season was Tyler Santana. Santana started eight games and came out of the bullpen in 16. His 11 wins ranked eighth in franchise history and he led the Birds with a 2.28 ERA through 98 2/3 innings. The 2021 undrafted free agent racked up the Carolina League Pitcher of the Month award for July to add to his productive season.



After being acquired for Javier Baez in a trade with the Mets in 2021, outfielder Pete Crow-Armstrong made his Cubs organization debut with the Pelicans, playing 38 games and hitting seven home runs with a .354 batting avetage. (Larry Kave/Myrtle Beach Pelicans)



HISTORY | PELICANS FRANCHISE HISTORY

For the second straight season, the Pelicans began the year in Charleston to face the defending champions. Returning Pelican Tyler Schlaffer started game one and gave up a two-run home run in the first inning, as the RiverDogs went on to take the Opening Night game 5-2. In their return to Pelicans Ballpark, the Pelicans played an exciting six-game series with the Augusta GreenJackets that included three walk-off wins. In the home opener, the Pelicans and GreenJackets went through 11 innings without scoring a run, before Augusta went up 1-0 in their half of the 12th. The Pelicans answered back with a run to tie the game in the bottom of the 12th, and Alcantara came up with one out and runners on the corners. In his first game as a Pelican, Alcantara lined a single to left-center that scored the winning run, and the Pelicans walked off winners in their first home game on the night of Tuesday, April 12th.

On the first day of May, the Pelicans did something that had never been done at Pelicans Ballpark before. Walker Powell, Adam Laskey, and Jake Reindl, all pitchers who had returned from the 2021 season, combined for the first-ever no-hitter thrown by the Pelicans at home as the Birds won 8-0 over the Columbia Fireflies. It was the team's second no-hitter in back-to-back years, both against Columbia, and the third nine-inning no-hitter in franchise history. That kickstarted an incredible month of May, as the Pelicans won 19 of their 26 games, including a franchise-record 12-straight, to put them in front of the Carolina League South Division standings.



The Pelicans celebrate after throwing a no-hitter on May 1, 2022 against the Columbia Fireflies. (Ellen Sheehan)

Heading into the 66th and final game of the first half, the Pelicans held a one-game lead over the RiverDogs to secure a playoff spot. Playing in Kannapolis, the Pelicans needed a win or a Charleston loss to clinch the title. If both teams won, the RiverDogs held the tiebreaker. As the Pelicans fell behind to the Cannon Ballers, the RiverDogs mounted an improbable comeback on the Fireflies and won on a walk-off home run to keep their playoff hopes alive. The Pelicans scored six combined runs in the seventh and eighth innings to take a lead on the Cannon Ballers, only for Kannapolis to even the score in the ninth to send the game to extras. In their half of the 10th, the Pelicans scored one as Ethan Hearn plated Ezequiel Pagan on a groundout to give Myrtle Beach an 8-7 lead. Reliever Johzan Oquendo retired the side in order to give the Pelicans a first-half title and their first playoff appearance since 2017. The Birds ended the first half with a franchise record 47 wins to just 19 losses.

On the final day before MLB's All-Star break, the Pelicans again threw a no-hitter at home, this time against the Fayetteville Woodpeckers. Schlaffer threw the first three innings and was backed up by Luis Angel Rodriguez, Gregori Montano, Angel Hernandez, and Alfredo Zarraga as the Pelicans went on to win 5-0. The pitching staff combined for 16 strikeouts in the final game of the series.




The Pelicans combined for their second no-hitter of the season on July 17 against the Fayetteville Woodpeckers (from left to right, Alfredo Zarraga, Gregori Montano, Ethan Hearn, Angel Hernandez, Tyler Schlaffer, Luis Angel Rodriguez)

As the promotions to High-A continued for the Pelicans, the young team faded in August, posting just a 9-17 record through the month. Charleston went on to take the second-half title in the division, setting up a divisional round between the two rivals, separated by just two hours.

Game one took place in Charleston on September 13th. In front of their hometown crowd, the RiverDogs jumped out to a 3-0 lead, putting two of those runs on Pelicans' starter Grant Kipp. Myrtle Beach scored their only run on a solo homer by Alcantara in the top of the sixth, but the RiverDogs poured it on with a three-run bottom of the seventh to win the opener 6-1. The series turned back to Myrtle Beach two days later in front of a crowd of over 4,000. After both teams scored two in the opening frame, the RiverDogs plated five in the top of the fourth and three in the top of the eighth to build a 10-2 advantage. A late rally would fall short as the Pelicans were eliminated with a 10-6 game two loss. Charleston went on to sweep the Lynchburg Hillcats in two games to win their second straight league title.

Overall, the Pelicans saw a total of 19 players promoted through the season, with many of them capturing a Midwest League title with the South Bend Cubs. Myrtle Beach racked up two Carolina League weekly awards, one Carolina League monthly award, and five Cubs organization monthly awards. The Birds mounted 35 comeback victories and walked-off winners in six games. Their 78-53 record contained their most wins since the 2016 season.



The Pelicans line up for game two of the Carolina League South Division series against the Charleston RiverDogs. It was the first playoff appearance for Myrtle Beach since 2017. (Larry Kave/Myrtle Beach Pelicans)



2023 marked the 24th season in franchise history and the Pelicans' eighth under the Chicago Cubs affiliation. The success continued in Myrtle Beach, as the Birds reached the postseason for the second straight year and topped the Carolina League in the regular season with a 75-55 overall record.

Playing their third season at the Single-A level, the Pelicans Opening Day roster was highlighted by 2022 Cubs' first-round pick Cade Horton, along with top prospects Cristian Hernandez, Moises Ballesteros, and Pedro Ramirez. 20 former Pelicans also returned to the beach, in a group led by Buddy Bailey, who returned as the Birds' manager for his sixth season.

The Pelicans posted a strong season offensively, leading the league with a team batting average of .253. The lineup also led the league in slugging percentage (.382), OPS (.719), and blasted the most home runs with 104. Eight of their homers were grand slams, setting a new single-season franchise record. Reivaj Garcia claimed the Carolina League batting title at the end of the year, posting a batting average of .306. Felix Stevens belted a team-leading 13 home runs, all hit in the first half, to rank sixth in the league.

After finishing the 2022 season in Myrtle Beach, Ballesteros spent the first half of 2023 with the Pelicans before finishing out in Double-A Tennessee. Through 56 games, the 19-year-old from Venezuela hit eight home runs and finished with a .274 average. The catcher, who also spent time as the designated hitter and first baseman, was named the Buck O'Neil Cubs Minor League Player of the Year at the conclusion of the season.



After hitting .274 with eight home runs in 56 games for the Pelicans, Moises Ballesteros was named the Buck O'Neil Cubs Minor League Player of the Year in 2023. (Larry Kave)

In the beginning of the season, the Pelicans' pitching staff was built up of mostly returning players. After being signed as an undrafted free agent out of Wingate in 2022, starting pitcher Brody McCullough dominated through 12 starts with a 2.86 ERA and 74 strikeouts through 50 1/3 innings. Nick Hull and Grant Kipp also impressed in their starts after making their Pelicans debuts in 2022. In the second half, reliever Jose Romero found his groove by allowing just two earned runs across the final two months of the season.



While his stay in Myrtle Beach was short, Horton proved why he was the seventh overall pick in 2022. The right-hander started four games and allowed just two runs across 14 1/3 innings. Horton struck out 21 batters with just four walks in a Pelicans uniform, before finishing his first full season in Double-A Tennessee. The Oklahoma native was named the Vedie Himsl Cubs Minor League Pitcher of the Year following his campaign.

After striking out a franchise record 1,393 batters in 2022, the Pelicans sat down 1,369 batters in 2023, ranking second in the Carolina League. Despite the high strikeout numbers, the Birds walked the most batters in the Carolina League with 711, a franchise record. The pitching staff kept the ball in the park, giving up just 52 home runs throughout the season, the least in the league.



Cade Horton was named the Vedie Himsl Cubs Minor League Pitcher of the Year in 2023. (Larry Kave)

For the first time since 2019, the Pelicans opened their season in Myrtle Beach as the Charleston RiverDogs came to Pelicans Ballpark to kick off the year. Opening night ended with a 6-2 loss, but the Pelicans bounced back the next night for a 13-1 victory courtesy of a six RBI night from Andy Garriola.

Horton made his lone Pelicans Ballpark start on April 19th against the Augusta GreenJackets, striking out seven through four hitless innings. A few weeks later, 2022 Cubs' second-round pick Jackson Ferris made his Pelicans debut in Columbia on May 5th. Ferris passed his first test with flying colors, striking out seven of the 10 batters he faced through three no-hit innings in his Cubs organization debut.

It was a slow start on the Grand Strand, as the Pelicans began the season 17-19 and found themselves toward the bottom of the Carolina League South Division standings. A doubleheader sweep on May 20th over the Augusta GreenJackets started the fire, as the Birds went on to win 19 of their next 25 games to climb up to the top of the standings. They hosted the Fredericksburg Nationals on Sunday, June 18th, with a chance to clinch the first-half title at home. In front of over 6,000 fans, Myrtle Beach grabbed the lead in the fifth and went on to win 8-2, clinching their second consecutive Carolina League South Division first-half title and 13th playoff appearance in franchise history.





The Pelicans clinched their second consecutive Carolina League South Division First-Half championship with an 8-2 win over Fredericksburg on June 18th.

Despite losing their two power bats in Ballesteros and Stevens after the clinching victory, the Pelicans reloaded to continue their winning ways in the second half. At just 18 years old, shortstop Jefferson Rojas received the call up to Myrtle Beach in June and hit .322 through his first month. Rojas would finish the year with seven home runs and 31 runs batted in, and ranked 11th on the Cubs' top prospect list.

The second half continued to provide exciting moments, with left-handed starter Marino Santy tossing a rain-shortened five-inning no-hitter on July 23rd against the Columbia Fireflies. With the Kannapolis Cannon Ballers in town, the Pelicans grabbed walk-off wins on three straight nights from August 22-24th. They finished the second half with a 36-29 record and finished second in the south division behind Charleston, setting up a rematch of the South Division Championship round of 2022.

It was a pitcher's duel in game one in Charleston on September 12th, as the RiverDogs grabbed an early advantage with a 2-1 win. The series returned to Myrtle Beach, where the Pelicans took home their first playoff victory since 2016 with a 3-0 shutout. Kevin Valdez struck out nine batters through four innings out of the bullpen, and Ramirez hit a solo home run in the fourth. After forcing a game three, the Birds fell short in an 18-4 loss the next day, sending Charleston to the championship, where they'd win their third straight Carolina League title.

12 players were promoted throughout the season, with Ballesteros and Horton winning the Southern League title with Double-A Tennessee. The Pelicans collected six Carolina League weekly awards, and Brian Kalmer was named the Carolina League Player of the Month for August. The Birds came from behind to win 32 games and walked-off winners eight times. Their winning percentage of .577 led the Carolina League for the first time since 2015.



Jose Romero celebrates after the Pelicans won their first playoff game since 2016. (Larry Kave)



HISTORY | PELICANS FRANCHISE HISTORY

			-												
YEAR	W-L	ERA	CG	SHO	SV	IP	н	R	ER	HR	HB	BB	SO	WP	ВК
1999	79-60	3.51	0	0	41	1247.1	1056	552	486	95	31	559	1159	88	1
2000	88-52	2.51	8	4	43	1205.2	908	395	336	68	38	382	1089	63	0
2001	71-67	3.36	4	1	39	1205.2	1086	526	450	88	53	347	1102	54	2
2002	79-61	3.20	8	4	37	1212.2	1098	504	431	65	66	392	1010	53	0
2003	56-82	3.63	4	1	20	1190.2	1147	580	480	75	40	493	978	70	0
2004	75-63	3.44	3	1	19	1203.0	1097	533	460	65	51	456	1051	76	0
2005	61-79	4.11	1	0	9	1233.0	1236	661	563	107	45	545	993	104	0
2006	72-68	4.44	6	1	41	1210.0	1229	673	597	99	54	518	872	64	0
2007	59-80	4.44	1	1	37	1215.1	1212	728	599	106	76	652	1005	112	0
2008	89-51	3.48	4	11	51	1230.2	1102	596	476	88	66	493	1080	71	0
2009	53-84	4.67	3	7	33	1185.2	1199	710	615	86	104	574	1062	110	0
2010	58-82	4.00	2	5	28	1249.0	1261	664	555	83	71	449	1104	76	0
2011	72-67	3.32	3	12	40	1240.1	1124	545	458	76	61	389	1179	87	1
2012	74-65	3.28	3	13	36	1227.2	1116	524	447	80	64	390	1111	64	0
2013	77-62	3.71	2	8	35	1211.2	1091	605	499	87	80	535	1105	91	3
2014	82-56	3.43	1	9	40	1223.2	1095	550	466	80	72	564	1044	84	12
2015	81-57	3.01	2	13	43	1183.0	1035	441	395	63	53	339	921	62	6
2016	82-57	3.47	2	14	48	1226.2	1176	545	473	65	54	411	1032	84	10
2017	73-67	3.65	4	16	42	1215.1	1166	583	493	88	72	430	1110	104	5
2018	61-78	3.51	1	16	36	1178.1	1065	565	460	67	65	433	1064	108	7
2019	55-81	3.96	2	10	26	1171.1	1141	585	516	93	65	385	1083	71	15
2021	59-61	4.39	0	7	25	1032.2	925	582	504	104	71	505	1215	127	23
2022	78-53	3.93	0	11	34	1139.2	951	586	498	81	95	609	1393	153	19
2023	75-55	4.07	0	9	32	1124.0	880	582	508	52	116	711	1369	179	46

YEARLY TEAM PITCHING TOTALS

YEARLY TEAM BATTING TOTALS

YEAR	AVG.	AB	R	н	2B	3B	HR	RBI	BB	SO	SB	CS	E
1999	.250	4768	637	1193	240	49	105	578	427	1190	108	54	124
2000	.238	4502	567	1069	225	31	92	503	431	1166	104	57	134
2001	.241	4492	553	1083	221	14	95	512	422	1147	97	72	129
2002	.255	4561	555	1161	218	32	66	501	419	860	136	76	121
2003	.254	4494	506	1142	209	25	68	446	389	914	109	77	118
2004	.256	4518	558	1158	227	32	71	498	397	873	142	73	119
2005	.249	4667	596	1161	248	16	94	538	459	1137	121	76	148
2006	.257	4594	599	1182	223	18	82	551	484	884	152	58	128
2007	.255	4616	583	1178	214	35	82	538	449	970	144	79	148
2008	.260	4678	764	1217	298	35	153	705	518	1019	109	52	173
2009	.245	4519	550	1105	209	23	114	503	353	1063	73	65	166
2010	.238	4733	575	1126	207	36	95	511	416	1070	104	62	154
2011	.256	4737	602	1214	258	34	74	550	427	929	95	55	138
2012	.247	4606	534	1136	215	16	68	472	349	882	113	51	142
2013	.249	4548	621	1134	243	31	64	551	484	1001	132	54	153
2014	.258	4645	683	1200	246	48	111	627	479	1134	154	71	149
2015	.253	4427	581	1118	229	36	66	522	488	866	94	45	84
2016	.254	4617	639	1174	259	41	90	570	531	1075	169	53	124
2017	.252	4621	585	1165	191	24	101	514	410	1079	62	49	135
2018	.232	4360	468	1013	173	21	55	409	447	1052	101	46	155
2019	.227	4272	518	972	190	24	73	463	499	1093	136	75	121
2021	.229	3895	531	892	165	27	73	466	400	1154	71	26	121
2022	.253	4414	746	1115	209	38	113	661	538	1154	124	31	151
2023	.253	4292	655	1088	186	26	104	571	477	1090	191	64	125



POSTSEASON RESULTS

1999 CAROLINA LEAGUE SOUTHERN DIVISION SERIES vs. Kinston Indians

DATE	SITE	RESULT	WINNER	LOSER	SAVE	ATT
September 6	MYRTLE BEACH	W, 6-1	Rivera	Drese	Pacheco	2,402
September 7	Kinston	L, 10-7	Brewington	Voyles	Mays	788
September 8	Kinston	W, 5-3	Pacheco	Sabathia	Greene	902
		Myrtle B	each wins best-of-three	e series, 2-1		

1999 CAF	ROLINA LEAGUE	MILLS CUP	CHAMPIONS	HIP SERIES vs	. Wilmington Bl	ue Rocks
DATE	SITE	RESULT	WINNER	LOSER	SAVE	ATT
September 9	Wilmington	L, 1-0	George	Lee	Sonnier	2,145
September 10	Wilmington	W, 2-1	Sobkowiak	Thorn	Greene	2,405
September 12	MYRTLE BEACH	W, 6-0	Rivera	Guerrero	Pacheco	3,277
September 13	MYRTLE BEACH	L, 7-3	Thurman	Corey	None	2,642
	With best-of-five serie	es tied 2-2, Myrtle Be	ach and Wilmington d	eclared co-champions d	ue to Hurricane Floyd	

2000 0	AROLINA LEAG	UE MILLS C	JP CHAMPION	SHIP SERIES	vs. Lynchburg	Hillcats
DATE	SITE	RESULT	WINNER	LOSER	SAVE	ATT
September 7	MYRTLE BEACH	W, 2-1	Chavez	Spurling	None	2,123
September 8	MYRTLE BEACH	W, 7-4	Spooneybarger	Padua	Voyles	3,308
September 9	Lynchburg	W, 5-2	Kent	Gonzalez	Voyles	1,258

20	002 CAROLINA I	EAGUE SOL	JTHERN DIV	SION SERIES	vs. Kinston India	ans
DATE	SITE	RESULT	WINNER	LOSER	SAVE	ATT
September 4	Kinston	L, 2-1	Sturkie	Aguilar	None	898
September 5	MYRTLE BEACH	L, 5-4	Cooper	Roberts	Pinales	1,807
		Kinsto	n wins best-of-three	series. 2-0		

2008 C	AROLINA LEAG	UE SOUTHEI	RN DIVISION	SERIES vs. Wi	inston-Salem W	arthogs
DATE	SITE	RESULT	WINNER	LOSER	SAVE	ATT
September 3	MYRTLE BEACH	W, 6-4	Diamond	Long	Tejeda	2,130
September 4	MYRTLE BEACH	L, 6-5	Ely	Rivas	None	1,899
September 5	Winston-Salem	W, 5-1	Rohrbough	Santeliz	None	814
September 6	Winston-Salem	W, 11-5	Reynoso	Dubee	None	650
		Myrtle E	Beach wins best-of-five	series, 3-1		

2008 0	AROLINA LEAG	UE MILLS C	UP CHAMPIO	NSHIP SERIES	vs. Potomac N	ationals
DATE	SITE	RESULT	WINNER	LOSER	SAVE	ATT
September 8	MYRTLE BEACH	L, 15-0	Atilano	Diamon	None	1,457
September 9	MYRTLE BEACH	W, 6-4	Rivas	Mandel	Tejeda	1,877
September 11	Potomac	L, 8-7	Wilkie	Butts	None	1,373
September 12	Potomac	L, 8-2	Arnesen	Rohrbough	None	1,314
		Potor	nac wins best-of-five :	series, 3-1		

2011 CAROLINA LEAGUE SOUTHERN DIVISION SERIES vs. Kinston Indians										
DATE	SITE	RESULT	WINNER	LOSER	SAVE	ATT				
September 7	MYRTLE BEACH	W, 4-1	Grimm	Cook	West	1,785				
September 8	MYRTLE BEACH	L, 8-6	Murata	Hurley	Guilmete	2,116				
September 9	Kinston	L, 7-0	Goodnight	De Los Santos	None	1,140				
September 10	Kinston	L, 9-2	Rayl	Gomez	None	877				
		Kinst	on wins best-of-five se	ries. 3-1						

2012	CAROLINA LEA	GUE SOUTH	IERN DIVISIO	ON SERIES vs.	Winston-Salem D	ash
DATE	SITE	RESULT	WINNER	LOSER	SAVE	ATT
September 5	Winston-Salem	W, 4-1	Jackson	Johnson	Rowen	2,324
September 6	Winston-Salem	L, 5-3	Vance	Osborne	Thompson	2,582
September 7	Winston-Salem	L, 9-0	Bassitt	McBride	None	2,898
		Winston-S	alem wins best-of-th	ree series, 2-1		,

2	013 CAROLINA L	EAGUE SOL	JTHERN DIVI	SION SERIES v	s. Salem Red S	ох
DATE	SITE	RESULT	WINNER	LOSER	SAVE	ATT
September 4	Salem	L, 1-0	Younginer	McElwee	None	4,047
September 5	MYRTLE BEACH	L, 4-3	Price	McBride	None	2,449
		Salen	n wins best-of-three se	eries, 2-0		

2	014 CAROLINA L	EAGUE SOU	THERN DIVI	SION SERIES vs.	Salem Red Se	ох
DATE	SITE	RESULT	WINNER	LOSER	SAVE	ATT
September 3	MYRTLE BEACH	L, 3-1 (10)	Martin	De Los Santos	None	1,302
September 4	MYRTLE BEACH	W, 4-1	Parra	Light	Leclerc	2,523
September 5	MYRTLE BEACH	W, 5-0	James	Kukuk	None	1,835
		Myrtle Be	ach wins best-of-thr	ee series, 2-1		



POSTSEASON RESULTS

2014 C	AROLINA LEAG	UE MILLS CL	JP CHAMPIO	NSHIP SERIES	vs. Potomac Nati	onals
DATE	SITE	RESULT	WINNER	LOSER	SAVE	ATT
September 6	MYRTLE BEACH	W, 2-0	Bell	Dickson	De Los Santos	1,501
September 7	MYRTLE BEACH	L, 3-0	Bacus	Payano	Mendez	1,518
September 9	Potomac	L, 12-7	Turnbull	Wolff	None	1,372
September 10	Potomac	L, 5-1	Silvestre	Parra	None	1,632
		Poton	nac wins best-of-five :	series, 3-1		

2015	CAROLINA LEA	GUE SOUTH	IERN DIVISIO	N SERIES vs. W	inston-Salem I	Dash
DATE	SITE	RESULT	WINNER	LOSER	SAVE	ATT
September 9	Winston-Salem	L, 2-1	Clark	Underwood Jr.	Goldberg	2,646
September 10	MYRTLE BEACH	W, 4-3	Markey	Almonte	Berg	4,003
September 11	MYRTLE BEACH	W, 4-3	Martinez	Brennan	Garner	2,408
		Mvrtle B	each wins best-of-thre	e series. 2-1		

2015 CAP	ROLINA LEAGUE	MILLS CUP O	HAMPIONS	HIP SERIES V	s. Wilmington B	lue Rocks
DATE	SITE	RESULT	WINNER	LOSER	SAVE	ATT
September 13	Wilmington	W, 3-2 (10)	Berg	Rico	None	1,575
September 14	Wilmington	W, 2-0	Skulina	Junis	Berg	1,582
September 15	MYRTLE BEACH	W, 3-2	Berg	Rico	None	4,108
		Myrtle Be	ach wins best-of-fiv	e series, 3-0		

2	016 CAROLINA L	EAGUE SOU	JTHERN DIVI	SION SERIES v	s. Salem Red Se	ох
DATE	SITE	RESULT	WINNER	LOSER	SAVE	ATT
September 7	MYRTLE BEACH	W, 8-1	Clifton	Kopech	None	2,110
September 8	Salem	L, 5-1	Ball	Morrison	None	3,843
September 9	Salem	W, 2-1	Nance	Pimentel	McNeil	2,336
		Myrtle Be	each wins best-of-thr	ee series, 2-1		

2016 C	AROLINA LEAG	UE MILLS CU	P CHAMPION	ISHIP SERIES	vs. Lynchburg	Hillcats
DATE	SITE	RESULT	WINNER	LOSER	SAVE	ATT
September 10	MYRTLE BEACH	L, 4-3 (12)	Fitzsimmons	Pugliese	None	1,785
September 11	MYRTLE BEACH	W, 8-3	Norwood	Hartson	None	1,842
September 13	Lynchburg	W, 7-0	Clifton	Lugo	None	1,755
September 14	Lynchburg	W, 5-3	Pugliese	Brown	McNeil	1,848
		Myrtle Be	each wins best-of-five	series. 3-1		

2017 (CAROLINA LEAG	JUE SOUTHE	RN DIVISION	SERIES vs. D	own East Wood	Ducks
DATE	SITE	RESULT	WINNER	LOSER	SAVE	ATT
September 7	Down East	L, 4-1	Hernandez	Rucker	Pelham	1,188
September 8	MYRTLE BEACH	L, 2-1 (7)	Martinez	Mills	Williams	3,225
		Down Fa	ast wins best-of-three	series, 2-0		

2022 CAROLINA LEAGUE SOUTH DIVISION SERIES vs. Charleston RiverDogs							
DATE	SITE	RESULT	WINNER	LOSER	SAVE	ATT	
September 13	Charleston	L, 6-1	Goss	Кірр	-	4,004	
September 15	MYRTLE BEACH	L, 10-6	Whittle	Vargas	-	4,005	
Charleston wins best-of-three series, 2-0							

2023 CAROLINA LEAGUE SOUTH DIVISION SERIES vs. Charleston RiverDogs							
DATE	SITE	RESULT	WINNER	LOSER	SAVE	ATT	
September 12	Charleston	L, 2-1	Rosario	Ferris	-	4,613	
September 14	MYRTLE BEACH	W, 3-0	Valdez	Johnson	Romero-	4,614	
September 15	MYRTLE BEACH	L, 18-4	Christianson	Santy	-	3,751	
		Charles	ton wins best-of-three	series, 2-1			



The Pelicans' 2016 title marked the first time the Carolina League had outright back-to-back champions since the Winston-Salem Spirits, who were also a Cubs affiliate, did so in 1985-86.

PELICANS IN THE ALL-STAR GAME

	a <mark>nd Location Ballpark</mark> June 22 Lake Elsinore, CA (Lake Elsinore Diamond)	<u>Result</u> (W) 10-6 Carolina	<u>Pelicans Players/Stats</u> 2B - Marcus Giles: 1-for-3 P - Jason Flach: 1.0 IP, 0 H, 0 R
2000	June 20 Kinston, NC (Grainger Stadium)	(W) 5-4 Carolina	C - Steve Torrealba: 0-for-2 P - Billy Sylvester: W, 1.0 IP, 0 H, 0 R
2001	June 19 Lancaster, CA (Lancaster Municipal)	(L) 7-5 California	3B - Tory Cameron: O-for-1, K CF - Ryan Langerhans: 1-for-2, 2B SS - Wilson Betemit: 1-for-3, 2 R P - Trey Hodges: L, 2 IP, 4 H, 3 R, 1 ER
2002	June 18 Wilmington, DE (Daniel Frawley Stadium)	3-3 (Tie)	P - Dan Curtis: 1.0 IP, 0 H, O R P - Kevin Barry: 1.0 IP, 0 H, 0 R
2003	June 25 Racho Cucamonga, CA (The Epicenter)	(W) 5-3 Carolina	3B - Andy Marte: 1-for-3, 2B, R, RBI SS - Tony Pena: 2-for-2, 2B, R P - Macay McBride: 1 IP, 2 H, 2 R, 1 EF
2004	June 29 San Bernardino, CA (Arrowhead C.U. Park)	(L) 5-2 California	RF - Jeff Francoeur: 2-for-4, RBI C - Brian McCann: 0-for-1, GIDP P - Anthony Lerew: 1.0 IP, 0 H, 0 R P - Matt Wright: 1.0 IP, 1 H, 0 R
2005	June 28 Frederick, MD (Harry Grove Stadium)	(W) 8-0 Carolina	C - Jarrod Saltalamacchia: 1-for-2 P - Brady Endl: 1.0 IP, 1 H, 0 R
2006	June 27 Salem, VA (Salem Memorial Stadium)	(W) 6-3 Carolina	P - Kelvin Villa: 1.0 IP, 1 H, 0 R
2007	June 19 Stockton, CA (Banner Island Ballpark)	(L) 10-5 California	P - Moises Hernandez: 1 IP, 2 H, 2 R, 2 El
	June 24 Myrtle Beach, SC (BB&T Coastal Field)	(W) 3-1 Carolina	SS - Brandon Hicks: 1-for-4, RBI 2B - Travis Jones: 0-for-1 DH - Ernesto Mejia: 1-for-4, RBI P - Kyle Cofield: 1.0 IP, 0 H, 0 R P - Byan Dumesnii: 0.2 IP, 0 H, 0 R P - Ryne Reynoso: 1.0 IP, 3 H, 1 R, 1 E
2009	June 23 Lake Elsinore, CA (Lake Elsinore Diamond)	(L) 2-1 California	OF - Cody Johnson: 0-for-4
2010	June 22 Myrtle Beach, SC (BB&T Coastal Field)	(W) 4-3 Carolina	P - Julio Teheran: 2 IP, 1 H, 0 R, 2 K P - J.J. Hoover: 0.2 IP, 0 H, 0 R, 2 K
2011	June 21 Modesto, CA (John Thurman Field)	(L) 6-1 California	OF - Ryan Strausborger: 1-for-4 C - Zach Zaneski: 0-for-2 P - Joe Wieland: 1.0 IP, 1 K P - Robbie Ross: 1.0 IP, 2 K
2012	June 19 Winston-Salem, NC (BB&T Ballpark)	(W) 9-1 Carolina	P - Cody Buckel: 1.0 IP, 2 K P - Randy Henry: 1.0 IP, 1 K P - Kyle Hendricks: 1.0 IP, 1 K

INF

OF

OF

OF

FORMER PELICANS ON THE CUBS 40-MAN:

RHP	Adbert Alzolay (2017)
RHP	Michael Arias (2022-23)
RHP	Javier Assad (2019)
RHP	Kyle Hendricks (2012)
RHP	Porter Hodge (2021-22)
LHP	Luke Little (2022)
RHP	Daniel Palencia (2021)
LHP	Justin Steele (2018-19)
RHP	Keegan Thompson (2018)
C	Miguel Amaya (2019)

Miguel Amaya (2019) С

** As of March 1, 2024

Matt Mervis (2021) Kevin Alcantara (2022) Pete Crow-Armstrong (2022) Ian Happ (2016)

History

PELICANS IN THE ALL-STAR GAME

2013	June 18 San Jose, CA (San Jose Municipal Stadium)	(W) 12-2 Carolina	2B - Rougned Odor: 1-for-5, 2 R SS - Luis Sardinas: 1-for-2, 2 RBI P - Alec Asher: 1.0 IP, 2 H, 1 R, 1 ER, 1 K P - Luke Jackson: W, 1.0 IP, 0 H, 0 R, 1 K P - Nick Martinez: 1.0 IP, 0 R, 1 K
2014	June 17 Wilmington, DE (Frawley Stadium)	(L) 3-2	C - Jorge Alfaro: 1-for-2, R, 3B 1B - Preston Beck: 1-2, BB RF - Chris Garia: 1-3, R, K, CS P - Andrew Faulkner: 1 IP, O H, O R, 2 K P - Alexander Claudio: 1 IP, O H, O R, 1 K 3B - Joey Gallo: DNP OF - Nick Williams: DNP P - Alex 'Chi Chi' Gonzalez: DNP
2015	June 23 Rancho Cucamonga, CA (LoanMart Field)	(L) 9-2	RF/CF - Mark Zagunis: 2-5, RBI, 2 K 3B - Jeimer Candelario: 2-4, 2B P - Duane Underwood Jr.: 1 IP, H, R, ER P - Jonathan Martinez: 1 IP, H, 0 R, 0 ER, K
2016	June 21 Lake Elsinore, CA (The Diamond)	(W) 6-4	INF - Ian Happ: 0-2 P - Zach Hedges: 1.0 IP, K P - Jake Stinnett: 1.0 IP, 0 H, 0 R, 0 ER P - Trevor Clifton (SV): 0.2 IP, H, 0 R, 0 ER
2017	June 20 Salem, VA (Haley Toyota Field)	(L) 2-0	 P - Medor Antion (59): 0:2 IP, 11, 0 IP, 0 IP, 0 IP, 11, 11, 0 IP, 0 IP, 0 IP, 11, 11, 11, 11, 11, 11, 11, 11, 11, 1
2018	June 19 Zebulon, N.C. (Five County Stadium)	(W) 7-6 P -	INF -Aramis Ademan: 0-1 C - Jhonny Pereda 0-1, BB, RS Tyler Peyton (H): 0.2 IP, 1 H, 1 R, 1 ER, 1 HR
2019	June 18 Frederick, MD (Nymeo Field at)	(W) 7-6 P - F	P - Javier Assad: 1 IP, 0 H, 0 R, 2 K P - Jesus Camargo: 1I P, 0 H, 0 R, 2 K Paul Richan (L): 1 IP, 3 R, 3 ER, 2 H, 2 K, 1 HR C - Tyler Payne: 0-1, BB, RS
_ا -2021	pres No All-Star Game		C - Tyler Payne, U-1, BB, RS



Javier Assad was one of four All-Star selections from the Pelicans in 2019. Assad went 4-10 on the season with an ERA of 3.87 in 22 starts on the season.



FROM THE BEACH TO THE BIGS

SORTED ALPHABETICALLY

<u>Player</u> Cory Abbott (P) Juan Abreu (P) Winston Abreu (P) Manny Acosta (P) Hanser Alberto (IF) Cory Aldridge (OF) Jorge Alfaro (C) Adbert Alzolay (P) Miguel Amava (C) Elvis Andrus (IF) Pedro Araujo (P) Jose Ascanio (P) Alec Asher (P) Javier Assad (P) Luis Atilano (P) Steve Avery (P)** Luis Avilan (P) Kevin Barry (P) Brandon Beachy (P) Matt Belisle (P) Chad Bell (P) Jeff Bennett (P)*** Wilson Betemit (IF) Paul Blackburn (P) Gregor Blanco (OF) Jung Bong (P) J.C. Boscan (C) Wilfredo Boscan (P) Christopher Bostick (INF/OF) David Bote (IF) Blaine Boyer (P) Lewis Brinson (OF) Michael Broadway (P) Jeimer Candelario (IF) Barbaro Canizares (IF/OF) Jose Capellan (P) Victor Caratini (C) Erick Castillo (C) Ramon Castro (UTIL) Jaye Chapman (P) Alexander Claudio (P) Paul Clemens (P) Brad Clontz (P)* William Collazo (P) Roman Colon (P) Gerardo Concepcion (P) Willson Contreras (C)*** Ryan Cordell (OF) David Cortes (P)* Erik Cordier (P) Pete Crow-Armstrong (OF) Kyle Davies (P) Joe Dawley (P) Randall Delgado (P) Chris Denorfia (IF)*** Mark DeRosa (IF)*** Joey Devine (P) Scott Diamond (P) Ryan Drese (P)* Jon Edwards (P) Scott Effross (P) Cody Ege (P) Jerad Eickhoff (P) John Ennis (P) Robbie Erlin (P) Jeremiah Estrada (P) Andrew Faulkner (P) Tyler Flowers (C) Wilmer Font (P) John Foster (P) Jeff Francoeur (OF) Freddie Freeman (IF) Rafael Furcal (IF) Joey Gallo (IF/OF) Leury Garcia (IF) Cory Gearrin (P) Marcus Giles (IF) Trent Giambrone (INF) Tom Glavine (P)*** Alex "Chi Chi" Gonzalez (P) Stephen Gonsalves* (P Philip Gosselin (IF/OF) Nick Green (IF) Justin Grimm (P) Mike Hampton (P)***

		IED
Year(s) w/ MB		Team
2018	6/5/2021	Cubs
2010	8/29/2011	Astros
1999	8/6/2006	Orioles
2003-05 2012-14	8/12/2007 5/29/2015	Braves Rangers
2012-14	9/5/2001	Braves
2013-14	9/12/2016	Phillies
2017,19	6/20/2019	Cubs
2019	5/4/2023	Cubs
2007	4/6/2009	Rangers
2016-17	3/31/2018	Orioles
2005-06	7/13/2007	Braves
2013	8/30/2015 8/23/2022	Phillies Cubs
2019	4/23/2010	Nationals
2000	6/13/1990	Braves
2010	7/14/2012	Braves
2002	6/26/2006	Braves
2009	9/20/2010	Braves
2000	9/7/2003	Reds
2011-12, 2014	5/10/2017	Tigers
2008 2001	4/6/2004	Brewers
2001	9/18/2001 7/1/2017	Braves Athletics
2003-04	3/30/2008	Braves
2000-01	4/23/2002	Braves
2001-03	10/1/2010	Braves
2011	5/19/2016	Pirates
2014	5/8/2017	Pirates
2016	4/21/2018	Cubs
2004	6/12/2005	Braves
2014	6/11/2017	Brewers Giants
2008-09 2015	6/13/2015 7/3/2016	Giants Cubs
2015	6/11/2009	Braves
2000	9/12/2004	Braves
2015	6/28/2017	Cubs
2016	10/1/2021	Cubs
2000	6/21/2004	Athletics
2008-10	9/4/2012	Cubs
2014	8/13/2014	Rangers
2010	4/9/2013	Astros
2001	4/26/1995	Braves
2003 2002	9/5/2007 8/21/2004	Mets Braves
2002	6/21/2016	Cubs
2017	6/17/2016	Cubs
2014	9/3/2018	White Sox
2001	8/30/1999	Braves
2009	9/3/2014	Giants
2022	9/11/2023	Cubs
2004	5/21/2005	Braves
2001	9/29/2002	Braves
2010 2015	6/17/2011 9/7/2005	Braves Reds
2013	9/2/1998	Braves
2005-06	8/20/2005	Braves
2008	7/18/2011	Twins
2007	7/29/2001	Indians
2012-2013	8/15/2014	Rangers
2017-17, 2019	8/29/2021	Cubs
2013-14	4/23/2016	Marlins
2013 2001	8/21/2015 4/10/2002	Phillies Braves
2001	4/30/2013	Padres
2021	8/30/2022	Cubs
2014	8/31/2015	Rangers
2008	9/3/2009	White Sox
2012	9/18/2012	Rangers
2000	4/24/2002	Braves
2004	7/7/2005	Braves
2009	9/1/2010	Braves
1999 2014	4/4/2000 6/2/2015	Braves Rangers
2014	4/6/2013	Rangers
2008-09	4/25/2011	Braves
1999, 2004***	4/17/2001	Braves
2017	9/29/2021	Cubs
2008	8/17/1987	Braves
2013-14	5/30/2015	Rangers
2023	8/20/2018	Twins
2010	8/16/2013	Braves
2000-01	5/15/2004 6/16/2012	Braves
2011 2008	6/16/2012 4/17/1993	Rangers Mariners
2008	4/1//1993 9/9/2017	Mariners
2007-08	6/7/2009	Braves
2016	5/13/2017	Cubs
2006	7/8/2008	Rangers
2017	7/26/2020	Blue Jays
2007-08	1/1/2012	White Sox
2012	7/10/2014	Cubs
	*Did not returr	1 to big l

ABETICALLY			
Player	Year(s) w/ MB	MLB Debut	Team
Diory Hernandez (IF)	2005-07	5/21/2009	Braves
Gorkys Hernandez (OF)	2008	5/21/2012	Pirates
Luis Hernandez (IF)	2004	7/8/2007	Orioles
Odubel Herrera (OF)	2012-14	4/6/2015	Phillies
Mike Hessman (IF)	1999	8/22/2003	Braves
Jason Heyward (OF)	2008-09	4/5/2010	Braves
Brandon Hicks (IF)	2008	5/5/2010	Braves
PJ Higgins (C)	2017-18	5/19/2021	Cubs
Trey Hodges (P)	2001	9/10/2002	Braves
Jordan Holloway (P)*	2023	7/26/2020	Marlins
J.J. Hoover (P)	2009-10	4/25/2012	Reds
Jared Hoying (OF)	2011-12	5/23/2016	Rangers
Bryan Hudson (P)	2018-19	6/17/2023	Dodgers
Tim Hudson (P)***	2009	6/8/1999	Athletics
Luke Jackson (P)	2012-13	9/4/2015	Rangers
Chuck James (P)	2005	9/28/2005	Braves
Kelly Johnson (IF) Brandon Jones (OF)	2002 2005-06	5/29/2005	Braves
Elov Jimenez	2005-06	9/16/2007 3/28/2019	Braves White Sox
Eloy Jimenez Keone Kela (P)	2019	4/7/2015	Rangers
Rvan Kelly (P)	2014	6/30/2015	Braves
Phil Klein (P)	2012-2013	8/1/2014	Rangers
	2012-2013 2008-09	8/1/2014 5/7/2010	Rangers Braves
Craig Kimbrel (P) Ben Kozlowski (P)	2008-09 2001-02	11/19/2002	Braves Rangers
Alex Lange (P)	2018-2019	4/10/2021	Tigers
Ryan Langerhans (OF)	2000-01	4/28/2002	Braves
Adam LaRoche (IF)	2000-01	4/7/2002	Braves
Jose Leclerc (P)	2001-02	7/6/2016	Rangers
Anthony Lerew (P)	2014	9/4/2005	Braves
Anthony Lerew (P) Brendon Little (P)	2004	9/4/2005 8/30/2022	Braves Cubs
Luke Little (P)	2019	9/6/2023	Cubs
Jeff Locke (P)	2022		Pirates
		9/10/2011	
Vimael Manchin (IF)	2017=18	7/26/2020	Athletics
Dillon Maples (P)	2016-17	9/3/2017	Cubs
Brailyn Marquez (P)	2019, 2023	9/27/2020	Cubs
Jason Marquis (P)	1999	6/6/2000	Braves
Andy Marte (IF)	2003	6/7/2005	Braves
Nick Martinez (P)	2013	4/5/2014	Rangers
Macay McBride (P)	2003	6/6/2005	Braves
Brian McCann (C)	2004, 2009***	6/10/2005	Braves
Chris McGuiness (IF)	2011	6/7/2013	Rangers
Billy McKinney (IF)	2015	3/30/2018	Yankees
Kris Medlen (P)	2007	5/21/2009	Braves
Roman Mendez (P)	2012	7/8/2014	Rangers
Matt Mervis (IF)	2021	5/5/2023	Cubs
Dan Meyer (P)	2003	9/14/2004	Braves
Tyson Miller (P)	2018	8/17/2020	Cubs
Zach Miner (P)	2003	6/4/2006	Tigers
Andrew Monasterio (IF)	2017-18	5/28/2023	Brewers
Charlie Morton (P)	2006	6/14/2008	Braves
Tommy Nance (P)	2016, 2018	5/17/2021	Cubs
Joey Nation (P)	1999	9/23/2000	Cubs
Brett Nicholas (C/1B)	2011-12	4/11/2016	Rangers
James Norwood	2016-17	7/11/2018	Cubs
Brett Oberholtzer (P)	2010	4/21/2013	Astros
Rougned Odor (2B)	2013	5/8/2014	Rangers
Mike Olt (IF)	2011	8/2/2012	Rangers
Peterson T. Orr (UTIL IF)	2001-02	4/5/2005	Braves
Joesph Ortiz (P)	2011	3/31/2013	Rangers
Jimmy Osting (P)	2000	5/2/2001	Padres
Daniel Palencia (P)	2021	7/4/2023	Cubs
James Parr (P)	2006-07	9/4/2008	Braves
Tyler Payne (C)	2019	10/3/2021	Cubs
Brayan Pena (C)	2002-03	5/23/2005	Braves
Tony Pena Jr. (IF)	2003	4/13/2006	Braves
Martin Prado (IF)	2005	4/23/2006	Braves
Scott Proctor (P)	2010***	4/20/2004	Yankees
Horacio Ramirez (P)	2000	4/2/2003	Braves
Neil Ramirez (P)	2011	4/25/2014	Cubs
Cory Rasmus (P)	2010	5/22/2013	Braves
Jo-Jo Reyes (P)	2006	7/7/2007	Braves
Luis Rivera (P)	1999	4/4/2000	Braves
Ethan Roberts (P)	2019	4/9/2022	Cubs
Drew Robinson (INF/OF)	2013	4/5/2017	Rangers
Manny Rodriguez (P)	2019	7/30/2021	Cubs
Jhon Romero (P)	2019	9/24/2021	Nationals
Robbie Ross (P)	2018	4/8/2012	Rangers
Ben Rowen (P)	2011	6/15/2012	Rangers
Michael Rucker (P)	2012 2017	7/30/2021	Cubs
Jarrod Saltalamacchia (C)	2017	5/2/2007	Atlanta
Clint Sammons (C)	2005	9/12/2007	Braves
Luis Sardinas (SS)	2006-07 2013		Rangers
	2013 2007-08	1 11 1	-
Jordan Schafer (OF)	2007-08 2015	4/5/2009	Braves
Tayler Scott		6/8/2019	Mariners
Jason Shiell (P)	1999	9/8/2002	Padres
Zack Short (IF)	2017	4/21/2021	Tigers
Scott Sobkowiak (P)	1999, 02	10/7/2001	Braves
Jorge Soler (OF)***	2015	8/27/2014	Cubs
Tim Spooneybarger (P)	2000	9/5/2001	Braves
Zeke Spruill (P)	2010	6/21/2013	D'Backs
Adam Stern (OF)	2002-03	7/7/2005	Red Sox
Justin Steele (P)	2017-18	4/12/2021	Cubs
plaving in Myrtle Beach	**	*MLB Rehab Assig	nment

Jacob Hannemann (OF)

Tommy Hanson (P) Ian Happ (INF/OF)

Matt Harrison (P)

Thomas Hatch (P)

Deunte Heath (P) Kyle Hendricks (P)

> *Did not return to big leagues after playing in Myrtle Beach ***MLB I **Debuted in the big leagues prior to playing in Myrtle Beach but returned to the majors

SORTED ALPHABETICALLY

Player	Year(s) w/ MB	MLB Debut	Team
Ryan Strausborger (OF)	2011	8/5/2015	Rangers
Matt Swarmer (P)	2018	5/30/2022	Cubs
Jesus Sucre (C)	2009-10	5/24/2013	Mariners
Julio Teheran (P)	2010	5/7/2011	Braves
Tomas Telis (C)	2012	8/25/2014	Rangers
Nick Tepesch (P)	2012	4/9/2013	Rangers
Chuck Thomas (OF)	2001-03	6/23/2004	Braves
Keegan Thompson (P)	2018	5/2/2021	Cubs
Scott Thorman (IF)	2003-04	6/18/2006	Braves
Steve Torrealba (C)	1999-00	10/6/2001	Braves
Gleyber Torres (IF)	2016	4/22/2018	Yankees
Jen-Ho Tseng (P)	2015	9/14/2017	Cubs
Erich Uelmen (P)	2018	7/22/2022	Cubs
Duane Underwood Jr.	2015-16	6/25/18	Cubs
Jonny Venters (P)	2007-08	4/17/2010	Braves
Christian Villanueva (INF)	2012	9/18/2017	Padres
Arodys Vizcaino (P)	2010	8/10/2011	Braves
Jason Vosler (IF)	2016	4/24/2021	Giants
Brad Voyles (P)	1999-01	9/8/2001	Royals
Adam Wainwright (P)	2002	9/11/2005	Cardinals
Chris Waters (P)	2002-05	8/5/2008	Orioles
Matt West (P)	2011-2012	7/10/2014	Rangers
Sean White (P)	2004-05	4/4/2007	Mariners
Joe Wieland (P)	2011	4/14/2012	Padres
Nick Williams (OF)	2014	6/30/2017	Phillies
Joe Winkelsas (P)**	2001	4/10/1999	Braves
Dewayne Wise (OF)**	2004	4/6/2000	Blue Jays
Jared Young (IF)	2018	9/16/2022	Cubs
Matt Young (OF)	2006-07	4/3/2011	Braves
Mark Zagunis (OF)	2015	6/22/2017	Cubs
Ben Zobrist (U) ***	2019	8/1/2006	Devil Rays





***MLB Rehab Assignment *Did not return to big leagues after playing in Myrtle Beach **Debuted in the big leagues prior to playing in Myrtle Beach but returned to the majors

ALL-TIME ROSTER

-A-		BARBA, Ryan (SS)	2010
	2010	BARKSDALE, James (C)	2005-06
ABREU, Juan (P)	2010	BARRETT, Eric (P)	2009
ABREU, Winston (P)	1999 2007	BARRY, Kevin (P)	2002
ACOSTA, Jorge (P)	2007	BASNER, Ryan (P)	2004
ACOSTA, Manny (P) ADAIR, Travis (OF)		BASS, Jayson (OF)	1999
, , ,	2011	BATEMAN, Brett (OF)	2023
ADEMAN, Aramis (IF)	2018-19	BAUTISTA, Flemin (INF)	2021
ADAMS, Trever (IF)	2013	BEACHY, Brandon (P)	2009
AGUILAR, Ray (P)	2002, '04 2017-18	BECK, Preston (OF)	2013-14
ALAMO, Tyler (C)		BELISLE, Matt (P)	2000
ALBERT, Rick (Hitting Coach)		BELL, Chad (P)	2011-12
ALBERTO, Hanser (IF)	2012-14	BENNETT, Jeff (P)	2008
ALBERTOS, Jose (P)	2021 2022	BENNETT, Paul (IF)	2007-08
ALCANTARA, Kevin (OF)		BENT, Andy (P)	2001
ALCANTARA, Ricky (Trainer)	2006-07	BERG, David (P)	2015-17
ALDRICH, Jack (P)	2023	BERNARD, Miguel (C)	2003-05
ALDRIDGE, Cory (OF)	2000	BERRYHILL, Thomas (P)	2010
ALFARO, Jorge (C)	2013-14 2021	BETEMIT, Wilson (IF)	2001
ALIENDO, Pablo (C)		BETHENCOURT, Jhonny (IF)	2019
ALMONTE, Jose (P)	2021	BILLINGS, Bruce (Pitching Coach)	2023
ALVAREZ, Juan Azael (P)	2005	BLACKBURN, Paul (P)	2015
ALVAREZ, Roberto (OF)	2007-08	BLAKENEY, Jacob (P)	2004-05
ALZOLAY, Adbert (P)	2017, '19	BLANCO, Gregor (OF)	2003-04
AMAYA, Gioskar (C)	2016	BLOOMQUIST, Casey (P)	2017-18
AMAYA, Miguel (C)	2019	BOBBITT, Seth (P)	2005
AMERICAAN, Edmond (OF)	2021	BODENHAMER, Jeff (Trainer)	2011-13
ANDERSON, Chris (C)	2008-10	BOLDEN, Jared (OF)	2011
ANDERSON, Devin (P)	2006 2002	BOLINGER, Royce (OF)	2013-14
ANDERSON, Travis (C)	2002	BONG, Jung (P)	2000-01
ANDRUS, Elvis (IF)	2007 2016-17	BORES, Ryan (P)	2014
ARAUJO, Pedro (P) ARIAS, Michael (P)	2010-17	BOSCAN, J.C. (C)	2001-03
ARMSTRONG, Sam (P)	2022-23	BOSCAN, Wilfredo (P)	2011
ARTIS, D.J. (OF)	2023	BOSTICK, Christopher (IF)	2014
	2019	BOTE, David (IF)	2016
ARNOLD, Derrick (IF) ASSAD, Javier (P)	2007, 08	BOYER, Blaine (P)	2004
ASCANIO, Jose (P)	2015	BRAZIS, Matt (P)	2015
ASHER, Alec (P)	2003-00	BRIGNAC, Junior (OF)	1999-01
ATILANO, Luis (P)	2013	BRINSON, Lewis (OF)	2014
AVERY, Steve (P)	2000	BRITTON, Phillip (C)	2008
AVILA, Gerardo (IF)	2000	BROADWAY, Michael (P)	2008-09
AVILA, Gerardo (IP) AVILAN, Luis (P)	2010	BROCKMEYER, Cael (C)	2015-16
AVITIA, David (C)	2010	BRONOWICZ, Scott (C)	1999-00
AYALA, Luis (OF)	2023	BROOKS, Craig (P)	2016-17
	2018	BROWN, Garrett (P)	2023
	2015 10	BROWN, Kevin (IF)	2002
BAEZ, Jeffrey (OF)	2015-16	BROWN, Kevin (OF)	2015
	2016-18, 2021-2023	BUCKEL, Cody (P)	2012, 2014
BAKER, Ryan (P)	2002	BUCKELEW, James (P)	2018
BALAGUERT, Yasiel (IF)	2016	BULLOCK, Tyler (P)	2005-07
BALEGO, Cam (IF) BALLESTEROS, Moises (C)	2019	BURKS, Charcer (OF)	2016
DALLESTERUS, MUSES (C)	2022-23	BURROWS, Angelo (OF/P)	2003-05

		HISTORY ALL-IIM	IE ROSTER
BURRUS, Josh (OF)	2005	COLON, Roman (P)	2002
BUSH, Paul (P)	2003-05	CONCEPCION, Gerardo (P)	2015
BUTLER, Matt (P)	2001, '03	CONE, Zach (OF)	2013-14
BYRD, Grayson (INF)	2021	CONWAY, JOSH (P)	2015
		CORDELL, Ryan (OF)	2014
- C -		CORDIER, Erik (P)	2009
CABREJA, Juan (Assistant Coach)	2016	COREY, Mike (P)	1999
CABRERA, Willie (OF)	2007-08	CORREA, Danis (P)	2021
CABRERA, Yovanny (P)	2022-23	CORTES, David	2001
CAISSIE, Owen (OF)	2021	COVINGTON, Marcus (P)	2006
CALAIS, Ian (IF)	2000	CRAWFORD, Rashad (OF)	2016
CAMARGO, Jesus (P)	2019	CREEK, Greg (IF)	2005-06
CAMARENA, Jose (C)	2007	CRIM, Matt (P)	2010
CAMERON, Troy (IF)	2000-01	CROCKER, Nick (OF)	2001
CAMMONS, Brett (P)	2007-08	CROW-ARMSTRONG, Pete (OF)	2022
CAMPBELL, Eric (IF)	2007-08	CRUZ, Fernando (P)	2015
CAMPUSANO, Yoel (IF)	2010	CRUZ, Michael (C)	2018
CANDELARIO, Jeimer (IF)	2015	CUEVAS, Jairo (P)	2007
CANIZARES, Barbaro (IF/OF)	2006	CULVER, Calvin (OF)	2010
CANTWELL, Pat (C)	2013	CURLEY, Chris (IF)	2010
CAPELLAN, Jose (P)	2004	CURRIN, Pat (P)	2009
CARATINI, Victor (C)	2015		0, 2002-03
CARDONA, Jose (OF)	2014	CURTISS, Tom (P)	2001
CARHART, Ben (C)	2015	-D-	
CARICO, Michael (C)	2023	DACOSTA, Luckie (Strength Coach)	2007
CARMONA, Eliazar (OF)	2006	DAL CANTON, Bruce (Pitching Coach)	
CARO, Roberto (OF)	2017-18	DALTON, David (IF)	2000
CASTILLIO, Elio (IF)	2014	DANIEL, Mike (OF)	2010
CASTILLO, Erick (C)	2016	DARROW, Rudy (P)	2009
CASTILLO, Yefry (IF/OF)	2012	DART, Mike (Trainer)	2003-04
CASTRO, Alfredo (Ramon) (UTIL)	2000	DARVILL, Wes (IF)	2015
CASTRO, Yeliar (P)	2009-10	DAVID, Brad (P)	2002-03
CATES, Zach (P)	2015	DAVIES, Kyle (P)	2004
CEPEDA, Jose (IF)	1999	DAVIS, Derron (Development Coach)	2023
CHAPMAN, Jaye (P)	2008-10	DAVIS, Quentin (OF)	2007, '09
CHAVERS, Parker (OF)	2022-23	DAVIS, Zach (OF)	2018-19
CHAVEZ, Chris (P)	2000	DAWLEY, Joe (P)	2001
CHEN, Pin-Chieh (OF)	2015	DE LA CRUZ, Oscar (P)	2017, '19
CHO, Jang Ji (P)	2007	DE LEON, Michael (IF)	2014
CHRINO, Santiago (IF)	2011-12	DE LOS RIOS, Enrique (P)	2019
CLARK, Andrew (IF)	2011-12	DE LOS SANTOS, Abel (P)	2014
CLARK, Bailey (P)	2018	DE LOS SANTOS, Miguel (P)	2011
CLAUDIO, Alexander (P)	2014	DEGLAN, Kellin (C)	2012-13
CLEMENS, Paul (P)	2010	DE LA SANCHA, Jesus (Strength Coacl	
CLIFTON, Trevor (P)	2016	DELGADO, Randall (P)	2010
CLONTZ, Brad (P)	2010	DENNIS, Taylor (P)	2013
COATES, Bradley (IF)	2001	DENORFIA, Chris (OF)***	2015
COENEN, Matt (P)	2001	DEROSA, Mark (IF)***	2013
COFIELD, Kyle (P)	2003	DEVERS, Luis (P)	2021-22
COLEMAN, Alph (OF)	2000	DEVINE, Joey (P)	2005-06
COLLAZO, Willie (P)	2002	DEVORE, Kyle (P)	2003 00
	2005	,,,.,,.,.,.,.,,.,,.,,.,,.,,.,	

HISTORY | ALL-TIME ROSTER



HISTORY | All-TIME ROSTER

DEWEES, Donnie (OF)	2016
DIAMOND, Scott (P)	2008
DIAZ, Elvis (P)	2018
DIFAZIO, Vincent (C)	2011-12
DIGBY, Bryan (P)	2003, 05
DOETSCH, Steven (OF)	2005-06
DONAHUE, Christian (IF)	2018
DOWNING, Juan (IF)	2004
DOYLE, Andrew (P)	2011
DRESE, Ryan (P)	2007
DUMESNIL, Bryan (P)	2007-08
DUNCAN, Mariano (Hitting Coach)	2014-16
DUNSTON JR., Shawon (OF)	2015-16
DURAN, Carlos (OF)	2003-05
DURNA, Tyler (IF)	2019

-E-

2012-13
2016-17, '19
2013
2013
2015-16
1999
2023
2005
2001
2011
2023
2021
2005
2021
2007-08
2001-02
2021-23
2021-23 2015
2015
2015 2015-16
2015 2015-16 2014
2015 2015-16 2014 2008
2015 2015-16 2014 2008 2019
2015 2015-16 2014 2008 2019 2023
2015 2015-16 2014 2008 2019 2023 2001
2015 2015-16 2014 2008 2019 2023 2001 2007, 09
2015 2015-16 2014 2008 2019 2023 2001 2007, 09 1999
2015 2015-16 2014 2008 2019 2023 2001 2007, 09 1999 1999-00 2016-17 2008
2015 2015-16 2014 2008 2019 2023 2001 2007, 09 1999-00 2016-17 2008 2012
2015 2015-16 2014 2008 2019 2023 2001 2007, 09 1999-00 2016-17 2008 2012 2007
2015 2015-16 2014 2008 2019 2023 2001 2007, 09 1999-00 2016-17 2008 2012

FRACHISEUR, Zach (P)	1999
FRANCIS, David (P)	2009-10
FRANCOEUR, Jeff (OF)	2004
FRANKLIN, Christian (OF)	2021, '23
FREEMAN, Freddie (IF)	2009
FULLER, Chais (IF)	2009
FURCAL, Rafael (IF)	1999
-G-	
GALINDO, Wladimir (IF)	2018-19
GALLARDO, Richard (P)	2021-22
GALLO, Joey (IF)	2014
GARCIA, Edwin (IF)	2012-14
GARCIA, Julio (Hitting Coach)	2011-12
GARCIA, Leury (IF)	2011
GARCIA, Martire (P)	2014
GARCIA, Reivaj (INF)	2021-23
GARCIA, Robert (OF)	2017
GARIA, Chris (OF)	2014
GARNER, David (P)	2015
GARRIOLA, Andy (OF)	2023
GAWER, Matt (P)	2001
GEARRIN, Cory (P)	2008-09
GIAMBRONE, Trent (IF)	2017
GILES, Marcus (IF)	1999 <i>,</i> '04
GINN, Landon (P)	2023
GLAVINE, Tom (P)	2008
GLOWICKI, Brian	2019
GOLD, Andrew (Development Coach)	2022
GOMEZ, Jhonny (IF)	2012
GOMEZ, Kennil (P)	2011
GOMEZ, Yapson (P)	2018
GONSALVES, Stephen (P)	2023
GONZALEZ, Alex "Chi Chi" (P)	2013
GONZALEZ, Angel (P)	2022-23
GONZALEZ, Eric	2019
GONZALEZ, Jose Miguel (P)	2021-22
GONZALEZ, Saul	2022-23
GOSSELIN, Phil (IF)	2010
GRAUS, Mike (Trainer)	1999-02
GRAY, Drew (P)	2023
GRAY, Michael (P)	2000
GRAYSON, Christopher (OF)	2012-14
GREEN, Nick (UTIL)	2000-01
GREENE, Ryan (P)	1999-00
GREGG, Tommy (Coach)	2001
GRESS, Randy (IF)	2008-10
GRIMM. Justin (P)	2011
GUNDERSON, Kevin (P)	2007-08
GUSTAFSON, Tim (P)	2009
GUTIERREZ, Chris (Assistant Coach)	2015
GUTIERREZ, Jose (OF)	2018-19



GUZMAN, Carlos (IF)	2005	HOLLOWAY, Jordan (P)	2023
-H-		HOLMAN, Brad (Pitching Coach)	2011-12
HAMBLEY, Dominic, (P)	2023	HOLMBERG, Kenny (Coach)	2012
HAMPTON, Mike (P)***	2008	HOLT, J.C. (IF)	2006
HANKINS, Jordan (C)	2015	HOOVER, J.J. (P)	2009-10
HANNEMANN, Jacob (OF)	2015	HORTON, Cade (P)	2023
HANSEN, GUY (P)	2009	HOWARD, Ed (INF)	2021
HANSON, Mike (IF)	2003	HOYING, Jared (OF)	2011-12
HANSON, Tommy (P)	2007-08	HUBERMAN, Marc (P)	2017
HAPP, Ian (IF)	2016	HUDSON, Bryan (P)	2018-19
HARRILCHAK, Cory (OF)	2010	HUDSON, Tim (P)***	2009
HARRIS, Ty'Relle (P)	2010	HULL, Nick (P)	2022-23
HARRISON, Matt (P)	2006	HUMA, Josue (INF)	2021
HARVEY, Ryan (P)	2013	HURLEY, Trevor (P)	2011
HATCH, Thomas (P)	2017	HYDE, Lee (P)	2007-09
HEARN, Ethan (C)	2021-22	- -	
HEATH, Deunte (P)	2007-08	IHRIG, Tyler (P)	2015-16
HECHT, Ben (P)	2019	INGLE, Randy (Manager)	2002-05
HEDGES, Zach (P)	2016	IORG, Isaac (IF)	2003-04
HEESCH, Michael (P)	2015	-j-	
HEIDENFELDER, Adam (P)	2021	JACKSON, Luke (P)	2012-13
HEMINGWAY, Jamie (OF)	2004	JAMES, Andres (IF)	2012 13
HENDRICKS, Kyle (P)	2012	JAMES, Chad (P)	2014
HENRY, Ben (P)	2012	JAMES, Chuck (P)	2005
HENRY, Doug (Pitching Coach)	2005	JAMES, Willie (IF)	2004-06
HENRY, Randy (P)	2012	JANSEN, Ardley (OF)	2004-06
HERNANDEZ, Angel (P)	2022-23	JARAMILLO, Gabriel (P)	2021
HERNANDEZ, Buddy (P)	2001	JARMON, Jamie (OF)	2014
HERNANDEZ, Cristian (IF)	2023	JEFFCOAT, Bryon (IF)	2002-03
HERNANDEZ, Diory (IF)	2005-07	JESSON-DALTON, Tanner (P)	2022
HERNANDEZ, Frank (OF)	2022	JIMENEZ, Eloy (OF)	2017
HERNANDEZ, Gorkys (OF)	2008	JOHNSON, Benji (C)	2009
HERNANDEZ, Luis (IF)	2004	JOHNSON, Cody (OF)	2009-10
HERNANDEZ, Moises (P)	2006-07, '09	JOHNSON, Kelly (IF)	2002
HERNANDEZ, Victor (C)	2006	JOHNSON, Mark (Manager)	2015
HERNDON, Eric (P)	2001	JONES, Beau (P)	2007
HERR, Aaron (IF)	2003	JONES, Brandon (OF)	2005-06
HERRERA, Odubel (IF)	2012-14	JONES, Damien (OF)	2001-02
HERRON, Jimmy (OF)	2019	JONES, Mike (IF)	2001 02
HERZ, DJ	2021	JONES, Mycal (IF)	2010
HESSMAN, Mike (IF)	1999	JONES, Travis (IF)	2008, '10
HEYWARD, Jason (OF)	2008	JOSEPH, Onil (OF)	2000, 10
HICKS, Brandon (IF)	2008	JUNG, Sung Ki (P)	2004,00
HIGGINS, P.J. (C)	2017-18	JURICH, Mark (IF)	2005-06
HILL, Darius (OF)	2021	JURRIES, James (IF)	2003 00
HILLIGOSS, Mitch (IF)	2011	- K -	2002
HOCKIN, Chad (P)	2018-19		2006-07
HODGE, Porter (P)	2021-22	KA'AIHUE, Isaiah (IF,C) KALMER, Brian (IF)	2008-07
HODGES, Casey (P)	2009		2023
HODGES, Jesse (IF)	2016-17	KATZ, Alex (P) KELA, Keone (P)	2021
HODGES, Trey (P)	2010 17		
	2001	KELLOGG, Ryan (P)	2017-19

History

HISTORY | ALL-TIME ROSTER



HISTORY | All-TIME ROSTER

	KELLY, Daniel (P)	2001	LORENZO, Matt (P)	2005
	KELLY, Garrett (P)	2018-19	LORICK, Jeff (P)	2010
	KELLY, Ryan (P)	2011	LOUX, Barret (P)	2011
	KENDALL, Cody (P)	2013	LOWENHAR, Maggie (Athletic Traine	
	KENNELLY, Matt (C)	2009-10	LOWEY, Jason (P)	2010
	KENT, Mailon (OF)	2002	LUCCI, Chris (Strength Coach)	2009
	KENT, Nathan (P)	2000	LUGO, Luis (P)	2019
	KEPLER, Matt (Strength Coach)	2000	LUNDAHL, Chad (IF)	2008-09
	KIKER, Kasey (P)	2010	LYMAN, Jeff (P)	2007-08
	KILLIAN, Colby (P)	2011	LYON, David (C)	2007 00
	KIMBREL, Craig (P)	2008-09		2014
	KING, Bryan (P)	2022	MABRY, Barry (P)	2003
	KING, Brendan (P)	2019	MACHIN, Vimael (IF)	2003
	KIPP, Grant (P)	2022-23	MACHIN, VIIIael (II) MADE, Kevin (INF)	2017-18
	KLEIN, Phil (P)	2012-13	MADE, Kevin (INT) MALONEY, Joe (IF/C)	2021-22
	KNAPP, Jason (P)	2012	MALOOF, Jack (Coach)	2013
	KOBOS, Scott (P)	2021, '23	MALOOF, Jack (Coach) MANNING, Pat (IF)	2002-04
	KOZLOWSKI, Ben (P)	2001-02	MANNING, Fat (IF) MAPLES, Dillon (P)	2001-02
	KREKE, Jordan (IF)	2001 02	MAPLES, Dilloir (P) MARCIAL, Robert (IF)	2016-17
	KRZEMINSKI, Austin (P)	2021	MARKEY, Brad (P)	2000-05
		2021	MARQUEZ, Brailyn (P)	2019, '23
	-L-		MARQUEZ, Branyn (P) MARQUIS, Jason (P)	1999
T	LACKEY, Steve (IF)	1999	MARQUIS, Jason (F) MARTE, Andy (IF)	2003
History	LACY, Rollie (P)	2018	MARTIN, Ben (Development Coach)	2003
ť	LAMB, Will (P)	2013-14	MARTIN, Riley (P)	2021-22
9	LANGERHANS, Ryan (OF)	2013-14	MARTIN, Trey (OF)	2021-22
V	LANGE, Alex (P)	2018-19	MARTINEZ, Eddy (OF)	2013-10
	LAROCHE, Adam (IF)	2018-19	MARTINEZ, Guillermo (Hitting Coach	
	LASKEY, Adam (P)	2001-02	MARTINEZ, Jonathan (P)	2015-16
1000	LAWLOR, Ryan (P)	2021 22	MARTINEZ, Lionel (P)	1999
Pelicons	LEAKE, RYAN (Coach)	2015	, , , ,	999, '01-02
	LEAL, Erick (P)	2016, '18-19	MARTINEZ, Nick (P)	2013
	LEAL, Jaeme (1B/DH)	2010, 18 19	MARTINEZ, Teodoro (OF)	2013
	LEBRON, Scarlyn (P)	2023	MARTINEZ-Gomez, Luis (P)	2012
	LECLERC, Jose (P)	2023	MARVAL, Osman (C/IF)	2023
	LEE, C.J. (OF)	2008-09	MATT, Peter (OF)	2021-22
	LEE, Garrett (P)	1999-00	MAVARE, Arlett (P)	2021 22
	LEHR, Ryan (1B/DH)	1999-00	MCBRIDE, Macay (P)	2013
	LEREW, Anthony (P)	2004	McBRIDE, Nicholas (P)	2012-13
	LETSON, Wes (P)	2005-06)04, '09***
	LEWIS, Daniel (P)	2005 00	McCARTHY, Bill (OF)	2002
	LEWIS, Derrick (P)	1999		000-02, '04
	LEWIS, Derrick (F)	2002	McCULLOUGH, Brody (P)	2022-23
	LEZCANO, Sixto (Coach)	2002	McDANIEL, Denny (P)	2022-23
	LINARES, Donell (IF)	2000	MCELWEE, Josh (P)	2003
	LITTLE, Brendon (P)		McGILL, Shawn (C)	2012-14 2010
	LOADENTHAL, Carl (OF)	2019 2005-06	McGUINESS, Chris (IF)	2010
	LOCKE, Jeff (P)		McGOINESS, CITIS (IF) McKEON, Scott (IF)	2011
		2009		2022
	LOCKHART, Daniel (IF)	2015-16 2023	McKINNEY, Billy (OF) McNEAL Byan (Strength Coach)	2015
	LONG, Jonathan (IF)	2023	McNEAL, Ryan (Strength Coach)	2012
	LONTAYO, Alex (P) LOPEZ, Daniel (P)	2001	McNEIL, Ryan (P) MEDLEN, Kris (P)	2016
	LOPEZ, Gonzalo (P)	2012 2003, '06, '08	MEHLICH, Mike (P)	2007
		2003, 00, 08		2009

***MLB Rehab assignment, not on the official active roster

MEJIA, Ernesto (IF)	2008-09	NELSON, Bubba (P)	2002
MEKKES, Dakota (P)	2017	NELSON, Dan (IF)	2010
MENA, Ismael (OF)	2023	NEVAREZ, Dean (C)	2021
MENDEZ, Anthony (P)	2022	NICHOLAS, Brett (C)	2011-12
MENDEZ, David (P)	2003	NIX, Michael (P)	2006-07
MENDEZ, Luis (IF)	2014	NORIEGA, Branden (P)	2023
MENDEZ, Roman (P)	2012	NORMAN, Dan (Coach)	1999
MENDOZA, Francisco (P)	2012	NORWOOD, James (P)	2016-17
MERRICKS, Matt (P)	2003-04	NULL, Jeremy (P)	2015-17
MERVIS, Matt (INF)	2021	NUNEZ, Eduarniel (P)	2021
MEYER, Dan (P)	2003	NWOGU, Jordan (OF)	2021
MIKULIK, Joe (Manager)	2014	-0-	
MILBURN, Adam (P)	1999	OBERHOLTZER, Brett (P)	2010
MILES, Cole (OF)	2009-10	OCAMPO, Carlos (P)	2021
MILLER, Anthony (Strength Coach)	2013-14	ODOR, Rougned (IF)	2013
MILLER, Chas (Trainer)	2009-10	OLIVO, Christian (OF)	2023
MILLER, Greg (OF)	2003	OLT, Mike (IF)	2011
MILLER, Kyle (P)	2017-18	ONAKA, Hirotoshi (OF)	2013
MILLER, Matt (P)	2002-03	OPITZ, Casey (C)	2021
MILLER, Tyson (P)	2018	OQUENDO, Johzan (P)	2022-23
MILLIGAN, Adam (OF)	2009-10	ORR, Peterson T. (IF/OF)	2001-02
MILLS, Alec (P)	2017	ORTEGANO, Jose (P)	2009-10
MINCH, Jordan (P)	2016-18	ORTIZ, Joe (P)	2011
MINEO, Alberto (C)	2015	OSBORNE, Zach (P)	2011-12
MINER, Zach (P)	2003	OSTING, Jimmy (P)	2000
MINTZ, Steve (Pitching Coach)	2013-14	OSUNA, Edgar (P)	2009
	2012		2000 00
MIRANDA, Humberto (Coach)	2013	OWINGS, Jon Mark (OF)	2008-09
MITCHELL, Kevonte (OF)	2018-19	OXENDINE, Chad (Bullpen Catcher)	2008-09
MITCHELL, Kevonte (OF) MONASTERIO, Andruw (IF)	2018-19 2017-18	OXENDINE, Chad (Bullpen Catcher)	
MITCHELL, Kevonte (OF) MONASTERIO, Andruw (IF) MONEGRO, Jose (P)	2018-19 2017-18 2012-14	OXENDINE, Chad (Bullpen Catcher)	
MITCHELL, Kevonte (OF) MONASTERIO, Andruw (IF) MONEGRO, Jose (P) MONK, Brandon (IF)	2018-19 2017-18 2012-14 2007	OXENDINE, Chad (Bullpen Catcher)	2011
MITCHELL, Kevonte (OF) MONASTERIO, Andruw (IF) MONEGRO, Jose (P) MONK, Brandon (IF) MONTANO, Gregori (P)	2018-19 2017-18 2012-14 2007 2022-23	OXENDINE, Chad (Bullpen Catcher) PABON, Miguel (C) PACHECO, Delvis (P) PAGAN, Ezequiel (OF)	2011
MITCHELL, Kevonte (OF) MONASTERIO, Andruw (IF) MONEGRO, Jose (P) MONK, Brandon (IF) MONTANO, Gregori (P) MOORE, Grayson (P)	2018-19 2017-18 2012-14 2007 2022-23 2023	OXENDINE, Chad (Bullpen Catcher) PABON, Miguel (C) PACHECO, Delvis (P) PAGAN, Ezequiel (OF) PAISANO, David (OF)	2011 2023 1999, '01 2021-22 2011
MITCHELL, Kevonte (OF) MONASTERIO, Andruw (IF) MONEGRO, Jose (P) MONK, Brandon (IF) MONTANO, Gregori (P) MOORE, Grayson (P) MOODY, Shayne (IF)	2018-19 2017-18 2012-14 2007 2022-23 2023 2010	OXENDINE, Chad (Bullpen Catcher) PABON, Miguel (C) PACHECO, Delvis (P) PAGAN, Ezequiel (OF) PAISANO, David (OF) PALENCIA, Daniel (P)	2011 2023 1999, '01 2021-22 2011 2021
MITCHELL, Kevonte (OF) MONASTERIO, Andruw (IF) MONEGRO, Jose (P) MONK, Brandon (IF) MONTANO, Gregori (P) MOORE, Grayson (P) MOODY, Shayne (IF) MORA, Juan (IF)	2018-19 2017-18 2012-14 2007 2022-23 2023 2010 2022-23	OXENDINE, Chad (Bullpen Catcher) PABON, Miguel (C) PACHECO, Delvis (P) PAGAN, Ezequiel (OF) PAISANO, David (OF) PALENCIA, Daniel (P) PALICA, Tommy (P)	2011 2023 1999, '01 2021-22 2011 2021 2009-10
MITCHELL, Kevonte (OF) MONASTERIO, Andruw (IF) MONEGRO, Jose (P) MONK, Brandon (IF) MONTANO, Gregori (P) MOORE, Grayson (P) MOODY, Shayne (IF) MORA, Juan (IF) MORE, Cristian (OF)	2018-19 2017-18 2012-14 2007 2022-23 2023 2010 2022-23 2023	OXENDINE, Chad (Bullpen Catcher) PABON, Miguel (C) PACHECO, Delvis (P) PAGAN, Ezequiel (OF) PAISANO, David (OF) PALENCIA, Daniel (P) PALICA, Tommy (P) PANIAGUA, Juan (P)	2011 2023 1999, '01 2021-22 2011 2021 2009-10 2015
MITCHELL, Kevonte (OF) MONASTERIO, Andruw (IF) MONEGRO, Jose (P) MONK, Brandon (IF) MONTANO, Gregori (P) MOORE, Grayson (P) MOODY, Shayne (IF) MORA, Juan (IF) MORE, Cristian (OF) MOREL, Rafael (IF/OF)	2018-19 2017-18 2012-14 2007 2022-23 2023 2010 2022-23 2023 2023 2023	OXENDINE, Chad (Bullpen Catcher) PABON, Miguel (C) PACHECO, Delvis (P) PAGAN, Ezequiel (OF) PAISANO, David (OF) PALENCIA, Daniel (P) PALICA, Tommy (P) PANIAGUA, Juan (P) PARADES, Eligio (P)	2011 2023 1999, '01 2021-22 2011 2021 2009-10 2015 2023
MITCHELL, Kevonte (OF) MONASTERIO, Andruw (IF) MONEGRO, Jose (P) MONK, Brandon (IF) MONTANO, Gregori (P) MOORE, Grayson (P) MOODY, Shayne (IF) MORA, Juan (IF) MORE, Cristian (OF) MOREL, Rafael (IF/OF) MORENO, Erling (P)	2018-19 2017-18 2012-14 2007 2022-23 2010 2022-23 2023 2023 2023 2023 2019	OXENDINE, Chad (Bullpen Catcher) PABON, Miguel (C) PACHECO, Delvis (P) PAGAN, Ezequiel (OF) PAISANO, David (OF) PALENCIA, Daniel (P) PALICA, Tommy (P) PANIAGUA, Juan (P) PARADES, Eligio (P) PARLIAMENT, Adam (OF)	2011 2023 1999, '01 2021-22 2011 2021 2009-10 2015 2023 2006
MITCHELL, Kevonte (OF) MONASTERIO, Andruw (IF) MONEGRO, Jose (P) MONK, Brandon (IF) MONTANO, Gregori (P) MOORE, Grayson (P) MOODY, Shayne (IF) MORA, Juan (IF) MORE, Cristian (OF) MOREL, Rafael (IF/OF) MORENO, Erling (P) MORENO, Jose (P)	2018-19 2017-18 2012-14 2007 2022-23 2010 2022-23 2023 2023 2023 2023 2019 2021	OXENDINE, Chad (Bullpen Catcher) PABON, Miguel (C) PACHECO, Delvis (P) PAGAN, Ezequiel (OF) PAISANO, David (OF) PALENCIA, Daniel (P) PALICA, Tommy (P) PANIAGUA, Juan (P) PARADES, Eligio (P) PARLIAMENT, Adam (OF) PARR, James (P)	2011 2023 1999, '01 2021-22 2011 2009-10 2015 2023 2006 2006-07
MITCHELL, Kevonte (OF) MONASTERIO, Andruw (IF) MONEGRO, Jose (P) MONK, Brandon (IF) MONTANO, Gregori (P) MOORE, Grayson (P) MOODY, Shayne (IF) MORA, Juan (IF) MORE, Cristian (OF) MOREL, Rafael (IF/OF) MORENO, Erling (P) MORENO, Jose (P) MORENO, Koen (P)	2018-19 2017-18 2012-14 2007 2022-23 2010 2022-23 2023 2023 2023 2019 2021 2022-23	OXENDINE, Chad (Bullpen Catcher) PABON, Miguel (C) PACHECO, Delvis (P) PAGAN, Ezequiel (OF) PAISANO, David (OF) PALENCIA, Daniel (P) PALICA, Tommy (P) PANIAGUA, Juan (P) PARADES, Eligio (P) PARLIAMENT, Adam (OF) PARR, James (P) PARRA, Christian (P)	2011 2023 1999, '01 2021-22 2011 2009-10 2015 2023 2006 2006-07 2000
MITCHELL, Kevonte (OF) MONASTERIO, Andruw (IF) MONEGRO, Jose (P) MONK, Brandon (IF) MONTANO, Gregori (P) MOORE, Grayson (P) MOODY, Shayne (IF) MORA, Juan (IF) MORE, Cristian (OF) MOREL, Rafael (IF/OF) MOREL, Rafael (IF/OF) MORENO, Erling (P) MORENO, Jose (P) MORENO, Koen (P) MORRISON, Preston (P)	2018-19 2017-18 2012-14 2007 2022-23 2010 2022-23 2023 2023 2023 2019 2021 2022-23 2016	OXENDINE, Chad (Bullpen Catcher) PABON, Miguel (C) PACHECO, Delvis (P) PAGAN, Ezequiel (OF) PAISANO, David (OF) PALENCIA, Daniel (P) PALICA, Tommy (P) PANIAGUA, Juan (P) PARADES, Eligio (P) PARADES, Eligio (P) PARLIAMENT, Adam (OF) PARR, James (P) PARRA, Christian (P) PARRA, Luis (P)	2011 2023 1999, '01 2021-22 2011 2009-10 2015 2023 2006 2006-07 2000 2013-14
MITCHELL, Kevonte (OF) MONASTERIO, Andruw (IF) MONEGRO, Jose (P) MONK, Brandon (IF) MONTANO, Gregori (P) MOORE, Grayson (P) MOODY, Shayne (IF) MORA, Juan (IF) MORE, Cristian (OF) MOREL, Rafael (IF/OF) MOREL, Rafael (IF/OF) MORENO, Erling (P) MORENO, Jose (P) MORENO, Koen (P) MORRISON, Preston (P) MORRISS, Jason (Strength Coach)	2018-19 2017-18 2012-14 2007 2022-23 2010 2022-23 2023 2023 2023 2019 2021 2022-23 2016 2016-17	OXENDINE, Chad (Bullpen Catcher) PABON, Miguel (C) PACHECO, Delvis (P) PAGAN, Ezequiel (OF) PAISANO, David (OF) PALENCIA, Daniel (P) PALICA, Tommy (P) PANIAGUA, Juan (P) PARADES, Eligio (P) PARADES, Eligio (P) PARLIAMENT, Adam (OF) PARR, James (P) PARRA, Christian (P) PARRA, Luis (P) PASSANTINO, Jeffrey (P)	2011 2023 1999, '01 2021-22 2011 2009-10 2015 2023 2006 2006-07 2000 2013-14 2019
MITCHELL, Kevonte (OF) MONASTERIO, Andruw (IF) MONEGRO, Jose (P) MONK, Brandon (IF) MONTANO, Gregori (P) MOORE, Grayson (P) MOODY, Shayne (IF) MORA, Juan (IF) MORE, Cristian (OF) MOREL, Rafael (IF/OF) MOREL, Rafael (IF/OF) MORENO, Erling (P) MORENO, Jose (P) MORENO, Koen (P) MORRISON, Preston (P) MORRISS, Jason (Strength Coach) MORTIMER, Mark (C)	2018-19 2017-18 2012-14 2007 2022-23 2010 2022-23 2023 2019 2021 2022-23 2016 2016-17 1999-01	OXENDINE, Chad (Bullpen Catcher) PABON, Miguel (C) PACHECO, Delvis (P) PAGAN, Ezequiel (OF) PAISANO, David (OF) PALENCIA, Daniel (P) PALICA, Tommy (P) PANIAGUA, Juan (P) PARADES, Eligio (P) PARADES, Eligio (P) PARRA, James (P) PARRA, Christian (P) PARRA, Luis (P) PASSANTINO, Jeffrey (P) PATTERSON, Jack (P)	2011 2023 1999, '01 2021-22 2011 2009-10 2015 2023 2006 2006-07 2000 2013-14 2019 2019
MITCHELL, Kevonte (OF) MONASTERIO, Andruw (IF) MONEGRO, Jose (P) MONK, Brandon (IF) MONTANO, Gregori (P) MOORE, Grayson (P) MOODY, Shayne (IF) MORA, Juan (IF) MORE, Cristian (OF) MOREL, Rafael (IF/OF) MOREL, Rafael (IF/OF) MORENO, Erling (P) MORENO, Jose (P) MORENO, Jose (P) MORENO, Koen (P) MORRISON, Preston (P) MORRISS, Jason (Strength Coach) MORTIMER, Mark (C) MORTENSEN, Clayton (Pitching Coach)	2018-19 2017-18 2012-14 2007 2022-23 2010 2022-23 2023 2023 2019 2021 2022-23 2016 2016-17 1999-01 h) 2021-22	OXENDINE, Chad (Bullpen Catcher) PABON, Miguel (C) PACHECO, Delvis (P) PAGAN, Ezequiel (OF) PAISANO, David (OF) PALENCIA, Daniel (P) PALICA, Tommy (P) PANIAGUA, Juan (P) PARADES, Eligio (P) PARADES, Eligio (P) PARRA, James (P) PARRA, Christian (P) PARRA, Luis (P) PASSANTINO, Jeffrey (P) PATTERSON, Jack (P) PAULA, Adonis (P)	2011 2023 1999, '01 2021-22 2011 2009-10 2015 2023 2006 2006-07 2000 2013-14 2019 2019 2017
MITCHELL, Kevonte (OF) MONASTERIO, Andruw (IF) MONEGRO, Jose (P) MONK, Brandon (IF) MONTANO, Gregori (P) MOORE, Grayson (P) MOODY, Shayne (IF) MORA, Juan (IF) MORE, Cristian (OF) MOREL, Rafael (IF/OF) MOREL, Rafael (IF/OF) MORENO, Erling (P) MORENO, Erling (P) MORENO, Jose (P) MORENO, Koen (P) MORRISON, Preston (P) MORRISON, Preston (P) MORRISS, Jason (Strength Coach) MORTIMER, Mark (C) MORTENSEN, Clayton (Pitching Coac	2018-19 2017-18 2012-14 2007 2022-23 2023 2010 2022-23 2023 2019 2021 2022-23 2016 2016-17 1999-01 h) 2021-22 2006	OXENDINE, Chad (Bullpen Catcher) PABON, Miguel (C) PACHECO, Delvis (P) PAGAN, Ezequiel (OF) PAISANO, David (OF) PALENCIA, Daniel (P) PALICA, Tommy (P) PANIAGUA, Juan (P) PARADES, Eligio (P) PARADES, Eligio (P) PARRA, James (P) PARRA, Christian (P) PARRA, Luis (P) PARRA, Luis (P) PATTERSON, Jack (P) PAULA, Adonis (P) PAULINO, Angelo (P)	2011 2023 1999, '01 2021-22 2011 2009-10 2015 2023 2006 2006-07 2000 2013-14 2019 2019 2017 2010
MITCHELL, Kevonte (OF) MONASTERIO, Andruw (IF) MONEGRO, Jose (P) MONK, Brandon (IF) MONTANO, Gregori (P) MOORE, Grayson (P) MOODY, Shayne (IF) MORA, Juan (IF) MORE, Cristian (OF) MOREL, Rafael (IF/OF) MORENO, Erling (P) MORENO, Erling (P) MORENO, Jose (P) MORENO, Jose (P) MORENO, Koen (P) MORRISON, Preston (P) MORRISS, Jason (Strength Coach) MORTIMER, Mark (C) MORTENSEN, Clayton (Pitching Coact MORTON, Charlie (P) MUELLER, Mike (P)	2018-19 2017-18 2012-14 2007 2022-23 2023 2010 2022-23 2023 2019 2021 2022-23 2016 2016-17 1999-01 h) 2021-22 2006 2004	OXENDINE, Chad (Bullpen Catcher) PABON, Miguel (C) PACHECO, Delvis (P) PAGAN, Ezequiel (OF) PAISANO, David (OF) PALENCIA, Daniel (P) PALICA, Tommy (P) PANIAGUA, Juan (P) PARADES, Eligio (P) PARADES, Eligio (P) PARRA, James (P) PARRA, Christian (P) PARRA, Christian (P) PARRA, Luis (P) PASSANTINO, Jeffrey (P) PATTERSON, Jack (P) PAULA, Adonis (P) PAULINO, Angelo (P) PAULINO, Jose (P)	2011 2023 1999, '01 2021-22 2011 2009-10 2015 2023 2006 2006-07 2000 2013-14 2019 2019 2017 2010 2018
MITCHELL, Kevonte (OF) MONASTERIO, Andruw (IF) MONEGRO, Jose (P) MONK, Brandon (IF) MONTANO, Gregori (P) MOORE, Grayson (P) MOODY, Shayne (IF) MORA, Juan (IF) MORE, Cristian (OF) MOREL, Rafael (IF/OF) MORENO, Erling (P) MORENO, Erling (P) MORENO, Jose (P) MORENO, Jose (P) MORENO, Koen (P) MORRISON, Preston (P) MORRISS, Jason (Strength Coach) MORTIMER, Mark (C) MORTENSEN, Clayton (Pitching Coact MORTON, Charlie (P) MUELLER, Mike (P) MURRAY Jr., BJ (IF)	2018-19 2017-18 2012-14 2007 2022-23 2023 2010 2022-23 2023 2019 2021 2022-23 2016 2016-17 1999-01 h) 2021-22 2006 2004 2024	OXENDINE, Chad (Bullpen Catcher) PABON, Miguel (C) PACHECO, Delvis (P) PAGAN, Ezequiel (OF) PAISANO, David (OF) PALENCIA, Daniel (P) PALICA, Tommy (P) PANIAGUA, Juan (P) PARADES, Eligio (P) PARADES, Eligio (P) PARRA, James (P) PARRA, Christian (P) PARRA, Christian (P) PARRA, Luis (P) PASSANTINO, Jeffrey (P) PATTERSON, Jack (P) PAULINO, Angelo (P) PAULINO, Jose (P) PAYANO, Nelson (P)	2011 2023 1999, '01 2021-22 2011 2009-10 2015 2023 2006 2006-07 2000 2013-14 2019 2019 2017 2010 2018 2006-07
MITCHELL, Kevonte (OF) MONASTERIO, Andruw (IF) MONEGRO, Jose (P) MONK, Brandon (IF) MONTANO, Gregori (P) MOORE, Grayson (P) MOODY, Shayne (IF) MORA, Juan (IF) MORE, Cristian (OF) MOREL, Rafael (IF/OF) MORENO, Erling (P) MORENO, Erling (P) MORENO, Jose (P) MORENO, Jose (P) MORENO, Koen (P) MORRISON, Preston (P) MORRISS, Jason (Strength Coach) MORTIMER, Mark (C) MORTENSEN, Clayton (Pitching Coact MORTON, Charlie (P) MUELLER, Mike (P) MURRAY Jr., BJ (IF) MYERS, Connor (OF)	2018-19 2017-18 2012-14 2007 2022-23 2023 2010 2022-23 2023 2019 2021 2022-23 2016 2016-17 1999-01 h) 2021-22 2006 2004	OXENDINE, Chad (Bullpen Catcher) PABON, Miguel (C) PACHECO, Delvis (P) PAGAN, Ezequiel (OF) PAISANO, David (OF) PALENCIA, Daniel (P) PALICA, Tommy (P) PANIAGUA, Juan (P) PARADES, Eligio (P) PARADES, Eligio (P) PARRA, James (P) PARRA, Christian (P) PARRA, Christian (P) PARRA, Luis (P) PASSANTINO, Jeffrey (P) PATTERSON, Jack (P) PAULIA, Adonis (P) PAULINO, Angelo (P) PAULINO, Jose (P) PAYNE, Tyler (C)	2011 2023 1999, '01 2021-22 2011 2009-10 2015 2023 2006 2006-07 2000 2013-14 2019 2019 2017 2010 2017 2010 2018 2006-07 2019
MITCHELL, Kevonte (OF) MONASTERIO, Andruw (IF) MONEGRO, Jose (P) MONK, Brandon (IF) MONTANO, Gregori (P) MOORE, Grayson (P) MOODY, Shayne (IF) MORA, Juan (IF) MORE, Cristian (OF) MORE, Cristian (OF) MOREN, Rafael (IF/OF) MORENO, Erling (P) MORENO, Jose (P) MORENO, Jose (P) MORENO, Koen (P) MORRISON, Preston (P) MORRISON, Preston (P) MORTIMER, Mark (C) MORTIMER, Mark (C) MORTON, Charlie (P) MUELLER, Mike (P) MURRAY Jr., BJ (IF) MYERS, Connor (OF)	2018-19 2017-18 2012-14 2007 2022-23 2023 2010 2022-23 2023 2019 2021 2022-23 2016 2016-17 1999-01 h) 2021-22 2006 2004 2004 2022 2017-18	OXENDINE, Chad (Bullpen Catcher) PABON, Miguel (C) PACHECO, Delvis (P) PAGAN, Ezequiel (OF) PAISANO, David (OF) PALENCIA, Daniel (P) PALICA, Tommy (P) PANIAGUA, Juan (P) PARADES, Eligio (P) PARADES, Eligio (P) PARRA, Tames (P) PARRA, Christian (P) PARRA, Luis (P) PARRA, Luis (P) PATTERSON, Jack (P) PAULIA, Adonis (P) PAULINO, Angelo (P) PAULINO, Nelson (P) PAYNE, Tyler (C) PAYANO, Victor (P)	2011 2023 1999, '01 2021-22 2011 2009-10 2015 2023 2006 2006-07 2000 2013-14 2019 2019 2017 2010 2018 2006-07 2018 2006-07 2019 2013-14
MITCHELL, Kevonte (OF) MONASTERIO, Andruw (IF) MONEGRO, Jose (P) MONK, Brandon (IF) MONTANO, Gregori (P) MOORE, Grayson (P) MOODY, Shayne (IF) MORA, Juan (IF) MORE, Cristian (OF) MOREL, Rafael (IF/OF) MORENO, Erling (P) MORENO, Jose (P) MORENO, Jose (P) MORENO, Koen (P) MORRISON, Preston (P) MORRISON, Preston (P) MORTIMER, Mark (C) MORTIMER, Mark (C) MORTON, Charlie (P) MUELLER, Mike (P) MURRAY Jr., BJ (IF) MYERS, Connor (OF) INAMAS , Joe (P)	2018-19 2017-18 2012-14 2007 2022-23 2023 2010 2022-23 2023 2023 2019 2021 2022-23 2016 2016-17 1999-01 h) 2021-22 2006 2004 2002 2017-18	OXENDINE, Chad (Bullpen Catcher) PABON, Miguel (C) PACHECO, Delvis (P) PAGAN, Ezequiel (OF) PAISANO, David (OF) PALENCIA, Daniel (P) PALICA, Tommy (P) PANIAGUA, Juan (P) PARADES, Eligio (P) PARADES, Eligio (P) PARRA, Christian (P) PARRA, Luis (P) PARRA, Luis (P) PARRA, Luis (P) PATTERSON, Jack (P) PAULINO, Angelo (P) PAULINO, Angelo (P) PAULINO, Nelson (P) PAYANO, Nelson (P) PAYANO, Victor (P) PEARSON, Tyler (C)	2011 2023 1999, '01 2021-22 2011 2009-10 2015 2023 2006 2006-07 2000 2013-14 2019 2019 2017 2010 2018 2006-07 2010 2018 2006-07 2019 2013-14 2016-18
MITCHELL, Kevonte (OF) MONASTERIO, Andruw (IF) MONEGRO, Jose (P) MONK, Brandon (IF) MONTANO, Gregori (P) MOORE, Grayson (P) MOODY, Shayne (IF) MORA, Juan (IF) MORA, Juan (IF) MORE, Cristian (OF) MORE, Cristian (OF) MORENO, Erling (P) MORENO, Erling (P) MORENO, Jose (P) MORENO, Koen (P) MORRISON, Preston (P) MORRISON, Preston (P) MORRISS, Jason (Strength Coach) MORTIMER, Mark (C) MORTIMER, Mark (C) MORTENSEN, Clayton (Pitching Coac MORTON, Charlie (P) MUELLER, Mike (P) MURRAY Jr., BJ (IF) MYERS, Connor (OF) MAHAS, Joe (P) NANCE, Tommy (P)	2018-19 2017-18 2012-14 2007 2022-23 2023 2010 2022-23 2023 2019 2021 2022-23 2016 2016-17 1999-01 h) 2021-22 2006 2004 2022 2017-18	OXENDINE, Chad (Bullpen Catcher) PABON, Miguel (C) PACHECO, Delvis (P) PAGAN, Ezequiel (OF) PAISANO, David (OF) PALENCIA, Daniel (P) PALICA, Tommy (P) PANIAGUA, Juan (P) PARADES, Eligio (P) PARADES, Eligio (P) PARALIAMENT, Adam (OF) PARRA, James (P) PARRA, Christian (P) PARRA, Luis (P) PARRA, Luis (P) PATTERSON, Jack (P) PAULINO, Angelo (P) PAULINO, Angelo (P) PAULINO, Nelson (P) PAYANO, Nelson (P) PAYANO, Victor (P) PEARSON, Tyler (C) PEGUERO, Yeiler (IF)	2011 2023 1999, '01 2021-22 2011 2009-10 2015 2023 2006 2006-07 2000 2013-14 2019 2017 2010 2017 2010 2018 2006-07 2019 2013-14 2006-18 2018-19
MITCHELL, Kevonte (OF) MONASTERIO, Andruw (IF) MONEGRO, Jose (P) MONK, Brandon (IF) MONTANO, Gregori (P) MOORE, Grayson (P) MOODY, Shayne (IF) MORA, Juan (IF) MORE, Cristian (OF) MOREL, Rafael (IF/OF) MORENO, Erling (P) MORENO, Jose (P) MORENO, Jose (P) MORENO, Koen (P) MORRISON, Preston (P) MORRISON, Preston (P) MORTIMER, Mark (C) MORTIMER, Mark (C) MORTON, Charlie (P) MUELLER, Mike (P) MURRAY Jr., BJ (IF) MYERS, Connor (OF) INAMAS , Joe (P)	2018-19 2017-18 2012-14 2007 2022-23 2023 2010 2022-23 2023 2023 2019 2021 2022-23 2016 2016-17 1999-01 h) 2021-22 2006 2004 2002 2017-18	OXENDINE, Chad (Bullpen Catcher) PABON, Miguel (C) PACHECO, Delvis (P) PAGAN, Ezequiel (OF) PAISANO, David (OF) PALENCIA, Daniel (P) PALICA, Tommy (P) PANIAGUA, Juan (P) PARADES, Eligio (P) PARADES, Eligio (P) PARRA, Christian (P) PARRA, Luis (P) PARRA, Luis (P) PARRA, Luis (P) PATTERSON, Jack (P) PAULINO, Angelo (P) PAULINO, Angelo (P) PAULINO, Nelson (P) PAYANO, Nelson (P) PAYANO, Victor (P) PEARSON, Tyler (C)	2011 2023 1999, '01 2021-22 2011 2009-10 2015 2023 2006 2006-07 2000 2013-14 2019 2019 2017 2010 2018 2006-07 2010 2018 2006-07 2019 2013-14 2016-18

***MLB Rehab assignment, not on the official active roster

History

HISTORY | ALL-TIME ROSTER

PENA, Raymond (C)	2021	REYNOLDS, Ryan (IF)	2021
PENA, Tony (IF)	2003	RICE, lan (C)	2016
PENALVER, Carlos (IF)	2015	RICHAN, Paul (P)	2019
PERALTA, Efigenio (P)	2004	RICHARDS, Glen (P)	2005
PERALTA, Starling (P)	2015	RICHARDSON, Jason (P)	2004-05
PEREDA, Jhonny (C)	2018	RICHMOND, Josh (OF)	2012
PEREZ, Brallan (IF)	2014	RIVAS, Carlos (P)	2008-09
PEREZ, Josue (Hitting Coach)	2013-14	RIVERA, Luis (P)	1999
PEREZ, Kenyi (P)	2023	RIVERO, Alejandro (IF)	2022
PERTUZ, Fabian (INF)	2021	ROAT, Kyle (C)	2003
Peters, Mathew (P)	2022	JOB DALLAS ROBERTS, Brandon (OF,	/IF) 2003
PETERS, Yaron (IF)	2003	ROBERTS, Ethan (P)	2019
PEYTON, Tyler (P)	2018-19	ROBERTS, Nick (Athletic Trainer)	2022
PICHARDO, Starlyn (P)	2023	ROBERTS, Ralph (P)	2003-06
PIERCE, Tony (P)	2000	ROBINSON, Drew (IF)	2013
PIETERS, Chris (OF)	2018	RODEGAUGH, Ryan (P)	2011
PINANGO, Yohendrick (OF)	2021	RODGERS, Chad (P)	2009-10
POLLAKOV, Steven (Hitting Coach) 2022	RODRIGUEZ, Concepcion (OF)	2008
POPE, Van (IF/P)	2005-06, '10	RODRIGUEZ, Dawel (P)	2021
POWELL, Brandon (IF)	2008	RODRIGUEZ, Erian (P)	2023
POWELL, Walker (P)	2021-22	RODRIGUEZ, Geraldo (IF)	2009-10
PRADO, Martin (IF)	2005	RODRIGUEZ, Jeff (C)	1999, 01
PRECIADO, Reginald (IF)	2022-23	RODRIGUEZ, Jose (P)	2003
PRINCE, Jared (OF)	2011	RODRIGUEZ, Luis Angel (P)	2021-22
PROCTOR, Scott (P)	2010	RODRIGUEZ, Manul (P)	2019
PRUNEDA, Benino (P)	2009-10	RODRIGUEZ, Ricardo (IF/P)	2002
PUCETAS, Kevin (P)	2013-14	ROEDERER, Cole (OF)	2022
PUDEWELL, Nate (P)	2005	ROGERS, Jacob (IF)	2015
PUENTE, DAN (Hitting Coach)	2021	ROHRBOUGH, Cole (P)	2008-10
PUGH, Josh (C)	1999-00	ROJAS, Jefferson (IF)	2023
PUGLIESE, James (P)	2015-16	ROJAS, Randol (P)	2012
PYZIK, Steve (C)	2005-06	ROMERO, Jhon (P)	2018
-Q-		ROMERO, Jose (P)	2022-23
QUINTERO, Malcom (C)	2022-23	RONDON, Manuel (P)	2018-19
-R-		ROOF, Jonathan (IF)	2011
RAKKAR, Jasvir (P)	2015	ROQUE, Oliver (P)	2022
RAMIREZ, Horacio (P)	2000	ROSARIO, David (Pitching Coach)	2015
RAMIREZ, Pedro (IF)	2022-23	ROSARIO, Jose (P)	2016
RAMIREZ, Neil (P)	2011	ROSARIO, Jovanny (Bench Coach)	2022
RASMUS, Cory (P)	2010	ROSE, Matt (IF)	2017
RAYO, Pedro (P)	2005	ROSS, Jason (OF)	1999
REED, Austin (P)	2015	ROSS, Robbie (P)	2011
REED, Sheldon (P)	2021-22	ROWEN, Ben (P)	2012
REESE, Nate (C)	2000	ROZEMA, Michael (IF)	2005-07
REID, Bailey (P)	2021	RUCKER, Mike (P)	2017
REINDL, Jake (P)	2021-22	RUELAS, Alonzo (C)	2004-05
REINOSO, Nathaniel (OF)	2000	RUJANO, Luis (P)	2023
RENTERIA, Edinson (Coach)	2003	RUSSELL, Stephen (P)	2006
REYES, Jimmy (P)	2011-12	- S -	
REYES, Jo-Jo (P)	2011-12	SALAS, Jose (C)	2003-04
REYNOSO, Ryne (P)	2007-08	SALTALAMACCHIA, Jarrod (C)	2005
REYNOLDS, Luke (IF)	2019	SALVADOR, Andricson (P)	2022
***MLB Rehab assignment, not on the official active		- , ()	

84 MYRTLE BEACH PELICANS

_

History

	2006 07		2000
SAMMONS, Clint (C)	2006-07	STARTUP, Will (P)	2006
SANTAMARIA, Jahdiel (OF) SANTANA, Tyler (P)	2010	STEELE, Justin (P) STERN, Adam (OF)	2017-18
	2022 2021-23	, , , ,	2002-03 2021-23
SANTANA, Yeison (INF) SANTIAGO, Jose (P)	2021-23	STEVENS, Felix (OF)	2021-23
	2007	STEVENS, Jake (P) STEVENS, Jeff (C)	2003-07
SANTOS, Arthur (P)			
SANTY, Marino (P)	2023	STINNETT, Jake (P) STRAUSBORGER, Ryan (OF)	2016-17, '19
SARDINAS, Luis (IF)	2013 2015		2011 2005-06
SAUNDERS, Tim (IF)	2015	STUBBS, Franklin (Hitting Coach)	2003-08
SCALZO JR., Frankie (P)	2021-22	STURKIE, Scott (P) SUCRE, Jesus (C)	2004 2009-10
SCHADE, Scott (IF)	2003-08		2009-10
SCHAFER, Jordan (OF)	1999	SUELLENTROP, Tyler (P) SUERO, Ovandy (OF)	2021
SCHARRER, Jim (1B/DH) SCHLAFFER, Tyler (P)	2021-22	SULLIVAN, Richard (P)	2008
SCHLEHUBER, Braeden (C)	2021-22	SUMOZA, Luis (OF)	2009
SCHREIBER, Zach (P)	2005-06	SUNCIN, German (Athletic Trainer)	
SCHUERHOLZ, Jon (IF)	2003-00	SWARMER, Matt (P)	2021
SCHWENDEL, Paul (P)	2004	SWIFT, Jimmy (IF)	2018
SCOTT, Tayler (P)	2010	SYLVESTER, Billy (P)	2011
SENCION, Carlos (P)	2013		2000
SEPULVEDA, Carlos (IF)	2017, '19	TAVAREZ, Anderson (Pitching Coac	b) 2016 17
SERRA, Bryan (INF)	2017, 19	, (0	,
SERRANO, Ray (C)	2002, '04-05	TAYLOR, Zac	2019
SHEHAN, Chris (OF)	2002, 04-05	TEHERAN, Julio (P)	2010 2008
SHIELL, Jason (P)	1999	TEJEDA, Ferdin (P) TELIS, Tomas (C)	2008
SHORT, Wyatt (P)	2018	TEPESCH, Nicholas (P)	2012
SHORT, Zack (IF)	2018	TEPESCH, Nicholas (P)	2012
SHULTS, Stephen (OF)	2009	TERHUNE, Mike (UTL)	1999
SHUMATE, Jacob (P)	1999	TERRAZAS, Ivan (OF/IF)	2006-07
SIERRA, Jonathan (OF)	2021	TERVEEN, Bryce (C)	2000-07
SILVA, Yohan (OF)	2008	THOMAS, Ben (IF)	2001-02
SIME, Samuel (IF)	2010	THOMAS, Charles (OF)	2004-03
SIMMONS, Jerry (OF)	2000	THOMPSON, Jacob (P)	2001-03
SKOLE, Jake (OF)	2012-13	THOMPSON, Keegan (P)	2005
SKULINA, Tyler (P)	2015	THORESEN, Sam (P)	2010
SMALLEY, Mike (P)	2001	THORMAN, Scott (IF)	2003-04
SMITH, Austin (Strength Coach)	2021	THORPE, Tommy (P)	2016-17
SMITH, Dan (P)	2005-06	TILLERY, Josh (P)	2002-03
SMITH, Tyler (P)	2013	TIMMONS, Wes (IF)	2004, '06
SMOTHERS, Stewart (OF)	1999-00	TISONE, Nick (P)	2006
SNITKER, Brian (Manager)	1999-01	TORREALBA, Steve (C)	1999-00
SOBKOWIAK, Scott (P)	1999, '02	TORRES, Gleyber (IF)	2015-16
SOJO, Alberto (P)	2021	TORRES, Kevin (C/IF)	2013-14
SOLER, Jorge (OF)***	2015	TORREZ, Daury (P)	2015-16
SOTO, Wally (C)	2022	TREJO, Jaime (IF)	2005-06
SPENCE, Liam (IF)	2022	TRIANTOS, James (IF)	2022
SPENCER, Jeff (OF)	1999	TRIUNFEL, Alberto (IF)	2014
SPINGOLA, Daniel (OF)	2016-18	TRUITT, Derrick (P)	2001
SPOONEYBARGER, Tim (P)	2000	TSENG, Jen-Ho (P)	2015
SPRENGER, Justin (P)	2014	TUCKER, Glenn (P)	2004-05
SPRUILL, Zeke (P)	2010	TUFTS, Tyler (P)	2011
STAFFORD, SAM (P)	2014	- U -	
STAMBAUGH, Dalton (P)	2021	UELMEN, Erich (P)	2018-19
STANLEY, Adam (P)	2007		

HISTORY | PELICANS FRANCHISE HISTORY

IIM long (C)	2001
UM, Jong (C)	
UNDERWOOD JR., Duane (P)	2015-16
UPSHAW, Austin (IF)	2018
	2022
VALDEZ, Kevin (P)	2023
VALENZUELA, Sergio (P)	2007
VAN DAM, Drew (Trainer)	2005
VAN METER, Joe (P)	2012-13
VARGAS, Alexander	2019
VARGAS, Didier (P)	2021-22, '23
VAZ, Roberto (Hitting Coach)	2023
VELAZQUEZ, Juan (P)	2005
VENTERS, Jonny (P)	2007-08
VERASTEGUI, Jerry (C)	2007
VERDUGO, Luis (INF)	2021
VERONIE, Shanin (P)	2001-02
VIANNA, Marcel (P)	2003
VICKERSON, Nick (IF)	2014
VILLA, Kelvin (P)	2005-06, '08
VILLANUEVA, Christian (IF)	2012
VINES, Chris (P)	2007-08
VIZCAINO, Arodys (P)	2007 00
VOSLER, Jason (IF)	2015-16
VOYLES, Brad (P)	1999-01
	1999-01
WAGNER, Michael (P)	2016
WAGNER, MICHAEL(P)	2016
MAINIM DICLIT Adams (D)	2002
WAINWRIGHT, Adam (P)	2002
WARE, L.V. (OF)	2010
WARE, L.V. (OF) WARKENTIN, Matt (INF)	2010 2021-22
WARE, L.V. (OF) WARKENTIN, Matt (INF) WATERS, Chris (P)	2010 2021-22 2002-05
WARE, L.V. (OF) WARKENTIN, Matt (INF) WATERS, Chris (P) WATKINS, Chase (P)	2010 2021-22 2002-05 2022
WARE, L.V. (OF) WARKENTIN, Matt (INF) WATERS, Chris (P) WATKINS, Chase (P) WATKINS, David (P)	2010 2021-22 2002-05 2022 2002-03, '06
WARE, L.V. (OF) WARKENTIN, Matt (INF) WATERS, Chris (P) WATKINS, Chase (P) WATKINS, David (P) WEISMAN, Mark (Strength Coach)	2010 2021-22 2002-05 2022 2002-03, '06 2022
WARE, L.V. (OF) WARKENTIN, Matt (INF) WATERS, Chris (P) WATKINS, Chase (P) WATKINS, David (P) WEISMAN, Mark (Strength Coach) WELLS, Ben (P)	2010 2021-22 2002-05 2022 2002-03, '06
WARE, L.V. (OF) WARKENTIN, Matt (INF) WATERS, Chris (P) WATKINS, Chase (P) WATKINS, David (P) WEISMAN, Mark (Strength Coach) WELLS, Ben (P) WEST, Matt (P)	2010 2021-22 2002-05 2022 2002-03, '06 2022
WARE, L.V. (OF) WARKENTIN, Matt (INF) WATERS, Chris (P) WATKINS, Chase (P) WATKINS, David (P) WEISMAN, Mark (Strength Coach) WELLS, Ben (P)	2010 2021-22 2002-05 2022 2002-03, '06 2022 2015
WARE, L.V. (OF) WARKENTIN, Matt (INF) WATERS, Chris (P) WATKINS, Chase (P) WATKINS, David (P) WEISMAN, Mark (Strength Coach) WELLS, Ben (P) WEST, Matt (P)	2010 2021-22 2002-05 2022 2002-03, '06 2022 2015 2011-12 2021-22
WARE, L.V. (OF) WARKENTIN, Matt (INF) WATERS, Chris (P) WATKINS, Chase (P) WATKINS, David (P) WEISMAN, Mark (Strength Coach) WELLS, Ben (P) WEST, Matt (P) WETZEL, Jacob (OF)	2010 2021-22 2002-05 2022 2002-03, '06 2022 2015 2011-12 2021-22
WARE, L.V. (OF) WARKENTIN, Matt (INF) WATERS, Chris (P) WATKINS, Chase (P) WATKINS, David (P) WEISMAN, Mark (Strength Coach) WELLS, Ben (P) WEST, Matt (P) WETZEL, Jacob (OF) WHEELER, Missile (Bullpen Catcher)	2010 2021-22 2002-05 2022 2002-03, '06 2022 2015 2011-12 2021-22 er) 2006-10
WARE, L.V. (OF) WARKENTIN, Matt (INF) WATERS, Chris (P) WATKINS, Chase (P) WATKINS, David (P) WEISMAN, Mark (Strength Coach) WELLS, Ben (P) WEST, Matt (P) WETZEL, Jacob (OF) WHEELER, Missile (Bullpen Catcher WHEELER, Rocket (Manager)	2010 2021-22 2002-05 2022 2002-03, '06 2022 2015 2011-12 2021-22 er) 2006-10 2006-10
WARE, L.V. (OF) WARKENTIN, Matt (INF) WATERS, Chris (P) WATKINS, Chase (P) WATKINS, David (P) WEISMAN, Mark (Strength Coach) WELLS, Ben (P) WEST, Matt (P) WEST, Matt (P) WETZEL, Jacob (OF) WHEELER, Missile (Bullpen Catcher WHEELER, Rocket (Manager) WHITE, Sean (P) WHITE, Will (IF)	2010 2021-22 2002-05 2022 2002-03, '06 2022 2015 2011-12 2021-22 er) 2006-10 2006-10 2004-05
WARE, L.V. (OF) WARKENTIN, Matt (INF) WATERS, Chris (P) WATKINS, Chase (P) WATKINS, David (P) WEISMAN, Mark (Strength Coach) WELLS, Ben (P) WEST, Matt (P) WETZEL, Jacob (OF) WHEELER, Missile (Bullpen Catcher WHEELER, Rocket (Manager) WHITE, Sean (P) WHITE, Will (IF) WHITING, Sutton (IF)	2010 2021-22 2002-05 2022 2002-03, '06 2022 2015 2011-12 2021-22 er) 2006-10 2006-10 2004-05 2008
WARE, L.V. (OF) WARKENTIN, Matt (INF) WATERS, Chris (P) WATKINS, Chase (P) WATKINS, David (P) WEISMAN, Mark (Strength Coach) WELLS, Ben (P) WEST, Matt (P) WEST, Matt (P) WETZEL, Jacob (OF) WHEELER, Missile (Bullpen Catcher WHEELER, Rocket (Manager) WHITE, Sean (P) WHITE, Sean (P) WHITE, Will (IF) WHITING, Sutton (IF) WHITMER, Jace (C)	2010 2021-22 2002-03, '06 2022 2015 2011-12 2021-22 er) 2006-10 2006-10 2004-05 2008 2015 2009
WARE, L.V. (OF) WARKENTIN, Matt (INF) WATERS, Chris (P) WATKINS, Chase (P) WATKINS, David (P) WEISMAN, Mark (Strength Coach) WELLS, Ben (P) WEST, Matt (P) WETZEL, Jacob (OF) WHEELER, Missile (Bullpen Catche WHEELER, Rocket (Manager) WHITE, Sean (P) WHITE, Sean (P) WHITE, Will (IF) WHITING, Sutton (IF) WHITMER, Jace (C) WHITNEY, Blake (P)	2010 2021-22 2002-03, '06 2022 2015 2011-12 2021-22 er) 2006-10 2006-10 2004-05 2008 2015 2009 2021
WARE, L.V. (OF) WARKENTIN, Matt (INF) WATERS, Chris (P) WATKINS, Chase (P) WATKINS, David (P) WEISMAN, Mark (Strength Coach) WELLS, Ben (P) WEST, Matt (P) WETZEL, Jacob (OF) WHEELER, Missile (Bullpen Catche WHEELER, Rocket (Manager) WHITE, Sean (P) WHITE, Sean (P) WHITE, Will (IF) WHITING, Sutton (IF) WHITMER, Jace (C) WHITNEY, Blake (P) WIELAND, Joe (P)	2010 2021-22 2002-03, '06 2022 2015 2011-12 2021-22 er) 2006-10 2006-10 2004-05 2008 2015 2009 2021 2021
WARE, L.V. (OF) WARKENTIN, Matt (INF) WATERS, Chris (P) WATKINS, Chase (P) WATKINS, David (P) WEISMAN, Mark (Strength Coach) WELLS, Ben (P) WEST, Matt (P) WETZEL, Jacob (OF) WHEELER, Missile (Bullpen Catche WHEELER, Rocket (Manager) WHITE, Sean (P) WHITE, Sean (P) WHITE, Will (IF) WHITE, Will (IF) WHITMER, Jace (C) WHITNEY, Blake (P) WIELAND, Joe (P) WILLIAMS, Gregory (P)	2010 2021-22 2002-03, '06 2022 2015 2011-12 2021-22 er) 2006-10 2006-10 2004-05 2008 2015 2009 2021 2011 2011 2011
WARE, L.V. (OF) WARKENTIN, Matt (INF) WATERS, Chris (P) WATKINS, Chase (P) WATKINS, David (P) WEISMAN, Mark (Strength Coach) WELLS, Ben (P) WEST, Matt (P) WETZEL, Jacob (OF) WHEELER, Missile (Bullpen Catche WHEELER, Rocket (Manager) WHITE, Sean (P) WHITE, Sean (P) WHITE, Will (IF) WHITE, Will (IF) WHITE, Jace (C) WHITNER, Jace (C) WHITNEY, Blake (P) WIELAND, Joe (P) WILLIAMS, Gregory (P) WILLIAMS, Jeremy (OF)	2010 2021-22 2002-03, '06 2022 2015 2011-12 2021-22 er) 2006-10 2006-10 2004-05 2008 2015 2009 2021 2021 2011 2012 2012
WARE, L.V. (OF) WARKENTIN, Matt (INF) WATERS, Chris (P) WATKINS, Chase (P) WATKINS, David (P) WEISMAN, Mark (Strength Coach) WELLS, Ben (P) WEST, Matt (P) WETZEL, Jacob (OF) WHETZEL, Jacob (OF) WHEELER, Missile (Bullpen Catche WHEELER, Rocket (Manager) WHITE, Sean (P) WHITE, Sean (P) WHITE, Sean (P) WHITE, Will (IF) WHITING, Sutton (IF) WHITMER, Jace (C) WHITMER, Jace (C) WHITNEY, Blake (P) WIELAND, Joe (P) WILLIAMS, Gregory (P) WILLIAMS, Jeremy (OF) WILLIAMS, Toby (Athletic Trainer)	2010 2021-22 2002-05 2022 2002-03, '06 2022 2015 2011-12 2021-22 er) 2006-10 2006-10 2004-05 2008 2015 2009 2021 2011 2012 2012 2012 2016-17
WARE, L.V. (OF) WARKENTIN, Matt (INF) WATERS, Chris (P) WATKINS, Chase (P) WATKINS, David (P) WEISMAN, Mark (Strength Coach) WELLS, Ben (P) WEST, Matt (P) WETZEL, Jacob (OF) WHEELER, Missile (Bullpen Catche WHEELER, Rocket (Manager) WHITE, Sean (P) WHITE, Sean (P) WHITE, Sean (P) WHITE, Sean (P) WHITE, Will (IF) WHITING, Sutton (IF) WHITMER, Jace (C) WHITMER, Jace (C) WHITNEY, Blake (P) WIELAND, Joe (P) WILLIAMS, Gregory (P) WILLIAMS, Jeremy (OF) WILLIAMS, Toby (Athletic Trainer) WILLIAMSON, John (P)	2010 2021-22 2002-05 2022 2002-03, '06 2022 2015 2011-12 2021-22 2021-22 2006-10 2006-10 2004-05 2008 2015 2009 2021 2011 2012 2012 2016-17 2010
WARE, L.V. (OF) WARKENTIN, Matt (INF) WATERS, Chris (P) WATKINS, Chase (P) WATKINS, Chase (P) WEISMAN, Mark (Strength Coach) WEISMAN, Mark (Strength Coach) WEST, Matt (P) WEST, Matt (P) WETZEL, Jacob (OF) WHEELER, Missile (Bullpen Catche WHEELER, Rocket (Manager) WHITE, Sean (P) WHITE, Sean (P) WHITMER, Jace (C) WHITNEY, Blake (P) WIELAND, Joe (P) WILLIAMS, Gregory (P) WILLIAMS, Toby (Athletic Trainer) WILLIAMSON, John (P) WILLIS, Kent (Pitching Coach)	2010 2021-22 2002-05 2022 2002-03, '06 2022 2015 2011-12 2021-22 2021-22 2006-10 2006-10 2006-10 2004-05 2008 2015 2009 2021 2011 2012 2012 2016-17 2010 2010
WARE, L.V. (OF) WARKENTIN, Matt (INF) WATERS, Chris (P) WATKINS, Chase (P) WATKINS, David (P) WEISMAN, Mark (Strength Coach) WEISMAN, Mark (Strength Coach) WEST, Matt (P) WEST, Matt (P) WETZEL, Jacob (OF) WHETZEL, Jacob (OF) WHEELER, Rocket (Manager) WHITE, Sean (P) WHITE, Sean (P) WHITMER, Jace (C) WHITNEY, Blake (P) WIELAND, Joe (P) WILLIAMS, Gregory (P) WILLIAMS, Toby (Athletic Trainer) WILLIAMSON, John (P) WILLIS, Kent (Pitching Coach) WILSON, D.J. (OF)	2010 2021-22 2002-05 2022 2002-03, '06 2022 2015 2011-12 2021-22 2021-22 2006-10 2006-10 2006-10 2004-05 2008 2015 2009 2021 2015 2012 2012 2016-17 2010 2010 2018-19
WARE, L.V. (OF) WARKENTIN, Matt (INF) WATERS, Chris (P) WATKINS, Chase (P) WATKINS, Chase (P) WEISMAN, Mark (Strength Coach) WEISMAN, Mark (Strength Coach) WEST, Matt (P) WEST, Matt (P) WETZEL, Jacob (OF) WHETZEL, Jacob (OF) WHEELER, Missile (Bullpen Catche WHEELER, Rocket (Manager) WHITE, Sean (P) WHITE, Sean (P) WHITMER, Jace (C) WHITMER, Jace (C) WHITNEY, Blake (P) WIELAND, Joe (P) WILLIAMS, Gregory (P) WILLIAMS, Gregory (P) WILLIAMS, Toby (Athletic Trainer) WILLIAMSON, John (P) WILLIS, Kent (Pitching Coach) WILSON, D.J. (OF) WILSON, Travis (IF)	2010 2021-22 2002-05 2022 2002-03, '06 2022 2015 2011-12 2021-22 2021-22 2006-10 2006-10 2006-10 2004-05 2008 2015 2009 2021 2015 2010 2012 2016-17 2010 2018-19 2000
WARE, L.V. (OF) WARKENTIN, Matt (INF) WATERS, Chris (P) WATKINS, Chase (P) WATKINS, David (P) WEISMAN, Mark (Strength Coach) WEISMAN, Mark (Strength Coach) WEST, Matt (P) WEST, Matt (P) WETZEL, Jacob (OF) WHETZEL, Jacob (OF) WHEELER, Rocket (Manager) WHITE, Sean (P) WHITE, Sean (P) WHITMER, Jace (C) WHITNEY, Blake (P) WIELAND, Joe (P) WILLIAMS, Gregory (P) WILLIAMS, Toby (Athletic Trainer) WILLIAMSON, John (P) WILLIS, Kent (Pitching Coach) WILSON, D.J. (OF)	2010 2021-22 2002-05 2022 2002-03, '06 2022 2015 2011-12 2021-22 2021-22 2006-10 2006-10 2006-10 2004-05 2008 2015 2009 2021 2015 2012 2012 2016-17 2010 2010 2018-19

WISE, Dewayne (P)***	2004
WOLFF, Sam (P)	2014
WONG, Jerrod (1B/OF)	1999
WOOD, Jason (Manager)	2011-13
WRIGHT, Jarod (P)	2021-22
WRIGHT, Matt (P)	2003-04
WRIGHT, Ty (Assistant Coach)	2017-19
-¥-	
YAN, Johan (P)	2011
YANKOSKY, L.J. (P)	2001-02
YOUNG, Chesny (IF/OF)	2015
YOUNG, Jared (IF)	2018
YOUNG, Matt (OF)	2006-0
-Z-	
ZAGUNIS, Mark (OF)	2015
ZANESKI, Zach (C)	2011
ZAPP, A.J. (IF)	2000
ZARRAGA, Alfredo (P)	2022
ZAZUETA, Amadeo (IF)	2010
ZINN, Delvin (IF)	2019
ZOBRIST, Ben (IF)	2019
ZOUZALIK, Michael (P)	2013
ZUMWALT, Alec (P)	2002-03
LOW WALL, AICC (F)	2002-03



BEFORE THE PELICANS



History of Baseball at the Beach

Pro baseball arrived on the Grand Strand in 1986 when the Florence Blue Jays relocated east. The team played its first season a year later and went 83-56, winning the South Atlantic League Championship as a Low-A affiliate of the Jays. Led by future Major Leaguers Pat Hentgen,

Randy Knorr, Doug Linton, Luis Sojo and Junior Felix, the Myrtle Beach Blue Jays played in Conway at Coastal Carolina Stadium.

The most notable player for the Blue Jays was Carlos Delgado, who batted .286 with 18 home runs in 1991. Then a catcher, Delgado made his Major League debut only two seasons later in 1993.

The team also had Chris Weinke in 1992. Weinke would leave pro baseball after the 1996 season for Florida State, where he won a National Championship and Heisman Trophy as the quarterback of the Seminoles.

After just four seasons the team changed its identity, renamed as the Myrtle Beach Hurricanes for that 1991 campaign. However, the 1992 season would be the team's last. The club moved after the season to become the Hagerstown Suns. Pro baseball wouldn't return to the Grand Strand until the Pelicans debuted in 1999.



The 1992 Myrtle Beach Hurricanes

Cubs Advanced-A Affiliate History

2015 - 2020 (Moved to Single A in 2021)	Myrtle Beach Pelicans
1993 - 2014	Daytona Cubs
1990 - 1992	Winston-Salem Spirits







*Prior to 1990, the Cubs did not have an Advanced-A distinction. Winston-Salem was previously a Class A affiliate, a distinction it held from 1985-1989.



The Pelicans set a single-season franchise record with eight grand slams in 2023. Andy Garriola (pictured) hit two, with the first being in the second game of the season. Jefferson Rojas also hit a pair, with Moises Ballesteros, Cristian Hernandez, Pedro Ramirez, and Parker Chavers all blasting one.

5



RECORD BOOKS

MyrtleBeachPelicans.com

ALL-TIME TEAM RECORDS

ALL-TIME REGULAR SEASON FRANCHISE TOTALS

Total games played	3,297 (Entering 2024)
Pelicans all-time record	
All-time winning percentage	
First-half record (No halves in 2021)	
First-half winning percentage	
Second-half record (No halves in 2021)	
Second-half winning percentage	
Total home games	
Home game record	
Home game winning percentage	
Total road games	
Road game record	
Road game winning percentage	
Total games vs. Southern Division opponents (Carolina League)	
Total extra-inning games	
Record in extra-inning games	
Extra-inning game winning percentage	
Total one-run games	
Record in one-run games	
One-run game winning percentage	
Total shutout games	
Record in shutout games	
Shutout game winning percentage	

POSTSEASON FRANCHISE TOTALS

Postseason appearances 13 (1999, 2000, 2002, 2008, 2011, 20)12, 2013, 2014, 2015, 2016,
2017, 2022, 2023)	
Total postseason games	
All-time postseason record	
All-time postseason winning percentage	
Record in Mills Cup Championship Series games	
Mills Cup championships won	4 (1999*, 2000, 2015, 2016)

*denotes split championship awarded to Myrtle Beach and Wilmington due to Hurricane Floyd



SINGLE-SEASON RECORDS

SINGLE SEASON TEAM RECORDS

Most wins	
Fewest wins	
Most losses	
Fewest losses	
Highest winning percentage	
Lowest winning percentage	
Most first-half wins	
Fewest first-half wins	
Most first-half losses	
Fewest first-half losses	
Best first-half winning percentage	
Lowest first-half winning percentage	
Most second-half wins	
Fewest second-half wins	
Most second-half losses	
Fewest second-half losses	
Best second-half winning percentage	
Lowest second-half winning percentage	
Most home wins	
Fewest home wins	
Best home winning percentage	
Lowest home winning percentage	
Most home losses	
Fewest home losses	
Most road wins	
Fewest road wins	
Best road winning percentage	
Lowest road winning percentage	
Most road losses	45 (2010)
Fewest road losses	
Most extra-inning games	
Fewest extra-inning games	
Most extra-inning wins	
Most extra-inning losses	
Most one-run games	
Fewest one-run games	
Most wins in one-run games	
Most losses in one-run games	
Most shutout games	
Fewest shutout games	
Most wins in shutout games	
Most losses in shutout games	
Most losses vs. one opponent	
Most players used	
Fewest players used	
Most pitchers used	
Fewest pitchers used	19 (1999, 2000, 2002)

*= 120 games played in 2021





Ernesto Mejia (pictured in the Home Run Derby), clubbed 21 of the Pelicans' franchise-record 153 homers in 2008.

BATTING

t
.*)
3)

*= 120 games played in 2021 season



2024 MEDIA GUIDE 91

SINGLE SEASON INDIVIDUAL BATTING RECORDS

BATTING AVERAG	E (Min. 378 PA)			DOUB	LES	
1. Marcus Giles	.326	1999	1.	Ernesto Mejia	47	2008
2. Carl Loadenthal	.323	2006		Marcus Giles	40	1999
3. Chesny Young	.321	2015	3.	Jarrod Saltalamacchia	35	2005
4. Jarrod Saltalamacchia	.314	2005		Brian McCann	35	2004
5. Billy McCarthy	.305	2002		Andy Marte	35	2003
6. Rougned Odor	.305	2013	6.	, Jordan Schafer	34	2007
7. Luis Sardinas	.298	2013	7.	Preston Beck	33	2014
8. Isaiah Ka'aihue	.298	2007		Rougned Odor	33	2013
9. Jordan Schafer	.294	2007		Brett Nicholas	33	2012
10.Nick Williams	.292	2014		Travis Wilson	33	2000
Ezequiel Pagan	.292	2022				
				TRIPL	ES	
HIT	<u>S</u>		1.	Jason Ross	13	1999
1. Marcus Giles	162	1999	2.	Chris Garia	11	2014
2. Donell Linares	145	2009		Quentin Davis	11	2007
3. Jarrod Saltalamacchia	144	2005	4.	Adam Stern	10	2002
4. Odubel Herrera	142	2012	5.	Ryan Strausborger	9	2011
5. Ernesto Mejia	141	2008		Cole Miles	9	2010
6. Yasiel Balaguert	140	2016		Gregor Blanco	9	2004
7. Jared Prince	136	2011	8.	Rashad Crawford	8	2016
Willie Cabrera	136	2008		Christopher Bostick	8	2014
9. Richard Lewis	135	2002		Aramis Ademan	8	2019
Billy McCarthy	135	2002				
				HOME F		
RUN				Cody Johnson	32	2009
1. Ernesto Mejia	93	2008	2.	Cody Johnson Mike Hessman	32 23	1999
 Ernesto Mejia Willie Cabrera 	93 86	2008	2. 3.	Cody Johnson Mike Hessman Isaiah Ka'aihue	32 23 22	1999 2007
 Ernesto Mejia Willie Cabrera Richard Lewis 	93 86 82	2008 2002	2. 3.	Cody Johnson Mike Hessman Isaiah Ka'aihue Joey Gallo	32 23 22 21	1999 2007 2014
 Ernesto Mejia Willie Cabrera Richard Lewis Christopher Bostick 	93 86 82 81	2008 2002 2014	2. 3. 4.	Cody Johnson Mike Hessman Isaiah Ka'aihue Joey Gallo Ernesto Mejia	32 23 22 21 21	1999 2007 2014 2008
 Ernesto Mejia Willie Cabrera Richard Lewis Christopher Bostick Travis Jones 	93 86 82 81 81	2008 2002 2014 2008	2. 3. 4.	Cody Johnson Mike Hessman Isaiah Ka'aihue Joey Gallo Ernesto Mejia Yasiel Balaguert	32 23 22 21 21 19	1999 2007 2014 2008 2016
 Ernesto Mejia Willie Cabrera Richard Lewis Christopher Bostick Travis Jones Marcus Giles 	93 86 82 81 81 80	2008 2002 2014 2008 1999	2. 3. 4.	Cody Johnson Mike Hessman Isaiah Ka'aihue Joey Gallo Ernesto Mejia Yasiel Balaguert Brandon Hicks	32 23 22 21 21 19 19	1999 2007 2014 2008 2016 2008
 Ernesto Mejia Willie Cabrera Richard Lewis Christopher Bostick Travis Jones Marcus Giles Jason Ross 	93 86 82 81 81 80 80	2008 2002 2014 2008 1999 1999	2. 3. 4.	Cody Johnson Mike Hessman Isaiah Ka'aihue Joey Gallo Ernesto Mejia Yasiel Balaguert Brandon Hicks Jarrod Saltalamacchia	32 23 22 21 21 19 19 19	1999 2007 2014 2008 2016 2008 2005
 Ernesto Mejia Willie Cabrera Richard Lewis Christopher Bostick Travis Jones Marcus Giles Jason Ross Mark Zagunis 	93 86 82 81 81 80 80 78	2008 2002 2014 2008 1999 1999 2015	2. 3. 4.	Cody Johnson Mike Hessman Isaiah Ka'aihue Joey Gallo Ernesto Mejia Yasiel Balaguert Brandon Hicks Jarrod Saltalamacchia Tyler Flowers	32 23 22 21 21 19 19 19 19 17	1999 2007 2014 2008 2016 2008 2005 2005
 Ernesto Mejia Willie Cabrera Richard Lewis Christopher Bostick Travis Jones Marcus Giles Jason Ross Mark Zagunis Van Pope 	93 86 82 81 81 80 80 78 78	2008 2002 2014 2008 1999 1999 2015 2006	2. 3. 4.	Cody Johnson Mike Hessman Isaiah Ka'aihue Joey Gallo Ernesto Mejia Yasiel Balaguert Brandon Hicks Jarrod Saltalamacchia	32 23 22 21 21 19 19 19	1999 2007 2014 2008 2016 2008 2005
 Ernesto Mejia Willie Cabrera Richard Lewis Christopher Bostick Travis Jones Marcus Giles Jason Ross Mark Zagunis 	93 86 82 81 81 80 80 78	2008 2002 2014 2008 1999 1999 2015	2. 3. 4.	Cody Johnson Mike Hessman Isaiah Ka'aihue Joey Gallo Ernesto Mejia Yasiel Balaguert Brandon Hicks Jarrod Saltalamacchia Tyler Flowers Matt Esquivel	32 23 22 21 21 19 19 19 17 17	1999 2007 2014 2008 2016 2008 2005 2005
 Ernesto Mejia Willie Cabrera Richard Lewis Christopher Bostick Travis Jones Marcus Giles Jason Ross Mark Zagunis Van Pope Kevin Alcantara 	93 86 82 81 81 80 80 78 78 78 76	2008 2002 2014 2008 1999 1999 2015 2006	2. 3. 4. 6.	Cody Johnson Mike Hessman Isaiah Ka'aihue Joey Gallo Ernesto Mejia Yasiel Balaguert Brandon Hicks Jarrod Saltalamacchia Tyler Flowers Matt Esquivel <u>RB</u>	32 23 22 21 21 19 19 19 17 17	1999 2007 2014 2008 2016 2008 2005 2008 2005
 Ernesto Mejia Willie Cabrera Richard Lewis Christopher Bostick Travis Jones Marcus Giles Jason Ross Mark Zagunis Van Pope Kevin Alcantara 	93 86 82 81 81 80 80 78 78 78 76 76	2008 2002 2014 2008 1999 2015 2006 2022	2. 3. 4. 6. 9.	Cody Johnson Mike Hessman Isaiah Ka'aihue Joey Gallo Ernesto Mejia Yasiel Balaguert Brandon Hicks Jarrod Saltalamacchia Tyler Flowers Matt Esquivel <u>RBI</u> Yasiel Balaguert	32 23 22 21 21 19 19 19 17 17 96	1999 2007 2014 2008 2016 2008 2005 2008 2005
 Ernesto Mejia Willie Cabrera Richard Lewis Christopher Bostick Travis Jones Marcus Giles Jason Ross Mark Zagunis Van Pope Kevin Alcantara <u>AT-BA</u> Yasiel Balaguert 	93 86 82 81 81 80 80 78 78 78 76 76 <u>TS</u> 533	2008 2002 2014 2008 1999 2015 2006 2022	 2. 3. 4. 6. 9. 1. 2. 	Cody Johnson Mike Hessman Isaiah Ka'aihue Joey Gallo Ernesto Mejia Yasiel Balaguert Brandon Hicks Jarrod Saltalamacchia Tyler Flowers Matt Esquivel <u>RBI</u> Yasiel Balaguert Ernesto Mejia	32 23 22 21 21 19 19 19 19 17 17 96 93	1999 2007 2014 2008 2016 2008 2005 2008 2005
 Ernesto Mejia Willie Cabrera Richard Lewis Christopher Bostick Travis Jones Marcus Giles Jason Ross Mark Zagunis Van Pope Kevin Alcantara <u>AT-BA</u> Yasiel Balaguert Ernesto Mejia 	93 86 82 81 81 80 80 78 78 78 76 <u>TS</u> 533 519	2008 2002 2014 1999 2015 2006 2022 2016 2022	 2. 3. 4. 6. 9. 1. 2. 3. 	Cody Johnson Mike Hessman Isaiah Ka'aihue Joey Gallo Ernesto Mejia Yasiel Balaguert Brandon Hicks Jarrod Saltalamacchia Tyler Flowers Matt Esquivel <u>RBI</u> Yasiel Balaguert Ernesto Mejia Tyler Flowers	32 23 22 21 21 19 19 19 17 17 17 96 93 88	1999 2007 2014 2008 2005 2008 2005 2008 2005
 Ernesto Mejia Willie Cabrera Richard Lewis Christopher Bostick Travis Jones Marcus Giles Jason Ross Mark Zagunis Van Pope Kevin Alcantara <u>AT-BA</u> Yasiel Balaguert Ernesto Mejia Trever Adams 	93 86 82 81 81 80 80 78 78 78 76 TS 533 519 506	2008 2002 2014 2008 1999 2015 2006 2022 2016 2008 2013	 2. 3. 4. 6. 9. 1. 2. 3. 4. 	Cody Johnson Mike Hessman Isaiah Ka'aihue Joey Gallo Ernesto Mejia Yasiel Balaguert Brandon Hicks Jarrod Saltalamacchia Tyler Flowers Matt Esquivel <u>RBI</u> Yasiel Balaguert Ernesto Mejia Tyler Flowers Donell Linares	32 23 22 21 21 19 19 19 19 17 17 17 96 93 88 87	1999 2007 2014 2008 2006 2008 2005 2008 2005 2016 2008 2008 2008
 Ernesto Mejia Willie Cabrera Richard Lewis Christopher Bostick Travis Jones Marcus Giles Jason Ross Mark Zagunis Van Pope Kevin Alcantara <u>AT-BA</u> Yasiel Balaguert Ernesto Mejia Trever Adams Donell Linares 	93 86 82 81 81 80 80 78 78 76 75 533 519 506 505	2008 2014 2008 1999 2015 2006 2022 2016 2008 2013 2009	 2. 3. 4. 6. 9. 1. 2. 3. 4. 5. 	Cody Johnson Mike Hessman Isaiah Ka'aihue Joey Gallo Ernesto Mejia Yasiel Balaguert Brandon Hicks Jarrod Saltalamacchia Tyler Flowers Matt Esquivel <u>RBI</u> Yasiel Balaguert Ernesto Mejia Tyler Flowers Donell Linares Kevin Alcantara	32 23 22 21 21 19 19 19 17 17 17 96 93 88	1999 2007 2014 2008 2006 2008 2005 2008 2005 2008 2008 2008 2009 2022
 Ernesto Mejia Willie Cabrera Richard Lewis Christopher Bostick Travis Jones Marcus Giles Jason Ross Mark Zagunis Van Pope Kevin Alcantara AT-BA Yasiel Balaguert Ernesto Mejia Trever Adams Donell Linares Odubel Herrera 	93 86 82 81 81 80 80 78 78 76 75 533 519 506 505 500	2008 2014 2008 1999 2015 2006 2022 2016 2008 2013 2009 2012	 2. 3. 4. 6. 9. 1. 2. 3. 4. 5. 6. 	Cody Johnson Mike Hessman Isaiah Ka'aihue Joey Gallo Ernesto Mejia Yasiel Balaguert Brandon Hicks Jarrod Saltalamacchia Tyler Flowers Matt Esquivel <u>RBI</u> Yasiel Balaguert Ernesto Mejia Tyler Flowers Donell Linares	32 23 22 21 21 19 19 19 19 17 17 17 96 93 88 87 85	1999 2007 2014 2008 2006 2008 2005 2008 2005 2016 2008 2008 2008
 Ernesto Mejia Willie Cabrera Richard Lewis Christopher Bostick Travis Jones Marcus Giles Jason Ross Mark Zagunis Van Pope Kevin Alcantara AT-BA Yasiel Balaguert Ernesto Mejia Trever Adams Donell Linares Odubel Herrera Marcus Giles 	93 86 82 81 81 80 80 78 78 78 76 TS 533 519 506 505 500 497	2008 2014 2008 1999 2015 2006 2022 2016 2008 2013 2009 2012 1999	 2. 3. 4. 6. 9. 1. 2. 3. 4. 5. 6. 7. 	Cody Johnson Mike Hessman Isaiah Ka'aihue Joey Gallo Ernesto Mejia Yasiel Balaguert Brandon Hicks Jarrod Saltalamacchia Tyler Flowers Matt Esquivel <u>RBI</u> Yasiel Balaguert Ernesto Mejia Tyler Flowers Donell Linares Kevin Alcantara Cody Johnson Trever Adams	32 23 22 21 19 19 19 19 17 17 17 96 93 88 87 85 84	1999 2007 2014 2008 2005 2008 2005 2008 2005 2008 2008
 Ernesto Mejia Willie Cabrera Richard Lewis Christopher Bostick Travis Jones Marcus Giles Jason Ross Mark Zagunis Van Pope Kevin Alcantara <u>AT-BA</u> Yasiel Balaguert Ernesto Mejia Trever Adams Donell Linares Odubel Herrera Marcus Giles Christopher Bostick 	93 86 82 81 81 80 80 78 78 78 76 TS 533 519 506 505 500 497 495	2008 2014 2008 1999 2015 2006 2022 2016 2008 2013 2009 2012 1999 2014	 2. 3. 4. 6. 9. 1. 2. 3. 4. 5. 6. 7. 	Cody Johnson Mike Hessman Isaiah Ka'aihue Joey Gallo Ernesto Mejia Yasiel Balaguert Brandon Hicks Jarrod Saltalamacchia Tyler Flowers Matt Esquivel <u>RBI</u> Yasiel Balaguert Ernesto Mejia Tyler Flowers Donell Linares Kevin Alcantara Cody Johnson	32 23 22 21 21 19 19 19 19 17 17 17 96 93 88 87 85 84 82 81	1999 2007 2014 2008 2005 2008 2005 2008 2005 2008 2008
 Ernesto Mejia Willie Cabrera Richard Lewis Christopher Bostick Travis Jones Marcus Giles Jason Ross Mark Zagunis Van Pope Kevin Alcantara <u>AT-BA</u> Yasiel Balaguert Ernesto Mejia Trever Adams Donell Linares Odubel Herrera Marcus Giles Christopher Bostick Quentin Davis 	93 86 82 81 81 80 80 78 78 78 76 <u>TS</u> 533 519 506 505 500 497 495 495	2008 2014 2008 1999 2015 2006 2022 2016 2008 2013 2009 2012 1999 2014 2007	 2. 3. 4. 6. 9. 1. 2. 3. 4. 5. 6. 7. 8. 	Cody Johnson Mike Hessman Isaiah Ka'aihue Joey Gallo Ernesto Mejia Yasiel Balaguert Brandon Hicks Jarrod Saltalamacchia Tyler Flowers Matt Esquivel RBI Yasiel Balaguert Ernesto Mejia Tyler Flowers Donell Linares Kevin Alcantara Cody Johnson Trever Adams Matt Esquivel	32 23 22 21 21 19 19 19 19 17 17 17 96 93 88 87 85 84 82 81	1999 2007 2014 2008 2005 2008 2005 2008 2005 2008 2009 2022 2009 2013 2005 2005
 Ernesto Mejia Willie Cabrera Richard Lewis Christopher Bostick Travis Jones Marcus Giles Jason Ross Mark Zagunis Van Pope Kevin Alcantara <u>AT-BA</u> Yasiel Balaguert Ernesto Mejia Trever Adams Donell Linares Odubel Herrera Marcus Giles Christopher Bostick 	93 86 82 81 81 80 80 78 78 78 76 TS 533 519 506 505 500 497 495	2008 2014 2008 1999 2015 2006 2022 2016 2008 2013 2009 2012 1999 2014	 2. 3. 4. 6. 9. 1. 2. 3. 4. 5. 6. 7. 8. 	Cody Johnson Mike Hessman Isaiah Ka'aihue Joey Gallo Ernesto Mejia Yasiel Balaguert Brandon Hicks Jarrod Saltalamacchia Tyler Flowers Matt Esquivel Yasiel Balaguert Ernesto Mejia Tyler Flowers Donell Linares Kevin Alcantara Cody Johnson Trever Adams Matt Esquivel Jarrod Saltalamacchia	32 23 22 21 21 19 19 19 19 17 17 17 96 93 88 87 85 84 82 81 81	1999 2007 2014 2008 2005 2008 2005 2008 2005 2008 2008



SINGLE SEASON INDIVIDUAL BATTING RECORDS



Jared Prince was named the Pelicans MVP in 2011; he hit 12 home runs in 2012 Texas League action.

WA	<u>LKS</u>		GAN	<u>/IES</u>	
1. Tyler Flowers	98	2008	1. Yasiel Balaguert	135	2016
2. Mark Zagunis	80	2015	Trever Adams	135	2013
Preston Beck	80	2014	3. Quentin Davis	134	2007
4. Travis Jones	77	2008	4. Jason Ross	133	1999
5. Drew Robinson	72	2013	5. Jared Prince	131	2011
6. Matt Young	71	2006	6. Ernesto Mejia	131	2008
7. Jake Skole	69	2013	7. Christopher Bostick	130	2014
8. Andy Marte	67	2003	Donell Linares	130	2009
9. Charcer Burks	66	2016	Andy Marte	130	2003
10.Cody Johnson	64	2009	Richard Lewis	130	2002
STOLEN	BASES		STRIKE	OUTS	
STOLEN 1. Chris Garia	<u>I BASES</u> 45	2014	STRIKE 1. Cody Johnson	<u>OUTS</u> 171	2009
		2014 2002			2009 2000
1. Chris Garia	45		1. Cody Johnson	171	2009 2000 2005
 Chris Garia Adam Stern 	45 40	2002	 Cody Johnson Junior Brignac 	171 145	2000
 Chris Garia Adam Stern Jeffrey Baez 	45 40 38	2002 2016	 Cody Johnson Junior Brignac Matt Esquivel 	171 145 140	2000 2005
 Chris Garia Adam Stern Jeffrey Baez Quentin Davis 	45 40 38 37	2002 2016 2007	 Cody Johnson Junior Brignac Matt Esquivel Ernesto Mejia 	171 145 140 139	2000 2005 2008
 Chris Garia Adam Stern Jeffrey Baez Quentin Davis J.C. Holt 	45 40 38 37 35	2002 2016 2007 2006	 Cody Johnson Junior Brignac Matt Esquivel Ernesto Mejia Jason Ross 	171 145 140 139 136	2000 2005 2008 1999
 Chris Garia Adam Stern Jeffrey Baez Quentin Davis J.C. Holt Gregor Blanco 	45 40 38 37 35 34	2002 2016 2007 2006 2003	 Cody Johnson Junior Brignac Matt Esquivel Ernesto Mejia Jason Ross Mike Hessman 	171 145 140 139 136 135	2000 2005 2008 1999 1999
 Chris Garia Adam Stern Jeffrey Baez Quentin Davis J.C. Holt Gregor Blanco Onil Joseph 	45 40 38 37 35 34 32	2002 2016 2007 2006 2003 2004	 Cody Johnson Junior Brignac Matt Esquivel Ernesto Mejia Jason Ross Mike Hessman Troy Cameron 	171 145 140 139 136 135 131	2000 2005 2008 1999 1999 2000
 Chris Garia Adam Stern Jeffrey Baez Quentin Davis J.C. Holt Gregor Blanco Onil Joseph Ryan Strausborger 	45 40 38 37 35 34 32 32	2002 2016 2007 2006 2003 2004 2011	 Cody Johnson Junior Brignac Matt Esquivel Ernesto Mejia Jason Ross Mike Hessman Troy Cameron Scott Schade 	171 145 140 139 136 135 131 130	2000 2005 2008 1999 1999 2000 2005

Record Books

SINGLE SEASON INDIVIDUAL PITCHING RECORDS

	WI	INS		INNINGS PITCHE	D
2	1. Christian Parra	17	2000	1. Chris Waters 182.2	2 2002
2	2. Trey Hodges	15	2001	2. Trey Hodges 173.0	2001
	Horacio Ramirez	15	2000	3. Jung Bong 168.0	2001
4	4. Chris Waters	13	2002	4. Macay McBride 164.2	2 2003
	Jung Bong	13	2001	5. Adam Wainwright 163.	1 2002
7	7. Jonathan Martinez	12	2016	6. Roman Colon 163.0	2002
	Scott Diamond	12	2008	7. Christian Parra 157.2	2 2000
8	8. J.J. Hoover	11	2010	8. Blaine Boyer 154.0	2004
	Kenny "Bubba" Nelso	on 11	2002	9. Zach Miner 153.2	2 2003
	Tyler Santana	11	2022	10. Matt Crim 149.2	2 2010
	SAV	VES		LOSSES	
	1. Kevin Barry	26	2002	1. Wilfredo Boscan 12	2011
	2. Ryan McNeil	22	2016	Richard Sullivan 12	2009
-	Sung Ki Jung	22	2007	Jairo Cuevas 12	2007
2	4. Glenn Tucker	21	2004	4. Matt Crim 11	2010
	5. Ben Rowen	19	2012	Thomas Hatch 11	2017
	Brad Voyles	19	2003	Bryan Hudson 11	2018
-	7. Cory Gearrin	17	2009	6. Dustin Evans 10	2007
	8. Jasvir Rakkar	16	2015	Kelvin Villa 10	2005
	Billy Sylvester	16	2000	Blaine Boyer 10	2003
	Ryan Greene	16	1999	Matt Coenen 10	2003
				Zach Miner 10	2003
	APPFA	RANCES		Will Fleck 10	1999
•	1. Glenn Tucker	48	2004	Javier Assad 10	2019
	2. Kevin Barry	47	2002	ERA (Min. 112	
	3. Pedro Araujo	44	2017	1. Kenny "Bubba" Nelson 1.72	2002
	Ryan McNeil	44	2016	2. Robbie Ross 2.26	2011
	Nick Fellman	44	2008	3. Christian Parra 2.28	2000
	Kevin Gunderson	44	2007	4. Derrick Lewis 2.40	1999
	Ralph Roberts	44	2003	5. Daniel Curtis 2.53	2002
	Ryan Greene	44	1999	6. Nathan Kent 2.55	2000
9	 Five players tied with 	า 42		7. Jonathan Martinez 2.56	2015
				8. Randall Delgado 2.76	2010
	GAMES	<u>STARTED</u>		Chris Waters 2.76	2002
1	1. Jake Stevens	28	2005	Trey Hodges 2.76	2001
	Blaine Boyer	28	2004		
	Matt Coenen	28	2003	<u>COMPLETE GAM</u>	<u>ES</u>
	Adam Wainwright	28	2002	1. Daniel Curtis 3	2002
	Chris Waters	28	2002	Horacio Ramirez 3	2000
	Jung Bong	28	2001	3. Daury Torrez 2	2015
7	7. Anthony Lerew	27	2004	Kyle Hendricks 2	2012
	Macay McBride	27	2003	Luis Atilano 2	2006
	Zach Miner	27	2003	Matt Harrison 2	2006
2	10.Thomas Hatch	26	2017	James Parr 2	2006
	Ryne Reynoso	26	2008	Zach Miner 2	2003
	Horacio Ramirez	26	2000	Chris Waters 2	2002
				Christian Parra 2	2000



150

2003

SINGLE SEASON INDIVIDUAL PITCHING RECORDS

8. Zach Miner

WALKS							
1.	Victor Payano	90	2014				
2.	Derrick Lewis	81	1999				
3.	Erik Cordier	74	2009				
4.	Jairo Cuevas	71	2007				
5.	Kyle Cofield	66	2008				
	Adam Wainwright	66	2002				
7.	Scott Sobkowiak	63	1999				
8.	Luis Parra	62	2014				
	Jake Stevens	62	2005				
	Matt Coenen	62	2003				
	SHUTOUTS (Individual complete game)						
1.	Daniel Curtis	3	2002				
2.	Christian Parra	2	2000				

2.	Christian Parra	2	2000
	Horacio Ramirez	2	2000
4.	Casey Bloomquist	1	2017
	Oscar De La Cruz	1	2017
	Daury Torrez	1	2015
	Nick Tepesch	1	2012
	Joe Wieland	1	2011
	Jose Capellan	1	2004
	Erik Cordier	1	2009
	Richard Sullivan	1	2009
	Scott Diamond	1	2008
	Cole Rohrbough	1	2008
	James Parr	1	2007
	Matt Harrison	1	2006
	Daniel Curtis	1	2003
	Chris Waters	1	2002
	Brett Evert	1	2001

STRIKEOUTS

1.	Adam Wainwright	167	2002
2.	Christian Parra	163	2000
3.	Scott Sobkowiak	161	1999
4.	Jung Bong	145	2001
5.	John Ennis	144	2001
6.	Alec Asher	139	2013
	Macay McBride	139	2003
	Trey Hodges	139	2001
9.	Trevor Clifton	129	2016
10	.Barret Loux	127	2011

HITS ALLOWED

1.	Matt Crim	180	2010
2.	Roman Colon	170	2002
3.	Jake Stevens	167	2005
4.	Macay McBride	164	2003
5.	Trey Hodges	156	2001
6.	Chris Waters	154	2002
7.	Jung Bong	151	2001

9. Adam Wainwright	149	2002
10. Anthony Lerew	145	2004
Matt Coenen	145	2003
RUNS ALI	LOWED	
1. Matt Crim	101	2010
2. Jake Stevens	90	2005
3. Luis Parra	81	2014
Matt Butler	81	2003
Roman Colon	81	2002
6. Cole Rohrbough	80	2009
Jose Paulino	80	2018
7. James Parr	76	2006
8. Anthony Lerew	75	2004
9. Five players tied with	74	

EARNED RUNS ALLOWED

1.	Matt Crim	81	2010
	Jake Stevens	81	2005
3.	Cole Rohrbough	75	2009
	Matt Butler	75	2001
5.	Luis Parra	72	2014
6.	James Parr	71	2006
7.	Victor Payano	64	2014
	Roman Colon	64	2002
9.	Wilfredo Boscan	63	2011
	Matt Coenen	63	2003
	Zach Miner	63	2003



Alec Asher (above) led the Birds in ERA and IP in 2013



CAREER RECORDS

CAREER INDIVIDUAL BATTING RECORDS

BATTING AVERA	GE (min. 3	378 PA)	н	ITS	
1. Marcus Giles	.320	1999, 2004	1. Gregor Blanco	241	2003-04
2. Chesny Young	.321	2015	2. Ryan Langerhans	212	2000-01
3. Jarrod Saltalamacchi	a .314	2005	3. Cole Miles	206	2009-10
4. Carl Loadenthal	.308	2005-06	4. Odubel Herrera	203	2012-14
5. Bill McCarthy	.305	2002	Junior Brignac	203	1999-2001
6. Rougned Odor	.305	2013	6. Adam LaRoche	202	2001-02
7. Luis Sardinas	.298	2013	7. Willie Cabrera	199	2007-08
Reivaj Garcia	.298	2021-23	8. Edwin Garcia	196	2012-14
9. Jordan Schafer	.294	2007	9. Steven Doetsch	193	2005-06
10.Nick Williams	.292	2014	10.Preston Beck	190	2013-14
GAMES	PLAYED		DOL	IBLES	
1. Junior Brignac	258	1999-2001	1. Ernesto Mejia	54	2008-09
2. Gregor Blanco	245	2003-04	2. Adam LaRoche	48	2001-02
3. Ryan Langerhans	241	2000-01	3. Preston Beck	47	2013-14
4. Cole Miles	227	2009-10	4. Ryan Langerhans	44	2000-01
5. Preston Beck	219	2013-14	5. Marcus Giles	41	1999, 2004
6. Edwin Garcia	218	2012-14	6. Royce Bolinger	40	2013-14
Santiago Chirino	218	2011-12	7. Jared Hoying	39	2011-12
8. Steven Doetsch	211	2005-06	8. Willie Cabrera	39	2007-08
9. Carlos Duran	196	2003-05	9. Jon Mark Owings	38	2008-09
10.Adam LaRoche	195	2001-02	10.Matt Young	37	2006-07
			Scott Thorman	37	2003-04
<u>AT-B</u>	ATS				
4 1 1 5 5 1	0.00		TDU		
1, Junior Brignac	962	1999-2001	<u>IRI</u>	PLES	
 Junior Brignac Gregor Blanco 	962 897	1999-2001 2003-04	1. Cole Miles	16	2009-10
 Gregor Blanco Ryan Langerhans 			1. Cole Miles Gregor Blanco		2003-04
2. Gregor Blanco	897	2003-04	1. Cole Miles	16	
 Gregor Blanco Ryan Langerhans Cole Miles Santiago Chirino 	897 842 795 779	2003-04 2000-01	 Cole Miles Gregor Blanco Jason Ross Chris Garia 	16 16	2003-04
 Gregor Blanco Ryan Langerhans Cole Miles 	897 842 795	2003-04 2000-01 2009-10	 Cole Miles Gregor Blanco Jason Ross 	16 16 13 11 11	2003-04 1999
 Gregor Blanco Ryan Langerhans Cole Miles Santiago Chirino 	897 842 795 779	2003-04 2000-01 2009-10 2011-12	 Cole Miles Gregor Blanco Jason Ross Chris Garia 	16 16 13 11	2003-04 1999 2014
 Gregor Blanco Ryan Langerhans Cole Miles Santiago Chirino Edwin Garcia Preston Beck Steven Doetsch 	897 842 795 779 760	2003-04 2000-01 2009-10 2011-12 2012-14	 Cole Miles Gregor Blanco Jason Ross Chris Garia Quentin Davis 	16 16 13 11 11	2003-04 1999 2014 2007
 Gregor Blanco Ryan Langerhans Cole Miles Santiago Chirino Edwin Garcia Preston Beck Steven Doetsch Adam LaRoche 	897 842 795 779 760 758	2003-04 2000-01 2009-10 2011-12 2012-14 2013-14	 Cole Miles Gregor Blanco Jason Ross Chris Garia Quentin Davis Aramis Ademan Carlos Duran Adam Stern 	16 16 13 11 11 22 11 10	2003-04 1999 2014 2007 2018-19
 Gregor Blanco Ryan Langerhans Cole Miles Santiago Chirino Edwin Garcia Preston Beck Steven Doetsch 	897 842 795 779 760 758 743	2003-04 2000-01 2009-10 2011-12 2012-14 2013-14 2005-06	 Cole Miles Gregor Blanco Jason Ross Chris Garia Quentin Davis Aramis Ademan Carlos Duran Adam Stern Ryan Langerhans 	16 16 13 11 11 22 11 10 10	2003-04 1999 2014 2007 2018-19 2003-05
 Gregor Blanco Ryan Langerhans Cole Miles Santiago Chirino Edwin Garcia Preston Beck Steven Doetsch Adam LaRoche Willie Cabrera 	897 842 795 779 760 758 743 721 720	2003-04 2000-01 2009-10 2011-12 2012-14 2013-14 2005-06 2001-02	 Cole Miles Gregor Blanco Jason Ross Chris Garia Quentin Davis Aramis Ademan Carlos Duran Adam Stern Ryan Langerhans Ryan Strausborger 	16 16 13 11 11 22 11 10 10 9	2003-04 1999 2014 2007 2018-19 2003-05 2002-03 2000-01 2011
 Gregor Blanco Ryan Langerhans Cole Miles Santiago Chirino Edwin Garcia Preston Beck Steven Doetsch Adam LaRoche Willie Cabrera 	897 842 795 779 760 758 743 721 720 <u>CORED</u>	2003-04 2000-01 2009-10 2011-12 2012-14 2013-14 2005-06 2001-02 2007-08	 Cole Miles Gregor Blanco Jason Ross Chris Garia Quentin Davis Aramis Ademan Carlos Duran Adam Stern Ryan Langerhans 	16 16 13 11 11 22 11 10 10	2003-04 1999 2014 2007 2018-19 2003-05 2002-03 2000-01
 Gregor Blanco Ryan Langerhans Cole Miles Santiago Chirino Edwin Garcia Preston Beck Steven Doetsch Adam LaRoche Willie Cabrera RUNS S Gregor Blanco 	897 842 795 779 760 758 743 721 720 <u>CORED</u> 139	2003-04 2000-01 2009-10 2011-12 2012-14 2013-14 2005-06 2001-02 2007-08	 Cole Miles Gregor Blanco Jason Ross Chris Garia Quentin Davis Aramis Ademan Carlos Duran Adam Stern Ryan Langerhans Ryan Strausborger Jon Mark Owings 	16 16 13 11 11 22 11 10 10 9 9	2003-04 1999 2014 2007 2018-19 2003-05 2002-03 2000-01 2011
 Gregor Blanco Ryan Langerhans Cole Miles Santiago Chirino Edwin Garcia Preston Beck Steven Doetsch Adam LaRoche Willie Cabrera Runs S Gregor Blanco Ryan Langerhans 	897 842 795 779 760 758 743 721 720 <u>CORED</u> 139 121	2003-04 2000-01 2009-10 2011-12 2012-14 2013-14 2005-06 2001-02 2007-08 2003-04 2003-04 2000-01	 Cole Miles Gregor Blanco Jason Ross Chris Garia Quentin Davis Aramis Ademan Carlos Duran Adam Stern Ryan Langerhans Ryan Strausborger Jon Mark Owings 	16 16 13 11 11 22 11 10 10 9 9 9	2003-04 1999 2014 2007 2018-19 2003-05 2002-03 2000-01 2011 2008-09
 Gregor Blanco Ryan Langerhans Cole Miles Santiago Chirino Edwin Garcia Preston Beck Steven Doetsch Adam LaRoche Willie Cabrera Runs S Gregor Blanco Ryan Langerhans Cole Miles 	897 842 795 779 760 758 743 721 720 <u>CORED</u> 139 121 119	2003-04 2000-01 2019-10 2011-12 2012-14 2013-14 2005-06 2001-02 2007-08 2003-04 2000-01 2009-10	 Cole Miles Gregor Blanco Jason Ross Chris Garia Quentin Davis Aramis Ademan Carlos Duran Adam Stern Ryan Langerhans Ryan Strausborger Jon Mark Owings <u>HOME</u> Cody Johnson 	16 16 13 11 11 22 11 10 10 9 9 9	2003-04 1999 2014 2007 2018-19 2003-05 2002-03 2000-01 2011 2008-09 2009-10
 Gregor Blanco Ryan Langerhans Cole Miles Santiago Chirino Edwin Garcia Preston Beck Steven Doetsch Adam LaRoche Willie Cabrera RUNS S Gregor Blanco Ryan Langerhans Cole Miles Junior Brignac 	897 842 795 779 760 758 743 721 720 <u>CORED</u> 139 121	2003-04 2009-10 2011-12 2012-14 2013-14 2005-06 2001-02 2007-08 2003-04 2000-01 2009-10 1999-2001	 Cole Miles Gregor Blanco Jason Ross Chris Garia Quentin Davis Aramis Ademan Carlos Duran Adam Stern Ryan Langerhans Ryan Strausborger Jon Mark Owings HOME Cody Johnson Isaiah Ka'aihue 	16 16 13 11 11 22 11 10 10 9 9 9	2003-04 1999 2014 2007 2018-19 2003-05 2002-03 2000-01 2011 2008-09 2009-10 2009-10
 Gregor Blanco Ryan Langerhans Cole Miles Santiago Chirino Edwin Garcia Preston Beck Steven Doetsch Adam LaRoche Willie Cabrera Ryan Langerhans Cole Miles Junior Brignac Willie Cabrera 	897 842 795 779 760 758 743 721 720 <u>CORED</u> 139 121 119 118 114	2003-04 2009-10 2011-12 2012-14 2013-14 2005-06 2001-02 2007-08 2003-04 2000-01 2009-10 1999-2001 2007-08	 Cole Miles Gregor Blanco Jason Ross Chris Garia Quentin Davis Aramis Ademan Carlos Duran Adam Stern Ryan Langerhans Ryan Strausborger Jon Mark Owings HOME Cody Johnson Isaiah Ka'aihue Eric Campbell 	16 16 13 11 11 22 11 10 10 9 9 9 <u>5</u> 8 8 38 35 33	2003-04 1999 2014 2007 2018-19 2003-05 2002-03 2000-01 2011 2008-09 2009-10 2009-10 2006-07 2007-08
 Gregor Blanco Ryan Langerhans Cole Miles Santiago Chirino Edwin Garcia Preston Beck Steven Doetsch Adam LaRoche Willie Cabrera Ryan Langerhans Cole Miles Junior Brignac Willie Cabrera Gacob Wetzel 	897 842 795 779 760 758 743 721 720 <u>CORED</u> 139 121 119 118 114 114 112	2003-04 2009-10 2011-12 2012-14 2013-14 2005-06 2001-02 2007-08 2003-04 2000-01 2009-10 1999-2001 2007-08 2021-22	 Cole Miles Gregor Blanco Jason Ross Chris Garia Quentin Davis Aramis Ademan Carlos Duran Adam Stern Ryan Langerhans Ryan Strausborger Jon Mark Owings HOME Cody Johnson Isaiah Ka'aihue Eric Campbell Gerry Rodriguez 	16 16 13 11 11 22 11 10 10 9 9 9 <u>5</u> 8 8 35 33 25	2003-04 1999 2014 2007 2018-19 2003-05 2002-03 2000-01 2011 2008-09 2009-10 2009-10 2007-08 2009-10
 Gregor Blanco Ryan Langerhans Cole Miles Santiago Chirino Edwin Garcia Preston Beck Steven Doetsch Adam LaRoche Willie Cabrera Ryan Langerhans Cole Miles Junior Brignac Willie Cabrera Jacob Wetzel Odubel Herrera 	897 842 795 779 760 758 743 721 720 <u>CORED</u> 139 121 119 118 114 112 111	2003-04 2009-10 2011-12 2012-14 2013-14 2005-06 2001-02 2007-08 2003-04 2000-01 2009-10 1999-2001 2007-08 2021-22 2012-14	 Cole Miles Gregor Blanco Jason Ross Chris Garia Quentin Davis Aramis Ademan Carlos Duran Adam Stern Ryan Langerhans Ryan Strausborger Jon Mark Owings HOME Cody Johnson Isaiah Ka'aihue Eric Campbell Gerry Rodriguez Ernesto Mejia 	16 16 13 11 11 22 11 10 10 9 9 5 8 8 38 35 33 25 24	2003-04 1999 2014 2007 2018-19 2003-05 2002-03 2000-01 2011 2008-09 2009-10 2006-07 2007-08 2009-10 2008-09
 Gregor Blanco Ryan Langerhans Cole Miles Santiago Chirino Edwin Garcia Preston Beck Steven Doetsch Adam LaRoche Willie Cabrera Ryan Langerhans Cole Miles Junior Brignac Willie Cabrera Jacob Wetzel Odubel Herrera Carl Loadenthal 	897 842 795 779 760 758 743 721 720 <u>CORED</u> 139 121 119 118 114 112 111 111	2003-04 2000-01 2011-12 2012-14 2013-14 2005-06 2001-02 2007-08 2009-10 1999-2001 2007-08 2021-22 2012-14 2005-06	 Cole Miles Gregor Blanco Jason Ross Chris Garia Quentin Davis Aramis Ademan Carlos Duran Adam Stern Ryan Langerhans Ryan Strausborger Jon Mark Owings HOME Cody Johnson Isaiah Ka'aihue Eric Campbell Gerry Rodriguez Ernesto Mejia Felix Stevens 	16 16 13 11 11 22 11 10 10 9 9 5 8 8 38 35 33 25 24 24 24	2003-04 1999 2014 2007 2018-19 2003-05 2002-03 2000-01 2011 2008-09 2009-10 2006-07 2007-08 2009-10 2008-09 2021-23
 Gregor Blanco Ryan Langerhans Cole Miles Santiago Chirino Edwin Garcia Preston Beck Steven Doetsch Adam LaRoche Willie Cabrera Ryan Langerhans Cole Miles Junior Brignac Willie Cabrera Jacob Wetzel Odubel Herrera Carl Loadenthal Preston Beck 	897 842 795 779 760 758 743 721 720 <u>CORED</u> 139 121 119 118 114 112 111 111 111	2003-04 2009-10 2011-12 2012-14 2013-14 2005-06 2001-02 2007-08 2009-10 1999-2001 2007-08 2021-22 2012-14 2005-06 2013-14	 Cole Miles Gregor Blanco Jason Ross Chris Garia Quentin Davis Aramis Ademan Carlos Duran Adam Stern Ryan Langerhans Ryan Strausborger Jon Mark Owings HOME Cody Johnson Isaiah Ka'aihue Eric Campbell Gerry Rodriguez Ernesto Mejia Felix Stevens Mike Hessman 	16 16 13 11 11 22 11 10 10 9 9 8 8 8 35 33 25 24 24 23	2003-04 1999 2014 2007 2018-19 2003-05 2002-03 2000-01 2011 2008-09 2009-10 2006-07 2007-08 2009-10 2008-09 2021-23 1999
 Gregor Blanco Ryan Langerhans Cole Miles Santiago Chirino Edwin Garcia Preston Beck Steven Doetsch Adam LaRoche Willie Cabrera Ryan Langerhans Cole Miles Junior Brignac Willie Cabrera Jacob Wetzel Odubel Herrera Carl Loadenthal 	897 842 795 779 760 758 743 721 720 <u>CORED</u> 139 121 119 118 114 112 111 111	2003-04 2000-01 2011-12 2012-14 2013-14 2005-06 2001-02 2007-08 2009-10 1999-2001 2007-08 2021-22 2012-14 2005-06	 Cole Miles Gregor Blanco Jason Ross Chris Garia Quentin Davis Aramis Ademan Carlos Duran Adam Stern Ryan Langerhans Ryan Strausborger Jon Mark Owings HOME Cody Johnson Isaiah Ka'aihue Eric Campbell Gerry Rodriguez Ernesto Mejia Felix Stevens Mike Hessman Troy Cameron 	16 16 13 11 11 22 11 10 10 9 9 8 8 8 35 33 25 24 24 24 23 22	2003-04 1999 2014 2007 2018-19 2003-05 2002-03 2000-01 2011 2008-09 2009-10 2006-07 2007-08 2009-10 2008-09 2021-23 1999 2000-01
 Gregor Blanco Ryan Langerhans Cole Miles Santiago Chirino Edwin Garcia Preston Beck Steven Doetsch Adam LaRoche Willie Cabrera Ryan Langerhans Cole Miles Junior Brignac Willie Cabrera Junior Brignac Willie Cabrera Jocob Wetzel Odubel Herrera Carl Loadenthal Preston Beck 	897 842 795 779 760 758 743 721 720 <u>CORED</u> 139 121 119 118 114 112 111 111 111	2003-04 2009-10 2011-12 2012-14 2013-14 2005-06 2001-02 2007-08 2009-10 1999-2001 2007-08 2021-22 2012-14 2005-06 2013-14	 Cole Miles Gregor Blanco Jason Ross Chris Garia Quentin Davis Aramis Ademan Carlos Duran Adam Stern Ryan Langerhans Ryan Strausborger Jon Mark Owings HOME Cody Johnson Isaiah Ka'aihue Eric Campbell Gerry Rodriguez Ernesto Mejia Felix Stevens Mike Hessman Troy Cameron Joey Gallo 	16 16 13 11 11 22 11 10 10 9 9 8 8 8 35 33 25 24 24 23 22 21	2003-04 1999 2014 2007 2018-19 2003-05 2002-03 2000-01 2011 2008-09 2009-10 2006-07 2007-08 2009-10 2008-09 2021-23 1999 2000-01 2014
 Gregor Blanco Ryan Langerhans Cole Miles Santiago Chirino Edwin Garcia Preston Beck Steven Doetsch Adam LaRoche Willie Cabrera Ryan Langerhans Cole Miles Junior Brignac Willie Cabrera Junior Brignac Willie Cabrera Jocob Wetzel Odubel Herrera Carl Loadenthal Preston Beck 	897 842 795 779 760 758 743 721 720 <u>CORED</u> 139 121 119 118 114 112 111 111 111	2003-04 2009-10 2011-12 2012-14 2013-14 2005-06 2001-02 2007-08 2009-10 1999-2001 2007-08 2021-22 2012-14 2005-06 2013-14	 Cole Miles Gregor Blanco Jason Ross Chris Garia Quentin Davis Aramis Ademan Carlos Duran Adam Stern Ryan Langerhans Ryan Strausborger Jon Mark Owings HOME Cody Johnson Isaiah Ka'aihue Eric Campbell Gerry Rodriguez Ernesto Mejia Felix Stevens Mike Hessman Troy Cameron 	16 16 13 11 11 22 11 10 10 9 9 8 8 8 35 33 25 24 24 24 23 22	2003-04 1999 2014 2007 2018-19 2003-05 2002-03 2000-01 2011 2008-09 2009-10 2006-07 2007-08 2009-10 2008-09 2021-23 1999 2000-01



CAREER INDIVIDUAL BATTING RECORDS

RUNS B	ATTED IN		CAUGHT STEALING
1. Preston Beck	116	2013-14	1. Junior Brignac 27 1999-2001
Eric Campbell	116	2007-08	2. Gregor Blanco 25 2003-04
3. Cody Johnson	109	2009-10	3. Ryan Langerhans 24 2000-01
4. Ernesto Mejia	105	2008-09	4. Quentin Davis 21 2007
5. Willie Cabrera	102	2007-08	5. Cole Miles 18 2009-10
6. Adam LaRoche	100	2001-02	Steven Doetsch 18 2005-06
7. Yasiel Balaguert	96	2016	7. Matt Young 17 2006-07
Junior Brignac	96	1999-2001	8. Carl Loadenthal 16 2005-06
Jacob Wetzel	96	2021-22	Willie James 16 2004-06
9. Gerry Rodriguez	94	2009-10	10.Kelly Johnson 15 2002
WA	ALKS		ON-BASE PERCENTAGE (Min. 378 PA)
1. Preston Beck	127	2013-14	1. Tyler Flowers .427 2008
2. Matt Young	108	2006-07	2. Curt Fiore .398 2001
3. Gregor Blanco	101	2003-04	3. Carl Loadenthal .397 2005-06
4. Jake Skole	100	2012-13	4. Jarrod Saltalamacchia .394 2005
Jacob Wetzel	100	2021-22	5. Wes Timmons .391 2004, 2006
5. Tyler Flowers	98	2008	6. Matt Young .386 2006-07
6. Vincent DiFazio	96	2011-12	Bill McCarthy .386 2002
7. Junior Brignac	91	1999-2001	8. Isaiah Ka'aihue .385 2006-07
8. Ryan Langerhans	87	2000-01	Marcus Giles .385 1999, 2004
9. Aramis Ademan	86	2018-19	10. Jared Prince .376 2011
			A.J. Zapp .376 2000
STRIK	EOUTS		SLUGGING PERCENTAGE (Min. 378 PA)
1. Junior Brignac	297	1999-2001	1. Isaiah Ka'aihue .541 2006-07
2. Gregor Blanco	228	2003-04	2. Jarrod Saltalamacchia .519 2005
3. Ethan Hearn	215	2021-22	3. Jon Mark Owings .516 2008-09
3. Ryan Langerhans	208	2000-01	4. Cody Johnson .517 2009-10
4. Cody Johnson	200	2009-10	5. Ernesto Mejia .511 2008-09
5. Troy Cameron	193	2000-01	6. Marcus Giles .504 1999, 2004
6. Aramis Ademan	187	2018-19	Mike Hessman .504 1999
6. Kevonte Mitchell	182	2018-19	8. Brian McCann .494 2004
7. Steven Doetsch	180	2005-06	9. Jordan Schafer .477 2007
8. Wladimir Galindo	175	2018-19	10.Andy Marte .469 2003
10. Felix Stevens	168	2021-23	
			EXTRA BASE HITS
			1. Ernesto Mejia 83 2008-09
STOLE	N BASES		2. Ryan Langerhans 67 2000-01
1. Gregor Blanco	59	2003-04	3. Preston Beck 66 2013-14
2. Adam Stern	47	2002-03	4. Jon Mark Owings 65 2008-09
Ryan Langerhans	47	2000-01	Gregor Blanco 65 2003-04
4. Chris Garia	45	2014	6. Isaiah Ka'aihue 64 2006-07
5. Junior Brignac	44	1999-2001	Adam LaRoche 64 2001-02
6. Cole Miles	43	2009-10	8. Eric Campbell 62 2007-08
7. Carl Loadenthal	42	2005-06	Troy Cameron 62 2000-01 10 Carbo Johnson C1 2000-10
8. Jeffrey Baez	40	2015-16	10.Cody Johnson 61 2009-10
9. Odubel Herrera	38	2012-14	Willie Cabrera 61 2007-08
10.Quentin Davis	37	2007	Marcus Giles 61 1999, 2004



CAREER INDIVIDUAL BATTING RECORDS



Gregor Blanco (above) won a World Series in '12 and in '14 with the San Francisco Giants.

SACRIFICE HITS

1. Cole Miles	26	2009-10
2. Robert Marcial	20	2009-10
3. Quentin Davis	25 18	2008-09
4. Jonathan Schuerholz	18 17	2007
	17	
 Junior Brignac Adam Stern 		1999-2001
	14	2002-03
Connor Myers	14	2017-18
8. Aramis Ademan	13	2018-19
9. Jeffrey Baez	12	2015-16
Chris Garia	12	2014
Santiago Chirino	12	2011-12
Jared Hoying	12	2011-12
SACRIFIC	<u>e flies</u>	
1. Carlos Duran	12	2003-05
2. Santiago Chirino	11	2011-12
3. Hanser Alberto	9	2012-14
Edwin Garcia	9	2012-14
Chris Grayson	9	2012-14
Van Pope	9	2005-06
Scott Thorman	9	2003-04
Andy Marte	9	2003
Cory Aldridge	9	2000
10. Trever Adams	8	2013
Matt Young	8	2006-07
Tyler Alamo	8	2017-18
Kevonte Mitchell	8	2018-19
Juan Mora	8	2022-23
HIT BY F	РІТСН	
1. Jared Prince	30	2011
2. Vincent DiFazio	24	2011-12
2	- ·	2011 12

	<u> </u>	
3. Bill McCarthy	23	2002
4. Christian Villanueva	20	2012
5. Curt Fiore	19	2001
6. Ryan Langerhans	18	2000-01
7. Jacob Wetzel	17	2021-22
8. Mark Zagunis	16	2015
Ernesto Mejia	16	2008-09
Wes Timmons	16	2004, 2006
9. Rougned Odor	15	2004, 2000
Juan Mora	15	2022-23
Juan Mora	15	
DOUBLE PLAY	/S HIT	<u>INTO</u>
1. Santiago Chirino	27	2011-12
Tyler Alamo	27	2017-18
2. Hanser Alberto	25	2012-14
3. Ernesto Mejia	23	2008-09
4. Victor Caratini	22	2015
5. Ryan Lehr	20	1999-2000
6. Edwin Garcia	19	2012-14
Jesus Sucre	19	2009-10
Eric Campbell	19	2007-08
9. Tomas Telis	18	2012
Jose Salas	18	2003-04
Mark Mortimer	18	1999-01
Jhonny Pereda	18	2018
P.J. Higgins	18	2017-18
ERRC	DRS	
1. Odubel Herrera	50	2012-14
2. Aramis Ademan	47	2018-19
3. Troy Cameron	39	2000-01
4. Leury Garcia	37	2011
5. Wladimir Galindo	36	2018-19
6. Robert Marcial	35	2006-09
7. Jaime Trejo	28	2005-06
Andy Marte	28	2003
9. Hanser Alberto	26	2012-14
Luis Sardinas	26	2013
11.Edwin Garcia	25	2012-14
Eric Campbell	25	2007-08
Elvis Andrus	25	2007
Jonathan Schuerholz	25	2004
Ethan Hearn	25	2021-22



WINS				
1.	Jonathan Martinez	21	2015-16	
2.	Chris Waters	18	2002-05	
3.	Jake Stevens	17	2005-07	
	Christian Parra	17	2000	
5.	Jung Bong	16	2000-01	
6.	Ralph Roberts	15	2003-06	
	Sean White	15	2004-05	
	Trey Hodges	15	2001	
	Horacio Ramirez	15	2000	
10	.Scott Sobkowiak	14	1999, 2002	

LOSSES					
1.	Jake Stevens	23	2005-07		
2.	Alex Lange	17	2018-19		
3.	Kelvin Villa	16	2005-06		
	Ralph Roberts	16	2003-06		
	Ryan Kellogg	16	2017-19		
6.	Victor Payano	15	2013-14		
	Richard Gallardo	15	2021-22		
7.	Luke Jackson	14	2012-2013		
	Chris Waters	14	2002-05		
9.	Matt Wright	13	2003-04		

EARNED RUN AVERAGE (Minimum 114.0

	innings pitched)					
1.	Ray Aguilar	1.71	2002, 2004			
2.	Kenny Nelson	1.72	2002			
3.	Robbie Ross	2.26	2011			
4.	Christian Parra	2.28	2000			
5.	Derrick Lewis	2.40	1999			
7.	Nathan Kent	2.55	2000			
8.	Trevor Clifton	2.72	2016			
9.	Randall Delgado	2.76	2010			
	Trey Hodges	2.76	2001			

WIN PERCENTAGE (Minimum 10 Decisions)

1.	Tyler Santana	.917	2022
2.	Andrew Faulkner	.909	2014
	Ray Aguilar	.909	2002, 2004
4.	Scott Diamond	.857	2008
5.	Deunte Heath	.818	2008
	Kyle Davies	.818	2004
7.	Christian Parra	.810	2000
8.	Michael Heesch	.800	2015
	Manny Acosta	.800	2003-05
10	.Zach Osborne	.769	2011-12



Scott Diamond went 12-2 for the Pelicans in 2008. He debuted with the Twins in 2011.

APPE	ARANCES	
1. Ralph Roberts	145	2003-06
2. Ryan Kellogg	83	2017-19
3. Paul Bush	76	2003-05
Jordan Minch	76	2016-18
5. Tommy Thorpe	74	2016-17
6. Daury Torrez	66	2015-16
7. Jake Stevens	64	2005-07
8. Josh Tillery	63	2002-03
9. Zach Osborne	62	2011-12
10. Kevin Gunderson	59	2007-08



	GAMES	STARTE	D	
1.	Jake Stevens	52	2005-07	INNINGS PITCHED
2.	Chris Waters	48	2002-05	1. Chris Waters 302.2 2002-05
3.	Victor Payano	46	2013-14	2. Jake Stevens 296.0 2005-07
	Jonathan Martinez	44	2015-16	3. Ryan Kellogg 251.0 2017-19
	Richard Gallardo	39	2021-22	4. Ralph Roberts 249.1 2003-06
	Kelvin Villa	38	2005-06	5. Jonathan Martinez 247.0 2015-16
	Dan Curtis	36	2000, 2002-03	6. Dan Curtis 232.1 '00, '02-'03
	Cole Rohrbough	35	2008-10	7. Kelvin Villa 220.0 2005-06
	Matt Wright	34	2003-04	8. Jung Bong 211.1 2000-01
9.	Jung Bong	34	2000-01	9. Victor Payano 213.0 2013-14
	0 0	34	2000-01	10. Daury Torrez 202.2 2015-16
	Alex Lange	54	2010-19	
	COMPLET		FS	HITS ALLOWED
1	Dan Curtis	5	2000, 2002-03	1. Jake Stevens 345 2005-07
	James Parr	3		2. Ryan Kellogg 293 2017-19
Ζ.		3	2006-07	3. Chris Waters 281 2002-05
	Chris Waters		2002-05	4. Kelvin Villa 233 2005-06
-	Horacio Ramirez	3	2000	5. Dan Curtis 231 2000, 2002-03
5.	Daury Torrez	2	2015-16	6. Ralph Roberts 226 2003-06
	Kyle Hendricks	2	2012	7. Jonathan Martinez 211 2015-16
	Luis Atilano	2	2006	8. Daury Torrez 211 2015-16
	Matt Harrison	2	2006	89 Victor Payano 208 2013-14
	Zach Miner	2	2003	10.Matt Wright 197 2003-04
	Brett Evert	2	2001-02	10. Watt Wilght 197 2003-04
	Christian Parra	2	2000	RUNS ALLOWED
	снит	OUTS		1. Jake Stevens 199 2005-07
1.	Dan Curtis	4	2000, 2002-03	2. Ryan Kellogg 148 2017-19
2.	Horacio Ramirez	2	2000	3. Chris Waters 134 2002-05
3.	Daury Torrez	1	2015-16	4. Victor Payano 133 2013-14
	Nick Tepesch	1	2012	5. Kelvin Villa 130 2005-06
	Joe Wieland	1	2011	6. Ralph Roberts 124 2003-06
	Erik Cordier Richard Sullivan	1 1	2009	7. Cole Rohrbough 117 2008-10
	James Parr	1	2009 2006-07	8. Ryan Kellogg 148 2017-19
	Matt Harrison	1	2006	9. J.J. Hoover 104 2009-10
	Jose Capellan	1	2004	Matt Butler 104 2001, 2003
	Chris Waters	1	2002-05	Richard Gallardo 104 2021-22
	Brett Evert	1	2001-02	
	Christian Parra	1	2000	EARNED RUNS ALLOWED
	SV	VES		1. Jake Stevens 178 2005-07
1	Kevin Barry	26	2002	2. Victor Payano 125 2013-14
	Ryan McNeil	22	2016	Ryan Kellogg 125 2017-19
	Sung Ki Jung	22	2007	4. Chris Waters 118 2002-05
	Glenn Tucker	21	2004-05	5. Kelvin Villa 108 2005-06
	Brad Voyles	20	1999-2001	6. Cole Rohrbough 107 2008-10
	Ben Rowen	19	2012	7. Ralph Roberts 102 2003-06
7.	Cory Gearrin	17 17	2009	8. Matt Butler 97 2001, 2003
9	Ryan Greene Jasvir Rakkar	17 16	1999-2000 2015	9. Jonathan Martinez 94 2015-16
5.	Billy Sylvester	16	2015	10.Matt Wright 90 2003-04
	, . ,		,	Jose Miguel Gonzalez 90 2021-22





Barret Loux struck out 127 batters for the Pelicans in 2011 - he was traded to the Cubs in November of 2013.

HOME RUNS ALLOWED

	HOME RUNS	ALLO	WED	STRIKE			
1.	Jake Stevens	27	2005-07	1. Ralph Roberts	214	2003-06	
2.	Ryan Kellogg	24	2017-19	2. Scott Sobkowiak	193	1999, 2002	
3.	Jonathan Martinez	23	2015-16	3. Matt Wright	193	2003-04	
	Jose Miguel Gonzalez	23	2021-22	4. Dan Curtis	188	2003-04	
4.	Victor Payano	22	2013-14	5. Jake Stevens	185	2000, 2002-03	
	Chris Waters	22	2002-05	6. Paul Bush	182	2003-07	
6.	Ralph Roberts	20	2003-06	••••••	182	2003-05	
	Dan Curtis	20	2000, 2002-03	Jung Bong 8. Chris Waters	182	2000-01	
8.	Jeremy Null	17	2015-17				
	Daury Torrez	17	2015-16	9. Luke Jackson	178	2012-13	
	Paul Bush	17	2003-05	10.Jeremy Null	168	2015-17	
					TTERS		~ 550-
	WALKS AL	LOWE	D	1. Chris Waters	29	2002-05	
1.	Victor Payano	147	2013-14	2. Randol Rojas	18	2012-2013	
2.		132	2005-07	3. Jake Stevens	17	2005-07	
	Ralph Roberts	116	2003-06	4. Cole Rohrbough	16	2008-10	
л. Л	Matt Wright	100	2003-04	5. Matt Merricks	15	2003-04	
 5	Kelvin Villa	95	2005-06	6. Kevin Pucetas	14	2013-14	
6.	Jose Miguel Gonzalez	86	2003-00	7. Justin Steele	13	2017-18	
7.		80 84	2002-05	8. Moises Hernandez	12	2006-07	
8.		82	2002-03 2022-23	Bryan Hudson	12	2018-19	
9 .		81	2012, 2014	Marino Santy	12	2023	
9.	Derrick Lewis	81	1999	Angel Gonzalez	12	2022-23	
	DEITICK LEWIS	οı	1999	10. Ryan Kellogg	11	2017-19	
				Porter Hodge	11	2021-22	


Record Books



WILD PITCHES

1.	Jose Miguel Gonzalez	30	2021-22
2.	Jake Stevens	25	2005-07
3.	Bryan Digby	24	2003, 2005
	Matt Wright	24	2003-04
	Alex Lange	24	2018-19
6	Johzan Oquendo	23	2022-23
υ.	Jonzan Oquendo	23	2022-23
	Angel Hernandez	23 21	2022-23
7.	•		
7. 8.	Angel Hernandez	21	2022-23
7. 8. 9.	Angel Hernandez Moises Hernandez	21 20	2022-23 2006-07, 2009

BA	LKS	
1. Angel Hernandez	7	2022-23
2. Johzan Oquendo	6	2022-23
Erian Rodriguez	6	2023
4. Cole Rohrbough	5	2008-09
Jake Stevens	5	2005-07
Tyler Schlaffer	5	2021-22
7. Seven tied with	4	



Ralph Roberts (above) holds the Pelicans career franchise marks in appearances (145) and strikeouts (214).



SINGLE-GAME RECORDS

SINGLE GAME BATTING RECORDS

	<u>AT-BA</u>		Jason Ross	2	9/2/99 @ POT
Zach Zaneski	10	6/12/11 @ KIN*	Marcus Giles	2	6/26/99 vs. SAL
Jorge Alfaro	9	7/30/14 @ POT	Jon Mark Owings	2	5/2/09 vs. SAL
Leury Garcia	9	6/12/11 @ KIN*	Jason Ross	2	4/29/99 vs. KIN
David Paisano	9	6/12/11 @ KIN*	Ezequiel Pagan	2	8/3/22 vs. LYN
Jared Prince	9	6/12/11 @ KIN*			
Amadeo Zazueta	9	5/19/10 @ W-S			RUNS
Mike Daniel	9	5/19/10 @ W-S	Joey Gallo	3	5/16/14 vs. POT
Junior Brignac	9	7/24/01 vs. W-S	Joey Gallo	3	4/23/14 @ FRE
*23 Inning Game			DUN	с р л	
					ATTED IN
	JNS SC		Kevin Alcantara	8	6/12/22 @ CAR
Rashad Crawford	5	7/16/15 at W-S	Parker Chavers	7	8/8/23 vs. FAY
29 times	4		Joey Gallo	7	5/30/14 vs. CAR
	LUTC		Zach Zaneski	7	5/3/11 @ POT
	HITS		Tyler Flowers	7	6/20/08 @ LYN
D.J. Artis Bryant Flete	5	8/2/19 vs. FAY 8/22/17 vs. BC	Peter Matt Andy Garriola	7 6	5/4/22 @ SAL 7/26/23 @ FBG
,	5 5		•		
Chesny Young	5 5	7/17/15 @ POT	Andy Garriola Zach Cone	6 6	4/7/23 vs. CHS 4/23/14 @ FRE
Jorge Alfaro Zach Zaneski	5 5	5/27/14 vs. SAL 5/3/11 @ POT	Joey Gallo	6	4/23/14 @ FRE 4/23/14 @ FRE
Donell Linares	5	8/14/09 @ LYN	Edwin Garcia	6	6/9/12 @ CAR
Carl Loadenthal	5	7/17/06 @ WIL	Troy Cameron	6	5/29/01 @ SAL
Jim Scharrer	5	7/11/99 vs. FRE	Reginald Preciado	6	5/4/22 @ SAL
Mike Hessman	5	6/6/99 @ LYN	Reginald Freciado	0	J/4/22 @ JAL
Jerrod Wong	5	6/6/99 @ LYN		WA	IKS
Jerrou Wong	5	0/0/55 @ LIN	Chesny Young	4	9/1/15 @ POT
	DOUB	IFS	Billy McKinney	4	5/7/15 vs. SAL
Andy Garriola	3	7/26/23 @ FBG	Odubel Herrera	4	5/28/14 @ POT
Andy Garriola	3	6/29/23 vs. CHS	Odubel Herrera	4	4/23/14 @ FRE
Gleyber Torres	3	6/3/16 at SAL	Nick Williams	4	4/11/14 @ SAL
Nick Williams	3	5/17/14 vs. POT (#2)	Kellin Deglan	4	4/21/13 @ CAR
Christopher Bostic		7/30/14 at POT	Mycal Jones	4	8/12/10 vs. FRE
Trever Adams	3	7/23/13 @LYN	, Michael Rozema	4	8/10/05 vs. KIN
Jared Hoying	3	8/21/11 vs. KIN	Cory Aldridge	4	7/31/00 vs. POT
Ryan Strausborger	3	7/16/11 vs. SAL	Jordan Nwogu	4	7/28/21 @ AUG
Zach Zaneski	3	5/3/11 @ POT	Jacob Wetzel	4	5/18/22 @ COL
Ryan Strausborger	3	4/30/11 vs. FRE			
Tyler Flowers	3	4/29/08 @ LYN	ST	RIKE	OUTS
Josh Burrus	3	5/4/05 @ SAL	Gerry Rodriguez	6	5/1/10 vs. FRE
Andy Marte	3	5/10/03 @ WIL	Cristian Hernandez	5	4/28/23 @ CHS
Brayan Pena	3	5/2/03 @ SAL	Elvis Andrus	5	6/15/07 vs. KIN
Zach Davis	3	6/27/19 @ Fay	Matt Esquivel	5	5/5/05 @ SAL
			Ardley Jansen	5	5/18/05 @ FRE
	TRIPL	<u>.ES</u>	Gregor Blanco	5	7/20/03 vs. FRE
Ryan Cordell	2	8/31/14 vs. LYN			
Chris Garia	2	5/11/14 @ POT	STC	LEN	BASES
Chris Garia	2	5/7/14 @ SAL	Junior Brignac	4	8/12/00 @ WIL
Rougned Odor	2	6/14/13 vs. CAR	20 times	3	
Odubel Herrera	2	5/24/12 vs. LYN			
Ryan Strasborger	2	5/3/11 @ POT	ļ		
Bill McCarthy	2	6/12/02 vs. LYN			

Record Books



SINGLE GAME PITCHING RECORDS

CAU	GHT STE	ALING	Jose Miguel Gonzalez	10	9/10/21 @ CHS
Many times	2				
Innings	Pitched	(Starter)	Earned	Runs	Allowed
Luis Parra	9.0	5/12/14 vs. W-S	Luis Parra	11	7/19/14 vs. CAR
Kyle Hendricks	9.0	6/27/12 @ LYN	Erling Moreno	12	4/8/19 @ DE
Richard Sullivan	9.0	5/27/09 vs. W-S	Ryan Bores	10	8/16/14 at SAL
James Parr	9.0	5/17/07 @ WIL	Cole Rohrbough	10	6/2/09 @ W-S
Luis Atilano	9.0	6/22/06 @ SAL	Jose Paulino	10	7/6/18 @ BC
Chris Waters	9.0	7/7/02 vs. WIL	Jose Miguel Gonzalez	10	9/10/21 @ CSC
Roman Colon	9.0	6/2/02 vs. FRE	Matt Crim	9	7/4/10 vs. SAL
Daniel Curtis	9.0	5/7/02 vs. W-S	Zeke Spruill	9	4/16/10 @ SAL
Daniel Curtis	9.0	4/15/02 vs. W-S	Jeff Lyman	9	8/1/07 @ KIN
Nathan Kent	9.0	7/14/00 vs. SAL	James Parr	9	5/27/06 vs. WIL
Nathan Kent	9.0	8/13/00 @ WIL	Luis Atilano	9	5/18/06 @ WIL
Christian Parra	9.0	8/31/00 vs. SAL	James Parr	9	5/2/06 @ SAL
			Jake Stevens	9	9/5/05 vs. KIN
Innings	Pitched	(Reliever)	Blaine Boyer	9	6/3/04 @ POT
Jacob Thompson	7.0	7/2/09 vs. SAL	Zachery Frachiseur	9	6/18/99 @ W-S
Jung Bong	7.0	8/24/00 @ KIN			
Jason Flach	6.2	6/27/99 @ SAL	Home	Runs	Allowed
Cole Rohrbough	6.1	7/23/09 vs. W-S	Ryan Kellogg	5	5/17/17 vs. BC
Jacob Thompson	6.1	7/19/09 vs. W-S	Deunte Heath	4	7/25/07 vs. FRE
			Stephen Russell	4	8/22/06 @ WIL
H	its Allow	<u>ved</u>	Daniel Curtis	4	6/23/02 @ LYN
Kelvin Villa	14	6/7/06 vs. LYN	Jose Miguel Gonzalez	4	9/10/21 @ CHS
Daury Torrez	13	6/15/15 @ W-S	Didier Vargas	4	9/3/22 @ CHS
Ryan Bores	13	8/16/14 @ SAL			
Randol Rojas	13	7/21/12 @ POT	Wa	lks Alle	
Nick Tepesch	13	5/12/12 vs. SAL	Carlos Sencion	8	6/25/07 @ LYN
James Parr	13	5/2/06 @ SAL	Tony Pierce	8	5/14/00 @ POT
Jake Stinnett	12	6/2/16 at SAL	Derrick Lewis	8	7/4/99 @ KIN
Nick McBride	12	8/22/13 vs. SAL			
Zeke Spruill	12	8/28/10 @ W-S		<u>trikeo</u>	
Julio Teheran	12	6/28/10 @ LYN	Julio Teheran	14	5/31/10 @ FRE
Zeke Spruill	12	4/16/10 @ SAL	Kyle Davies	14	6/12/04 @ KIN
Luis Atilano	12	5/12/06 @ POT	Thomas Hatch	13	5/28/17 @ CAR
Chris Waters	12	8/11/05 vs. KIN	Joe Wieland	13	5/4/11 @POT
Roman Colon	12	7/5/02 @ POT	Tommy Hanson	13	4/4/08 @ WIL
Erich Uelmen	12	7/18/18 @ CAR	Richard Gallardo	13	7/14/22 vs. FAY
Jose Paulino	12	4/12/18 vs. POT	11 times	12	
Paul Richan	12	4/26/19 vs. SAL	W	ild Pite	ches
Ri	uns Allov	hav	Ryan Harvey	4	4/15/14 vs. POT
Luis Parra	11	7/19/14 vs. CAR	Jason Richardson	4	8/29/04 @ FRE
Erling Moreno	12	4/8/19 @ DE	Matt Wright	4	6/6/03 @ KIN
Ryan Bores	10	8/16/14 at SAL	Jose Almonte	4	8/17/21 @ FAY
Cole Rohrbough	10	6/2/09 @ W-S	Daniel Palencia	4	8/29/21 vs. COL
James Parr	10	5/27/06 vs. WIL			
Jose Paulino	10	5/20/18 @ FRED		Balks	5
Jose Paulino	10	7/6/18 at BC	Thirteen times	2	=
		., ., 10 41 50			



STREAKS AND FEATS

Most consecutive games with a hit	
	22 (Odubel Herrera, May 6-June 1, 2012)
	20 (J.C. Holt, August 2-August 23, 2006)
	18 (Zach Zaneski, June 12-July 22, 2011)
	18 (Travis Jones, June 28-July 19, 2008)
	18 (Willie Cabrera, May 31-June 17, 2008)
	18 (Roberto Alverez, June 27-July, 2007)
	18 (Martin Prado, April 24-May 13, 2005)
	17 (Rougned Odor, July 7-July 25, 2013)
	Marcus Giles, August 25-September 12, 1999)
17 (Jai	mes Triantos, August 20-September 11, 2022)
	17 (James Triantos, May 8-May 28, 2022)
Most consecutive multi-hit games	
	8 (Jared Bolden, July 11-July 20, 2011)
	(Pete Crow-Armstrong, April 28-May 7, 2022)
נ) ס	ordan Schafer, August 28-September 2, 2007)
	6 (Eric Campbell, June 17-June 25, 2007)
	6 (Matt Young, May 27-June 1, 2007)
	6 (Carlos Duran, June 11-June 17, 2004)
Most consecutive games reaching base (since 2009)	
	e 6-July 25, 2015)**Carolina League Record**
	31 (Ryan Strausborger, May 19-June 24, 2011)
	30 (James Triantos, April 20-May 28, 2022)
28	(Chesny Young, August 6-end of 2015 season)
20	28 (Odubel Herrera, May 6-June 6, 2016
	27 (David Bote, August 4-end of 2016 season)
	27 (Parker Chavers, May 31-July 24)
Most consecutive games with a run scored	
Most consecutive games with a run scored	
Most consecutive games with a run scored	12 (Ernesto Mejia, May 24-June 4, 2008)
Most consecutive games with a run scored	12 (Ernesto Mejia, May 24-June 4, 2008) 10 (Willie Cabrera, July 6-July 19, 2008)
Most consecutive games with a run scored	12 (Ernesto Mejia, May 24-June 4, 2008) 10 (Willie Cabrera, July 6-July 19, 2008) 10 (James Triantos, May 14-May 26, 2022)
Most consecutive games with a run scored	12 (Ernesto Mejia, May 24-June 4, 2008) 10 (Willie Cabrera, July 6-July 19, 2008) 10 (James Triantos, May 14-May 26, 2022) 9 (David Bote, August 20-30, 2016)
Most consecutive games with a run scored	12 (Ernesto Mejia, May 24-June 4, 2008) 10 (Willie Cabrera, July 6-July 19, 2008) 10 (James Triantos, May 14-May 26, 2022) 9 (David Bote, August 20-30, 2016) 9 (Nick Williams, June 3-June 30, 2014)
Most consecutive games with a run scored	12 (Ernesto Mejia, May 24-June 4, 2008) 10 (Willie Cabrera, July 6-July 19, 2008) 10 (James Triantos, May 14-May 26, 2022) 9 (David Bote, August 20-30, 2016) 9 (Nick Williams, June 3-June 30, 2014) 9 (Joe Maloney, June 9-June 21, 2013)
Most consecutive games with a run scored	12 (Ernesto Mejia, May 24-June 4, 2008) 10 (Willie Cabrera, July 6-July 19, 2008) 10 (James Triantos, May 14-May 26, 2022) 9 (David Bote, August 20-30, 2016) 9 (Nick Williams, June 3-June 30, 2014) 9 (Joe Maloney, June 9-June 21, 2013) 9 (Leury Garcia, June 14-June 27, 2011)
Most consecutive games with a run scored	12 (Ernesto Mejia, May 24-June 4, 2008) 10 (Willie Cabrera, July 6-July 19, 2008) 10 (James Triantos, May 14-May 26, 2022) 9 (David Bote, August 20-30, 2016) 9 (Nick Williams, June 3-June 30, 2014) 9 (Joe Maloney, June 9-June 21, 2013) 9 (Leury Garcia, June 14-June 27, 2011) 9 (Eric Campbell, June 13-June 25, 2007)
Most consecutive games with a run scored	12 (Ernesto Mejia, May 24-June 4, 2008) 10 (Willie Cabrera, July 6-July 19, 2008) 10 (James Triantos, May 14-May 26, 2022) 9 (David Bote, August 20-30, 2016) 9 (Nick Williams, June 3-June 30, 2014) 9 (Joe Maloney, June 9-June 21, 2013) 9 (Leury Garcia, June 14-June 27, 2011) 9 (Eric Campbell, June 13-June 25, 2007) 8 (Gleyber Torres, April 16-23, 2016)
Most consecutive games with a run scored	12 (Ernesto Mejia, May 24-June 4, 2008) 10 (Willie Cabrera, July 6-July 19, 2008) 10 (James Triantos, May 14-May 26, 2022) 9 (David Bote, August 20-30, 2016) 9 (Nick Williams, June 3-June 30, 2014) 9 (Joe Maloney, June 9-June 21, 2013) 9 (Leury Garcia, June 14-June 27, 2011) 9 (Eric Campbell, June 13-June 25, 2007) 8 (Gleyber Torres, April 16-23, 2016) 8 (Chris Garia, June 26-July 4, 2014)
Most consecutive games with a run scored	12 (Ernesto Mejia, May 24-June 4, 2008) 10 (Willie Cabrera, July 6-July 19, 2008) 10 (James Triantos, May 14-May 26, 2022) 9 (David Bote, August 20-30, 2016) 9 (Nick Williams, June 3-June 30, 2014) 9 (Joe Maloney, June 9-June 21, 2013) 9 (Leury Garcia, June 14-June 27, 2011) 9 (Eric Campbell, June 13-June 25, 2007) 8 (Gleyber Torres, April 16-23, 2016) 8 (Chris Garia, June 26-July 4, 2014) 8 (Chris Garia, May 23-May 31, 2014)
Most consecutive games with a run scored	12 (Ernesto Mejia, May 24-June 4, 2008) 10 (Willie Cabrera, July 6-July 19, 2008) 10 (James Triantos, May 14-May 26, 2022) 9 (David Bote, August 20-30, 2016) 9 (Nick Williams, June 3-June 30, 2014) 9 (Joe Maloney, June 9-June 21, 2013) 9 (Leury Garcia, June 14-June 27, 2011) 9 (Eric Campbell, June 13-June 25, 2007) 8 (Gleyber Torres, April 16-23, 2016) 8 (Chris Garia, June 26-July 4, 2014) 8 (Chris Garia, May 23-May 31, 2014) 8 (Mitch Hilligoss, June 16-June 27, 2011)
Most consecutive games with a run scored	12 (Ernesto Mejia, May 24-June 4, 2008) 10 (Willie Cabrera, July 6-July 19, 2008) 10 (James Triantos, May 14-May 26, 2022) 9 (David Bote, August 20-30, 2016) 9 (Nick Williams, June 3-June 30, 2014) 9 (Joe Maloney, June 9-June 21, 2013) 9 (Leury Garcia, June 14-June 27, 2011) 9 (Eric Campbell, June 13-June 25, 2007) 8 (Gleyber Torres, April 16-23, 2016) 8 (Chris Garia, June 26-July 4, 2014) 8 (Chris Garia, May 23-May 31, 2014) 8 (Mitch Hilligoss, June 16-June 27, 2011) 8 (Mycal Jones, August 8-August 14, 2010)
	12 (Ernesto Mejia, May 24-June 4, 2008) 10 (Willie Cabrera, July 6-July 19, 2008) 10 (James Triantos, May 14-May 26, 2022) 9 (David Bote, August 20-30, 2016) 9 (Nick Williams, June 3-June 30, 2014) 9 (Joe Maloney, June 9-June 21, 2013) 9 (Leury Garcia, June 14-June 27, 2011) 9 (Eric Campbell, June 13-June 25, 2007) 8 (Gleyber Torres, April 16-23, 2016) 8 (Chris Garia, June 26-July 4, 2014) 8 (Chris Garia, May 23-May 31, 2014) 8 (Mitch Hilligoss, June 16-June 27, 2011) 8 (Mycal Jones, August 8-August 14, 2010) 8 (Isaiah Ka'aihue, May 26-June 2, 2007)
	12 (Ernesto Mejia, May 24-June 4, 2008) 10 (Willie Cabrera, July 6-July 19, 2008) 10 (James Triantos, May 14-May 26, 2022) 9 (David Bote, August 20-30, 2016) 9 (Nick Williams, June 3-June 30, 2014) 9 (Joe Maloney, June 9-June 21, 2013) 9 (Leury Garcia, June 14-June 27, 2011) 9 (Eric Campbell, June 13-June 25, 2007) 8 (Gleyber Torres, April 16-23, 2016) 8 (Chris Garia, June 26-July 4, 2014) 8 (Chris Garia, May 23-May 31, 2014) 8 (Mitch Hilligoss, June 16-June 27, 2011) 8 (Isaiah Ka'aihue, May 26-June 2, 2007) 8 (Isaiah Ka'aihue, August 9-August 15, 2006)
	12 (Ernesto Mejia, May 24-June 4, 2008) 10 (Willie Cabrera, July 6-July 19, 2008) 10 (James Triantos, May 14-May 26, 2022) 9 (David Bote, August 20-30, 2016) 9 (Nick Williams, June 3-June 30, 2014) 9 (Joe Maloney, June 9-June 21, 2013) 9 (Leury Garcia, June 14-June 27, 2011) 9 (Eric Campbell, June 13-June 25, 2007) 8 (Gleyber Torres, April 16-23, 2016) 8 (Chris Garia, June 26-July 4, 2014) 8 (Chris Garia, May 23-May 31, 2014) 8 (Mitch Hilligoss, June 16-June 27, 2011) 8 (Mycal Jones, August 8-August 14, 2010) 8 (Isaiah Ka'aihue, May 26-June 2, 2007)
	12 (Ernesto Mejia, May 24-June 4, 2008) 10 (Willie Cabrera, July 6-July 19, 2008) 10 (James Triantos, May 14-May 26, 2022) 9 (David Bote, August 20-30, 2016) 9 (Nick Williams, June 3-June 30, 2014) 9 (Joe Maloney, June 9-June 21, 2013) 9 (Leury Garcia, June 14-June 27, 2011) 9 (Eric Campbell, June 13-June 25, 2007) 8 (Gleyber Torres, April 16-23, 2016) 8 (Chris Garia, June 26-July 4, 2014) 8 (Chris Garia, May 23-May 31, 2014) 8 (Mitch Hilligoss, June 16-June 27, 2011) 8 (Isaiah Ka'aihue, May 26-June 2, 2007) 8 (Isaiah Ka'aihue, August 9-August 15, 2006) 8 (Brandon Jones, May 30-June 6, 2006)
	12 (Ernesto Mejia, May 24-June 4, 2008) 10 (Willie Cabrera, July 6-July 19, 2008) 10 (James Triantos, May 14-May 26, 2022) 9 (David Bote, August 20-30, 2016) 9 (Nick Williams, June 3-June 30, 2014) 9 (Joe Maloney, June 9-June 21, 2013) 9 (Leury Garcia, June 14-June 27, 2011) 9 (Eric Campbell, June 13-June 25, 2007) 8 (Gleyber Torres, April 16-23, 2016) 8 (Chris Garia, June 26-July 4, 2014) 8 (Chris Garia, May 23-May 31, 2014) 8 (Mitch Hilligoss, June 16-June 27, 2011) 8 (Isaiah Ka'aihue, May 26-June 2, 2007) 8 (Isaiah Ka'aihue, August 9-August 15, 2006) 8 (Brandon Jones, May 30-June 6, 2006)
	12 (Ernesto Mejia, May 24-June 4, 2008) 10 (Willie Cabrera, July 6-July 19, 2008) 10 (James Triantos, May 14-May 26, 2022) 9 (David Bote, August 20-30, 2016) 9 (Nick Williams, June 3-June 30, 2014) 9 (Joe Maloney, June 9-June 21, 2013) 9 (Leury Garcia, June 14-June 27, 2011) 9 (Eric Campbell, June 13-June 25, 2007) 8 (Gleyber Torres, April 16-23, 2016) 8 (Chris Garia, June 26-July 4, 2014) 8 (Chris Garia, May 23-May 31, 2014) 8 (Mitch Hilligoss, June 16-June 27, 2011) 8 (Isaiah Ka'aihue, May 26-June 2, 2007) 8 (Isaiah Ka'aihue, August 9-August 15, 2006) 8 (Brandon Jones, May 30-June 6, 2006)
	12 (Ernesto Mejia, May 24-June 4, 2008) 10 (Willie Cabrera, July 6-July 19, 2008) 10 (James Triantos, May 14-May 26, 2022) 9 (David Bote, August 20-30, 2016) 9 (Nick Williams, June 3-June 30, 2014) 9 (Joe Maloney, June 9-June 21, 2013) 9 (Leury Garcia, June 14-June 27, 2011) 9 (Eric Campbell, June 13-June 25, 2007) 8 (Gleyber Torres, April 16-23, 2016) 8 (Chris Garia, June 26-July 4, 2014) 8 (Chris Garia, May 23-May 31, 2014) 8 (Mitch Hilligoss, June 16-June 27, 2011) 8 (Isaiah Ka'aihue, May 26-June 2, 2007) 8 (Isaiah Ka'aihue, August 9-August 15, 2006) 8 (Brandon Jones, May 30-June 6, 2006) 6 (Andy Marte, May 14-May 22, 2003)
	12 (Ernesto Mejia, May 24-June 4, 2008) 10 (Willie Cabrera, July 6-July 19, 2008) 10 (James Triantos, May 14-May 26, 2022) 9 (David Bote, August 20-30, 2016) 9 (Nick Williams, June 3-June 30, 2014) 9 (Joe Maloney, June 9-June 21, 2013) 9 (Leury Garcia, June 14-June 27, 2011) 9 (Eric Campbell, June 13-June 25, 2007) 8 (Gleyber Torres, April 16-23, 2016) 8 (Chris Garia, June 26-July 4, 2014) 8 (Chris Garia, May 23-May 31, 2014) 8 (Mitch Hilligoss, June 16-June 27, 2011) 8 (Isaiah Ka'aihue, May 26-June 2, 2007) 8 (Isaiah Ka'aihue, August 9-August 15, 2006) 8 (Brandon Jones, May 30-June 6, 2006) 6 (Andy Marte, May 14-May 22, 2003) 5 (Travis Wilson, August 17-August 22, 2000)
Most consecutive games with a double Most consecutive games with a triple	12 (Ernesto Mejia, May 24-June 4, 2008) 10 (Willie Cabrera, July 6-July 19, 2008) 10 (James Triantos, May 14-May 26, 2022) 9 (David Bote, August 20-30, 2016) 9 (Nick Williams, June 3-June 30, 2014) 9 (Joe Maloney, June 9-June 21, 2013) 9 (Leury Garcia, June 14-June 27, 2011) 9 (Eric Campbell, June 13-June 25, 2007) 8 (Gleyber Torres, April 16-23, 2016) 8 (Chris Garia, June 26-July 4, 2014) 8 (Chris Garia, May 23-May 31, 2014) 8 (Mitch Hilligoss, June 16-June 27, 2011) 8 (Isaiah Ka'aihue, May 26-June 2, 2007) 8 (Isaiah Ka'aihue, August 9-August 15, 2006) 8 (Brandon Jones, May 30-June 6, 2006) 6 (Andy Marte, May 14-May 22, 2003) 5 (Travis Wilson, August 17-August 22, 2000) 3 (Cole Miles, May 7-9, 2010)
Most consecutive games with a double	12 (Ernesto Mejia, May 24-June 4, 2008) 10 (Willie Cabrera, July 6-July 19, 2008) 10 (James Triantos, May 14-May 26, 2022) 9 (David Bote, August 20-30, 2016) 9 (Nick Williams, June 3-June 30, 2014) 9 (Joe Maloney, June 9-June 21, 2013) 9 (Leury Garcia, June 14-June 27, 2011) 9 (Eric Campbell, June 13-June 25, 2007) 8 (Gleyber Torres, April 16-23, 2016) 8 (Chris Garia, June 26-July 4, 2014) 8 (Chris Garia, May 23-May 31, 2014) 8 (Mitch Hilligoss, June 16-June 27, 2011) 8 (Isaiah Ka'aihue, May 26-June 2, 2007) 8 (Isaiah Ka'aihue, August 9-August 15, 2006) 8 (Brandon Jones, May 30-June 6, 2006) 6 (Andy Marte, May 14-May 22, 2003) 5 (Travis Wilson, August 17-August 22, 2000) 2 (Pin-Chieh Chen, August 15-August 16, 2015
Most consecutive games with a double	12 (Ernesto Mejia, May 24-June 4, 2008) 10 (Willie Cabrera, July 6-July 19, 2008) 10 (James Triantos, May 14-May 26, 2022) 9 (David Bote, August 20-30, 2016) 9 (Nick Williams, June 3-June 30, 2014) 9 (Joe Maloney, June 9-June 21, 2013) 9 (Leury Garcia, June 14-June 27, 2011) 9 (Eric Campbell, June 13-June 25, 2007) 8 (Gleyber Torres, April 16-23, 2016) 8 (Chris Garia, June 26-July 4, 2014) 8 (Chris Garia, May 23-May 31, 2014) 8 (Mitch Hilligoss, June 16-June 27, 2011) 8 (Isaiah Ka'aihue, May 26-June 2, 2007) 8 (Isaiah Ka'aihue, August 9-August 15, 2006) 8 (Brandon Jones, May 30-June 6, 2006) 6 (Andy Marte, May 14-May 22, 2003) 5 (Travis Wilson, August 17-August 22, 2000) 3 (Cole Miles, May 7-9, 2010)



RECORD BOOKS	CAREER RECORDS
--------------	----------------

RECORD BOOKS | STREAKS AND FEATS

	2 (Luis Sumoza, July 1-2, 2010) 2 (Gregor Blanco, August 20-August 21, 2004) 2 (Jeffrey Spencer, August 24-August 25, 1999) 2 (Edmond Americaan, May 26-May 27, 2021)
Most consecutive games with a home run	4 (Isaiah Ka'aihue, August 11-August 14, 2006) 3 (Felix Stevens, June 6-8, 2023) 3 (James Triantos, July 1-July 3, 2022) 3 (Gioskar Amaya, June 11-13, 2016) 3 (Kellin Deglan, May 4-May 7, 2013) 3 (Cody Johnson, April 9-April 11, 2009) 3 (Cody Johnson, April 28-May 1, 2009) 3 (Ernesto Mejia, June 14-June 17, 2008) 3 (Eric Campbell, June 5-June 7, 2008) 3 (Isaiah Ka'aihue, July 27-July 29, 2006)
Most consecutive games with an RBI	
	12 (Donell Linares, May 21-June 2, 2009) 9 (Isaiah Ka'aihue, June 2-June 12, 2007) 8 (Billy McKinney, May 3-May 9, 2015) 8 (Jorge Alfaro, June 23-July 1, 2014) 8 (Hanser Alberto, August 2-August 10, 2012) 8 (Curt Fiore, June 22-June 29, 2001) 8 (Travis Wilson, May 14-May 21, 2000) 7 (Ian Happ, June 1-7, 2016) 7 (Yasiel Balaguert, July 18-25, 2016) 7 (Nick Williams, May 8-May 16, 2014)
Most consecutive multi-RBI games	
	4 (Marcus Giles, July 24-July 27, 1999) 4 (Kevin Alcantara, July 4-July 8, 2022) 3 (Pedro Ramirez, July 5-July 7, 2023) 3 (Gleyber Torres, May 13-15, 2016) 3 (Yasiel Balaguert, July 18-21, 2016) 3 (Billy McKinney, May 3-May 5, 2015 3 (Ben Carhart, April 18-April 23, 2015) 3 (Ryan Cordell, August 25-August 27, 2014) 3 (Jared Bolden, July 16-July 19, 2011) 3 (Dan Nelson, June 26-28, 2010)
Most consecutive games with a walk	
	11 (Jason Vosler, August 4-August 15, 2015) 9 (Vinny DiFazio, April 14-April 30, 2011) 8 (Preston Beck, June 22-June 29, 2014) 8 (Joey Gallo, May 17-May 25, 2014) 8 (Tyler Flowers, July 26-August 5, 2008)
Most consecutive games with a strikeout	20 (Cody Johnson, July 20-August 16, 2009) 19 (Wladimir Galindo, June 6-June 27, 2018) 19 (Matt Warkentin, June 11-July 27, 2022) 18 (Reginald Preciado, April 8-May 11, 2022) 17 (Scott Schade, April 27-May 18, 2005) 7 (Felix Stevens, August 6-September 11, 2022)



RECORD BOOK	STREAKS AND FEATS	RECORD BOOKS	CAREER RECORDS
Most consecutiv	ve games with a stolen base		
			pril 28-May 14, 2006)
		4 (Cristian Hernandez, J	luly 21-July 25, 2023)
		4 (Jeffrey Ba	ez, April 11-15, 2016)
		4 (Quentin Davis	, May 4-May 7, 2007)
		4 (Carl Loadenthal, August	t 19-August 23, 2006)
			ine 11-June 15, 2003)
			, May 5-May 9, 2019)
			, way 5-way 5, 2015)
Most consecutiv	ve games caught stealing	2 (Joch Durr	
		5 (JOSH BUIL	us, June 13-15, 2005)
Most consecutiv	ve games committing an error	4 / Lauralaura 1/100 km	
			, August 19-21, 2010)
			ne, June 17-19, 2010)
		4 (Jesus Suc	cre, May 19-28, 2010)
		4 (Robert Marcial, Augus	st 8-August 13, 2009)
Most consecutiv	ve days without a game	612 days (Sept	. 1 2019-May 4 2021)
No-Hitter (9 inn ³	ings)		
	0,	1 IP) & Jimmy Reyes (1.2 IP), May 2	
DI Herz (5.0) IP), Jeremiah Estrada (2.2 IP), Bailey F	, , , , , , ,	, 0
			ic 25, 2021 at columbia
			1 2022 vs. Columbia
Wa	lker Powell (5.0 IP), Adam Laskey	(2.0 IP), & Jake Reindl (2.0 IP), May	
Wa Tyler Schlaffer (3.0 IP)	Iker Powell (5.0 IP), Adam Laskey (), Luis Angel Rodriguez (3.0 IP), Gregori Montano (1.0	(2.0 IP), & Jake Reindl (2.0 IP), May 0 IP), Angel Hernandez (1.0 IP), & Alfredo Zarraga (1.0	IP), July 17, 2022 vs. Fayetteville
Wa Tyler Schlaffer (3.0 IP)	Ilker Powell (5.0 IP), Adam Laskey (), Luis Angel Rodriguez (3.0 IP), Gregori Montano (1.0 9 innings) Marino Sar	(2.0 IP), & Jake Reindl (2.0 IP), May	IP), July 17, 2022 vs. Fayetteville bia (Rain-shortened)
Wa Tyler Schlaffer (3.0 IP) No-Hitter (non-S	Ilker Powell (5.0 IP), Adam Laskey (, Luis Angel Rodriguez (3.0 IP), Gregori Montano (1.0 9 innings) Marino Sar Tim Spooneybarger (1.0	(2.0 IP), & Jake Reindl (2.0 IP), May DIP), Angel Hernandez (1.0 IP), & Alfredo Zarraga (1.0 hty (5.0 IP) July 23, 2023 vs. Colum	IP), July 17, 2022 vs. Fayetteville bia (Rain-shortened) 23, 2000 at Frederick
Wa Tyler Schlaffer (3.0 IP) No-Hitter (non-S Hitting for the co	Ilker Powell (5.0 IP), Adam Laskey (, Luis Angel Rodriguez (3.0 IP), Gregori Montano (1.0 9 innings) Marino Sar Tim Spooneybarger (1.0 yCle Jerrod Wong,	(2.0 IP), & Jake Reindl (2.0 IP), May IP), Angel Hernandez (1.0 IP), & Alfredo Zarraga (1.0 hty (5.0 IP) July 23, 2023 vs. Colum D IP) & Christian Parra (6.0 IP), July June 6, 1999 at Lynchburg (5-6, 2 2	IP), July 17, 2022 vs. Fayetteville bia (Rain-shortened) 23, 2000 at Frederick 2B, 3B, HR, 4 R, 4 RBI)
Wa Tyler Schlaffer (3.0 IP) No-Hitter (non-S Hitting for the co	Ilker Powell (5.0 IP), Adam Laskey (, Luis Angel Rodriguez (3.0 IP), Gregori Montano (1.0 9 innings) Tim Spooneybarger (1.0 ycle Jerrod Wong, slam	(2.0 IP), & Jake Reindl (2.0 IP), May IP), Angel Hernandez (1.0 IP), & Alfredo Zarraga (1.0 hty (5.0 IP) July 23, 2023 vs. Colum D IP) & Christian Parra (6.0 IP), July June 6, 1999 at Lynchburg (5-6, 2.2	IP), July 17, 2022 vs. Fayetteville bia (Rain-shortened) 23, 2000 at Frederick 28, 38, HR, 4 R, 4 RBI)
Wa Tyler Schlaffer (3.0 IP) No-Hitter (non-S Hitting for the co	Ilker Powell (5.0 IP), Adam Laskey (), Luis Angel Rodriguez (3.0 IP), Gregori Montano (1.0 9 innings) Tim Spooneybarger (1.0 ycle Jerrod Wong, slam	(2.0 IP), & Jake Reindl (2.0 IP), May DIP), Angel Hernandez (1.0 IP), & Alfredo Zarraga (1.0 hty (5.0 IP) July 23, 2023 vs. Colum D IP) & Christian Parra (6.0 IP), July June 6, 1999 at Lynchburg (5-6, 2 2	IP), July 17, 2022 vs. Fayetteville bia (Rain-shortened) 23, 2000 at Frederick 28, 38, HR, 4 R, 4 RBI)
Wa Tyler Schlaffer (3.0 IP) No-Hitter (non-S Hitting for the co	Ilker Powell (5.0 IP), Adam Laskey (), Luis Angel Rodriguez (3.0 IP), Gregori Montano (1.0 9 innings) Tim Spooneybarger (1.0 ycle Jerrod Wong, slam	(2.0 IP), & Jake Reindl (2.0 IP), May DIP), Angel Hernandez (1.0 IP), & Alfredo Zarraga (1.0 hty (5.0 IP) July 23, 2023 vs. Colum D IP) & Christian Parra (6.0 IP), July June 6, 1999 at Lynchburg (5-6, 2 2 	IP), July 17, 2022 vs. Fayetteville bia (Rain-shortened) 23, 2000 at Frederick 28, 38, HR, 4 R, 4 RBI)
Wa Tyler Schlaffer (3.0 IP) No-Hitter (non-S Hitting for the co	Ilker Powell (5.0 IP), Adam Laskey (), Luis Angel Rodriguez (3.0 IP), Gregori Montano (1.0 9 innings) Tim Spooneybarger (1.0 ycle Jerrod Wong, slam. Andy Garriola Parker Chavers Jefferson Rojas	(2.0 IP), & Jake Reindl (2.0 IP), May DIP), Angel Hernandez (1.0 IP), & Alfredo Zarraga (1.0 hty (5.0 IP) July 23, 2023 vs. Colum D IP) & Christian Parra (6.0 IP), July June 6, 1999 at Lynchburg (5-6, 2 2 	IP), July 17, 2022 vs. Fayetteville bia (Rain-shortened) 23, 2000 at Frederick 28, 38, HR, 4 R, 4 RBI) • Nodal of Fayetteville) • Taylor of Fayetteville) uez of Fredericksburg)
Wa Tyler Schlaffer (3.0 IP) No-Hitter (non-S Hitting for the co	Ilker Powell (5.0 IP), Adam Laskey (), Luis Angel Rodriguez (3.0 IP), Gregori Montano (1.0 9 innings) Tim Spooneybarger (1.0 ycle Jerrod Wong, slam Andy Garriola Parker Chavers Jefferson Rojas Jefferson Rojas	(2.0 IP), & Jake Reindl (2.0 IP), May DIP), Angel Hernandez (1.0 IP), & Alfredo Zarraga (1.0 hty (5.0 IP) July 23, 2023 vs. Colum D IP) & Christian Parra (6.0 IP), July June 6, 1999 at Lynchburg (5-6, 2 2 	IP), July 17, 2022 vs. Fayetteville bia (Rain-shortened) 23, 2000 at Frederick 28, 38, HR, 4 R, 4 RBI)
Wa Tyler Schlaffer (3.0 IP) No-Hitter (non-S Hitting for the co	Ilker Powell (5.0 IP), Adam Laskey (), Luis Angel Rodriguez (3.0 IP), Gregori Montano (1.0 9 innings) Tim Spooneybarger (1.0 ycle Jerrod Wong, slam Andy Garriola Parker Chavers Jefferson Rojas	(2.0 IP), & Jake Reindl (2.0 IP), May DIP), Angel Hernandez (1.0 IP), & Alfredo Zarraga (1.0 hty (5.0 IP) July 23, 2023 vs. Colum D IP) & Christian Parra (6.0 IP), July June 6, 1999 at Lynchburg (5-6, 2 2 	IP), July 17, 2022 vs. Fayetteville bia (Rain-shortened) 23, 2000 at Frederick 28, 38, HR, 4 R, 4 RBI) P Nodal of Fayetteville) Taylor of Fayetteville) Taylor of Fredericksburg) Olivarez of Columbia) m Murphy of Augusta)
Wa Tyler Schlaffer (3.0 IP) No-Hitter (non-S Hitting for the co	Ilker Powell (5.0 IP), Adam Laskey (), Luis Angel Rodriguez (3.0 IP), Gregori Montano (1.0 9 innings) Tim Spooneybarger (1.0 ycle Jerrod Wong, slam. Andy Garriola. Parker Chavers Jefferson Rojas Jefferson Rojas Jefferson Rojas Cristian Hernandez.	(2.0 IP), & Jake Reindl (2.0 IP), May DIP), Angel Hernandez (1.0 IP), & Alfredo Zarraga (1.0 hty (5.0 IP) July 23, 2023 vs. Colum D IP) & Christian Parra (6.0 IP), July June 6, 1999 at Lynchburg (5-6, 2 2 	IP), July 17, 2022 vs. Fayetteville bia (Rain-shortened) 23, 2000 at Frederick 28, 38, HR, 4 R, 4 RBI) 29, Nodal of Fayetteville) v Taylor of Fayetteville) uez of Fredericksburg) 0 Olivarez of Columbia) en Murphy of Augusta) 1 Tulloch of Lynchburg)
Wa Tyler Schlaffer (3.0 IP) No-Hitter (non-S Hitting for the co	Ilker Powell (5.0 IP), Adam Laskey (), Luis Angel Rodriguez (3.0 IP), Gregori Montano (1.0 9 innings) Tim Spooneybarger (1.0 ycle Jerrod Wong, slam. Andy Garriola Parker Chavers Jefferson Rojas Jefferson Rojas Pedro Ramirez Cristian Hernandez Moises Ballesteros Andy Garriola	(2.0 IP), & Jake Reindl (2.0 IP), May DIP), Angel Hernandez (1.0 IP), & Alfredo Zarraga (1.0 hty (5.0 IP) July 23, 2023 vs. Colum D IP) & Christian Parra (6.0 IP), July June 6, 1999 at Lynchburg (5-6, 2 2 	IP), July 17, 2022 vs. Fayetteville bia (Rain-shortened) 23, 2000 at Frederick 28, 38, HR, 4 R, 4 RBI) Vaylor of Fayetteville) uez of Fredericksburg) Olivarez of Columbia) en Murphy of Augusta) to Tulloch of Lynchburg) h Jacobs of Lynchburg) everino of Charleston)
Wa Tyler Schlaffer (3.0 IP) No-Hitter (non-S Hitting for the co	Ilker Powell (5.0 IP), Adam Laskey (, Luis Angel Rodriguez (3.0 IP), Gregori Montano (1.0 9 innings) Tim Spooneybarger (1.0 ycle Jerrod Wong, slam. Andy Garriola Parker Chavers Jefferson Rojas Jefferson Rojas Pedro Ramirez. Cristian Hernandez Moises Ballesteros Andy Garriola Kevin Alcantara	(2.0 IP), & Jake Reindl (2.0 IP), May DIP), Angel Hernandez (1.0 IP), & Alfredo Zarraga (1.0 hty (5.0 IP) July 23, 2023 vs. Colum D IP) & Christian Parra (6.0 IP), July June 6, 1999 at Lynchburg (5-6, 2 2 	IP), July 17, 2022 vs. Fayetteville bia (Rain-shortened) 23, 2000 at Frederick 28, 38, HR, 4 R, 4 RBI)
Wa Tyler Schlaffer (3.0 IP) No-Hitter (non-S Hitting for the co	Ilker Powell (5.0 IP), Adam Laskey (, Luis Angel Rodriguez (3.0 IP), Gregori Montano (1.0 9 innings) Tim Spooneybarger (1.0 ycle Jerrod Wong, slam. Andy Garriola Parker Chavers Jefferson Rojas Jefferson Rojas Kevin Alcantara Kevin Alcantara	(2.0 IP), & Jake Reindl (2.0 IP), May IP), Angel Hernandez (1.0 IP), & Alfredo Zarraga (1.0 hty (5.0 IP) July 23, 2023 vs. Colum D IP) & Christian Parra (6.0 IP), July June 6, 1999 at Lynchburg (5-6, 2 2 	IP), July 17, 2022 vs. Fayetteville bia (Rain-shortened) 23, 2000 at Frederick 28, 38, HR, 4 R, 4 RBI) v Taylor of Fayetteville) v Taylor of Sayetteville) v Taylor of Sayette
Wa Tyler Schlaffer (3.0 IP) No-Hitter (non-S Hitting for the co	Ilker Powell (5.0 IP), Adam Laskey (), Luis Angel Rodriguez (3.0 IP), Gregori Montano (1.0 9 innings) Tim Spooneybarger (1.0 ycle Jerrod Wong, slam Andy Garriola Parker Chavers Jefferson Rojas Jefferson Rojas Jefferson Rojas Pedro Ramirez Cristian Hernandez Moises Ballesteros Andy Garriola Kevin Alcantara Kevin Alcantara	(2.0 IP), & Jake Reindl (2.0 IP), May DIP), Angel Hernandez (1.0 IP), & Alfredo Zarraga (1.0 hty (5.0 IP) July 23, 2023 vs. Colum D IP) & Christian Parra (6.0 IP), July June 6, 1999 at Lynchburg (5-6, 2 2 	IP), July 17, 2022 vs. Fayetteville bia (Rain-shortened) 23, 2000 at Frederick 28, 38, HR, 4 R, 4 RBI) 28, 38, HR, 4 R, 4 RBI) 29, 38, HR, 4 R, 4 RBI) 20, 38, HR, 4 R, 4 RBI 20, 38, HR, 4 RBI 20, 39, HR, 4 RBI 20, 38, HR, 4 RBI 20, 39, HR, 4 RBI 20, 39, HR, 4 RBI 20, 39, HR, 4 RBI 20, 39, HR, 4 RBI 20, 40, 40, 40, 40, 40, 40, 40, 40, 40, 4
Wa Tyler Schlaffer (3.0 IP) No-Hitter (non-S Hitting for the co	Ilker Powell (5.0 IP), Adam Laskey (, Luis Angel Rodriguez (3.0 IP), Gregori Montano (1.0 9 innings) Tim Spooneybarger (1.0 ycle Jerrod Wong, slam. Andy Garriola. Parker Chavers Jefferson Rojas Jefferson Rojas Pedro Ramirez Cristian Hernandez. Moises Ballesteros Andy Garriola. Kevin Alcantara Kevin Alcantara Kevin Alcantara Kevin Alcantara Kevin Alcantara Kevin Alcantara Kevin Alcantara Kevin Alcantara Kevin Alcantara Kevin Alcantara	(2.0 IP), & Jake Reindl (2.0 IP), May DIP), Angel Hernandez (1.0 IP), & Alfredo Zarraga (1.0 hty (5.0 IP) July 23, 2023 vs. Colum D IP) & Christian Parra (6.0 IP), July June 6, 1999 at Lynchburg (5-6, 2 2 	IP), July 17, 2022 vs. Fayetteville bia (Rain-shortened) 23, 2000 at Frederick 28, 38, HR, 4 R, 4 RBI) Taylor of Fayetteville) Taylor of Fayetteville) Divarez of Columbia) en Murphy of Augusta) Tulloch of Lynchburg) everino of Charleston) Sarcia III of Charleston) Rodriguez of Augusta) Muroz of Charleston) Jimenez of Charleston)
Wa Tyler Schlaffer (3.0 IP) No-Hitter (non-S Hitting for the co	Ilker Powell (5.0 IP), Adam Laskey (, Luis Angel Rodriguez (3.0 IP), Gregori Montano (1.0 9 innings) Tim Spooneybarger (1.0 ycle Jerrod Wong, slam Andy Garriola Parker Chavers Jefferson Rojas Pedro Ramirez. Cristian Hernandez Moises Ballesteros Andy Garriola Kevin Alcantara Kevin Alcantara Kevin Alcantara Kevin Alcantara Kevin Made	(2.0 IP), & Jake Reindl (2.0 IP), May DIP), Angel Hernandez (1.0 IP), & Alfredo Zarraga (1.0 hty (5.0 IP) July 23, 2023 vs. Colum D IP) & Christian Parra (6.0 IP), July June 6, 1999 at Lynchburg (5-6, 2 2 	IP), July 17, 2022 vs. Fayetteville bia (Rain-shortened) 23, 2000 at Frederick 28, 38, HR, 4 R, 4 RBI) Values of Fayetteville) values of Fredericksburg) values of Fredericksburg) values of Columbia) en Murphy of Augusta) n Tulloch of Lynchburg) everino of Charleston) Garcia III of Charleston) Garcia III of Charleston) r Munoz of Charleston) in munoz of Charleston) n Rodriguez of Augusta) r Munoz of Charleston) n Brecht of Charleston)
Wa Tyler Schlaffer (3.0 IP) No-Hitter (non-S Hitting for the co	Ilker Powell (5.0 IP), Adam Laskey (, Luis Angel Rodriguez (3.0 IP), Gregori Montano (1.0 9 innings) Tim Spooneybarger (1.0 ycle Jerrod Wong, slam. Andy Garriola Parker Chavers Jefferson Rojas Jefferson Rojas Jefferson Rojas Jefferson Rojas Slefterson Rojas Jefferson Rojas Slefterson Rojas Kevin Alcantara Kevin Alcantara	(2.0 IP), & Jake Reindl (2.0 IP), May IP), Angel Hernandez (1.0 IP), & Alfredo Zarraga (1.0 hty (5.0 IP) July 23, 2023 vs. Colum D IP) & Christian Parra (6.0 IP), July June 6, 1999 at Lynchburg (5-6, 2 2 	IP), July 17, 2022 vs. Fayetteville bia (Rain-shortened) 23, 2000 at Frederick 28, 38, HR, 4 R, 4 RBI) 29, 38, HR, 4 R, 4 RBI) 20, 30, 30, 40, 40, 40, 40, 40, 40, 40, 40, 40, 4
Wa Tyler Schlaffer (3.0 IP) No-Hitter (non-S Hitting for the co	Ilker Powell (5.0 IP), Adam Laskey (, Luis Angel Rodriguez (3.0 IP), Gregori Montano (1.0 9 innings) Tim Spooneybarger (1.0 ycle Jerrod Wong, slam. Andy Garriola Parker Chavers Jefferson Rojas Jefferson Rojas Jefferson Rojas Jefferson Rojas Slefferson Rojas Jefferson Rojas Kevin Alcantara Kevin Alcantara	(2.0 IP), & Jake Reindl (2.0 IP), May DIP), Angel Hernandez (1.0 IP), & Alfredo Zarraga (1.0 hty (5.0 IP) July 23, 2023 vs. Colum D IP) & Christian Parra (6.0 IP), July June 6, 1999 at Lynchburg (5-6, 2 2 August 11, 2023 (off Jose August 8, 2023 (off Andrew July 27, 2023 (off Kevin Rodrig July 7, 2023 (off Korins July 7, 2023 (off Karcus July 7, 2023 (off Kikto S September 4, 2023 (off Kikto S September 4, 2022 (off Rainiery May 12, 2022 (off Rainiery May 12, 2022 (off Gent May 12, 2022 (off Gent May 12, 2021 (off of Patrick Smith of Col) September 7, 2021 (off of Ber August 3, 2021 (off of Patrick Smith of Col) June 29, 2019 (off of Austin	IP), July 17, 2022 vs. Fayetteville bia (Rain-shortened) 23, 2000 at Frederick 28, 38, HR, 4 R, 4 RBI) 29, 38, HR, 4 R, 4 RBI) 20, 30, 30, 40, 40, 40, 40, 40, 40, 40, 40, 40, 4
Wa Tyler Schlaffer (3.0 IP) No-Hitter (non-S Hitting for the co	Ilker Powell (5.0 IP), Adam Laskey (, Luis Angel Rodriguez (3.0 IP), Gregori Montano (1.0 9 innings) Tim Spooneybarger (1.0 ycle Jerrod Wong, slam Andy Garriola Parker Chavers Jefferson Rojas Jefferson Rojas Jefferson Rojas Pedro Ramirez Cristian Hernandez Moises Ballesteros Andy Garriola Kevin Alcantara Kevin Alcantara Kevin Alcantara Ethan Hearn Kevin Made Jonathan Sierra Miguel Amaya D.J. Wilson	(2.0 IP), & Jake Reindl (2.0 IP), May IP), Angel Hernandez (1.0 IP), & Alfredo Zarraga (1.0 hty (5.0 IP) July 23, 2023 vs. Colum D IP) & Christian Parra (6.0 IP), July June 6, 1999 at Lynchburg (5-6, 2 2 	IP), July 17, 2022 vs. Fayetteville bia (Rain-shortened) 23, 2000 at Frederick 28, 38, HR, 4 R, 4 RBI) 28, 38, HR, 4 R, 4 RBI) 29, 38, HR, 4 R, 4 RBI) 20, 39, HR, 4 RBI 20, 40, HR, 4 RBI
Wa Tyler Schlaffer (3.0 IP) No-Hitter (non-S Hitting for the co	Ilker Powell (5.0 IP), Adam Laskey (, Luis Angel Rodriguez (3.0 IP), Gregori Montano (1.0 9 innings) Tim Spooneybarger (1.0 ycle Jerrod Wong, slam. Andy Garriola. Parker Chavers Jefferson Rojas Jefferson Rojas Pedro Ramirez Cristian Hernandez. Moises Ballesteros Andy Garriola. Kevin Alcantara Kevin Made Jonathan Sierra Miguel Amaya D.J. Wilson. Tyler Alamo (walk-off).	(2.0 IP), & Jake Reindl (2.0 IP), May DIP), Angel Hernandez (1.0 IP), & Alfredo Zarraga (1.0 hty (5.0 IP) July 23, 2023 vs. Colum D IP) & Christian Parra (6.0 IP), July June 6, 1999 at Lynchburg (5-6, 2 2 	IP), July 17, 2022 vs. Fayetteville bia (Rain-shortened) 23, 2000 at Frederick 28, 38, HR, 4 R, 4 RBI) 29, 38, HR, 4 R, 4 RBI) 20, 30, 30, 40, 40, 40, 40, 40, 40, 40, 40, 40, 4
Wa Tyler Schlaffer (3.0 IP) No-Hitter (non-S Hitting for the co	Ilker Powell (5.0 IP), Adam Laskey (, Luis Angel Rodriguez (3.0 IP), Gregori Montano (1.0 9 innings) Tim Spooneybarger (1.0 ycle Jerrod Wong, slam. Andy Garriola Parker Chavers Jefferson Rojas Jefferson Rojas Jefferson Rojas Jefferson Rojas Cristian Hernandez Kevin Alcantara Kevin Made Jonathan Sierra Miguel Amaya D.J. Wilson Tyler Alamo (walk-off) Andruw Monasterio Jesse Hodges	(2.0 IP), & Jake Reindl (2.0 IP), May DIP), Angel Hernandez (1.0 IP), & Alfredo Zarraga (1.0 hty (5.0 IP) July 23, 2023 vs. Colum D IP) & Christian Parra (6.0 IP), July June 6, 1999 at Lynchburg (5-6, 2 2 August 11, 2023 (off Jose August 8, 2023 (off Andrew July 27, 2023 (off Kevin Rodrig July 18, 2023 (off Marcus July 18, 2023 (off Kikito S September 4, 2022 (off Rainiery May 12, 2022 (off Rainiery May 12, 2022 (off Rainiery May 12, 2022 (off Of Patrick Smith of Col September 7, 2021 (off of Patrick Smith of Col June 29, 2019 (off of Humberto Cast July 28, 2017 (off of Justin July 28, 2017 (off of Justin July 31, 2018 (off of Justin July 31, 2018 (off of Justin July 31, 2017 (off of Justin July 31, 2017 (off of Justin	IP), July 17, 2022 vs. Fayetteville bia (Rain-shortened) 23, 2000 at Frederick 28, 38, HR, 4 R, 4 RBI) 28, 38, HR, 4 R, 4 RBI) 29, 30, 40, 40, 40, 40, 40, 40, 40, 40, 40, 4
Wa Tyler Schlaffer (3.0 IP) No-Hitter (non-S Hitting for the co	Ilker Powell (5.0 IP), Adam Laskey (, Luis Angel Rodriguez (3.0 IP), Gregori Montano (1.0 9 innings) Tim Spooneybarger (1.0 ycle Jerrod Wong, slam Andy Garriola Parker Chavers Jefferson Rojas Jefferson Rojas Jefferson Rojas Pedro Ramirez Cristian Hernandez Moises Ballesteros Andy Garriola Kevin Alcantara Kevin Alcantara D.J. Wilson Tyler Alamo (walk-off) Andruw Monasterio Jesse Hodges Eloy Jimenez	(2.0 IP), & Jake Reindl (2.0 IP), May DIP), Angel Hernandez (1.0 IP), & Alfredo Zarraga (1.0 hty (5.0 IP) July 23, 2023 vs. Colum D IP) & Christian Parra (6.0 IP), July June 6, 1999 at Lynchburg (5-6, 2 2 August 11, 2023 (off Jose August 8, 2023 (off Andrew July 27, 2023 (off Kevin Rodrig July 18, 2023 (off Marcus July 7, 2023 (off Korin Rodrig May 13, 2023 (off Kalkito S September 14, 2023 (off Kalinery July 27, 2022 (off Rainiery May 12, 2022 (off Rainiery May 12, 2022 (off Bainiery May 12, 2022 (off Gainery July 27, 2019 (off of Antonio September 11, 2021 (off of Austin June 27, 2019 (off of Humberto Cast May 29, 2018 (off of Mike Morri July 18, 2017 (off of Justin May 25, 2017 (off of Luis Marti	IP), July 17, 2022 vs. Fayetteville bia (Rain-shortened) 23, 2000 at Frederick 28, 38, HR, 4 R, 4 RBI) 29, 38, HR, 4 R, 4 RBI) 20, 30, 30, 40, 40, 40, 40, 40, 40, 40, 40, 40, 4
Wa Tyler Schlaffer (3.0 IP) No-Hitter (non-S Hitting for the co	Ilker Powell (5.0 IP), Adam Laskey (), Luis Angel Rodriguez (3.0 IP), Gregori Montano (1.0 9 innings) Tim Spooneybarger (1.0 ycle Jerrod Wong, slam Andy Garriola. Parker Chavers Jefferson Rojas Jefferson Rojas Jefferson Rojas Pedro Ramirez Cristian Hernandez Moises Ballesteros Andy Garriola. Kevin Alcantara Kevin Alcantara D.J. Wilson. Tyler Alamo (walk-off). Andruw Monasterio Jesse Hodges Eloy Jimenez. Yasiel Balaguert.	(2.0 IP), & Jake Reindl (2.0 IP), May DIP), Angel Hernandez (1.0 IP), & Alfredo Zarraga (1.0 hty (5.0 IP) July 23, 2023 vs. Colum D IP) & Christian Parra (6.0 IP), July June 6, 1999 at Lynchburg (5-6, 2 2 August 11, 2023 (off Jose August 8, 2023 (off Andrew July 27, 2023 (off Kevin Rodrig July 18, 2023 (off Marcus July 18, 2023 (off Adrew May 13, 2023 (off Kikito S September 4, 2022 (off Rainiery July 27, 2022 (off Rainiery May 12, 2022 (off Galtiery May 12, 2022 (off Antonio September 7, 2021 (off of Ber August 3, 2021 (off of Patrick Smith of Colu June 27, 2019 (off of Humberto Cast June 27, 2019 (off of Humberto Cast May 29, 2018 (off of Mike Morri July 31st, 2018 (off of Justin May 28, 2017 (off of Justin May 28, 2017 (off of Luis Marti May 18, 2016 (off of Thad Lov	IP), July 17, 2022 vs. Fayetteville bia (Rain-shortened) 23, 2000 at Frederick 28, 38, HR, 4 R, 4 RBI)
Wa Tyler Schlaffer (3.0 IP) No-Hitter (non-S Hitting for the co	Ilker Powell (5.0 IP), Adam Laskey (), Luis Angel Rodriguez (3.0 IP), Gregori Montano (1.0 9 innings) Tim Spooneybarger (1.0 ycle Jerrod Wong, slam. Andy Garriola. Parker Chavers Jefferson Rojas Jefferson Rojas Pedro Ramirez. Cristian Hernandez. Moises Ballesteros Andy Garriola. Kevin Alcantara Kevin Alcantara Kevin Alcantara Kevin Alcantara Kevin Alcantara Kevin Alcantara Kevin Made Jonathan Sierra Miguel Amaya D.J. Wilson. Tyler Alamo (walk-off) Andruw Monasterio Jesse Hodges Eloy Jimenez. Yasiel Balaguert. Cael Brockmeyer.	(2.0 IP), & Jake Reindl (2.0 IP), May DIP), Angel Hernandez (1.0 IP), & Alfredo Zarraga (1.0 hty (5.0 IP) July 23, 2023 vs. Colum DIP) & Christian Parra (6.0 IP), July June 6, 1999 at Lynchburg (5-6, 2 2 August 11, 2023 (off Aorew July 27, 2023 (off Marcus July 27, 2023 (off Marcus July 18, 2023 (off Marcus July 18, 2023 (off Adam April 14, 2023 (off Zacl April 7, 2023 (off Kikito S September 4, 2022 (off Rainiery May 13, 2023 (off Adam April 14, 2023 (off Adam April 7, 2022 (off Rainiery May 12, 2022 (off Alfrainiery May 12, 2022 (off Antonio September 7, 2021 (off of Mike Morri June 27, 2019 (off of Humberto Cast May 29, 2018 (off of Mike Morri July 31st, 2018 (off of Inad Loo July 18, 2017 (off of Justin May 18, 2016 (off of Thad Loo July 21, 2015 (off of Ka	IP), July 17, 2022 vs. Fayetteville bia (Rain-shortened) 23, 2000 at Frederick 28, 38, HR, 4 R, 4 RBI) 28, 38, HR, 4 R, 4 RBI) 7 aylor of Fayetteville) 7 aylor of Fayetteville) 7 aylor of Fayetteville) 10 Jorarez of Columbia 10 Olivarez of Columbia 10 Olivarez of Columbia 10 and Murphy of Augusta) 11 Uloch of Lynchburg) 10 action of Charleston 10 action of Charleston 10 action of Charleston 10 moz of Charleston 10 moz of Charleston 10 miston of Fayetteville) 10 miston of Fayetteville 10 and fayetteville 10 and fayetteville 10 miston of Fayetteville 10 miston Salem 10 action Salem 10 action Salem
Wa Tyler Schlaffer (3.0 IP) No-Hitter (non-S Hitting for the co	Ilker Powell (5.0 IP), Adam Laskey (), Luis Angel Rodriguez (3.0 IP), Gregori Montano (1.0 9 innings) Tim Spooneybarger (1.0 ycle Jerrod Wong, slam Andy Garriola Parker Chavers Jefferson Rojas Jefferson Rojas Jefferson Rojas Jefferson Rojas Cristian Hernandez Kevin Alcantara Kevin Alcantara Ethan Hearn Kevin Made Jonathan Sierra Miguel Amaya D.J. Wilson Tyler Alamo (walk-off) Andruw Monasterio Jesse Hodges Eloy Jimenez Yasiel Balaguert Cael Brockmeyer Ryan Cordell	(2.0 IP), & Jake Reindl (2.0 IP), May IP), Angel Hernandez (1.0 IP), & Alfredo Zarraga (1.0 hty (5.0 IP) July 23, 2023 vs. Colum D IP) & Christian Parra (6.0 IP), July June 6, 1999 at Lynchburg (5-6, 2 2 	IP), July 17, 2022 vs. Fayetteville bia (Rain-shortened) 23, 2000 at Frederick 28, 38, HR, 4 R, 4 RBI) 28, 38, HR, 4 R, 4 RBI) 29, 3000 at Fredericks 20, 38, HR, 4 R, 4 RBI 20, 30, 40, 40, 40, 40, 40, 40, 40, 40, 40, 4
Wa Tyler Schlaffer (3.0 IP) No-Hitter (non-S Hitting for the co	Ilker Powell (5.0 IP), Adam Laskey (, Luis Angel Rodriguez (3.0 IP), Gregori Montano (1.0 9 innings) Tim Spooneybarger (1.0 ycle Jerrod Wong, slam. Andy Garriola Parker Chavers Jefferson Rojas Jefferson Rojas Jefferson Rojas Pedro Ramirez Cristian Hernandez Moises Ballesteros Andy Garriola Kevin Alcantara Kevin Alcantara Ethan Hearn Kevin Made Jonathan Sierra Miguel Amaya D.J. Wilson Tyler Alamo (walk-off) Andruw Monasterio Jesse Hodges Eloy Jimenez. Yasiel Balaguert. Cael Brockmeyer Ryan Cordell Lewis Brinson	(2.0 IP), & Jake Reindl (2.0 IP), May DIP), Angel Hernandez (1.0 IP), & Alfredo Zarraga (1.0 hty (5.0 IP) July 23, 2023 vs. Colum D IP) & Christian Parra (6.0 IP), July June 6, 1999 at Lynchburg (5-6, 2 2 August 11, 2023 (off Jose August 8, 2023 (off Andrew July 27, 2023 (off Kevin Rodrig July 18, 2023 (off Marcus July 7, 2023 (off Kevin Rodrig May 13, 2023 (off Kaltito S September 4, 2022 (off Rainiery May 12, 2022 (off Rainiery May 12, 2022 (off G Patrick Smith of Col September 11, 2021 (off of Austin 1 June 27, 2019 (off of Humberto Cast May 29, 2018 (off of Martin July 18, 2017 (off of Justin May 25, 2017 (off of Luis Marti May 18, 2014 (off of Justin May 18, 2014 (off of Kaltin May 18, 2014 (off of Kaltin May 29, 2014 (off of Luis Marti May 18, 2014 (off of Kaltin May 20, 2014 (off of Kaltin) Juny 30, 2014 (off of Kaltin)	IP), July 17, 2022 vs. Fayetteville bia (Rain-shortened) 23, 2000 at Frederick 28, 38, HR, 4 R, 4 RBI) 29, 38, HR, 4 R, 4 RBI) 20, 30, 30, 40, 40, 40, 40, 40, 40, 40, 40, 40, 4
Wa Tyler Schlaffer (3.0 IP) No-Hitter (non-S Hitting for the co	Ilker Powell (5.0 IP), Adam Laskey (), Luis Angel Rodriguez (3.0 IP), Gregori Montano (1.0 9 innings) Tim Spooneybarger (1.0 ycle Jerrod Wong, slam Andy Garriola Parker Chavers Jefferson Rojas Jefferson Rojas Jefferson Rojas Pedro Ramirez Cristian Hernandez Moises Ballesteros Andy Garriola Kevin Alcantara Kevin Alcantara Kevin Alcantara Ethan Hearn Kevin Alcantara Ethan Hearn Kevin Made Jonathan Sierra Miguel Amaya D.J. Wilson Tyler Alamo (walk-off) Andruw Monasterio Jesse Hodges Eloy Jimenez Yasiel Balaguert Cael Brockmeyer Ryan Cordell Lewis Brinson Hanser Alberto	(2.0 IP), & Jake Reindl (2.0 IP), May DIP), Angel Hernandez (1.0 IP), & Alfredo Zarraga (1.0 hty (5.0 IP) July 23, 2023 vs. Colum D IP) & Christian Parra (6.0 IP), July June 6, 1999 at Lynchburg (5-6, 2 2 August 11, 2023 (off Jose August 8, 2023 (off Andrew July 27, 2023 (off Kevin Rodrig July 18, 2023 (off Marcus July 17, 2023 (off Marcus May 13, 2023 (off Kikito S September 11, 2023 (off Kikito S September 11, 2021 (off of Autonio September 11, 2021 (off of Autonio September 12, 2021 (off of Ber August 3, 2021 (off of Patrick Smith of Colu July 27, 2023 (off f Autonio September 12, 2019 (off of Autonio September 12, 2019 (off of Autonio June 29, 2018 (off of Mike Morri July 31st, 2018 (off of Justin May 18, 2016 (off of Inal Autonio May 18, 2016 (off of Autonio July 30, 2014 (off of Ale July 30, 2014 (off of Ale July 30, 2014 (off of Lis May 19, 2014 (off of Lis	IP), July 17, 2022 vs. Fayetteville bia (Rain-shortened) 23, 2000 at Frederick 28, 38, HR, 4 R, 4 RBI)
Wa Tyler Schlaffer (3.0 IP) No-Hitter (non-S Hitting for the co	Ilker Powell (5.0 IP), Adam Laskey (), Luis Angel Rodriguez (3.0 IP), Gregori Montano (1.0 9 innings)	(2.0 IP), & Jake Reindl (2.0 IP), May DIP), Angel Hernandez (1.0 IP), & Alfredo Zarraga (1.0 hty (5.0 IP) July 23, 2023 vs. Colum D IP) & Christian Parra (6.0 IP), July June 6, 1999 at Lynchburg (5-6, 2 2 August 11, 2023 (off Jose August 8, 2023 (off Andrew July 27, 2023 (off Kevin Rodrig July 18, 2023 (off Marcus July 7, 2023 (off Koren April 14, 2023 (off Zacl April 14, 2023 (off Zacl April 14, 2023 (off Kainery May 12, 2022 (off Rainery May 12, 2022 (off Rainery May 12, 2022 (off Adren May 12, 2022 (off Adren July 27, 2021 (off of Patrick Smith of Col September 11, 2021 (off of Austin I June 27, 2019 (off of Humberto Cast May 29, 2018 (off of Marti July 18, 2017 (off of Justin May 25, 2017 (off of Luis Marti May 18, 2014 (off of Marti May 18, 2014 (off of Kaiya) July 30, 2014 (off of Kaiya)	IP), July 17, 2022 vs. Fayetteville bia (Rain-shortened) 23, 2000 at Frederick 2B, 3B, HR, 4 R, 4 RBI) Taylor of Fayetteville) Taylor of Fayetteville) Taylor of Fayetteville) Taylor of Fayetteville) Olivarez of Columbia) en Murphy of Augusta) Tulloch of Lynchburg) everino of Charleston) Garcia III of Charleston) Rodriguez of Augusta) r Munoz of Charleston) Barcia III of Charleston) Barcia III of Charleston) Barcia III of Charleston) Barcia Charleston) Barcia Of Charleston) Imenez of Charleston) Imenez of Charleston) Barcia fayetteville) tellanos of Fayetteville) son of Winston-Salem) Palumbo of Down East) Ferrell of Buies Creek) nez of Winston-Salem) evin McAvoy of Salem) x Wilson of Lynchburg) In Norfork of Potomac) Santos of Wilmington) ayton Cook of Carolina)

RECORD BOOKS | CAREER RECORDS

Drastan Back	August 5, 2013 (off of Zach Clark of Frederick)
	August 30, 2009 (off of Brett Jacobson of Frederick)
	July 2, 2009 (off of Casey Kelly of Salem)
	July 9, 2008 (off of Jason Dominguez of Salem)
	June 20, 2008 (off of Daniel Mosokos of Lynchburg)
	June 2, 2008 (off of Isreal Chirino of Winston-Salem)
	April 20, 2008 (off of Jeanmar Gomez of Kinston)
Isaiah Ka'aihue	June 20, 2007 (off of David Hernandez of Frederick)
Roberto Alvarez	May 31, 2007 (off of Ryan Ouellette of Frederick)
Quentin Davis	May 13, 2007 (off of David Hernandez of Frederick)
Clint Sammons	August 26, 2006 (off of Manny Basilio of Frederick)
Mark Jurich	August 18, 2006 (off of Trent Baysinger of Frederick)
Diory Hernandez	July 30, 2006 (off of Kyle Bloom of Lynchburg)
Matt Young	May 28, 2006 (off of Mathew Goodson of Wilmington)
Jarrod Saltalamacchia	August 5, 2005 (off of Jonathan Beltre of Salem)
Gregor Blanco	August 27, 2004 (off of Terry Caughey of Frederick)
Ben Thomas	
Adam LaRoche	
Jeff Rodriguez	August 9, 2001 (off of Greg Dukeman of Lynchburg)
	July 27, 2001 (off of Ryan Price of Salem)
	June 15, 2001 (off of Terry Plank of Frederick)
	June 3, 2001 (off of Eric Fisher of Winston-Salem)
	May 29, 2001 (off of Ryan Price of Salem)
8	April 7, 2001 (off of Jeff Bajenaru of Winston-Salem)
	September 3, 1999 (off of Rick Gonzales of Potomac)
Nyali Letti	August 20, 1999 (OII OI Kai Fleenian OI Willston-Saleni)





JULIO MI

ANTIAGO MILL

ODALYS PL

THE MORG

JUAN RODRIGUE

CAROLINA

LEAGUE

Allas

GERLIN ROSA

ALLX AYALA JR CHRISTOPHER BARETI LOWIN BARRAGAN BRYAN BROECKER ESTANLI CASTILLO NERALDO CATALINA

JETT HAKANSON CADE HALEMANU SEAN HARNEY

The Charleston RiverDogs continued their reign on the Carolina League with their third straight championship in 2023. Charleston beat Myrtle Beach in the South Division Championship in three games before sweeping Down East in two games for the championship. It was the first time in Carolina League history that a team had won three championships in a row, and the first time in Minor League Baseball since the Midland RockHounds won four straight Texas League titles from 2014 to 2017.

MyrtleBeachPelicans.com

LEAGUE INFORMATION



MINOR LEAGUE BASEBALL

9550 16th St North St. Petersburg, FL 33716 Phone: (336) 691-9030 Fax: (336) 464-2737 Email: communications@MiLB.com Website: www.MiLB.com

LEAGUE FRONT OFFICE

DIRECTOR, HUMAN RESOURCES Tara Thornton
SENIOR VP, BASEBALL & BUSINESS OPERATIONSTim Brunswick
SENIOR DIRECTOR, COMMUNICATION Jeff Lantz
SENIOR VP, DIGITAL STRATEGY & BUSINESS DEVELOPMENT

CAROLINA LEAGUE

NORTH DIVISION







THE ENTS

RED SOX



SOUTH DIVISION













Years of Operation	
Schedule	
Opening Date	April 5, 2024
Closing Date	
_	MLB Advanced Media, L.P.
	75 Ninth Avenue, 5th Floor, New York, NY 10011

After the 2021 season operating under the "Low-A East" name, the Carolina League title returned to Minor League Baseball in 2022. During the 2021 season, the leagues had regional names while the rights to the use of the historic league names were in the process of being acquired by MLB.

FORMER CAROLINA LEAGUE INFO (1945-2020)

Years of Operation	
Schedule	
Roster Limit	25 active, 35 under control
Playoff Format Winners of each half fro	m each division qualify for the postseason
<u>Divisional Playoffs:</u> Champions from each half in either division play a best-of-5 Divisional Series	
<u>Mills Cup Championship:</u> Divisional Series winners play best-of-5 series	
Wild Card In the event the same team wins both half championships, a wild-card team qualifies for the postseason based on best second-half record behind the first-place finisher	

ALL-TIME LEAGUE CLUB NICKNAMES

Augusta	Macon Peaches
Carolina	Mudcats2012-present
Charleston	Royals
Columbia	Savannah Cardinals1984-1995 Savannah Sand Gnats .1996-2015 Fireflies2016-present
Delmarva	Sumter Flyers
Fayetteville/Buies	Creek/Fayetteville Athletics
Fredericksburg	Nationals2020-present
Kannapolis	Intimidators2001-2019 Cannon Ballers2020-present
Kinston/Down Eas	t Eagles 1956-57, 62-72, 78-81, 86 Expos 1974 Blue Jays 1982-85 Indians
Lynchburg	White Sox
Myrtle Beach	Pelicans1999-present

Rebels	
Pirates	
Redbirds	
Buccaneers	
Avalanche	1995-2008
Red Sox	2009-present

)PPONENTS

CAROLINA LEAGUE QUICK REFERENCE GUIDE

LYNCHBURG HILLCATS

3180 Fort Avenue Lynchburg, VA 24501 Ph: (434) 528-1144 Fax: (434) 846-0768 Media Contact: Jason Prill



CAROLINA MUDCATS

1501 NC Highway 39, PO Drawer 1218 Zebulon, NC 27597 Ph: (919) 269-2287 Fax: (919) 269-4910 Media Contact: mudcatsradio@GoMudcats.com



FREDERICKSBURG NATIONALS

601 Caroline St. 1st Floor, Fredericksburg, VA 22401 Ph: (540) 858-4242 Fax: (540) 858-4242 Media Contact: Eric Bach (540) 858-4242



DOWN EAST WOOD DUCKS 400 East Grainger Avenue Kinston, NC 28501 Ph: (252) 686-5154 Fax: (252) 686-5168



DownFast Wood Ducks

SALEM RED SOX

1004 Texas Street Salem, VA 24153 Ph: (540) 389-3333 Fax: (540) 389-9710



MYRTLE BEACH PELICANS

1251 21st Avenue North Myrtle Beach, SC 29577 Ph: (843) 918-6080 Fax: (843) 918-6029 Media Contact: Sam Weiderhaft (843) 918-6080 Media@MyrtleBeachPelicans.com



KANNAPOLIS CANNON BALLERS 250 W B St. Kannapolis. NC 28081 Ph: (704) 932-3267 Fax: (704) 938-7040 Media Contact: Dan Helotie dhelotie@kcballers.com



AUGUSTA GREENJACKETS

187 Railroad Ave North Augusta, SC 29841 Phone: (803) 349-9467 Fax: (803) 349-9434



FAYETTEVILLE WOODPECKERS

225 Ray Ave Suite 165, Fayetteville, N.C., 28301 Ph: (910) 339-1989 Media Contact: Andrew Chapman (910) 339-1989 achapman@astros.com

CHARLESTON RIVERDOGS

360 Fishburne St.

Charleston, SC 29403 Ph: (843) 723-7241 Fax: (843) 723-2641 Media Contact: Jason Kempf (920) 960-6919 jkempf@riverdogs.com



COLUMBIA FIREFLIES

1640 Freed St. Columbia, SC 29201 Phone: (803) 726-4487 Fax: (803) 726-3126 Media Contact: John Kocsis Jr. (803) 888-3040 jkocsis@columbiafireflies.com





2024 MEDIA GUIDE 113

AUGUSTA GREENJACKETS

187 Railroad Ave North Augusta, SC 29841 Phone: (803)-349-9467 Website: milb.com/augusta



TEAM INFORMATION & PERSONNEL

	Jeff Eiseman Tom Denlinger
-	Wynston Sawyer
Pitching Coach	Elvin Nina
Hitting Coach	Einar Diaz
Coach	Connor Justus
Affiliation	Atlanta Braves (2021-pres)
History in Carolina League	
2023 Record	63-68 (5th in South Division)
	. ,
Ballpark	SRP Park (cap. 4,782)

Field dimensions...... LF-330, CF-395, RF-318 Last playoff appearance...2019 (lost South Atlantic League semi-finals)

Distance from Myrtle Beach to Augusta......224 miles



PELICANS vs. AUGUSTA SERIES HISTORY

Games played	
Season Series Record	
All-Time Record	42-36
Winning %	
2023 vs. Augusta	15-9
Best record vs. Augusta	15-9 (2023)
Worst record vs. Augusta	13-17 (2021)

<u>PELICANS vs.</u> <u>GREENJACKETS</u> 2024 SEASON SERIES

At Myrtle Beach

May 7 (Tues)7:	05
May 8 (Wed)7:	05
May 9 (Thurs)7:	05
May 10 (Fri)7:	05
May 11 (Sat)6:	05
May 12 (Sun)6:	05

July 23 (Tues)	7:05
July 24 (Wed)	7:05
July 25 (Thurs)	7:05
July 26 (Fri)	7:05
July 27 (Sat)	6:35
July 28 (Sun)	6:35

At Augusta

June 4	(Tues)	7:05
June 5	(Wed)	7:05
June 6	(Thurs)	7:05
June 7	(Fri)	7:05
June 8	(Sat)	6:05
June 9	(Sun)	1:35

CAROLINA MUDCATS

1501 NC 39 Hwy Zebulon, NC 27597 Phone: (919) 269-2287 Website: milb.com/carolina-mudcats



TEAM INFORMATION & PERSONNEL

General Manager Eric Gardner General Manager David Lawrence
General Manager
ManagerNick Stanley
Pitching CoachMichael O'Neal
Hitting CoachAustin Turner
CoachLiu Rodriguez
Affiliation Milwaukee Brewers (2017)
History in Carolina League
2023 Record 72-55 (1st in North Division)
Ballpark
Field dimensions LF-330, CF-400, RF-309
Last playoff appearance 2023 (lost North Division title)
League Titles 1995, 2003
Distance from Myrtle Beach to Zebulon189 miles

PELICANS vs. CAROLINA SERIES HISTORY

Games played	
Season Series Record	3-0
All-Time Record	
Winning %	
2023 vs. Carolina	
Best record vs. Carolina	16-4 (2013)
Worst record vs. Carolina	



At Myrtle Beach

No Games Scheduled

At Carolina

May 21 (Tues)	6:30
May 22 (Wed)	6:30
May 23 (Thurs)	6:30
May 24 (Fri)	6:30
May 25 (Sat)	6:30
May 26 (Sun)	1:00



COLUMBIA FIREFLIES KANSAS CITY ROYALS

1640 Freed St Columbia, SC 29201 Phone: (803)-726-4487 Website: milb.com/columbia



TEAM INFORMATION & PERSONNEL

President	Brad Shank
Chief Revenue Officer	Kevin Duplaga
Radio broadcaster	John Kocsis Jr.

Manager Jesus Azua	je
Pitching CoachJohn Habya	an
Hitting Coach Ari Adu	ut

	Kansas City Royals (2021)
History in Carolina League	2021-Present
2023 Record	66-65 (4th in South Division)

Ballpark	Segra Park (cap. 9,007)
Field dimensions	. LF-319, CF-400, RF-382
Last playoff appearance2008 (los	st Southern League title)

Distance from Myrtle Beach to Columbia152 miles



CAROLINA LEAGUE

PELICANS vs. COLUMBIA SERIES HISTORY

Games played	78
Season Series Record	6-4-3
All-Time Record	47-31
Winning %	667
2023 vs. Columbia	11-13
Best record vs. Columbia 20-10, 16-8 (202	1, 2022)
Worst record vs. Carolina 11-1	3 (2023)

PELICANS vs. FIREFLIES 2024 SEASON SERIES

At Myrtle Beach

June 11 (Tues)7:05
June 12 (Wed)7:05
June 13 (Thurs) 7:05
June 14 (Fri)7:05
June 15 (Sat)6:35
June 16 (Sun) 6:35
August 13 (Tues)7:05
August 14 (Wed)7:05
August 15 (Thurs) 7:05
August 16 (Fri) 7:05
August 17 (Sat)

<u>At Columbia</u>

August 18 (Sun) 6:35

April 9 (Tues)7:05
April 10 (Wed)7:05
April 11 (Thurs)7:05
April 12 (Fri)7:05
April 13 (Sat)6:05
April 14 (Sun)5:05
July 19 (Fri)7:05
July 20 (Sat)6:05
July 21 (Sun) 5:05

CHARLESTON RIVERDOGS

360 Fishburne St Charleston, SC 29403 Phone: (843) 723-7441 Fax: (843) 723-2641 Website: milb.com/charleston



TEAM INFORMATION & PERSONNEL

Chairman President General Manager Radio broadcaster	Jeff Goldklang Dave Echols
Manager Pitching Coach Hitting Coach Bench Coach	Levi Romero Brett Schneider
Affiliation History in Carolina League League Titles BallparkJose Field dimensions 2023 Record	

Distance from Myrtle Beach to Charleston 105 miles

PELICANS vs. CHARLESTON SERIES HISTORY

Games played Season Series Record All-Time Record Winning %	74
Season Series Record	
All-Time Record	34-40
Winning %	
2023 vs. Charleston	11-9
Best record vs. Charleston	11-9 (2023)
Worst record vs. Charleston	11-19 (2021)



PELICANS vs. RIVERDOGS 2024 SEASON SERIES

At Myrtle Beach

May 28 (Tues) 7:05 May 29 (Wed) 7:05 May 30 (Thurs) 7:05 May 31 (Fri) 7:05 June 1 (Sat) 6:05 June 2 (Sun) 6:05	5
July 1 (Mon)7:05 July 2 (Tues)7:05	

At Charleston

July 3 (Wed).....7:05

July 4 (Thurs)6:35
July 5 (Fri)7:05
July 5 (Fri)7:05 July 6 (Sat)6:05

August 20 (Tues)7:05	5
August 21 (Wed)7:05	5
August 22 (Thurs)7:05	5
August 23 (Fri)7:05	5
August 24 (Sat)6:05	5
August 25 (Sun)5:05	5



DELMARVA SHOREBIRDS BALTIMORE ORIOLES

6400 Hobbs Rd Salisbury, MD 21804 Phone: (410) 219-3112 Fax: (410) 219-9164 Website: milb.com/delmarva



TEAM INFORMATION & PERSONNEL

General Manager	Chris Bitters
Assistant General Manager	Jimmy Sweet
Radio broadcaster	Mitchell Speltz
Manager	Collin Woody
Pitching Coach	Andrew Sadoski
Hitting Coach	Christian Poulsen

Affiliation	Baltimore Orioles (1997)
History in Carolina League	2021-Present
League Titles	
BallparkArthur V	N. Perdue Stadium (cap. 5,200)
Field dimensions	
2023 Record	.56-74 (6th in North Division)

PELICANS vs. DELMARVA SERIES HISTORY

Games played	12
Season Series Record	2-0
All-Time Record	9-3
Winning %	
2023 vs. Delmarva	0-0
Best record vs. Delmarva	9-3 (2022)
Worst record vs. Delmarva	9-3 (2022)



PELICANS vs. SHOREBIRDS 2024 SEASON SERIES

At Myrtle Beach

No Games Scheduled

At Delmarva

July 30 (Tues)	7:05
July 31 (Wed)	7:05
August 1 (Thurs)	7:05
August 2 (Fri)	7:05
August 3 (Sat)	7:05
August 4 (Sun)	5:05



DOWN EAST WOOD DUCKS

TEXAS RANGERS

400 E Grainger Ave Kinston, NC 28502 Phone: (252) 686-5154 Fax: (252) 686-5168 Website: WoodDucksBaseball.com



TEAM INFORMATION & PERSONNEL

	General Manager	
	Manager Pitching Coach Hitting Coach	Carlos Maldonado
	Pitching Coach	Thomas St. Clair
	Hitting Coach	Brian Pozos
I		

Affiliation	Texas Rangers (2017)
History in Carolina League.	2017-Present
League titles	
Ballpark	Grainger Stadium (cap. 4,100)
Field dimensions	LF-335, CF-395, RF-335
Last playoff appearance	2023 (Lost in Champ.)
2023 Record	
* Co-Mills Cup Champ	pions with Lynchburg due to Hurricane Irma

Distance from Myrtle Beach to Kinston......158 miles

PELICANS vs. DOWN EAST SERIES HISTORY

Games played	86
Season Series Record	0-2-1
All-Time Record	42-44
Winning %	
2023 vs. Down East	2-4
Best record vs. Down East	15-9 (2018)
Worst record vs. Down East	4-13 (2019)

PELICANS vs. WOOD DUCKS 2024 SEASON SERIES

At Myrtle Beach

August 27 (Tues)7:05
August 28 (Wed)7:05
August 29 (Thurs)7:05
August 30 (Fri)7:05
August 31 (Sat) 6:35
September 1 (Sun)6:35

At Down East

August 6 (Tues)	6:30
August 7 (Wed)	6:30
August 8 (Thurs)	6:30
August 9 (Fri)	7:00
August 10 (Sat)	5:00
August 11 (Sun)	1:00

CAROINA LEAGUE



FAYETTEVILLE WOODPECKERS

225 Ray Ave Suite 165, Fayetteville, N.C., 28301 Phone: (910) 339-1989 Website: fayettevillewoodpeckers. com



TEAM INFORMATION & PERSONNEL

General Manager	Michelle Skinner
Coordinator, Broadcasting & CommsAndrew Cl	

Manager	Ricky Rivera
Pitching Coach	
Hitting Coach	Andrew Cresci

Affiliation	Houston Astros (2017)
History in Carolina League	2017-Present
League titles	
Ballpark	Segra Stadium (cap. 4,786)
	LF-319, CF-400, RF-300
Last playoff appearance	
2023 Record	60-72 (6th in South Div.)

Distance from Myrtle Beach to Fayetteville 118 miles



CAROLINA LEAGUE

PELICANS vs. FAYETTEVILLE SERIES HISTORY

Games played Season Series Record All-Time Record	95
Season Series Record	3-0-1
All-Time Record	56-49
Winning %	
2023 vs. Favetteville	
Best record vs. Fayetteville	11-1 (2023)
Worst record vs. Fayetteville	6-12 (2019)

PELICANS vs. WOODPECKERS 2024 SEASON SERIES

At Myrtle Beach

April 5 (Fri)	7:05
April 6 (Sat)	6:05
April 7 (Sun)	6:05
June 25 (Tues)	7:05
June 26 (Wed)	7:05
June 27 (Thurs)	7:05
June 28 (Fri)	7:05
June 29 (Sat)	6:35
June 30 (Sun)	6:35

At Fayetteville

September 2 (Mon)	4:05
September 4 (Wed)	6:35
September 5 (Thurs)	6:35
September 6 (Fri)	7:05
September 7 (Sat)	7:05
September 8 (Sun)	5:05



FREDERICKSBURG NATIONALS

WASHINGTON NATIONALS

42 Jackie Robinson Way Fredericksburg, VA 22401 Phone: (540) 858-4242 Website: milb.com/fredericksburg



TEAM INFORMATION & PERSONNEL

President/COORobert Weiss General ManagerRobert Perry BroadcasterEric Bach
Manager Jake Lowery Pitching Coach Justin Lord Hitting Coach Mike Habas Development Coach
Affiliation Washington Nationals (2020) History in Carolina League 2021-Present League titles C Ballpark C Field dimensions LF-326, CF-402, RF-327 Last playoff appearance 2022 (Lost in Div. championship) 2021 Record 65-63 (4th in North Div.)

Distance from Myrtle Beach to Fredericksburg...378 miles

PELICANS vs. FREDERICKSBURG SERIES HISTORY

Games played	
Season Series Record	
All-Time Record	12-6
Winning %	
2023 vs. Fredericksburg	8-4
Best record vs. Fredericksburg	8-4 (2022)
Worst record vs. Fredericksburg	4-2 (2022)

PELICANS vs. NATIONALS 2024 SEASON SERIES

At Myrtle Beach

May 14 (Tues)	7:05
May 15 (Wed)1	2:05
May 16 (Thurs)	7:05
May 17 (Fri)	7:05
May 18 (Sat)	6:05
May 19 (Sun)	4:05

At Fredericksburg

No Games Scheduled



KANNAPOLIS CANNON BALLERS CHICAGO WHITE SOX

216 West Avenue Kannapolis, NC 28081 Phone: (704) 932-3267 Website: milb.com/kannapolis



PELICANS vs. CANNON BALLERS 2024 SEASON SERIES

At Myrtle Beach

April 16 (Tues)7	2:05
April 17 (Wed)7	2:05
April 18 (Thurs)7	':05
April 19 (Fri)7	2:05
April 20 (Sat)6	6:05
April 21 (Sun)6	5:05
July 9 (Tues)7	2:05
July 10 (Wed)7	':05
July 11 (Thurs) 7	·05

July 11 (Thurs)	:05
July 12 (Fri)7	:05
July 13 (Sat)6	:35
July 14 (Sun)6	:35

<u>At Kannapolis</u>

June 18 (Tues)7:	00
June 19 (Wed)7:	00
June 20 (Thurs)7:	00
June 21 (Fri)7:	00
June 22 (Sat)7:	
June 23 (Sun)1:	30

TEAM INFORMATION & PERSONNEL

General Manager	
Chief Revenue Officer	
Broadcaster	Dan Helotie
Manager	Pat Leyland
Manager Pitching Coach	Blake Hickman
Hitting Coach	Charlie Romero

Affiliation	
History in Carolina League	
League Titles	
Ballpark Atrium	Health Ballpark (cap. 4,930)
Field dimensions	
2023 Record67	7-64 (2nd in South Division)

Distance from Myrtle Beach to Kannapolis 177 miles



PELICANS vs. KANNAPOLIS SERIES HISTORY

Games played	17
Season Series Record	2-1
All-Time Record	10-7
Winning %	
2023 vs. Kannapolis	6-5
Best record vs. Kannapolis	4-2 (2022)
Worst record vs. Kannapolis	6-5 (2023)

LYNCHBURG HILLCATS

CLEVELAND INDIANS

3180 Fort Avenue Lynchburg, VA 24501 Phone: (434) 528-1144 Fax: (434) 846-0768 Website: Lynchburg-Hillcats.com



TEAM INFORMATION & PERSONNEL

General ManagerMatt Ramstead Director of Broadcasting and Media Relations Jason Prill
Manager Jordan Smith
Pitching Coach Tony Arnold
Hitting CoachCole Nieto Bench CoachErlin Cerda
Bench Coach Erlin Cerda

Distance from Myrtle Beach to Lynchburg 300 miles

PELICANS vs. LYNCHBURG SERIES HISTORY

Games played	432
Season Series Record	0-3-2
All-Time Record	225-207
Winning %	
2023 vs. Lynchburg	5-7
Best record vs. Lynchburg	14-6 (2004)
Worst record vs. Lynchburg	7-13 (2003)

<u>PELICANS vs. HILLCATS</u> 2024 SEASON SERIES At Myrtle Beach

No Games Scheduled

At Lynchburg

April 23 (Tues)	6:30
April 24 (Wed)	6:30
April 25 (Thurs)	6:30
April 26 (Fri)	6:30
April 27 (Sat)	6:30
April 28 (Sun)	2:00



SALEM RED SOX

1004 Texas Street Salem, VA 24153 Phone: (540) 389-3333 Fax: (540) 389-9710 Website: SalemSox.com



TEAM INFORMATION & PERSONNEL

Ownership	Fenway Sports Group
General Manager	Allen Lawrence
Assistant GM/VP of Ticket Sales	Blair Hoke

Manager	
Pitching Coach	Juan Rivera
Hitting Coach	Nelson Paulino
Coach	Kyle Schmidt

Affiliation	Boston Red Sox (2009)
Carolina Leaguet	
	1 as Red Sox: 2013 (5 in Salem)
Ballpark	LewisGale Field (cap. 6,300)
Field dimensions	LF-325, CF-401, RF-325
Last playoff appearance	2016 (Lost in SDCS)
2023 Record	55-72 (5th in North Div.)

Distance from Myrtle Beach to Salem 298 miles



CAROLINA LEAGUE

PELICANS vs. SALEM SERIES HISTORY

Games played	402
Season Series Record All-Time Record	3-0
All-Time Record	206-196
Winning %	
2023 vs. Salem	4-2
Best record vs. Salem	5-1 (2018, 2021)
Worst record vs. Salem	5-15 (2010)



PELICANS vs. RED SOX 2024 SEASON SERIES

At Myrtle Beach

No Games Scheduled

At Salem

April 30 (Tues)7:05
May 1 (Wed)7:05
May 2 (Thurs)7:05
May 3 (Fri)7:05
May 4 (Sat)6:05
May 5 (Sun) 3:05

124 MYRTLE BEACH PELICANS

After spending part of the 2022 season in Myrtle Beach, Chicago Cubs top prospect Pete Crow-Armstrong received the call to the majors on September 11, 2023. Through 38 games with the Pelicans, PCA hit .354 with seven home runs and 27 RBI, finishing his Single-A stint with a 1.000 OPS. Crow-Armstrong played 13 games with Chicago at the end of the 2023 season.

MyrtleBeachPelicans.com

CHICAGO

CUBS

CHICAGO CUBS DIRECTORY



Wrigley Field 1060 West Addison Street Chicago, IL 60613-4397 Office: (773) 404-2827 www.cubs.com

Jason Carr

Joanna Schimmel

.... Jesse Feldman

BOARD OF DIRECTORS

Chairman Tom Ricketts
Board of Directors Laura Ricketts
Board of Directors

BASEBALL OPERATIONS

President, Baseball Operations	. Jed Hoyer
	er Hawkins
Assistant General Manager Ehs	an Bokhari
Assistant General Manager/Vice President, PitchingCra	aig Breslow
Vice President, Player Development	red Banner
Director, Major League Travel and Clubhouse Operations	
Senior Advisor	lly Williams
Senior Advisor F	
Vice President, Baseball Operations	Greg Davey
Director, Baseball Operations Administration and Strategy	ghan Jones
Assistant Director, Major League Data and Development	Alex Smith
Coordinator, Pro Scouting	am Abrams
Assistant, Baseball Operations	Bryan Guo

PLAYER DEVELOPMENT AND AMATEUR SCOUTING

/P, Scouting	
/P, Player Development	
Director, Player Development	
Senior Director, International Player Development and Operations	Alex Suare
/P, International Scouting	Louie Eljaua
Director, Hitting	Justin Stone
Director, Pro Scouting/Special Assistant to the President and General Manager	Andrew Bassett
Pro Personnel Specialist	Nate Halm
Assistant Director, Run Production	James Adduc
Coordinator, Major League Video/ Pacific Rim Liaison	Nao Masamoto
atin America Field Coordinator	Dave Keller
Dutfield and Baserunning Coordinator	Doug Dascenzo
National Crosschecker	Ron Tostensor
lead of Minor League Strength and Conditioning and Performance Science	
Assistant, International Scouting	
Director, Dominican Republic Scouting Operations/International Crosschecker	Gian Guzmar
unior Systems Engineer	Jake Nedza
coordinator, Dominican Republic Scouting	
Alinor League Equipment Manager	Dana Noeltnei
Coordinator, Player Development	
Coordinator, Amateur Scouting	Scott Munsor
Manager, Baseball Operations	Jasmine Horar
Assistant, Amateur Scouting	
Assistant, Player Development Technology and Video/Hitting Development Coach	Andrew Craie
Assistant, Minor League Operations	
Senior Pro Personnel Specialist	
Senior Pro Personnel Specialist	Jason Coope
pecial Assignment Scout	Jake Ciarrach
pecial Assignment Scout	
ro Personnel Specialist	
Pro Scout	Max Bril
Pro Scout	Steven Nag
Regional Supervisor, Amateur Scouting	
Vanager, International Operations	
Pro Scouting Analyst	
Pro Scouting Analyst	

MEDIA RELATIONS



MEDICAL/TRAINING STAFF

Director, High Performance	Adam Beard
Team Physician	Stephen Adams, M.D.
Team Orthopaedist	Stephen Gryzlo, M.D.
Major League Head Athletic Trainer	
Major League Assistant Athletic Trainers	Nick Frangella, Chuclk Baughman
Major League Assistant Strength & Conditioning Coach	
Major League Massage Therapist	Nate Whitney

CLUBHOUSE STAFF

Home Clubhouse Manager	inn
Assistant Manager, Home Clubhouse	ller
Home Clubhouse Assistant	era
Visiting Clubhouse Assistant Manager	ark



AFFILIATES

CHICACO CUBS

AFFILIATES AND MEDIA CONTACTS

QUICK REFERENCE GUIDE

IOWA CUBS Triple-A International League One Line Drive Des Moines IA 50309 Phone: (515) 243-6111 Fax: (515) 243-5152



Media Contact: Alex Cohen (515) 243-8396 ColinC@iowacubs.com

TENNESSEE SMOKIES Double-A

Southern League 3540 Line Drive Kodak, TN 37764 Phone: (865) 286-2300 Fax: (865) 523-9913

Media Contact:

Mick Gillispie smokiesonradio@yahoo.com



SOUTH BEND CUBS High-A Midwest League 501 W. South Street South Bend, IN 46601 Phone: (574) 235-9988 Fax: (574) 235-9950



Media Contact: Chris Hagstrom-Jones (574) 235-9988 x 243 CHagstrom@southbendcubs.com

MYRTLE BEACH PELICANS

Single-A Carolina League 1251 21st Avenue North Myrtle Beach, SC 29577 Ph: (843) 918-6002 Fax: (843) 918-6029



Media Contact: Sam Weiderhaft (843) 918-6010 Media@MyrtleBeachPelicans.com





IOWA CUBS TRIPLE-A | International League

Principal Park (cap. 11,500) One Line Drive Des Moines, IA 50309 Phone: (515) 243-6111 Fax: (515) 243-5152 Website: IowaCubs.com

TEAM INFORMATION & PERSONNEL

President/General Manager	
Radio broadcaster	Alex Cohen
Flagship station	AM 940/104.5FM KPSZ

Manager	
Pitching Coach	Tony Cougoule
Hitting Coach	Rick Strickland
Assistant Hitting Coach	Ben Martin
Bench Coach	Eric Patterson

Affiliation History	Chicago Cub	s (1969-Present)
History in the Pacific Coast I	eague	1998-2020
History in International Leag	gue	2021-Pres.
League Titles None (1 i	n American As	ssociation: 1993)
Last playoff app2008 (Lo	st to Oklahoma	City in Semifinals)

Ballpark.....Principal Park (cap. 11,500) Field dimensions...... LF-335, CF-400, RF-335

2023 Record (Result)82-65 (3rd in West Div.)



The Iowa Cubs have been the Tripe-A affiliate of the Chicago Cubs since 1981 and a member of the Pacific Coast League from 1998 to 2020, until moving to the Triple-A East, Midwest Division in 2021. The league was renamed to the former International League in 2022. The Cubs play at Principal Park, located at the confluence of the Des Moines and Raccoon Rivers in downtown Des Moines.



The stadium seats 11,500 and annually welcomes over 500,000 fans for I-Cubs games and special events each year.

The I-Cubs have been honored with the Bob Freitas Award as the industry's top Triple-A club in 1992 and 2009, and the John H. Johnson President's trophy in 2002.



2023 STANDINGS International League - West Division

TEAM	W	L	PCT	GB
St. Paul	84	64	.568	
Nashville	83	65	.561	1.0
Iowa	82	65	.558	1.5
Louisville	75	73	.507	9.0
Memphis	71	68	.477	13.5
Gwinnett	70	68	.487	18.5
Indianapolis	70	68	.473	14.0
Toledo	70	78	.473	14.0
Omaha	68	77	.466	14.5
Columbus	68	79	.463	15.5

2023 TEAM LEADERS

OFFENSE

AVG: (min. 300 PA)	Jared Young	
HR:	Yonathan Perlaza	23
RBI:	Yonathan Perlaza	85
RUNS:	Yonathan Perlaza	
HITS:	Yonathan Perlaza	131
OBP: (min. 300 PA)	Jared Young	
SLG: (min. 300 PA)	Jared Young	
SB:	Jake Slaughter	16
G:	Yonathan Perlaza	

PITCHING

N:	Caleb Killian	8
.:	Ben Brown/Riley Thompson	8
SV:	Manuel Rodriguez	13
ERA: (min 80 IP)	Caleb Kilian	4.56
P:	Caleb Kilian	120.1
50:	Ben Brown	100
APP:	Cam Sanders	51

TENNESSEE SMOKIES

DOUBLE-A | Southern League

Smokies Stadium (cap. 8,000) 3540 Line Drive Kodak, TN 37764 Phone: (865) 286-2300 Fax: (865) 523-9913 Website: SmokiesBaseball.com



TEAM INFORMATION & PERSONNEL

Ownership	Randy and Jenny Boyd
CEO	Doug Kirchhofer
President, COO	Chris Allen
Radio broadcaster	Mick Gillispie
Flagship station	Sports Radio WMNL
Manager	Lance Rymel
Pitching Coach	Jamie Vermilyea
Hitting Coach	Rachel Folden
Affiliation History	Chicago Cubs (2007-Present)
A	rizona Diamondback (2005-06)
	St. Louis Cardinals (2003-04)
	Toronto Blue Jays (1980-2002)
	Chicago White Sox (1972-79)
	Cincinnati Reds (1965-67)
	Detroit Tigers (1959-64)
	Baltimore Orioles (1956-58)
N	ew York Giants (1940, 1948-52)
	Brooklyn Dodgers (1937, 1941)
	Pittsburgh Pirates (1938-39)
	Boston Bees (1936)
History in Southern League	As Smokies: 1964-67, '93-'pres.
	4 in SL (8 in franchise history)
Last playoff app	2023 (Won championship)
Dallaark	Smokies Stadium (cap. 6,000)
	LF-330, CF-400, KF-320
2023 Record (Result)	75-62 (1st in Northern Division)

Based in Knoxville, Tennessee, the Smokies play in the Double-A Southern League and have been an affiliate of the Chicago Cubs since 2007.

Tennessee reached the postseason in five of its first seven seasons as a Cubs affiliate, including finals appearances in 2009, 2010 and 2011. Smokies Stadium (formerly Smokies Park) is

2023 STANDINGS Southern League - South Division

TEAM	w	L	РСТ	GB
Tennessee	75	62	.547	
Chattanooga	70	67	.511	5.0
Rocket City	58	80	.420	17.5
Birmingham	51	87	.370	24.5

2022 PLAYOFFS

Beat Chattanooga 2-0 in divisional round Beat Pensacola 2-0 in championship

2023 TEAM LEADERS

OFFENSE

AVG: (min. 200 PA)	Owen Caissie	
HR:	Owen Caissie	22
RBI:	Owen Caissie	
RUNS:	Owen Caissie	77
HITS:	Owen Caissie	
OBP: (min. 200 PA)	Owen Caissie	
LG: (min. 200 PA)	Pete Crow-Armstrong	
B:	Pete Crow-Armstrong	27
G:	BJ Murray Jr	

PITCHING

W:	Walker Powell	11
L:	Kohl Franklin	10
SV:	Danis Correa	8
ERA: (min 50 IP)	Blake Whitney	3.01
IP:	Walker Powell	120.0
SO:	Walker Powell	109
APP:	Blake Whitney	38

located in the suburb of Kodak and seats up to 8,000 fans.

The Smokies are coming off a Southern League championship in 2023, sweeping Pensacola in two games.

The team's nickname, "Smokies," refers to the Great Smoky Mountains that permeate the region.



SOUTH BEND CUBS

HIGH-A | Midwest League

Four Winds Field (cap. 5,000) 501 W. South Street South Bend, IN 46601 Phone: (574) 235-9988 Fax: (574) 235-9950 Website: SouthBendCubs.com

TEAM INFORMATION & PERSONNEL

Manager	Nick Lovullo
Pitching Coach	Bruce Billings
Hitting Coach	Nate Spears

Affiliation History Chicago Cubs (2015 - Present)				
Arizona Diamondbacks (1997-2014)				
Chicago White Sox (1988-1996)				
History in the Midwest League 1988-pres,				
League Titles				
*Kane County led MWL Championship after Game One;				
series called due to terrorist attacks of Sept. 11, 2001				
Last playoff app2022 (Won Midwest League Championship)				
Ballpark Four Winds Field (cap. 5,000 plus lawn seats)				

Field dimensions..... LF-336, CF-405, RF-336

2023 Record (Result)57-73 (4th in West Div.)



South Bend's affiliation with the Cubs started in 2015. The team has won four Midwest League titles, most recently in 2022, and has captured eight division titles since its inception as a Chicago White Sox affiliate in 1988. They will continue to compete in the Midwest Leage in 2024.



The South Bend Cubs play at Four Winds Field, located in the heart of South Bend, Indiana. Since joining Chicago's farm system, South Bend has added and improved player development space and installed a natural grass playing field, making the facility one of the best in Minor



2023 STANDINGS Midwest League - West Division

W	L	РСТ	GB
82	50	.621	
69	63	.523	13.0
62	68	.477	19.0
57	73	.438	24.0
56	75	.427	25.5
55	77	.417	27.0
	82 69 62 57 56	82 50 69 63 62 68 57 73 56 75	82 50 .621 69 63 .523 62 68 .477 57 73 .438 56 75 .427

2023 PLAYOFFS

N/A

2023 TEAM LEADERS

OFFENSE

AVG: (min. 300 PA)	Ezequiel Pagan	301		
HR:	Felix Stevens	14		
RBI:	Kevin Alcantara	66		
RUNS:	Kevin Alcantara	65		
HITS:	Ezequiel Pagan	113		
OBP: (min. 300 PA)	Ezequiel Pagan	379		
SLG: (min. 389 PA)	Kevin Alcantara	466		
SB:	James Triantos	16		
G:	Yohendrick Pinango	104		
PITCHING				

W:	Tyler Santana	7
L:	Connor Noland/Tyler Santana	8
SV:	Frankie Scalzo Jr.	8
ERA: (min 50 IP)	Frankie Scalzo Jr.	2.31
IP:	Connor Noland	108.0
SO:	Connor Noland	86
APP:	Sheldon Reed	40

League Baseball.

The city derives its name by sitting on the southernmost bend of the St. Joseph River, and is also home to the University of Notre Dame.

_ _

BASEBALL'S FUTURE **NOW**

USE PROMO CODE PELICANS AND SAVE!







