

Somerset Patriots (83-53, 41-27) @ New Hampshire Fisher Cats (62-71, 27-38)



Sunday, September 17, 2023 | 1:35 p.m. Game #137 - Road Game #68 Northeast Delta Dental Stadium - Manchester, NH **NH:** RHP CJ Van Evk (0-1, 2.70 ERA) **SOM:** RHP Matt Sauer (5-4, 3.63 ERA)



NEW YORK YANKEES DOUBLE-A AFFILIATE 2023 SCHEDULE HIGHLIGHTS

FINISHING STRONG: Entering today, the

BROADCAST

Video stream of all home games is televised on MiLB.tv, as well as the MLB and Bally Live apps.



All home and road games are broadcast live on Fox Sports New Jersey: 93.5 FM, 1450 AM

3 25 MLB DEBUTS



Eliminated in FCL Championship

Somerset Patriots' record of 83-53 is an exact APRI match with their 2022 regular season record. Today, they will have a chance to one-up that mark. Having already clinched the top record in all of Double-A, Somerset is one of five MiLB 23 N # teams with 83+ wins (the other four teams are all SAT Triple-A clubs who have played 141+ games). TWO HALVES MAKE A WHOLE: The Patriots' win on Saturday clinched the Eastern League's top second half record (41-27) in the Northeast division, after the Patriots won the first half as 5 27 well (42-26). BUILT DIFFERENT: Somerset's +205 run differ-SAT SUN TUE тни **NEW JERSEY** ential entering the final day of the regular season 6:35 is 45 runs higher than any other MiLB team above rookie-ball (Norfolk, Triple-A, BAL). 111 10 Ā **SERIES SNATCHERS:** With their 8-3 win on Saturday night, the Patriots clinched the season N. 24 A series over New Hamphire. They also clinched Ŋ, their 13th and final series win of the regular 9 season, compared to eight splits and three series SUN SAT :35 losses. 7:05 **TOP OF THE HEAP:** Entering the final day of the regular season, the Patriots pitching staff leads all Double-A teams with a 3.58 ERA and .214 :10 22 BAA, both of which rank 2nd in Minor League Baseball. Their 1.24 WHIP leads Double-A and Ś ^{:05} 📀 ranks third in the minors, while their 1,384 strike-SAT outs lead the Eastern League. AUGUS⁻ KING OF THE HILL: Entering the final day of S. the regular season, the Patriots lead the East-ern League with 742 R, 195 HR and 647 BB. Their .345 OBP, .429 SLG and .774 OPS all lead the league as well, while their 255 SB lead all :05 6 2 Double-A teams and rank third in Minor League Baseball. SUN SAT MON TUE WED FRI EMBER f 🗿 @SomersetPatriots SOMPatriots **MEDIA RELATIONS CONTACT** . Steven Cusumano RL¹⁴ R. 5 Manager of Media Relations and Broadcasting, Play-by-play Broadcaster 22 21 R, Email: scusumano@somersetpatriots.com 27 28 29

👽 PATRIOTS GAME NOTES 👽

TODAY'S PATRIOTS PITCHER



RHP #21 MATT SAUER

CAREER: 18-25, 4.27 ERA, 375.1 IP, 410 K, 153 BB

HT-WT: 6'4" | 195 DOB: 1/21/99 (24) HOMETOWN: Santa Maria, CA ACQUIRED: MLB Draft '17 (2 | 54)

PITCH SELECTION: Fastball (91-95), Slider (low 80s), Curveball (upper 70s), Changeup (mid 80s)

2023: Sauer began the 2023 season on Somerset's 7-day Injured List with a right-forearm strain. He began a rehab assignment with the FCL Yankees on 6/5, before a stop in Hudson Valley prior to being reinstated from Somerset's Injured List on 6/23. Sauer made his season debut for Somerset on that day, when he started the Patriots' first half-clinching 12-1 victory.

2022: Sauer began the 2022 season in High-A Hudson Valley, going 5-3 with a 3.77 ERA over 18 starts that included 100 K in 88.1 IP. He was named the South Atlantic League Pitcher of the Week on 6/5 this year, following start in Aberdeen where he went 7.0 IP, with a H, BB and 6 K. Sauer was promoted to Somerset on August 9. In his third Double-A start on August 25, Sauer struck out 17 batters over 8.0 IP, both of which were career highs. Sauer's 17 strikeouts were the most by any full-season MLB or MiLB pitcher since 2019, and they set a Somerset Patriots franchise record. This came two starts after he allowed a career-high 9 ER on a career-high 9 H in his Double-A debut.
2021: The 2021 season wound up being Sauer's first full pro season, beginning in Single-A Tampa where he made 15 appearances (13 GS), before finishing the season with eight starts in High-A Hudson Valley. Over 23 total appearances (21 GS), he went 5-6 with a 4.69 ERA and 127 K in 111.1 IP.
2019: What was supposed to be Sauer's first full pro season in 2019, began with two starts in Low-A

Charleston and was cut short due to a torn UCL. After undergoing Tommy John Surgery that April, Sauer used the lost 2020 season to continue rehabbing.

2018: Sauer spent his second season in 2018 with short-season Class-A Staten Island, starting 13 games and going 3-6 with a 3.90 ERA.

2017: After being selected in the second round of the 2017 MLB Draft, Sauer spent his pro debut season that year in the GCL, pitching in six games and going 0-2 with a 5.40 ERA.

Opp

Date

MATT SAUER

GM # Team

Career Notes: Selected by the Yankees in the second round of the 2017 MLB Draft (pick No. 54 overall) out of Righetti High School in his hometown of Santa Maria, CA. Sauer signed for \$2,497,500, which was over-slot amount after they drafted Clarke Schmidt in the first round and signed him for below slot value. Sauer began touching 97 mph with his fastball as a senior in high school.

W L ERA

AWARDS / HONORS

Eastern League Pitcher of the Week: 8/28/22 South Atlantic League Pitcher of the Week: 6/5/22 Florida State League Pitcher of the Week: 7/4/21

PROSPECT RANKINGS 2023 MLB Pipeline NYY No. 20 Prospect 2022 MLB Pipeline NYY No. 30 Prospect 2011 MLB Pipeline NYY No. 28 Prospect 2019 MLB Pipeline NYY No. 12 Prospect 2018 MLB Pipeline NYY No. 12 Prospect 2020 Baseball America NYY No. 10 Prospect 2021 Baseball America NYY No. 10 Prospect 2018 Baseball America NYY No. 11 Prospect

CAREER HIGHS

IP: 8.0 8/25/22 vs. NH (AA) HITS: 9 8/13/22 vs. HFD (AA) RUNS: 9 8/13/22 vs. HFD (AA) WALKS: 5 6/15/22 @GB0 (A+) STRIKEOUTS: 17 8/25/22 vs. NH (AA)

SEASON HIGHS

IP: 6.2 9/1 @POR HITS: 6, 3x last: 8/19 @REA RUNS: 5, 3x last: 8/19 @REA WALKS: 4, 3x last: 9/12 @NH STRIKEOUTS: 11 9/1 @POR

6/5/23 YNK TIG 0 1 27.00 1 1 0 0 0 0 0.2 2 5 2 1 1 1 0 1 4.50 .400 5 1 0 0 7 18 - 9 6/10/23 YNK BLU 0 0 4 91 0 0 0 0 3.0 0 0 0 0 0 9 0 0 0 22 - 17 1 1 1 0 4 1.09 .143 10 6/17/23 нv ROM 0 0 0.00 0 0 0 0 2.0 0 0 0 0 0 3 0 5 1.50 .000 6 0 0 0 9 47 - 24 6/23/23 SOM 0 0 2.08 1 0 0 0 0 4.1 2 1 0 133 15 0 0 15 52 - 35 NH 1 1 1 0 0 5 0.46 0 0 1 7.36 6/30/23 SOM @BOW 1 0 0 0 0 3.0 6 5 5 3 1.50 .276 14 1 0 67 - 34 1 1 1 3 0 1 18 June YNK 0 1 4.91 2 2 0 0 0 0 3.2 2 5 2 1 1 2 0 5 1.09 .143 14 1 0 0 17 40 - 26 SOM June 0 1 7.36 2 2 0 0 0 0 7.1 8 6 6 2 1 3 0 8 1.50 .276 29 1 0 1 33 119 - 69 June нν 0 0 0.00 1 0 0 0 0 2.0 0 0 0 0 0 3 0 5 1.50 .000 6 0 0 0 9 47 - 24 1 H R ER HR HB BB IBB SO WHIP AVG W L ERA G GS CG SHO SV SVO IP AB WP BK GIDP TBF GM # Team NP-S Date Opp 7/5/23 SOM REA 1 0 6 57 1 1 0 0 0 0 50 6 3 3 1 0 1 0 6 146 275 22 0 0 0 23 73 - 51 7/18/23 SOM @HFD 0 1 5.74 1 0 0 0 0 3.1 2 2 1 0 0 4 0 5 1.53 258 11 0 0 1 15 75 - 42 1 SOM 2 0 7/23/23 @HFD 1 0 4.79 0 0 0 0 0 5.0 2 1 1 1 0 6 1.35 .228 17 0 0 0 19 68 - 49 7/30/23 SOM BOW 0 0 3.86 0 0 0 0 5.0 4 0 0 0 0 0 0 7 1.25 .227 18 0 18 79 - 55 1 0 1 1 SOM 4 0 0 0 18.1 14 6 5 2 0 7 0 24 1.15 .206 2 July 2 1 2.45 3 0 68 0 0 75 295 - 197 W L ERA G GS CG SHO SV SVO H R ER HR HB BB IBB SO WHIP AVG Date GM # Team Opp IP AB WP BK GIDP TBF NP-S 8/5/23 SOM @AKR 0 0 3.26 1 1 0 0 0 0 4.2 1 0 0 0 0 2 0 5 1.15 .207 14 0 0 1 16 85 - 52 8/12/23 SOM BNG 0 1 3.53 1 0 0 0 0 5.1 4 3 3 1 0 3 0 6 1.18 .208 19 0 0 0 22 94 - 59 8/19/23 SOM @REA 0 0 4.42 1 0 0 0 0 3.0 6 5 5 2 0 6 1.29 .228 15 3 0 0 18 79 - 47 1 1 1 8/26/23 SOM HFD 1 0 4.03 1 1 0 0 0 0 6.0 3 1 1 0 0 4 0 5 1.28 .217 21 1 0 0 25 87 - 49 August SOM 1 1 4.26 4 4 0 0 0 0 19.0 14 9 9 2 1 11 0 22 1.32 .203 69 4 0 1 81 345 - 207 G GS CG SHO SV SVO IP н R ER HR HB BB IBB SO WHIP AVG Date GM # Team Opp W L ERA AB WP BK GIDP TBF NP-S 9/1/23 SOM @POR 1 0 3.68 0 0 0 0 6.2 3 0 0 0 0 11 1.17 .206 23 0 0 0 23 95 - 60 9/7/23 SOM ERI 3.79 0 0 0 5.2 5 3 3 0 2 .208 23 0 0 25 98 - 59 0 1 1 1 0 3 0 4 1.18 0 4 0 96 - 57 9/12/23 SOM @NH 1 0 3.63 1 1 0 0 0 0 5.0 3 1 1 1 0 5 1.19 .205 17 0 1 0 21 September 2 1 2.60 .175 SOM 3 0 0 0 0 17.1 11 5 5 4 0 6 0 20 0.98 63 0 1 0 69 289 - 176 3 Total YNK ROK 0 1 4.91 2 2 0 0 0 0 3.2 2 5 2 1 2 0 5 1.09 143 14 1 0 0 17 40 - 26 1 SOM AA 5 4 3.63 0 0 0 62.0 0 74 1.19 4 1048 - 649 Total 13 12 0 47 26 25 10 2 27 205 229 5 1 258 Total нv A+ 0 0 0.00 1 1 0 0 0 0 2.0 0 0 0 0 0 3 0 5 1.50 .000 6 0 0 0 9 47 - 24 Total 3 Teams Minors 5 5 3.59 16 15 0 0 0 0 67.2 49 31 27 11 3 32 0 84 1.20 .197 249 6 1 4 284 1135 - 699

IP

н

R ER HR HB BB IBB SO WHIP AVG

G GS CG SHO SV SVO

V PATRIOTS GAME NOTES V

INSIDE THE SERIES

SCO	UTING REI	POR	Γ					TI	EAN	I LEA	DERS	;			(13) '	YA	NK	EES	TO	P 3	D
NH	BATTING		SO	M	BATT		PLAYER		,	07.0			Milb RA	NK	PRO)SPI	ECT	rs (ML	ΒP	ipe	line)
.241 (5th)	AVG	.2	44 (3)	rd)	AVG OBP		Jasson Trey Sv	veeney	y (.366)	.254)	8th 8th							-				
637 (5th)	R		42 (1	· · · ·	SLG OPS		Trey Sv Trey Sv				-	-				NO. No. 4	1: U : RH	1F Sp P Ch	ence ase l	er Jor Tamr	ies iton*	
144 (5th)	HR		95 (1	1	RBI R		Jasson Jasson	Domir	nguez (8th 1st					No.	5: R	HP D	rew	Thor	pe*	
154 (4th)	SB		255 (1	et)	HR		Tyler Ha	ardma	n (26) ်	03)	1st					NO. No.	9: II 12:	NF II RHP	ey S Rich	weer ard F	itts	
1292 (5th)	SO		7 (10 ⁻	th)	XBH TB		Tyler Ha Jasson			176)	-	-				No. 1	7: II	NF Ty	ler H	lardn	nan*	
556 (6th)	BB		647 (1	· ·	BB SB		Jasson Jasson				3rd 4th					No. 1				/less Rice		ſ
.336 (3rd)	OBP		345 (1	· · · ·		HING	PLAYEF Richard	R (#)	U .	017		RANK M	Milb RA	NK		No.	24: (C Aa	ustin	Ram	irez	
.738 (3rd)	OPS		74 (1	-1	IP		Richard	l Fitts (152.2)		1st	3	Brd			No No. 20	.25: 3∙ RI	RHP 4P Va	' Mat	t Sau Tvs G	Ier	7
.750 (510)	PITCHING	./	/4(1		K G		Richarc Tanner				T-1 T-6		6th			No. 2	9: RI	HP D	annv	' Wat	son*	
4.24 (8th)	ERA (LOW)	່າ	.58 (1		SV W		Tanner Richaro				- T-1	- st -				No.	30:		lijah ctive	Dunh	am	
1			.56 (1 (T10		••		menure		(1)			TCH	Ерг	1444	NQE			IIId	clive			
136 (6th)	HR (MOST)		40 (8 ⁻	· · –						00							0/		D			DA
614 (1st)	BB (MOST)				Pla	yer				GS	Rec	ord (u9)	CS	SB	CS	70	P	Б	Ε		RA
1343 (3rd)	K (MOST)		84 (1		Ber	n Ri	се			24		14-10		4	35	10	.3	1		4		2.77
1.41 (10th)	WHIP		.24 (1		Λαι	inti	n Do	mir	07	17		13-4		2	18	10	0		,	1	+	2.47
.231 (4th)	BAA	.2	215 (1			120			ez	17		13-4		2	_	10	-			-		2.47
	E	451	E R	N L	EA	GU	JE S	TA	ND	ING	S				VS.	. NI	EN	/ H	AN	ЛP	SH	IRE
EASTERN LEAGUE NORTHE			PCT	GB	EA E#	GU	JE S strk	RS TA	ND RA	ING DIFF	S x-w/L	HOME	AWAY	>.500	VS.	. NI			AN ORI		SH	IRE
EASTERN LEAGUE NORTHE		L										номе 42-27	AWAY 41-26	>.500 29-22		. NI .l-tii		REC	ORI)		
-	EAST W	L 3 53	PCT			L10	STRK	RS	RA	DIFF	X-W/L					.L-TI 2023	ME 3 vs	REC Vs. N . NH	ORI NH (2 (10-) 28-18 7, 0-	8, 5-1 0-2)	
Somerset NYY	EAST W	L L L L L L L L L L L L L L L L L L L	РСТ .610	GB -	E#	L10 7-3	STRK W3	RS 742	RA 537	DIFF +205	X-W/L 88-48	42-27	41-26	29-22		L-TI 2023 2022	ME 3 vs 2 vs	REC vs. N . NH . NH	ORI IH (2 (10- (13-) 28-18 7, 0- 5, 3-	8, 5-1 0-2) 0-0)	
Somerset NYY Image: Somerse	EAST V 8: 1 7: 7:	2 63	РСТ .610 .545 .533	GB - 9.0 10.5	Е# - Е Е	L10 7-3 6-4 5-5	STRK W3 W1 L2	RS 742 577 684	RA 537 578 602	DIFF +205 -1 +82	X-W/L 88-48 67-67 75-60	42-27 39-29 37-30	41-26 34-32 35-33	29-22 23-31 31-26	AI	L-TI 2023 2022 2022	ME 3 vs 2 vs 1 vs	REC vs. N . NH . NH	ORI 1 H (2 (10- (13- 1 (5-() 2 8-18 7, 0- 5, 3- 5, 1-1	8 , 5-1 0-2) 0-0) 1-0)	-2)
Somerset NYY Somerset NYY Somerset NYY Portland BOS New Hampshire T	EAST VI 8: 1 7: 7: TOR 6:	Image: 2 G G 3 53 61 2 63 63 2 71	РСТ .610 .545 .533 .466	GB - 9.0 10.5 19.5	Е# - Е Е	L10 7-3 6-4 5-5 3-7	STRK W3 W1 L2 L3	RS 742 577 684 637	RA 537 578 602 632	DIFF +205 -1 +82 +5	X-W/L 88-48 67-67 75-60 67-66	42-27 39-29 37-30 27-37	41-26 34-32 35-33 35-34	29-22 23-31 31-26 20-38		L-TI 2023 2022	ME 3 vs 2 vs 1 vs	REC vs. № . NH . NH S. NH	ORI 10- (10- (13- (13- (5-() 2 8-18 7, 0- 5, 3- 5, 1-1 о вв	8, 5-1 0-2) 0-0) I-0) _{SB}	
Somerset NYY Image: Somerse	EAST V 8: 1 7: 7:	Image: 2 G G 3 53 61 2 63 63 2 71	РСТ .610 .545 .533	GB - 9.0 10.5	Е# - Е Е	L10 7-3 6-4 5-5	STRK W3 W1 L2	RS 742 577 684	RA 537 578 602	DIFF +205 -1 +82	X-W/L 88-48 67-67 75-60	42-27 39-29 37-30	41-26 34-32 35-33	29-22 23-31 31-26	Al	L-TII 2023 2023 2023 2023	ME 3 vs 2 vs 1 vs	REC vs. N . NH . NH 5. NH 8. NH 8. NH	CORI 10- (10- (13- (13- (5-(2 sc 2 16)) 7, 0- 5, 3- 5, 1-1 о вв 5 82	8, 5-1 0-2) 0-0) 1-0) sв 48	- 2)
Somerset NYY Somerset NYY Somerset NYY Portland BOS New Hampshire T	EAST VI 8: 1 7: 7: TOR 6:	Image: Point of the second s	РСТ .610 .545 .533 .466	GB - 9.0 10.5 19.5	Е# - Е Е	L10 7-3 6-4 5-5 3-7	STRK W3 W1 L2 L3	RS 742 577 684 637	RA 537 578 602 632	DIFF +205 -1 +82 +5	X-W/L 88-48 67-67 75-60 67-66	42-27 39-29 37-30 27-37	41-26 34-32 35-33 35-34	29-22 23-31 31-26 20-38	Al Team SOM	L-TII 2023 2022 2022 AVG .196 .199 s	ME 3 vs 2 vs 1 vs 1 s	REC vs. N . NH . NH 5. NH 8. NH 8. NH	CORI 10- (10- (13- (13- (5-(sc (5-((5-((5-((5-((5-((5-((5-((5-) 7, 0- 5, 3- 5, 1-1 о вв 5 82	8, 5-1 0-2) 0-0) I-0) sв 48	-2) OPS .655 .607 a so ops
Somerset NYY Image: Somerset NYY<	EAST W 83 1 72 TOR 62 53	1 L 3 53 3 61 2 63 2 71 9 76 7 75	PCT .610 .545 .533 .466 .437	GB - 9.0 10.5 19.5 23.5	E# - E E E E	L10 7-3 6-4 5-5 3-7 5-5	STRK W3 W1 L2 L3 L1	RS 742 577 684 637 599	RA 537 578 602 632 682	DIFF +205 -1 +82 +5 -83	X-W/L 88-48 67-67 75-60 67-66 60-75	42-27 39-29 37-30 27-37 23-44	41-26 34-32 35-33 35-34 36-32	29-22 23-31 31-26 20-38 26-38	Team SOM OPP	L-TII 2023 2022 202 AVG .196 .199	ME 3 vs 2 vs 1 vs 1 s	REC vs. M . NH . NH S. NH 8. NH 8. NH 2 20 7 12	CORI 10- (10- (13- (13- (5-(2 sc 2 184 5 sb F 7 8) 7, 0- 5, 3- 5, 1-1 5 вв 5 в2 4 64	8, 5-1 0-2) 0-0) I-0) sв 48 25	-2) OPS .655 .607 8 SO OPS
Somerset NYY Image: Somerset NYY<	EAST W 83 1 72 TOR 62 53	 L 3 53 61 2 63 2 71 76 7 75 V L 	РСТ .610 .545 .533 .466 .437 .432	GB - 9.0 10.5 19.5 23.5 24.0	E# - E E E E E	L10 7-3 6-4 5-5 3-7 5-5 4-6	STRK W3 W1 L2 L3 L1 W2	RS 742 577 684 637 599 578	RA 537 578 602 632 682 784	DIFF +205 -1 +82 +5 -83 -206	x-w/L 88-48 67-67 75-60 67-66 60-75 48-84	42-27 39-29 37-30 27-37 23-44 23-43	41-26 34-32 35-33 35-34 36-32 34-32	29-22 23-31 31-26 20-38 26-38 28-42	Team SOM OPP Player Burt, M Dunham, E Durbin, C	L-TII 2022 2022 AVG .196 .199 G 9 4 2	ME 3 vs 2 vs 1 vs 1 s	REC vs. M . NH . NH S. NH S. NH S. NH 2 20 7 12 7 12 7 12 7 20 7 20	CORI 10- (10- (13- (13- (5-(2 sc 2 sc 2 16! 2 sc 3 sc 3 sc 16! 2 sc 2 sc 3 sc 3 sc 16! 2 sc 3 sc 3 sc 3 sc 3 sc 3 sc 3 sc 3 sc 3) 7, 0- 5, 3- 5, 1-1 5 вв 5 в2 4 64	3, 5-1 0-2) 0-0) 1-0) SB 48 25 HR BE	-2) OPS .655 .607 .607 .607 .625 .607 .625 .607
Somerset NYY Image: Somerset NYY<	EAST V 8: 1 7: TOR 6: 5: 5: WEST V	Image: Constraint of the system Image: Constraint of the system Image: Constraint of the system Image: Constraint of the system Image: Constraint of the system Image: Constraint of the system Image: Constraint of the system Image: Constraint of the system Image: Constraint of the system Image: Constraint of the system Image: Constraint of the system Image: Constraint of the system Image: Constraint of the system Image: Constraint of the system Image: Constraint of the system Image: Constraint of the system Image: Constraint of the system Image: Constraint of the system Image: Constraint of the system Image: Constraint of the system Image: Constraint of the system Image: Constraint of the system Image: Constraint of the system Image: Constraint of the system Image: Constraint of the system Image: Constraint of the system Image: Constraint of the system Image: Constraint of the system Image: Constraint of the system Image: Constraint of the system Image: Constraint of the system Image: Constraint of the system Image: Constraint of the system Image: Constraint of the system Image: Constraint of the system Image: Constraint of the system Image: Constraint of the system Image: Constraint of the system Image: Constraint of the system <td>РСТ .610 .545 .533 .466 .437 .432 РСТ</td> <td>GB - 9.0 10.5 19.5 23.5 24.0</td> <td>E# - E E E E E</td> <td>L10 7-3 6-4 5-5 3-7 5-5 4-6 L10</td> <td>STRK W3 W1 L2 L3 L1 W2 STRK</td> <td>RS 742 577 684 637 599 578 RS</td> <td>RA 537 578 602 632 682 784 RA</td> <td>DIFF +205 -1 +82 +5 -83 -206 DIFF</td> <td>x-w/L 88-48 67-67 75-60 67-66 60-75 48-84 x-w/L</td> <td>42-27 39-29 37-30 27-37 23-44 23-43 HOME</td> <td>41-26 34-32 35-33 35-34 36-32 34-32 AWAY</td> <td>29-22 23-31 31-26 20-38 26-38 28-42 >.500</td> <td>Team SOM OPP Player Burt, M Dunhan, E Durbin, C Gasper, M Jones, S</td> <td>L-TII 2023 2022 AVG .196 .199 6 9 4 2 3 5</td> <td>ME 3 VS 2 VS 1 VS 1 VS в 1 VS в 5 5 н 8 4</td> <td>REC vs. N . NH . NH S. NH S. NH R HR 2 20 7 12 AB AV 30 .26 18 .22</td> <td>CORI 10- (10- (13- (13- (5-(2 sc 2 sc 2 16! 2 sc 3 sc 3 sc 16! 2 sc 2 sc 3 sc 3 sc 16! 2 sc 3 sc 3 sc 3 sc 3 sc 3 sc 3 sc 3 sc 3</td> <td>) 7, 0- 5, 3- 5, 1-1 5 вв 5 в2 4 64</td> <td>8, 5-1 0-2) 0-0) 1-0) SB 48 25 HR BE 2 3 1</td> <td>-2) -2 .655 .607 .607 .607 .625 .625 .625 .625 .625 .63 .63 .63 .63 .63 .63 .63 .63</td>	РСТ .610 .545 .533 .466 .437 .432 РСТ	GB - 9.0 10.5 19.5 23.5 24.0	E# - E E E E E	L10 7-3 6-4 5-5 3-7 5-5 4-6 L10	STRK W3 W1 L2 L3 L1 W2 STRK	RS 742 577 684 637 599 578 RS	RA 537 578 602 632 682 784 RA	DIFF +205 -1 +82 +5 -83 -206 DIFF	x-w/L 88-48 67-67 75-60 67-66 60-75 48-84 x-w/L	42-27 39-29 37-30 27-37 23-44 23-43 HOME	41-26 34-32 35-33 35-34 36-32 34-32 AWAY	29-22 23-31 31-26 20-38 26-38 28-42 >.500	Team SOM OPP Player Burt, M Dunhan, E Durbin, C Gasper, M Jones, S	L-TII 2023 2022 AVG .196 .199 6 9 4 2 3 5	ME 3 VS 2 VS 1 VS 1 VS в 1 VS в 5 5 н 8 4	REC vs. N . NH . NH S. NH S. NH R HR 2 20 7 12 AB AV 30 .26 18 .22	CORI 10- (10- (13- (13- (5-(2 sc 2 sc 2 16! 2 sc 3 sc 3 sc 16! 2 sc 2 sc 3 sc 3 sc 16! 2 sc 3 sc 3 sc 3 sc 3 sc 3 sc 3 sc 3 sc 3) 7, 0- 5, 3- 5, 1-1 5 вв 5 в2 4 64	8, 5-1 0-2) 0-0) 1-0) SB 48 25 HR BE 2 3 1	-2) -2 .655 .607 .607 .607 .625 .625 .625 .625 .625 .63 .63 .63 .63 .63 .63 .63 .63
Somerset NYY Image: Somerset NY	EAST V • 8: 1 7: TOR 6: 5: WEST V • 7	Image: Constraint of the second se	РСТ .610 .545 .533 .466 .437 .432 РСТ .551	GB - 9.0 10.5 19.5 23.5 24.0 GB -	E# E E E E E E E E	L10 7-3 6-4 5-5 3-7 5-5 4-6 L10 4-6	STRK W3 W1 L2 L3 L1 W2 STRK W2	RS 742 577 684 637 599 578 RS 711	RA 537 578 602 632 682 784 RA 631	DIFF +205 -1 +82 +5 -83 -206 DIFF +80	x-w/L 88-48 67-67 75-60 67-66 60-75 48-84 x-w/L 75-61	42-27 39-29 37-30 27-37 23-44 23-43 НОМЕ 35-33	41-26 34-32 35-33 35-34 36-32 34-32 AWAY 40-28	29-22 23-31 31-26 20-38 26-38 28-42 >.500 25-22	Team SOM OPP Player Burt, M Dunham, E Durbin, C Gesper, M	L-TII 2022 2022 AVG .196 .199 6 9 4 2 3	ME 3 VS 2 VS 1 VS 1 VS в 1 VS в 5 5 н 8 4	REC vs. M . NH . NH S. NH S. NH 2 200 7 12 48 AV 30 .26 18 .22 8 .25 10 .10	CORI 10- (10- (13- (13- (5-(2 sc 2 sc 2 16! 2 sc 3 sc 3 sc 16! 2 sc 2 sc 3 sc 3 sc 16! 2 sc 3 sc 3 sc 3 sc 3 sc 3 sc 3 sc 3 sc 3) 7, 0- 5, 3- 5, 1-1 5 вв 5 в2 4 64	8, 5-1 0-2) 0-0) 1-0) SB 48 25 HR BE 2 3 1	-2) -2)
Somerset NYY Somerset NYY Image: Somerset NY	EAST V • 8: 1 7: TOR 6: 5: WEST V • 7 7 6	Image: Constraint of the second se	РСТ .610 .545 .533 .466 .437 .432 РСТ .551 .533 .493	GB - 9.0 10.5 19.5 23.5 24.0 GB - 2.5 8.0	E# - E E E E E E E E E E E E	L10 7-3 6-4 5-5 3-7 5-5 4-6 L10 4-6 7-3 8-2	STRK W3 W1 L2 L3 L1 W2 STRK W2 L2 L1	RS 742 577 684 637 599 578 RS 711 657 590	RA 537 578 602 632 682 784 RA 631 615 633	DIFF +205 -1 +82 +5 -83 -206 DIFF +80 +42 -43	x-W/L 88-48 67-67 75-60 67-66 60-75 48-84 x-W/L 75-61 73-64 63-71	42-27 39-29 37-30 27-37 23-44 23-43 HOME 35-33 42-27 39-30	41-26 34-32 35-33 35-34 36-32 34-32 AWAY 40-28 31-37 27-38	29-22 23-31 31-26 20-38 26-38 28-42 >.500 25-22 17-24 26-28	Team SOM OPP Player Burti, M Dunham, E Durbin, C Gasper, M Jones, S Ramirez, A	L-TII 2022 2022 AVG .199 6 9 4 2 3 5 2	ME 3 VS 2 VS 1 VS 1 VS в 1 VS в 5 5 н 8 4	REC vs. M . NH . NH S. NH S. NH 2 200 7 12 48 AV 30 .26 18 .22 8 .25 10 .10	CORI 10- (10- (13- (13- (5-(2 sc 2 sc 2 16! 2 sc 3 sc 3 sc 16! 2 sc 2 sc 3 sc 3 sc 16! 2 sc 3 sc 3 sc 3 sc 3 sc 3 sc 3 sc 3 sc 3) 7, 0- 5, 3- 5, 1-1 5 вв 5 в2 4 64	8, 5-1 0-2) 0-0) 1-0) SB 48 25 HR BE 2 3 1	-2) -2) -2 -2 -2 -2 -2 -2 -2 -2 -2 -2
Somerset NYY Image: Somerset NYY	EAST V • 8: 1 7: TOR 6: 5: WEST V • 7 7 6 6	r L 3 53 41 2 2 63 2 71 9 76 7 75 61 63 3 64 6 68 7 70	РСТ .610 .545 .533 .466 .437 .432 РСТ .551 .533 .493 .489	GB - 9.0 10.5 23.5 24.0 GB - 2.5 8.0 8.5	E# E E E E E E E E E E E E E E E	L10 7-3 6-4 5-5 3-7 5-5 4-6 L10 7-3 8-2 5-5	STRK W3 U1 L2 L3 L1 W2 STRK W2 L2 L1 L1	RS 742 577 684 637 599 578 RS 711 657 590 5578 2578 657 5590 657 5590 657 590 627	RA 537 578 602 632 682 784 RA 631 615 633 667	DIFF +205 -1 +82 +5 -83 -206 DIFF +80 +42 -43 -40	x-w/L 88-48 67-67 75-60 67-66 60-75 48-84 x-w/L 75-61 73-64 63-71 65-72	42-27 39-29 37-30 27-37 23-44 23-43 HOME 35-33 42-27 39-30 35-34	41-26 34-32 35-33 35-34 36-32 34-32 AWAY 40-28 31-37 27-38 32-36	29-22 23-31 31-26 20-38 26-38 28-42 ≻.500 25-22 17-24 26-28 29-31	Team SOM OPP Player Burt, M Dunhan, E Durbin, C Gasper, M Jones, S Ramirez, A Rickardson, G Rosarto, J Ruchardson, G Rosarto, J Rumfield, T	L-TII 2022 2022 AVG .196 .199 6 9 4 2 3 5 2 3 5 2 4 4 5 15 14	ME 3 vs 2 vs 11 vs 11 vs 8: 5 H 8: 5 1 1 1	REC vs. M . NH . NH S. NH S. NH 2 200 7 12 48 AV 30 .26 18 .22 8 .25 10 .10	CORI (10- (13- (13- (5-c)) 7, 0- 5, 3- 5, 1-1 5 вв 5 в2 4 64	8, 5-1 0-2) 0-0) 1-0) SB 48 25 HR BE 2 3 1	-2) -2 -5 -5 -5 -5 -5 -5 -5 -5 -5 -5
Somerset NYY Somerset NYY Image: Somerset NY	EAST V • 8: 1 7: TOR 6: 5: WEST V • 7 6 6 6 6 6	r L 3 53 41 2 2 63 2 71 9 76 7 75 61 63 3 64 6 68 7 70	РСТ .610 .545 .533 .466 .437 .432 РСТ .551 .533 .493	GB - 9.0 10.5 19.5 23.5 24.0 GB - 2.5 8.0	E# - E E E E E E E E E E E E	L10 7-3 6-4 5-5 3-7 5-5 4-6 L10 4-6 7-3 8-2	STRK W3 W1 L2 L3 L1 W2 STRK W2 L2 L1	RS 742 577 684 637 599 578 RS 711 657 590	RA 537 578 602 632 682 784 RA 631 615 633	DIFF +205 -1 +82 +5 -83 -206 DIFF +80 +42 -43	x-W/L 88-48 67-67 75-60 67-66 60-75 48-84 x-W/L 75-61 73-64 63-71	42-27 39-29 37-30 27-37 23-44 23-43 HOME 35-33 42-27 39-30	41-26 34-32 35-33 35-34 36-32 34-32 AWAY 40-28 31-37 27-38	29-22 23-31 31-26 20-38 26-38 28-42 >.500 25-22 17-24 26-28	Team SOM OPP Player Burt, M Dunhin, C Durbin, C Gasper, M Jones, S Ramirez, A Rice, B Rice, B Rice, B Rice, B Rice, B	L-TII 2022 2022 AVG .196 .199 6 9 4 2 3 5 2 2 4 5 15	ME 3 VS 2 VS 1 VS 1 VS 8: 5 5 1 1 5 1 1 5 1 1 5 9	REC VS. N NH NH NH R HR 2 200 200 200 200 200 200 200 2	CORI (10- (13- (13- (5-c)) 7, 0- 5, 3- 5, 1-1 5 вв 5 в2 4 64	8, 5-1 0-2) 0-0) 1-0) SB 48 25 HR BE 2 3 1	-2) -2) -2 -2 -2 -2 -2 -2 -2 -2 -2 -2

SERIES PROBABLES

Date	Time	Binghamton Starters	Somerset Starters
Mon. 9/18	OFF		
Tue. 9/19	6:35	Northeast Division Series Game 1	@ Mirabito Stadium in Binghamton
Wed. 9/20	OFF		
Thu. 9/21	6:35	Northeast Division Series Game 2	@ TD Bank Ballpark in Bridgewater
Fri. 9/22	6:35	Northeast Division Series Game 3	*if necessary in Bridgewater
Sat. 9/23	OFF		

FIRST HALF DAY-BY-DAY

Her Her <th></th> <th></th> <th></th> <th></th> <th></th> <th></th> <th>שרעהש</th> <th>יונהאשריני</th> <th></th> <th></th> <th></th>							שרעהש	יונהאשריני			
V/1 V/1 <th>APRIL</th> <th>OPPONENT</th> <th>SCORE</th> <th>RESULT</th> <th>RECORD</th> <th>WINNER</th> <th>LOSER</th> <th>SAVE</th> <th># H / HR /K (P) / RISP</th> <th>ATT.</th> <th>TIME (delay)</th>	APRIL	OPPONENT	SCORE	RESULT	RECORD	WINNER	LOSER	SAVE	# H / HR /K (P) / RISP	ATT.	TIME (delay)
48. with Harrishung 5-0 W 2-0 Will Warren Mitchell Parker - 6/1/12/17-4 - 158/77 411 Big Ingluenten 7-8 W 3 Jaclaf Micrae Kate Dismon - 7/3 11/2 5/2 216 7/3 11/2 5/2 216 236 36 4/14 Biglighanton 6-0 W 4-3 Daving Parker - 7/1/3 11/2 5/2 36 36 4/16 Biglighanto 6-0 W 4-3 Daving Parker - - 7/1/3 11/2 36 36 4/16 With Minghine 5-1 W 5-4 Hearing Hinghine - - 7/1/3 11/3 36 21/3 <td>4/6</td> <td>vs. Harrisburg</td> <td>*POSTPO</td> <td>NED TO 4/8</td> <td>DUE TO WE</td> <td>ATHER*</td> <td></td> <td></td> <td></td> <td></td> <td></td>	4/6	vs. Harrisburg	*POSTPO	NED TO 4/8	DUE TO WE	ATHER*					
48 ^m vs. Harrisburgi 9.0 3 L 2-1 Other Binding Claste Demoty Annet Willingham 3/1/11/12-brc-3 4.522 23 Fifth 10 Binghanton 7.8 L 2.3 Samp Timorre Samp Timorre Justin Dentano - 1/1/11/12-brc-3 4.522 2.58 2.58 11 Binghanton 7.8 L 2.3 Samp Timorre Samp Timorre Justin Dentano - 1/1/12/11/12-brc-3 4.58 2.58	4/7	vs. Harrisburg	6-5	W	1-0	Alex Mauricio	Carlos Romero	-	7 / 2 / 10 / 1-for-5	4,071	2:33
V11 Ø Binghantom P W Jassin Manne Nalm Carmey - P/7 J V V/P - V/P - S All 2 28 V11 Ø Binghantom P U Jassin Carmey - P/7 J V V/P - S All 2 28 V11 Ø Binghantom P U V11 Ø Binghantom P Ø Binghantom Ø Binghantom <thø binghantom<="" th=""> Ø Binghantom Ø Binghant</thø>	4/8	vs. Harrisburg	5-0	W	2-0	Will Warren	Mitchell Parker	-	6/1/9/2-for-4	-	1:58 (F/7)
V12 Binghamton B. Binghamton B. Binghamton B. Binghamton B. D. Sourney Townson, Streen Alexange,	4/8*	vs. Harrisburg	0-3	L	2-1	Orlando Ribalta	Clayton Beeter	Amos Willingham	3 / 0 / 10 / 0-for-3	4,522	2:16 (F/7)
4/13 6 Binghamton 7 8 L 3.3 Summy Tavarez Sumon Journings - 101/11/12/an-10 128 306 4/16 6 Binghamton 6 V 4.3 6 Binghamton 6 7/1.9 1/1.9 7/1.9 1/1.9 7/1.9 1/1.9 7/1.9 1/1.9 7/1.9 1/1.9	4/11	@ Binghamton	7-6	W		Justin Maese	Nolan Clenney	-	7 / 3 / 14 / 2-for-5	4,483	2:46
4/13 6 Binghamton 7 8 L 3.3 Summy Tavarez Sumon Journings - 101/11/12/an-10 128 306 4/16 6 Binghamton 6 V 4.3 6 Binghamton 6 7/1.9 1/1.9 7/1.9 1/1.9 7/1.9 1/1.9 7/1.9 1/1.9 7/1.9 1/1.9	4/12	@ Binghamton	8-9	L	3-2	David Griffin	Richard Fitts	Justin Courtney	7/3/15/2-for-6	1,672	2:28
4/14 Ø Binghamon 0 W 4.3 Chryon Bautor Dm (hand) - 7/17/19/19/19/19 4.78 2.23 4/16 Ø Binghamon D.7 L 5.3 Hantor Farzans Anderson Manza Name	4/13	@ Binghamton	7-8	L		Sammy Tavarez	Steven Jennings	- '	10 / 1 / 11 / 2-for-10	1,286	3:06
H15 Ø Binghamton 5-1 W 5-3 Gray Ferture Janis Parto Nate Lawreit 10/10/19/16-for 1/1 235 215 H16 Ø Binghamton 1-2 U 5-4 Janis Mease Janis Mease <thjanis janis="" janis<="" th=""> Janis Janis</thjanis>	4/14		6-0	W				-			
VIID 0.2 L 5-4 Hunter Parsons Anderson Munce Nate Lavander 2/3/3/9-16-14-3 1,330 2:15 VIID v. New Hamphine 4-3 L 5-5 Son Medien Fild in Fild Juin Machine 13/3/9/16-16-3 3,00 2:20 VIID v. New Hamphine 4-3 L 5-5 Son Medien Fild in Fild Juin Machine Tunn Machine 5/9/17/21-16-3 3,00 2:20 2:30 VIID v. New Hamphine 7-3 L 7-7 Adam Kolfenstein Graph Ferter - 2/0 2:10 2:16 2:21 VIID Seven Jenning Juin Machine 7/13/9/14-ori 3:247 2:24 2:23 VIID WIID Tunner Machine Tunner Machine 7/0/17/24-ori 3:247 2:24				W				-			
Hile v. New Hampshine 17.9 W 6.4 Justim Maese John Concepcion				L				Nate Lavender			
VIIS vs. New Hampshim 4-3 L 6-5 Sam Mellen Richard Fitts Jimmy Robins Jimmy								-			
d/20 vs. New Hampshine 3-2 L 6-6 Toy Watson Michael Giacone 6///1/3/1-6r-8 6.3015 3:015				i.				Jimmy Burnette			
M21 w. N. Nev Hampshine 3-2 W 7-6 Chipron Beeter Jummy Robbins Tanner Myatt 2/10/81/-06-6 6.321 2.32 M22 w. N. We Hampshine 7-3 W B-7 Bites Astron Sam Robberse Justin Wilson 71/21/12/01-66 6.311 2.32 2.16 3.21 2.16 3.21 2.16 3.21 2.16 3.21 2.16 3.21 2.16 3.21 2.16 3.21 2.21 2.16 3.21 2.21 3.21								-			
vizz viz. viz. <thviz.< th=""> viz. viz. <thv< td=""><td></td><td></td><td></td><td></td><td></td><td></td><td></td><td>Tanner Myatt</td><td></td><td></td><td></td></thv<></thviz.<>								Tanner Myatt			
4/23 w.s. New Hampshine 7.3 W 6-7 Bias Castano Sam Robbersa - 7/3/9/114or6 4.210 216 4/26 W Harrisburg 4-3 W 10-7 Reinhard Erits Mitchell Parker - 9/0.110/4-nr-10 2.231 4/26 W Harrisburg 4-3 W 10-7 Reinhard Erits Mitchell Parker - 9/0.110/4-nr-10 2.231 4/26 W Harrisburg 3-2 W 10-7 Reinhard Reinhard Tomar Myat 7/0.9/3/4-rg - 2.201(F7) 4/27 W Harrisburg 5-2 W 12-7 Mitchell Parker Isand Schaller Tomar Myat 7/0.9/3/4-rg 4.51 2.201(F7) 4/26 W 13-8 Blas Castano Lias Morene Isand Castone 1.110/2/10-8 3.302 2.221 5/2 W Northell 1.48 Blas Castano Isand Castone 1.110/2/10-11 3.302 2.211 1.110/2/10-11 3.302 2.211											
4/25 W 9-7 Biner Abnyta Jatelson Rutledge Justin Wilson 7/2/7/24-0-6 1,822 223 4/27 W Harrisburg -75 W 11-7 Siewen Jamnings Brandi Herrera Indigo Diaz 5/1 / 9/1 / 1-4-4 4,242 223 4/27 W 11-7 Siewen Jamnings Brandi Herrera Indigo Diaz 7/1 / 9/3 / 9/3 - 2 256 4/28 W 12-8 Michael Discours Tamor Myatt 7/1 / 9/3 / 9/3 - 2 228 (F/7) 4/28 W 12-8 Michael Discours Lisandro Santos 7/1 / 9/1 / 9/4 / 9/1 / 9/1 / 9/2 4,851 220 (F/7) 4/28 V. Binghamton 1-5 L 13-8 Dam Hamel Lisandro Santos -10 1/1 / 1/2 / 1-0-5 3,101 2.19 5/5 v. Binghamton 1-5 L 13-8 Dam Hamel Hichard Fitts -10 1/1 / 1/2 / 1-0-5 3,101 2.19 5/5 v. Binghamton 1-5 L 1-8 Diata Diata -10 1/1 / 1/1 / 1/1 / 1/1 / 1/1 / 1/1 / 1/1 / 1/1 / 1/1 / 1/1 / 1/1 / 1/1 / 1/1 / 1/1 / 1/1 / 1/1 / 1/1								-			
4/26 0 Harrisburg 4.3 W 10.7 Richard Fitts								- Iuntin Wilson			
4/27 W Harrisburg 7-5 W 11-7 Steven Jennings Bonald Herrera Indig Diliz 9 / 0 / 10 / 4-for-10 2.347 2.55 4/28 W Harrisburg 3-2 W 12-7 Michael Biacoon Bial Schaller Tonner Myst 7 / 10 / 3 / 5 / 6 / 7 / 9 / 3 / 6 / 7 / 9 / 3 / 6 / 7 / 9 / 3 / 6 / 7 / 9 / 3 / 6 / 7 / 9 / 3 / 6 / 7 / 9 / 3 / 6 / 7 / 9 / 3 / 6 / 7 / 7 / 9 / 3 / 6 / 7 / 7 / 9 / 3 / 6 / 7 / 7 / 9 / 3 / 6 / 7 / 7 / 7 / 9 / 3 / 6 / 7 / 7 / 7 / 9 / 3 / 6 / 7 / 7 / 7 / 9 / 3 / 6 / 7 / 7 / 7 / 7 / 7 / 7 / 7 / 7 / 7								JUSUN WIISON			
4/28 © Harrisburg ***POSTPORD 10 4/29 DUE 10 WEATHER** Failed Schaller Tamer Myatt 7/1/9/3/tor-9 - 202 (F/7) 4/28 © Harrisburg CAVCELED DUE 10 RAN Biol Schaller Tamer Myatt 7/1/9/3/tor-9 - 202 (F/7) 4/28 © Harrisburg CAVCELED DUE 10 RAN Example Schaller Lisk Morrin - 7/1/9/3/tor-9 - 202 (F/7) 4/28 © Harrisburg CAVCELED DUE 10 RAN Example Schaller Lisk Morrin - 10/1/10/1/Scharts - 10/1/10/Scharts - 10/1/10/Scharts - 202 (F/7) - 202 (F/7) - 202 (F/7) - 202 (F/7) <								- -			
digs eth Harrisburg 3-2 W 12-7 Michael Giacone Haid Schaller Tamer Myatt 7/1/9/3-for-3 - 2.02(67) 4/30 W Harrisburg 5-0 L 8-0 104and Relatu - 7/1/9/3-for-3 - 2.02(67) 4/30 W Harrisburg 5-4 W 13-8 Dam Hande Santos - 1/1/1/2/10-16-3 - 2.02(67) 5/2 vs. Binghamton 7-4 W 13-8 Dam Hande Karlov - 10/1/1/1/2/10-16-3 3.01 2.19 5/4 vs. Binghamton 1-5 L 13-8 Dam Hande Karlov - 10/1/1/1/1/10/10-10 3.02 2.14 5/7 vs. Binghamton 1-3 W 15-8 Gray Fornerado - 13/3/5/3/10-16 5.318 2.214 5/10 Ø Portland 5-6 L 18-9 Blac Schaller List Marka 13/3/5/3/10-16 3.28 2.24 5/10 Ø Portland 5-1 W 13-9 Blac Schaller							Ronald Herrera	Indigo Diaz	9/0/10/4-for-10	2,947	2:55
H2/3** @ Harrisburg CAACULED DUE TO RAIN Lisandro Santos - 7/1/9/3-6/m3 4.851 2.20 (F/) MAY OPPONENT SCORE RESULT RECORD WINNER LOSER SAVE # H/HR //H //H //H //H //H //H //H //H //											/)
4/30 ØP Harrisburg CANCELLED DUE TO FANN FRCORD VINNER LOSER SAVE # I / HB // (P/, HSP ATT. TIME (delay) 5/2 vs. Binghamton 7.4 W 13-8 Bias Castano Luis Moreno Indiga Due 6/1 / 10/2 / 2no-6 3,010 2.19 5/4 vs. Binghamton 10.0 W 14-8 Will Warren Junior Santos - 10/1 / 1/4 / 3no-15 3,111 2.19 5/4 vs. Binghamton 10.0 W 14-8 Will Warren Junior Santos - 10/1 / 1/4 / 3no-16 3,121 2.49 5/7 vs. Binghamton 10.4 W 17-8 Bianc Aborys Kyle Wilson - 17/2 / 1/3 / 10-6 8.81 2.21 5/10 W Portland 5-6 L 18-9 Bias Castano Pinin Van Belle - 8/2 / 10/2 / 2no-14 3.583 3.04 (F/n) 5/11 Ø Portland 5-6 L 18-9 Bias Castano Pinin Van Belle - 8/2 / 10/2 / 2no-7 3.33 / 2 -2n								Ianner Myatt		-	
MAY OPPONENT SORE RESULT RECORD WINNER LOSER SAVE # H/HR/(P/HSP T.T. TIME (delay) 5/3 vs. Binghamton 1-5 L 13-8 Blas Castano Indigo Diaz (-1/10/2-for-5 3,05 22.34 5/3 vs. Binghamton 2-0 W 15-9 Blane Abeyta Fistory Tamer Myatt 5/1/15/10/16-15 3,13 2/49 5/5 vs. Binghamton 2-0 W 15-9 Steven Jennings Justin Guntrey Tamer Myatt 5/1/15/10/16-15 3,13 2/49 2/41 2/49 2/41 2/41 2/41 2/41 2/41 2/41 2/41 2/41 2/41 2/41 2/41 2/41 2/41 2/41 2/41						Urlando Ribalta	Lisandro Santos	-	/ / 1 / 9 / 3-for-9	4,851	2:20 (F/7)
\$27 vs. Binghamton 7-4 W 13-8 Blas Castano Luis Moreno Indigo Diaz 6/11/10/2-for-5 3.02 2.34 \$54 vs. Binghamton 10-0 W 14-9 Will Warren Junior Santos - 10/1/14/3-for-15 3.13 2.49 \$54 vs. Binghamton 4-3 W 16-9 Steven Jennings Junior Santos - 10/1/14/14-for-5 5.13 2.12 \$56 vs. Binghamton 4-3 W 16-9 Bas Castano Junior Santos - 11/2/11/14-for-3 3.18 2.44 \$57 Vs. Binghamton 4-4 W 18-9 Bas Castano Prirain Valle - 8.1/2/10/2/cbr-1 3.58 2.41 \$50 Priraind 5-4 L 18-9 Bas Castano - 8.1/2/10/2/cbr-1 3.58 2.44 \$71 Ø Portiand 5-0 L 18-10 Pranemadre Hando Danabasetar - 8.1/2/10/2/cbr-1 7.38 2.14 \$71 Ø Portiand 5-10 L 20-11 Shasonosenple Ean-handinfeitter	4/30										
Sig vs. Binghamton 1-5 L 13-8 Dom Hamel Richard Fitts - 8/1/9/04or-5 3.01 219 5/5 vs. Binghamton 2-0 W 15-9 Steven Jennings Justin Qurthey Tanner 10/1/14/3-for-15 3.137 249 5/5 vs. Binghamton 1-2 W 15-9 Steven Jennings Justin Qurthey Tanner Myst 5/1/15/16/16-8 3.189 249 5/7 vs. Binghamton 1-2 W 17-9 Blane Abeyta Kyle Wilson - 13/2/5/3-for-8 5.88 2.214 5/10 Ø Portland 5-6 L 18-9 Blas Catano Finin Yan Belle - 8/2/10/2-for-14 3.533 3.04(F/10) 5/14 Ø Portland 5-10 L 19-10 Will Warren Chindon Beter - 3/0/11/1-for-10 7.388 2.57 5/14 Ø Portland 1-3 L 20-12 Branc Abeyta Luis Gueroro 6/0/12/11-for-7 7.88 2.14 5/17 W. Portland 1-3 L 22-13 Branc Abeyta Lu	MAY										
Side ws. Binghamton 10-0 W 14-9 Will Waren Junior Santos - 10/11/14/2-for-15 3,137 249 Sir vs. Binghamton 4-3 W 15-9 Strew Jenning Justin Courther Justin Valen Justin Valen Si/11/51/04-for-2 6,592 2:14 Sir vs. Binghamton 4-3 W 15-9 Strew Jenning Justin Valen Justin Valen Siri Valen	5/2	•						Indigo Diaz			
5/5 vs. Binghamton 2-0 W 15-9 Steven Jennings Justin Courtney Tanner Myatt 5/1/10/11-07-2 6,859 2:12 5/7 vs. Binghamton 11-2 W 17-9 Blane Abeyta Kyle Wilson - 13/3 / 1/3-for-8 5,881 221 5/7 Ø: Portland 5-6 L 18-9 Blace Satano Brain Van Belle - 11/3 / 11/3-10-r5 3,893 304 (F710) 5/11 Ø: Portland 5-6 L 18-10 Will Warren Chih-Jung Liu - 8/3 / 3/2-67-7 7,378 255 5/13 Ø: Portland 5-10 L 19-10 Will Warren Chih-Jung Liu - 3/3 / 1/6-r5 7,384 244 5/14 Ø: Portland 1-3 L 21-12 Tann Van Belle Elanchagnetter - 6/1/13 / 3/16-r5 7,384 244 5/17 vs. Reading 1-3 L 21-12 Cristan Hamandez Elac Lanane 6/1/1/13 / 4/6r-7 7,385 213 5/17 vs. Reading 1-3 L 21-12 Cristan Hamandez	5/3	vs. Binghamton	1-5	L	13-9	Dom Hamel	Richard Fitts	-	8/1/9/0-for-5	3,101	2:19
5/5 vs. Binghamton 2-0 W 15-9 Steven Jennings Justin Courtney Tanner Myatt 5/1/10/11-07-2 6,859 2:12 5/7 vs. Binghamton 11-2 W 17-9 Blane Abeyta Kyle Wilson - 13/3 / 1/3-for-8 5,881 221 5/7 Ø: Portland 5-6 L 18-9 Blace Satano Brain Van Belle - 11/3 / 11/3-10-r5 3,893 304 (F710) 5/11 Ø: Portland 5-6 L 18-10 Will Warren Chih-Jung Liu - 8/3 / 3/2-67-7 7,378 255 5/13 Ø: Portland 5-10 L 19-10 Will Warren Chih-Jung Liu - 3/3 / 1/6-r5 7,384 244 5/14 Ø: Portland 1-3 L 21-12 Tann Van Belle Elanchagnetter - 6/1/13 / 3/16-r5 7,384 244 5/17 vs. Reading 1-3 L 21-12 Cristan Hamandez Elac Lanane 6/1/1/13 / 4/6r-7 7,385 213 5/17 vs. Reading 1-3 L 21-12 Cristan Hamandez	5/4	vs. Binghamton	10-0	W	14-9	Will Warren	Junior Santos	-	10 / 1 / 14 / 3-for-15	3,137	2:49
5/16 vs. Binghamton 4.3 W 16-9 Gray Fentrer Jose Chacin Justiw Wilson 5/3/10/1-for-2 6,962 2:14 5/9 @ Portland 8-4 W 18-9 Blas Castano Brian Van Belle - 13/3/5/3-67-8 5.81 2:21 5/10 @ Portland 5-6 L Blas Days Fernandez - 8/2/10/2-10-14 3:53 3:34 (F/10-16 7:38 2:33 3:44 (F/10-16 7:38 2:33 3:44 (F/10-16 7:38 2:35 3:51 3:44 6:70 3:71.01 1:10-10 7:38 2:35 2:57 3:73 0:71.01 7:38 2:57 3:73 0:71.01 7:38 2:57 3:74 0:71.01 7:38 2:57 7:73 4:74 7:71.01 7:75.02 2:71 3:71 5:71 0:71.71 7:75.73 2:73 2:71 7:71 7:71.74 7:71.74 7:71.74 7:71.74 7:71.74 7:71.74 7:71.74 7:71.74 7:71.74 7:71.74 7:71.74 7:71.74 7:71.74 7:71.74 7:71.74 7:71.74 7:71.74 7:71.74 <t< td=""><td>5/5</td><td>vs. Binghamton</td><td>2-0</td><td>W</td><td>15-9</td><td>Steven Jennings</td><td>Justin Courtney</td><td>Tanner Myatt</td><td>5 / 1 / 15 / 0-for-2</td><td>6,959</td><td>2:12</td></t<>	5/5	vs. Binghamton	2-0	W	15-9	Steven Jennings	Justin Courtney	Tanner Myatt	5 / 1 / 15 / 0-for-2	6,959	2:12
5/7 w. Binghamton 11-2 W 17.9 Blane Aboyta Kyle Wilson - 13/3/5/3-for-8 5,881 2.21 5/10 @ Portland 5-6 L 18-10 Ryan Fernandez Indigo Diaz - 8/2/10/2-for-14 3,593 2350 2535 5/12 @ Portland 5-10 L 19-11 Jacob Webb ChinJung Liu - 8/3/3/2-for-7 3,30 2537 5/13 @ Portland 5-10 L 19-11 Jacob Webb ChinJung Liu - 6/2/13/3-for-5 7,304 249 5/14 W. Reading 1-3 L 20-12 Brian Ana Belle Bare Abeyta Liui Guerrero 6/2/13/3-for-7 7,388 2:14 5/17 w. Reading 1-9 L 2:14 Stawn Samplie Stawn Samplie - 11/4/8/3-for-7 4,383 2:34 5/19 w. Reading 1-3 L 2:34 Stawn Samplie Stawn Samplie - 11/4/4/4/4/4/4/4/4/4/4/4/4/4/4/4/4/4/4/	5/6	vs. Binghamton	4-3	W	16-9	Gray Fenter	Jose Chacin	Justin Wilson	5/3/10/1-for-2		
5/19 @ Portland 8-4 W 18-9 Blas Castano Brian Van Belle - 11/3/11/3-for-8 3,189 2-44 5/10 @ Portland 9-1 W 19-10 Will Warren Chin-Jung Lu - 8/2/10/2-for-14 3,365 253 304 (F/10) 5/13 @ Portland 6-10 L 19-11 Shaob Webb Capton Beter - 3/0/11/1-for-10 7,378 257 5/13 @ Portland 6-2 W 20-11 Shaob Webb Capton Beter - 6/2/13/3-for-7 7,388 244 5/16 ws. Reading 14-10 W 21-12 Tanner Myatt Zab Linginfelter - 6/1/12/1-for-7 7,388 251 5/16 ws. Reading 10-3 W 23-13 Shawn Semple Flore Philips - 5/0/9/1-for-8 5,382 233 5/10 ws. Reading 1-3 L 23-15 Standor Sample Standor Sample Flore Philips - 5/0/9/1-for-8 5,7	5/7			W				-			
5/10 @ Portland 5-6 L 19-10 Ryan Fernandez Indigo Diaz - 8 / 2 / 10 / 2 + 0r-14 3.338 230 / 2 + 0r-14 5/12 @ Portland 5-10 L 19-11 Jacob Webb Chin-Jung Liu - 8 / 2 / 10 / 2 + 0r-10 7,338 273 5/14 @ Portland 1-3 L 20-12 Bran Van Belle Blane Abeyta - 6 / 2 / 13 / 3 + 0r-5 7,033 2.51 5/16 vs. Reading 1-9 L 2.113 Cristian Hernandez Blas Castano - 6 / / 1/ 12 / 0 + 0r-5 7,033 2.51 5/17 vs. Reading 1-3 W 2.213 Stawn Semple Tsert Schulze - 5 / 0 / 9 / 1 + 0r-7 7,033 2.54 5/21 vs. Reading 1-3 L 2.215 David Parkinson Blane Abeyta - 5 / 0 / 9 / 1 + 0r-7 7,034 2.54 5/22 Vs. Reading 1-3 L 2.315 David Parkinson Blane Abeyta - 0 / / 1 / 1 + 2 - 0 / 1 / 1 +	5/9	•						-			
Sh1 @ Portland 9-10 Will Warren Chin-Jung Liu - B / 3 / 3 / 2-60-7 3.7.80 2.5.3 Sh12 @ Portland 6-2 W 20-11 Shawn Sample Brendan Nail - B / 2 / 13 / 3-60-7 7.388 2.57 Sh13 @ Portland 6-2 W 20-11 Shawn Sample Brendan Nail - 6 / 2 / 13 / 3-60-7 7.388 2.14 Sh16 W. Portland 1-3 L 20-12 Tanner Myatt Zach Linginfelter - 6 / 2 / 13 / 5-60-77 7.388 2.14 Sh17 vs. Reading 10-3 W 22-13 Shawn Sample Fach Land - 6 / 2 / 13 / 5-60-77 7.368 2.24 Sh19 vs. Reading 5-6 L 23-14 Matscelinger Strven Jennings Taylor Lehman 7 / 3 / 7 / 0-fo-7 6.463 2.33 Sy21 vs. Reading 5-7 L 23-16 Sawyer Gipson-Long Blas Castano - 7 / / 1 / 12 / 5-6-7 7 / 7 / 7 / 7 / 7 / 7 / 7 / 7 / 7 / 7 /								-			
5/13 @ Portland 5-10 L 19-11 Jacob Webb Clayton Beter - 3// (1/1/1-for-10) 7,838 2-57 5/14 @ Portland 1-3 L 20-12 Bran Van Belle Blane Abeyta Luis Guerrero 6// (1/1/1-for-7 7,838 2:14 5/16 vs. Reading 1-9 L 21-13 Cristian Hernandez Blas Castano - 6// (1/1/1-for-7 7,388 2:32 5/17 vs. Reading 1-9 L 21-13 Cristian Hernandez Blas Castano - 6// (1/1/4/8 /3-for-7 7,383 2:34 5/19 vs. Reading 4-3 W 22-13 Stawn Senging Fortupe - 5/0 /9 /1 /1-6r-8 5/38 2:33 5/21 vs. Reading 1-3 L 23-15 David Parkinson Blane Abeyta Brett Schulze 7/ /0 /1 /1 /10-7 4,863 2:33 5/21 vs. Reading 1-3 L 23-16 Savyer Gipson-Long Blas Castano - 7/1 /1 /1 /1 /1 /1 /1 /1 /1 /1 /1 /1 /1 /								_			
Sh14 @ Portland 6-2 W 20-11 Shawn Semple Brendan Nail - 6/2/13/3-for-5 7/034 249 Sh16 vs. Reading 14-10 W 21-12 Tamore Myatt Zach Linginfelter - 16/01/21/16/-57 7/034 214 Sh16 vs. Reading 14-3 W 22-13 Shawn Bemple Tyler Phillips - 6/1/12/16/or-7 4,43 233 251 Sh18 vs. Reading 1-3 W 22-13 Shawn Semple Fyler Phillips - 5/0/9/1-10-7 6,485 233 Sh20 vs. Reading 1-3 L 23-15 Dawl Parkinson Bane Abeyta - 5/0/9/1-10-7 7,485 233 233 257 Staver Openinge 10/0/7/1-10-7 7,405 233 233 257 257 Erie 3-17 W 24-16 Richard Fitts Alger Molton Staver Openings 10/0/7/1-16-7 7,070 220 234 S/26 Erie 3-17 L 24-18 Keider Montero Gray Gampo - 8/1/8/3-for-17 228								_			
5/14 @ Portland 1-3 L 20-12 Bran Van Belle Blane Abeyta Luis Guerrero 6/0/1/2/1-for-7 7,388 2:14 5/16 vs. Reading 1-9 L 21-13 Cristian Hernandez Blas Castano - 6/1/1/2/0-for-5 7,203 251 5/17 vs. Reading 1-3 W 23-13 Lisandro Santos First Schulze - 5/0/9/1-for-8 5/38 234 5/20 vs. Reading 1-3 L 23-15 David Parkinson Blane Abeyta First Schulze 9/0/1/0/1-for-9 4.855 233 5/21 vs. Reading 1-3 L 23-15 David Parkinson Blane Abeyta Brett Schulze 9/0/1/0/1-for-7 7,070 2250 5/23 @ Erie 3-1 L 24-16 Richard Fitts RJ Petit Steven Jennings Taylor Lehman 7/1/1/4/2-for-1 7,070 2230 2331 5/26 @ Erie 3-17 L 24-17 Tim Maughton Jusuth Wilson Alare								-			
5/16 vs. Reading 14-10 W 21-12 Tanner Myatt Zach Linghfelter - 14/3/9/5-for-17 4,037 312 5/17 vs. Reading 1-3 W 22-13 Shawn Sample Tyler Philips - 11/4/8/3-for-7 4,445 233 5/19 vs. Reading 4-3 W 23-13 Lisandro Santos Brett Schulze - 5/0/9/1-for-63 5,738 254 5/20 vs. Reading 1-3 L 23-15 David Parkinson Blane Abeyta Brett Schulze 9/0/10/1-for-9 4,632 233 5/21 vs. Reading 1-3 L 23-15 David Parkinson Blane Abeyta Brett Schulze 9/0/10/1-for-9 4,632 233 5/23 ØErie 3-7 L 23-16 Roider Montero Gray Fenter - 8/1/10/1-40-11 1,71 22-29 2-46 5/26 ØErie 3-17 L 24-18 Mider Mintero Gray Fenter - 8/1/10/1-10-75 4,737 2.41 5/26 ØErie 3-17 L 24-19								- Luia Guarrara			
5/17 vs. Reading 1-9 L 21-13 Cristian Hernandez Blas Castano - 6/1/12/bfor-7 7,203 25:1 5/19 vs. Reading 1-3 W 23-13 Shawn Semple Tyter Phillips - 11/4/8/bfor-7 6,453 23:3 5/19 vs. Reading 5-6 L 23-14 Matt Seelinger Steven Jennings Taylor Lehman 7/3/1/0-for-7 6,453 23:3 5/21 vs. Reading 1-3 L 23-16 David Parkinson Blane Abeyta - 7/1/14/2-for-11 1.791 2:50 5/24 Ø Erie 3-1 W 24-16 Richmorto Gray Fenter - 7/1/14/2-for-11 2,702 2:36 5/26 Ø Erie 3-17 L 24-18 Koider Montoro Gray Fenter - 9/1/16/3-for-17 2:20 2:33 5/27 Ø Erie 3-1 L 25-20 Grant Gambrell Richard Hits Aukar Mauricio 1/1/12/16-16 5/1/12 2:02 2:33 5/28 Ø Erie 3-2 W 25-20 Gra								Luis Guerrero			
5/18 vs. Reading 10-3 W 22-13 Shawn Semple Tyler Phillips - 11/4/8/3-for-7 4,445 2.39 5/10 vs. Reading 5-6 L 23-14 Matt Seelinger Steven Jennings Taylor Lehman 7/3/7/0-for-7 6,463 2.33 5/21 vs. Reading 1-3 L 23-15 David Parkinson Blane Abeyta Brett Schulze 9/0/10/1-for-9 4,855 2.18 5/23 Ø Erie 3-7 L 23-16 Bavid Parkinson Blane Abeyta Brett Schulze 9/0/10/1-for-7 7,070 2.002 2.23 5/26 Ø Erie 3-17 W 24-16 Richard Fitts RJ Petit Steven Jennings 10/0/7/1-for-7 7,070 2.002 2.23 5/26 Ø Erie 3-17 L 24-19 Michael Bienlion Blane Abeyta - 9/1/10/1-for-6 5/172 2.213 5/370 vs. Portland 1-3 L 25-20 Grant Gambrell Richard Fitts Luis Guerrero 4/1/10/0-for-6		•						-			
5/19 vs. Reading 4.3 W 23-13 Lisandro Santos Brett Schulze - 5/0 / 9/1-for-8 5,788 2:54 5/20 vs. Reading 1-3 L 23-15 David Parkinson Blane Abeyta Brett Schulze 9/0/10/1-for-9 4,855 2:18 5/21 @ Erie 3-7 L 23-16 Sawyer Gipson-Long Blas Castano - 7/1/14/2-for-11 1,791 2:50 5/24 @ Erie 3-1 W 24-16 Richard Fitts AJ Petit Steven Jennings 10/0/7/1-for-7 7,070 2:20 2:38 5/26 @ Erie 3-17 L 24-19 Michael Bienlien Blane Abeyta - 8/1/8/3-for-12 2:002 2:33 2:46 5/28 @ Erie 3-2 W 2:5-0 Grant Gambrell Richard Fitts Luis Guerrero 4/1/10/2-for-6 5,172 2:21 5/30 vs. Portland 1-7 W 2?-20 Clayton Beeter Piran Van Belle Alex Maurico <		•						-			
5/20 vs. Reading 5-6 L 23-14 Matt Seelinger Steven Jennings Taylor Lehman 7/3/7/0-for-7 6,463 2.33 5/21 @ Erie 3-7 L 23-16 Sawyer Gipson-Long Blane Abeyta Brett Schulze 9/0/10/1-for-7 7,070 2.20 5/24 @ Erie 3-1 W 24-16 Richard Fitts RJ Petit Steven Jennings 10/0/7/1-lor-7 7,070 2.20 5/25 @ Erie 6-7 L 24-16 Richard Fitts RJ Petit Adam Wolf 7/1/14/2-for-11 1,791 2.002 2.38 5/26 @ Erie 3-10 L 24-18 Keider Montror Gray Fenter - 9/1/10/2-for-6 3,732 2.41 5/26 w. Portland 1-3 L 25-20 Grant Gambrell Blane Abeyta - 9/1/10/2-for-6 5,732 2.21 5/31 vs. Portland 1-7 W 27-20 Gatto Bambrell Bichard Fitts Have Mauricio 6/2/17/0-for-4 7,078 2.21 5/30 vs. Portland 1-7 W		•						-			
5/21 vs. Reading 1-3 L 23-15 David Parkinson Blane Asyta Breit Schulze 9/0/10/1-for-9 4,855 2:18 5/24 @ Erie 3-7 L 23-16 Sawyer Gipson-Long Blas Castano - 7/1/11/3/2-for-12 2:00 2:30 5/26 @ Erie 6-7 L 24-16 Richard Fitts RJ Petit Steven Jennings 10/0/7/1-for-7 7,070 2:20 5/26 @ Erie 4-10 L 24-18 Keider Montero Gray Fenter - 8/1/18/3-for-17 2:22 2:46 5/27 @ Erie 3-17 L 24-19 Michael Bienlien Blae Abeyta - 9/1/10/2-for-5 4,379 2:41 5/28 @ Erie 3-2 W 25-20 Grant Gambrell Richard Fitts Luis Guerrero 4/1/10/0-for-6 5,172 2:21 5/31 vs. Portland 1-7 W 27-20 Justin Wilson Ryaz Erieriafin - 7/2/11/3-for-10 4069 2:45 6/2 5/27 6/2/10/1-4/0-7 5,686 3:18 (3:1)		•						-			
5/23 @ Frie 3-7 L 23-16 Sawyer Gipson-Long Blac Statino - 7/1/14/2-for-11 1,791 2:50 5/26 @ Frie 3-1 W 24-16 Richard Fitts RJ Petit Steven Jennings 10/0/7/1-for-7 7/00 2:20 2:38 5/26 @ Frie 3-11 L 24-19 Kichard Fitts Richard Fitts Adam Wolf 7/1/12/3-for-12 2:00 2:38 5/27 @ Frie 3-17 L 24-19 Michael Bienline Blane Abeyta - 8/1/8/3-for-17 2:22 2:46 5/28 @ Frie 3-2 W 25-19 Justin Wilson Bill Lescher Alex Maurcio 7/0/6/2-for-8 2:301 2:27 5/30 vs. Portland 1-3 L 2:5-20 Grant Gambrel Biale Alex Maurcio 6/2/7/10-for-4 7.078 2:27 JUNE OPPONENT SCORE RESULT RECORD WINNER LOSER Save #HTs/HRs/Ks/RISP ATT TME (delay) 6/1 vs. Portland 3-4 W 2:21								,			
5/24 © Frie 3-1 W 24-16 Richard Fitts R J Petit Staven Jennings 10//07/1-for-7 7,070 2-20 5/25 @ Erie 4-10 L 24-18 Keider Montero Gray Fenter - 8/1/8/3-for-12 20.02 2:38 5/26 @ Erie 3-17 L 24-18 Keider Montero Gray Fenter - 9/1/10/2-for-5 4,379 2.41 5/28 @ Erie 3-17 L 24-19 Michael Bienlien Blae Abeyta - 9/1/10/2-for-8 2,301 2.25 5/30 vs. Portland 1-3 L 25-20 Gray Top Beeter Alker Mauricio 6/1/1/10/0-for-6 5,172 2.21 JUNE OPPONENT SCORE RESULT RECORD WINNER LOSER SAVE #HITs/HRs/Ks/RISP ATT. TIME (delay) 6/1 vs. Portland 9-7 W 23-20 Biane Abeyta - 7/2/3/1/10/1-for-6 7,403 251 6/2 vs. Portland								Brett Schulze			
S/25 @ Erie 6-7 L 24-17 Tim Naughton Justin Wilson Adam Wolf 7/1/12/3-for-12 2.002 2.38 5/26 @ Frie 4-10 L 24-18 Keider Montero Gray Fenter - 8/1/18/3-for-17 2.202 2.38 5/26 @ Frie 3-17 L 24-19 Michael Bienilen Blane Abeyta - 8/1/10/2-for-5 3.79 2.41 5/28 @ Frie 3-2 W 25-19 Grant Gambrell Bien Abeyta Alex Mauricio 7/0/0/6/2-for-8 2.301 2.225 5/31 vs. Portland 4-2 W 26-20 Clayton Beeter Brian Van Belle Alex Mauricio 6/2/7/0-for-4 7.078 2.27 JUNE OPPONENT SCORE RESULT RECORD WINNER LOSER SAVE # HITS/HRS/KS/RISP ATT. TIME (delay) 6/1 vs. Portland 9-7 W 28-20 Blane Abeyta Myan Fernandez - 10/1/13/3-for-12 6.30 2.3								-			
5/26 @ Erie 4-10 L 24-18 Keider Montero Gray Fenter - 8/1/8/3-for-17 2/29 246 5/27 @ Erie 3-17 L 24-19 Michael Bienlien Blane Abeyta - 9/1/10/2-for-5 4,379 2.41 5/28 @ Erie 3-2 W 25-19 Justin Wilson Billy Lescher Alex Mauricio 7/0/6/2-for-6 5,172 2.21 5/30 vs. Portland 4-2 W 26-20 Clayton Beeter Bian Van Belle Alex Mauricio 6/2/7/0-for-4 7,078 2:27 JUNE OPPONENT SCORE RESUT RECORD Wilkon Ryaz Zefrjahn - 7/2/11/3-for-10 4,069 2:45 6/1 vs. Portland 1-7 W 27-20 Justin Wilson Ryaz Zefrjahn - 7/2/2/1/0-for-4 7,078 2:27 6/1 vs. Portland 3-4 L 28-21 Jacob Webb Blas Castano Luis Guerrero 7/2/2/8/1-for-6 7,403 2:56 <td></td>											
5/27 @ Erie 3-17 L 24-19 Michael Bienlen Blane Abeyta - 9/1/10/2-for-5 4,37 2-41 5/28 @ Erie 3-2 W 25-19 Justin Wilson Billy Lescher Alex Mauricio 7/0/6/2-for-5 4,37 2,301 2:25 5/30 vs. Portland 4-2 W 26-20 Clayton Beeter Bina Van Belle Alex Mauricio 6/1/1/0/1-for-4 7/0/8 2:27 6/1 vs. Portland 1-7 W 26-20 Justin Wilson Ryan Zeferjahn - 7/2/11/3-for-10 4,069 2:45 6/1 vs. Portland 3-7 W 28-21 Jacob Webb Blas Castano Luis Guerrero 7/2/8/1-for-6 7,403 2:51 6/2 vs. Portland 5-4 W 29-21 Tanner Myatt Ryan Fernandez - 7/2/13/0-for-7 5,666 3:18 (:31) 6/3 vs. Portland 5-4 W 29-21 Clayton Beeter Nick Garcia - 7/2/13/0-for-7		@ Erie				Tim Naughton	Justin Wilson	Adam Wolf	7 / 1 / 12 / 3-for-12		
5/28 @ Erie 3-2 W 25-19 Justin Wilson Billy Lescher Alex Mauricio 7/0/6/2-for-8 2,201 2:25 5/30 vs. Portland 1-3 L 25-20 Grant Gambrell Richard Fitts Luis Guerrero 4/1/10/0-for-6 5,172 2:21 JUNE OPPONENT SCORE RESULT RECORD WINNER LOSER SAVE # HTS/HBs/Ks/RISP ATT. TIME (delay) 6/1 vs. Portland 9-7 W 27-20 Justin Wilson Ryan Zeferjahn - 7/2/11/3-for-10 4,069 2:45 6/2 vs. Portland 9-7 W 28-20 Biane Abeyta Wyat Olds Danny Watson 9/2/10/3-for-7 5,666 3:18 (:31) 6/2 vs. Portland 5-4 W 29-21 Tanner Myatt Ryan Zeferjahn - 10/1/13/3-for-12 6,302 2:35 6/3 ws. Portland 5-4 W 30-21 Clayton Beeter Nick Garcia - 10/1/13/5-for-15 6,472	5/26	@ Erie	4-10	L	24-18	Keider Montero	Gray Fenter	-	8 / 1 / 8 / 3-for-17		2:46
5/30 vs. Portland 1-3 L 25-20 Grant Gambrell Richard Fitts Luis Guerrero 4/1/10/0-for-6 5,172 2:21 5/31 vs. Portland 4-2 W 26-20 Clayton Beeter Brian Van Belle Alex Mauricio 6/2/7/0-for-4 7,078 2:27 6/1 vs. Portland 11-7 W 27-20 Justin Wilson Ryan Zeferjahn - 7/2/11/3-for-10 4,069 2:45 6/2 vs. Portland 3-4 L 28-20 Blane Abeyta Wyatt Olds Danny Watson 9/2/10/3-for-7 5,686 3:18 (31) 6/4 vs. Portland 5-4 W 29-21 Tanner Myatt Ryan Fernandez - 7/2/8/1-for-6 7,402 2:51 6/6 @ Hartford 4-0 W 30-21 Clayton Beeter Nick Garcia - 7/2/8/1-for-6 7,423 2:48 6/8 @ Hartford 7-5 W 31-22 Blane Abeyta Jacob Kostyshock Zac Houston 10/1/13/5-for-15 6,847 2:43 6/9 @ Hartford 10-2 W <td< td=""><td>5/27</td><td>@ Erie</td><td>3-17</td><td></td><td></td><td>Michael Bienlien</td><td>Blane Abeyta</td><td></td><td>9/1/10/2-for-5</td><td></td><td></td></td<>	5/27	@ Erie	3-17			Michael Bienlien	Blane Abeyta		9/1/10/2-for-5		
5/30 vs. Portland 1-3 L 25-20 Grant Gambrell Richard Fitts Luis Guerrero 4/1/10/0-for-6 5,172 2:21 5/31 vs. Portland 4-2 W 26-20 Clayton Beeter Brian Van Belle Alex Mauricio 6/2/7/0-for-4 7,078 2:27 6/1 vs. Portland 11-7 W 27-20 Justin Wilson Ryan Zeferjahn - 7/2/11/3-for-10 4,069 2:45 6/2 vs. Portland 3-4 L 28-20 Blane Abeyta Wyatt Olds Danny Watson 9/2/10/3-for-7 5,686 3:18 (:31) 6/4 vs. Portland 5-4 W 29-21 Tanner Myatt Ryan Fernandez - 7/2/81/-16-6 7,42 2:33 2:35 (F/10) 6/6 @ Hartford 4-5 L 30-22 Austin Kitchen Tanner Myatt Dugan Darnell 10/2/10/0-for-4 6;46 2:31 6/7 @ Hartford 7-5 W 31-22 Blane Abeyta Jacob Kostyshock Zac Houston 10/1/1/3/5-for-15 6;847 2:43 6/10 @ Hartford	5/28	@ Erie	3-2	W	25-19	Justin Wilson	Billy Lescher	Alex Mauricio	7/0/6/2-for-8	2,301	2:25
5/31 vs. Portland 4-2 W 26-20 Clayton Beeter Brian Van Belle Alex Mauricio 6/2 / 7/0-for-4 7,078 2:27 JUNE OPPONENT SCORE RESULT RECORD WINNER LOSE SAVE #HT5/HR5/K5/RISP ATT. TIME (delay) 6/1 vs. Portland 1-7 W 28-20 Blane Abeyta Wyatt Olds Danny Watson 9/2 / 10/3-for-7 5,686 3:18 (31) 6/3 vs. Portland 5-4 W 29-21 Tanner Myatt Blas Castano Luis Guerrero 7/2 / 8/1 - for-6 7,403 2:51 6/6 @ Hartford 4-0 W 30-21 Clayton Beeter Nick Garcia - 7/2 / 13/3 - for-18 6,309 2:35 (F/10) 6/7 @ Hartford 7.5 W 31-22 Blane Abeyta Jacob Kostyshock Zac Houston 10 / 1 / 13/3 - for-13 6,847 2:43 6/9 @ Hartford 11-4 W 32-22 Edgar Barclay Joe Rock - 8/3 / 13/2 - for	5/30	vs. Portland	1-3	L		Grant Gambrell					
JUNE OPPONENT SCORE RESULT RECORD WINNER LOSER SAVE # HTS/HRs/Ks/RISP ATT. TIME (delay) 6/1 vs. Portland 11-7 W 27-20 Justin Wilson Ryan Zeferjahn - 7 / 2 / 11 / 3 for-10 4,069 2.45 6/2 vs. Portland 3-4 L 28-21 Jacob Webb Blas Castano Luis Guerrero 7 / 2 / 11 / 3 for-12 6,309 2.35 (1710) 6/3 vs. Portland 5-4 W 29-21 Tanner Myatt Ryan Zeferjahn - 7 / 2 / 13 / oftor-4 6,409 2.35 (1710) 6/6 @ Hartford 4-0 W 30-22 Austin Kitchen Tanner Myatt Dugan Darnell 10 / 2 / 10 / oftor-9 6,283 2.48 6/8 @ Hartford 7-5 W 31-22 Edgar Barclay Jacob Kostyshock Zac Houston 10 / 1 / 13 / 5 for-15 6,847 2.43 6/9 @ Hartford 10-2 W 33-22 Richard Fitts Chris McMahon -	5/31	vs. Portland	4-2	W	26-20	Clayton Beeter		Alex Mauricio		7,078	2:27
6/1 vs. Portland 11-7 W 27-20 Justin Wilson Ryan Zeferjahn - 7/2/11/3-for-10 4,069 2:45 6/2 vs. Portland 9-7 W 28-20 Blane Abeyta Wyat Olds Danny Watson 9/2/10/3-for-7 5,686 3:18 (:31) 6/3 vs. Portland 3-4 L 28-20 Blane Abeyta Wyat Olds Danny Watson 9/2/10/3-for-7 5,686 3:18 (:31) 6/4 vs. Portland 5-4 W 29-21 Tanner Myatt Ryan Fernandez - 10/1/13/5-for-6 7,403 2:51 6/6 @ Hartford 4-0 W 30-21 Clayton Beeter Nick Garcia - 7/2/13/0-for-4 6,465 2:31 6/7 @ Hartford 7-5 W 31-22 Blane Abeyta Jacob Kostyshock Zac Houston 10/1/13/5-for-15 6,474 2:43 6/9 @ Hartford 10-2 W 32-22 Edgar Barclay Joe Rock - 8/3/13/2-for-13 7,122 2:55 6/10 @ Hartford 10-2 W 34-22	JUNE			RESULT							
6/2 vs. Portland 9-7 W 28-20 Blane Abeyta Wyatt Olds Danny Watson 9/2/10/3-for-7 5,686 3:18 (:31) 6/3 vs. Portland 3-4 L 28-21 Jacob Webb Blas Castano Luis Guerrero 7/2/8/1-for-6 7,403 2:51 6/4 vs. Portland 5-4 W 29-21 Tanner Myatt Ryan Fernandez - 10/1/13/3-for-12 6,309 2:35 (F/10) 6/6 @ Hartford 4-0 W 30-21 Clayton Beeter Nick Garcia - 7/2/18/0-for-4 6,465 2:31 6/7 @ Hartford 4-5 L 30-22 Austin Kitchen Tanner Myatt Dugan Darnell 10/2/10/0-for-9 6,283 2:48 6/9 @ Hartford 11-4 W 32-22 Edgar Barclay Joe Rock - 8/3/13/2-for-13 7,122 2:55 6/10 @ Hartford 10-2 W 33-22 Richard Fitts Chris McMahon - 6/2/10/1-for-3 7,372 2:15 6/11 @ Hartford 10-2 W 35-22	6/1	vs. Portland	11-7	W	27-20	Justin Wilson	Ryan Zeferjahn	-		4,069	2:45
6/3 vs. Portland 3-4 L 28-21 Jacob Webb Blas Castano Luis Guerrero 7/2/8/1-for-6 7,403 2:51 6/4 vs. Portland 5-4 W 29-21 Tanner Myatt Ryan Fernandez - 10/1/13/3-for-12 6,465 2:31 6/6 @ Hartford 4-0 W 30-21 Clayton Beeter Nick Garcia - 7/2/3/0-for-4 6,465 2:31 6/7 @ Hartford 4-5 L 30-22 Austin Kitchen Tanner Myatt Dugan Darnell 10/2/10/0-for-9 6,283 2:48 6/8 @ Hartford 7-5 W 31-22 Blane Abeyta Jacob Kostyshock Zac Houston 10/1/13/5-for-13 7,122 2:55 6/10 @ Hartford 10-2 W 33-22 Edgar Barclay Joe Rock - 8/3/13/2-for-13 7,122 2:55 6/11 @ Hartford 10-2 W 34-22 Clayton Beeter Nick Garcia - 13/1/10/4-for-14 3,672 2:46 6/14 vs. Altoona 8-4 W 35-22 Ste	6/2			W		Blane Abeyta		Danny Watson			
6/4 vs. Portland 5-4 W 29-21 Tanner Myatt Ryan Fernandez - 10 / 1 / 13 / 3-for-12 6,309 2:35 (F/10) 6/6 @ Hartford 4-0 W 30-21 Clayton Beeter Nick Garcia - 7 / 2 / 13 / 0-for-4 6,465 2:31 6/7 @ Hartford 4-5 L 30-22 Austin Kitchen Tanner Myatt Dugan Darnell 10 / 2 / 10 / 0-for-9 6,283 2:48 6/8 @ Hartford 7-5 W 31-22 Blane Abeyta Jacob Kostyshock Zac Houston 10 / 1 / 13 / 5-for-15 6,847 2:43 6/9 @ Hartford 11-4 W 32-22 Edgar Barclay Joe Rock - 8 / 3 / 13 / 2-for-13 7,122 2:55 6/10 @ Hartford 10-2 W 34-22 Clayton Beeter Nick Garcia - 13 / 1 / 14 / 4 / 14 / 3-for-10 7,254 2:42 6/13 vs. Altoona 8-4 W 35-22 Steven Jennings Omar Cruz - 13 / 1 / 10 / 4-for-14 3,672 2:46 6/14 vs. Altoona 6-3	6/3										
6/6 @ Hartford 4-0 W 30-21 Clayton Beeter Nick Garcia - 7/2/13/0-for-4 6,465 2:31 6/7 @ Hartford 4-5 L 30-22 Austin Kitchen Tanner Myatt Dugan Darnell 10/2/10/0-for-9 6,283 2:48 6/8 @ Hartford 7-5 W 31-22 Blane Abeyta Jacob Kostyshock Zac Houston 10/1/13/5-for-15 6,847 2:43 6/9 @ Hartford 11-4 W 32-22 Richard Fitts Chris McMahon - 8/3/13/2-for-13 7,372 2:15 6/10 @ Hartford 10-2 W 33-22 Richard Fitts Chris McMahon - 6/2/10/1-for-3 7,372 2:15 6/11 @ Hartford 10-2 W 35-22 Steven Jennings Omar Cruz - 13/1/10/4-for-14 3,672 2:46 6/14 vs. Altoona 5-4 W 36-22 Blane Abeyta Jared Jones Danny Watson 11/3/4/2-for-5 4,357 2:40 6/14 vs. Altoona 6-3 W 37-22								-			
6/7 @ Hartford 4-5 L 30-22 Austin Kitchen Tanner Myatt Dugan Darnell 10/2/10/0-for-9 6,283 2:48 6/8 @ Hartford 7.5 W 31-22 Blane Abeyta Jacob Kostyshock Zac Houston 10/1/13/5-for-15 6,847 2:43 6/9 @ Hartford 11-4 W 32-22 Edgar Barclay Joe Rock - 8/3/13/2-for-13 7,122 2:55 6/10 @ Hartford 10-2 W 33-22 Richard Fitts Chris McMahon - 6/2/10/1-for-3 7,372 2:15 6/11 @ Hartford 10-2 W 34-22 Clayton Beeter Nick Garcia - 13/4/4/14/3-for-10 7,254 2:42 6/13 vs. Altoona 8-4 W 35-22 Steven Jennings Omar Cruz - 13/1/10/4-for-14 3,672 2:46 6/14 vs. Altoona 6-3 W 37-22 Tanner Myatt Cameron Junker - 6/2/7/1-for-5 4,357 2:40 6/16 vs. Altoona 8-1 W 38-23 Clayton								-			
6/8 @ Hartford 7-5 W 31-22 Blane Abeyta Jacob Kostyshock Zac Houston 10/1/13/5-for-15 6,847 2:43 6/9 @ Hartford 11-4 W 32-22 Edgar Barclay Joe Rock - 8/3/13/2-for-13 7,122 2:55 6/10 @ Hartford 5-2 W 33-22 Richard Fitts Chris McMahon - 6/2/10/1-for-3 7,372 2:15 6/11 @ Hartford 10-2 W 35-22 Clayton Beeter Nick Garcia - 14/4/14/3-for-10 7,254 2:42 6/14 vs. Altoona 8-4 W 35-22 Blane Abeyta Jared Jones Danny Watson 11/3/4/2-for-9 3,747 2:34 6/15 vs. Altoona 6-3 W 37-22 Tanner Myatt Cameron Junker - 8/2/11/0-for-4 6,609 2:30 6/16 vs. Altoona 8-1 W 39-23 Ian Hamilton Noe Toribio Tanner Myatt 7/111/2-for-6 7,488 2:26 6/18 vs. Altoona 4-3 W 39-23 Ian Ha								Dugan Darnell			
6/9 @ Hartford 11-4 W 32-22 Edgar Barclay Joe Rock - 8/3/13/2-for-13 7,122 2:55 6/10 @ Hartford 5-2 W 33-22 Richard Fitts Chris McMahon - 6/2/10/1-for-3 7,372 2:15 6/11 @ Hartford 10-2 W 34-22 Clayton Beeter Nick Garcia - 14/4/14/3-for-10 7,254 2:42 6/13 vs. Altoona 8-4 W 35-22 Bteven Jennings Omar Cruz - 13/1/10/4-for-14 3,672 2:46 6/14 vs. Altoona 6-3 W 36-22 Blane Abeyta Jared Jones Danny Watson 11/3/4/2-for-9 3,747 2:34 6/15 vs. Altoona 6-3 W 37-23 Nick Dombkowski Richard Fitts - 6/2/7/1/16r-5 4,357 2:40 6/17 vs. Altoona 8-1 W 38-23 Clayton Beeter Anthony Solometo - 9/3/10/2-for-6 7,488 2:26 6/18 vs. Altoona 4-3 W 39-23 Ian Hamilton							'				
6/10 @ Hartford 5-2 W 33-22 Richard Fitts Chris McMahon - 6/2 / 10 / 1-for-3 7,372 2:15 6/11 @ Hartford 10-2 W 34-22 Clayton Beeter Nick Garcia - 14 / 4 / 14 / 3-for-10 7,254 2:42 6/13 vs. Altoona 8-4 W 35-22 Steven Jennings Omar Cruz - 13 / 1 / 10 / 4-for-14 3,672 2:46 6/14 vs. Altoona 5-4 W 36-22 Blane Abeyta Jared Jones Danny Watson 11 / 3 / 4 / 2-for-9 3,747 2:34 6/15 vs. Altoona 6-3 W 37-22 Tanner Myatt Cameron Junker - 6 / 2 / 1 / 1 / 0 - for-4 6,609 2:30 6/16 vs. Altoona 8-1 W 38-23 Clayton Beeter Anthony Solometo - 9 / 3 / 10 / 2-for-6 7,488 2:26 6/18 vs. Altoona 8-1 W 39-23 Ian Hamilton Noe Toribio Tanner Myatt 7 / 1 / 11 / 0-for-6 7,389 2:17 6/20 vs. New Hampshire 1-4								-			
6/11 @ Hartford 10-2 W 34-22 Clayton Beeter Nick Garcia - 14/4/14/3-for-10 7,254 2:42 6/13 vs. Altoona 8-4 W 35-22 Steven Jennings Omar Cruz - 13/1/10/4-for-14 3,672 2:46 6/14 vs. Altoona 5-4 W 36-22 Blane Abeyta Jared Jones Danny Watson 11/3/4/2-for-9 3,747 2:34 6/15 vs. Altoona 6-3 W 37-22 Tanner Myatt Cameron Junker - 6/2/7/1-for-5 4,357 2:40 6/16 vs. Altoona 2-6 L 37-23 Nick Dombkowski Richard Fitts - 8/2/11/0-for-4 6,609 2:30 6/17 vs. Altoona 8-1 W 38-23 Clayton Beeter Anthony Solometo - 9/3/10/2-for-6 7,488 2:26 6/18 vs. Altoona 4-3 W 39-23 Ian Hamilton Noe Toribio Tanner Myatt 7/1/11/2-for-6 7,389 2:17 6/20 vs. New Hampshire 1-4 L 39-25								_			
6/13 vs. Altoona 8-4 W 35-22 Steven Jennings Omar Cruz - 13/1/10/4-for-14 3,672 2:46 6/14 vs. Altoona 5-4 W 36-22 Blane Abeyta Jared Jones Danny Watson 11/3/4/2-for-9 3,747 2:34 6/15 vs. Altoona 6-3 W 37-22 Tanner Myatt Cameron Junker - 6/2/7/1-for-5 4,357 2:40 6/16 vs. Altoona 2-6 L 37-23 Nick Dombkowski Richard Fitts - 8/2/11/0-for-4 6,609 2:30 6/17 vs. Altoona 8-1 W 38-23 Clayton Beeter Anthony Solometo - 9/3/10/2-for-6 7,488 2:26 6/18 vs. Altoona 4-3 W 39-23 Ian Hamilton Noe Toribio Tanner Myatt 7/1/11/2-for-6 7,488 2:26 6/18 vs. New Hampshire 1-4 L 39-24 Gabriel Ponce Carlos Rodon - 2/1/13/0-for-0 3,925 2:32 6/21 vs. New Hampshire 1-2 L 39-25											
6/14 vs. Altoona 5-4 W 36-22 Blane Abeyta Jared Jones Danny Watson 11/3/4/2-for-9 3,747 2:34 6/15 vs. Altoona 6-3 W 37-22 Tanner Myatt Cameron Junker - 6/2/7/1-for-5 4,357 2:40 6/16 vs. Altoona 2-6 L 37-23 Nick Dombkowski Richard Fitts - 8/2/11/0-for-4 6,609 2:30 6/17 vs. Altoona 8-1 W 38-23 Clayton Beeter Anthony Solometo - 9/3/10/2-for-6 7,488 2:26 6/18 vs. Altoona 4-3 W 39-23 Ian Hamilton Noe Toribio Tanner Myatt 7/1/11/2-for-6 7,488 2:26 6/18 vs. New Hampshire 1-4 L 39-24 Gabriel Ponce Carlos Rodon - 2/1/13/0-for-0 4,628 2:14 6/21 vs. New Hampshire 1-2 L 39-25 Chad Dallas Ian Hamilton TJ Brock 2/1/11/0-for-0 3,925 2:32 6/22 vs. New Hampshire 1-2 L 39-25 </td <td></td> <td></td> <td></td> <td></td> <td></td> <td></td> <td></td> <td>_</td> <td></td> <td></td> <td></td>								_			
6/15 vs. Altoona 6-3 W 37-22 Tanner Myatt Cameron Junker - 6/2/7/1-for-5 4,357 2:40 6/16 vs. Altoona 2-6 L 37-23 Nick Dombkowski Richard Fitts - 8/2/11/0-for-4 6,609 2:30 6/17 vs. Altoona 8-1 W 38-23 Clayton Beeter Anthony Solometo - 9/3/10/2-for-6 7,488 2:26 6/18 vs. Altoona 4-3 W 39-23 Ian Hamilton Noe Toribio Tanner Myatt 7/1/11/2-for-6 7,389 2:17 6/20 vs. New Hampshire 1-4 L 39-24 Gabriel Ponce Carlos Rodon - 2/1/13/0-for-0 4,628 2:14 6/21 vs. New Hampshire 1-2 L 39-25 Chad Dallas Ian Hamilton TJ Brock 2/1/13/0-for-0 3,925 2:32 6/22 vs. New Hampshire 4-3 W 40-25 Justin Wilson Adrian Hernandez - 4/2/18/1-for-15 4,558 3:51 (F/14) 6/23 vs. New Hampshire 12-1 W <								- Doppy Motors			
6/16 vs. Altoona 2-6 L 37-23 Nick Dombkowski Richard Fitts - 8/2/11/0-for-4 6,609 2:30 6/17 vs. Altoona 8-1 W 38-23 Clayton Beeter Anthony Solometo - 9/3/10/2-for-6 7,488 2:26 6/18 vs. Altoona 4-3 W 39-23 Ian Hamilton Noe Toribio Tanner Myatt 7/1/11/2-for-6 7,389 2:17 6/20 vs. New Hampshire 1-4 L 39-24 Gabriel Ponce Carlos Rodon - 2/1/13/0-for-0 4,628 2:14 6/21 vs. New Hampshire 1-2 L 39-25 Chad Dallas Ian Hamilton TJ Brock 2/1/11/0-for-0 3,925 2:32 6/22 vs. New Hampshire 4-3 W 40-25 Justin Wilson Adrian Hernandez - 4/2/18/1-for-15 4,558 3:51 (F/14) 6/23 vs. New Hampshire 12-1 W 41-25 Danny Watson Luis Quiñones - 9/5/13/3-for-8 4,092 2:21 (109) 6/24 vs. New Hampshire 3-1 W<								Daminy Watson			
6/17 vs. Altoona 8-1 W 38-23 Clayton Beeter Anthony Solometo - 9/3/10/2-for-6 7,488 2:26 6/18 vs. Altoona 4-3 W 39-23 Ian Hamilton Noe Toribio Tanner Myatt 7/1/11/2-for-6 7,488 2:26 6/20 vs. New Hampshire 1-4 L 39-24 Gabriel Ponce Carlos Rodon - 2/1/13/0-for-0 4,628 2:14 6/21 vs. New Hampshire 1-2 L 39-25 Chad Dallas Ian Hamilton TJ Brock 2/1/11/0-for-0 3,925 2:32 6/22 vs. New Hampshire 4-3 W 40-25 Justin Wilson Adrian Hernandez - 4/2/18/1-for-15 4,558 3:51 (F/14) 6/23 vs. New Hampshire 12-1 W 41-25 Danny Watson Luis Quiñones - 9/5/13/3-for-8 4,092 2:21 (:09) 6/24 vs. New Hampshire 3-1 W 42-25 Ian Hamilton Connor Cooke Alex Mauricio 7/0/8/4-for-15 5,232 2:31 6/25 vs. New Hampshire 7-8 <td></td> <td></td> <td></td> <td></td> <td></td> <td></td> <td></td> <td>-</td> <td></td> <td></td> <td></td>								-			
6/18 vs. Altoona 4-3 W 39-23 Ian Hamilton Noe Toribio Tanner Myatt 7/1/1/1/2-for-6 7,389 2:17 6/20 vs. New Hampshire 1-4 L 39-24 Gabriel Ponce Carlos Rodon - 2/1/13/0-for-0 4,628 2:14 6/21 vs. New Hampshire 1-2 L 39-25 Chad Dallas Ian Hamilton TJ Brock 2/1/11/0-for-0 3,925 2:32 6/22 vs. New Hampshire 4-3 W 40-25 Justin Wilson Adrian Hernandez - 4/2/18/1-for-15 4,558 3:51 (F/14) 6/23 vs. New Hampshire 12-1 W 41-25 Danny Watson Luis Quiñones - 9/5/13/3-for-8 4,092 2:21 (:09) 6/24 vs. New Hampshire 3-1 W 42-25 Ian Hamilton Connor Cooke Alex Mauricio 7/0/8/4-for-15 5,232 2:31 6/25 vs. New Hampshire 7-8 L 42-26 TJ Brock Zac Houston Mason Fluharty 9/0/9/4-for-12 5,120 3:05 (:15)							RICHARD FITTS	-			
6/20 vs. New Hampshire 1-4 L 39-24 Gabriel Ponce Carlos Rodon - 2 / 1 / 13 / 0-for-0 4,628 2:14 6/21 vs. New Hampshire 1-2 L 39-25 Chad Dallas Ian Hamilton TJ Brock 2 / 1 / 11 / 0-for-0 3,925 2:32 6/22 vs. New Hampshire 4-3 W 40-25 Justin Wilson Adrian Hernandez - 4 / 2 / 18 / 1-for-15 4,558 3:51 (F/14) 6/23 vs. New Hampshire 12-1 W 41-25 Danny Watson Luis Quiñones - 9 / 5 / 13 / 3-for-8 4,092 2:21 (:09) 6/24 vs. New Hampshire 3-1 W 42-25 Ian Hamilton Connor Cooke Alex Mauricio 7 / 0 / 8 / 4-for-15 5,232 2:31 6/25 vs. New Hampshire 7-8 L 42-26 TJ Brock Zac Houston Mason Fluharty 9 / 0 / 9 / 4-for-12 5,120 3:05 (:15)								-			
6/21 vs. New Hampshire 1-2 L 39-25 Chad Dallas Ian Hamilton TJ Brock 2 / 1 / 11 / 0-for-0 3,925 2:32 6/22 vs. New Hampshire 4-3 W 40-25 Justin Wilson Adrian Hernandez - 4 / 2 / 18 / 1-for-15 4,558 3:51 (F/14) 6/23 vs. New Hampshire 12-1 W 41-25 Danny Watson Luis Quiñones - 9 / 5 / 13 / 3-for-8 4,092 2:21 (:09) 6/24 vs. New Hampshire 3-1 W 42-25 Ian Hamilton Connor Cooke Alex Mauricio 7 / 0 / 8 / 4-for-15 5,232 2:31 6/25 vs. New Hampshire 7-8 L 42-26 TJ Brock Zac Houston Mason Fluharty 9 / 0 / 9 / 4-for-12 5,120 3:05 (:15)	6/18							Ianner Myatt			
6/22 vs. New Hampshire 4-3 W 40-25 Justin Wilson Adrian Hernandez - 4/2/18/1-for-15 4,558 3:51 (F/14) 6/23 vs. New Hampshire 12-1 W 41-25 Danny Watson Luis Quiñones - 9/5/13/3-for-8 4,092 2:21 (:09) 6/24 vs. New Hampshire 3-1 W 42-25 Ian Hamilton Connor Cooke Alex Mauricio 7/0/8/4-for-15 5,232 2:31 6/25 vs. New Hampshire 7-8 L 42-26 TJ Brock Zac Houston Mason Fluharty 9/0/9/4-for-12 5,120 3:05 (:15)	6/20							-			
6/23 vs. New Hampshire 12-1 W 41-25 Danny Watson Luis Quiñones - 9 / 5 / 13 / 3 -for-8 4,092 2:21 (:09) 6/24 vs. New Hampshire 3-1 W 42-25 Ian Hamilton Connor Cooke Alex Mauricio 7 / 0 / 8 / 4-for-15 5,232 2:31 6/25 vs. New Hampshire 7-8 L 42-26 TJ Brock Zac Houston Mason Fluharty 9 / 0 / 9 / 4-for-12 5,120 3:05 (:15)	6/21							TJ Brock			
6/23 vs. New Hampshire 12-1 W 41-25 Danny Watson Luis Quiñones - 9 / 5 / 13 / 3 -for-8 4,092 2:21 (:09) 6/24 vs. New Hampshire 3-1 W 42-25 Ian Hamilton Connor Cooke Alex Mauricio 7 / 0 / 8 / 4-for-15 5,232 2:31 6/25 vs. New Hampshire 7-8 L 42-26 TJ Brock Zac Houston Mason Fluharty 9 / 0 / 9 / 4-for-12 5,120 3:05 (:15)	6/22	vs. New Hampshire	4-3	W	40-25	Justin Wilson	Adrian Hernandez	-	4 / 2 / 18 / 1-for-15	4,558	3:51 (F/14)
6/24 vs. New Hampshire 3-1 W 42-25 Ian Hamilton Connor Cooke Alex Mauricio 7 / 0 / 8 / 4-for-15 5,232 2:31 6/25 vs. New Hampshire 7-8 L 42-26 TJ Brock Zac Houston Mason Fluharty 9 / 0 / 9 / 4-for-12 5,120 3:05 (:15)	6/23			W				-			
6/25 vs. New Hampshire 7-8 L 42-26 TJ Brock Zac Houston Mason Fluharty 9 / 0 / 9 / 4-for-12 5,120 3:05 (:15)	6/24			W			Connor Cooke	Alex Mauricio			
	6/25			L							
				Voarl							

RAUL DOMINGUEZ: Manager (1st year)

Dominguez begins his 1st season as manager for the Somerset Patriots, 9th overall as a manager and 17th overall coaching in the Yankees organization. He spent the past two seasons (2021-2022) as a defensive coach for Triple-A Scranton/Wilkes-Barre and was assigned to the same post for 2020, before the minor league season was canceled due to the COVID-19 pandemic. Dominguez becomes the 5th manager in Patriots franchise history and the 3rd since becoming the Yankees Double-A affiliate. He succeeds 2022 Eastern League Manager of the Year Dan Fiorito. Dominguez also previously served as the defensive coach for Trenton (2018-2019) and Tampa (2017). The Panama City, Panama native has managerial experience with the GCL Yankees East (2016), DSL Yankees 1 (2011-15) and DSL Yankees 2 (2009-10). From 2012-2015, his teams finished at least 10 games over .500, including reaching the DSL semifinals in 2012 and 2015. An outfielder during his playing days, Dominguez signed with the Yankees as an undrafted free agent in 2001 and spread four minor league seasons for New York between the DSL and the GCL. He then began his coaching career in 2008 with the DSL Yankees 2, after spending 2007 as the Yankees' tryout scout in the Dominican Republic. >>> Assistant coach bios on next page. >>>

SECOND HALF DAY-BY-DAY

6/23 Ø Bowie 1-3 VI 4-26 Fidar Barclay Cade Powich Alex Maurcio 7/3/13/1-for.17 2016 2-57 630 Ø Bowie 1-3 W 4-26 Ficharye McDermot Matt Sauer Orfeity Gonz F/1/12/1-for.5 1,88 2-51 2-58 2-51 2-58 2-51 2-58 2-51 2-58 2-51 2-58 2-40 2-77 2-40 2-77 2-40 2-77 2-40 2-77 2-40 2-40 2-40 2-40 2-40 2-40 2-40 2-40 2-40 2-40 2-40 2-40 2-40 2-40 2-40 <t< th=""><th></th><th></th><th><u> </u></th><th>960</th><th></th><th></th><th>י נניששי נ</th><th></th><th></th><th></th><th></th></t<>			<u> </u>	960			י נניששי נ				
Bit Bowie 11-3 W 4-20 Bichard Finst Pref Via Lon - UZ //17/314-ch 2,880 2,810 2,810 2,81		OPPONENT	SCORE		RECORD				# HITs/HRs/Ks/RISP		TIME (delay)
B3D 6 Bowie 6-7 L 4-27 Charge Multimer Matt Suure Oftendy Gonze 5/1/12/11-es L. 480 245 (SB) 71 0 Bowie 4-5 With Matt Suure Save 213/16/21-es 1.213/8/21-es 2.314 2.21 71 0 Bowie 4-5 With Matt Suure Charge Multimer 1.213/8/21-es 2.314 2.21 71 vs. Reading 7.3 With Matt Suure Charge Multimer 1.211/12/14-es 2.211/12/14-es								Alex Mauricio			
ULV OPPORENT SCORE RECHD With # LOSE SAVE ##16/Merchar92 ATT Thild (edge 71 Brance Brance Brance Finance								-			
171 00 Bowie 9-5 W 45-20 Dame Wates on Hydr Bourd - 12/16/15/10-10-7 3.01 2.15 173 00 Bowie 4-3 L 4-50 Kate Structure 12/17/15/10-17 3.01 2.15 174 vs. Reading 2-3 L 4-730 Bowie Formation 4.17 12/17/17/17/17/17/17/17/17/17/17/17/17/17/						1					
7/2 6 Bowie 6-4 W 449 27 Bis Gatana F/for Burch - 18/1/13/16/10/12 348 301 [F/1] 7/8 ex Reading 4-5 L 46.20 Braden Zarinitaly Jasindo Sarinitaly Jasindo Jasindo Sarinitaly <td></td>											
7/3 0.8 Bowie 4-5 L 64-22 Kate Strowd Lundtra Samoa - 8/2 (7) 6,70 (7) 5,70 2,55 7/7 w. Reading 7-3 W 7/2 (7) Mart Sharet Cristian Hermandez Karet Maaricie 6/10 (7) 3,70 2,55 2,55 7/8 w. Reading 7-3 W 7/2 (7) Mart Sharet Cristian Hermandez Karet Maaricie 6/11 (7) 1,71 3,71 2,55 7/8 w. Reading 5-6 L 6/2 (7) 7/2 (7) 6/2 (7) 5,87 2,44 7/14 90 Binghering 1,3 L 6/2 (7) 2,71 6/2 (7) 6,868 2,44 5,890 2,44 5,890 2,44 5,890 2,44 5,890 2,44 5,890 2,44 5,890 2,44 5,890 2,44 5,890 2,44 5,890 2,44 5,890 2,44 5,890 2,44 5,890 2,44 5,890 2,44 5,890 2,44 5,890 2,44 5,890 2,44 5,890 5,910 1,910 4,91						,		-			
7/4 vs. Reading 4-5 L 40-22 Bradin Zarhnisky John Maciguevisi Bratt Schulat 5// 1/1 / 3/-br-10 8,238 2.51 7/7 vs. Reading 2-3 L 7-30 Bradin Zarhnisky Linden Samma Tyrer McKay 2// 1/1 / 3/-br-10 8,218 2-35 7/7 vs. Reading 2-3 L 7-30 Bradin Zarhnisky Linden Samma Tyrer McKay 2// 1// 1/-br-15 8,218 2-23 7/7 vs. Reading powers 6-5 L 8// 3 Carlos Francisky Millin Woods 6// 1// 1/-br-15 8,238 2-49 7/16 8 Binghantan 1-3 L 48-33 Darin Marcia Lind Mora Signa Francisky Millin Woods 6// 1// 1/-br-15 8,318 2-20 7/16 8 Binghantan 1-3 L 48-33 Darin Marcia Signa Francisky Lind Mora Lind Mora							,	-			
7/3 w. R. Rading 7.3 W 47.23 Matt Super Circlas Hormandoz Alex Mauricio 5//11/11/16/16/7 3.212 2.35 7/7 w. R. Rading 2.4 L 47.31 David Parkinson Bine Alarytis Tyrer McKey 2/////11/16/16/7 5/////20 2.40 7/1 w. R. Rading 2.4 L G. S.								Brett Schulze			
7/6 vs. Reading 2-3 L 47.30 Braden Zartnisky Lisandro Santes Flyer McKay 27.01 fty fortor-5 6.47.77 2.40 7/10 vs. Reading 5-4 L 47.32 Cale a Francisco Alge Mauricio Braden Zarbnisky 8/11 f51 f167 f5 687 2.43 2.43 2.43 2.43 2.43 2.43 2.43 2.43 2.43 2.43 2.43 2.43 2.43 2.43 2.43 2.43 2.43 2.43 2.44		•				,	,				
7/16 vs. Reading 5-6 L 67-42 Chrobs Francisco Alex Mauricio Bradem Zarbmisky 7/11 1/1-for-12 68.03 2.40 64.03 7/14 Øl Binghamton 1-3 L 63-44 Tyston 63-10 7/14 Øl Dingli Jack Edga Stolay William Woods 61/11/21/16/17-6 3.58 2.23 2.24		•	2-3	L		Braden Zarbnisky					
7/3 vs. Reading junz-raw 6-5 L 63-44 Tyrstan Garmett Balley Daes - 9/0 10/4 / 4/16-17 6,855 2/30 / 2/		vs. Reading		L	47-31	David Parkinson	Blane Abeyta	Tyler McKay	8 / 1 / 15 / 1-for-7		2:44
7/14 08 Binghamon 4-2 W 4-32 Daniel Jack Damiel Jack Tamer Myatt 0/1 D/1/14/16-75 3.81 2.23 2.38/2.30 7/16 08 Binghamon 3-4 W 44-33 Richard fifts Lie Moreno Singhen Jones 5/1 1/1 5/1 1/1 6/1 1/1 6/1 1/1 6/1 1/1 6/1 1/1 6/1 1/1 6/1 1/1 6/1 1/1 6/1 1/1 6/1 1/1 6/1 1/1 <t< td=""><td></td><td></td><td></td><td></td><td></td><td></td><td></td><td>Braden Zarbnisky</td><td></td><td></td><td></td></t<>								Braden Zarbnisky			
7/15 6 Binghamton 1-3 L 44-33 Deniel Jurrez Edgar Barclay William Woods 6/1 / 12/1-16-7 3,918 2.20 7/16 6 Binghamton 5-7 L 43-38 Rick Garcia Matt Sauer 51/1 / 3/1-67-7 6,843 304 7/18 6 Hartford 5-7 L 43-34 Rick Garcia Matt Sauer 51/1 / 3/1-67-7 6,843 304 7/17 6 Hartford 5-3 Chron Store 11 / 1 / 1 / 3/1-7 7,85 2,81 2,31 3,32 2,31 3,32 3,32 3,32		U				,		-			
7/16 00 Binghamton 9-4 W 49-33 Richard Fitts Luis Moreno 11/1/9/5-for-13 4,066 2:51 7/19 00 Hartford 5-10 L 49-33 Nick area Martfore 5/1/1/1/1/5/10 84,33 304 7/19 00 Hartford 5-10 L 49-35 Atam McKillican Atam McKillican Atam McKillican Ata Murcho 11/1/1/1/1/1/1/1/1/1/1/1/1/1/1/1/1/1/1		•						'			
T/18 Ø Harfford 5-7 L 49-34 Nick Garcia Matt Sauer Stuphon Jones 5/1/3/1-for-7 58.33 304 7/10 Ø Hartford 5-10 L 49-35 Damny Watson Finas Del-Sontam Zer Houston 9/3/12/3-for-15 7.18 303 231 (23) 231 (24)							• •	vvillam vvoods			
7/19 @ Hartford 9-10 L 49-35 Adam McKillican Alex Mauricio - 14/0/8/5-16-16 55.14 310 7/10 @ Hartford 9-2 W 51.35 Edgar Barclay Joe Rock - 11/3/14/3/src7 35.85 240 7/21 @ Hartford 9-2 W 51.35 Edgar Barclay Joe Rock - 10/4/10/13/src7 75.55 240 7/21 @ Hartford 9-2 W 53.55 Edgar Barclay Joe Rock - 10/4/10/13/src7 75.55 10/7.57 75.75 75.73 75.73 75.73 75.75 75.73 75.74 75.73 75.74 75.74 75.72 75.74 75.74 75.74 75.74 75.74 75.74 75.74<								- Stanhan lanas			
7/20 e Harford 6-4 W 50-35 Edga Parloy Finesa Dat-Bons Smith Zac Houst 9/3/12/3hor-15 7/13 3.33 7/20 e Harford 9-3 W 52-35 Edga Parloy Andrew Guzzada - 10/4/10/3hor-7 7,58 2.40 7/20 e Harford 9-3 W 52-35 Matta Barclay Andrew Guzzada - 10/4/10/3hor-7 7,58 5.41 5.42 2.40 7/21 w. Bowie 6-0 W 54-35 Banta Abeyta Carlos Tavera 9/2/3/3/4ror 5.415 2.30 Finito 7,117 7,117 7,117 7,117 7,117 7,117 7,117 7,117 7,117 7,117 7,117 7,117 7,117 7,117 7,117 7,111 7,117								-			
7/21 @ Hartford 9-2 W 51-35 Edgar Barclay Joe Rock - 11/3/14/3-for-3 7,056 240 7/23 @ Hartford 9-2 W 53-35 Mart Sauer Nick Garcia - 13/3/12/240-10 7,256 240 7/23 ws. Bowie 6-3 U 54-35 Blane Abeyta Caline Trive Nich Horiswick Nich Horiswick 9/11/15/16-9 7,215 3.57(73) 7/26 ws. Bowie 6-3 W 55-8 Jense Linerato Jense Full 9/11/16/16-9 7,216 4.71 3.001 7/16 4.71 4.71 3.01 7/16 4.71 3.01 7/16 4.71								Zac Houston			
7/22 @ Hardrord 9-3 W 52-35 Bichard Fits Androw Guzzada - 10/4/10/34nc7 7,556 2-40 7/25 vs. Bowie 6-0 W 54-35 Mail Sauer Nick Barcia - 9/2/3/34nc7 5,815 1:57 (38) Irin 7/25 vs. Bowie 6-0 W 55-36 Jesus Liranzo Kagan Gillios - 9/2/3/34nc7 5,815 1:57 (38) Irin 7/27 vs. Bowie 10-3 W 55-36 Anderson Confero 9/2/14/44nc9 6,445 308 (F10) 7/28 vs. Bowie 10-3 W 57-36 Richard Fits Kyle Browich 9/2/14/44nc9 6,446 243 7/28 vs. Bowie 10-3 W 57-36 Richard Fits Kyle Browich Damy Mesce 9/2/14/44nc9 6,420 243 8/2 @ Akron 2-4 L 58-38 Doug Mikhary Chase Hampton Paraday Mason 7/0 (8/1/6n-2 248 238 8/3 @ Akron 2-40 L 58-39 Richard Fits Hurere Stale Finday Hamor 9/0/								-			
7/23 @ Hartford 7/2 W. 53-35 Mart Sauer Nick Garcia - 13/3/12/24n-10 7.216 7.215 55.15 157 (23) r/s 7/76 ws. Bowie 5-5 L 54-55 Jean Pinto Josh Macigewski Nolan Hofman 9/0/11/51-9-9 7.216 301 7/78 ws. Bowie 10-0 W 55-35 Jesus Liranzo Kagem Gilles - 12/2/10/44-16-16 7.183 223 221 441 7/73 ws. Bowie 10-3 W 55-36 Jesus Liranzo Kagem Gilles - 12/2/10/44-16-16 7.183 223 221 441 7/30 ws. Bowie 10-5 S6 S8 Lisandro Samto Nolan Hofman Dany Watson 7/11/12/24/41-46-16 5.488 222 241 8/8 @ Akon 5.4 L S8-37 Tomm Mater Goakon Fault Minter Samtorian				W				-			
7/26 vs. Bowie 5-6 L 54-36 Jean Pinto Jean Pi	7/23		7-2	W	53-35			-		7,217	2:42
7/27 vs. Bowie 4.3 W 55-86 Jesus Linanzo Kaagan Gillies - 9/1/16/3-for-15 4,75 3.08 (F/O) 7/29 vs. Bowie 10-3 W 57-36 Richard Fitts Kyle Browich - 9/2/14/14/4ro-9 6,848 222 (4/) 7/29 vs. Bowie 6-5 W 55-36 Risandr Santos Nona Hoffman Danny Watson - 9/2/14/14/4ro-9 6,848 222 (4/) AUG OPPONENT SCORE RESUT RESUT RESOUT Nona Hoffman Danny Watson - 9/16/5/2/or-4 4,253 3.02 8/2 Ø/Akron 2-4 L 58-38 Bina Abeyta Chase Hampton Brack Lafwich - 5/2/6/1-10r-7 5.881 2.31 8/2 Ø/Akron 2-0 W 63-38 Rick Mauricio Jack Lafwich Fittes Alf //16/1-10r-7 6.881 2.241 8/4 Ø/Akron 2-0 W 63-38 Rick Mauricio Jack Lafwich Fittes Fittes Fittes Fittes Fittes Fittes Fittes Fittes </td <td></td> <td>vs. Bowie</td> <td></td> <td>W</td> <td>54-35</td> <td>Blane Abeyta</td> <td>Carlos Tavera</td> <td>-</td> <td>9 / 2 / 3 / 3-for-7</td> <td></td> <td>1:57 (:38) (F/6)</td>		vs. Bowie		W	54-35	Blane Abeyta	Carlos Tavera	-	9 / 2 / 3 / 3-for-7		1:57 (:38) (F/6)
7/28 vs. Bowie 10-0 W 56-5 Ryan Anderson Coninor Gillispie - 12/2/10/4-for-16 7,183 2.31 7/20 vs. Bowie 6-5 W 57-36 Richard Fitts Nolan Hoffman Damy Watson 7/1/11/2/4-for-15 5,803 302 7/20 vs. Bowie 6-5 W 85-36 Lisandro Santos Nolan Hoffman Damy Watson 7/1/11/2/4-for-16 5,803 302 8/10 @ Akron 1-6 L 58-37 Erik Satrowski Blane Abeyta - 4/10/6/1-for-2 3,543 2.31 8/2 @ Akron 2-4 L 58-38 Tommy Mace Yoondrys Gomez - 5/10/10-16-7 6,812 223 681 2.41 8/6 @ Akron 2-0 W 60-30 Akr Mauricio Jack Leftwich Tamy Watson 7/12/1/10-6 5,532 2.36 <td></td> <td></td> <td></td> <td></td> <td></td> <td></td> <td>,</td> <td>Nolan Hoffman</td> <td></td> <td></td> <td></td>							,	Nolan Hoffman			
7/29 vs. Bowie 10-3 W 57-36 Richard Fitts Kyle Browich - 9/2/14/4-for-9 6,343 222 (24) AUG. OPPONENT SCORE RESULT RECORD WINNER LOSER SAVE #HTs/HRAKs/RS ATT TIME (delation) 8/2 @ Akron 2-4 L 58-37 Erik Satrovski Blane Abeyta - + (10/6/1-10-2 3,532 2,31 8/2 @ Akron 2-8 L 58-37 Erik Satrovski Blane Abeyta - + (10/6/1-10-2 3,542 2,31 8/4 @ Akron 5-0 W 5-33 Richard Fitts Hutter Stanley - 6/2/6/1-10-7 5,862 2,86 2,36 2,38 2,38 2,38 2,30 2,40 5/0 /7/1 /10-10-3 5,862 2,36 2,38 2,38 2,30 2,40 1,40 4,41								-			
7/30 vs. Bowie 6-5 W 6-7 W 6-7 1/1 5/80 3/20 8/16 ØPAtron 1-6 L 55-37 Erik Satrovski, Blane Abeyta - 4/10/16/1-16r-2 3,543 231 2//2 ØAkron 2-4 L 55-38 Boug Nikhazy Chase Hampton Bradley Hamer 9/0.6/2-0r-9 4,259 2.38 2.33 8/3 ØAkron 2-8 L 55-38 Tommy Mace Yondrys Gomez - 5/0/7/1-16r-2 2,861 2.41 8/4 ØAkron 2-0 W 60-39 Alex Mauricia Jack Leftwich Damy Watson 7/0.8/1-16r-3 5,861 2.36 8/6 ØAkron 6-10 L 60-40 Erik Satrovski Blane Abeyta Franco Aleman 7/2/2/0.10/1-6r-1 5,072 2.40 8/8 ws. Binghamton 7-4 L 60-42 Blane Abeyta Franco Aleman 7/2/2/0.10/1-5r-11 5,706 2.65 2.16 8/10						,		-			
AUG. OPPONENT SCORE RESULT RECORD WINNER LOSER SAVE # HITS/His/KS/RSP ATT. TIME (delay) 8/1 @ Akron 2-4 L 58-38 Erik Sabrowski Blane Abeyta - 4/0.6/1-for-2 5.5/3 2.3 8/2 @ Akron 2-4 L 58-38 Doug Nikhazy Chase Hampton 5/0.7/1-for-5 6.8/1 2.29 2.38 8/4 @ Akron 5-0 W 59-39 Richard Fitts Hunter Stanley - 6/2.76/1-for-7 6.8/8 2.23 3.06 (19) 8/6 @ Akron 8-10 L 60-40 Erik Sabrowski Blane Abeyta Franco Aleman 7/2.74/1-for-1 4.721 3.07 2.20 8/7 w. Binghamton 7-4 L 60-42 Blade Tidwell Yoendrys Gomez - 1/2.74/1-for-6 6.512 2.22 2.36 8/10 w. Binghamton 9-0 H 62-42 Drew Thorpe Lis Mareton - 1/2.74/1-6-6 <td></td> <td></td> <td></td> <td></td> <td></td> <td></td> <td></td> <td>-</td> <td></td> <td></td> <td></td>								-			
8/1 @ Akron 1-6 L 9-37 frik sabrowski Bine Abeyta - 4/0/6/1-for-2 3-543 2.31 8/2 @ Akron 2-4 L 58-38 Dong Nikhazy Chase Hampton Bradley Hanne 5/0/7/11-for-1 2,593 2,38 8/3 @ Akron 2-0 W 69-39 Fichard Fits Hunter Stanley - 6/2/6/1-for-7 5,548 2,31 8/6 @ Akron 2-0 W 69-39 Alex Mauricio Jack Leftwich Franco Alexan 9/2/1/1-for-11 5,307 2,40 1/2/2 2,40 1/2/2 2,40 1/2/2 2,40 1/2 2,40 1/2 2,40 1/2 1/2/2 1/2 1/2/2 1/2											
8/2 Ø.Akron 2-4 L 58-38 Doug Nikhary Chase Hampton Bridley Hanner 9/0/6/2-for9 4,259 2.38 8/4 Ø.Akron 5-0 W 5-39 Richard Fitts Hunter Stanley - 6/2/6/1-for7 6,861 2.29 8/5 Ø.Akron 8-10 U 60-39 Alex Mauricio Jack Leftwich Danny Watson 7/0/8/1-for9 6,542 2.36 8/6 Ø.Akron 8-10 U 60-40 Erik Sabrowski Blane Abeyta Danny Matson 1/0/16/1-for-6 5,555 2.16 3.07 2.40 8/9 ws. Binghamton 2-4 L 60-42 Blade Tidwell Yoendrys Gomez - 1/0/8/10/16/16/16/16/16/16/16/16/16/16/16/16/16/											
8/3 @ Akron 2-8 L 59-39 Tommy Mace Yoendrys Gomez - 5/0/7/1-for-5 2,81 2-41 8/6 @ Akron 2-0 W 60-39 Alex Mauricia Jack Leftwich Danny Watson 7/0/8/1-for-9 5,58 2:36 8/6 @ Akron 2-0 W 60-39 Alex Mauricia Jack Leftwich Danny Watson 7/0/8/1-for-1 5,307 2:40 8/6 @ Akron 7-9 L 60-41 Dorn Hamel Chase Hampton Daison Acosta 13/0/10/5-for-13 5,307 2:40 8/8 vs. Binghamton 1-4 E0-42 Bided Tidwell Yoendrys Gomez Tery MLoughin 7/2/1/10-for-6 6,895 2:28 2:16 8/11 vs. Binghamton 0-4 L 62-43 Christian Scott Mats Suer - 1/0/8/0-for-3 6,807 2:22 2:26 8/13 vs. Binghamton 0-4 L 62-43 Christian Scott Mats Suer - 9/2/1/12/2-for-6 6,257 2:22 2:26 2:36 Keading 4-3 Leftwalt <t< td=""><td></td><td></td><td></td><td></td><td></td><td></td><td>,</td><td></td><td></td><td></td><td></td></t<>							,				
8/4 @ Akron 5-0 W 59-39 Richard Fitts Hunter Stanley - 6/2/6/1-for-7 6,81 2.29 8/6 @ Akron 8-10 L 60-40 Erik Sabrovski Blane Abeyta Drano Moston 9/2/7/1-for-11 4,721 3.06 (1:19) 8/8 vs. Binghamton 7-9 L 60-41 Dom Hamel Chase Hampton Data Acota 3/0/10/5-for-6 5,955 2.16 8/9 vs. Binghamton 7-4 L 60-42 Blade Tidwell Voendrys Gomez - 1/0/10/5-for-14 4.955 2.26 8/11 vs. Binghamton 9-4 L 62-42 Drew Thorpe Lis Moreno - 1/0/8/1-for-6 6,871 2.252 2.23 8/13 vs. Binghamton 9-4 L 62-42 Drew Thorpe Lis Moreno - 1/0/8/1-for-6 6,871 2.252 2.23 8/13 ws. Binghamton 8-4 Dase Mapta Dam Hamel - 9/2/12/2-for-6 6,711 2.44							•	,			
8/5 @ Akron 2-0 W 60-31 Alex Mauricio Jack Leftwich Danny Watson 7/10/18/1-for-3 5,548 2.36 8/6 @ Akron 8-10 L 60-41 Dom Hamel Chase Hampton Daison Acosta 13/0/1/15-for-13 5,307 2.40 8/8 w.8. Binghamton 1-4 L 60-42 Blade Tinker Trey McLoughin 17/2/4/16-76-5 5,557 2.16 8/10 v.8. Binghamton 9-0 W 62-42 Drew Thorpe Luis Moreno - 12/2/1/11/3-for-6 8,076 2.06 8/11 v.8. Binghamton 9-0 W 62-42 Drew Thorpe Luis Moreno - 12/2/1/10-66 6,377 2.26 8/12 v.8. Binghamton 9-0 W 63-43 Blane Abeyta Dom Hamel - 12/2/1/10-66 6,377 2.22 2.23 8/13 w.8. Binghamton 8-44 Less Liranzo Mik Abel - 9/4/17/1/3-for-14 7.10 2.42 2.23 11/16/2 4.38 2.36 2.36 2.36 2.36 2.36 2.36 <td></td> <td></td> <td></td> <td></td> <td></td> <td>,</td> <td>,</td> <td>-</td> <td></td> <td></td> <td></td>						,	,	-			
8/8 vs. Binghamton 7-9 L 60-41 Dom Hamel Chase Hampton Daison Acosta 13/0/10/5-for-13 5.307 2:40 8/9 vs. Binghamton 14-0 W 61-42 Richard Fitts Tyler Stuart - 17/2/4/16/ro-6 5,955 2:16 8/10 vs. Binghamton 0-4 L 62-43 Christian Scott Moreno - 12/4/11/3/6-for-14 4,965 2:28 8/12 vs. Binghamton 0-4 L 62-43 Christian Scott Matt Sauer - 12/4/11/3/6-r6 8,06 2:52 (2:3) 8/13 Ws. Binghamton 8-0 W 83-43 Bine Abeyta Dom Hamel - 9/2/12/2-for-6 6,681 2:52 (2:3) 8/16 @ Reading 9-3 W 64-44 Jesus Liranzo Mick Abel - S/4/17/3-for-16 7,10 2:42 2:37 2:42 8/17 @ Reading 6-1 W 67-46 Bane Abeyta Adam Leverott - 2:37/4/14/11-for-1 7,37/3 2:50 2:37/6/7/0 2:38 2:37/6/7/0 2:38 <t< td=""><td></td><td>@ Akron</td><td>2-0</td><td>W</td><td></td><td>Alex Mauricio</td><td></td><td>Danny Watson</td><td></td><td></td><td></td></t<>		@ Akron	2-0	W		Alex Mauricio		Danny Watson			
8/9 vs. Binghamton 2-4 L 60-42 Biade Tidwell Yoendrys Gonez Trey McLoughlin 7/2/4/0-for-6 5,955 2:16 8/10 vs. Binghamton 9-0 W 62-42 Richard Hitts Tyter Stuart - 17/2/13/16-for-14 8,655 2:28 8/11 vs. Binghamton 0-4 L 62-43 Christian Scott Matt Sauer - 1/0/8/0-for-3 6,657 2:22 8/15 @ Reading 4-3 W 64-44 Chase Hampton Andrew Baker Danny Watson 7/1/11/3-for-11 5,702 2:42 8/16 @ Reading 9-3 W 65-44 Jesus Liranzo Mick Abel - 23/4/14/1-for-21 7/3 7/1/3/7-for-1 5,702 2:42 8/17 @ Reading 7-8 L 66-45 Drew Thorpe Zach Haake - 23/4/14/11-for-21 7/3/13/1-for-3 8,009 2:43 8/20 @ Reading 7-1 W 67-46 Blane Abeyta Adam Leverett - 12/1/10/1-for-4 3:81 2:29 8/20 ws. Hartford </td <td></td> <td>@ Akron</td> <td>8-10</td> <td></td> <td>60-40</td> <td>Erik Sabrowski</td> <td>Blane Abeyta</td> <td>Franco Aleman</td> <td>9/2/7/1-for-11</td> <td></td> <td>3:06 (1:19)</td>		@ Akron	8-10		60-40	Erik Sabrowski	Blane Abeyta	Franco Aleman	9/2/7/1-for-11		3:06 (1:19)
8/10 vs. Binghamton 14-0 W 61-42 Richard Fitts Tyler Stuart - 17/2/13/8-for-14 4,965 2.28 8/11 vs. Binghamton 9-0 W 62-42 Drew Thorpe Lis Morenon - 12/4/11/1-for-6 6,875 2.26 8/12 vs. Binghamton 8-0 W 63-43 Blane Abeyta Dom Hamel - 9/2/12/2-for-6 6,651 2.52 (23) 8/16 Reading 9-3 W 65-44 Lesus Liranzo Mick Abel - 9/2/12/2-for-8 6,711 5,780 2.42 8/16 Reading 9-3 W 65-44 Jesus Liranzo Orino Karkering 71/11/0-for-8 4,340 2.19 (57) 8/17 Ø Reading 2-53 W 66-45 Dore WThorpe Zach Haake - 23/4/14/11-for-1 7.083 2.50 8/20 Ø Reading 6-1 W 67-46 Blane Abeyta Adam Leverett - 6/1/11/1-for-8 4.58 2.37 (F/10) 8/22 vs. Hartford 2-1 W 67-47 Nick Kale		vs. Binghamton					Chase Hampton	Daison Acosta	13 / 0 / 10 / 5-for-13		
8/11 vs. Binghamton 9-0 W 62-42 Draw Thorpe Luis Moreon - 1/0/8/0-for-3 6,681 2:266 8/13 vs. Binghamton 8-0 W 63-43 Blane Abeyta Dom Hamel - 9/2/12/2/tor-6 6,577 2:22 8/15 @ Reading 4-3 W 64-44 Chase Hampton Andrew Baker Danny Watson 7/1/1/1/3-for-18 4,340 2:19 (:57) 8/16 @ Reading 4-5 L 65-44 Jesus Liranzo Mick Abel - 9/2/1/1/3-for-3 6,011 2:42 8/17 @ Reading 7-8 L 66-45 Drew Thorpe Zach Haake - 23/4/1/1/1-for-3 8,009 2:43 8/20 @ Reading 7-8 L 66-46 Torm Thorpe Zach Haake - 1/2/1/1/1/1/1/1/1/1/1/1/1/1/1/1/1/1/1/1							,	Trey McLoughlin			
8/12 vs. Binghamton 0-4 L 62-43 Christian Scott Matt Sauer - 1/0/8/0-for-3 6,681 2-52(23) 8/15 @ Reading 4-3 W 64-44 Chase Hampton Andrew Baker Danny Watson 7/1/11/0-for-8 4,340 2:19(:57) 8/16 @ Reading 9-3 W 65-44 Jesus Liranzo Mick Abel - 9/2/17(/2/1-for-8 4,340 2:19(:57) 8/17 @ Reading 2-3 W 66-45 Dorm Pipkin Jack Neely - 23/4/14/11/-for-21 7,03 2:50 8/18 @ Reading 7-8 L 66-45 Torm My McCollum Jesus Liranzo Orion Kerkering 7/1/13/1-for-3 8,009 2:43 8/20 w: Hartford 4-1 W 67-46 Jack Neely Adam Leverett - 6/1/11/1-for-14 3,811 2:29 8/21 w: Hartford 2-1 W 68-47 Nick Kuzia Ryan Anderson - 6/1/11/1/-for-14 3,811 2:29 8/24 v: Hartford 2-1 W 7-47 D							,	-			
g/13 w. Bradang 4-0 W 62-43 Blane Abeyta Dom Hamel - 9/2/12/2-for-6 6,257 2:22 8/16 @ Reading 4-3 W 64-44 Chase Hampton Andrew Baker Damny Watson 7/1/1/1/0-for-8 4,340 2:19 (57) 8/16 @ Reading 4-5 L 65-45 Dom Pipkin Jack Neely Drion Kerkering 7/1/1/2-for-8 6,711 2/49 8/17 @ Reading 7-8 L 65-45 Drew Thorpe Zach Haake - 2/3/41 1/1-for-7 7/3/3 0.009 2/3 8/19 @ Reading 7-8 L 66-46 Jack Neely Alex Barger - 6/1/11/1-for-7 8,380 2/37 2/20 8/22 vs. Hartford 2-1 W 68-46 Jack Neely Alex Barger - 6/1/11/1-for-6 4,352 2/37 2/31 8/22 vs. Hartford 2-1 W 70-47 Dare Mateson Jack Neely 9/1/8/3-for-1 5,381 2/32 2/38 8/22 vs. Hartford <t< td=""><td></td><td></td><td></td><td></td><td></td><td></td><td></td><td>-</td><td></td><td></td><td></td></t<>								-			
8/15 @ Reading 4-3 W 64-44 Chase Hampton Andrew Baker Danny Watson 7/1/11/0-for-8 4,300 2:19 (57) 8/16 @ Reading 4-5 L 65-45 Dom Pipkin Jack Neely Orion Kerkering 7/1 / 9/2-for-11 5,780 242 8/18 @ Reading 2-3 W 66-45 Dom Pipkin Jack Neely Orion Kerkering 7/1 / 17/3-for-11 5,780 242 8/18 @ Reading 7-8 L 66-45 Dom Pipkin Jack Neely Orion Kerkering 7/1 / 17/1-for-3 8,009 243 8/20 @ Reading 6-1 W 67-46 Blane Abeyta Adam Leverett - 6/1 / 11/1-for-3 8,009 243 8/22 vs. Hartford 2-1 W 68-46 Tommy McCollum Alex Barger - 6/1 / 11/1-for-3 8,011 229 8/24 vs. Hartford 2-1 W 69-47 Nick Kuzia Ryan Anderson - 6/1 / 11/1-for-14 3,811 229 8/25 vs. Hartford 3-1 W 71-47								-			
8/16 @ Reading 9-3 W 65-44 Jesus Liranzo Mick Abel - 9/4/17/3-for-11 5,780 2-42 8/17 @ Reading 4-5 L 65-45 Dom Pipkin Jack Neely Orion Kerkering 7/1/19/1-for-8 6,711 2-49 8/18 @ Reading 7-8 L 66-45 Tormy McCollum Jack Neely Orion Kerkering 7/3/13/1-for-3 8,009 2-43 8/20 @ Reading 7-8 L 66-46 Tormy McCollum Jack Neely Adam Leverett - 6/1/11/1-for-4 8,11 2:50 8/22 vs. Hartford 2-1 W 68-47 Nick Kuzia Ryan Anderson - 6/1/11/1-for-4 3,81 2:29 8/24 vs. Hartford 2-1 W 69-47 Dare Thorpe Andre Nerer - 6/1/11/1-for-4 3,81 2:29 8/25 vs. Hartford 3-1 W 70-47 Drew Thorpe Andre Nerer Jack Neely 9/1/8/3-for-76 5/28 2:13 8/26 vs. Hartford 3-6 W 72-47						•		- Danny Watson			
8/17 @ Reading 4-5 L 65-45 Dom Pipkin Jack Neely Orion Kerkering 7/1/9/2-for-8 6,711 2-49 8/18 @ Reading 2-3 W 66-45 Drew Thorpe Zach Haake - 23/4/14/11-for-21 7.093 2:50 8/19 @ Reading 6-1 W 67-46 Blane Abeyta Adm Leverett - 12/1/10/3-for-13 7.013 2:50 8/22 ws. Hartford 2-3 L 68-46 Jack Neely Alex Barger - 6/1/11/1-for-4 3,811 2:29 8/23 vs. Hartford 2-1 W 69-47 Bailey Dees Blake Goldsberry - 6/1/11/1/1-for-6 4,354 2:32 8/25 vs. Hartford 3-1 W 71-47 Matt Sauer Jack Neely 9/1/8/3-for-7 6,258 2:31 8/26 ws. Hartford 3-1 W 71-47 Jask Maciejewski Hunter Dobbins Ryan Anderson 1/0/13/1-for-1 5,557 2:44 8/29 @ Portland 3-6 W 74-47 Carlos Gomez Ryan Zhe		U						-			
8/18 @ Reading 22-3 W 66-45 Drew Thorpe Zech Haake - 23/4/14/11-for-21 7,093 2:50 8/19 @ Reading 7-8 L 66-46 Tormy McCollum Jesus Liranzo Orion Kerkering 7/3/13/1-for-21 7,093 2:50 8/20 @ Reading 6-1 W 67-46 Blane Abeyta Adam Leverett - 12/1/1/10/3-for-13 8,009 2:43 8/22 vs. Hartford 4-1 W 68-46 Jack Neely Alex Barger - 6/1/11/1-for-64 4,585 2:37 (F10) 8/23 vs. Hartford 2-1 W 68-47 Bailey Dess Blake Goldsberry - 6/1/11/1-for-61 4,257 2:21 8/24 vs. Hartford 8-1 W 70-47 Drew Thorpe Andrew Quezada - 13/1/11/6-for-13 4,257 2:21 8/25 vs. Hartford 7-6 W 72-47 Jesus Liranzo Juan Mejia Bailey Dess 13/2/8/2-for-10 5,557 2:44 8/20 @ Portland 3-1 W 73-47								Orion Kerkering			
8/20 @ Reading 6-1 W 67-46 Blane Abeyta Adam Leverett - 12/1/10/3-for-13 7,013 2:50 8/22 vs. Hartford 2-3 L 68-47 Nick Kuzia Ryan Anderson - 6/1/11/1-for-8 4,585 2:37 (F/10) 8/24 vs. Hartford 2-3 L 68-47 Nick Kuzia Ryan Anderson - 6/1/11/1-for-4 3,811 2:29 8/24 vs. Hartford 2-1 W 69-47 Baile Dees Blake Goldsberry - 6/1/11/1-for-4 3,811 2:29 8/25 vs. Hartford 3-1 W 70-47 Drew Thorpe Andrew Quezada - 13/1/11/6-for-13 4,277 2:21 8/25 vs. Hartford 3-1 W 71-47 Matt Sauer Joe Rock Jack Neely 9/1/8/3-for-7 6,258 2:13 8/29 @ Portland 13-6 W 74-47 Dark Naciejewski Hunter Dobbins Ryan Anderson 1/0/13/1-for-12 5,957 2:44 8/31 @ Portland 13-6 W 74-47 Dareh				W	66-45			-			2:50
9/22 vs. Hartford 4-1 W 68-46 Jack Neely Alex Barger - 6/1/11/1-for-8 4,585 2:37 (F/10) 8/23 vs. Hartford 2-3 L 68-47 Nick Kuzia Ryan Anderson - 5/1/8/1-for-4 3,811 2:29 8/24 vs. Hartford 2-1 W 69-47 Direk Kuzia Biake Goldsherry - 6/1/11/1-for-6 4,585 2:37 (F/10) 8/25 vs. Hartford 8-1 W 70-47 Drew Thorpe Andrew Quezada - 13/1/11/6-for-13 4,277 2:21 8/26 vs. Hartford 3-1 W 71-47 Jesus Liranzo Juan Mejia Bailey Dees 13/2/8/2-for-10 5,957 2:44 8/20 @ Portland 3-1 W 73-47 Josh Maciejewski Hunter Dobbins Ryan Anderson 1/0/13/1-for-12 5,381 2:28 8/30 @ Portland 5-2 W 74-47 Carlos Gomez Ryan Zeferjahn - 15/3/9/7-for-17 4,019 2:38 2:38 SEP OPPONENT SCORE RESULT	8/19	@ Reading	7-8	L	66-46	Tommy McCollum	Jesus Liranzo	Orion Kerkering	7 / 3 / 13 / 1-for-3	8,009	2:43
8/23 vs. Hartford 2-3 L 68-47 Nick Kuzia Ryan Anderson - 5/1/8/1-for-4 3,811 2.29 8/24 vs. Hartford 2-1 W 69-47 Bailey Dees Blake Goldsberry - 6/1/11/1-for-64 3,811 2.29 8/25 vs. Hartford 8-1 W 70-47 Drew Thorpe Andrew Quezada - 6/1/11/1/6-for-13 4,277 2:21 8/26 vs. Hartford 3-1 W 71-47 Matt Sauer Joe Rock Jack Neely 9/1/8/3-for-7 6,258 2:13 8/27 vs. Hartford 3-1 W 73-47 Joesu Kaciejewski Hunter Dobbins Bailey Dees 13/1/1/6-for-17 5,957 2:44 8/29 @ Portland 13-6 W 74-47 Carlos Gomez Ryan Zaferjahn - 15/3/9/7-70-17 4,019 2:58 (24) 8/31 @ Portland 5-2 W 75-47 Drew Thorpe Angel Bastardo Bailey Dees 5/1/10/1-for-7 5,954 2:38 SP OPONENT SCORE RESULT RCORD		U						-			
8/24 vs. Hartford 2-1 W 69-47 Bailey Dees Biake Goldsberry - 6 / 1 / 11 / 1-for-6 4,354 2:32 8/25 vs. Hartford 8-1 W 70-47 Drew Thorpe Andrew Quezada - 13 / 1 / 11 / 6 - for-13 4,277 2:21 8/25 vs. Hartford 7-6 W 72-47 Jesus Liranzo Juan Mejia Bailey Dees 13 / 2 / 8 / 2-for-10 5,957 2:44 8/29 @ Portland 3-1 W 73-47 Josh Maciejevski Hunter Dobbins Ryan Anderson 1 / 0 / 13 / 1-for-12 5,381 2:28 8/30 @ Portland 5-2 W 75-47 Drew Thorpe Angel Bastardo Bailey Dees 5 / 1 / 10 / 1-for-7 5,954 2:38 SEP OPPONENT SCORE RESUT 76-47 Matt Sauer Stering Sharp Josh Maciejewski 8 / 0 / 13 / 1-for-7 4,965 2:31 9/3 @ Portland 3-5 L 76-49 Hunter Dobbins Yoendrys Gomez -								-			
8/25 vs. Hartford 8-1 W 70-47 Drew Thorpe Andrew Quezada - 13/1/11/6-for-13 4,277 2:21 8/26 vs. Hartford 3-1 W 71-47 Matt Sauer Joe Rock Jack Neely 9/1/8/3-for-7 6,258 2:13 8/27 vs. Hartford 7-6 W 72-47 Joesus Liranzo Juan Mejia Bailey Dees 13/2/8/2-for-10 5,957 2:44 8/29 @ Portland 3-1 W 73-47 Josh Maciejewski Hunter Dobbins Ryan Anderson 1/0/13/1-for-12 5,381 2:28 8/30 @ Portland 13-6 W 74-47 Carlos Gomez Ryan Zeferjahn - 15/3/9/7-for-17 4,019 2:58 (24) 8/31 @ Portland 5-2 W 76-47 Matt Sauer Sterling Sharp Josh Maciejewski 8/0/13/1-for-7 4,965 2:31 9/1 @ Portland 1-5 L 76-47 Matt Sauer Sterling Sharp Josh Maciejewski 8/0/13/1-for-7 4,965 2:31 9/2 @ Portland 1-5 L								-			
8/26 vs. Hartford 3-1 W 71-47 Matt Sauer Joe Rock Jack Neely 9/1/8/3-for-7 6,258 2:13 8/27 vs. Hartford 7-6 W 72-47 Jesus Liranzo Juan Mejia Bailey Dees 13/2/8/2-for-10 5,957 2:44 8/29 @ Portland 3-1 W 73-47 Josh Maciejewski Hunter Dobbins Ryan Anderson 1/0/13/1-for-12 5,381 2:28 8/30 @ Portland 3-6 W 74-47 Carlos Gomez Ryan Zeferjahn - 15/3/9/7-for-17 4,019 2:58 (:24) 8/31 @ Portland 5-2 W 75-47 Drew Thorpe Angel Bastardo Bailey Dees 5/1/10/1-for-7 5,954 2:38 SEP OPPONENT SCORE RESULT RECORD WiNNER LOSER Josh Maciejewski 8/0/13/1-for-7 6,014 2:11 9/2 @ Portland 1-5 L 76-47 Matt Sauer Sterling Sharp Josh Maciejewski 8/0/13/1-for-74 3,006 2:58 (F/10) 9/3 @ Portland 3-8 L <td></td> <td></td> <td></td> <td></td> <td></td> <td></td> <td></td> <td>-</td> <td></td> <td></td> <td></td>								-			
8/27 vs. Hartford 7-6 W 72-47 Jesus Liranzo Juan Mejia Bailey Dees 13/2/8/2-for-10 5,957 2:44 8/29 @ Portland 3-1 W 73-47 Josh Maciejewski Hunter Dobbins Ryan Anderson 1/0/13/1-for-12 5,381 2:28 8/30 @ Portland 13-6 W 74-47 Carlos Gomez Ryan Zeferjahn - 15/3/9/7-for-17 4,019 2:58 (:24) 8/31 @ Portland 5-2 W 75-47 Drew Thorpe Angel Bastardo Bailey Dees 5/1/10/1-for-7 5,954 2:38 SEP. OPPONENT SCORE RESULT RECORD WINNER LOSER SAVE # HITs/HRs/Ks/RISP ATT. TIME (delar 9/1 @ Portland 1-5 L 76-47 Matt Sauer Sterling Sharp Josh Maciejewski 8/0/13/1-for-7 4,965 2:31 9/2 @ Portland 3-8 L 76-49 Hunter Dobbins Yoendrys Gomez - 9/1/7/1-for-8 5,356 2:33 9/5 vs. Erie 3-4 L						•		- Jack Nooly			
8/29 @ Portland 3-1 W 73-47 Josh Maciejewski Hunter Dobbins Ryan Anderson 1/0/13/1-for-12 5,381 2:28 8/30 @ Portland 13-6 W 74-47 Carlos Gomez Ryan Zeferjahn - 15/3/9/7-for-17 4,019 2:58 (:24) 8/31 @ Portland 5-2 W 75-47 Drew Thorpe Angel Bastardo Bailey Dees 5/1/10/1-for-7 5,954 2:38 SEP. OPPONENT SCORE RESULT RECORD WINNER LOSER SAVE # HITS/HRs/Ks/REP ATT TIME (delay 9/1 @ Portland 1-5 L 76-47 Matt Sauer Sterling Sharp Josh Maciejewski 8/0/13/1-for-7 4,965 2:31 9/2 @ Portland 3-8 L 76-49 Hunter Dobbins Yoendrys Gomez - 9/1/7/1-for-6 5,356 2:33 9/5 vs. Erie 7-9 L 76-50 Andrew Magno Jack Neely - 10/1/10/3-for-10 3,418 2:50 (F/10) 9/1 9/6 vs. Erie 3-4 L											
8/30 @ Portland 13-6 W 74-47 Carlos Gomez Ryan Zeferjahn - 15/3/9/7-for-17 4,019 2:58 (:24) 8/31 @ Portland 5-2 W 75-47 Drew Thorpe Angel Bastardo Bailey Dees 5/1/10/1-for-7 5,954 2:38 SEP OPPONENT SCORE RESULT RECORD WINNER LOSER SAVE # HITs/HRs/Ks/RISP ATT. TIME (delar 9/1 @ Portland 1-5 L 76-47 Matt Sauer Sterling Sharp Josh Maciejewski 8/0/13/1-for-7 4,965 2:31 9/2 @ Portland 1-5 L 76-48 Wikelman Gonzalez Blane Abeyta - 3/0/5/1-for-8 6,014 2:11 9/3 @ Portland 3-8 L 76-49 Hunter Dobbins Yoendrys Gomez - 9/1/1/1/1-for-7 4,965 2:31 9/6 vs. Erie 5-4 W 77-50 Danny Watson Layne Henderson - 8/0/13/6-for-10 3,418 2:50 (F/10) 9/7 vs. Erie 3-4 L 77-51 <t< td=""><td></td><td></td><td></td><td></td><td></td><td></td><td>,</td><td></td><td></td><td></td><td></td></t<>							,				
8/31 @ Portland 5-2 W 75-47 Drew Thorpe Angel Bastardo Bailey Dees 5/1/10/1-for-7 5,954 2:38 9/1 @ Portland 2-1 W 76-47 Matt Sauer Sterling Sharp Josh Maciejewski 8/0/13/1-for-7 4,965 2:31 9/2 @ Portland 1-5 L 76-47 Matt Sauer Sterling Sharp Josh Maciejewski 8/0/13/1-for-7 4,965 2:31 9/2 @ Portland 1-5 L 76-48 Wikelman Gonzalez Blane Abeyta - 3/0/5/1-for-7 4,965 2:33 9/3 @ Portland 3-8 L 76-49 Hunter Dobbins Yoendrys Gomez - 9/1/7/1-for-7 5,954 2:38 9/5 vs. Erie 7-9 L 76-50 Andrew Magno Jack Neely - 10/1/10/3-for-12 3,006 2:58 (F/10) 9/6 vs. Erie 3-4 L 77-51 Lael Lockhart Matt Sauer Blake Holub 6/0/7/1-for-74 4,946 3:250 (F/10) 9/8 vs. Erie 3-5 L 78-52						,		-			
SEP. OPPONENT SCORE RESULT RECORD WINNER LOŠER SAVE # HITs/HRs/Ks/RISP ATT. TIME (delar 9/1 @ Portland 1-5 L 76-47 Matt Sauer Sterling Sharp Josh Maciejewski 8/0/13/1-for-7 4,965 2:31 9/2 @ Portland 1-5 L 76-48 Wikelman Gonzalez Blane Abeyta - 3/0/5/1-for-8 6,014 2:11 9/3 @ Portland 3-8 L 76-49 Hunter Dobbins Yoendrys Gomez - 9/1/7/1-for-6 5,356 2:33 9/5 vs. Erie 7-9 L 76-50 Andrew Magno Jack Neely - 10/1/10/3-for-10 3,418 2:50 (F/10) 9/6 vs. Erie 3-4 L 77-51 Lael Lockhart Matt Sauer Blake Holub 6/0/7/1-for-8 3,270 2:48 9/8 vs. Erie 3-5 L 78-52 Adam Wolf Carlos Gomez Tim Naughton 7/0/13/2-for-12 5,911 3:04 <td></td> <td></td> <td></td> <td></td> <td></td> <td></td> <td></td> <td>Bailey Dees</td> <td></td> <td></td> <td></td>								Bailey Dees			
9/1 @ Portland 2-1 W 76-47 Matt Sauer Sterling Sharp Josh Maciejewski 8 / 0 / 13 / 1-for-7 4,965 2:31 9/2 @ Portland 1-5 L 76-48 Wikelman Gonzalez Blane Abeyta - 3 / 0 / 5 / 1-for-8 6,014 2:11 9/3 @ Portland 3-8 L 76-49 Hunter Dobbins Yoendrys Gomez - 9 / 1 / 7 / 1-for-6 5,356 2:33 9/5 vs. Erie 7-9 L 76-50 Andrew Magno Jack Neely - 10 / 1 / 10 / 3-for-12 3,006 2:58 (F/10) 9/6 vs. Erie 5-4 W 77-50 Danny Watson Layne Henderson - 8 / 0 / 13 / e-for-10 3,418 2:50 (F/10) 9/7 vs. Erie 3-4 L 77-51 Lael Lockhart Matt Sauer Blake Holub 6 / 0 / 7 / 1-for-8 3,270 2:48 9/8 vs. Erie 3-5 L 78-52 Adam Wolf Carlos Gomez Tim Naughton 7 / 0 / 13 / 2-for-12 5,911 3:04 9/10 vs. Erie 8-5 W							LOŠER				TIME (delay)
9/3 @ Portland 3-8 L 76-49 Hunter Dobbins Yoendrys Gomez - 9/1/7/1-for-6 5,356 2:33 9/5 vs. Erie 7-9 L 76-50 Andrew Magno Jack Neely - 10/1/10/3-for-12 3,006 2:58 (F/10) 9/6 vs. Erie 5-4 W 77-50 Danny Watson Layne Henderson - 8/0/13/6-for-10 3,418 2:50 (F/10) 9/7 vs. Erie 3-4 L 77-51 Lael Lockhart Matt Sauer Blake Holub 6/0/7/1-for-8 3,270 2:48 9/8 vs. Erie 3-5 L 78-51 Ryan Anderson RJ Petit - 9/1/1/1/4-for-14 4,946 3:25 (F/11) 9/9 vs. Erie 8-5 W 78-52 Adam Wolf Carlos Gomez Tim Naughton 7/0/13/2-for-12 5,911 3:04 9/10 vs. Erie 8-5 W 79-52 Richard Fitts Austin Bergner Jesus Liranzo 10/4/10/3-for-7 4,313 2:55 9/12 @ New Hampshire 1-5 L 80-53 Jim				W				Josh Maciejewski			
9/5 vs. Erie 7-9 L 76-50 Andrew Magno Jack Neely - 10/1/10/3-for-12 3,006 2:58 (F/10) 9/6 vs. Erie 5-4 W 77-50 Danny Watson Layne Henderson - 8/0/13/6-for-10 3,418 2:50 (F/10) 9/7 vs. Erie 3-4 L 77-51 Lael Lockhart Matt Sauer Blake Holub 6/0/7/1-for-8 3,270 2:48 9/8 vs. Erie 4-3 W 78-51 Ryan Anderson RJ Petit - 9/1/11/4-for-14 4,946 3:25 (F/11) 9/9 vs. Erie 3-5 L 78-52 Adam Wolf Carlos Gomez Tim Naughton 7/0/13/2-for-12 5,911 3:04 9/10 vs. Erie 8-5 W 79-52 Richard Fitts Austin Bergner Jesus Liranzo 10/4/10/3-for-7 4,313 2:55 9/12 @ New Hampshire 1-5 L 80-53 Jimmy Robbins Blane Abeyta - 8/0/6/3-for-14 3,296 2:44 9/14 @ New Hampshire 6-2 W 81-53							,	-			
9/6 vs. Erie 5-4 W 77-50 Danny Watson Layne Henderson - 8 / 0 / 13 / 6-for-10 3,418 2:50 (F/10) 9/7 vs. Erie 3-4 L 77-51 Lael Lockhart Matt Sauer Blake Holub 6 / 0 / 7 / 1-for-8 3,270 2:48 9/8 vs. Erie 4-3 W 78-51 Ryan Anderson RJ Petit - 9 / 1 / 11 / 4-for-14 4,946 3:25 (F/11) 9/9 vs. Erie 3-5 L 78-52 Adam Wolf Carlos Gomez Tim Naughton 7 / 0 / 13 / 2-for-12 5,911 3:04 9/10 vs. Erie 3-5 W 79-52 Richard Fitts Austin Bergner Jesus Liranzo 10 / 4 / 10 / 3-for-7 4,313 2:55 9/12 @ New Hampshire 1-5 L 80-53 Jimmy Robbins Blane Abeyta - 8 / 0 / 6 / 3-for-14 3,296 2:44 9/14 @ New Hampshire 6-2 W 81-53 Ryan Anderson Luis Quinones Harrison Cohen 5 / 1 / 12 / 2-for-7 4,871 2:46 9/15 @ New Hampshire <td< td=""><td></td><td></td><td></td><td></td><td></td><td></td><td>,</td><td>-</td><td></td><td></td><td></td></td<>							,	-			
9/7 vs. Erie 3-4 L 77-51 Lael Lockhart Matt Sauer Blake Holub 6/0/7/1-for-8 3,270 2:48 9/8 vs. Erie 4-3 W 78-51 Ryan Anderson RJ Petit - 9/1/11/4-for-14 4,946 3:25 (F/11) 9/9 vs. Erie 3-5 L 78-52 Adam Wolf Carlos Gomez Tim Naughton 7/0/13/2-for-12 5,911 3:04 9/10 vs. Erie 8-5 W 79-52 Richard Fitts Austin Bergner Jesus Liranzo 10/4/10/3-for-7 4,313 2:55 9/12 @ New Hampshire 3-2 W 80-52 Matt Sauer CJ Van Eyk Tanner Myatt 5/0/13/1-for-10 2,767 2:59 9/13 @ New Hampshire 1-5 L 80-53 Jimmy Robbins Blane Abeyta - 8/0/6/3-for-14 3,296 2:44 9/14 @ New Hampshire 3-2 W 81-53 Ryan Anderson Luis Quinones Harrison Cohen 5/0/13/1-for-12 5,316 2:244 9/14 @ New Hampshire 3-2 W <t< td=""><td></td><td></td><td></td><td></td><td></td><td></td><td>,</td><td>-</td><td></td><td></td><td></td></t<>							,	-			
9/8 vs. Erie 4-3 W 78-51 Ryan Anderson RJ Petit - 9/1/11/4-for-14 4,946 3:25 (F/11) 9/9 vs. Erie 3-5 L 78-52 Adam Wolf Carlos Gomez Tim Naughton 7/0/13/2-for-12 5,911 3:04 9/10 vs. Erie 8-5 W 79-52 Richard Fitts Austin Bergner Jesus Liranzo 10/4/10/3-for-7 4,313 2:55 9/12 @ New Hampshire 3-2 W 80-52 Matt Sauer CJ Van Eyk Tanner Myatt 5/0/13/1-for-10 2,767 2:59 9/13 @ New Hampshire 1-5 L 80-53 Jimmy Robbins Blane Abeyta - 8/0/6/3-for-14 3,296 2:44 9/14 @ New Hampshire 3-2 W 81-53 Ryan Anderson Luis Quinones Harrison Cohen 5/1/12/2-for-7 4,871 2:46 9/15 @ New Hampshire 3-2 W 82-53 Richard Fitts Ricky Tiedemann Tanner Myatt 4/1/13/1-for-12 5,316 2:25 9/16 @ New Hampshire 8-3 W							,	- Blaka Halub			
9/9 vs. Erie 3-5 L 78-52 Adam Wolf Carlos Gomez Tim Naughton 7 / 0 / 13 / 2-for-12 5,911 3:04 9/10 vs. Erie 8-5 W 79-52 Richard Fitts Austin Bergner Jesus Liranzo 10 / 4 / 10 / 3-for-7 4,313 2:55 9/12 @ New Hampshire 3-2 W 80-52 Matt Sauer CJ Van Eyk Tanner Myatt 5 / 0 / 13 / 1-for-10 2,767 2:59 9/13 @ New Hampshire 1-5 L 80-53 Jimmy Robbins Blane Abeyta - 8 / 0 / 6 / 3-for-14 3,296 2:44 9/14 @ New Hampshire 6-2 W 81-53 Ryan Anderson Luis Quinones Harrison Cohen 5 / 1 / 12 / 2-for-7 4,871 2:46 9/15 @ New Hampshire 3-2 W 82-53 Richard Fitts Ricky Tiedemann Tanner Myatt 4 / 1 / 13 / 1-for-12 5,316 2:25 9/16 @ New Hampshire 8-3 W 83-53 Carlos Gomez Michael Dominguez - 12 / 3 / 8 / 4-for-13 6,443 3:05 9/17											
9/10 vs. Erie 8-5 W 79-52 Richard Fitts Austin Bergner Jesus Liranzo 10/4/10/3-for-7 4,313 2:55 9/12 @ New Hampshire 3-2 W 80-52 Matt Sauer CJ Van Eyk Tanner Myatt 5/0/13/1-for-10 2,767 2:59 9/13 @ New Hampshire 1-5 L 80-53 Jimmy Robbins Blane Abeyta - 8/0/6/3-for-14 3,296 2:44 9/14 @ New Hampshire 6-2 W 81-53 Ryan Anderson Luis Quinones Harrison Cohen 5/1/12/2-for-7 4,871 2:46 9/15 @ New Hampshire 3-2 W 82-53 Richard Fitts Ricky Tiedemann Tanner Myatt 4/1/13/1-for-12 5,316 2:25 9/16 @ New Hampshire 8-3 W 83-53 Carlos Gomez Michael Dominguez - 12/3/8/4-for-13 6,443 3:05 9/17 @ New Hampshire 8-3 W 83-53 Carlos Gomez Michael Dominguez - 12/3/8/4-for-13 6,443 3:05						,		Tim Naughton			
9/12 @ New Hampshire 3-2 W 80-52 Matt Sauer CJ Van Eyk Tanner Myatt 5 / 0 / 13 / 1-for-10 2,767 2:59 9/13 @ New Hampshire 1-5 L 80-53 Jimmy Robbins Blane Abeyta - 8 / 0 / 6 / 3-for-14 3,296 2:44 9/14 @ New Hampshire 6-2 W 81-53 Ryan Anderson Luis Quinones Harrison Cohen 5 / 1 / 12 / 2-for-7 4,871 2:46 9/15 @ New Hampshire 3-2 W 82-53 Richard Fitts Ricky Tiedemann Tanner Myatt 4 / 1 / 13 / 1-for-12 5,316 2:25 9/16 @ New Hampshire 8-3 W 83-53 Carlos Gomez Michael Dominguez - 12 / 3 / 8 / 4-for-13 6,443 3:05 9/17 @ New Hampshire - - 12 / 3 / 8 / 4-for-13 6,443 3:05											
9/13 @ New Hampshire 1-5 L 80-53 Jimmy Robbins Blane Abeyta - 8/0/6/3-for-14 3,296 2:44 9/14 @ New Hampshire 6-2 W 81-53 Ryan Anderson Luis Quinones Harrison Cohen 5/1/12/2-for-7 4,871 2:46 9/15 @ New Hampshire 3-2 W 82-53 Richard Fitts Ricky Tiedemann Tanner Myatt 4/1/13/1-for-12 5,316 2:25 9/16 @ New Hampshire 8-3 W 83-53 Carlos Gomez Michael Dominguez - 12/3/8/4-for-13 6,443 3:05 9/17 @ New Hampshire - <t< td=""><td></td><td></td><td></td><td></td><td></td><td></td><td></td><td></td><td></td><td></td><td></td></t<>											
9/14 @ New Hampshire 6-2 W 81-53 Ryan Anderson Luis Quinones Harrison Cohen 5/1/12/2-for-7 4,871 2:46 9/15 @ New Hampshire 3-2 W 82-53 Richard Fitts Ricky Tiedemann Tanner Myatt 4/1/13/1-for-12 5,316 2:25 9/16 @ New Hampshire 8-3 W 83-53 Carlos Gomez Michael Dominguez - 12/3/8/4-for-13 6,443 3:05 9/17 @ New Hampshire -							,	-			
9/15 @ New Hampshire 3-2 W 82-53 Richard Fitts Ricky Tiedemann Tanner Myatt 4 / 1 / 13 / 1-for-12 5,316 2:25 9/16 @ New Hampshire 8-3 W 83-53 Carlos Gomez Michael Dominguez 12 / 3 / 8 / 4-for-13 6,443 3:05 9/17 @ New Hampshire 9/17 9/16 9/17 9/1							,	Harrison Cohen			
9/17 @ New Hampshire			3-2	W		,		Tanner Myatt			
			8-3	W	83-53	Carlos Gomez	Michael Dominguez	-	12 / 3 / 8 / 4-for-13	6,443	3:05
	9/17	@ New Hampshire									

GRAYSON CRAWFORD: Pitching Coach (1st year)

Grayson Crawford begins his 1st season with Somerset after making his professional coaching debut as the pitching coach for Single-A Tampa in 2022. Under his guidance, Tampa's Yordin Calderon hurled a seven-inning no-hitter for the Tarpons in his Single-A debut on May 25, 2022. Prior to joining the Yankees, Crawford coached in high school and college from 2010 on, most recently serving as pitching coach for two seasons at Lipscomb University (Nashville, TN).

JAKE HIRST: Hitting Coach (2nd year)

Jake Hirst returns for his 2nd season in Somerset and 5th with the Yankees. Under his guidance in 2022, the Patriots slugged a franchise record 205 HR, which led all Double-A teams and ranked 3rd in MiLB. The team also led the Eastern League in TB (1,984), SLG (.445), and OPS (.779), while finishing 2nd in RBI (655) and ODP (.342). Prior to coming to Somerset, he served as hitting coach for Hudson Valley (2021) and the GCL Yankees West (2019-2020).

AARON BOSSI: Defensive Coach (2nd year)

Bossi returns for his 2nd season in Somerset. Under Bossi's leadership in 2022, Patriots infielder Jesus Bastidas was awarded a Minor League Gold Glove for his work at second base. Additionally, with Bossi leading Somerset's base-running program in 2022, Somerset paced all Eastern League teams with 205 stolen bases. Bossi made his coaching debut as Hudson Valley's defensive coach in 2021 and prior to that helped assist rehabbing players at the Yankees minor league complex.



TEAM OFFENSIVE HIGHS

MOST RUNS SCORED, GAME: 22 - 8/18/23 @REA MOST RUNS SCORED, INNING: 8 - 8th inning, 4/18/23 vs. NH* FEWEST HITS, GAME: 1 - 8/12/23 vs. BNG MOST HITS, GAME: 23 - 8/18/23 @REA MOST DOUBLES, GAME: 2 - 4/29/23 @HFD MOST TRIPLES, GAME: 2 - 4/29/23 DH-G2 @HBG MOST HOME RUNS, GAME: 5, 2x - 6/29/23 @BOW and 6/23/23 vs. NH MOST XBH, GAME: 10 - 6/29/23 @BOW MOST RUNNERS LOB, GAME: 5 - 9/8/23 vs. ERI MOST WALKS, GAME: 12 - 5/12/23 @POR MOST STRIKEOUTS, GAME: 19 - 5/17/23 vs. REA MOST STOLEN BASES, GAME: 7 - 4/20/23 vs. HFD (4-1 W, F/10) INDIVIDUAL OFFENSIVE HIGHS

MOST RUNS, GAME: 4, 6x - last: Ben Rice, 8/30/23 @POR **MOST RBI, GAME: 7 - Eduardo Torrealba, 8/18/23** @**REA (all in last 2 innings)** MOST HITS, GAME: 4, 7x - last: Ben Rice, 8/30/23 @POR MOST DOUBLES, GAME: 3, 2x - Dominguez, 8/20 @REA & Lockridge, 6/8 @HFD MOST TRIPLES, GAME: 2 - Brandon Lockridge, 4/29/23 DH-G2 @HBG **MOST HOME RUNS, GAME: 3 - Tyler Hardman, 7/1/23 @BOW** MOST WALKS, GAME: 4 - Jeisson Rosario, 4/18/23 vs. NH MOST STRIKEOUTS, GAME: 4, 7x - last: Tyler Hardman, 7/15/23 @BNG MOST LOB, GAME: 8, 2x - Bastidas, 8/4 @AKR & Hardman, 6/22 vs. NH (F/14) MOST STOLEN BASES, GAME: 12 - Tyler Hardman, 7/1/23 @BOW (3 HR) LAST PATRIOT TO HIT FOR CYCLE: Jeisson Rosario, 7/17/22 @POR **TEAM PITCHING HIGHS MOST RUNS ALLOWED, GAME: 17 - 5/27/23 @ERI** MOST RUNS ALLOWED, INNING: 6, 2x - 7th. on 5/27 @ERI & 4th on 4/18 vs. NH

MOST RUNS ALLOWED, INNING: 6, 2x - 7th. on 5/27 @ERI & 4th on 4/18 vs. NH MOST HITS ALLOWED, GAME: 16 - 7/19/23 @HFD FEWEST HITS ALLOWED, GAME: 1 - 6/21/23 vs. NH (lost 2-1) MOST STRIKEOUTS, GAME: 19 - 4/20/23 vs. NH (F/10), 17 in 9 inn. 8/16 @REA MOST WALKS ISSUED, GAME: 12 - 9/9/23 vs. ERI **MOST HOME RUNS ALLOWED, GAME: 6 - 5/27/23 @ERI MOST STOLEN BASES ALLOWED, GAME: 10 - 5/13/23 @POR MOST CONSECUTIVE SCORELESS INNINGS: 28.2 - 8/9-8/12 5th inn. vs. BNG** MOST PITCHERS USED, GAME: 7 - 7/30/23 vs. BOW **INDIVIDUAL PITCHING HIGHS** MOST EARNED RUNS, GAME: 7, 3x - last: Gray Fenter, 6/1 vs. POR; Abeyta 2x

MOST EARNED RUNS, GAME: 7, 3X - last: Gray Fenter, 6/1 VS. POR; Abeyta 2X MOST HITS ALLOWED, GAME: 9 - Blane Abeyta, 4/18/23 vs. NH MOST HOME RUNS ALLOWED, GAME: 3 - Blane Abeyta, 5/27/23 @ERI MOST STRIKEOUTS, GAME: 12 - Drew Thorpe, 8/18/23 @REA MOST WALKS ISSUED, GAME: 5, 4x - last: Hampton, 7/26 vs. BOW MOST INNINGS PITCHED, RELIEVER: 6.0 - Blane Abeyta, 6/20/23 vs. NH MOST INNINGS PITCHED, STARTER: 8.0, 2x - Thorpe, 8/11/23 & Fitts, 6/10/23 FEWEST INNINGS PITCHED, STARTER: 1.2 - Blane Abeyta, 5/2/23 vs. BNG MOST CONSECUTIVE STRIKEOUTS: 6 - Clayton Beeter, 5/5/23 vs. BNG

MISC. TEAM HIGHS

LONGEST WIN STREAK: 8 - 8/24-9/1 vs. HFD & @POR*

LONGEST LOSING STREAK: 4 - 7/6-7/9/23 vs. REA (7/9 was suspended to 8/15) LONGEST HOME WIN STREAK: 4, 2x - 6/11-6/15 vs. POR & ALT, 5/4-5/7 vs. BNG LONGEST HOME LOSING STREAK: 4 - 7/6-7/9/23 vs. REA (7/9 was suspended) LONGEST ROAD WINNING STREAK: 5 - 8/20 @REA - 9/1 @POR LONGEST ROAD LOSING STREAK: 3, 2x - 8/1-3 @AKR & 5/25-27 @ERI CONSECUTIVE SERIES WINS: 3, 3x - 8/15-9/3, 7/14-7/30 and 5/30-6/18 CONSECUTIVE SERIES LOSSES: -

LARGEST MARGIN OF VICTORY: 19 - 8/18/23 @REA (22-3 W)

LARGEST MARGIN OF DEFEAT: 14 - 5/27/23 @ERI

LARGEST LEAD GIVEN UP IN LOSS: 5, 2x - 5/25/23 @ERI and 4/13/23 @BNG LARGEST DEFICIT OVERCOME: 7 - 6/1/23 vs. POR (trailed 7-0 in 6th, won 11-7) LONGEST GAME, INNINGS: 14 - 6/22/23 vs. NH (longest in MiLB this year) LONGEST GAME, TIME: 3:51 - 6/22/23 vs. NH (F/14) (longest in EL this year) LONGEST 9-INNING GAME, TIME: 3:18 (:31 rain delay) - 6/3/23 vs. POR SHORTEST 9-INNING GAME, TIME: 2:06 - 8/11/23 vs. BNG LARGEST HOME CROWD: 8,076 - 8/11/23 vs. BNG

BOLD DENOTES SOMERSET PATRIOTS DOUBLE-A RECORD, * ties

PLAYER	OF THE WEEK HONORS
W/EEK	NOTES

PLAYER	WEEK	NOTES
Clayton Beeter	6/12	2-0 @HFD, 11.0 scoreless IP, 17 K
Tyler Hardman	7/2	4g: 7-for-15, 7 RBI, 7 R, 5 HR (3 HR game)
Tyler Hardman	7/24	5g: 9-for-19, 8 RBI, 7 R, 4 HR, 1.741 OPS
Tyler Hardman	July Play	er of Month: 10 HR, 20 RBI, 19 R, 49 TB led EL
Ben Rice	8/14	6g: 12-for-23, 9 RBI, 7 R, 2 HR, 4 2B (1st of career)
Drew Thorpe	8/14	Started in AA debut: 8.0 IP, 0 R, 2 H, 0 BB, 9 K
Jasson Dominguez	8/21	6g: 13-for-28 (.464), 8 RBI, 8 R, 2 HR, 5 2B, 3 BB
Ben Rice	August P	layer of Month: 10 HR, 29 RBI, 24 R, .700 SLG led EL
Drew Thorpe	July Pitch	ner of Month: 4-0, 1.37 ERA, 26.1 IP, 39 K led MiLB

		EJECTIONS		
DATE	NAME	UMPIRE	REASON	FINAL
5/9	Jake Hirst	Denver Dangerfield	Balls & strikes	8-4 W
5/24	Grayson Crawford	Ethan Gorsak	Balls & strikes	7-6 L
6/11	Jeisson Rosario	Justin Juska	Balls & strikes	10-2 W
6/22	Grayson Crawdord	Ethan Gorsak	Check Swing K	4-3 W
6/22	Raul Dominguez	Tyler Witte	Check Swing K	4-3 W
7/6	Grayson Crawford	Justin Juska	Balls & Strikes	3-2 L
7/9	Austin Wells	Justin Juska	B&S catching	SUSP
7/21	Raul Dominguez	Willie Traynor	Arguing	9-2 W
7/27	Max Burt	Justin Juska	Balls & Strikes	4-3 W
8/1	Lisandro Santos	Evin Johnson	Retaliation	6-1 L
9/7	Aaron Bossi	Tom Fornarola	Pick-off at 1st	4-3 L
		EDDUDG		

ERRORS

MOST TEAM ERRORS, GAME: 3, 2x - 8/19/23 @REA & 6/4/23 vs. POR MOST PLAYER ERRORS, GAME: 2, 2x: Rice, 8/19 & Hardman, 7/18

S	HU	TOL	JTS	

 (#)GAME
 SCORE
 HITS
 PITCHERS (# of shutouts partaken in)

 (1) 4/8 vs. HBG
 5-0
 2
 9
 Warren (1), Myatt (1)

 Notes:
 Game 2 of Double header, 7 inning game, second game of season

(2) 4/14 @BNG 6-0 3 9 Beeter (1), Maese (1) **Notes**: Clayton Beeter's first career win, set career-high 6.2 IP

(3) 5/4 vs. BNG 10-0 5 14 Warren (2), Santos (1), Maese (2), Giacone (1) **Notes**: Warren's 2nd S/O, 2nd S/O of BNG, Rumfield GS won a fan \$10,000

(4) 5/5 vs. BNG 2-0 5 15 Beeter (2), Jennings (1), Myatt (2) **Notes**: 2nd straight S/O, 3rd S/O of BNG, Wells 8th inn. HR broke scoreless tie

(5) 6/6 @HFD 4-0 2 13 Beeter (3), Mauricio (1), Jennings (2) **Notes**: Beeter's third S/O started, tied his career-high in Ks with 11

(6) 7/25 vs. BOW 6-0 2 3 Abeyta (1)

Notes: Rain-shortened 6-inning game, Blane Abeyta 84 pitches, first career CG

(7) 7/28 vs. BOW 10-0 3 10 Cortes (1), Anderson (1), Santos (2), Dees (1), Castano (1) Notes: Cortes started on rehab, Anderson 1st AA win, Dees 1st AA appearance

(8) 8/4 @AKR 5-0 3 6 Fitts (1), Anderson (2) Notes: Snapped 3g losing streak, Fitts' 1st S/O, 8th win, 12 quality start

(9) 8/5 @AKR 2-0 3 8 Sauer (1), Myatt (3), Mauricio (2), Watson (1) Notes: 2nd straight S/O, Sauer's 1st S/O, Dominguez broke 0-0 tie in 9th

(10) 8/10 vs. BNG 14-0 3 13 Fitts (2), Myatt (4), Maciejwski (1), Liranzo (1) **Notes**: 3rd S/O in last 6 games, 2nd straight by Fitts, 2nd-largest margin of victory

(11) 8/11 vs. BNG 9-0 2 11 Thorpe (1), Santos (3) Notes: Drew Thorpe AA debut, 4th S/O in last 7 games, 5th S/O of Binghamton

(12) 8/13 vs. BNG 8-0 3 12 Abeyta (2), Liranzo (2), Watson (2), Mauricio (3) **Notes**: Fifth consecutive win to come via S/O, 3rd S/O of series, 6th S/O of BNG

NOTABLE PLAYS

CLUTCH PLAYS

Any offensive play in the 7th inning or later that ties or gives the Patriots a lead **bold** = walk-off, *italics* = less than 9-inning game

DATE			K-OIT, Italics = less tr		
DATE	INN.	OPP.	BATTER	HIT (CODI 4D	FINAL
9/8	11	ERI	Rice (6)	Walk-off RBI-1B	
9/8	9	ERI	Rice (5)	Tying, 2R-2B	4-3 W (F/11)
9/6	10	ERI	Rumfield (3)	Walk-off RBI-1B	
8/30	7	@POR	Jones (1)	Go-ahead GS-HR	
8/24	9	HFD	Rosario (2)	Walk-off RBI-1B	
8/24	9	HFD	Dunham (1)	Tying solo HR	2-1 W
8/22	10	HFD	Rice (4)	Walk-Off GS	4-1 W (F/10)
8/17	8	@REA	Torrealba (1)	Tying RBI-1B	5-4 L
8/15	7	@REA	Rice (3)	Go-ahead 2R-HR	0.014/
8/5	9	@AKR	Dominguez (4)	Go-ahead 2R-2B	
7/30	8	BOW	Dominguez (3)	Go-ahead 2R-GO	
7/27	10	BOW	Gasper (1)	Walk-Off RBI-1B	
7/27	9	BOW	Breaux (1)	Tying 2R-HR	4-3 W (F/10)
7/20	11	@HFD	Hardman (6)	Go-ahead 2R-HR	
7/20	8	@HFD	Hardman (5)	Tying RBI-1B	6-4 W (F/11)
7/19	9	@HFD	Rice (2)	Go-ahead RBI-1B	
7/19	8	@HFD	Sweeney (5)	Go-ahead RBI-2B	
7/19	8	@HFD	Rice (1)	Tying RBI-1B	10-9 L
7/2	11	@BOW	Pereira (4)	Go-ahead RBI-1B	
7/2	8	@BOW	Pereira (3)	Go-ahead RBI-1B	
7/1	7	@BOW	Wells (3)	Go-ahead sac-fly	9-5 W
7/1	7	@BOW	Pereira (2)	Hit into tying E6	9-5 W
6/24	7	NH	Rosario (1)	Go-ahead RBI-1B	
6/22	14	NH	Sweeney (4)	Walk-Off Balk	4-3 W (F/14)
6/22	11	NH	Sweeney (3)	Tying 2R-HR	4-3 W (F/14)
6/18	7	ALT	Sweeney (2)	Go-ahead 2R-HR	
6/15	8	ALT	Wagaman (1)	Go-ahead GS-HR	6-3 W
6/8	7	@HFD	Lockridge (2)	Go-ahead RBI-1B	7-5 W
6/4	10	POR	Rumfield (3)	Walk-Off RBI-1B	5-4 W (F/10)
6/4	7	POR	Wells (2)	Tying RBI-1B	5-4 W (F/10)
6/1	7	POR	Hardman (4)	Go-ahead GS-HR	11-7 W
5/19	9	REA	Rumfield (2)	Walk-Off Sac Fly	4-3 W
5/19	7	REA	Lockridge (1)	Tying 2R-1B	4-3 W
5/16	7	REA	Sweeney (1)	Go-ahead 2R-1B	14-10 W
5/16	7	REA	Hardman (3)	Tying solo HR	14-10 W
5/10	8	@POR	Hardman (2)	Tying sac-fly	6-5 L (F/10)
5/5	8	BNG	Wells (1)	Go-ahead 2R-HR	2-0 W
4/29	6	@HBG	Rumfield(1)	Go-ahead RBI-1B	3-2 W
4/18	8	NH	Dominguez (2)	Go-ahead SF	17-9 W
4/18	7	NH	Dominguez (1)	Tying 2R-HR	17-9 W
4/13	8	@BNG	Pereira (1)	Go-ahead RBI-3B	8-7 L
4/11	9	@BNG	Narvaez (1)	Go-ahead 3R-HR	7-6 W
4/7	8	HBG	Hardman (1)	Go-ahead 2R-HR	6-5 W
4/7	7	HBG	Burt (1)	Tying Solo HR	6-5 W
				-	

INNINGS SINCE LAST HOME RUN / SEASON LONG: 1 / 35

NOTABLE HOME RUNS

DATE BATTER OPP. # INN. FINAL 4/23 Jeisson Rosario NH 2 4, 5 7-3 W 6/15 Eric Wagaman ALT 2 7, 8 6-3 W 6/17 Tyler Hardman ALT 2 2, 7 8-1 W 6/28 Tyler Hardman @BOW 2 2, 4 3-2 W 7/1 Tyler Hardman @BOW 3 4, 6, 7 9-5 W 7/20 Tyler Hardman @HFD 2 7, 11 6-4 W 7/22 Ben Rice @HFD 2 4, 5 9-3 W 7/28 Tyler Hardman BOW 2 6, 8 10-0 W WALK-OFF HOME RUNS DATE BATTER OPP. INN. FINAL 8/22 Ben Rice (GS) HFD 10 4-1 W GRAND SLAMS DATE BATTER OPP. INN. FINAL 4/12 Max Burt @BNG 9 9-8 L 4/18	MULTI-	HOME RUN GAME	S								
6/15 Eric Wagaman ALT 2 7, 8 6-3 W 6/17 Tyler Hardman ALT 2 2, 7 8-1 W 6/28 Tyler Hardman @BOW 2 2, 4 3-2 W 7/1 Tyler Hardman @BOW 3 4, 6, 7 9-5 W 7/20 Tyler Hardman @HFD 2 7, 11 6-4 W 7/22 Ben Rice @HFD 2 4, 5 9-3 W 7/28 Tyler Hardman BOW 2 6, 8 10-0 W WALK-OFF HOME RUNS DATE BATTER OPP. INN. FINAL 8/22 Ben Rice (GS) HFD 10 4-1 W GRAND SLAMS DATE BATTER OPP. INN. FINAL 4/12 Max Burt @BNG 9 9-8 L 4/18 T.J. Rumfield NH 5 10-0 W 6/15 Eric Wagaman ALT 8 6-3 W 7/5 Austin Wells REA 3 7-3 W <tr< th=""><th>DATE</th><th>BATTER</th><th>OPP.</th><th></th><th>INN.</th><th>FINAL</th></tr<>	DATE	BATTER	OPP.		INN.	FINAL					
6/17 Tyler Hardman ALT 2 2, 7 8-1 W 6/28 Tyler Hardman @BOW 2 2, 4 3-2 W 7/1 Tyler Hardman @BOW 3 4, 6, 7 9-5 W 7/20 Tyler Hardman @HFD 2 7, 11 6-4 W 7/22 Ben Rice @HFD 2 4, 5 9-3 W 7/28 Tyler Hardman BOW 2 6, 8 10-0 W WALK-OFF HOME RUNS DATE BATTER OPP. INN. FINAL 8/22 Ben Rice (GS) HFD 10 4-1 W GRAND SLAMS DATE BATTER OPP. INN. FINAL 4/12 Max Burt @BNG 9 9-8 L 4/18 T.J. Rumfield NH 8 17-9 W 5/4 T.J. Rumfield NH 5 10-0 W 6/1 Tyler Hardman POR 7 11-7 W 6/15 Eric Wagaman ALT 8 6-3 W 7/5<	4/23	Jeisson Rosario	NH			7-3 W					
6/28 Tyler Hardman @BOW 2 2, 4 3-2 W 7/1 Tyler Hardman @BOW 3 4, 6, 7 9-5 W 7/20 Tyler Hardman @HFD 2 7, 11 6-4 W 7/22 Ben Rice @HFD 2 4, 5 9-3 W 7/28 Tyler Hardman BOW 2 6, 8 10-0 W WALK-OFF HOME RUNS DATE BATTER OPP. INN. FINAL 8/22 Ben Rice (GS) HFD 10 4-1 W GRAND SLAMS DATE BATTER OPP. INN. FINAL 4/12 Max Burt @BNG 9 9-8 L 4/18 T.J. Rumfield NH 8 17-9 W 5/4 T.J. Rumfield NH 5 10-0 W 6/1 Tyler Hardman POR 7 11-7 W 6/15 Eric Wagaman ALT 8 6-3 W 7/5 Austin Wells REA 3 7-3 W 8/18 Eduardo	6/15	Eric Wagaman	ALT		7, 8	6-3 W					
7/1 Tyler Hardman @BOW 3 4, 6, 7 9-5 W 7/20 Tyler Hardman @HFD 2 7, 11 6-4 W 7/22 Ben Rice @HFD 2 4, 5 9-3 W 7/28 Tyler Hardman BOW 2 6, 8 10-0 W WALK-OFF HOME RUNS DATE BATTER OPP. INN. FINAL 8/22 Ben Rice (GS) HFD 10 4-1 W GRAND SLAMS DATE BATTER OPP. INN. FINAL 4/12 Max Burt @BNG 9 9-8 L 4/18 T.J. Rumfield NH 8 17-9 W 5/4 T.J. Rumfield NH 5 10-0 W 6/11 Tyler Hardman POR 7 11-7 W 6/15 Eric Wagaman ALT 8 6-3 W 7/5 Austin Wells REA 3 7-3 W 8/22 Ben Rice HFD 10 4-1 W 8/30 Spencer Jones @PO	6/17	Tyler Hardman	ALT	2	2, 7	8-1 W					
7/20 Tyler Hardman @HFD 2 7, 11 6-4 W 7/22 Ben Rice @HFD 2 4, 5 9-3 W 7/28 Tyler Hardman BOW 2 6, 8 10-0 W WALK-OFF HOME RUNS DATE BATTER OPP. INN. FINAL 8/22 Ben Rice (GS) HFD 10 4-1 W GRAND SLAMS DATE BATTER OPP. INN. FINAL 4/12 Max Burt @BNG 9 9-8 L 4/18 T.J. Rumfield NH 8 17-9 W 5/4 T.J. Rumfield NH 5 10-0 W 6/1 Tyler Hardman POR 7 11-7 W 6/15 Eric Wagaman ALT 8 6-3 W 7/5 Austin Wells REA 3 7-3 W 8/18 Eduardo Torrealba @REA 9 22-3 W 8/22 Ben Rice HFD 10 4-1 W 8/30 Spencer Jones @POR 7	6/28	Tyler Hardman	@B0W			3-2 W					
7/22 Ben Rice @HFD 2 4, 5 9-3 W 7/28 Tyler Hardman BOW 2 6, 8 10-0 W WALK-OFF HOME RUNS DATE BATTER OPP. INN. FINAL 8/22 Ben Rice (GS) HFD 10 4-1 W GRAND SLAMS DATE BATTER OPP. INN. FINAL 4/12 Max Burt @BNG 9 9-8 L 4/18 T.J. Rumfield NH 8 17-9 W 5/4 T.J. Rumfield NH 5 10-0 W 6/1 Tyler Hardman POR 7 11-7 W 6/15 Eric Wagaman ALT 8 6-3 W 7/5 Austin Wells REA 3 7-3 W 8/18 Eduardo Torrealba @REA 9 22-3 W 8/22 Ben Rice HFD 10 4-1 W 8/30 Spencer Jones @POR 7 13-6 W BATTERS OPP. INN. FINAL	7/1		@B0W			9-5 W					
7/28 Tyler Hardman BOW 2 6, 8 10-0 W WALK-OFF HOME RUNS DATE BATTER OPP. INN. FINAL 8/22 Ben Rice (GS) HFD 10 4-1 W GRAND SLAMS DATE BATTER OPP. INN. FINAL 4/12 Max Burt @BNG 9 9-8 L 4/18 T.J. Rumfield NH 8 17-9 W 5/4 T.J. Rumfield NH 5 10-0 W 6/1 Tyler Hardman POR 7 11-7 W 6/15 Eric Wagaman ALT 8 6-3 W 7/5 Austin Wells REA 3 7-3 W 8/18 Eduardo Torrealba @REA 9 22-3 W 8/22 Ben Rice HFD 10 4-1 W 8/30 Spencer Jones @POR 7 13-6 W BATTERS OPP. INN. FINAL 4/11 C. Narvez & D. Perez @BNG 9 <td>7/20</td> <td>Tyler Hardman</td> <td>@HFD</td> <td>2</td> <td>7, 11</td> <td>6-4 W</td>	7/20	Tyler Hardman	@HFD	2	7, 11	6-4 W					
WALK-OFF HOME RUNSDATEBATTEROPP.INN.FINAL8/22Ben Rice (GS)HFD104-1 WGRAND SLAMSDATEBATTEROPP.INN.FINAL4/12Max Burt@BNG99-8 L4/18T.J. RumfieldNH817-9 W5/4T.J. RumfieldNH510-0 W6/15Eric WagamanALT86-3 W7/5Austin WellsREA37-3 W8/18Eduardo Torrealba@REA922-3 W8/22Ben RiceHFD104-1 W8/30Spencer Jones@POR713-6 WBATERSOPP.INN.FINAL4/11C. Narvez & D. Perez@BNG97-6 W5/6J. Dominguez & A. WellsBNG14-3 W6/3A. Wells & T. HardmanPOR14-3 L6/28E. Pereira & T. Hardman@BOW43-2 W7/3T. Rumfield & J. Breaux@BOW15-4 L7/20Hardman & Dunham@HFD76-4 W7/23Rice & Dunham@HFD27-2 W7/29Rice & DunhamBOW110-3 W8/16Palensky & Dominguez@REA29-3 W8/18Torrealba & Burt@REA28-7 L	7/22	Ben Rice	@HFD	2	4, 5	9-3 W					
DATE BATTER OPP. INN. FINAL 8/22 Ben Rice (GS) HFD 10 4-1 W GRAND SLAMS DATE BATTER OPP. INN. FINAL 4/12 Max Burt @BNG 9 9-8 L 4/18 T.J. Rumfield NH 8 17-9 W 5/4 T.J. Rumfield NH 5 10-0 W 6/1 Tyler Hardman POR 7 11-7 W 6/15 Eric Wagaman ALT 8 6-3 W 7/5 Austin Wells REA 3 7-3 W 8/18 Eduardo Torrealba @REA 9 22-3 W 8/22 Ben Rice HFD 10 4-1 W 8/30 Spencer Jones @POR 7 13-6 W BACK-TO-BACK HOME RUNS DATE BATTERS OPP. INN. FINAL 4/11 C. Narvez & D. Perez @BNG 9 7-6 W 5/6 J. Dominguez & A. Wells BNG </td <td>7/28</td> <td>Tyler Hardman</td> <td>BOW</td> <td>2</td> <td>6, 8</td> <td>10-0 W</td>	7/28	Tyler Hardman	BOW	2	6, 8	10-0 W					
8/22 Ben Rice (GS) HFD 10 4-1 W GRAND SLAMS DATE BATTER OPP. INN. FINAL 4/12 Max Burt @BNG 9 9-8 L 4/18 T.J. Rumfield NH 8 17-9 W 5/4 T.J. Rumfield NH 5 10-0 W 6/1 Tyler Hardman POR 7 11-7 W 6/15 Eric Wagaman ALT 8 6-3 W 7/5 Austin Wells REA 3 7-3 W 8/18 Eduardo Torrealba @REA 9 22-3 W 8/22 Ben Rice HFD 10 4-1 W 8/30 Spencer Jones @POR 7 13-6 W BACK-TO-BACK HOME RUNS DATE BATTERS OPP. INN. FINAL 4/11 C. Narvez & D. Perez @BNG 9 7-6 W 5/6 J. Dominguez & A. Wells BNG 1 4-3 W 6/3 A. Wells & T. Hardman @BOW 3-2 W 7/3	WALK-OFF HOME RUNS										
GRAND SLAMS DATE BATTER OPP. INN. FINAL 4/12 Max Burt @BNG 9 9-8 L 4/18 T.J. Rumfield NH 8 17-9 W 5/4 T.J. Rumfield NH 5 10-0 W 6/1 Tyler Hardman POR 7 11-7 W 6/15 Eric Wagaman ALT 8 6-3 W 7/5 Austin Wells REA 3 7-3 W 8/18 Eduardo Torrealba @REA 9 22-3 W 8/22 Ben Rice HFD 10 4-1 W 8/30 Spencer Jones @POR 7 13-6 W BACK-TO-BACK HOME RUNS DATE BATTERS OPP. INN. FINAL 4/11 C. Narvez & D. Perez @BNG 9 7-6 W 5/6 J. Dominguez & A. Wells BNG 1 4-3 W 6/3 A. Wells & T. Hardman POR 1 4-3 L	DATE	BATTER	OPP.		INN.	FINAL					
DATE BATTER OPP. INN. FINAL 4/12 Max Burt @BNG 9 9-8 L 4/18 T.J. Rumfield NH 8 17-9 W 5/4 T.J. Rumfield NH 5 10-0 W 6/1 Tyler Hardman POR 7 11-7 W 6/15 Eric Wagaman ALT 8 6-3 W 7/5 Austin Wells REA 3 7-3 W 8/18 Eduardo Torrealba @REA 9 22-3 W 8/22 Ben Rice HFD 10 4-1 W 8/30 Spencer Jones @POR 7 13-6 W BACK-TO-BACK HOME RUNS DATE BATTERS OPP. INN. FINAL 4/11 C. Narvez & D. Perez @BNG 9 7-6 W 5/6 J. Dominguez & A. Wells BNG 1 4-3 W 6/3 A. Wells & T. Hardman POR 1 4-3 L 6/28 E. Pereira & T. Hardman </td <td>8/22</td> <td>Ben Rice (GS)</td> <td>HFD</td> <td></td> <td>10</td> <td>4-1 W</td>	8/22	Ben Rice (GS)	HFD		10	4-1 W					
DATE BATTER OPP. INN. FINAL 4/12 Max Burt @BNG 9 9-8 L 4/18 T.J. Rumfield NH 8 17-9 W 5/4 T.J. Rumfield NH 5 10-0 W 6/1 Tyler Hardman POR 7 11-7 W 6/15 Eric Wagaman ALT 8 6-3 W 7/5 Austin Wells REA 3 7-3 W 8/18 Eduardo Torrealba @REA 9 22-3 W 8/22 Ben Rice HFD 10 4-1 W 8/30 Spencer Jones @POR 7 13-6 W BACK-TO-BACK HOME RUNS DATE BATTERS OPP. INN. FINAL 4/11 C. Narvez & D. Perez @BNG 9 7-6 W 5/6 J. Dominguez & A. Wells BNG 1 4-3 W 6/3 A. Wells & T. Hardman POR 1 4-3 L 6/28 E. Pereira & T. Hardman </td <td>GRAND</td> <td>SLAMS</td> <td></td> <td></td> <td></td> <td></td>	GRAND	SLAMS									
4/12 Max Burt @BNG 9 9-8 L 4/18 T.J. Rumfield NH 8 17-9 W 5/4 T.J. Rumfield NH 5 10-0 W 6/1 Tyler Hardman POR 7 11-7 W 6/15 Eric Wagaman ALT 8 6-3 W 7/5 Austin Wells REA 3 7-3 W 8/18 Eduardo Torrealba @REA 9 22-3 W 8/22 Ben Rice HFD 10 4-1 W 8/30 Spencer Jones @POR 7 13-6 W BACK-TO-BACK HOME RUNS DATE BATTERS OPP. INN. FINAL 4/11 C. Narvez & D. Perez @BNG 9 7-6 W 5/6 J. Dominguez & A. Wells BNG 1 4-3 W 6/3 A. Wells & T. Hardman POR 1 4-3 L 6/28 E. Pereira & T. Hardman @BOW 4 3-2 W 7/3 T. Rumfield & J. Breaux @BOW 1 5-4 L 7/20 Hardman & Du			OPP.		INN.	FINAL					
4/18 T.J. Rumfield NH 8 17-9 W 5/4 T.J. Rumfield NH 5 10-0 W 6/1 Tyler Hardman POR 7 11-7 W 6/15 Eric Wagaman ALT 8 6-3 W 7/5 Austin Wells REA 3 7-3 W 8/18 Eduardo Torrealba @REA 9 22-3 W 8/22 Ben Rice HFD 10 4-1 W 8/30 Spencer Jones @POR 7 13-6 W BACK-TO-BACK HOME RUNS DATE BATTERS OPP. INN. FINAL 4/11 C. Narvez & D. Perez @BNG 9 7-6 W 5/6 J. Dominguez & A. Wells BNG 1 4-3 W 6/3 A. Wells & T. Hardman POR 1 4-3 L 6/28 E. Pereira & T. Hardman @BOW 4 3-2 W 7/3 T. Rumfield & J. Breaux @BOW 1 5-4 L 7/20 Hardman & Dunham @HFD 7 6-4 W 7/23 Rumf											
6/1 Tyler Hardman POR 7 11-7 W 6/15 Eric Wagaman ALT 8 6-3 W 7/5 Austin Wells REA 3 7-3 W 8/18 Eduardo Torrealba @REA 9 22-3 W 8/22 Ben Rice HFD 10 4-1 W 8/30 Spencer Jones @POR 7 13-6 W BACK-TO-BACK HOME RUNS DATE BATTERS OPP. INN. FINAL 4/11 C. Narvez & D. Perez @BNG 9 7-6 W 5/6 J. Dominguez & A. Wells BNG 1 4-3 W 6/3 A. Wells & T. Hardman POR 1 4-3 L 6/28 E. Pereira & T. Hardman @BOW 4 3-2 W 7/3 T. Rumfield & J. Breaux @BOW 1 5-4 L 7/20 Hardman & Dunham @HFD 7 6-4 W 7/23 Rumfield & Dunham @HFD 2 7-2 W 7/29 Rice & Dunham BOW 1 10-3 W 8/16 Pale		T.J. Rumfield			8	17-9 W					
6/1 Tyler Hardman POR 7 11-7 W 6/15 Eric Wagaman ALT 8 6-3 W 7/5 Austin Wells REA 3 7-3 W 8/18 Eduardo Torrealba @REA 9 22-3 W 8/22 Ben Rice HFD 10 4-1 W 8/30 Spencer Jones @POR 7 13-6 W BACK-TO-BACK HOME RUNS DATE BATTERS OPP. INN. FINAL 4/11 C. Narvez & D. Perez @BNG 9 7-6 W 5/6 J. Dominguez & A. Wells BNG 1 4-3 W 6/3 A. Wells & T. Hardman POR 1 4-3 L 6/28 E. Pereira & T. Hardman @BOW 4 3-2 W 7/3 T. Rumfield & J. Breaux @BOW 1 5-4 L 7/20 Hardman & Dunham @HFD 7 6-4 W 7/23 Rumfield & Dunham @HFD 2 7-2 W 7/29 Rice & Dunham BOW 1 10-3 W 8/16 Pale	5/4	T.J. Rumfield	NH		5	10-0 W					
6/15 Eric Wagaman ALT 8 6-3 W 7/5 Austin Wells REA 3 7-3 W 8/18 Eduardo Torrealba @REA 9 22-3 W 8/22 Ben Rice HFD 10 4-1 W 8/30 Spencer Jones @POR 7 13-6 W BACK-TO-BACK HOME RUNS DATE BATTERS OPP. INN. FINAL 4/11 C. Narvez & D. Perez @BNG 9 7-6 W 5/6 J. Dominguez & A. Wells BNG 1 4-3 W 6/3 A. Wells & T. Hardman POR 1 4-3 L 6/28 E. Pereira & T. Hardman @BOW 4 3-2 W 7/3 T. Rumfield & J. Breaux @BOW 1 5-4 L 7/20 Hardman & Dunham @HFD 7 6-4 W 7/23 Rumfield & Dunham @HFD 2 7-2 W 7/29 Rice & Dunham BOW 1 10-3 W 8/16 Palensky & Dominguez @REA 2 9-3 W 8/18	6/1	Tyler Hardman	POR		7						
7/5Austin WellsREA37-3 W8/18Eduardo Torrealba@REA922-3 W8/22Ben RiceHFD104-1 W8/30Spencer Jones@POR713-6 WBACK-TO-BACK HOME RUNSDATEBATTERSOPP.INN.FINAL4/11C. Narvez & D. Perez@BNG97-6 W5/6J. Dominguez & A. WellsBNG14-3 W6/3A. Wells & T. HardmanPOR14-3 L6/28E. Pereira & T. Hardman@BOW43-2 W7/3T. Rumfield & J. Breaux@BOW15-4 L7/20Hardman & Dunham@HFD76-4 W7/23Rumfield & DunhamBOW110-3 W8/16Palensky & Dominguez@REA29-3 W8/18Torrealba & Burt@REA922-3 W8/19Dunham & Breaux@REA28-7 L	6/15		ALT		8	6-3 W					
8/22Ben RiceHFD104-1 W8/30Spencer Jones@POR713-6 WBACK-TO-BACK HOME RUNSDATEBATTERSOPP.INN.FINAL4/11C. Narvez & D. Perez@BNG97-6 W5/6J. Dominguez & A. WellsBNG14-3 W6/3A. Wells & T. HardmanPOR14-3 L6/28E. Pereira & T. Hardman@BOW43-2 W7/3T. Rumfield & J. Breaux@BOW15-4 L7/20Hardman & Dunham@HFD76-4 W7/23Rumfield & Dunham@HFD27-2 W7/29Rice & DunhamBOW110-3 W8/16Palensky & Dominguez@REA29-3 W8/18Torrealba & Burt@REA922-3 W8/19Dunham & Breaux@REA28-7 L	7/5		REA		3	7-3 W					
8/30Spencer Jones@POR713-6 WBACK-TO-BACK HOME RUNSDATEBATTERSOPP.INN.FINAL4/11C. Narvez & D. Perez@BNG97-6 W5/6J. Dominguez & A. WellsBNG14-3 W6/3A. Wells & T. HardmanPOR14-3 L6/28E. Pereira & T. Hardman@BOW43-2 W7/3T. Rumfield & J. Breaux@BOW15-4 L7/20Hardman & Dunham@HFD76-4 W7/23Rumfield & Dunham@HFD27-2 W7/29Rice & DunhamBOW110-3 W8/16Palensky & Dominguez@REA29-3 W8/18Torrealba & Burt@REA922-3 W8/19Dunham & Breaux@REA28-7 L	8/18	Eduardo Torrealba	@REA		9	22-3 W					
BACK-TO-BACK HOME RUNSDATEBATTERSOPP.INN.FINAL4/11C. Narvez & D. Perez@BNG97-6 W5/6J. Dominguez & A. WellsBNG14-3 W6/3A. Wells & T. HardmanPOR14-3 L6/28E. Pereira & T. Hardman@BOW43-2 W7/3T. Rumfield & J. Breaux@BOW15-4 L7/20Hardman & Dunham@HFD76-4 W7/23Rumfield & Dunham@HFD27-2 W7/29Rice & DunhamBOW110-3 W8/16Palensky & Dominguez@REA29-3 W8/18Torrealba & Burt@REA922-3 W8/19Dunham & Breaux@REA28-7 L	8/22	Ben Rice	HFD		10	4-1 W					
DATE BATTERS OPP. INN. FINAL 4/11 C. Narvez & D. Perez @BNG 9 7-6 W 5/6 J. Dominguez & A. Wells BNG 1 4-3 W 6/3 A. Wells & T. Hardman POR 1 4-3 L 6/28 E. Pereira & T. Hardman @BOW 4 3-2 W 7/3 T. Rumfield & J. Breaux @BOW 1 5-4 L 7/20 Hardman & Dunham @HFD 7 6-4 W 7/23 Rumfield & Dunham @HFD 2 7-2 W 7/29 Rice & Dunham BOW 1 10-3 W 8/16 Palensky & Dominguez @REA 2 9-3 W 8/18 Torrealba & Burt @REA 9 22-3 W 8/19 Dunham & Breaux @REA 2 8-7 L	8/30	Spencer Jones	@POR		7	13-6 W					
DATE BATTERS OPP. INN. FINAL 4/11 C. Narvez & D. Perez @BNG 9 7-6 W 5/6 J. Dominguez & A. Wells BNG 1 4-3 W 6/3 A. Wells & T. Hardman POR 1 4-3 L 6/28 E. Pereira & T. Hardman @BOW 4 3-2 W 7/3 T. Rumfield & J. Breaux @BOW 1 5-4 L 7/20 Hardman & Dunham @HFD 7 6-4 W 7/23 Rumfield & Dunham @HFD 2 7-2 W 7/29 Rice & Dunham BOW 1 10-3 W 8/16 Palensky & Dominguez @REA 2 9-3 W 8/18 Torrealba & Burt @REA 9 22-3 W 8/19 Dunham & Breaux @REA 2 8-7 L	BACK-	TO-BACK HOME RI	UNS								
4/11 C. Narvez & D. Perez @BNG 9 7-6 W 5/6 J. Dominguez & A. Wells BNG 1 4-3 W 6/3 A. Wells & T. Hardman POR 1 4-3 L 6/28 E. Pereira & T. Hardman @BOW 4 3-2 W 7/3 T. Rumfield & J. Breaux @BOW 1 5-4 L 7/20 Hardman & Dunham @HFD 7 6-4 W 7/23 Rumfield & Dunham @HFD 2 7-2 W 7/29 Rice & Dunham BOW 1 10-3 W 8/16 Palensky & Dominguez @REA 2 9-3 W 8/18 Torrealba & Burt @REA 9 22-3 W 8/19 Dunham & Breaux @REA 2 8-7 L				OPP.	INN.	FINAL					
6/3A. Wells & T. HardmanPOR14-3 L6/28E. Pereira & T. Hardman@BOW43-2 W7/3T. Rumfield & J. Breaux@BOW15-4 L7/20Hardman & Dunham@HFD76-4 W7/23Rumfield & Dunham@HFD27-2 W7/29Rice & DunhamBOW110-3 W8/16Palensky & Dominguez@REA29-3 W8/18Torrealba & Burt@REA922-3 W8/19Dunham & Breaux@REA28-7 L	4/11	C. Narvez & D. Pe	erez	@BNG	9	7-6 W					
6/28 E. Pereira & T. Hardman @BOW 4 3-2 W 7/3 T. Rumfield & J. Breaux @BOW 1 5-4 L 7/20 Hardman & Dunham @HFD 7 6-4 W 7/23 Rumfield & Dunham @HFD 2 7-2 W 7/29 Rice & Dunham BOW 1 10-3 W 8/16 Palensky & Dominguez @REA 2 9-3 W 8/18 Torrealba & Burt @REA 9 22-3 W 8/19 Dunham & Breaux @REA 2 8-7 L	5/6	J. Dominguez & A	A. Wells	BNG	1	4-3 W					
7/3 T. Rumfield & J. Breaux @BOW 1 5-4 L 7/20 Hardman & Dunham @HFD 7 6-4 W 7/23 Rumfield & Dunham @HFD 2 7-2 W 7/29 Rice & Dunham BOW 1 10-3 W 8/16 Palensky & Dominguez @REA 2 9-3 W 8/18 Torrealba & Burt @REA 9 22-3 W 8/19 Dunham & Breaux @REA 2 8-7 L	6/3	A. Wells & T. Har	dman	POR	1	4-3 L					
7/20Hardman & Dunham@HFD76-4 W7/23Rumfield & Dunham@HFD27-2 W7/29Rice & DunhamBOW110-3 W8/16Palensky & Dominguez@REA29-3 W8/18Torrealba & Burt@REA922-3 W8/19Dunham & Breaux@REA28-7 L	6/28	E. Pereira & T. Ha	irdman	@BOW	4	3-2 W					
7/23 Rumfield & Dunham @HFD 2 7-2 W 7/29 Rice & Dunham BOW 1 10-3 W 8/16 Palensky & Dominguez @REA 2 9-3 W 8/18 Torrealba & Burt @REA 9 22-3 W 8/19 Dunham & Breaux @REA 2 8-7 L	7/3	T. Rumfield & J. E	Breaux	@BOW	1	5-4 L					
7/29Rice & DunhamBOW110-3 W8/16Palensky & Dominguez@REA29-3 W8/18Torrealba & Burt@REA922-3 W8/19Dunham & Breaux@REA28-7 L	7/20	Hardman & Dunh	am	@HFD	7	6-4 W					
8/16Palensky & Dominguez@REA29-3 W8/18Torrealba & Burt@REA922-3 W8/19Dunham & Breaux@REA28-7 L	7/23	Rumfield & Dunh	am	@HFD	2	7-2 W					
8/18 Torrealba & Burt @REA 9 22-3 W 8/19 Dunham & Breaux @REA 2 8-7 L	7/29	Rice & Dunham		BOW	1	10-3 W					
8/18 Torrealba & Burt @REA 9 22-3 W 8/19 Dunham & Breaux @REA 2 8-7 L	8/16	Palensky & Domi	nguez	@REA	2	9-3 W					
8/19 Dunham & Breaux @REA 2 8-7 L			-	@REA	9	22-3 W					
		Dunham & Breau	x	@REA	2	8-7 L					
				ERI	3						

INSIDE-THE-PARK HOME RUNS

DATE BATTER OPP. INN. FINAL

RECENT TEAM 3+ HOME RUN GAMES

DATE	OPP.	BATTERS	FINAL
9/16	@NH	Seigler, Richardson, Dunham	8-3 W
9/10	ERI	Gasper, Rosario, Richardson, Rice	8-5 W

BATTING STREAKS

PLAYER	HIT	ON-BASE	LONG H/OB	PLAYER	HIT	ON-BASE	LONG H / OB
Burt	1	2	5/9	Rice	1	11	11 / 16
Dunham	1	1	6 / 14	Richardson	1	2	4 / 12
Durbin	3	3	5 / 18	Rosario	-	1	9 / 16
Gasper	-	1	9/9	Rumfield	2	19	6 / 21
Jones	2	4	4 / 4	Seigler	1	3	6 / 16
Ramirez	-	3	6 / 6	Sweeney	1	7	12 / 15
				Torrealba	2	5	5 / 8

SCORING TRENDS

Overall	83-53	Scor
Northeast Division	56-36	Patri Oppo
Southwest Divison	27-17	
Home games	42-27	Pa W
Road games	40-26	
Day games Night games	14-11 69-42	<u>Op</u>
1-run games	23-23	W
2-run games	13-14	PL
3-runs or less games	43-39	PL
4+ run games	40-14	Bre
Extra innings	9-5	Bu
Shutouts	12-3	Du
Double Headers	2-2	Du Ga
Scored in the first	29-14	Joi
Opp. scored in first	17-14	Pa
Scores first	56-23	Ra
Opp. scores first	27-30	Ric
		Ric
After 6 leading	60-10	Ros
trailing tied	11-34 11-7	Ru
After 7 leading	66-7	Sei
trailing	4-40	Sw
tied	11-4	ToT
After 8 leading	70-1	
trailing	4-44	
tied	7-6	
Hit 0 home runs	14-22	
Hit 1 home run	25-20	
Hit 2+ home runs	44-10	
Hit 3+ home runs	27-3	
Hit 4+ home runs Hit 5+ home runs	10-0 2-0	
nit 5+ nome runs	Z-0	
Opp. 0 home runs	43-19	
Opp. 1 home run	27-14	
Opp. 2+ home runs	13-20	
Made 0 errors	41-26	
	31-15	
2+ errors	11-12	
Own words 0 sweets	04.04	
Opp. made 0 errors 1 error	34-34 24-9	
2+ errors	24-5	
	20.0	
Out-hit opponent	48-10	
Out-hit by opponent	17-39	
Hits are tied	8-4	
Tuesday	13-8	
Wednesday	9-13	
Thursday	15-7	
Friday Saturday	17-5 15-13	
Sunday	10-13	
Monday	0-1	
White Jerseys	28-16	
Blue Jerseys	30-18	
Grey Jerseys	15-13	
Zorros Jerseys	6-3	
Marvel Jerseys	1-1	
Camo Jerseys Patriotic Jerseys	0-1 0-1	
Patriotic Jerseys	U-1 1_0	

Black Yankees 1-0

	\sim	\smile																			
<u>core By Inni</u> atriots	ing	<u>1</u> 75		2 79	-	3 72	4 73		5 94		6 101		7 79		8 84		9 60		EX 21		Total 772 (+20
pponents		54	•	48	(67	76		60		78		64		47		25		15		537
Patriots Sc	ore		1/less		ess	3/less		l/less		+		i+	6+		7+		8+		9+		<u>10+</u>
W-L			0-16	4-1	2	14-18	2	24-22	6	4-23	6	5-19	44-1	1	34-	8	26-	3	21-	1	14-0
Opponent S	Scores	6	1/less	2/I	ess	3/les	s 4	l/less	4	+	į	i+	6+		7+		8+		9+		<u>10+</u>
W-L			22-0	28-	2	39-11	4	14-18	1	9-40	1	3-32	7-25	5	4-1	В	2-1	4	3-9		1-5
PLAYER STAR	TS BY P	OSITION										PLAYER	STARTS	BY BA	ITING O	RDER					
PLAYER	C	1B	2B	3B	SS	LF	CF	RF	DH	Re	cord	1	2	3	4	5	i	6	1	8	9
Breaux	7	4							11	_	3-9				2	1	_	3	1	8	1
Burt			46	20	16				2	5	3-31					3		3	11	38	29
Dunham						19	21	14		3	1-22	4		8	19	1	2	11			
Durbin			31	7	3				4	3	1-15	10		1	3	1	2	12	7	1	
Gasper	6	15	14						9	2	4-20				2	8	}	12	5	4	13
Jones							14		2	1	1-5		1	10	5						
Palensky			1			19		32		3	5-17					6	j	3	19	11	13
Ramirez	17	4							9	2	D-10		2	19	9						
Rice	24	14							8	2	9-17	2	33	3	2	2	2	2	2		
Richardson						5		8	2		9-6				1			4	3	7	
Rosario						30	13	50	9	6	4-38			5	16	8	}	11	29	23	11
Rumfield		75							6	5)-31		1	6	18	3	5	13	6		
Seigler	28		13						23	3	3-26	1			4	7		23	17	10	2
Sweeney					92				2	6)-37	92	1		1						
Torrealba			11	24	3					2	6-12								1	3	34
			M	ULTI-	RBI G	AMES	5						MUL	TI-H	IT GA	ME	s]	
	Pla	yer		2	3	4	5+	ТОТ	AL	Р	laye		2		3	4	5+	Т	OTAL	1	
	Brea			5				5			eaux		6	3	1				7	1	
	Burt			2	2	2	1	7		Bı	rt		1	0	4	1			15	1	
	Dun			3	2			5			inham		1:		4				16	1	
	Durt			2	2			4			rbin		1:		2			+	14	1	
	Gas			1	2			3			sper		1		1			+	11	1	
	Jone			1		1		2			nes		6	;					6	1	

	WULLI-		AIVIE	3	
Player	2	3	4	5+	TOTAL
Breaux	5				5
Burt	2	2	2	1	7
Dunham	3	2			5
Durbin	2	2			4
Gasper	1	2			3
Jones	1		1		2
Palensky	2	3	1		6
Ramirez	3				3
Rice	7	1	4	1	13
Richardson	2	2			4
Rosario	5	2	1		8
Rumfield	10	2	2		14
Seigler	4	1			5
Sweeney	8	3	1		12
Torrealba	1	1		1	3

MULTI-HIT GAMES										
Player	2	3	4	5+	TOTAL					
Breaux	6	1			7					
Burt	10	4	1		15					
Dunham	12	4			16					
Durbin	12	2			14					
Gasper	10	1			11					
Jones	6				6					
Palensky	8		1		9					
Ramirez	5	1			6					
Rice	13	2	4		19					
Richardson	3	2			5					
Rosario	17	3			20					
Rumfield	11	1			12					
Seigler	4				4					
Sweeney	13	7			20					
Torrealba	4	1			5					

PLAYER HO	ME RUNS	BY F	RBI			LAST H	OME RU	JN	
Player	SOLO	2R	3R	GS	TOTAL	DATE	OPP.	PITCHER	GAMES SINCE / LONGEST
Burt	7	2	2	1	21	9/5	ERI	Bryan Sammons	9/13
Dunham	9		1		12	9/16	@NH	Grayson Thurman	- / 16
Durbin	2	2			6	9/3	@POR	Hunter Dobbins	3/17
Gasper	4		1		8	9/10	ERI	Austin Bergner	2/28
Jones		1		1	6	9/15	@NH	Ricky Tiedemann	1/11
Palensky	3	5			13	8/18	@REA	Matt Osterberg	10/12
Ramirez		2			4	8/26	HFD	Joe Rock	13 / 13
Rice	7	4	3	1	28	9/10	ERI	Bryce Tassin	4/8
Richardson	3	2			7	9/16	@NH	Michael Dominguez	- / 6
Rosario	4	4	2		17	9/10	@BOW	Austin Bergner	4/38
Rumfield	6	8		2	26	7/23	@HFD	Nick Garcia	9/11
Seigler	3	2			7	9/16	@NH	Michael Dominguez	- / 32
Sweeney	10	2	1		17	7/25	BOW	Carlos Tavera	15/20
Torrealba				1	4	8/18	@REA	Herbert Iser	17 / 25

PATRIOTS 2023 TRANSACTIONS

			IU IƏ 2029 II
#	DATE	PLAYER	FROM
73	9/14	LHP Clay Aguilar	AA-Somerset
72	9/13	OF Aaron Palensky	AA-Somerset
71	9/12	RHP Jesus Liranzo	AA-Somerset
70	9/12	RHP Zach Messinger	A+ Hudson Valley
69	9/12	RHP Anderson Muñoz	A+ Hudson Valley
68	9/12	LHP Clay Aguilar	A+ Hudson Valley
67	9/12	RHP Harrison Cohen	A+ Hudson Valley
66	9/6	LHP Josh Maciejewski	AA-Somerset
65	9/2	C Josh Breaux	AA-Somerset
64 63	8/27 8/23	OF Spencer Jones	A+ Hudson Valley AAA-Scranton/Wilkes-Barre
62	8/23	LHP Josh Maciejewski INF Jesus Bastidas	AA-Schanton/Wilkes-Barre
61	8/22	OF Jasson Dominguez	AA-Somerset
60	8/22	OF Grant Richardson	A+ Hudson Valley
59	8/18	RHP Carlos Gomez	A+ Hudson Valley
58	8/15	RHP Anderson Muñoz	AA-Somerset
57	8/14	LHP Lisandro Santos	AA-Somerset
56	8/12	LHP Josh Maciejewski	AA-Somerset
55	8/8	RHP Blas Castaño	AA-Somerset
54	8/8	C Agustin Ramirez	A+ Hudson Valley
53	8/8	RHP Jack Neely	A+ Hudson Valley
52	8/8	RHP Drew Thorpe	A+ Hudson Valley
51	8/3	INF Eduardo Torrealba	A+ Hudson Valley
50	8/3	INF Jesus Bastidas	AA-Somerset
49	8/1	LHP Edgar Barclay	AA-Somerset
48	7/25	RHP Jesus Liranzo	AAA-Scranton/Wilkes-Barre
47	7/25	RHP Bailey Dees	A+ Hudson Valley
46	7/22	RHP Zac Houston	AA-Somerset AA-Somerset
45 44	7/22 7/21	RHP Jesus Liranzo C Austin Wells	AA-Somerset
44 43	7/18	C Ben Rice	A+ Hudson Valley
43	7/18	INF Matt Pita	AA-Somerset
41	7/14	INF Max Burt	AAA-Scranton/Wilkes-Barre
40	7/14	RHP Zac Houston	AAA-Scranton/Wilkes-Barre
39	7/13	INF Delvin Perez	AA-Somerset
38	7/8	RHP Zac Houston	AA-Somerset
37	7/8	LHP Josh Maciejewski	AAA-Scranton/Wilkes-Barre
36	7/7	LHP Josh Maciejewski	AA-Somerset
35	7/7	RHP Blas Castano	AAA-Scranton/Wilkes-Barre
34	7/6	RHP Blas Castano	AA-Somerset
33	7/4	OF Everson Pereira	AA-Somerset
32	7/4	OF Elijah Dunham	AAA-Scranton/Wilkes-Barre
31	7/3	LHP Josh Maciejewski	AAA-Scranton/Wilkes-Barre
30	7/2	C Josh Breaux	AAA-Scranton/Wilkes-Barre
29 28	6/29 6/23	RHP Jesus Liranzo	Signed to MiLB Contract AA-Somerset
20 27	6/23	RHP Clayton Beeter LHP Ryan Anderson	A+ Hudson Valley
26	6/23	RHP Blas Castano	AAA-Scranton/Wilkes-Barre
25	6/22	INF Max Burt	AA-Somerset
24	6/21	RHP Blas Castano	AA-Somerset
23	6/20	INF Matt Pita	AAA-Scranton/Wilkes-Barre
22	6/15	RHP Chase Hampton	A+ Hudson Valley
21	6/13	RHP Tanner Myatt	AAA-Scranton/Wilkes-Barre
20	6/11	RHP Tanner Myatt	AA-Somerset
19	6/10	OF Brandon Lockridge	AA-Somerset
18	6/3	RHP Shawn Semple	AA-Somerset
17	5/30	RHP Indigo Diaz	AA-Somerset
16	5/30	RHP Justin Maese	AA-Somerset
15	5/30	RHP Danny Watson	A+ Hudson Valley
14	5/30	OF Aaron Palensky	A+ Hudson Valley
13	5/30	LHP Edgar Barclay	A+ Hudson Valley
12	5/17	RHP Will Warren	AA-Somerset

TO AAA-Scranton/Wilkes-Barre AAA-Scranton/Wilkes-Barre AAA-Scranton/Wilkes-Barre AA-Somerset AA-Somerset AA-Somerset AA-Somerset AAA-Scranton/Wilkes-Barre AAA-Scranton/Wilkes-Barre AA-Somerset AA-Somerset AAA-Scranton/Wilkes-Barre AAA-Scranton/Wilkes-Barre AA-Somerset AA-Somerset A-Tampa Released AAA-Scranton/Wilkes-Barre Released AA-Somerset AA-Somerset AA-Somerset AA-Somerset AAA-Scranton/Wilkes-Barre AAA-Scranton/Wilkes-Barre AA-Somerset AA-Somerset AAA-Scranton/Wilkes-Barre AAA-Scranton/Wilkes-Barre AAA-Scranton/Wilkes-Barre AA-Somerset Released AA-Somerset AA-Somerset Released AAA-Scranton/Wilkes-Barre AA-Somerset AAA-Scranton/Wilkes-Barre AA-Somerset AAA-Scranton/Wilkes-Barre AAA-Scranton/Wilkes-Barre AA-Somerset AA-Somerset AA-Somerset AA-Somerset AAA-Scranton/Wilkes-Barre AA-Somerset AA-Somerset AAA-Scranton/Wilkes-Barre AAA-Scranton/Wilkes-Barre AA-Somerset AA-Somerset AA-Somerset AAA-Scranton/Wilkes-Barre AAA-Scranton/Wilkes-Barre Released A+ Hudson Valley Released AA-Somerset AA-Somerset AA-Somerset AAA-Scranton/Wilkes-Barre

MLB REHAB ASSIGNMENTS (2023)

# PLAYER	INJURY	DATES	NOTES
1 (23) Josh Donaldson	Right Hamstring Strain	4/18	Batted 2nd, started at 3B, went 1-for-3, SOM won 17-9
2 (24) Harrison Bader	Left Oblique Strain	4/21	Game-winning RBI-double in 5th inn. of 3-2 win
		4/23	Batted 2nd, started at CF again, went 0-for-3 in 7-3 W
3 (25) Ben Rortvedt	Left Shoulder Aneurysm	4/28	1st game of DH, RBI double in 1st AB, 1-for-3 in 3-2 W
4 (26) Luis Severino	Right Lat Strain	5/16	Started with 3.1 IP, 2 ER, K; SOM won 14-10
5 (27) Josh Donaldson	Right Hamstring Strain	5/30	Went 1-for-4, then homered 2x in 1st game back for NYY
6 (28) Tommy Kahnle	Right Biceps Tendonitis	5/30	Pitched 7th inning, allowed 1 ER on 17 pitches, 1 K
7 (29) Giancarlo Stanton	Left Hamstring Strain	5/30	Went 0-for-3, homered in 1st game back for NYY
8 (30) Harrison Bader	Right Hamstring Strain	6/14	Went 0-for-4 in 7 innings, commencing 3rd rehab stint with SOM
		6/16	Went 1-for-4 with 108.3 mph single off LF wall in first inning
		6/17	Went 1-for-4 in 11th career game for SOM
9 (31) Ian Hamilton	Right Groin Strain	6/18	Pitched scoreless 7th inning, was WP in 4-3 W
		6/21	Threw 17 pitches to 3 batters, 2 BB, K, ER, LP in 2-1 L
		6/24	Pitched 1.1 scoreless innings, was WP in 3-1 W
10 (32) Carlos Rodon	Left Forearm Strain, Back	6/20	Started in NYY Organizational debut, 3 IP, 1 ER, 5 K
		6/25	Started in final game of 1st half: 4 IP, 0 R, 1 H, 4 K
11 (33) Willie Calhoun	Left Quad Strain	7/20-27	Started 6 games, including 2g @HFD, 4g at home, overall went 5-for-22 with HR on 7/22 @HFD, DFA'd by NYY on 7/28
12 (34) Nestor Cortes	Left Rotator Cuff Strain	7/23	Started @HFD: 2.1 IP, 12 batters, 42 pitches, 4 H, 1 ER, 4 K, HR allowed to Kyle Datres
		7/28	Started SOM's 7th shutout of season with 4.0 IP, 0 R, 2 H, 1 BB, 5 K on 49 pitches (36 strikes) in 10-0 win
hold denotes second rebab as	aignment in Comercet this access		

bold denotes second rehab assignment in Somerset this season

PATRIOTS BULLPEN 26 CLAY AGUILAR 6'1" / R/T· 210 DOB: 3/26/99 (24) HOMETOWN: Clear Lake, TX ACQ: Non-drafted Free Agent (2020) **CAREER HIGHS:** PITCH SELECTION: 4-Seam Fastball, Changeup, Curveball, Slider

LAST APP. Sat. 9/9 vs. JS: 1.2 IP, 0 R, H, 2 BB

111

SCORELESS STREAK: 14.2 IP over seven appearances, all in High-A Hudson Valley

2023: Spent the entire regular season with High-A Hudson Valley, earning a call-up to Double-A Somerset on 9/12, after the conclusion of the South Atlantic League regular season. In 32 apperances for Hudson Valley (one start), Aguilar went 3-3 with a 2.25 ERA, 63 K and 24 BB in 44.0 IP. Aguilar had a streak of 11 straight scoreless appearances from 5/16-7/7: 2-0, 7.1 IP, 3 H, 0 R, 2 BB, 12 K.

2022: Spent the entire 2022 season on the FCL Yankees 60-day injured list. 2021: Made 21 appearances with Single-A Tampa in 2021, before earning a call-up to High-A Hudson Valley in the final week of the regular season. During a spot start in HV, Aguilar struck out five in a career-high 6.0 shutout IP vs GBO (9/16/21). Following the season, he pitched in the Arizona Fall League, going 1-1 with a 10.24 ERA (9.2 IP, 11 ER) in 6 G (1 GS).

College: Played three season (2018-20) at the University of Houston. During his sophomore season in 2019, he was an American Athletic Conference First Team performer, going 6-4 with a 3.06 ERA (67.2 IP, 23 BB, 73 K) in 16 games (13 GS). During four starts in the Covid-shortened 2020 season, Aguilar led the AAC with a 1.59 ERA.

Career Notes: Signed by the Yankees as a Non-Drafted Free Agent in 2020, following the Covid-shortened college season and MLB Draft. Personal Notes: Attended Deer Park High School (TX), which also produced former Yankee LHP Andy Pettite. Aguilar was the winning pitcher in his 2017 State Cahampionship game for Deer Park.

IP: 6.0 (start) 9/16/21 vs. GBO (A+) **H**: 4 7/16/21 vs. LAK (A) R: 3 ER 6/20/21 vs. BRD (A) **BB**: 4 9/1/23 @WIL (A+) K: 8 9/2/21 @BRD (A) SEASON HIGHS: IP: 2.2, 2x last: 9/1 @WIL (A+) H: 3, 3x last: 7/21 vs. BRK (A+) **R**: 2, 4x last: 7/21 vs. BRK (A+)

BB: 4 9/1 @WIL (A+) K: 5, 3x last: 9/5 vs. JS (A+)

K: 5, 2x

last: 6/23/23 vs. NH

SEASON HIGHS:

IP: 3.0

6/17 vs. ROM (A+)

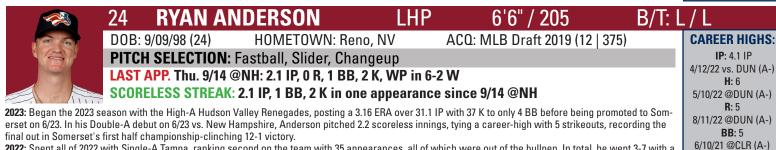
H: 4, 2x

last: 5/26 @WIL (A+)

R: 4

4/29 @GVL (A+)

BB: 2 4/29 @GVL (A+)



2022: Spent all of 2022 with Single-A Tampa, ranking second on the team with 35 appearances, all of which were out of the bullpen. In total, he went 3-7 with a 4.26 ERA, 25 BB and 64 K.

2021: Split his second pro season between the FCL Yankees (four appearances, one start) and Single-A Tampa (12 appearances, six starts), combining to post a 10.01 ERA with 33 BB and 32 K.

2019: Made his professional debut with Rookie-Advanced Pulaski across 11 appearances (eight starts), posting a 4.78 ERA with 16 BB & 43 K. College: In three seasons at Nevada (2017-19), Anderson posted a career 5.65 ERA with 58 BB and 122 K over 50 appearances (21 starts). He took over as the school's Friday starter as a junior in 2019, making 14 starts and leading the team with 70.2 IP.

Career Notes: Selected by the Yankees in the 12th round of the 2019 MLB Draft out of the University of Nevada.

Personal Notes: Attended Spanish Springs High School (NV), where as a senior he was recognized as the Reno-Gazette Journal Northern Nevada Pitcher of the Year and named first-team all-state. He was also named the Spanish Springs High School Athlete of the Year his senior season. In total at Spanish Springs, he pitched 134.2 innings with a 2.10 ERA, while also competing in tennis. Anderson's favorite baseball player of all time is Randy Johnson.

K: 5 6/23 vs. NH HARRISON COHEN 36 RHP B/T: R R DOB: 5/28/99 (24) HOMETOWN: New Hyde Park, NY ACQ: Non-drafted FA (2022) **CAREER HIGHS: PITCH SELECTION:** IP: 2.2 8/26/23 vs. ABD (A+) LAST APP. Thu. 9/14 @NH: 2.1 IP, 0 R, 1 BB, 2 K, SV in Double-A debut (seven-out save) **H**: 4 SCORELESS STREAK: 2.1 IP, 1 BB, 2 K, SV in one appearance since 9/14 @NH 5/9/23 @ABD (A+) **R**: 6 2023: Began the season with Single-A Tampa, before being transferred to High-A Hudson Valley on 4/16. After allowing 1 ER over 2.1 IP in two appearances for 8/12/23 vs. JS (A+) Tampa, Cohen appeared in 32 games for Hudson Valley and posted a 3.86 ERA with 60 K and 24 BB over 46.2 IP. Following the conclusion of the 2023 regular BB: 3, 2x season in Hudson Valley, he was promoted to Double-A Somerset on 9/12. last: 9/6/23 vs. JS (A+) **K**: 6

College: Attended five years at George Washington University ('18-'22), where he began working as a reliever, before asserting himself as the team's Friday night starter his last three seasons from 2020-22.

Career Notes: Signed by the Yankees as a non-drafted free agent on Aug. 19, 2022.

Personal Notes: Long Island native born in New Hyde Park, but hometown of Syosset (sigh-AHH-sit) is 30 miles from Yankee Stadium. Attended Cold Spring Harbor High School on Long Island. His favorite player growing up was Jorge Posada.

8/30/23 @WIL (A+) SEASON HIGHS: IP: 2.2 8/26 vs. ABD (A+) **H**: 4 5/9 @ABD (A+) **R**: 6 8/12 vs. JS (A+) BB: 3. 2x last: 9/6 vs. JS (A+) **K**: 6 8/30 @WIL (A+)

PATRIOTS BULLPEN

41	BAILEY DI	EES	RHP	6'8" / 252	B/T: F	R/R
DOB: 2/	5/99 (24)	HOMETOWN: Charlotte	e, NC	ACQ: MLB Draft 2021 (18 543)		CAREER HIGHS:
PITCH S	SELECTION:		l'			IP: 3.0
		IH: 1.0 IP, 0 R, H, BB, ende	ed 8-3 W			7/27 vs. FTM (A)
SCORFI	-	.0 IP, H, BB in one appera		e 9/16 @NH		H: 4, 3x last: 9/4 @POR
				-		R : 4
				going 1-1 with a 1.74 ERA, 0.85 WHIP and ." erred to Double-A Somerset on 7/25.	143 BAA.	9/4/21 vs. JS (A+)
2022: Began the season with the Si	ngle-A Tampa Tarpon	s promoted to High-A Hudson Va	alley on Augus	st 31. With Hudson Valley: allowed 2 ER in 5	.2 innings	BB: 2, 11x last: 9/10/23 vs. ERI
over 3 appearances with 8 K and 2 College: Was a three-time Academ			, 24 BB, 62 K, .	186 BAA in 31 G.		K : 6
Career Notes: Drafted by the Yanke			State.			8/3/21 vs. CLR (A)
Personal Notes: Father, Eric, playe	d basketball at Roche	ster Institute of Technology.				SEASON HIGHS:
						IP: 2.2, 3x
						last: 8/9 vs. BNG H: 4, 2x
						last: 9/4 @POR
						R : 3, 2x
						last: 9/4 @POR BB: 2, 4x
						last: 9/10 vs. ERI
						K : 5, 2x
						last: 6/18 vs. ROM (A+)
27	CARLOS G		RHP	6'1" / 175	B/T: F	r / R
DOB: 6/	14/98 (25)	HOMETOWN: Esperant	za, DOM.	ACQ: Int. Free Agent (2	2018)	CAREER HIGHS:
PITCH S	SELECTION:					IP: 5.2
LAST A	PP. Sat. 9/16 @N	IH: 2.0 IP, 2 ER, 2 H, 2 BB,	K, HR (WI	P in 8-3 W)		8/15/18 vs. DSL ANG H: 8
SCOREI	ESS STREAK: -					8/9/18 vs. DSL ROC
2023: Spent the first 35 games of hi	s season with High-A	Hudson Valley (5.33 FRA: 64 K: 31 I	BB. 49.0 IP), b	efore a promotion to Double-A Somerset or	n 8/18. Go-	R: 5, 3x
mez finished two separate one-hit	shutouts, including on	e in relief of Drew Thorpe vs. ABD) on 6/4 and o	n 6/20 @BRK he finished a one-hitter that c	linched the	last: 8/25/19 vs. LAK BB: 5
				omez's last seven outings in High-A were s High-A Hudson Valley (29 games). In 38 tota		8/5/21 @CLR
Gomez posted a 3-3 record, while s					ai yaines,	K : 7, 2x
				n the GCL Yankees, where he pitched in nin		last: 8/15/21 vs. CLR
with a 5.12 ERA in eight relief appe		t lour GCL games without anowing	g a run, en rou	ite to a Single-A Tampa call-up, where he v	vent i-i	SEASON HIGHS: IP: 2.1, 5x
Personal Notes: Signed with the Ya	inkees as an internati	onal free agent on 4/12/18, two mo	onths shy of hi	s 20th birthday.		last: 9/12 @NH
						H : 5, 2x
						last: 7/21 @BRK R: 4, 2x
						last: 5/27 @WIL
						BB : 3
						8/15 @BRK K: 4, 8x
						last: 9/12 @NH
17			DLID_	6'0" / 100	D/T.D) / D
17	ALEX MAU		RHP	6'0" / 180	B/T: R	-
	21/06 (26)	HOMETOW/NE Midlothi	an V/A	ACO- MI B Droft 2017 (27 812)		CAREER HIGHS

	DOB: 9/24/96 (26)	HOMETOWN: Midlothian, VA	ACQ: MLB Draft 2017 (27 812)	CAREER HIGHS:
A CONTRACT OF	PITCH SELECTION: F	- Fastball (95-98), Cutter (88-91), Slide	er (83-86)	IP: 6.1
	LAST APP. Sat. 9/9 vs	s. ERI: 1.0 IP, 1 ER, 1 H, 4 BB (career-	hiah). 2 K	8/24/18 vs. GVL (A) H: 9
	SCORELESS STREAK	-		п: 9 7/15/18 vs. HIC (A)
		es during Yankees MLB Spring Training, totaling 2	2 scoreless IP with 5 K	R : 8
AWARDS / HONORS 2018: South Atlantic			t, 1,047 days after his last appearance, Mauricio earned	7/22/18 @ROM (A)
League Pitcher of the			yed from 2020-21, Mauricio spent the full year with	BB : 4
Week: 8/26/18		4-0 over 26 games in which he posted a 4.78 ERA	5	9/9/23 vs. ERI (AA)
			me, he learned that had torn his UCL and had to get	K : 8
0 /	5	5,	an working for a landscaping company in the Richmond,	6/30/18 @CON (SS-A)
			e gear. Mauricio's third job after deciding to retire was	SEASON HIGHS:
			his students as to why he quit baseball, which motivated sional baseball, in 2021 Mauricio prepped himself for a	IP: 2.2
		ia, leading his team to the national championship	· · · · · ·	7/8 vs. REA
			ing 2-1 with a 3.24 ERA and 1.38 WHIP. He split the 2018	H: 5, 2x
			season. Over 11 total starts, he went 1-3 with a 3.86 ERA.	last: 7/19 @HFD
			became the first player in Norfolk State history to	R : 3,2x
be named MEAC Play	er of the Year, when he was als	o one of nine semifinalists for the John Olerud Tv	vo-Way Player of the Year Award. In addition to his 11	last: 7/19 @HFD
			in RF. His pitching career at Norfolk State consisted of	BB : 4
			james, he slashed .299/.391/.429 with 75 R, 72 RBI & 6 HR.	9/9 vs. ERI
			all for two years. As a senior, Mauricio posted a 2.13 ERA	K: 3, 4x
on the mound, while h	itting .333 at the plate. Career N	lotes: Selected by the Yankees in the 27th round	of the 2017 MLB Draft.	Last: 7/8 vs. REA

PATRIOTS BULLP



ANDERSON MUNOZ RHP 5'8" / DOB: 8/4/98 (25) HOMETOWN: La Canada, VZ ACQ: MiLB Free Agent (2018)

B/T: R R **CAREER HIGHS:**

IP:7 7/24/19 @CON (SS-A)

H. 6

8/1/18 vs. BRA (ROK) **R**: 9

7/12/19 @HV (A-)

BB: 4

7/3/18 vs. PIR (ROK)

K: 9, 4x

ast: 8/17/21 @BRK (SS-A

SEASON HIGHS:

IP: 2.2

9/2 @WIL (A+)

H: 3, 2x

last: 8/9 vs. CLR (A)

R: 3, 3x

last: 8/16 @DBT (A)

BB: 3, 2x

last: 8/16 @DBT (A)

K: 4, 2x last: 8/30 @WIL (A+)

PITCH SELECTION: Fastball, Slider, Curveball, Changeup

LAST APP. Sat, 9/16 @NH: 1.2 IP. 0 R, 1 H (first hit allowed over last 9.0 IP in five games) SCORELESS STREAK: 10.2 IP, 10 K, 2 BB, 1 H over six appearances since 7/30 @WIL

2023: Began the season on Somerset's Break Camp Roster, pitching in two games and allowing 3 ER over 1.0 IP. He was placed on the 7-day IL on 4/20, before being transferred to the 60-day IL on 6/6. On 7/17, he commenced an MiLB rehab assignment with FCL Yankees, before having his rehab transferred to Single-A Tampa on 8/8. On 8/15 he was reactivated off Somerset's 60-day IL and transferred to Tampa. Acorss his nine games to start the season between Somerset, Tampa and the FCL Yankees, Munoz went 0-1 with a 12.54 ERA, allowing 13 ER over 9.1 IP with 12 BB, 10 K and a 2.46 WHIP. He was transferred to High-A Hudson Valley on 8/19. Munoz pitched in seven games for Hudson Valley through the end of the Renegades' regular season, going 1-0 with two holds and a 0.71 ERA with 18 K, 2 BB and 2 H over 12.2 IP with a 0.32 WHIP and .049 BAA. Munoz was transferred back to Somerset during the final week of the regular season on 9/12.

2022: Spent the entire 2022 season on the Injured List, beginning on the Hudson Valley 60-day IL and being transferred to the Full-Season IL on June 30. 2021: Split season between Single-A Tampa and High-A Hudson Valley. Went 4-0 with a 2.50 ERA and 26 K in 18 IP for the Tarpons, with opponents batting .197. Earned a mid season-promotion to Hudson Valley on 6/30, going 2-1 with a 4.41 ERA and 48 K in 32.2 IP after the call-up. Munoz was placed on the Hudson Valley IL on 9/14 to conclude his season, which he finished sporting a 3.73 ERA over nine starts and seven relief appearances.

2019: Began the season with Class-A Charleston, posting a 6.14 ERA in 22 IP with 31 K, prior to being assigned to Short-Season Class-A Staten Island on June 14, 2019. Over 13 appearances in Staten Island, Munoz went 7-2 with a 2.60 ERA in 62.1 IP. He earned back-to-back wins in his starts on June 22 and 29, combining to allow no runs on four hits over 9 IP.

2018: Signed by the New York Yankees as a minor league free agent on April 12, 2018. Munoz made his professional debut with the GCL Yankees on June 19, 2018, striking out two batters in 2.1 IP. He finished the season with 5.20 ERA and 38 K over 36.1 IP.

2017: Munoz was signed by the Minnesota Twins as an International Free Agent on March 23, 2017 and was thereafter assigned to the Dominican Summer League Twins, where he did not make an appearance prior to being released on April 1, 2018.

RHP TANNER MYATT 6'7" / 245 B/T: R 25 R HOMETOWN: Spring Lake, NC ACQ: MLB Draft 2018 (11 | 337) DOB: 5/21/98 (22) **PITCH SELECTION:** Fastball, Cutter, Slider, Changeup IP: 4.2 LAST APP. Fri. 9/15 @NH: 2.1 IP, 1 ER, 2 H, 2 K, HR (7-out save, saves in back-to-back outings) $\mathbf{H} \cdot \mathbf{4}$ SCORELESS STREAK: 14-inning scoreless streak snapped in last appearance 2023: Called up for a spot appearance with Triple-A SWB on 6/11 earning the win with 1.1 IP and 3 K, allowing 0 R. R: 6, 2x PROSPECT RANKINGS 2022: Began 2022 season with 17 games in High-A Hudson Valley, going 1-0 with a 1.54 ERA and four saves, tying for the 2nd-most on 2019 MLB Pipeline #29 Yankees Prospect

the team. His 40 K (over 27.1 IP) led all relievers at the time of his promotion to Somerset on 6/16/22. Spending the remainder of the season in Somerset, Myatt appeared in 22 games, going 4-2 with a 4.30 ERA.

2021: Split the 2021 season between Low-A Tampa and High-A Hudson Valley, combining to go 1-0 with a 5.40 ERA (18.1 IP, 10 H, 16 BB, 25 K) in 15 appearances. Allowed only one earned run in six appearances with Tampa before a regular season-ending injury in July. After the season, Myatt pitched in the Arizona Fall League with Surprise, going 0-0 with a 13.50 ERA and 1 SV (6.0 IP, 8 H, 13 BB, 9 K, 4 HR) in 8 games. 2019: Spent all of 2019 in Single-A Charleston, pitching in 19 games with a 4.24 ERA, striking out 40 batters over 40.1 IP. A shoulder inflammation injury cut his 2019 season short. 2018: Spent the majority of his pro debut in the GCL, making nine appearances (five starts) and posting a 6.06 ERA.

College: Selected by the Yankees in the 11th round of the 2018 MLB Draft out of Florence-Darlington Technical College, where he became the highest drafted player in FDTC school history. He pitched two seasons (2017-18), with a 3.76 ERA his and 34 K in 26.1 IP his freshman year. His sophomore year, he pitched to a 1.80 ERA with 39 K in 30 IP. Following his two seasons at FDTC, Myatt had committed to play at College of Charleston. Instead, he was drafted by the Yankees in 2018 and opted to sign.

Personal Notes: Graduated from Overhills High School (NC) in 2016, before attending Florence-Darlington Technical College. Career Notes: Selected by the Yankees in the 11th round of the 2018 MLB Draft.



last: 9/15 @NH **H:** 3 6/22 vs. NH **R**: 6 5/27 @ERI **BB**: 4 5/27 @ERI (AA) K: 4, 2x last: 9/12 @NH

7/2 vs. WIL (A+)

DOB: 6/05/00 (23) HOMETOWN: San Antonio, TX ACQ: MLB Draft '21 (11 333) PITCH SELECTION: Fastball (95-97), Slider (82-84) LAST APP. Tue. 9/5 vs. ERI: 2.0 IP, 5 R, 2 ER, 4 H, 0 BB, 4 K, 2 HR, L SCORELESS STREAK: Iast appearance snapped 10-inning scoreless streak 2023: Began season with High-A Hudson Valley, pitching to a 2.03 ERA with 74 K over 48.2 IP with six saves. Struck out all 7 batters faced on 7/2 vs WIL: 2.1 IP, 7 K on 25 pitches, 21 strikes. Struck out 10 straight batters faced across three appearances from 6/29-7/6. Promoted to Double-A Somerset on 8/8. 2022: Neely posted a 3.94 ERA over 34 appearances with Single-A Tampa, striking out 79 in 45.2 innings pitched before a High-A promotion on August 31, throwing 4.2 shutout innings in two appearances out of the bullpen. He struck out the side on 13 pitches in his debut vs. Dunedin and followed that performance up with 11-pitch, two-strikeout effort at Fort Myers. Career Notes: Attended three colleges in three years. Began collegiate career at the University of Texas in 2019, where he pitched 9.2 IP over eight appear- ances, posting a 14.90 ERA with 14 BB, 12 K, 3 HR allowed. Transfered to Iowa Western Community College in 2020 (Same JUCO as Indigo Diaz and Cooper Bowman). Began season 20-4, ranked #2 JUCO team in nation, Neely did not allow a run in 11 IP with 17 K, H before the Covid pandemic. Transfered to Neo Struet 6 7021 acaeaan anexted of 6 10 EPA with 6 24 in the 11-B Mode 0 struct before merving to Hulkpen Metatrad by Karmer Ohio Cost and covered Varen Puiko 8/22 vs. HE
 LAST APP. Tue. 9/5 vs. ERI: 2.0 IP, 5 R, 2 ER, 4 H, 0 BB, 4 K, 2 HR, L ScoreLESS STREAK: last appearance snapped 10-inning scoreless streak 2023: Began season with High-A Hudson Valley, pitching to a 2.03 ERA with 74 K over 48.2 IP with six saves. Struck out all 7 batters faced on 7/2 vs WIL: 2.1 IP, 7 K on 25 pitches, 21 strikes. Struck out 10 straight batters faced across three appearances from 6/29-7/6. Promoted to Double-A Somerset on 8/8. 2022: Neely posted a 3.94 ERA over 34 appearances with Single-A Tampa, striking out 79 in 45.2 innings pitched before a High-A promotion on August 31, throwing 4.2 shutout innings in two appearances out of the bullpen for Hudson Valley. 2021: Made his professional debut with Single-A Tampa, throwing 2 perfect IP in two appearances out of the bullpen. He struck out the side on 13 pitches in his debut vs. Dunedin and followed that performance up with 11-pitch, two-strikeout effort at Fort Myers. Career Notes: Attended three colleges in three years. Began collegiate career at the University of Texas in 2019, where he pitched 9.2 IP over eight appearances and Cooper Bowman). Began season 20-4, ranked #2 JUCO team in nation, Neely did not allow a run in 11 IP with 17 K, H before the Covid pandemic. Transfered to Ohio (12 IP : 3.0 (2) (2) (2) (2) (2) (2) (2) (2) (2) (2)
 LAST APP. Tué. 9/5 vs. ERI: 2.0 IP, 5 K, 2 EK, 4 H, 0 BB, 4 K, 2 HK, L LAST APP. Tué. 9/5 vs. ERI: 2.0 IP, 5 K, 2 EK, 4 H, 0 BB, 4 K, 2 HK, L ScoreLess Streak 2023: Began season with High-A Hudson Valley, pitching to a 2.03 ERA with 74 K over 48.2 IP with six saves. Struck out all 7 batters faced on 7/2 vs WIL: 2.1 IP, 7 K on 25 pitches, 21 strikes. Struck out 10 straight batters faced across three appearances from 6/29-7/6. Promoted to Double-A Somerset on 8/8. 2022: Neely posted a 3.94 ERA over 34 appearances with Single-A Tampa, striking out 79 in 45.2 innings pitched before a High-A promotion on August 31, throwing 4.2 shutout innings in two appearances out of the bullpen for Hudson Valley. 2021: Made his professional debut with Single-A Tampa, throwing 2 perfect IP in two appearances out of the bullpen. He struck out the side on 13 pitches in his debut vs. Dunedin and followed that performance up with 11-pitch, two-strikeout effort at Fort Myers. Career Notes: Attended three colleges in three years. Began collegiate career at the University of Texas in 2019, where he pitched 9.2 IP over eight appearances ances, posting a 14.90 ERA with 14 BB, 12 K, 3 HR allowed. Transfered to lowa Western Community College in 2020 (Same JUCO as Indigo Diaz and Cooper Bowman). Began season 20-4, ranked #2 JUCO team in nation, Neely did not allow a run in 11 IP with 17 K, H before the Covid pandemic. Transfered to Ohio (20 vs. UED)
 SCORELESS STREAK: last appearance snapped 10-inning scoreless streak 2023: Began season with High-A Hudson Valley, pitching to a 2.03 ERA with 74 K over 48.2 IP with six saves. Struck out all 7 batters faced on 7/2 vs WIL: 2.1 IP, 7 K on 25 pitches, 21 strikes. Struck out 10 straight batters faced across three appearances from 6/29-7/6. Promoted to Double-A Somerset on 8/8. 2022: Neely posted a 3.94 ERA over 34 appearances with Single-A Tampa, striking out 79 in 45.2 innings pitched before a High-A promotion on August 31, throwing 4.2 shutout innings in two appearances out of the bullpen for Hudson Valley. 2021: Made his professional debut with Single-A Tampa, throwing 2 perfect IP in two appearances out of the bullpen. He struck out the side on 13 pitches in his debut vs. Dunedin and followed that performance up with 11-pitch, two-strikeout effort at Fort Myers. Career Notes: Attended three colleges in three years. Began collegiate career at the University of Texas in 2019, where he pitched 9.2 IP over eight appearances and cooper ances, posting a 14.90 ERA with 14 BB, 12 K, 3 HR allowed. Transfered to lowa Western Community College in 2020 (Same JUCO as Indigo Diaz and Cooper Bowman). Began season 20-4, ranked #2 JUCO team in nation, Neely did not allow a run in 11 IP with 17 K, H before the Covid pandemic. Transfered to Ohio (20 yr) and the form the covid pandemic. Transfered to Ohio (20 yr) and the form the covid pandemic. Transfered to Ohio (20 yr) and the form the covid pandemic. Transfered to Ohio (20 yr) and the form the form the covid pandemic. Transfered to Ohio (20 yr) and the form the
 2023: Began Season with Figh-A Rudson Valley, pitching to a 2.03 ERA with 74 K over 48.2 IP with six saves. Struck out all 7 batters faced on 7/2 vs with 2.1 Fr, 7 Y K on 25 pitches, 21 strikes. Struck out 10 straight batters faced across three appearances from 6/29-7/6. Promoted to Double-A Somerset on 8/8. 2022: Neely posted a 3.94 ERA over 34 appearances with Single-A Tampa, striking out 79 in 45.2 innings pitched before a High-A promotion on August 31, throwing 4.2 shutout innings in two appearances out of the bullpen for Hudson Valley. 2021: Made his professional debut with Single-A Tampa, throwing 2 perfect IP in two appearances out of the bullpen. He struck out the side on 13 pitches in his debut vs. Dunedin and followed that performance up with 11-pitch, two-strikeout effort at Fort Myers. Career Notes: Attended three colleges in three years. Began collegiate career at the University of Texas in 2019, where he pitched 9.2 IP over eight appearances and cooper Bowman). Began season 20-4, ranked #2 JUCO team in nation, Neely did not allow a run in 11 IP with 17 K, H before the Covid pandemic. Transfered to Ohio (20 vs. UED)
State for 2021 season, posted a 6.10 ERA with 62 K in 41.1 IP. Made 9 starts before moving to bullpen. Mentored by former Ohio State and current Akron Rub- berducks Pitching Coach Brad Goldberg. Personal Notes: Played basketball for three seasons at Churchill High School (TX), earning unanimous All-District honors as a junior. Neely's grandfather and great grandfather, both named Jack, played football at the University of Texas. 9/5 vs. ERI (BB: 3, 22 last: 5/21 vs. Bl



Eastern League

Best Outfield Arm

2022 Baseball America

Yankees No. 17 Prospect

2021 MLB Pipeline

ankees No. 25 Prospec

10

DOB: 8/28/96 (27) HOMETOWN: North Andover, MA ACQ: MLB Draft 2018 (28 | 847) THIS SERIES: (4q) 2-for-14, R, SB, 2 BB, 5 K, 3 SB LAST SERIES: (6g) 8-for-24, 7 RBI, 3 R, HR, 2B, BB, 4 K, 2 SB (Tue: hit career-high 12th HR) HIT STREAK: +1: 1-for-3, BB, K, 3 SB

2023: Assigned to Somerset break camp roster, played 39 games with Somerset, before being promoted to Triple-A SWB on 6/22. Played seven games for the RailRiders before returning to Somerset on 7/14.

MAX BURT

2022: Spending the entire season with Somerset, Burt played in 85 games and set new career-highs in HR (11) and SB (19). On 7/16/22 at Portland, he accomplished the first two-home run game of his career which came in his 313th career minor league game. Burt's 19 stolen bases in 85 games came after he had 16 career stolen bases in 253 career games (his first three seasons). During MLB Spring Training in 2022, he went 2-for-7 with his two hits each being home runs. 2018-2021: Spent all of 2018 with Rookie-level Pulaski, batting a career-high .274. Played the majority of 2019 in Low-A Charleston (71 games), while also splitting 35 games between High-A Tampa and Double-A Trenton. In 2021, Burt again played at three different levels of the Yankees' system, none more than Double-A Somerset (49 games). He earned a late-season promotion to Triple-A Scranton/Wilkes-Barre, where he played in 36 games and hit .187 with 10 RBI. College: Played four seasons at Northeastern University in Boston, MA and helped lead the Huskies to their first NCAA berth in 14 years (2018). In 57 games his senior year, he hit .272 with 33 R and 32 RBI.

Personal Notes: Attended High School at St. John's Prep, was captain of the baseball team, which won its league championships in 2013 and 2014. Awarded 2013-14 Best Athlete Award at St. John's Prep. Three-sport athlete played basketball all four years of high school and golf for two years. Grew up a New England sports fan, with David Ortiz as his favorite player growing up. Max's father, Bill has been a longtime sportwriter in the New England area since 1983, covering the Red Sox, (New England) Patriots and other New England sports. Spends his offseasons hitting with close friend Anthony Volpe. He spent the 2022 season has been living at the Volpe household, alongside teammates Blake Perkins and Austin Wells. Burt and Perkins created the Patriots' 2022 home run tradition, where they took photos with a polaroid camera, while wearing "Joey B" glasses, oversized chains and other flashy gear in the dugout after every home run. Burt is an exceptional ping pong player and his family includes professional athletes in lacrosse, golf and tennis. Career Notes: Selected by the Yankees in the 28th round of the 2018 MLB Draft.

CAREER HIGHS: H: 4 8/18/23 @REA **R**: 4 4/18/23 vs. NH RBI: 5, 2x last: 4/12/23 @BNG HR: 2 7/16/22 @POR **SB:** 3 9/15/23 @NH

B/T: R / R

SEASON HIGHS:

H: 4 8/18 @REA **R**: 4 4/18 vs. NH **RBI:** 5 4/12 @BNG HR: 1 last: 8/4 @AKR **SB:** 3 9/15 @NH

_					
	8 ELIJAH DUNHA	M OF	5'11" / 220	B/T: L / L	
	DOB: 05/29/98 (25) HOMET	OWN: Evansville, IN	ACQ: Non-drafted F	A (2020)	CAREER HIGHS :
1 1 1 2	THIS SERIES: (4g) 4-for-18, 3 RBI	R HR BR 7K			H : 4, 2x
	LAST SERIES: (5g) 0-for-18, 3 R, 6				last: 5/29/22 @ POR
					R: 3, 6x
	HIT STREAK: +1: 1-for-4, RBI, R, H	1R, BB			last: 8/30/23 @POR
AWARDS / HONORS	2023: Began season with Triple-A SWB, hittin	ng .216 in 69 games with 6 HR a	nd 16 RBI. Transfered to Somers	et on 7/4.	RBI: 5
2022 Eastern League	2022: Spent entirety of 2022 season with Som				6/3/21 vs. LAK (A-) HR: 2
All-Star	Dunham finished the season hitting . 248 with				6/3/21 vs. LAK (A-)
2022 MiLB.com Yankees Organizational All-Star	ranked third-most among Yankees minor leag 3R, 1 HR, 4 RBI, 4 BB and 1 SB in five postsea				SB: 3, 4x
Eastern League Player of	ern League Championship Series vs. Erie. Du				last: 7/19/23 @HFD
the Week: 8/14/22	honors for the first time in his career: vs. HFD				SEASON HIGHS :
2021 MiLB.com Yankees	dominated during the Patriots' first half clinc				H : 3, 7x
Organizational All-Star	.500/.560/.727 (1.287 OPS) with a HR, 5 RBI, 5 l				last: 8/30 @POR
2021 Arizona Fall League	2021: Dunham began his pro debut season (2 Valley (64 games). Across both levels, he slas				R : 3, 2x
Rising Star	in Hudson Valley, he led the Renegades in sto		, 3		last: 8/30 @POR
2021 Arizona Fall League Breakout Player of the	2021 MiLB.com Yankees Organizational All-S				RBI : 2, 3x
Year: Surprise Saguaros	fewer than 100 strikeouts. During the 2021 of				last: 8/10 vs. BNG
PROSPECT RANKINGS	Somerset teammates Andres Chaparro, Aust				HR: 1
2023 MLB Pipeline	6th in AFL) with a .465 OBP (5th), 2 HR, 14 RBI	l, 11 SB (1st), 6 2B and 30 H (3rd) in 23 games. Dunham was also	o voted the Arizona Fall	last: 8/11 vs. BNG
Yankees No. 30 Prospect	League Breakout Player of the Year. Career Notes: Dunham went undrafted in 202	20 when the MIR Draft was sh	ortened to five rounds desnite t	oping Rasphall America's	SB: 3, 2x last: 7/19 @HFD
2023 Baseball America	No. 186 Draft Prospect. One week later, he si				
Yankees No. 16 Prospect	team, Dunham chose to sign with the Yankee	-	-		Dunham's hitting
2022 MLB Pipeline Yankees No. 21 Prospect	coach for one year (2019) at Indiana, and he				
	Pirates and he elected to honor his commitm	ent to Indiana			

coach for one year (2019) at Indiana, and he calls his favorite coach of all time. Dunham was originally drafted in the 40th round of the 2019 MLB Draft by the Pirates and he elected to honor his commitment to Indiana. 2022 Baseball America

College: Played two full seasons at Indiana, plus 2020. In his last full season as a sophomore in 2019, he led the team in batting (.310) and OBP (.434) en route to being named Third-Team All-Big Ten after 43 games. He began his junior season in 2020 hitting .390/.493/.559 in 15 games with 11 walks. His seven doubles and .493 OBP led the Hoosiers. He earned Big Ten Player of the Week honors for the week of 2/24/20, before the remainder of the season was cancelled. Personal Notes: Attended Reitz High School in Evansville, where he hit .386 his senior year with a .541 OBP and 26 stolen bases. Three-sport athlete lettered in baseball, basketball and football. Grew up a Cardinals fan, with Albert Pujols his favorite player. Dunham's family owns a donut shop in Fort Worth, Texas, called "Parlor Donuts." His brother, Isaiah, who is a graduate of Yale, runs the business.

PATRIOTS BATT



HOMETOWN: Encinitas, CA DOB: 5/14/01 (22) THIS SERIES: (5g) 5-for-21, 3 RBI, 3 R, HR, 2B, 8 K, BB, 3 SB LAST SERIES: (5g) 7-for-21, 2 R, 3 BB, 4 SB, HBP, 4 K HIT STREAK: +2: 4-for-9, 3 RBI, R, HR, 2B, 4 K, 2 SB PROSPECT RANKINGS

Yankees Prospect

Yankees Prospect

2023 Baseball America

No. 6 Yankees Prospect

2023: Opened the seson with 100 games in High-A Hudson Valley, where he slashed .268/.337/.450 with 13 HR, 56 RBI, 62 R, 42 BB, 133 K and 35 SB. He homered on Opening Night, becoming the second straight Yankees first round pick to homer in his High-A debut, 2023 MLB Pipeline No. 1 joining Trey Sweeney (4/8/22 @ GVL). Jones participated in 2023 Futures Game on July 8 at T-Mobile Park in Seattle, went 0-1, BB, K. Promoted to Somerset on Sunday, August 27, made Double-A debut at TD Bank Ballpark vs. Hartford. 2022 MLB Pipeline No. 6

2022: Made his professional debut in three games for the FCL Yankees in which he went 5-for-10 (.500/.900/.900) with 9 TB, 4 RBI, 3 R, 2 SB and 1 HR. Promoted to Single-A Tampa, where he spent the remainder of his season over 22 games. Collectively, in 25 games during his rookie season, Jones slashed .344/.425/.538 with 4 HR, 12 RBI, 21 R and 12 SB.

College: Entering college as a two-way player, Jones committed to play at Vanderbilt University before playing his first high school 2022 Baseball America game. Still recovering from a fractured arm sustained in his senior year of high school, Jones played exclusively 1B/DH in 18 games No. 7 Yankees Prospect during his Covid-shortened freshman season in 2020. Summer of 2020, he played for the Santa Barbara Foresters in California Colle-

giate Baseball, becoming a two-way player again. Once he regained his velocity, he tore his UCL. After his second significant arm injury in two years, he took it as a sign to focus on his passion, which was hitting. After undergoing Tommy John surgery, in 2021 Jones had limited playing time in his sophomore season, when he helped Vanderbilt to the CWS Finals. During Summer of 2021, Jones flourished in the Cape Cod League, helping the Brewster White Caps (same CCBL team as Aaron Judge) to a Championship. Returning to school for his junior year in 2022, Jones broke out to the tune of a .370/.460/.643 slash line, 12 HR, 60 RBI and 14 SB in 61 games. At the 2022 MLB Draft combine in San Diego, Jones had the hardest exit velo (112.2 mph) and third-fastest thirty-vard dash time. Personal Notes: Starred as a two-way player at La Costa Canyon High School (CA), where he earned a variety of honors including the 2018 MLB Network/ Sirius XM Two-Way Player Award. Jones was the 2018 CIF San Diego Section Home Run Derby Champion, was named a 2018 Under Armour All-American and a 2018 Perfect Game All-American. Overall in high school, he posted a career .367 AVG, .443 OBP and .484 SLG at La Costa Canyon. Jones was drafted by the Angels in the 31st round of the 2019 MLB Draft out of high school, but opted to honor his commitment to Vanderbilt.

Career Notes: Selected by the Yankees in the 1st round (No. 25 overall) of the 2022 MLB Draft. Jones is the first outfielder to be selected by the Yankees with their top pick since Blake Rutherford was picked No. 18 overall in 2016.

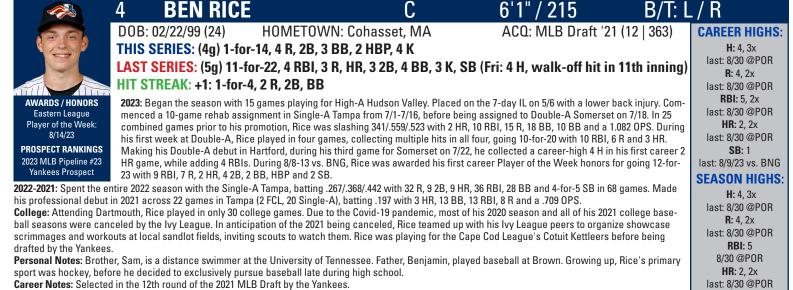
H: 4

4/25/23 @GVL (A+) **R**: 3, 2x last: 7/21/23 vs. BRK (A+) **RBI:** 5 4/11 vs. ABD (A+) HR: 2, 2x last: 4/29/23 @GVL (A+) **SB:** 3 9/6/23 vs. ERI (AA)

SEASON HIGHS:

H: 4 4/25 @GVL (A+) R: 3, 2x last: 7/21 vs. BRK (A+) **RBI:** 5 4/11 vs. ABD (A+) HR: 2, 2x last: 4/29 @GVL (A+) **SB:** 3 9/6 vs. ERI

		P		IS BAU	IEKS		
	23 AG	USTIN	RAMIREZ	С	6'0" / 210	B/T: F	R / R
	DOB: 09/10/	01 (21)	HOMETOWN: Sa	nto Domingo, DOM.	ACQ: Int. FA (2018)		CAREER HIGHS:
	THIS SERIES	: (2g) 1-for	-7, 2 R, 2B, BB, 2 K				H: 4
	LAST SERIE	<mark>S:</mark> (4g) 2-for	r-17, RBI, 2 R, 2B, 2	BB, 4 K, SB			7/12/22 @ PHI (ROK) R : 4
	HIT STREAK	: -1: 0-for-3,	, R, BB, 2 K				8/18/23 @REA
AWARDS / HONORS					organization. Hit .245 with 7 HR,		RBI: 6
South Atlantic League Player of the Month:					, 3 RBI over his first six High-A g y. Hit .415/.467/.756 for Hudson V		6/14/22 vs. TIG (ROK) HR : 1
July 2023					s (62), slugging percentage, and		last: 8/26/23 vs. HFD (AA)
2022 FCL Post-Season All-Star					pining Aaron Palensky as the onl s promoted to Somerset on 8/8.	y Hudson Valley	SB: 2, 3x last: 6/6 vs. LAK (A-)
FCL Player of the Week:					l, ranking 3rd among Yankees qu	alified farm-	SEASON HIGHS:
6/19/22	hands in AVG, T-	H: 3, 8x					
2019 Dominican Summer League Mid-Season	U ,		FCL Post-Season All Star. n 32 games for the FCL Yan	kees on a roster which inclu	ided as many as five catchers at	once, primarily	last: 8/18 @REA
All-Star	splitting time wit	n Antonio Gome	ez, Alex Guerrero, Juan Cri	sp, and Hemmanuel Rosario			R: 4 8/18 @REA
PROSPECT RANKINGS	2019: Slashed .23 Summer League.		h 4 HR and 26 RBI in 41 gan	nes for the DSL Yankees. Na	ned a Mid-Season All-Star in the	e Dominican	8/18 @hEA RBI: 5
2023 MLB Pipeline Yankees No. 24 Prospect			Yankees as an Internatior	nal Free Agent on 7/12/18 for	\$400K.		6/15 @CLR (A-)
2023 Baseball America							HR: 1 last: 8/26 vs. HFD
Yankees No. 25 Prospect							SB: 2
							6/6 vs. LAK (A-)



Career Notes: Selected in the 12th round of the 2021 MLB Draft by the Yankees.

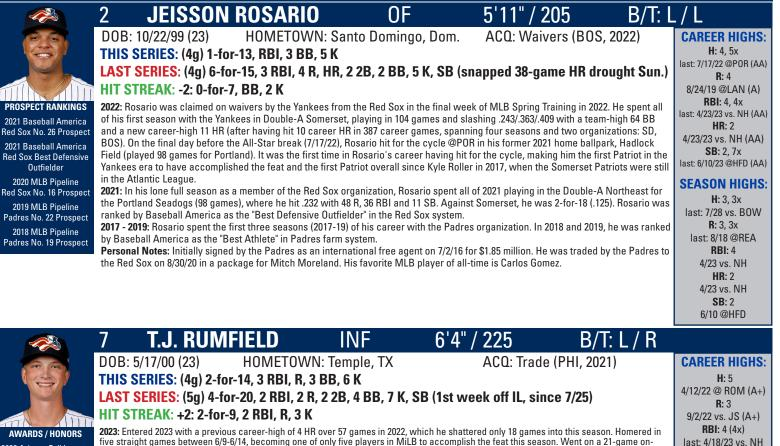
last: 8/30 @POR **GRANT RICHARDSON** 0F 6'0" / 210 B/T: l 16 DOB: 07/13/99 (24) HOMETOWN: Fishers, IN ACQ: MLB Draft '21 (17 | 513) **CAREER HIGHS:** THIS SERIES: (5g) 6-for-18, 5 RBI, 2 R, 2 HR, 2B, 2 BB, 7 K, 3 SB H: 4. 2x last: 6/6 @JS (A+) LAST SERIES: (4q) 4-for-11, RBI, 3 R, HR, 4 BB, 2 HBP, 3 K, 2 SB R: 3, 4x HIT STREAK: +1: 1-for-4, 2 RBI, R, HR, 2 K last: 6/6 @JS (A+) **RBI:** 5 AWARDS / HONORS 2023: Richardson began this season on the 7-day IL in High-A Hudson Valley, before being reinstated on 4/18 and playing in 77 games Florida Complex League 8/3/22 vs. CLR (A) for the Renegades, slashing .204/.306/.389 with 13 HR, 37 RBI, 34 R and 14 SB. During his final week in High-A on 8/17, Richardson Player of the Week: **HR**: 2 hit his 23rd career High-A home run, which tied him with Everson Pereira and Spencer Jones for the Hudson Valley Renegades 9/19/21 (NYY) 8/14/22 vs. ABD (A+) franchise career record, prior to his promotion to Double-A Somerset on 8/22. Florida State League 2022: Began his second pro season with Single-A Tampa, playing in 55 games for the Tarpons and hitting .253/.350/.421 with 6 HR, **SB:** 3 Player of the Week: 32 RBI and 28 R. He was promoted to High-A Hudson Valley alongside teammate Jasson Dominguez on 7/15/22, when he broke the 8/21/21 vs. PHI (ROK) 6/19/22 (TAM) news to Dominguez in a viral social media video on the Yankees' Player Development account. Finishing the season with the Rene-**SEASON HIGHS:** gades, Richardson hit .208/.288/.477 over 35 games in which he collected 10 HR. 28 RBI and 19 R. **H**: 4 2021: Made his professional debut across 27 games with the FCL Yankees, slashing .269/.376/.516 with 3 HR, 18 RBI and 24 R. 6/6 @JS (A+) College: Played three years (2019-21) at the University of Indiana, alongside fellow Yankees farmhand Elijah Dunham for the 2019 and 2020 seasons. His hitting **R:** 3 coach in 2019 at Indiana was the Yankees' now assistant hitting coach, Casey Dykes. During his final season in 2021, Richardson hit. 320 with 33 RBI, 32 R and 7 HR en route to being named First-Team All-Big Ten and Second-Team ABCA Midwest All-Region.

Personal Notes: Attended Bishop Dwenger High School (IN) as a three-year letterwinner, then transferred to Fishers High School (IN) where he played his senior season. In 2018, he went 5-0 on the mound with a 2.75 ERA, striking out 78 batters in 43.1 innings, winning a state championship Career Notes: Selected by the Yankees in the 17th round of the 2021 MLB Draft.

6/6 @JS (A+) **RBI:** 3, 2x last: 9/14 @NH (AA) HR: 1 last: 8/17 @BRK (A+) **SB:** 2, 2x last: 9/12 @NH

SB 1

PATRIOTS BATTERS



2022 Arizona Fall League Rising Star

2023: Entered 2023 with a previous career-high of 4 HR over 57 games in 2022, which he shattered only 18 games into this season. Homered in five straight games between 6/9-6/14, becoming one of only five players in MiLB to accomplish the feat this season. Went on a 21-game onbase streak between 4/29 and 5/30, the longest of any Patriot this season. Responsible for the Patriots' first two walk-offs of the season, a 9th inn. sac-fly on 5/19 vs. REA and a 10th inning RBI-single on 6/4 vs. POR. Rumfield was added to the IL on 7/28 and deisgnated for return on 9/5.

HR: 1

last: 4/18/23 vs. NH

SB: 2 5/11/23 @POR

SEASON HIGHS: H: 3

last: 5/23 @ERI

R: 2, 4x last: 6/9 @HFD

RBI: 4, 2x

last: 5/4 vs. BNG

HR: 1

last: 6/29 @BOW SB: 2

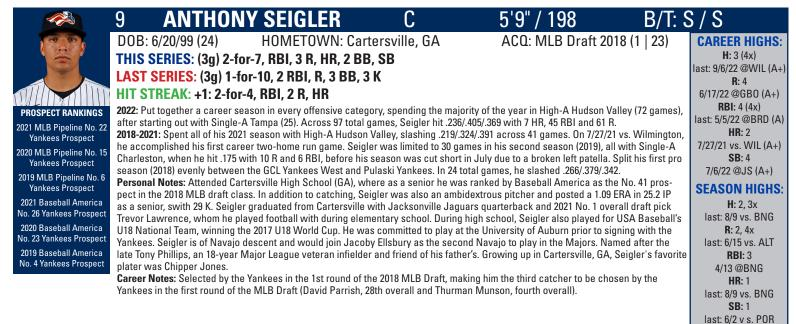
5/11 @POR

2022: Limited to 52 games with High-A Hudson Valley after missing 10 weeks with a broken bone in his hand. Slashed .284/.381/.411 over those 52 games with 4 HR and 34 RBI. Rumfield was assigned to the Arizona Fall League's Mesa Solar Sox following the season, where he slashed .400/.477/.582 over 17 games and was named an AFL rising star.

2021: Rumfield made his professional debut for the Phillies organization with the Single-A Clearwater Threshers. In 27 games, Rumfield hit .250 with a .426 OBP and 13 R. College: Began collegiate career at Texas Tech (2019-20), playing on the same team as Patriots teammate Clayton Beeter. As a redshirt freshman in 2020, Rumfield went 10-for-24 (.417) in the COVID shortened season. Rumfield entered the transfer portal following the year, landing at Virginia Tech, where he started all 52 games for the Hokies in 2021, hitting .315 with 7 HR.

Personal Notes: Rumfield was born in Richmond, Virginia, while his father, Toby, was playing in Triple-A for the Braves, but later relocated to Temple, Texas where he spent the majority of his life growing up. T.J. starred at quarterback for Temple High School (TX), passing for 3,374 yards in 14 games during his senior year with 35 touchdowns. Father, Toby, was a second round pick of the Cincincatti Reds in 1991 and spent 14 years playing professional baseball in the Braves, White Sox, Marlins and Cardinals organizations and coached TJ at Temple HS. His father played alongside Aaron Boone and Mark Derosa. His mother, Kari, was a general manager in minor league baseball and went on to work for Cal Ripken for the Aberdeen Ironbirds (Orioles Short-Season Class-A) for several years. Rumfield grew up in the clubhouse with his father and going to games at the Ripken complex in Aberdeen. His full name is Toby Joseph Rumfield. Chooses to wear No. 7 because of Mickey Mantle. His dog, Oliver, and fiance, Hayden, travel with him on all of his road trips.

Career Notes: Acquired in a trade by the Yankees from the Phillies along with LHP Joel Valdez in exchange for RHP Nick Nelson and C Donny Sands on 11/19/21. Originally selected in the 12th round (335th overall) by the Philadelphia Phillies in the 2021 MLB Draft. Rumfield played for the MLB Draft League's Trenton Thunder (former Yankees Double-A affiliate) in the summer of 2021 prior to being drafted. From 2003-2020, Trenton was the Double-A affiliate of the New York Yankees. After reaching a top exit velocity of 104 mph during his professional debut season with the Phillies, Rumfield topped out at 110 mph off the bat with High-A Hudson Valley in 2022.



PATRIOTS BATTERS



with 15 RBI and 30 R. Spent the majority of his 2018 with Short-Season Class-A Staten Island, hitting .240/.298/.305 across 59 games with 20 RBI and 21 R. After three consecutive short-seasons, Torrealba spent all of his first full-season (2019) with Single-A Charleston, playing in a career-high 97 games, while hitting .241 and scoring a career-high 47 R. Torrealba split the 2021 season between High-A Hudson Valley, Single-A Tampa and Double-A Somerset, setting career-highs in BA (.299), OBP (.367), SLG (.384), OPS (.751) and HR (4). Across 65 total games, he also added 33 R, 25 RBI, 18 BB and 9 SB. Over his final month of the season with Hudson Valley, Torrealba slashed .367/.441/.550 with 3 HR, 6 RBI and 7 BB in 19 games.

SEASON HIGHS:

H: 3

8/18 @REA (AA)

R: 3

8/18 @REA (AA)

RBI: 7

8/18 @REA (AA) HR: 1 last: 8/18 @REA (AA) SB: 1 last: 7/29 @HIC (A+)

2016: Began his first professional season with the Boston Red Sox organization, playing in 22 games for the DSL Red Sox, while hitting .247 with a .565 OPS. After electing free agency on 7/1/16 and signing with the Yankees four days later, Torrealba spent the remainder of his first pro season with the DSL Yankees 2. Personal Notes: Originally signed as an international free agent by the Boston Red Sox on 7/2/15. After electing free agency on 7/1/16, he was signed four days later by the Yankees as a minor league free agent. Self-proclaimed best soccer player on the team, listens to Bob Marley before every game.