
A

(O)



BOWIE BAYSOX (27-34) VS. RICHMOND FLYING SQUIRRELS (27-35)

RHP CARLOS TAVERA (1-3, 5.79 ERA) VS. LHP CARSON WISENHUNT (0-0, 4.15 ERA)

JUNE 18, 2023 • 1:05 P.M. • PRINCE GEORGE'S STADIUM • BOWIE, MD GAME #62 • HOME GAME #36 • WNAV 1430AM • BAYSOX.COM/LISTEN • BALLY LIVE • MILB.TV

STANDINGS

SPLITS Southwest Rk Tm W-L GB Stk % W-L ERI 33-29 532 Home 14-21 1 ERI 33-29 - L1 .532 2 ALT 31-29 1.0 L1 .517 Road 13-13 Vs. LH SP AKR 30-30 2.0 .500 6-10 L1 4 HBG 30-31 2.5 W1 .492 5 BOW 27-34 5.5 W3 .443 Vs. RH SP 21-24 L10 7-3 6 RIC 27-35 6.0 L3 .435 Extras 3-3 One Run vs. W Rec 10-9 NORTHEAST 17-18 Rk Tm W-L GB Stk % Day 5-8 SOM 38-23 W1 .623 Night 22-26 2 POR 38-24 0.5 W2 .613 3 NH 32-28 5.5 VV 4 BNG 30-31 8.0 L2 .492 6 REA 24-37 14.0 W1 .393

QUICK COMP. LEAGUE BATTING LEADERS

Stats	BOW	RIC		Stat	Rk	Player	#
G	61	62		AVG	1	Prieto	.358
AVG	.249	.229		OPS	3	Mayo	.976
OPS	.737	.688		OPS	4	Kjerstad	.959
R	267	274		Н	1	Prieto	81
HR	58	59		2B	1	Mayo	21
2B	110	91		K	3	Mayo	68
3B	14	9		LEAG	15 I	PITCHING LEA	DEDC
SO	542	577		LAG		TICHING ELA	DERS
BB	221	239		Stat	Rk	Player	#
SB	50	65		ERA	2	Armbruester	2.47
LOB	416	420		ERA	3	McDermott	2.47
ERA	4.19	3.93		WHIP	4	Armbruester	1.15
WHIP	1.35	1.34		W	3	Povich	5
IP	532.1	533.0		L	2	McDermott	5
K	594	588		L	2	Povich	5
BB	268	246		IP	4	Armbruester	62.0
K/BB	2.22	2.39		K	1	Povich	82
HR	75	57		K	3	McDermott	75
SV	13	13		BB	3	McDermott	35
Opp	18	25		HR	2	Roth	12
HEAD.	то-Н		ES	ULTS			

HEAD-TO-HEAD RESULTS

Date	Time	Орр	Final	H2H Rec
4/25	11:05AM	RIC	L/4-2	0-1
4/26	6:35PM	RIC	L/9-3	0-2
4/27	6:35PM	RIC	L/7-2	0-3
4/28	7:05PM	RIC		PPD
4/29	5:35PM	RIC	W / 1-0	1-3
4/29	5:40PM	RIC	L/6-4	1-4
4/30	1:05PM	RIC		PPD
6/13	6:35PM	RIC	W / 7-5	2-4
6/14	5:35PM	RIC	L / 5-1	2-5
6/14	5:40PM	RIC	L / 2-0	2-6
6/15	6:35PM	RIC	W / 6-2	3-6
6/16	7:05PM	RIC	W / 3-2	4-6
6/17	6:35PM	RIC	W / 4-3	
6/18	1:05PM	RIC		
7/4	6:35PM	@ RIC		
7/5	6:35PM	@ RIC		
7/6	6:35PM	@ RIC		
7/7	6:35PM	@ RIC		
7/8	6:05PM	@ RIC		
7/9	1:35PM	@ RIC		
8/8	6:35PM	@ RIC		
8/9	6:35PM	@ RIC		
8/10	6:35PM	@ RIC		
8/11	6:35PM	@ RIC		
8/12	6:05PM	@ RIC		
8/13	1:35PM	@ RIC		

UPCOMING SCHEDULE AND PROBABLE STARTERS

			IDA VS. IDA
6/04		Come 2	TBA vs. TBA
6/21	@ ALT	4:30 PM	TBA vs. TBA
6/20	@ ALT	6:00 PM	TBA vs. TBA

LAST GAME

The Baysox walked-off the Richmond Flying Squirrels for the second consecutive game Saturday night, via a 4-3 final in 10 innings. Joseph Rosa delivered a pinch-hit single to win the game in the bottom of the 10th for Bowie, who was inspired early by the dominant pitching from right-handed starter Chayce McDermott. The right-hander matched a career-high with 10 strikeouts through 5.2 innings of one-run baseball, allowing just three hits and two walks in the process. Cesar Prieto and Anthony Servideo each tallied three hits, including an RBI single from Prieto that plated Servideo and got the Baysox on the board in the third inning. Coby Mayo also extended his on-base streak to 31 games with a colossal two-run home run off the top of the video board in left field in the fifth to give the Baysox a 3-1 lead. Richmond would tie the game in the top of the seventh off a two-run shot from Brandon Martorano, but Bowie's bullpen would hold serve from there, including John Rhodes throwing out a potential go-ahead run at the plate in the ninth from left field to help the Baysox clinch their first series win at home this season.

TODAY'S OPPONENT

The Richmond Flying Squirrels enter today with a record of 27-35 - last place in the Southwest division. Since entering their series in Bowie against the Baysox in late April atop the division standings, the Flying Squirrels are 14-28, having now lost four of their last seven series, while splitting the other three, and dropping six games out of first place in the process. Richmond has the third-fewest errors (42) in the Eastern League and the second-fewest home runs hit away from home (25) in the league, but are going against a Baysox team with the third-most errors (57) and second-most home runs allowed at home (52) in the league. The Flying Squirrels roster includes 10 of the Giants' top 30 prospects (via MLB Pipeline) - INF Marco Luciano (No. 2 SF/No. 18 overall), OF Vaun Brown (No. 5 SF), LHP Carson Whisenhunt (No. 8 SF), RHP Mason Black (No. 10 SF), RHP Landen Roupp (No. 13 SF), RHP Carson Seymour (No. 17 SF), RHP Randy Rodriguez (No. 25 SF), RHP Ryan Murphy (No. 26 SF), RHP Jose Cruz (No. 29 SF), and OF Wade Meckler (No. 30 SF).

TODAY'S OPPOSING STARTER

Right-hander Will Jensen is set to make his first start of the season this afternoon for Richmond. Jensen has previously made 14 relief appearances thus far in 2023, allowing just 12 runs in 36.1 innings, but has allowed five home runs in that stretch. The right-hander does have starting experience in the past, as 17 of his 23 appearances in 2022 were starts, including five of his eight with the Flying Squirrels. Jensen has also worked in bulk plenty this season, despite being used primarily as a reliever, with seven outings of at least three innings under his belt this season. Jensen has only allowed one earned run across six innings in his two appearances against the Baysox this season - a solo home run to Billy Cook on Wednesday. He's struck out six, walked one, and allowed three hits in his outings against Bowie this season. Jensen's five winning decisions in 2023 are tied for second-most in the Eastern League.

DOUBLE THE MAYO!

INF Coby Mayo has been a balanced mix of power, patience, and run production at the plate for the Baysox. Mayo sits second at the Double-A level with 21 doubles, while his 34 extra-base hits are tied for the most at the Double-A level and fourth-most in all of Minor League Baseball. The No. 8 Orioles'/ No. 99 overall prospect, per MLB Pipeline, has hits in 11 of 12 games, including home runs in three-straight contests for the first time in his professional career. In that 12-game stretch, Mayo is batting .341 (15-for-44) with nine extra-base hits. Mayo also leads the Baysox with 37 walks, 34 RBI, a .413 OBP, and a .976 OPS. Mayo has crushed Richmond pitching particularly well in 2023, hitting .371 (13-for-35), with 10 of his hits going for extra bases (six doubles, one triple, three home runs). Mayo's two-run home run last night extended his on-base streak to 31 games - second-longest in the Eastern League this season.

HAIL CESAR

Cesar Prieto continues to pace the Eastern League this season with 81 hits and a .358 batting average. Another three-hit game for Prieto on Saturday night gives him 10 games with at least three knocks, and 22 multi-hit games, through his first 57 contests of 2023. Prieto is hitting a career-best .382 in the month of June, with 12 RBI in 14 games.

STARTING STRONG

After a couple of rocky games in Erie last week, Bowie starting pitching has found its footing again this week at Prince George's Stadium. Baysox starters have gone 24.2 innings over the past four games, allowing just five earned runs (1.82 ERA) on 12 hits, while striking out 32 batters in the process. Bowie's 3.64 ERA from starting pitching this season is best in the Eastern League and second-best in all of Double-A.

FREE PASS AND BLAST

Most damage done by the Richmond bats this week against Bowie have come from walks and the home run ball. Despite Richmond entering this week with just 19 home runs hit on the road this season - the lowest total of any team in Double-A, the Flying Squirrels have hit six long balls in the series against a Baysox staff that allows the second most home runs (52) at their home ballpark in the Eastern League. Bowie has also issued 28 walks to a Richmond lineup who had walked the fewest times in the league this season. In total, 15 of Richmond's 19 runs in this series have either reached base or scored via a walk or home run.

'ODAY'S STARTING PITCHER

CARLOS TAVERA

R/R | 6'1" | 195 LBS | 10/6/1998

DRAFT - 5TH ROUND 2021 (UNIV OF TEXAS-ARLINGTON) Нітѕ

LONGEST SCORELESS STREAK

5/21-6/1 3H, 2BB, 9K

Game	Dec	IP	н	R	ER	BB	K	HR	WP	Pit/Stk	BF	ERA	Res	0
4/12 v AKR*		3.0	2	1	1	2	3	1	0	58/35	13	3.00	W	QUICK НІТS
4/19 @ ALT		4.1	2	2	2	3	5	0	1	75/44	18	3.68	W	
4/26 v RIC*		2.2	5	5	4	3	3	0	2	70/40	17	6.30	L	3
5/3 v ERI	L	3.2	3	4	4	1	3	2	0	73/45	16	7.24	L	1 Ninth most starts in the Orioles' system in 2022.
5/9 @ HBG*		2.0	4	3	2	3	3	0	0	58/30	11	7.47	L	
5/14 @ HBG	L	3.0	4	3	3	2	0	0	1	61/36	14	7.71	L	
5/21 v ALT*		2.2	2	1	0	2	4	0	2	74/42	14	6.75	W	
5/26 @ AKR	W	5.0	0	0	0	2	5	0	0	67/43	17	5.47	W	Pitched two seasons Texas-Arlington, where he set a single-
6/1 v HBG*	L	4.0	5	4	2	0	10	3	0	85/59	19	5.34	L	2 season program record for strikeouts as a junior in 2021 with
6/7 @ ERI		4.0	4	3	2	4	2	1	1	83/46	21	5.24	W	
6/13 v RIC		3.0	4	4	4	4	5	2	0	71/37	16	5.79	W	
CAREER STAT	ICTI													³ Pitched nine no-hit innings as part of an 11-inning combined no-hitter against Little Rock on 5/1/22 with UTA
CAREER STAT	15110	.5												no-nitter against Little Rock on 5/1/22 with UTA

*Relief Appearance

GAME LOGS

Yr	Tm	G/S	W-L	Sv/O	ERA	IP	Н	R	ER	Κ	BB	HR	WHIP
2021	DEL	6/3	0-0	0/0	2.25	12.0	4	3	3	13	12	0	1.33
2022	ABD	16/16	3-3	0/0	4.40	57.1	43	28	28	81	34	8	1.34
2023	BOW	11/6	1-3	0/0	5.79	37.1	35	30	24	43	26	9	1.63
	CAREER	33/25	4-6	0/0	4.64	106.2	82	61	55	137	72	17	1.44

CAREER VS. THIS ORGANIZATION

Date	Gm	W-L	IP	Н	R	ER	K	BB	HR
4/26/2023	BOW vs. RIC*		2.2	5	5	4	3	3	0
6/13/2023	BOW vs. RIC		3.0	4	4	4	5	4	2

CAREER VS. THIS TEAM

Player	Н	AB	2B	3B	HR	RBI	Κ	BB	GIDP	
Carter Áldrete	2	3	1	0	1	2	1	1	0	۰.
Vaun Brown	0	0	0	0	0	0	0	2	0	
Hayden Cantrelle	1	3	0	0	0	1	2	0	0	
Marco Luciano	0	2	0	0	0	0	1	0	0	
Brandon Martorano	1	2	0	0	0	1	1	0	0	
Shane Matheny	1	1	0	0	1	1	0	1	0	
Andy Thomas	2	3	1	0	0	2	0	1	0	
Simon Whiteman	0	2	0	0	0	0	1	0	0	
Carter Williams	1	3	0	0	0	0	0	1	0	

SPLIT STATISTICS

															NULE
Split	GP/S	Rec	ERA	IP	K	BB	HR	WHIP	Split	BAA	WHIP	Κ	BB	HR	
Home Games	6/2	0-2	7.11	19.0	28	12	8	1.74	Scoring Position		1.45	11	5	1	4/12
Away Games	5/4	1-1	4.42	18.1	15	14	1	1.53	Bases Loaded	.000	0.00	1	0	0	
Day Games	3/2	0-1	4.50	10.0	9	7	0	1.50	Leading Off	.147	1.00	14	4	2	4/19
Night Games	8/4	1-2	6.26	27.1	34	19	9	1.68	vs Right	.250	1.95	15	13	5	4/19
April	3/1	0-0	6.30	10.0	11	8	1	1.70	vs Left	.235	1.46	28	13	4	
May	5/3	1-2	4.96	16.1	15	10	2	1.41							4/26
June	3/2	0-1	6.55	11.0	17	8	6	1.91							
Starter	6/6	1-2	5.87	23.0	20	16	5	1.43							
Reliever	5/0	0-1	5.65	14.1	23	10	4	1.95							
															5/3

STATISTICS BY INNING

		-								
Split	1	2	3	4	5	6	7	8	9	
R/ER	3/3	4/4	3/3	4/3	3/3	7/3	5/4	1/1		5/14
ERA	4.50	6.00	4.50	7.36	6.23	5.40	9.82	3.38		5/21
WHIP	1.17	1.67	1.00	1.64	2.54	2.00	1.64	1.88		5/21
HR	1	2	1	1	0	2	1	1		
										5/26

ADVANCED STATISTICS (PER FANGRAPHS)

				,					6/1
BABIP	GB/FB	HR/FB	LD%	Pull%	Cent%	Oppo%	SwStr%	Pitches/IP	0/1
.289	0.98	0.16	20.5%	51.2%	21.7%	27.1%	15.6%	17.4	6/7

	SEASON	н Ніднз		CAREER	Нідня	
Stat	Stat	Game	Dec/Res	Stat	Game	Dec/Res
IP	5.0	5/26 @ AKR	W/W	6.0	6/8/22 @ BRK	W/W
Н	5	6/1 v HBG	L/L	6	6/19/22 @ JS	ND / W
R	5	4/26 v RIC	ND/L	7	6/1/22 v HV	L/L
ER	4	6/13 v RIC	ND / W	7	6/1/22 v HV	L/L
HR	3	6/1 v HBG	L/L	3	6/1/23 v HBG	L/L
K	10	6/1 v HBG	L/L	10	6/1/23 v HBG	L/L
BB	4	6/13 v RIC	ND / W	6	9/3/21 @ CAR	ND / W
Pitches	85	6/1 v HBG	L/L	87	6/8/22 @ BRK	W/W
Strikes	59	6/1 v HBG	L/L	59	6/1/23 v HBG	L/L

ACTIVE ROTATION

Pitcher	W	L	ERA	WHIP	G	GS	IP	ER	R	Κ	BB	HR	BAA	GIDP	HBP	WP	PO
Justin Armbruester	3	2	2.47	1.15	12	12	62.0	17	21	43	19	5	.228	5	3	3	1
Chayce McDermott	4	5	2.47	1.17	13	11	58.1	16	18	75	35	5	.163	4	1	3	1
Cade Povich	5	5	4.83	1.35	12	12	54.0	29	31	82	24	5	.239	3	2	1	2
Carlos Tavera	1	3	5.79	1.63	11	6	37.1	24	30	43	26	9	.241	1	2	7	1
Peter Van Loon	1	3	5.96	1.60	10	5	25.2	17	18	37	16	5	.258	1	2	0	0

QUALIFIED PITCHING LEADERS

QUALIFIED PITCHING	Leader	s								Splits		
Plaver	W	Plaver	L	Plaver	SV	Plaver	ERA	Plaver	IP	Starters	-	Relievers
Cade Povich	5	Chayce McDermott	5	Wandisson Charles	3	Justin Armbruester	2.47	Justin Armbruester	62.0	14-20	W-L	13-14
Chayce McDermott	4	Cade Povich	5	Connor Gillispie	2	Chayce McDermott	2.47	Chayce McDermott	58.1	3.64	ERA	4.89
Justin Armbruester	3	Carlos Tavera	3	Ofreidy Gomez	2	Garrett Stallings	4.10	Cade Povich	54.0	267.1	IP	265.0
Garrett Stallings	3	Peter Van Loon	3	Nolan Hoffman	2	Cade Povich	4.83	Garrett Stallings	52.2	293	K BB	301
Kade Strowd	3	Justin Armbruester	2	Jensen Elliott	1	-		Connor Gillispie	43.1	120 32	HR	148 43
Player	WHIP	Player	K	Player	BB	Player	HR	Player	Н	.214	BAA	.238
Justin Armbruester	1.15	Cade Povich	82	Chayce McDermott	35	Houston Roth	12	Justin Armbruester	52	1.23	WHIP	1.47
Chayce McDermott	1.17	Chayce McDermott	75	Carlos Tavera	26	Carlos Tavera	9	Cade Povich	49	.610	Strk%	.610
Garrett Stallings	1.18	Garrett Stallings	53	Cade Povich	24	Garrett Stallings	8	Garrett Stallings	44	0.75	GO/AO	1.14
Cade Povich	1.35	Justin Armbruester	43	Houston Roth	23	Justin Armbruester	5	Houston Roth	38	2.44	K/BB	2.03
		Carlos Tavera	43	Justin Armbruester	19	Chayce McDermott	5	Connor Gillispie	36	7.04	H/9	8.22

^STATISTICS WITH BOWIE ONLY

Struggled in the two months afterward, moving on-and-off the 7-day injured list while posting a 6.57 ERA through June and July, before being placed on the injured list for the remainder of the season on August 4. Control issues also resurfaced in June in July with twice as many walks in each month as he had in

5.2

April or May. College: Transferred to UT-Arlington from Weatherford College in 2020, after pitching at Weatherford for two seasons.

4 SEAM (93-95) | CHANGEUP (82-86) | CURVEBALL (78-80) | SLIDER (84-88)

2022: Had a stellar month of May, where he pitched to a 0.49 ERA and held

opponents to a .098 average - was named South Atlantic League Pitcher of the

Notes by Outing

5/9

6/13

CAREER NOTES

Month.

ACTIVE SCORELESS STREAK

Pitched in relief of Chayce McDermott, allowed a solo home run in his third inning of work after striking out two batters to start the frame.
First start. Struck out the first four batters faced, and retired the first nine. Did not allow a hit until the fifth inning, where he allowed two runs.
Pithed in relief of Connor Gillispie. Retired the first two batters faced, but still allowed a run in the same inning. Third inning of work struggled, allowing a walk and two doubles with one out.
Second start, allowed a leadoff home run in the second inning, and five runs in the fourth on four-straight baserunners and another homer
Relieved Houston Roth. Single and two walks to open his second inning of work eventually led to two runs
Third start. Gave up two extra-base hits and had no strikeouts
Relieved Justin Armbruester. Walked two batters in first inning of work, and allowed an unearned run on a passed ball, but still struck out three in the frame,
Fourth start. Earned first win behind five no-hit innings. Was the second-night that the Bowie starter had thrown five hitless innings to begin the game (McDermott) First reliever gave up a base hit to the first batter faced.
Relieved Houston Roth. Allowed go-ahead two-run home run in the sixth, and another solo later in the frame, and one more in the seventh. Career high three home runs. Struck out two batters in the first inning, but allowed four straight batters to reach with
two outs in the second, including a two-run home run. Bowie lead 7-0, but only won 8-7

Second pitch thrown was hit for a home run, allowed two more runs to score on two walks and two hits in the first

RELIEVER MISCELLANEOUS

Pitcher	1st Batter Faced/Retired (HR/K/BB)	Sv	SVO	Sv%	IR	IRS	%
Tyler Burch	14/9 (1 / 1 / 3)	0	0		4	2	50%
Wandisson Charles	13/11 (0 / 10 / 1)	3	3	100%	6	0	0%
Jensen Elliott	10/8 (0 / 2 / 2)	1	1	100%	7	0	0%
Connor Gillispie	12/8 (0 / 2 / 2)	2	2	100%	4	2	50%
Nolan Hoffman	13/6 (0 / 3 / 0)	2	2	100%	8	5	63%
Conner Loeprich	14/10 (0 / 4 / 4)	0	2	0%	7	3	43%
Xavier Moore	13/8 (0 / 5 / 2)	0	1	0%	6	4	67%
Houston Roth	11/5 (1 / 2 / 1)	1	1	100%	0	0	
Garrett Stallings	12/9 (0 / 2 / 2)	0	0		0	0	
Kade Strowd	15/10 (2 / 2 / 2)	0	0		7	3	43%

PITCHING INFORMATION

TYLER BURCH

	La	st Five Ga	ames	^GS / *	GF)					Splits ()	With BO	N)
Date	Dec	IP(Pit)	R/ER	` H/HF	R΄ Κ/	BB	IR/S		Split	BAÁ	HR	΄K/BΒ
5-28 @ AKR	ND	0.2(5)	0/0	2/0		/0	2/2		Home		3	1.6
6-1 v HBG	ND*	1.0(21)	0/0	1/0		/0	0/0		Away		1	2
6-3 v HBG	ND	2.0(36)	0/0	0/0	2	/1	0/0		VLHĚ		4	1.7
6-9 @ ERI	Н	1.2(45)	1/1	3/1		/2	0/0)	VRHF	P.189	0	1.7
6-14 v RIC	ND*	2.0(28)	1/1	1/0	3	/1	0/0)	RISF	.105	0	2.6
					Career S							
Yr	W-L	Sv/O/H	ERA	GP/S		Р	K/B	В	R/ER	H/HR	WHIP	HBP/WP
2019	4-1	1/1/1	1.51	12/4/		5.2	34/	6	8/6	29/2	0.98	1/1
2021	5-3	7/9/7	4.12	35/0/2	23 43	3.2	64/1	14	26/20) 37/8	1.17	2/6
2022	0-5	2/4/1	5.40	33/0/	12 45	5.0	45/1	17	33/27	45/10	1.38	3/4
2023	0-1	0/0/3	3.06	14/0/	5 17	7.2	19/1	11	6/6	15/4	1.47	1/0
Career	9-10	10/14/12	3.74	94/4/4	42 14	2.0 [·]	162/-	48	73/59	126/2	4 1.23	7/11
					High	s						
	IP	н		R	ER	HF	2		K	BB	Pit	Stk
Season	2.0(3	3(1) 3(1)	() 2	2(2x)	2(2x)	2(1	X)	3(3x)	2(2x)	45(1x)	26(1x)
Season	6-1-	4 6-9	ý,	4-25	4-25	4-2			-14	6-9	6-9	6-9
Career	5.0(1	x) 5(1)	() 4	1(2x)	4(1x)	2(2			2x)	2(8x)	65(1x)	43(1x)
Career	8-24-			-2-22	6-2-22	4-25	- <u>23</u>	8-2	9-19	6-9-23	7-31-19	7-31-19
		Scoreles	ss Stre	aks						Adv.		
Active									Str%	GB/FB	LD%	HR/FB
Longest	12.	0	4/20-		8H, 8E	3B, 11	K	9.	8%	1.1	27.9%	0.3
					Quick	Hit:						

Quick Htt: Opponents hit .388 against him with RISP in 2022. Finished final two months of the season with a 2.75 ERA in 16.1 IP but missed the last series of the 2022 season due to injury. Walked off in his first series against the Phillies' organization after being traded - Allowed a one-out two-RBI single in the 11th inning on 5/13, and a leadoff solo home run by Logan O'Hoppe in the seventh inning on 5/15 @ Reading. // In 2021, appeared for four different Minor League teams between two organizations. He made nine appearances with Bowle, three appearances with Aberdeen, eight appearances with Jersey Shore, (High-A, PHI) and 15 appearances with Clearwater (Low-A, PHI) // Traded to Baltimore on July 30, 2021, in exchange for SS Freddy Galvis. // In 2019, was the final pitcher for a combined no-hitter with the GCL Phillies West, throwing a perfect ninth inning to complete the 5-0 win against the GCL Phillies East, his own teammates. // Initially signed by the Phillies as a Non-Drafted Free Agent in 2019 out of Lewis-Clark State College in his home state of Idano.

WAND	DISSON	CHARLES	

R/R | 6'4 | 250 LBS | 9/7/1996 M1LB FA - 2022

R/R | 6'2" | 190 LBS | 9/2/1997

TRADE - 2021 (PHI)

	La	ast Five G	ames	(^GS /	*GF)				5	Splits (V	/ith BO\	N)
Date	Dec	IP(Pit)	R/ER	H/H	R	K/BB	IR/	s	Split	BAÀ	HR	K/BB
6-4 v HBG	ND	2.0(39)	3/3	3/2		2/1	0/0		Home	.152	2	5.3
6-8 @ ERI	W*	2.0(21)	0/0	0/0		3/0	0/0		Away	.091	0	5
6-11 @ ERI	ND*	1.0(14)	0/0	0/0		2/0	0/0		vLHP	.115	1	3.2
6-13 v RIC	Sv*	1.0(18)	0/0	0/0		4/0	0/0		vRHP	.138	1	13
6-15 v RIC	ND*	1.0(16)	0/0	0/0		3/0	0/0		RISP	.050	1	00
						er Stat						
Yr	W-L	Sv/O/H	ERA	GP/S		IP	K/B		R/ER	H/HR	WHIP	HBP/WP
2015	1-5	0/0/0	4.12	12/1		39.1	37/3		23/18	31/0	1.75	3/11
2016	5-1	2/4/1	7.12	14/0		36.2	48/3		31/29	39/0	1.96	1/19
2017	2-0	5/6/0	3.43	15/0		21.0	29/1		10/8	15/1	1.57	1/8
2018	0-0	0/1/2	4.91	12/1		11.0	19/1		7/6	6/1	2.27	1/4
2019	4-0	2/4/5	2.89	40/0		62.1	93/4		28/20	35/3	1.25	4/15
2022	2-0	0/1/4	11.43	30/0		37.0	34/3		51/47	57/6	2.57	1/5
2023	2-1	3/3/0	2.35	13/0		15.1	26/		5/4	7/2	0.78	2/2
Career	16-7	12/19/12	5.34	136/1		222.2	286/1	194	155/132	190/13	1.72	13/64
				_	Hi	ighs						
	IP			R	ER		HR			BB	Pit	Stk
Season	2.0(2			3(1x)	3(1)		2(1x)			(5x)	39(1x)	24(1x)
	6-8			6-4	6-4		6-4			6-4	6-4	6-4
Career	5.0(3			6(1x)	6(1)		2(1x)			5(1x)	50(1x)	31(1x)
	7-22			<u>-21-22</u>	4-21-	22 6	-4-23	8-2	<u>8-16_7-</u>	14-16	5-9-19	6-23-16
Antivo	E	Scorele		eaks	011		101/	0	C4=0/ C	Adv. S		
Active	5.0		6/8-			OBB,				B/FB	LD%	HR/FB
Longest	5.0		6/8-			OBB,		19		1.2	14.3%	0.2
Arsen	al:		4 Seai	n		Splitte	r		Sinker		SI	ider

Arsenai: 4 Seam Spitter Sinker Sinker Sider Signed by the Oroles as an MLB free agent on 12/19/22 after electing free agency from the Oakland Athletics organization on 11/10/22. // Highest ERA in the As system with at least 30 innings last season. Opposing average was also second highest in the As organization (min: 30) IP). Allowed a 403 average with runners in scoring position last season. Walked 18.8% of batters faced. // Had not pitched in MLB in previous two seasons due to injury (2021) and the COVID cancelled season (2020). Threw 2.1 innings combined in the Dominican Winter League across those two seasons for Toros del Este. // Spilt time evently in 2019 between Advanced-A Stockton and Single-A Beloit, before being called up to Double-A Midland on 7/27119, allowing just three aemed runs in 14.1 innings. // Pitched 11 innings in Single-A Beloit in 2018 after being promoted on 6/21 and suffering an L stint on 8/4 for the remainder of the 2018 season. // Signed by the As as an international free agent on 4/24/15, pitching his first professional season in the Dominican Summer League. Worked primarily as a starter in the DSL before transitioning to a relief role beginning in 2016. in 2016

	CO	NNC	DR G	ILLISF	IE
--	----	-----	------	--------	-----------

R/R | 5'11" | 185 LBS | 11/10/1997 n OTO (VCI)

	••••									KAFI - 9	H KOUND	2019 (VCU)
	La	st Five G	ames	(^GS /	*GF)					Splits (With BO	W)
Date	Dec	IP(Pit)	R/ER	∶H/H	R K	BΒ	IR/	S	Split	BAA	N HR	K/BB
5-23 @ AKR	Sv*	4.0(56)	0/0	2/0) 3	3/1	0/0)	Hom	e .224	4	2.3
5-28 @ AKR	ND*	3.0(41)	0/0	2/0) 2	2/1	0/0)	Awa	y .227		1.8
6-2 v HBG	ND	4.0(57)	0/0	2/0) 7	/2	0/0)	VLHĖ	.182 ⁵		3.1
6-8 @ ERI	ND	3.0(44)	2/2	3/0) 3	3/1	0/0)	vRHI	265		1.5
6-14 v RIC	ND	3.2(69)	3/3	2/2		5/3	1/0)	RISF	.222	2	4.3
					Career							
Yr	W-L	Sv/O/H	ERA			IP	K/B		R/EF			
2019	0-0	4/5/0	1.77	14/0/		0.1	21/		4/4	13/0		1/0
2021	4-8	2/3/1	4.97	21/1	2/2 7	9.2	78/2	29	46/44	4 70/1	6 1.24	2/4
2022	8-5	0/1/0	3.79	25/1		7.1	113/		47/4	1 72/1	8 1.23	8/6
2023	2-1	2/2/0	2.91	12/2	/6 4	3.1	40/1	19	18/14	4 36/4		3/3
Career	14-14	8/11/1	3.85	72/28	/22 24	0.2	252/1	101	115/10	03 191/3	8 1.21	14/13
					High	IS						
	IP	H		R	ER		HR		Κ	BB	Pit	Stk
Season	4.0(6			6(1x)	4(1x)		(1x)		(1x)	3(1x)	69(1x)	42(1x)
Season	6-2			5-17	4-26		6-14		5-2	6-14	6-14	5-17
Career	6.0(5	ix) 8(1	x)	7(2x)	7(1x)	4	(2x)	8	(2x)	6(1x)	91(1x)	58(1x)
Career	7-4-2			-20-21	6-20-21	6-2	29-22	5-1	<u>19-22</u>	5-31-22	7-4-22	6-29-22
		Scorele	ess Str	eaks							Stats	
Active									/Str%	GB/FB	LD%	HR/FB
Longest	11.0	<u> </u>	-6/2	61	<u>I, 4BB, 1</u>	2K		10).5%	1.0	19.1%	0.0
					Quick	Hit:						

Sixth-most strikeouts and innings across the Orioles' system in 2022, along with the third-most wins. Held opponents to a .183 average with runners in scoring position. // Threw four, one-hit, shutout innings and picked up a save for Aberdeen in the South Atlantic League pitvision Series vs Brockly... // Named South Atlantic League pitcher of the Week on May 15, after twirling six shutout innings with eight strikeouts against Hudson Valley. Part of a month where he pitched to a 1.64 ERA and held opponents to a .116 average... // Spent all three seasons in Aberdeen, but due to the reclassification of minor league baseball, advanced to High-A from Single-A short season in between 2019 and 2021... // Spent three seasons starting games for VCU. Was first-team all-conference as a senior, posting a 2.50 ERA through 20 starts and 86.1 innings. His 118 strikeouts in 2019 are fourth-most in program history.

OFRIEDY GOMEZ

R/R | 6'3 | 240 LBS | 7/6/1995 MILB FA - 2022

	La	st Five G	ames	(^GS /	*GF)					Splits (V	Nith BO	N)
Date	Dec	IP(Pit)	R/ER	H/H		K/BB	IR/	s	Split	BAÀ	HR	K/BB
5-31 v GWN	ND*	1.0(14)	1/1	1/	1	0/0	0/0		Home	.500	0	1
6-2 v GWN	ND	1.1(56)	4/4	2/		2/5	0/0		Away	.091	0	00
6-7 @ ERI	Sv*	2.0(32)	0/0	1/0		1/0	0/0		vLHĎ	.500	0	1
6-9 @ ERI	Sv*	1.1(18)	0/0	0/0		1/0	2/0		vRHP	.000	0	~~~~~~~~~~~~~~~~~~~~~~~~~~~~~~~~~~~~~~~
6-17 v RIC	ND	1.0(23)	0/0	2/0		1/1	0/0		RISP	.250	0	∞
						er Stat						
Yr	W-L	Sv/O/H	ERA	GP/S		IP	K/B		R/ER	H/HR		HBP/WP
2013	3-0	0/0/1	2.35	10/0		23.0	17/*		13/6	15/0	1.26	6/6
2014	0-4	1/1/0	6.17	12/4		35.0	35/2		33/24	35/1	1.57	6/15
2015	0-4	2/2/0	3.04	14/1		50.1	42/1		22/17	44/1	1.21	11/9
2016	5-4	0/0/0	5.20	12/1		55.1	44/2		35/32	46/4	1.32	8/9
2017	7-12	1/4/0	5.18	28/2		137.1	108/		92/79	162/12		13/19
2018	6-10	1/1/0	3.40	27/2		135.0	104/		65/51	134/13		11/13
2019	7-11	0/1/0	4.33	28/2		129.0	119/		72/62	131/14		16/11
2021	5-3	2/3/2	5.01	31/5		50.1	59/3		28/28	34/3	1.31	8/11
2022	1-3	2/5/4	5.19	38/3		43.1	55/3		30/25	43/3	1.75	4/17
2023	0-0	2/2/1	4.50	8/0		10.0	7/1		7/5	8/1	2.00	1/1
Career	34-51	11/19/8	4.43	208/10)1/31	668.2	590/3	320 3	97/329	9 652/52	2 1.45	84/111
					H	lighs						
	IP	н		R	EF		HR	K		BB	Pit	Stk
Season	2.0(2	x) 2(2)	к) ·	4(1x)	4(1	x) '	I(1x)	2(1		5(1x)	56(1x)	27(1x)
Season	6-7			6-2	6-		5-31	6-3		6-2	6-2	6-2
Career	8.0(1		x)	8(2x)	8(2		2(6x)	10(*		6(1x)	102(1x)	
Carcer	8-2-1			<u>3-8-17</u>	8-8-	<u>-17 7</u>	-7-22	9-1-	<u>16 4</u>	<u>-12-18</u>	8-2-19	6-9-19
		Scorele		eaks						Adv. S		
Active	4.1		6/7-		31	H, 1BB,	3K	SwS		GB/FB	LD%	HR/FB
Longest								9.3	%	1.7	20.0%	0.1

Arsenal

Arsenal: Began season in Triple-A Norfolk. Did not make first appearance of the season until 5/20, due to an injured list stint that began on 3/31. Walked 5 batters on 6/2 against Gwinnett – the second-highest total of his 11-year professional career. // Signed by Baltimore as a minor league free agent in December of 2022. Elected free agency in November of 2022 after spending season in the Philles organization. // Began 2022 with Double-A Reading, making his Philles' system debut on 5/10 against the Baysox. In total, pitched five innings across three appearances jor Reading. before being promoted to Triple-A Lehigh Valley on 6/25. Posted an 8.49 ERA in 23.1 innings with Lehigh Valley to close the season. Returned to Tigres del Licey for a fourth campaign with the team in the Dominican Winter League (2021, 2019, 2018), tossing a scoreless 3.2 innings. Originally signed with Philadelphia in April of 2022 as a minor league free agent after electing free agency from the White Sox or ganization in November of 2021. // Split 2021 season between Triple-A Charlotte (8.20 ERA in 18.2 innings) and Double-A Birmingham (3.13 ERA in 31.2 innings, including release from the Kansas City Royals organization. // Spent seven seasons as a Royals fam hand, splitting 2019 between Double-A Northwest Arkansas (4.65 ERA in 115.1 IP) and Triple-A Omaha (6.75 ERA in 13.1 innings) after promotion to Triple-A an 8/10. Threw 135 innings for Advanced-A Wilmington (3.40 ERA) in 2018, after 137.1 inning for Full-A League, before pitching for rockie-level Burlington (3.04 ERA) in 2018, after 137.1 inning for Full-A League, before pitching for rockie-level Burlington in 2016. // Signed by the Royals as an international free agents out of the Dominican Republic in November of 2020.

R/R | 6'4" | 190 LBS | 8/9/1997

NULAI		IULL	·/VI/	4/1			M	ιLB	RULE 5	DRAFT - 1	st Round	2021 (SEA)	
	La	st Five G	ames	(^GS / '	GF)					Splits (With BO	N)	
Date	Dec	IP(Pit)	R/ER	` H/H	Rĺł	K/BB	IR/	S	Spli			K/BB	
5-19 v ALT	ND	2.0(25)	0/0	0/0)	5/0	0/0		Hom	e .256	1	4.5	
5-27 @ AKR	Н	0.2(8)	0/0	0/0		1/0	1/0		Awa			4	
5-31 v HBG	ND	1.1(29)	0/0	1/0)	0/1	0/0		VLH	⁵ .367		7	
6-11 @ ERI	ND	0.2(12)	1/1	3/0)	0/0	2/2	2	vRHI	P .333	0	3	
6-15 v RIC	ND	1.0(17)	2/1	3/0)	0/0	0/0)	RISF	P.485	1	4	
					Caree								
Yr	W-L	Sv/O/H	ERA	GP/S		IP	K/B		R/EF			HBP/WP	
2018	2-3	4/5/3	2.16	21/0/		25.0	23/		10/6			4/5	
2019	0-1	4/4/0	1.08	9/0/	7	8.1	7/4	Ļ	2/1	4/0	0.96	0/0	
2021	1-2	6/7/2	3.53	37/2/	25	51.0	55/1	4	21/2			2/2	
2022	2-2	0/2/1	3.62	20/0	/6 :	27.1	25/	9	15/1	1 28/1	1.35	3/1	
2023	0-1	2/2/2	6.28	13/0	/4	14.1	13/	3	12/1	0 22/1	1.74	1/3	
Career	5-9	16/20/8	3.43	100/2	/54 1	26.0	123/	38	60/4	8 114/4	1.21	10/11	
					Hig	hs							
	IP	н		R	ER	ŀ	IR		K	BB	Pit	Stk	
Season	2.0(2	2x) 4(1	x) :	3(1x)	3(1x)) 1((1x)	5(1x)	1(3x)	31(1x)	20(1x)	
Season	5-1	9 4-2	21	4-21	4-21	4	-16	5	-19	5-31	5-14	5-14	
Career	3.0(1	lx) 6(1	x) (6(1x)	5(1x)) 1((4x)	5(2x)	2(7x)	41(1x)	29(1x)	
Career	9-15-	-21 9-7-	22 9	-7-22	9-8-2	1 4-1	6-23	5-1	9-23	9-16-22	8-17-21	8-17-21	
		Scorele	ss Stre	eaks							Stats		
Active									Str%	GB/FB	LD%	HR/FB	
Longest	4.0) 5	5/19-5/	31	1H,	1BB, (3K	9.	4%	2.2	25.6%	0.1	
Arsenal: 4 Seam/88-90										Slider/75-77 Cutter/83-85			

Assisted in the fifth nine-inning no-hitter in team history on 5/19. Fired a perfect 6th and 7th innings, while striking Assisted in the fifth nine-inning no-hitter in team history on 5/19. Fired a perfect 6th and 7th innings, while striking out five batters. // Has missed 191 games between two seasons of injury. // Pitched for Scottsdale in the 2022 Arizona Fall League. Allowed 5 ER in 12.1 IP, with 17 strikeouts compared to just 2 walks. // Missed 71 games on the Injured List stint that began on May 31st. Activated on 8/23, finishing the season with scoreless performances in 5 of his final 6 outings, despite allowing 6 runs (4 ER) in an inning to Richmond on 9/7. Did not throw more than 10 innings in a month (May) all season. // Selectd as the first overall pick in the Minor League portion of the Rule 5 draft in December 2021. // In 2021, appeared in 13 games for High-A Everett, and 24 games for Low-A Modesto. // His 37 appearances were the sixth-most in the Seattle organization, while his 25 games finished were the most in the system. // Only made nine appearances in 2019 before being shut down at the end of April and requiring Tommy John surgery. // Initially drafted by Seattle in the Sth round of the 2018 draft out of Texas A&M University. // Played two seasons at Hutchison Valley CC prior to transferring to Texas A&M.

PITCHING INFORMATION

CONNER LOEPRICH

Last Five Games (^GS / *GF) Splits (With BOW)												
Date	Dec	IP(Pit)	R/ER	` H/H	RÍ	K/BB	IR/	S	Split	' BAÀ	HR	K/BB
5-30 v HBG	ND	0.2(8)	0/0	0/0		0/0	1/0		Home		2	2.5
6-3 v HBG	ND	2.0(43)	4/4	3/1	1	1/0	2/0		Away		0	1.3
6-6 @ ERI	ND	1.2(39)	2/2	1/0)	2/2	0/0)	VLHĚ	.130	1	1.2
6-11 @ ERI	ND	1.1(36)	2/2	2/0		1/1	0/0		VRHF		1	2.8
6-17 v RIC	ND	1.2(30)	0/0	0/0)	2/2	0/0)	RISF	.250	1	2.3
					Caree							
Yr	W-L	Sv/O/H	ERA	GP/S		IP	K/B		R/EF			HBP/WP
2018	1-4	7/7/1	2.83	22/0		28.2	31/1		12/9		1.12	1/2
2019	5-4	1/2/6	3.94	33/8		96.0	95/2		51/42			5/10
2021	2-5	0/0/0	5.63	14/1:		56.0	57/1		35/35			1/9
2022	3-1	6/6/4	4.50	32/3/		72.0	77/2		36/36			0/10
2023	0-1	0/2/0	4.50	14/0		18.0	23/1		14/9			2/4
Career	11-15	14/17/11	4.36	115/2		270.2	283/	94	148/13	31 280/30	0 1.38	9/35
					Hig	ghs						
	IP			R	ER		HR		K	BB	Pit	Stk
Season	2.0(3			4(1x)	4(1x		1(2x)		(2x)	2(3x)	43(1x)	30(1x)
000000	6-3			6-3	6-3		6-3		-20	6-17	6-3	6-3
Career	6.0(3			7(1x)	7(1x		3(1x)		(1x)	4(1x)	91(1x)	62(1x)
Carcer	8-27-			16-21	7-16-2	<u>21 4-</u>	12-22	7-	5-19	8-28-21	9-15-21	8-27-19
	eaks						Adv.					
Active	1.2		6/18-			2BB,			Str%	GB/FB	LD%	HR/FB
Longest 4.2 4/27-5/9				2H, 3BB, 7K				.7%	0.7	23.4%	0.1	
4 Seam/92-95 Change/85-87 Curve/80 Slider/80-83 Cutter									r/87-90			

Led the Baysox in saves last season while ranking 5th in the Orioles' system. Also had the 4th-most strikeouts and innings in Bowie. // Second pitch thrown in his Double-A career was a solo HR. Leeprich would go on to allow a career-high three home runs to the Rumble Ponies in a 9-4 Bowie loss on 4/12. Pitched four, one-hit, shutout innings to pick up the save against Harrisburg on 6/7. After pitching to a 10.61 ERA in April and May, rebounded with a 1.71 ERA through the month of August. Pitched to a 0.90 ERA in 20 IP during day games, as opposed to a 5.88 ERA in 52 IP during night games. // In 2021, made 11 appearances for High-A Aberdeen, and three for FCL Orioles. // Made six appearances (four starts) with the Meas Solar Sox in the Arizona Fall League in 2021. 2-1 / 8.38 ERA in 15/ Made Bi Appeared to Baltimore on September 20, 2020 from Pittsburgh in exchange for cash and International bonus pool capacity. // Torm meniscus in his left knee kept him from making his start in 2021 vuntil late June // Return to High-A after recovering from his torm meniscus was tough, allowed 17 earned runs over eight hinnings, including five home runs. Allowed only 18 earned runs over his following 38 innings to complete the season. // After initially being drafted as a reliever, began the transition into more starting roles in May 2019. Made 33 appearances out of the bullene before making his first career start. // Initially drafted in the 2016 round of the 2018 draft by Pittsburgh out of Saint Mary's College of California // Only a part-time starter at Saint Mary's, made 11 starts in 38 career appearances. Played with 2021 NL Cy Young Award Winner Corbin Burnes during his freshman season at Saint Mary's.

XAVIE	'R A	100	RE						R	R/R 6'2		2019 (TEX)
	La	st Five G	ames	(^GS /	*GF)					Splits (With BO	N)
Date	Dec	IP(Pit)	R/ER		RK	BB	IR/S	s	Split			K/BB
5-31 v HBG	ND*	1.0(14)	0/0	0/0) 2	2/1	0/0		Hom	e .256	1	2
6-3 v HBG	ND*	2.0(42)	3/3	2/0) 3	/2	0/0)	Awa	y .167	1	1
6-6 @ ERI	ND	1.1(15)	0/0	0/0) 2	/0	1/0		VLH		0	2.3
6-11 @ ERI	ND	1.0(30)	0/0	0/0) (/3	0/0		vRH	.308	2	1.1
6-17 v RIC	ND	0.2(18)	2/2	1/*	1 2	/1	0/0		RISF	.300	1	0.8
	-				Career	Stats						
Yr	W-L	Sv/O/H	ERA	GP/S	S/F	Р	K/B	В	R/EF	R H/HF	R WHIP	HBP/WP
2017	0-0	2/2/0	3.60	12/0	/6 1	5.0	17/	8	8/6	15/0	1.53	2/3
2018	0-1	0/1/0	5.30	13/0	/6 1	B.2	21/1	10	12/1	1 20/2	1.61	1/4
2019	2-1	0/0/0	5.59	9/4	0 1	9.1	16/1	11	13/12	2 18/1	1.50	1/4
2021	2-4	0/0/3	5.97	21/3	3/7 3	7.2	50/2	25	29/2	5 27/7	1.38	4/5
2022	2-4	10/10/1	1.36	30/0	26 3	3.0	58/1	15	11/5	18/1	1.00	2/8
2023	0-0	0/1/0	7.20	13/0	/6 1	5.0	25/1	16	12/12	2 13/2	1.93	1/4
Career	6-10	12/14/4	4.61	98/7	/51 13	8.2	187/	85	85/7	1 111/1	3 1.41	11/28
					High	IS						
	IP	Н		R	ER	H	R	ł	K	BB	Pit	Stk
Casaan	2.0(2	2x) 5(1)	x) ·	4(1x)	4(1x)	1(2	2x)	3(-	4x)	3(3x)	42(1x)	26(1x)
Season	6-3			4-18	4-18	6-			-3′	6-11	6-3 ´	4-11
Career	4.0(4		x)	5(3x)	5(2x)	3(1	1x)	7(1x)	5(1x)	66(1x)	39(2x)
Galeel	5-2Ò-	21 7-15	-19 7	-20-21	7-20-21	7-20)-Ź1	5-1ª	4-21	7-25-21	5-26-21	5-26-21
		Scorele	ss Stre	eaks						Adv.	Stats	
Active									Str%	GB/FB	LD%	HR/FB
Longest	5.1		5/2-		1H, 5	BB, 7	K	15.	.6%	1.1	15.6%	0.2
Arsen	al:	4 S	eam/9	3-95	Chang	ge/80-	83	S	Slider/8	80-83		

Arsenai: 4 Seam/93-95 Change/80-83 Slider/80-83 Slider/80

R/R | 6'3" | 220 LBS | 3/9/1998

пооз	IU	NKU	Л					Di	RAFT - 2	9тн	ROUN	D 2019 (N	(IISSISSIPPI)
	La	st Five G	ames	(^GS /	*GF)					Sp	olits (V	Vith BO	N)
Date	Dec	IP(Pit)	R/ER	х` Н/Н	RÍ	K/BB	IR/S	S	Spli	t '	BAÀ	HR	΄ Κ/BB
5-20 v ALT	L^	4.0(75)	4/4	5/2	2	6/3	0/0)	Hom	е	.259	5	1.7
5-26 @ AKR		4.0(69)	2/2	4/*		7/2	0/0		Awa		.250	7	1.8
6-1 v HBG	ND^	4.0(81)	2/2	4/0		4/2	0/0		VLH		.276	6	1.3
6-7 @ ERI	W	3.0(63)	4/4	5/3		3/1	0/0		vRH		.233	6	2.3
6-13 v RIC	W	3.0(66)	1/1	3/0)	3/4	0/0)	RISE	>	.114	3	2
						er State							
Yr	W-L	Sv/O/H	ERA			IP	K/B		R/EF		H/HR	WHIP	HBP/WP
2019	4-0	0/0/1	1.42			31.2	39/1		5/5		19/1	1.01	0/0
2021	8-4	2/2/0	4.54			81.1	77/3		48/4		69/8	1.23	4/7
2022	10-5	0/0/0	4.49			100.1	108/-		53/5		93/10		4/5
2023	2-2	1/1/1	6.13			39.2	41/2		27/2		38/12		3/2
Career	24-11	3/3/2	4.38	70/3	4/7	253.0	265/1	09	133/1	<u>23 2</u>	<u>219/31</u>	1.30	11/14
						ighs							
	IP			R	ER		HR		K		BB	Pit	Stk
Season	4.0(7			4(3x)	4(3)		8(1x)		(1x)		1x)	81(1x)	47(1x)
ocason	6-1			6-7	6-7		6-7´		-26		-13	6-1	6-1
Career	5.2(1			6(4x)	6(4)		8(1x)		(1x)		3x)	86(1x)	54(1x)
Carcer	5-11-			<u>-21-22</u>	6-21-	22 6	-7-23	6-1	5-22			5-17-22	5-17-22
		Scorele	ss Str	eaks							Adv. S		
Active									Str%		B/FB	LD%	HR/FB
Longest								13	3.3%	1	.0	13.9%	0.3
4 Seam/	90-93	Ch	ange/7	78-81	Cu	rve/70	-73	;	Slider/	80-8	32	Cutte	r/83-86

One of two Poicles' minor league arms to thorn work 80 innings each of the past two seasons. // Fifth most innings, eighth most strikeouts and second most wins across the Orioles' system in 2022. // Struck out a career-high eight in four shutout, one-hit innings against Jersey Shore on June 15. Allowed only one earned run across his last 29.2 innings of the season, including four scoreless innings across two postseason outings. // Also spent 2019 in Aberdeen when it was the Single-A short season affiliate of the Orioles, before spenting 2020 in Single-A Delmarva. // Pitched in both a starting and relief role for three seasons at 01e Miss after growing up and attending high school in Oxford. Named a Freshman All-American in 2017, with a staff four 157 ERA. // Had a 20-strikeout complete game for Elmira in the Perfect Game Collegiate Baseball League in the summer of 2017.

KADE STROWD

R/R | 6'3" | 215 LBS | 9/13/1997

TRADE - 2020 (PIT)

R/R | 6'2" | 200 LBS | 9/17/1997 DRAFT - 12TH RD 2019 (WEST VIRGINIA)

	Last Five Games (^GS / *GF) Splits (With BOW)													
	La	st Five G				Splits (With BO	N)						
Date	Dec	IP(Pit)	R/ER			/BB	IR/	S	Spli	t BAÀ	HR	K/BB		
6-2 v HBG	W*	1.0(17)	0/0	0/0) :	2/1	0/0		Hom	e .319	2	1.2		
6-4 v HBG	ND	1.1(27)	3/3	2/0) .	1/1	0/0)	Awa	v .184	1	0.8		
6-9 @ ERI	W	2.0(30)	0/0	2/0) :	2/1	0/0		VLH	Á.286	2	0.8		
6-13 v RIC	Н	2.0(39)	0/0	1/0) 4	4/2	0/0)	vRH	P .233	1	1.5		
6-17 v RIC	W*	1.0(10)	0/0	0/0		0/0	0/0		RISI	.243	1	1.5		
					Career		5							
Yr	W-L	Sv/O/H	ERA	GP/S	S/F	IP	K/B	В	R/E	r h/hf	R WHIP	HBP/WP		
2019	2-0	3/3/1	0.00	13/1	/11 1	7.0	19/	7	1/0	11/0	1.06	0/3		
2021	0-3	1/3/4	8.05	21/1	/4 3	8.0	45/1	15	34/3	4 47/6	1.63	2/6		
2022	2-1	1/1/2	1.06	13/1		7.0	24/	6	6/2			1/1		
2023	3-1	0/0/2	6.95	15/0	/4 2	2.0	20/1	19	23/1	7 22/3	1.86	1/1		
Career	7-5	5/7/9	5.07	62/3	26 9	4.0	108/	47	64/5	3 90/1 ⁻	1 1.46	4/11		
					Hig	าร								
	IP			R	ER		HR		K	BB	Pit	Stk		
Season	3.0(1	x) 5(1	x) :	5(2x)	5(2x)	1	(3x)		2x)	2(5x)	42(1x)	25(1x)		
Season	4-1	8 5-3	3	5-18	5-18	5	-25	6-	-13	6-13	5-6	5-25		
Career	3.0(3			6(1x)	6(1x)		(1x)		1x)	3(3x)	57(1x)	41(1x)		
Career	4-18-			16-21	7-16-2	1 5-1	18-21	7-1	6-21	4-15-22	7-16-21	7-16-21		
	Scoreless Strea										Stats			
Active	5.0)	6/9-		3H, 3				Str%	GB/FB	LD%	HR/FB		
Longest	5.0 4/13-4				<u> </u>	3BB,	2K	9.	2%	2.2	15.6%	0.2		
Arsen	Arsenal: 4 Seam)		Cu	ve	SI	ider		

Arisettati. 4 Seatifi Charge Curve Silder 2023 Spring Training NRI – Allowed an earned run with four walks and two strikeouts in two-thrides of an inning against Detroit on 2726. // Limited to 17 regular season innings in 2022 due to injury. Placed on the IL on 5/21 after eight innings and just one earned run allowed to start the season for High-A Aberdeen. Sent on a rehab assignment on 8/12 to the FCL Onoles, before being sent back to Aberdeen four days later. Pitched 11 innings to close out the season for the fronBirds, including four innings of postseason action, which ended with him allowing three earned runs in the seventh inning of game three in the South Atlantic League Championship Series – a game the (ronBirds would lose 4-0. // Saw 2021 season end in late August, also due to injury in Aberdeen. His ERA and BAA were both a team worst for any pitcher with at least 20 innings. // Pitched for the IronBirds in 2019 as the A-SS affiliate for the Orioles in 2019. // Played three seasons for West Virginia – two as a full-time starter. His 36 career starts are eighth in school history.

PETER VAN LOON

R/R | 6'5" | 210 LBS | 2/18/1999 RAFT - 16TH ROUND 2021 (UC IRVINE)

r e i er			UU			Draft	- 16тн Rou	IND 2021	(UC IRVINE)		
	La	st Five G	ames	(^GS / *	GF)				Splits (\	Nith BO	N)
Date	Dec	IP(Pit)	R/ER			B IR	S	Spli	t BAÀ	HR	K/BB
5-24 @ AKR	Sv*	4.0(66)	0/0	1/0	6/2	2 0/	0	Hom	e .286	3	2.0
5-30 v HBG	ND^	3.1(74)	2/2	3/0			0	Awa		2	2.8
6-4 v HBG	L	0.2(35)	5/5	3/2			0	VLHI		4	2.8
6-10 @ ERI	ND^	3.2(73)	2/1	3/1	5/0			vRH		1	1.8
6-16 v RIC	W*	4.0(52)	0/0	1/0	7/1		0	RIS	.308	2	3.5
				(Career St	tats					
Yr	W-L	Sv/O/H	ERA	GP/S/	/F IP	K/E	3B	R/EF	r H/HR	WHIP	HBP/WP
2021	0-1	0/1/1	3.46	6/2/0) 13.	0 16	/0	5/5	11/1	0.85	0/1
2022	11-4	0/0/0	3.25	24/14	/3 88.	2 97/	32	37/3	2 80/7	1.26	7/2
2023	1-3	1/2/0	5.96				16	18/1		1.60	2/0
Career	12-8	1/3/1	3.82	40/21	/5 127	.1 150	/48	60/5	4 116/13	3 1.29	9/3
					Highs						
	IP	H		R	ER	HR		K	BB	Pit	Stk
Season	4.0(2			5(1x)	5(1x)	2(1x)		(1x)	4(1x)	74(1x)	45(1x)
000000	6-16			6-4	6-4	6-4		-16	5-30	5-30	6-10
Career	6.0(1			5(2x)	5(1x)	2(3x)		(1x)	4(2x)	87(1x)	55(1x)
Garcer	6-30-			5-4-23	6-4-23	6-4-23	5-1	9-22	5-30-23	9-1-22	6-30-22
		Scorele	ess Str	eaks					Adv.		
Active								Str%	GB/FB	LD%	HR/FB
Longest							15	5.7%	0.6	19.4%	0.2
Arsen	al:	4 5	Seam/S	93-97	Splitter	/84-87	;	Slider/	78-80	Cutte	r/86-88

Arsena: 4 Searn/93-9/ Splitter/94-8/ Slitter/74-80 Cutter/786-80 Cutter/786-80 Extrack by a line drive on his right forearm in his second inning of relief during his Double-A debut on 4/8. Did not pitch for three weeks, but never hit the LL // Most wins and tenth most innings across Orioles' system in 2022. // Pliched to a 0.96 ERA in the month of June, allowing just three runs across 26 innings, while striking out 32 compared to just 10 walks. Also held opponents to , 188 average in the month of June, allowing but three runs across 26 innings, while striking out 32 compared to just 10 walks. Also held opponents to , 188 average in the month of June. Was a part of a combined no-hitter with Daniel Loyd and Xavier Moore on June 18, where he started and contributed five scoreless frames. Went four or more scoreless innings, seven times on the season. Started two postseason contests for the IronBirds, allowing a single run over nine innings, including going four scoreless frames in the South Atlantic League Championship Series. // Pitched two seasons at UC Irvine, where he posted a 4.03 career ERA in 19 appearances (18 starts) across 96 innings. // Transferred to UC Irvine in 2020 after spending two seasons at one College, pitching 26 games (22 starts) with an ERA of 2.19, striking out 133 batters and walking just 33 in 119 innings. // Pitched sparingly at California High School in San Ramon and entered college with a mid-80s fastball before truly developing his game at Ohlone. // Oldest of six siblings.

UNISTAN DATU

BATTING INFORMATION

QUALIFIED BATTING LEADERS

Player	AVG	Player	HR	Player	RBI	Player	SB	Player	OPS
Cesar Prieto	.358	Heston Kjerstad	11	Coby Mayo	34	Billy Čook	11	Coby Mayo	.976
Heston Kjerstad	.310	Coby Mayo	11	Cesar Prieto	29	Donta' Williams	9	Heston Kjerstad	.959
Coby Mayo	.291	Billy Cook	6	John Rhodes	28	John Rhodes	6	Cesar Prieto	.871
John Rhodes	.253	Zach Watson	6	Billy Cook	27	Zach Watson	6	John Rhodes	.778
Billy Cook	.237	TT Bowens	4	Donta' Williams	25	Cesar Prieto	5	Billy Cook	.705
Player	2B	Player	3B	Player	XBH	Player	K	Player	BB
Coby Mayo	21	Heston Kjerstad	3	Coby Mayo	34	Coby Mayo	68	Coby Mayo	37
Billy Cook	11	John Rhodes	3	Heston Kjerstad	24	John Rhodes	60	John Rhodes	24
Cesar Prieto	11	Coby Mayo	2	Billy Cook	18	Billy Cook	57	Donta' Williams	24
John Rhodes	11	Billy Cook	1	John Rhodes	18	Donta' Williams	51	Billy Cook	17
Heston Kjerstad	10	Cesar Prieto	1	Cesar Prieto	16	Anthony Servideo	49	Heston Kjerstad	15

BATTERS THIS S	ATTERS THIS SERIES												
Player	GP	H-AB	HR	RBI	R	K/BB	SB-CS	LOB					
TT Bowens	5	2-16	1	1	1	7/2	0-0	9					
Billy Cook	6	8-21	2	4	3	5/0	4-0	9					
Shayne Fontana	5	3-15	0	0	1	3/2	1-1	4					
Coby Mayo	6	8-20	3	8	4	7/3	1-0	5					
Cesar Prieto	5	6-19	0	1	2	3/0	0-1	8					
John Rhodes	5	3-16	0	1	3	7/3	1-0	6					
Ramon Rodriguez	3	1-8	0	0	1	1/1	0-0	3					
Joseph Rosa	5	1-15	0	1	1	7/1	0-0	4					
Anthony Servideo	4	4-12	0	0	1	4/1	0-0	3					
Tim Śusnara	3	0-8	0	0	1	0/2	0-0	7					
Zach Watson	4	4-13	0	3	2	1/2	1-0	5					
Donta' Williams	4	1-8	1	2	1	2/1	2-1	3					

GAMES BY LINEUP POSITION (OPS)

MULTI-HIT G MULTI-RBI G HOME RUN TRACKER

Player	1st	2nd	3rd	4th	5th	6th	7th	8th	9th	2	3	4+ T	ot	2	3	4+	Tot	Solo	2R	3R	GS	Tot	GA 1	ïe Last
Isaac Bellony						2 (.661)	1 (1.000)			2		:	2				0					0		
TT Bowens				3 (.595)	6 (.527)	5 (.814)	8 (1.215)	2 (.900)	1 (.000)	3	2	!	5	1	1		2	3	1			4	1	6/15 v RIC
Billy Cook	6 (.507)			6 (.898)	5 (.573)	11 (.811)	15 (.704)	6 (.890)	4 (.321)	9	1	1	0	3	4		7	1	4	1		6	2	1 6/14 v RIC
Randy Florentino					1 (.000)	1 (1.000)	2 (.167)	6 (.581)	11 (.188)		1						0					0		
Shayne Fontana			1 (.000)	3 (1.217)	9 (.704)		2 (.873)	2 (1.167)		5		!	5		3		3	1	1			2	1	6/10 @ ERI
Maverick Handley						2 (.425)	1 (1.666)		1 (1.250)	1				1			1		1			1	1	6/6 @ ERI
Hudson Haskin			3 (.398)	2 (1.223)						1	1	:	2	1			1					0		
Heston Kjerstad	22 (.853)	17 (1.116)	7 (.922)							12	4	1	6	3	1		4	11				11	4	1 6/2 v HBG
Mark Kolozsvary			1 (.750)	1 (.500)	3 (.705)							(1			1		1			1		1 5/16 v ALT
Gilbert Lara					1 (1.750)	1 (.000)	4 (.867)	2 (.250)	8 (.452)	4	1	!	5	2	1		3			1		1	1	5/7 v ERI
Coby Mayo	1 (.400)	43 (1.015)	14 (.952)	1 (.200)						13	6	1	9	5	3	1	9	7	4			11	6	6/17 v RIC
Connor Pavolony								4 (.250)	1 (.000)			(0					0		
Erison Placencia								1 (.500)	1 (.333)			(0					0		
Cesar Prieto	16 (.781)	2 (.429)	27 (.931)	11 (.899)				1 (1.000)		12	8	2 2	2	2	2	2	6	2	1		1	4	2	5/18 v ALT
John Rhodes			6 (.762)	20 (.915)	18 (.606)	3 (.899)				8	3	1	1	6	1		7	1	3			4	2	1 6/8 @ ERI
Ramon Rodriguez			1 (2.083)	1 (2.333)	3 (.091)		4 (.393)	6 (.713)	4 (.583)	2	1	;	3				0					0		
Noelberth Romero				1 (.000)			3 (.350)	2 (.286)	14 (.439)	1							0	1				1		5/13 @ HBG
Joseph Rosa	10 (.714)								1 (2.000)	1	1	:	2		1		1	1	1			2	1	6/8 @ ERI
Anthony Servideo						1 (.000)	4 (.364)	11 (.883)	12 (.312)	5	1	(6	1			1					0		
Tim Susnara							1 (.000)	7 (.390)	7 (.592)	1				1			1	1				1		6/3 v HBG
Jacob Teter				1 (1.000)		3 (.666)	9 (.268)	9 (.531)	1 (.500)	3		;	3				0					0		
Zach Watson	5 (.768)		1 (.250)	10 (.696)	6 (.969)	9 (.321)	4 (1.257)	2 (.334)	1 (1.250)	8		1	3	3	3	1	7	2	4			6	2	6/9 @ ERI
Donta' Williams	1 (.000)			3 (1.042)	10 (.647)	24 (.636)	4 (.795)	3 (.523)		2	2	4	1	2	3	1	6	1	1	1		3	1	1 6/16 v RIC
Team Totals										93	32	2 12	27	32	23	5	60	32	22	3	1	58	24	5

FIFI DING STATISTICS

	LF									CF										RF				
Name John Rhodes Donta' Williams Zach Watson Billy Cook Shayne Fontana Heston Kjerstad Isaac Bellony Noelberth Romero TT Bowens Hudson Haskin		GS 24 9 8 7 5 3 2 1 1 1	A 4 0 1 1 0 1 0 0 0 0	E 1 0 0 0 1 0 0 0 0 0	Fld% .974 1.000 1.000 1.000 1.000 .857 1.000 .000 1.000 1.000			S	Name Donta' Williams Zach Watson Billy Cook thayne Fontana Hudson Haskin	29	19	A 0 1 1 0 0	E 2 1 0 0	Fld% .969 .981 1.000 1.000 1.000					Name Billy Cook Heston Kjerstad John Rhodes Zach Watson Hudson Haskin Donta' Williams Shayne Fontana TT Bowens	21	GS 21 17 15 3 2 1 1 1	A 4 0 0 0 0 0 0 0	E 2 0 0 0 0 0 0	Fld% .939 1.000 1.000 1.000 1.000 1.000 1.000
					Name Anthony Servid Cesar Prieto Gilbert Lara Joseph Rosa Noelberth Rome	eo 1 1 1	G GS 9 19 8 18 6 16 8 8 0	7 3	E Fld% 3 .946 3 .950 4 .938 0 1.000 0 .000			Ar	Ces elbe Bil nthor	Name ar Prieto rth Rome ly Cook ny Servide ph Rosa	ero leo	23 18	GS DF 23 10 17 8 10 1 9 7 2 1) 3	Fld% .973 .909 .939 .971 1.000					

	3B				
Name	G	GS	DP	Е	Fld%
Coby Mayo	49	49	7	10	.906
Cesar Prieto	12	11	1	0	1.000
Noelberth Romero	1	1	0	0	1.000

	2B				
Name	G	GS	DP	E	Fld%
Cesar Prieto	23	23	10	3	.973
Noelberth Romero	18	17	8	6	.909
Billy Cook	11	10	1	3	.939
Anthony Servideo	9	9	7	1	.971
Joseph Rosa	2	2	1	0	1.000

	1B				
Name	G	GS	DP	Е	Fld%
Jacob Teter	20	19	13	1	.993
TT Bowens	19	19	7	1	.992
Heston Kjerstad	16	15	12	4	.965
Shayne Fontana	4	4	3	0	1.000
Coby Mayo	4	4	1	0	1.000
Shayne Fontana	4	4 4	3	0	

С													
Name	G	GS	SB	CS	SB%	PB	Е	Fld%	ERA	CI			
Randy Florentino	20	17	27	3	.900	2	3	.985	6.19	0			
Ramon Rodriguez	18	17	15	3	.833	1	1	.994	3.69	0			
Tim Susnara	15	15	10	0	1.000	2	1	.994	3.78	0			
Connor Pavolony	5	5	3	3	.500	1	0	1.000	2.51	0			
Mark Kolozsvary	4	4	4	1	.800	0	0	1.000	2.78	0			
Maverick Handley	3	3	0	2	.000	0	0	1.000	3.60	0			

BATTING INFORMATION

R/R | 6'4" | 235 LBS | 5/27/1998 **TT BOWENS** NDFA 2020 (CENTRAL CONNECTICUT STATE) Last Five Games Splits (With BOW) RBI 0 Split H-AB HR AVG .280 K/BB RR SB 6-13 v RIC 0-4 0 2 0 0 Home 2.6 6-14 v RIC 6-15 v RIC 0-1 0 0 0 Away .212 1.7 0 0 6-16 v RIC 6-17 v RIC 0-3 VRHP .281 1.8 3.3 Caree State RBI 55 45 G AV/G HR OPS 2B BB SB Yr R K 93 106 18 .781 .768 202′ 17 20 .244 .248 34 66 43 2022 51 126 2023 30 .242 5 10 .817 16 36 14 0 8 Caree 246 30 110 45 128 276 Adv. Stats Pull% 44 Highs HR 44.4% RBI BB SB 3(2x) 5-23 4(2x) 3(2x) 5-18 4(1x) 1(5x) 6-15 1(30x) 3(1x) 6-13 4(3x) 2(2x) 6-6 3(3x) 0(30x) 6-17 2(1x) Oppo% SwStr% GB/FB 30.2% 17.7% 1.1 Season Career 4-8-2 6-15-23 5-19-27-24-8-4-2' Pit/PA 3.8 Streaks Active Hitting On -R 6/15 6/17 0-4 12-28 0-7 5/16-5/25 5/16-5/23 11-21 +6 +8 Longest 6/11-6/14 6/15 0-3-3 0-8 Quick Hit:

Began the season on the Bowie Injured List, and made his season debut with High-AAberdeen on a rehab assignment, going 3-for-16 at the plate with a home run and three RBI. // Entered 2023 with a career. 325 average against left-handed pitching. // Had the third-most triples and fourth-most strikeouts across the Orioles system in 2022. // Went 4-for-8 with a home run and four runs batted in last postseason after winning the first-half tille with High-AAberdeen. // Began 2021 season in Single-A Delmarva, where he slashed 237i.320 /466 in 64 games, with 13 home runs and 46 runs batted in. Made debut for Aberdeen on August 7, before returning to Delmarva for a week, then joining Aberdeen for the remainder of the season on August 7, before returning to Delmarva for a week, then joining Aberdeen for the remainder of the season on August 7, before returning to Gromer micro league hitting coach Ryan Fuller in months leading up to his draft selection. //Played collegiately as Conference league hitting coach Ryan Fuller in months leading up to his draft selection. //Played collegiately at Central Connecticut State, where he was part of two conference championship teams, coming back from ACL tears in both leag. / Named top pro prospect in the New England Collegiate Baseball League in 2019, where he set a league record with 53 runs batted in, and led the league with 16 home runs.

BILLY	BILLY COOK R/R 6'1" 200 LBS 1/7/1999 DRAFT - 10TH RD 2021 (PEPPERDINE)												
		Last Five C	Games				Sp	lits (With	BOW	/)			
Date	H-A	B RBI	HR	K	BB	SB	Split	AÙG	HR	K/BB			
6-14 v RIC	2-3	3 1	1	1	0	1	Home	.260	6	3.1			
6-14 v RIC	; 1-2	2 0	0	1	0	0	Away	.211	0	3.7			
6-15 v RIC	; 1-4	1	0	2	0	2	VLHÝ	.204	2	2.6			
6-16 v RIC			0	1	0	0	VRHP	.248	4	3.7			
6-17 v RIC	2-5	5 0	0	0	0	1	RISP	.298	4	3.1			
			(Career	r Stats								
Yr	G	AVG	HR	RBI	OPS	5 2B	R	K	BB	SB			
2021	29		6	29	.819	8	20	41	9	10			
2022	112	2 .221	15	65	.720) 21	49	139	34	25			
2023	54	.237	6	27	.705	5 11	29	57	17	11			
Career	195	5 .232	27	121	.732	2 40	98	237	60	46			
			Highs					Ad	v. Sta				
	н	RBI	HR		K	BB	SB	Pull%	3	37.3%			
Season	3(1x)	3(3x)	1(6x)	3(4x)	2(1x)	2(1x)	Oppo%	5 2	29.1%			
Season	Ś-7	5-7	6-14		-11	5-17	6-15	SwStr%		12.6%			
Career	4(1x)	9(1x)	3(1x)		6x)	2(7x)	2(6x)	GB/FB		0.6			
Career	9-4-21	9-4-21	9-4-21	5-2	1-22	5-17-23	6-15-23	Pit/PA		3.9			
Streaks		Hitt						-Base					
Active	+1	6/17-		2-5		+1	6/17-		2-5				
Longest	+9	6/6-6/15		2-35		+9	6/6-6/15		12-35				
Longest	-5	4/15-4/20	0)-16		-3	4/23-4/25		0-12				
				Quid	2 L1i+-								

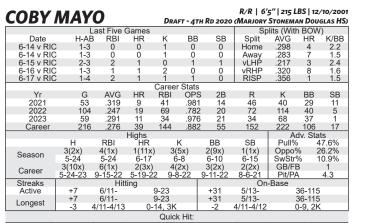
Quick Hit:

Quick Hit: Finished with the second-most triples, fourth-most stolen bases, and sixth most strikeouts across the Orioles' system in 2022. Also finished with the seventh-most extra-base hits, eighth-most home runs and RBI, and ninth-most doubles, all with the seventh-most games played across the system. // Had best month of the season in August, where he hit. 305 with five home runs, 21 RBI, seven stolen bases, and a .977 OPS. // Hit.233 (5-for-19) with a double, four RBI and three stolen bases in postseason action with High-A Aberdeen. // Began 2021 season with seven games in the Florida Complex League before being promoted to Single-A Delmarva on August 17. Batted .258 for the Shorebirds across 22 games with six home runs, 25 RBI and seven steals. Had a historic three home run, nine RBI performance, which included two grand siams, for the Shorebirds on September 4, 2021, against the Carolina Mudcats. // Regular starter all four years at Pepperdine, where he finished ninth in program history with 26 home runs, including a conference-leading 17 as a senior in 2021. Had a three-home run performance on May 22 against BYU.

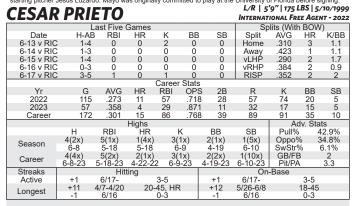
SHAY	NE FC	DNTA	NA		D	RAFT - 22	L/L RD ROUND			/21/1997 VFRSITY)					
		ast Five (lits (With							
Date	H-AE		HR	К	BB	SB	Split	AVG	HR	K/BB					
6-13 v RIC	: 1-3	0	0	1	1	1	Home	.214	0	0.6					
6-14 v RIC		0	0	1	0	0	Away	.300	2	3					
6-14 v RIC		0	0	1	0	0	VLHP	.353	1	2.5					
6-16 v RIC		0	0	0	0	0	VRHP	.220	1	0.8					
6-17 v RIC	: 1-3	0	0	0	1	0	RISP	.333	0	0.7					
					r Stats										
	Yr G AVG HR RBI OPS 2B R K BB SB 2019 51 275 2 19 780 8 34 33 21 15														
2019	51	.275	2	19	.780		34	33	21	15					
2021	96	.227	8	37	.717		54	99	53	6					
2022	72	.247	10	39	.783		42	81	39	5					
2023	49	.261	4	26	.786		23	34	22	12					
Career	268		24	121	.759	9 40	153	247	135	38					
			Highs						dv. Sta						
	Н	RBI	HR		K	BB	SB	Pull%		9.6%					
Season	2(11x)	3(6x)	1(4x)		5x)	2(2x)	2(1x)	Oppo?		3.6%					
ocason	6-10	6-10	6-10		6-4	6-1	5-9	SwStr		7.9%					
Career	4(1x)	5(1x)	2(1x)		12x)	3(3x)	2(4x)	GB/FI		1.3					
-	6-6-21	7-2-22	7-2-22	7-2	4-22	4-27-22	5-9-23	Pit/PA	<u>م</u>	3.8					
Streaks		Hitt						-Base							
Active	+2	6/14-		2-6		+2	6/14-		2-6						
Longest	+5	6/7-6/13		-22		+6	6/6-6/13		8-26						
Longoot	-3	4/13-6/6	0	-10		-2	6/14-		0-6						

Quick Hit:

Quick Hit: Made 2023 season debut on 4/1 for Triple-A Norolko kefore joining Bowie. // Played for RA12 in the 2022-23 Puerto Rican Winter League. Hit 222 in 18 games. // Played between four different levels in 2022, starting in Bowie for the first two months of the season, where he hit. 294 with four home runs, before missing 45 games on the IL after fracturing his wrist making a leaping catch in center field. Had a successful rehab stint from late june to early July between the FCL Orioles and High-AAberdeen, then rejoined Bowie for 14 games before being promoted to Norfolk at the beginning of August, Returned to the injured list on 8/30 through the remainder of the season for the Tides. // 6 triples in 2021 were tied for the most in the Orioles organization. Began 2021 with 76 games in Aberdeen before promotion to Bowie on 8/10. Hit Just. 158 in 20 games for the Baysox, but three of his nine hits were home runs. // Sported an .87 OPS in home games, but just a.582 mark in road games. // Played 17 games for Low-A Delmarva in 2019, as well as 19 games for Short-Season Aberdeen, and 15 games for the GCL Orioles. // Began collegiate career at Kean University as a freshman, before joining County College of Morris his sophomore year, and spending his final two years at Lynn University.



Guick Hit: Go for 18 with 3 doubles for the Orioles in 2023 Spring Training, including multiple balls with an exit velo above 109 mph – one of only two Orioles to do so on record this spring, // Enters 2023 season as the 10th overall Orioles prospect and the No. 9 third base prospect in baseball, per MLB Projenia // Finished 2022 tied for the third-most home runs across the Orioles' system, along with the sixth-most RBI and the eighth-most XBH, despite missing 36 games. Also had the system's eighth-beest slugging percentage last season. 17 errors were fifth-most in the Orioles' system. His 7 errors for Bowie were third-most on the Baysox. // Promoted to Bowie on 6/28, but only featured in three games before being put on the IL on 7/11 through 80/9 due to back spasms. Had a career-high 6 RBI against Akron on 9/15 – had two hits on the night, including a grand slam. // Began the season with High-A Aberdeen, Isashing .250/320/479 in 63 games with 13 home runs and 42 RBI. Half of his hits (32 of 64) were for extra bases. // Split time in 2021 between the FCL Orioles and Single-A Delmarva. Earned promotion to the Shorebirds on 8/17 after hitting .329 in 26 games between the FCCL Orioles and Single A Delmarva. Earned promotion to Delmarva, finding his power swing with 14 XBH and 26 RBI offa .311 average. // Attended Majory Stoneman Douglas HS in Florida, the same school that three-time All-Star Antony Rizzo attended, in addition to Marlins starting pitcher Jesus Luzardo. Mayo was originally committed to play at the University of Florida before signing. *L* (150° 1175 LBSI 51 5/070/990)



Enters the 2023 season as the No. 18 overall prospect in the Orioles' system, per MLB Pipeline. // 2023 NRI – 3-for-14 in game action. // Hit .189 in 10 games for Scottsdale in the 2022 Arizona Fall League, with five of his ten hits being for extra bases. // Tenth in Orioles' system in overall average and fifth in doubles. // 22 doubles for Bowie was third-highest total on Baysox in 2022. // Hit. 221 overall vs LHP and. 285 vs RHP. // Spent nine days on the injured List in early May with a Grade 1 Hamstring Sprain. // 2022 was his professional season in America. Opened the year with High-A Aberdeen, and slashed. 340/.381/.619 with seven home runs and 20 RBI in 25 games. Finished his stint in High-A Aberdeen, and slashed. 340/.381/.619 with seven home runs and 20 RBI in 25 games. Finished his stint in High-A with a 10-game hit streak. Upon promotion, saw his average drop each of his four months in Bowie starting in June, going from. 281 to hitting. 163 in September, but maintained steady power numbers, despite being heralded as more of a contact hitter prior to signing with the Orioles. // Played for parts of four seasons in the Cuban National Series, the primary professional league in the country. He played most of his career with Elefantes de Clenfuegos in his hometown. In his complete foreign career, he slashed .370/.433/.520 with 11 home runs and 29.21, when the Cuban National Team arrived in Miami to complete the 2021 of ymaps. Beaseball Qualifiers. // Upon arriving in the United States, trained with 10-year MLB vet Andres Blanco as a fielding coach.

RAMON RODRIGUEZ MILB FA - 2021 Splits (With BOW) Last Five Game Split Home AVG .270 H-AR RRI HR BB SP HR K/BB Date 6-10 v DE 6-11 v DE 0 0.6 0 0 0 0 0 0 0 0 Away vLHP 6-13 v RIC 0 0 0.2 1 - 30 444 139 6-14 v RIC Č Õ VRHP č 0 0 16 v RIC 0-3 RISI 0.3 Career RBI Stats OPS HR SB G AVG 2B R BB .000 .315 .230 2016 2017 .000 .837 02 0 24 26 16 29 27 0 10 0 0 0 8 9 9 10 0 17 22 11 20 32 70 2018 2019 582 30 22 12 0 36 54 63 .283 .253 .253 .272 25 39 27 0 3 791 688 5 3 2022 26 .676 5 15 2023 24 247 0 Δ 652 10 Career 280 .262 46 103 146 14 126 .686 8 Adv. Stats Highs Pull% 30.3% BB SB RB HR 3(1x) 5-5 2(1x) 4-14 3(2x) 1(1x) 4-25 2(1x) Oppo% SwStr% 2(1x) 6-11 0(24x) 2(2x) 4-16 42 4% Season 6-16 2(1x) 6.9% SwStr% GB/FB 4(1x) 1.6 4(.... 7-9-22 Hittir 4(3x) 3(2x) Career 7-2-18 7-24-21 9-3-21 -26-18 <u>5-10-22</u> Pit/PA 3.5 $\frac{22}{0n}$ Streaks -2 +2 6/14 -2 6/14-4/25-5/3 Active 5/5-5/9 4-10 5-6 +4 Longest 4/14-4/16 0-7 6/14-0-5 Quick Hit:

Curick Hit: Stats overall for the Baysox: 5-for-24, 3 doubles, RBI // 2023 Spring Training NRI – 1-for-3 at the plate in Grapefruit League action. // Participated in the Puerto Rican Winter League for the second straight season in 2022-23. Hit J48 in 26 games en route to a league championship with Indios de Mayaguez. // Had a brief stint in Triple-A Norfolk in the beginning of September, going 10-for-17 with a home run and 6 RBI in five games, but ended 2022 with a two-game came on Bowie, where he hit a pair of doubles in seven at-bats. Began the season with High-A Aberdeen, slashing .257/.320/.361 in 31 games, hitting one home run and collegate the season with Jugh-Aberdeen, slashing .257/.320/.361 in 31 games, hitting one home run and collegate the season with Jugh-Aberdeen, slashing .257/.320/.361 in 31 games, hitting one home run and collegate the season with Angeles Dodgers in the 30th round of the 2016 draft from the Mether Rice Baseball Academy, the same academy as Carlos Correa. // Has not played in more than 70 games in a single season in his career.

R/R | 6'0" | 210 LBS | 10/30/1998

BATTING INFORMATION

JOSEPH ROSA

MILB FREE AGENT - 2023 Splits (With BOW) Last Five Games Date 6-13 v RIC 6-14 v RIC 6-14 v RIC K/BB H-AB RBI HR BB SB Split AÙG .067 .346 .125 0-4 0 0 Home 0 0 0 0 0-3 0-3 0 0 000 Away vLHP 0 0 6-16 v RIC 6-17 v RIC 0-4 320 167 0 0 0 3 RISE Caree RBI Stats OPS G AVG HR 2B R BB SB Yr 2015 2016 2017 69 47 54 114 .789 .789 .835 .584 10 7 17 63 19 35 61 .310 .305 02 20 24 36 29 9 21 12 31 49 117 .276 .217 28 22 6 6 27 46 20 2018 752 770 805 2019 2021 118 .271 47 26 20 60 51 98 50 90 9 43 86 38 22 23 515 302 28 2 29 6 Caree 267 194 93 302 445 205 90 Highs HF Stats 60.7% Adv SB 1(1x) 6-1 RB K 3(2x) BB Pull% 3(2x) 2(1x) 6-8 3(1x) 6-8 2(1x) 6-8 Oppo% SwStr% 18.0% Season **6-8** 6-1311.5% 4(1x) 6-15-18 GB/FB Pit/PA 4(1x) 4(1x) 2(1x) 3(5x) 4(1x) 1.5 Career 8-13-16 7-15-16 6-8-23 7-11-21 7-4-15 4 Hitting Streaks On -Base 6/17 6/17 Active +1 1_1 +11-1 6/6-6/11 6/13-6/16 9-27 0-14 6/6-6/13 6/14-6/16 +6 Longest -4 0-10

Quick Hit:

S/R | 5'10" | 165 LBS | 3/6/1997

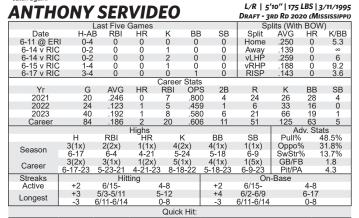
 Quick Hit:

 Began 2023 season in Triple-A Norfolk, where he had six multi-hit games in his first 12 contests, including six doubles. If Signed by the Drioles on 5/24, after playing for two separate sides in the independent Mexican League (Olmecas de Tabasco and Mariachis de Guadalara) through April and Mary Hit a combined 269 with a pair of home runs in 23 Mexican League contests. If Played for Leones del Escogido in 2022-23 Dominican Winter League, atongside current Delmarva Shorebirds skipper Felipe Rojas, Jr., who was on the coaching staff, Hi. 1171 hit 308 in 123 Mexican League contests. If Played for Leones del Escogido in 2022-23 Dominican Winter League, atongside current Delmarva Shorebirds skipper Felipe Rojas, Jr., who was on the coaching staff, Hi. 1171 hit 308 in 124 Mexican 2420 Sominican Spent majority of 2021 with High-A Everth (2012) seasons as a member of the Seattle Mariners organization. Spent majority of 2021 with High-A Everth, thiting 254 in 88 games with 20 doubles and 22 stolen bases, before Interising final five games of the season with Triple-A Tacoma and electing free agency. I/ Spit 2019 season between Full-A West Virginia (268 average in 80 games with 15 doubles) and Advanced-A Modesto (277 average in 38 games). Who spent all of 2018 season in Full-A Clinton. If Bounced between four levels in 2017, spending most of the season with Short-A Everett (266 average in 44 games), but also appeared at the Full-A. Double-A, and Triple-A Hevels. I/ Hit 305 in 43 games for the AZL Mariners in 2016 with 12 stolen bases. If do games for the Dominican Summer League Mariners in 2015. // Institus/ signed by 2014 season a international free agency.

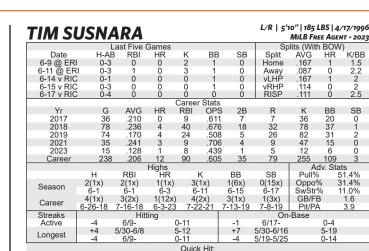
 Was born in New York City but grew up in the Dominican Republic after age severe.
 R f do 27 loco LBS1 8/15/2000

			giewap	ii uio i	Dominio			0" 200 LE	BS 8/	15/2000					
JOHN	RHO	DES						3RD RD 20							
		Last Five C	ames					lits (With							
Date	H-A		HR	Κ	BB	SB	Split	AVG	HR	K/BB					
6-13 v RIC			0	1	1	0	Home	.272	1	2.5					
6-14 v RIC	; 0-3	0	0	1	0	0	Awav	.231	3	2.4					
6-15 v RIC	2-3	1	0	1	1	1	VLHÝ	.292	2	2.2					
6-16 v RIC	; 1-3	0	0	1	0	0	VRHP	.238	2	2.6					
6-17 v RIC	; 0-4	0	0	3	1	0	RISP	.288	0	0.9					
			(Caree	er Stats										
Yr	Career Stats Yr G AVG HR RBI OPS 2B R K BB SB 2021 29 259 2 23 702 4 23 19 12 6														
2021	29		2	23	.702	2 4	23	19	12	6					
2022	83		5	44	.737		55	72	47	16					
2023	47		4	28	.778		29	60	24	6					
Career	159		11	95	.743	3 33	107	151	83	28					
			Highs						v. Sta						
	Н	RBI	HR		K	BB	SB	Pull%		7.7%					
Season	3(3x)	3(1x)	1(4x)		(1x)	2(2x)	2(1x)	Oppo%		28.8%					
ocason	6-10	4-14	6-8		-21	5-26	6-11	SwStr%		3.4%					
Career	_4(1x)	5(1x)	1(11x)		(1x)	_3(1x)	2(6x)	GB/FB		1					
-	7-31-22	8-19-21	6-8-23	4-2	21-23	5-13-22	6-11-23	Pit/PA		4					
Streaks		Hitt	ing					-Base	0.40						
Active	-1	6/17-		0-4		+3	6/16-		3-10						
Longest	+6	5/18-5/24		-23		+29	4/27-6/13		0-105						
3	-4	4/19-4/23	0)-15		-3	4/20-		0-12						
				Quic	k Hit:										

Quick Hit: Hit the Injured List over the first half of May after falling a ball off of his thigh. // Ranked as the No. 21 overall prospect in the Orioles' system entering the 2023 season, per MLB Pipeline. // Went 17-for-90 (189) with 9 RBI tor the Baysox in 25 games to close last season. First Double-A hit was an RBI triple. // Promoted from High-A Aberdeen haed of August after slashing. 259/389/428 in 58 games, hitting five homer uns, 35 RBI, and going 16-for-16 in stolen base attempts. // Roommates with Colton Cowser at High-A Aberdeen, nevealed to Orioles reporters that Cowser was taking up the entire kitchen table while constructing a Lego Millenium Flacton from Star Wars. // Spent two seasons at the University of Kentucky, and slashed. 294/4177.548 in 69 games with 12 home runs and 55 RBI. // Was eligible for the draft after just two collegiate seasons when MLB moved the 2021 Draft from June to July, allowing his birthday to come before the 8/27 cutoff point. // National Co-Freshman of the Yeagain.



Began season in Single-A Delmarva. // Last season, was promoted to Delmarva on 6/21/22 but was placed on injured list after just nine Single-A games on 7/16 with a groin strain. Activated on 8/9 but spent remainder of season with FCL Croices. // Spent all of 2021 with Single-A Delmarva but was limited to 20 games after being placed on the 7-day injured list on 6/5 and transferred to the 60-day injured list on 7/28 after being placed on the 7-day injured list on 6/5 and transferred to the 60-day injured list on 7/28 after aving sports hernia surgery - ending his season. // Drafted by the Orioles out of 00e Miss, where he was two-year collegiate teammates with Baysox pitcher Houston Roth. 2020 Second Team AlI-American after ranking top-10 nationally with 24 walks (2nd) and a. 575 on-base percentage (9th). 2018 SEC AlI-Freshman Team selection. // Played on 2019 Hyannis Harbor Hawks in the Cape Cod Collegiate Summer League with fellow Orioles prospect Jordan Westburg. // Grandfather, Curt Blefary, had 8-year NLB career that included a 1965 AL Rookie of the Year award and 1966 World Series championship with the Baltimore Orioles.



First game caught in Orioles organization (and first game caught since 2021) was Bowie's 12th no-hitter. // Had not played in MiLB since a stint with the Cubs organization, when he was signed in June of 2021 as a minor league free agent and finished out the season at Double-A Tennessee. Committed three errors and allowed five passed balls in 30 games, while catching 11 of 42 attempted steals against him. // Prior to signing with Chicago, spent three seasons with the Diamondbacks organization from 2017-2019. // Split time between Advanced-A Visalia and Full-A Kane County in 2019, hitting .172 with four home runs and 20 RBI in 61 Advanced-A contests. // Spent all of 2018 with Full-A Kane County and 2017 with Short A-Hilbsbor. // Originally drafted by Arzona in th 8th round of the 2017 draft out of Oregon. // Started the majority of his three seasons for the Ducks with a .248 career average with 25 doubles, seven home runs, and a .346 on-base percentage. // Was drafted in the 34th round of the 2014 draft by the San Francisco Giants, but elected to attend Oregon.

ZACH WATSON

R/R | 6'0" | 160 LBS | 6/25/1997 DRAFT - 3RD RD 2019 (LSU)

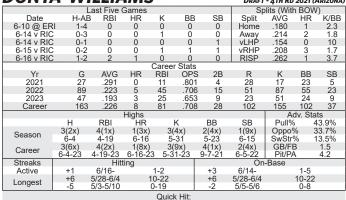
		Last Five C	Sames				Sp	lits (With	BOW	/)	
Date	H-A	B RBI	HR	K	BB	SB	Split	AÙG	HR	΄ Κ/BB	
6-11 @ ER	RI 0-4		0	3	0	0	Home	.205	3	2.8	
6-13 v RIC) 1-3	2	0	0	1	1	Away	.262	3	5.6	
6-14 v RIC) 1-3	0	0	0	0	0	VLHÝ	.146	1	4.6	
6-15 v RIC			0	1	0	0	VRHP	.268	5	3.2	
6-17 v RIC	2 1-4	0	0	0	1	0	RISP	.216	1	6	
			(Caree	r Stats	5					
Yr	G	AVG	HR	RBI	OPS	S 2B	R	K	BB	SB	
2019	36	.224	5	17	.726		26	30	10	5	
2021	105	5 .248	21	66	.762	2 17	63	122	22	24	
2022	95	.199	8	32	.57		40	123	20	5	
2023	38		6	23	.720		19	37	10	6	
Career	274	.226	40	138	.689	9 46	148	312	62	40	
			Highs						v. Sta		
	н	RBI	THR		K	BB	SB	Pull%	6	50.6%	
Season	2(8x)	4(1x)	2(1x)	3((2x)	1(10x)	1(6x)	Oppo%	, 1	18.3%	
Jeason	6-9	6-9	6-9		-11	6-17	6-13	SwStr%		15.2%	
Career	3(9x)	6(1x)	2(3x)		18x)	2(2x)	3(1x)	GB/FB		0.9	
Career	9-15-22	8-31-22	6-9-23	6-1	1-23	5-21-22	7-7-21	Pit/PA		3.5	
Streaks		Hitti						-Base			
Active	+4	6/13-		I-13		+4	6/13-		4-13		
Longest	+6	4/18-4/26		3, HR	2	+7					
Longest	-4	5/13-5-17	()-11		-2	6/10-6/11		0-9		
		Durials Little O	40/ I/ D	- 4 - 1	0000	050/ 4					

Quick Hit: 34% K Rate in 2022, 25% so far in 2023

Quick Hit: 34% K Rate in 2022, 25% so far in 2023 Second-most strikeouts on the Baysox and the eighth-most across the Orioles' system in 2022. // Hit a season-high. 290 in the month of September to close the season and hit. 269 with a .333 OBP against left-handed pitching, versus a .186 average and .235 OBP vs right-handers. // Had a brief IL stirt In late Maylearly June and a brief developmental list stirt from 8/17-8/30. Went on an 0-for-21 skid from 5/3 to 5/13, broke out of it on 5/13 when he began a stretch of five at bats where he hit for the cycle. Went 3-for-5 on 5/13 with the first three legs, including an RBI tripie in the tenh torioles system. Dehind only Kyle Stowers, Adley Rutschman, and Patrick Dorrian. Despite the high home run number, his .766 OPS was only good for 38th in the organization. //When one first since 1021 ranked fourth in the Croiles system. Dehind only Kyle Stowers, Adley Rutschman, and Patrick Dorrian. Despite the high home run number, his .766 OPS was only good for 38th in the organization. //When one first since 1021 system sectors and the 2016 area and the 2016 area and the 2016 area and the locked not to sign. // Played 40 games in Bowie, 56 in Aberdeen. In 2019, played 16 games in Delmara, 20 in Aberdeen. // Two-time ABCA Gold Glove Team and SEC Ali-Defensive Team (2018, 2019) at LSU. Also was named to 2017 College World Series All-Tournament Team, as he went 9-for-26 (.346) with LSU losing in the Finals to Florida. // Played Infield before arriving at LSU and was heralded as the fastest player in the state of Louisiana in high school.

DONTA' WILLIAMS

L/L | 5'10" | 185 LBS | 6/30/1999 DRAFT - 4TH RD 2021 (ARIZONA)



Fifth-most steals across the Orioles' system in 2022. // Promoted to Bowie on September 16 from High-A Aberdeen. Homered to right-center field on the very first pitch he saw in Double-A and drev a season-high three walks in the same game. Also doubled the final game of the regular season. Spent his first 86 games with High-A Aberdeen, slashing. 222/349/342 with four home runs and 42 RBI. Also stole 23 bases in 28 attempts. // Appeared in 21 games with Single-A Deimarva in his draft year, slashing. 286/343/364 // Three-year starter at the University of Arizona, named an ABCA First Team All-American in his final season after hitting. 342 in 62 games with eight home runs and 49 RBI, while also drawing 50 walks and striking out only 40 times. Two-time Pac-12 All-Defensive Team (2019, 2021).

'ELLANEOUS STATISTICS

SPLIT RECORDS

SINGLE-GAME HIGHS - TEAM

		-																							
		Ovr I	Home A	vav				Bowie						Oppon	nent					Теа	ims Co	ombin	ned		
	<3R Scored			10			at PGS		Away			at	PGS			Awa	у		at	PGS			Aw	ay	
	3-9R Scored	22-13	11-10 1	-3	Runs	12 (1x 5-04 v	ERI) 1	1 (1x 5-11 v	HBG	G) 1	14 (1x 6	6-04 vHI	3G)	8 (3x	6-08	vERI)	2	4 (2x 6	-04 vHE	3G)	18	(1x 6-	08 vE	ERI)
	>9R Scored	3-2	1-2 2	-0	Hits	17 (1	lx 6-04 vł	HBG) 1	5 (1x 5-11 v	HBG	G) -	16 (1x	5-18 vA	LT)	11 (3x	< 6-09	9 vERI)	3	0 (1x 6	6-04 vHE	3G)	24	(2x 6-	08 vE	ERI)
	<10 Hits	16-29	9-16 7	13	Fewest Hits	3 (1	x 6-14 vF	RIC) 2	2 (1x 5-14 vl	HBG	i)	0 (1x 5	i-19 vAL	.T)	4 (3x	5-26	vAKR)		6 (2x 6	-16 vRI	C)	8 (1x 4-1	18 vA	LT)
	≥10 Hits			-0	Doubles		x 6-04 v⊢		5 (1x 6-07 v				i-17 vAL				vERI)			-04 vHB			1x 6-0		
OFFENSE	W/o a HR	4-18		-8	Triples		x 6-15 vF	,	l (1x 5-11 vl		/	,	-31 vHE	/	,		vALT)		,	-15 vRI	/		1x 5-1		
EN		23-16		2-5	Home Runs		9x 6-16 vF	,	4 (1x 6-08 v			· ·	-04 vHE	'	· ·		vERI)	_	· ·	-04 vHB	/		2x 6-0		
E	<10 Strikeouts			-8	GIDP		x 5-05 vE	,	2 (5x 6-06 v				5-07 vEF		,		vHBG)		,	-07 vEF	/		1x 5-1		
0	≥10 Strikeouts			0-5	K, Batters	· · ·	2x 4-27 v	- /	5 (2x 6-11 v		/	· ·	6-15 vR	'	· ·		vAKR)	_	· ·	6-13 vR	'	,	(1x 5-2		/
BOWIE	-	16-28		12	Fewest K, Batters		x 5-20 vA	,	3 (2x 5-25 v		·	,	5-14 vRI	'	,		vALT)		,	6-14 vR	'	,	1x 4-2		,
Ň	≥5 Walks	11-6		-1	BB, Batters		x 6-02 v⊢	- /	0 (1x 4-19 v		/	. (6-13 vR	- /			vHBG)	_		6-13 vR	- /		(1x 4-		
BC	W/o a SB	10-23		-8	Fewest BB, Batters		2x 6-16 vF	,	(2x 5-13 vl		/	,	6-15 vRI	/	,		vALT)		,	-14 vRI	/	,	1x 4-2		/
	With a SB	17-11		-5	HBP		0x 6-17 v	,	3 (1x 4-06 v		·	· ·	-03 vHE	'	,		vERI)	_		-03 vHB	'	,	2x 4-0		'
		13-12		-5	Stolen Bases		x 6-15 vF		4 (1x 6-10 v				-04 vHE		,		vHBG)		,	-15 vRI	/		1x 4-2		
		14-22		-8	Caught Stealing		x 6-17 vF		(10x 6-11)		/	· ·	5-06 vEF	/			vHFD)	_	· ·	-17 vRI	'		4x 5-0		
	<3R Scored	16-2		-1	Errors	5 (1	x 4-27 vF	RIC)	3 (1x 4-20 v	ALI))	3 (2x 5	5-02 vEF	રા)	2 (4x	6-08	vERI)		5 (2x 4	-29 vRI	C)	4 (*	1x 5-2	4 vA	KR)
	3-9R Scored				NGEST HIT STREAKS																				
ш	>9R Scored			-0			0	TATO	_																
OFFENSE	<10 Hits		14-11 1			DATES		TATS	_ RUNS B	y In	INING														
13:	≥10 Hits	3-14		- 12		5/11-5/25		2 HR/7 RBI	Inning	1	lst	2nd	3rd	4t	h	5th	6th		7th	8th	9tl	h	10th	1 7	Total
E	W/o a HR With a HR	11-8 16-26				4/7-4/20		1 HR/7 RBI	Opp		30	27	35	32		41	51		34	25	12		4		287
	<10 Strikeouts			-8 10 -9 7		5/2-5/12		2 HR/5 RBI	Bowie		38	28	18	3		28	46		29	24	12		4		263
N	<10 Strikeouts ≥10 Strikeouts			-9 7 -4 6	Cesar Prieto	5/16-5/24		HR/5 RBI	Diff		8	1	-17	5		-13	-5		-5	-1	3		0		-24
NE		20-16)-4 6	Zach Watson	4/18-4/25	9-23/1	HR/7 RBI																	
2	≥5 Walks	7-18		-9																					
OPPONENT	W/o a SB	14-14			NGEST SCORELESS S	TDEAKS			STATIST	ics	BY M	олтн													
0	With a SB		9-10 4				-0	07470															_		
	W/a an E		6-13 5	11 -		DATE	-	STATS	- 0		AVG		R H			SB	Rec S			WHIP				SB	BAA
	With an E	16-10		-2 14	.0 Garrett Stalling	s 5/18-6	6/4 6H,	2BB, 18K	Overall APR	61 19	.249 .213	.737	267 5 67 1		221		27-34 1 6-13	4/7	4.19 3.43	1.35 1.25	594 171	268 73	75 20	59 18	.226 .216
9		22-14			.0 Chayce McDerm	ott 4/6-4/	18 4H.	7BB, 17K	MAY	26			115 2					6/7	4.28	1.40	248		20	25	.229
COMBINED	Outhit by Opp			-7 12	,	4/20-6	,	8BB, 11K	JUN	16		.830	85 1			22		3/4	4.94	1.40		73	26	16	.233
BI	3R Games			-2	, , , , , ,				JUL/22		.247	.778	111 3			7		8/10	3.21	1.13		60	26	17	.220
N	2R Games	5-8	1-8 4	-0 11	.0 Connor Gillispi		,	4BB, 12K	AUG/22		.265	.790	178 3					9/14	4.16	1.27		105	32	22	.226
8	1R Games	10-9	8-2 2	-7 9	.0 Justin Armbrues	ter 5/10-5	/16 4H	, 1BB, 6K	SEP/22	16	.218	.692	76 1	8 171	72	5	6-10	3/6	4.48	1.27	155	45	21	12	.242

3R Games 1-4 1-2 0-2 44.0 0 0 0 0 0 0 0 0 0 0 0 0 0 0 0 0 0	4/20-6/9 8H, 8BB,	11K JUL/22 23 .247 .778 111 3	31 213 83	7 15-8	8/10 3.21 1.13 22	26 60 26	17 .220
2R Games 5-8 1-8 4-0 11.0 Connor Gillispie	e 5/13-6/2 6H, 4BB,		32 267 110				22 .226
3R Games 1-4 1-2 0-2 12.0 Fysic Building 2R Games 5-8 1-8 4-0 11.0 Connor Gillispie 1R Games 10-9 8-2 2-7 9.0 Justin Armbrues	er 5/10-5/16 4H, 1BB,	6K SEP/22 16 .218 .692 76	18 171 72	5 6-10	3/6 4.48 1.27 15	55 45 21	12 .242
Comeback Wins in Last Two Innings	Shutouts		Single-G	аме Нідн	s - Individuals		
DATE OPP DOWN FINAL HOW	DATE OPP W/L FINAL	PITCHERS (WP BOLD)		Stat	Player	Date	Орр
6/2 HBG 2-1/M8 3-2 Kierstad GT HR in 8th	4/6 HFD W/1 8-0	Armbruester, McDermott	Hits	4 (2x)	Cesar Prieto	6/8	ERI
,	4/29 RIC W/2 1-0 (7)	Povich, Givens, Elliott	2B	2 (9x)	John Rhodes	6/7	ERI
6/8 ERI 8-4/T8 10-8 Rhodes GT HR in 9th, 2R in 10th	5/14 HBG L/1 8-0	, ,	3B	1 (14x)	Anthony Servideo	6/15	RIC
		Rutledge, Pena	HR	2 (2x)	Zach Watson	6/9	ERI
	5/19 ALT W/3 4-0	McDermott, Hoffman, Lucas	BB	4 (1x)	Anthony Servideo	5/18	ALT
	5/24 AKR W/4 9-0	Stallings, Van Loon	K	4 (4x)	Anthony Servideo	5/24	AKR
	6/14 DIC 1/2 2 0 (7)	•	SB	2 (2x)	Billy Cook	6/15	RIC
	6/14 RIC L/2 2-0 (7)	Teng, Cruz	R	3 (6x)	Joseph Rosa	6/8	ERI
			RBI	5 (1x)	Cesar Prieto	5/18	ALT
Blown Games in Last Two Innings	WALK-OFF PLAYS		TB	9 (2x)	Joseph Rosa	6/8	ERI
DATE OPP LED FINAL HOW	DATE OPP W/L FINAL	Batter/Run Pitcher Play		Stat	Player	Date	Орр
			IP	7.0 (2x)	Cade Povich	6/15	RIC
4/8 HFD 5-3/M8 6-5/10 2 UER in 8th, Walk-Off Loss in 10	4/8 HFD L/1 6-5/10	Palma/Goodman Elliott 1B	BB	6 (1x)	Chayce McDermott	5/25	AKR
	4/23 ALT L/2 5-4	Sanchez/Macias Strowd SF8	K	13 (1x)	Cade Povich	6/15	RIC

BLOWN GAMES IN LAST TH	vo Innings	WALK	-Off H	PLAYS	5					0 (2)	·)		00000111
DATE OPP LED FINAL	HOW	DATE	OPP	W/L	FINAL	Batter/Run	Pitcher	Play		Stat			Playe
1/9 HED 5 2/M9 6 5/10	2 UER in 8th, Walk-Off Loss in 10		-		6-5/10		Elliott	1B	IP	7.0 (2	x)	C	ade Po
4/0 HFD 5-3/100 0-5/10	2 UER III OUI, Walk-OII LOSS III 10	4/0	пги	L/ I	0-5/10	Faima/Goouman	EIIIOU		BB	6 (1x	()	Cha	yce McE
		4/23	ALT	L/2	5-4	Sanchez/Macias	Strowd	SF8	K	13 (1	x)	C	ade Po
		5/13	HBG	L/3	3-2	Antuna/Cluff	Charles	E5	HR	3 (2×	:)	Н	ouston l
		5/16	ALT	W/1	4-3	Rhodes/Prieto	Minaya	WP	Pitches	94 (1	x)	Cha	yce McE
							,		Strikes	64 (1	x)	C	ade Po
		6/2	HBG	VV/2	3-2	Romero/Cook	Sinclair	1B				-	-
		6/16	RIC	W/3	3-2	Mayo	Rivera	HR			Stat	Орр	Date
						,			Largest C	rowd 9	469	ERI	5/6
		6/17	RIC	VV/4	4-3	Rosa/Cook	Cruz	PH1B	Longest G	Same 3	3:14	HBG	6/2

THE LAST TIME IT HAPPENED

Baysox Complete Game (9 innings)	Michael Baumann vs. RIC, 8/14/19	Opponent's Three Home Run Game	Dylan Cozens (REA), 8/3/16
Opponent's Complete Game (9 innings)	Sean Brady (ALT), 8/23/19	Baysox Back-to-Back Home Runs	Joseph Rosa (Solo) and Coby Mayo @ ERI, 6/8/23
Baysox CG Shutout	Michael Baumann vs. RIC, 8/14/19	Opponent's Back-to-Back Home Runs	Elehuris Montero and Coco Montes vs. HFD, 7/25/21
Opponent's CG Shutout	Chance Kirby (ERI), 5/27/22 (5 Innings)	Baysox Back-to-Back-to-Back Home Runs	Hudson Haskin (GS), Shayne Fontana, and Dylan Harris vs. AKR, 4/19/22
Both teams score 10+, Game	6/4/23 vs HBG (L, 14-10)	Baysox Walk-Off Home Run	Coby Mayo vs. RIC, 6/16/23
Baysox No-Hitter	Michael Baumann vs. Harrisburg, 7/16/19	Opponent's Walk-Off Home Run	Logan O'Hoppe @ REA, 5/15/22
Opponent's No-Hitter	Jimmy Journell (New Haven), 9/2/01 - G1	Baysox Leadoff Home Run	Joseph Rosa @ ERI, 6/8/23
Baysox No-Hitter, Combined	Chayce McDermott, Nolan Hoffman, Easton Lucas vs. ALT 5/19/23	Opponent's Leadoff Home Run	Shane Matheny, RIC, 6/13/23
Opponent's No-Hitter, Combined	L. Severino, S. Semple, R. Marinaccio @ SOM, 8/8/21	Baysox Pinch Hit Home Run	Malquin Canelo @ RIC, 7/30/21
Baysox CG One-Hitter	Brandon Erbe vs. HBG, 9/5/09 - G1	Opponent's Pinch Hit Home Run	Kevin Mahar (REA), 6/24/10
Opponent's CG One-Hitter	Mitch Keller (ALT), 9/7/17	Baysox Five-Hit Game	Cedric Mullins @ HBG, 9/7/19 (WDCS Game 4)
Baysox CG Two-Hitter	Terry Doyle @ AKR, 7/3/15	Opponent's Five-Hit Game	Joey Terdoslavich (BNG), 7/25/18
Opponent's CG Two-Hitter	Chance Kirby (ERI), 5/27/22 (5 Innings)	Baysox Triple Play	vs. HBG, 6/29/00 (7th)
Baysox Hit for the Cycle	Cedric Mullins @ HBG, 9/7/19 (WDCS Game 4)	Opponent's Triple Play	AKR, 7/3/09 (4th)
Opponent's Hit for the Cycle	Josh Satin (BNG), 6/24/11	Six-Game Sweep, Home	vs. REA, 5/11 - 5/16/21
Baysox Two Home Run Game	Zach Watson @ ERI, 6/9/23	Six-Game Sweep, Road	@ HBG 8/2 - 8/7/22
Opponent's Two Home Run Game	Julio Rodriguez (ERI), 5/3/23	Opponent Six-Game Sweep, Home	None
Baysox Three Home Run Game	Hudson Haskin vs. RIC 4/10/22	Opponent Six-Game Sweep, Road	None

BOWIE BAYSOX GAME NOTES

Houston Roth

Chayce McDermott

Cade Povich

6/7

6/6

6/15

ERI

ERI

RIC

TEAM INFORMATION

SACT	IONS				161 IN 2022
Date	First Half Transactions	#	Date	Second Half Transactions	
4/14	Add RHP Kyle Bradish (Major League Rehab Assignment)				
	Add C Randy Florentino from Single-A Delmarva				
	Remove C Connor Pavolony (injured List)				
	Aud INF Notibertin Komiter from High-Aberdeen				
4/19	Remove RHP Kyle Bradish (Rehab Returned to Baltimore Orioles)				
4/24	Remove INF Gilbert Lara to Triple-A Norfolk				
	Add INF Anthony Service from Single-A Delmarva				
	Ad BU Wardisaan Chadas from the Davideament List				
	Add RHP Mychal Givens (Mainr Lague Rehab Assignment)				
4/27	Add RHP Dillon Tate (Major League Rehab Assignment)				
5/4	Add INF Gilbert Lara from Triple-A Norfolk				
5/4	Remove OF John Rhodes (Injured List)				
	Remove INF Noelberth Romero to Single-A Deimarva				
	Add INF Eilson Flacencia iron fingin-A Aberbeen Add INF Noelberth Romero from Single-A Delmanya				
5/10	Remove INF Gilbert Lara to Triple-A Norfolk				
	Remove RHP Dillon Tate Rehab transferred to Triple-A Norfolk				
	Add C Mark Kolozsvary from Triple-A Norfolk				
	Remove C Kalmon Roonguez (injured List)				
	Add OF John Rhodes from the Injured List				
5/16	Remove RHP Mychal Givens (Rehab transferred to Triple-A Norfolk)				
	Remove INF Jacob Teter (High-A Aberdeen)				
	Add INF I Bowens from the Injured List				
	Aud C Thi Sushia (Signed Mills FA Collidad)				
5/19	Remove RHP Jensen Elliot (Injured List)				
5/19	Add LHP Antonio Velez from the Development List				
	Remove OF Zach Watson (Injured List)				
	Add OF Isaac Bellony from Inple-A Nortolk				
5/30	Add RHP Nick Richmond from High-A Aberdeen				
	Remove INF Ennson Flacencia (Single-A Delmarva)				
	Remove I HP Antonio Velez (Hinh-A Aberdeen)				
6/2	Remove RHP Nick Richmond (Injured List)				
	Add C Maverick Handley from Triple-A Norfolk				
	Add INF Joseph Rosa from Triple-A Norfolk Add OE Sharpe Farstang fram Triple A Norfolk				
	Add BPD Offeidu Gomez from Hinh-A Aberdeen				
6/6	Add OF Zach Watson from Injured List				
6/6	Add RHP Jensen Elliott from Injured List				
	Remove LHP Easton Lucas (Triple A Nortolk)				
	Remove GP Hudson Hadson (Hiph-A Noticik) Remove RHP Nota Hoffman (Hiph-A Aberdeen)				
6/6	Remove INF Noelberth Romero (Single-A Delmarva)				
6/10	Remove RHP Connor Gillispie (High-A Aberdeen)				
	Add RHP Nolan Hoffman from High-A Aberdeen				
	Add KHP Connor Gillisple from High-A Aberdeen				
	Remove C Maverick Handley (Triple-A Norfolk)				
6/13	Remove C Randy Florentino (Single-A Delmarva)				
6/14	Add RHP Mycahl Givens (Major League Rehab Assignment)				
0/1/	רפוווטעי הדר שנוגפון בוווטוג (ווו)נופט LISU				
	Date 4/14 4/16 6/17 100000000000000000000000000000000000	4/14 Add RIP Fyke Bradish (Major League Rehab Assignment) 4/16 Add Ranky Florentino from Single-A Delmarva 4/16 Madd KN Noelberth Comers from High-A Aberdeen 4/18 Add INF Noelberth Comers from High-A Aberdeen 4/19 Remove OF Shayne Fontana to Triple-A Norfolk 4/19 Remove INF Gilbert Lara to Triple-A Norfolk 4/24 Add INF Wandisson Charls (Rehab Returned to Baltimore Orioles) 4/24 Add INF Wandisson Charls (Rehab Returned to Baltimore Orioles) 4/24 Add INF Wandisson Charls (Rehab Assignment) 4/25 Add RHP Wandisson Charls (Injured List) 4/26 Add RHP Wandisson Charls (Injured List) 4/27 Add RHP Olion Tate (Major League Rehab Assignment) 5/10 Add INF Gilbert Lara from Triple-A Norfolk 7/27 Add RHP Nochalt Givens (Major League Rehab Assignment) 5/10 Add INF Konsen to Single-A Delmarva 7/10 Add INF Konsen to Single-A Delmarva 7/20 Add INF Konsen to Single-A Delmarva 7/21 Remove INF Dikot Tata Kaberdeen 7/21 Add INF Konsen Triple-A Norfolk 7/21 Remove INF Dikot Tata Kaberdeen 7/21 Remove RHP Dikot Tata (Norfolk <td>Date First Helf Transactions # 414 Add CRanky Florentin form Single A Delimarva # 414 Remove C Connor Pavolany (Injured List) # 418 Add INF Noelberth Romer form High-A Aberdeen # 419 Remove CP Stappe Fortana to Tingle-A Notroik # 428 Add INF Noelberth Romer to Isalimore Orioles) # 429 Add NF Mother Status # 429 Add NF Mychal Greats (Development List) # 429 Add RHP Wardisson Charles from the Development List) # 420 Add RHP Mychal Greats (Major League Rehab Assignment) # 421 Add RHP Dilon Tate (Major League Rehab Assignment) # 422 Add RHP Dilon Tate (Major League Rehab Assignment) # 424 Add RHP Dilon Tate (Major League Rehab Assignment) # 425 Add RHP Dilon Tate (Major League Rehab Assignment) # 426 Add RHP Dilon Tate Rehab transferred to Tiple-A Notroik # 427 Add RHP Dilon Tate Rehab transferred to Tiple-A Notroik # # 428 Remove C Ramon Rodriguez (Injured Lis</td> <td>Date First Hell Transactions # Date 414 Add RHP Kyle Bradish (Major League Rehab Assignment) </td> <td>Date Fail Hall Transactions # Date 116 Add GHP (Yep Bradick) May Largue Philos Assignment) 116 Add GHP (Yep Bradick) May Largue Philos Assignment) 116 Add GHP (Yep Bradick) May Largue Philos Assignment) 118 Add GHP (Yep Bradick) May Largue Philos Assignment) 118 Remove CP (All yeb Badd) (Paids All standards Ballimove Orkels) 118 Remove CP (All yeb Badd) (Paids All standards Ballimove Orkels) 118 Remove DP (All paids (Paids All standards Ballimove Orkels) 118 Remove DP (All paids (Paids All paids Largue Febrids All standards) 118 Remove DP (All paids (Paids All paids Largue Febrids All standards) 118 Remove DP (All paids (Paids All paids Largue Febrids All paids All paids</td>	Date First Helf Transactions # 414 Add CRanky Florentin form Single A Delimarva # 414 Remove C Connor Pavolany (Injured List) # 418 Add INF Noelberth Romer form High-A Aberdeen # 419 Remove CP Stappe Fortana to Tingle-A Notroik # 428 Add INF Noelberth Romer to Isalimore Orioles) # 429 Add NF Mother Status # 429 Add NF Mychal Greats (Development List) # 429 Add RHP Wardisson Charles from the Development List) # 420 Add RHP Mychal Greats (Major League Rehab Assignment) # 421 Add RHP Dilon Tate (Major League Rehab Assignment) # 422 Add RHP Dilon Tate (Major League Rehab Assignment) # 424 Add RHP Dilon Tate (Major League Rehab Assignment) # 425 Add RHP Dilon Tate (Major League Rehab Assignment) # 426 Add RHP Dilon Tate Rehab transferred to Tiple-A Notroik # 427 Add RHP Dilon Tate Rehab transferred to Tiple-A Notroik # # 428 Remove C Ramon Rodriguez (Injured Lis	Date First Hell Transactions # Date 414 Add RHP Kyle Bradish (Major League Rehab Assignment)	Date Fail Hall Transactions # Date 116 Add GHP (Yep Bradick) May Largue Philos Assignment) 116 Add GHP (Yep Bradick) May Largue Philos Assignment) 116 Add GHP (Yep Bradick) May Largue Philos Assignment) 118 Add GHP (Yep Bradick) May Largue Philos Assignment) 118 Remove CP (All yeb Badd) (Paids All standards Ballimove Orkels) 118 Remove CP (All yeb Badd) (Paids All standards Ballimove Orkels) 118 Remove DP (All paids (Paids All standards Ballimove Orkels) 118 Remove DP (All paids (Paids All paids Largue Febrids All standards) 118 Remove DP (All paids (Paids All paids Largue Febrids All standards) 118 Remove DP (All paids (Paids All paids Largue Febrids All paids

Award Winners				EJECTION	IS		
PLAYER	AWARD	DATE	STATS	DATE	PERSONNEL	UMPIRE	REASON
Cade Povich	EL Pitcher OTW	4/24	5.0 IP / 1 H / 0 R / 2 BB / 10 K	4/21	Zach Watson	Willie Traynor	Arguing Called Strike Three
Heston Kjerstad	BAL MiLB Player OTM	April	.284/.392/.612	4/21	Kyle Moore	Willie Traynor	Arguing Watson Ejection
Cade Povich	EL Pitcher OTW	5/8	5.0 IP / 3 H / 0 R / 1 BB / 10 K	4/23	Kyle Moore	Willie Traynor	Arguing Out Call at First Base
Carlos Tavera	EL Pitcher OTW	5/22	5.0 IP / 0 H / 0 R / 2 BB / 5 K	5/7	Coby Mayo	Justin Juska	Arguing Balls and Strikes

COACHING STAFF

Manager - Kyle Moore

2023 will be Kyle Moore's second season as the manager of the Baysox, and his 14th within the Orioles' organization. After leading Bowie to a division-best 14-28 through the back half of last season, Moore continues to display consistency at the heim of recent successful teams throughout the Orioles sys-tem. Moore led Class-A Delmarva to a minor league-best 90 wins as manager in 2019. The Shorebirds were named MiLB.com's Team of the Year and Moore won South Atlanic Manager of the Year honors. Moore's career managerial record sits at 254-216 (.540) entering the 2023 season. Prior to his managerial career, Moore also spent three seasons as a player/coach in the Orioles managerial career, Moore also spent three seasons as a player/coach in the Orioles system (2013 Frederick Keys, 2014 Bowie Baysox, 2015 Delmarva Shorebirds). He then took a position as the Shorebirds hitting coach in 2016, before joining the Keys in the same role in 2017. Moore played collegiately at Alabama, before signing with Battimore as an undrafted free agent in 2010. He currently resides in Sarasota alongside his wife Whitney, and his two daughters, Madilyn and Cameron. Hitting Coach - Sherman Johnson

Sherman Johnson makes his coaching debut, as he joins the Baysox staff as the hitting coach in 2023. Johnson had a brief stint in the major leagues with the Los Angeles Angels back in 2018 and spent parts of nine minor league seasons across the Angels, Reds and Minnesota Twins organizations. Johnson's Japlaying career most recently landed him in independent ball this past season with the Kane County Cougars. Johnson also played two seasons collegiately at Florida State.

Pitching Coach - Forrest Herrmann

Priching Coach - Forrest Herrmann Forrest Hermann joins the Bowie Baysox coaching staff in his second season with the Orioles organization. He served as the pitch-ing coach of the Aberdeen IronBirds during the 2022 season, helping Aberdeen clinch a first-half division title and make it all the way to game three of the South Atlantic League Championship Series. Hermann guided one of the best staffs in the SAL last season, which led the league in strikeouts. Prior to joining the Orioles organization, Hermann spent two seasons as a pitching coach within the Cincinnati Reds organization, Hermann also served as a pitching strategist in 2019 for the Seattle Mariners organization at their facility in Peoria. Hermann also worked with current Orioles left-hander John Means at P3 Premier Pitching Performance center in Missouri. He pitched for three seasons at the University of Evansville prior to his coaching career.

Fundamentals Coach - Tim DeJohn

Tim DeJohn returns to the Baysox in 2023 for a second season as Fundamentals coach. However, DeJohn also received a promotion this season and will also serve as the Minor League Infield Coordinator at all levels. DeJohn has been a part of the Orioles' staff since November 2019. Prior to joining the organization, DeJohn had an extensive background in the college ranks. He served as an assistant coach at the University of Memphis between 2017 and 2019 and was an assistant at the University of Hartford the two seasons prior. DeJohn played at Western Connecticut State from 2003-2008.

Development Coach - Ryan Goll

Ryan Goll, much like pitching coach Forrest Hermann, is making a jump from High-A in 2023. Goll serves as the Baysox develo-other filling the same role for Aberdean last season. Goll has also been promoted to Offseason Camp Coordinator entering 2023. Goll first served as a Player Development Intern for the Orioles organization in 2020, before joining the minor league staff full-time n 2021. Goll attended the University of Minnesota, where he began as a bullpen catcher and Head Student Manager from 2015-2018, before moving on to be a Student Undergraduate Assistant Coach in September of 2018.

GAME-BY-GAME

Date	Time	Орр	Final	WP	LP	SV	Rec	TOG	Att S	tk 50	00 Pl	GB	Note	Date	Time	Орр	Final	WP	LP	SV	Rec	TOG	Δ#	Stk	500 Plc	GB Not
4/6		@HFD	W/8-0	Armbruester	Williams	McDermott			5625 +				-	6/28		SOM				01	1100					
4/7	7:10		W/5-3	Lucas	Quezada	Hoffman			4413 +					6/29		SOM										
4/8	1:10	@HFD	L/6-5	Kitchen	Elliott		2-1	2:49	5706 -	1 +	1 T2	2 1.0	10^	6/30	7:05	SOM										
4/11	6:35	AKR	L/7-4	Daniels	Velez	Smith	2-2	2:31	3504 -	2 0) T2	2 2.0		7/1	6:35	SOM										
4/12	6:35	AKR	W/2-1	McDermott	Leftwich	Hoffman	3-2	2:04	1144 +	1 +	1 2	1.0		7/2	6:35	SOM										
4/13	6:35	AKR	L/3-2	Williams	Armbruester	Sharpe	3-3		1322 -					7/3	6:05	SOM										
	7:05	AKR	L/7-5	Hanner	Bradish	Smith	3-4		3885 -					7/4	6:35	@RIC										
4/15 4/16	6:35 1:05	AKR AKR	W/6-2 L/4-2	Povich Hanner	Stanley Hoffman	Smith	4-4 4-5		4271 +				10	7/5	6:35	@RIC										
4/18		@ALT	L/6-1	Nicolas	McDermott	oniur	4-6		2474 -:				10		6:35	@RIC										
			W/9-3	Gillispie	Meis		5-6		2637 +						6:35	@RIC										
4/20		@ALT	L/2-1	MacGregor	Loeprich	Toribio	5-7	2:19	3183 -	1 -2	2 ТЗ	3 3.0			6:05	@RIC										
4/21	6:00	@ALT	L/8-1	Junker	Povich		5-8	2:25	4091 -	2 -3	36	3.5			1:35	@RIC										
4/22	4:00	@ALT											PPD	7/14		AKR										
	1:00	@ALT	L/5-4	Thomas	Strowd				3432 -				^	7/15 7/16		AKR AKR										
4/25	11:05a	RIC	L/4-2	Sanchez	Burch	Burgos	5-10	2:20	3573 -	4 -5	56	4.5		7/18		HBG										
	6:35	RIC	L/9-3	Frisbee	Gillispie				1309 -					7/19		HBG										
4/27	6:35	RIC	L/7-2	Rodriguez	Tate		5-12	2:28	1574 -	6 -7	76			7/20		HBG										
	7:05	RIC	W//1_0	Dovich	Tong	Elliott	6 10	1.22	0 +	1 4				7/21		HBG										
4/29 4/29	5:35 5:40	RIC RIC	W/1-0 L/6-4	Povich Sanchez	Teng Stallings	Elliott Miller			0 + 9172 -				.	7/22		HBG										
4/30	1:05	RIC	201	Ganonoz	otannigo		0.0	2.00	0.1.2					7/23		HBG										
	11:05a	ERI	L/6-2	Hurter	McDermott		6-14	2:21	5840 -:	2 -8	36					@SOM										
5/3	6:35	ERI	L/12-7	Lescher	Tavera		6-15	2:42	1177 -	3 -9	96	7.5		7/26	7:05	@SOM										
5/4	6:35	ERI	W/12-4	Gillispie	Higginbotham		7-15	2:30	1306 +	1 -8	36	6.5		7/27	7:05	@SOM										
5/5	7:05	ERI	L/7-4	Gipson-Long	Povich	De Jesus	7-16	2:42	5089 -	1 -9	96	7.5		7/28	7:05	@SOM										
5/6	6:35	ERI	L/10-4	Flores	Stallings		7-17	2:49	9469 -	2 -1	0 6	7.5		7/29	7:05	@SOM										
5/7	1:05	ERI	W/7-6	McDermott	Hurter	Charles			2884 +					7/30	5:05	@SOM										
5/9	6:30	@HBG	L/5-1	Rutledge	Roth	Willingham			1875 -					8/1	6:35	POR										
		@HBG @HBG	L/3-2	Parker	Givens	Ribalta Gillispie			3858 - 6291 +					8/2	12:05	POR										
5/12			L/3-2	Povich Schaller	Troop Van Loon	Willingham			6846 -					8/3	6:35	POR										
5/13		@HBG		Cate	Charles				4965 -:				10^	8/4	7:05	POR										
5/14	1:00		L/8-0	Rutledge	Tavera	Pena			3256 -					8/5	6:35	POR										
5/16	6:35	ALT	W/4-3	Charles	Minaya		10-22	2:28	1390 +	1 -1	26	7.0	1		1:05	POR										
5/17	6:35	ALT	L/11-2	Sullivan	Povich		10-23	2:31	1254 -	1 -1	36	8.0		8/8		@RIC										
5/18	6:35	ALT	L/13-11	Shortridge	Van Loon	Garcia	10-24	3:01	1802 -	2 -1	4 6	8.0		8/9 8/10	6:35	@RIC @RIC										
5/19	7:05	ALT	W/4-0	McDermott	Nicolas		11-24	2:27	7883 +	1 -1	3 6	8.0		8/11		@RIC										
5/20	6:35	ALT	L/6-4	Meis	Roth				8094 -				6	8/12		@RIC										
	1:05	ALT	W/5-2	Armbruester	Jones	Charles			3137 +					8/13		@RIC										
		-	W/7-2	Povich	Leftwich	Gillispie			7997 + 2065 +					8/15		ALT										
5/24	6:35	@AKR @AKR	L/4-1	Stallings Stanley	Nikhazy McDermott	Van Loon Labaut			2005 +					8/16		ALT										
	7:05	@AKR		Tavera	Arias	Roth			4137 +					8/17	6:35	ALT										
		-		Armbruester	Burns				5433 +					8/18	7:05	ALT										
5/28	6:35	@AKR	L/5-4	Leftwich	Povich	Smith	16-27	2:32	4588 -	1 -1	16	7.0		8/19	6:35	ALT										
5/30	6:35	HBG	W/3-2	Stallings	Cuevas		17-27	2:11	1462 +	1 -1	06	7.0		8/20	1:05	ALT										
5/31	6:35	HBG	L/3-1	Hernandez	McDermott	Peguero	17-28	2:28	1657 -	1 -1	16	8.0		8/22	6:05	@ERI										
6/1	6:35	HBG	L/6-5	Rutledge	Tavera	Peguero			2446 -					8/23	6:05	@ERI										
6/2	7:05	HBG	W/3-2	Strowd	Sinclair				3184 +					8/24		@ERI										
6/3	6:35	HBG	L/13-4	Troop	Povich	Javier			7143 -					8/25		@ERI										
6/4	1:05		L/14-10	Alston	Van Loon				4288 -					8/26		@ERI										
6/6 6/7	6:05 6:05	@ERI @ERI	W/9-4 W/8-7	McDermott Roth	Hurter Montero	Gomez			1532 + 2114 +					8/27		@ERI										
6/8	6:05		W/10-8	Charles	Chentouf	COMICE			3157 +				40	8/29		@AKR										
6/9	6:35	@ERI	W/7-5	Strowd	Gipson-Long	Gomez			2450 +					8/30		@AKR										
6/10		@ERI	W/6-2	Stallings	Flores				3754 +					8/31		@AKR										
6/11	1:35	@ERI	L/5-2	Petit	McDermott	Magno	23-32	2:42	2012 -	1 -9	9 6	7.0			7:05 7:05	@AKR @AKR										
6/13	6:35	RIC	W/7-5	Roth	Zwack	Charles	24-32	2:54	1479 +	1 -8	3 6	6.0			7:05 6:05	@AKR @AKR										
6/14	5:35	RIC	L/5-1	Jensen	Givens		24-33	1:46	0 -	1 -9	Э		7	9/5		NH										
6/14	5:40	RIC	L/2-0	Teng	Armbruester	Cruz			1504 -				7		6:35	NH										
	6:35	RIC	W/6-2	Povich	Murphy				1963 +					9/7	6:35	NH										
6/16	7:05	RIC	W/3-2	Van Loon	Rivera				3306 +				107		7:05	NH										
6/17 6/18	6:35 1:05	RIC RIC	W/4-3	Strowd	Cruz		27-34	3:09	6371 +	3 -ī	r 5	5.5	10!		6:35	NH										
6/18 6/20		@ALT												9/10		NH										
6/20		@ALT												9/12		@HBG										
6/21		@ALT												9/13	6:30	@HBG										
6/22		@ALT												9/14	6:30	@HBG										
6/23		@ALT												9/15	7:00	@HBG										
6/24	6:00	@ALT												9/16	1:00	@HBG										
6/25	6:00	@ALT												9/17	1:00	@HBG										
# In	ningo	Disusd	Other T) - Postponed		anaola	d L	Com		mpl	atad E	orly		Malle	D# 14/im										

- Innings Played Other Than 9 | PPD - Postponed | CLD - Canceled | * - Game Completed Early | ! - Walk-Off Win | ^ - Walk-Off Loss