

Somerset Patriots (73-47, 31-21) @ Portland Sea Dogs (66-55, 26-26)



Wednesday, August 30, 2023 | 6:00 p.m. Game #121 - Road Game #58 Hadlock Field - Portland, Maine **POR:** RHP CJ Liu (5-7, 5.51 ERA) **SOM:** RHP Richard Fitts (9-5, 3.16 ERA)



K

NEW YORK YANKEES DOUBLE-A AFFILIATE

BROADCAST

Video stream of all home games is

2023 SCHEDULE APRI 23 N a 👬 SAT 5 SAT SUN TUE тни 111 10 ***** Ă 05 ¥ 24 A Ŋ, 9 SAT SUN :35 7:05 🎽 5:10 22 **Representation** ^{:05} 📀 SAT AUGUS⁻ S, :05 6 2 SUN SAT MON TUE WED FRI EMBER **.** 100 N. 5 22 2 N, 27 28 29

HIGHLIGHTS

IF THE SHOE FITTS: In four starts during the month of August, Richard Fitts has gone 2-0 and allowed just 1 ER over 24.1 IP (0.37 ERA) with 21 K and a 0.90 WHIP. Over his last 16 starts dating back to 5/24, 13 of them have been quality starts and Fitts has posted a 2.12 ERA over 97.2 IP with 103 K and a 0.98 WHIP.

103 K and a 0.98 WHIP. **RIDING DURBY:** Caleb Durbin has collected multiple hits in 5/10 games since coming off the injured list. Since returning to play on 8/15, Durbin is slashing .342/.390/.447 with 5 SB. **RICE, RICE BABY:** Since entering the Eastern League on 7/18/23, Rice leads the league with a .669 SLG, 1.061 OPS, 12 HR, 36 RBI, 20 XBH and 89 TB. He also ranks among the league leaders with 44 H (3rd), 26 R (T-4th) and .331 AVG (6th). **GRANT FUNDING WINS:** Since making his Double-A debut on Wednesday 8/23, Grant Richardson has homered in back-to-back games, while going 5-for-9 with 5 RBI and 3 R.

while going 5-for-9 with 5 RBI and 3 R. **POWER PITCHING PREVAILS:** Over their past 17 games, the Somerset Patriots are 13-4. During this span, the pitching staff has averaged 11 Ks per game. The Patriots also enter today having won 11 of their last 14 games dating back to 8/11 vs. BNG. Over that span, all three losses have been by one run. Over their last seven games (6-1), Somerset's pitching staff has posted a 1.69 ERA (12 ER over 64 IP), while the Patriots' bullpen posted a 0.71 ERA (2 ER over 25.1 IP). Entering today, the Patriots bullpen is on a fivegame. 16.0-inning scoreless streak.

game, 16.0-inning scoreless streak. **PACE TO BREAK:** Entering today with a record of 73-47 overall with 17 games left to be played, Somerset would have to finish the season 11-6 to best its franchise-high winning percentage from 2022 (83-53, 610).

2022 (83-53, .610). <u>AUGUST OF AGUSTIN:</u> On Tuesday, Agustin Ramirez recorded his third straight two-hit game and his sixth multi-hit performance out of 19 Double-A games. Over his active four-game hit streak, Ramirez is 7-for-15 with 4 RBI, 1 HR, 3 2B and 3 R.

f@@SomersetPatriots 🔽 🗗 @SOMPatriots

televised on MiLB.tv, as well as the MLB and Bally Live apps. MLB.TV All home and road games are broadcast live on Fox Sports New Jersey: 93.5 FM, 1450 AM **NEW JERSEY** 3 MLB DEBUTS New York Yankees ON THE FARM (MLB) New York Yankees 64-68 | Last game: 4-2 W @DET Anthony Volpe HR (19) (AAA) Scranton/Wilkes-Barre 63-62 | Last game: 2-1 L @ROC Dominguez in 8g: .444 BA, 1.124 OPS (High-A) Hudson Valley Renegades 66-55 | Last game: 6-3 L vs. ABD Rafael Flores HR (7) (Single-A) Tampa 57-63 | Last game: 12-1 L vs. PMB Canceled: Hurricane Idalia

Florida Complex League 34-23 | Last game: 9-1 L Eliminated in 1st round of FCL Playoff

MEDIA RELATIONS CONTACT

Steven Cusumano Manager of Media Relations and Broadcasting, Play-by-play Broadcaster Email: scusumano@somersetpatriots.com

👽 PATRIOTS GAME NOTES 👽

TONIGHT'S PATRIOTS STARTER



RHP #43 RICHARD FITTS

CAREER: (16-13, 3.41 ERA, 243.0 IP, 270 K, 54 BB)

HT-WT: 6'3" | 215

DOB: 12/17/99 (23)

HOMETOWN: Helena, AL (pronounced huh-LEEN-uh) **ACQUIRED**: MLB Draft '21 (6 | 183)

PITCH SELECTION: Fastball (94-96), Changeup (upper 80s), Slider (83-88), Cutter (85-87)

2023: In his second start of the season and at the Double-A level on 4/12 @BNG, Fitts struck out a career-high 10 batters, which was the most he had struck out in a game since high school. Fitts matched this mark on 6/10 @HFD, when he also went 8.0 IP, matching his career-best mark.

2022: Split his pro debut season between Single-A Tampa and High-A Hudson Valley, winning Pitcher of the Week honors three times en route to being named a MiLB.com Yankees Organization All-Star in 2022. Began the season with 17 GS in Tampa, going 3-8 with a 5.01 ERA (79.0 IP, 73 H, 93 K, 17 BB). Won his first Florida State League Pitcher of the Week award on 6/27/22, after going 6.0 IP with 6 K, BB and allowing just one hit on 6/25/22 vs. CLR. During his final week with Single-A Tampa, won FSL Pitcher of the Week for a second time on 8/8/22, following another 6 IP, 0 R, 1 H, 7 K performance on 8/5/22 vs. CLR. Promoted to Hudson Valley on 8/9/22. Earned South Atlantic League Pitcher of the Week honors after he took a perfect game into the eighth inning on 8/27/22 vs. HIC (8.0 IP, ER, 2 H, 0 BB, 7 K). Struck out a career-high nine batters in his penultimate start of the season on 9/1/22 vs. JS. Across 5 GS to end the season in Hudson Valley, Fitts went 4-0 with a 0.55 ERA (2 ER in 33.0 IP) with a 0.61 WHIP and .152 BAA. Cumulatively on the year, he went 7-8 with a 3.70 ERA and his 0.98 WHIP was the lowest of any qualifying Yankees minor leaguer in 2022.

2021: Did not pitch following the 2021 MLB Draft.

RICHARD FITTS

College: In three seasons at Auburn (2019-21), went 6-6 with a 5.23 ERA in 40 appearances (14 starts). Heading into his junior season at Auburn, he was named Second Team Preseason All-America by D1 Baseball, Third Team Preseason All-America by Baseball America and was named to the Golden Spikes Award Preseason Watch List.

Personal Notes: Attended Helena High School (AL) and was named a 2018 Rawlings-Perfect Game Honorable Mention All-American, after posting 102 K with a 1.68 ERA as a senior. Named a 2017 Perfect Game Underclass High Honorable Mention All-American, after he missed most of the season with an injury, but Helena won the AHSAA 6A State Championship and finished No. 1 in a national poll. Named All-Shelby County Honorable Mention as a sophomore. Brother, Trevor, played baseball at Mississippi State, before becoming an assistant coach at Austin Peay and now at the Tigers' High-A affiliate in West Michigan. Fitts grew up a Washington Nationals fan from the point that Stephen Strasburg debuted with the team, because he admired Strasburg growing up. **Career Notes:** Selected by the Yankees in the 6th round of the 2021 MLB Draft.

AWARDS / HONORS 2022 MiLB.com Yankees Organization All-Star South Atlantic League Pitcher of the Week: 8/28/22 Florida State League Pitcher of the Week: 8/7/22 Florida State League Pitcher of the Week: 6/26/22 PROSPECT RANKINGS

2023 Baseball America No. 19 Yankees Prospect 2023 MLB Pipeline No. 8 Yankees Prospect 2022 MLB Pipeline No. 29 Yankees Prospect

CAREER HIGHS

IP: 8.0, 2x last: 6/10/23 @HFD (AA) HITS: 8

7/1/22 @BRD (A)

RUNS: 6, 2x last: 4/12/23 @BNG WALKS: 3, 2x last: 7/4/23 vs. REA (AA) STRIKEOUTS: 10, 3x last: 7/29/23 vs. BOW (AA)

SEASON HIGHS

IP: 8.0 6/10 @HFD HITS: 8 5/30 vs. POR RUNS: 6 4/12 @BNG WALKS: 3

7/4 vs. REA **STRIKEOUTS:** 10, 3x 7/29 vs. BOW, 6/10 @HFD & 4/12 @BNG

																							- '					- / - /	
Date	GM	# Team	Орр	w	L	ERA	G	GS	CGS	но	SV S	vo	IP	н	R	ER	HR	ΗВ	BBI	BB	SO	WHIP	AVG	AB	WP	BK G	IDP	TBF	NP-S
4/7/23		SOM	HBG	0	0	4.50	1	1	0	0	0	0	4.0	4	2	2	1	0	0	0	8	1.00	.250	16	0	0	0	16	72 - 50
4/12/23	1	SOM	@BNG	0	1	8.31	1	1	0	0	0	0	4.2	6	6	6	0	0	2	0	10	1.38	.278	20	0	0	0	22	82 - 53
4/19/23	1	SOM	NH	0	1	7.36	1	1	0	0	0	0	6.0	7	4	4	2	0	1	0	4	1.36	.293	22	0	0	0	25	88 - 60
4/26/23		SOM	@HBG	1	0	5.23	1	1	0	0	0	0	6.0	3	0	0	0	0	2	0	4	1.21	.260	19	0	0	0	21	85 - 56
April		SOM		1	2	5.23	4	4	0	0	0	0	20.2	20	12	12	3	0	5	0	26	1.21	.260	77	0	0	0	84	327 - 219
Date	GM	# Team	Орр	w	L	ERA	G	GS	CGS	но	svs	vo	IP	н	R	ER	HR	ΗВ	BBI	BB	so	WHIP	AVG	AB	WP	вко	IDP	TBF	NP-S
5/3/23		SOM	BNG	0	1	5.20	1	1	0	0	0	0	7.0	7	4	4	1	0	1	0	7	1.19	.257	28	0	0	0	29	92 - 64
5/10/23	1	SOM	@POR	0	0	6.07	1	1	0	0	0	0	2.0	5	4	4	2	0	2	0	1	1.35	.276	11	0	0	0	13	60 - 32
5/18/23	1	SOM	REA	0	0	6.21	1	1	0	0	0	0	3.2	6	3	3	1	0	2	0	2	1.44	.286	17	0	0	0	19	90 - 62
5/24/23	1	SOM	@ERI	1	0	5.26	1	1	0	0	0	0	6.0	5	0	0	0	0	1	0	5	1.37	.276	23	1	0	0	25	92 - 63
5/30/23	1	SOM	POR	0	1	4.96	1	1	0	0	0	0	6.0	8	2	2	0	0	1	0	8	1.39	.282	25	1	0	0	27	100 - 69
Мау		SOM		1	2	4.74	5	5	0	0	0	0	24.2	31	13	13	4	0	7	0		1.54		104	2	0	0	113	434 - 290
Date	GM	# Team	Орр	w	L	ERA	G	GS	CGS	но	SVS	vo	IP	н	R	ER	HR	нв	BBI	BB	so	WHIP	AVG	AB	WP	BKG	IDP	TBF	NP-S
6/4/23		SOM	POR	0	0	4.73	1	1	0	0	0	0	6.0	5	2	2	0	0	1	0	6	1.34	.275	23	0	0	0	25	91 - 54
6/10/23	1		@HFD	1	0	4.25	1	1	0	0	0	0	8.0	3	1	1	1	0	2	0	10	1.25		27	0	0	0	29	99 - 69
6/16/23		SOM		0	1		1	1	0	0	0	0	6.0	7	3	3	2	0	0	0	8			24	0	0	0	24	82 - 64
6/22/23		SOM	NH	0	0	3.91	1	1	0	0	0	0	6.0	2	1	0	0	0	0	0		1.16		20	0	0	0	21	94 - 60
6/29/23	1		@BOW	1	0	3.99	1	1	0	0	0	0	5.1	6	3	3	3	0	2	0			.249	22	0	0	0	24	91 - 54
June		SOM				2.59	5	5	0	0		0	31.1	23	10		6		5	0			.198	116			0		457 - 301
Date	GM	# Team	Орр	w	L	ERA	G	GS	CGS	но	SVS	vo	IP	н	R	ER	HR	нв	BBI	BB	SO	WHIP	AVG	AB	WP	BKG	IDP	TBF	NP-S
7/4/23		SOM			0		1	1		0		0	6.2	5	1	1	0		3	0		1.19		23	0		1	26	106 - 75
7/9/23		SOM			0		1	1		0		0	6.0	3	1	1	0	1		0		1.15		22		0	0	24	93 - 64
7/16/23		SOM	-		0		1	1	0	0	0	0	5.0	5	3		0	1	2	0		1.17		18		0	1	21	86 - 56
7/22/23			@HFD		0		1	1	0		0	0	6.1	6	3		2	0	1	0		1.16		25	0		0	26	91 - 62
7/29/23	1		BOW		0		1	1	0		0	0	6.0	3	3		2	0	2	0		1.14		21	0		0	23	90 - 55
July		SOM			0		5	5	0	0		0	30.0			11			9	0			.202	109		0	2		466 - 312
	GM	# Team				ERA					sv s		IP	н					BBI				AVG					TBF	NP-S
8/4/23			@AKR			3.56	1	1			0	0	7.0	3	0		0			0		1.12		24		0	0	26	95 - 63
8/10/23		SOM			0		1	1	0	0		0	6.0	2	0	0	0		2	0		1.09		20	0		0	22	86 - 56
8/17/23		SOM	-		0		1	1	0		0	0	5.1	4	1	1	1	1	2	0		1.10		20			0	23	103 - 59
8/24/23		SOM	HFD		0		1	1	0		0	0	6.0	5	0		0		2	0		1.10		23	0		1	25	100 - 66
August	t	SOM			0		4	4			0	0	24.1	14	1	1			8	0			.161	87	-	0	1	96	384 - 244
Total		SOM	AA	9	5	3.16	23	23	0	0	0	0	131.0	110	47	46	18	3	34	0	139	1.10	.223	493	3	0	3	536	2068 - 1366

V PATRIOTS GAME NOTES V

INSIDE THE SERIES

POR BATTING SOM PATTING PLAYER (#) STATING	SCO	UTING REF	PORT	[T	EAN	/I LEA	DERS	;				(12)	YAI	NKE	ES	TOI	P 3()
248 (2nd) AVG 246 (4th) OPP UP Jasson Dominguez (387) UP 9th - - No. 1: OF Spencer Jones 126 (5th) HR 667 (1st) GPS Tyler Hardman (28) 3rd - No. 4: HP Chase Hampton 126 (5th) HR 179 (1st) GPS Tyler Hardman (20) 1st - No. 5: RHP Direw Thorpe 474 (9th) BB 570 (1st) GPS Tyler Hardman (20) 1st - No. 2: C Ban Rice 322 (6th) OBP 348 (1st) PTCHING PTCHING Ist - No. 2: C Ban Rice 116 (7th) PH CAppend Hits (310) Ist - No. 2: C Ban Rice No. 2: C Ban Rice 323 (6th) OBP	POR	BATTING		SO	M					001107	(254)			Milb R/	ANK								
613 Gyrd) R 667 (1st) Obs Signation Sig	.248 (2nd)	AVG	.2	46 (4t	th)	OBP		Jassor	ı Domiı	nguez	(.367)	9th	ı -	-			No. 1	I: 0I	- Spe	ence	r Jo	nes	
120 (2017) 11h 17h 17h 17h 17h 18t 1st	613 (3rd)	R	6	67 (1	st)	OPS		Tyler H	lardma	n (.890))	3rd		-		I	No. 4:	RH	P Ch	ase	Ham	ptor	l
201 (210) SB 211 (150) XB 211 (150) XB 211 (150) XB The The <th< td=""><td>126 (5th)</td><td>HR</td><td>1</td><td>79 (1</td><td>st)</td><td></td><td></td><td></td><td></td><td></td><td></td><td></td><td></td><td></td><td></td><td></td><td></td><td></td><td></td><td></td><td></td><td></td><td></td></th<>	126 (5th)	HR	1	79 (1	st)																		
1206 (1st) S0 1059 (10t) TB Jasson Domingue (176) 6th · · · · · · · · · · · · · · · · · · · · · · · · · · · · · · · · · · · · · · · · · · · · · · · · · · · · · · · · · · · · · · · · · · · · · · · · · · · · · · · · · · · · · · · · · · · · · · · · · · · · · · · · · · · · · ·	201 (2nd)	SB	2	11 (1	st)									-									
474 (9th) BB 570 (1st) Jasson Dominguez (37) 3rd BRICe No. 23: C Ben Rice No. 23: C Ben Rice .742 (4th) OPS .786 (1st) Filtering Purce (in) Ist No. 23: C Ben Rice No. 23: C Ben Rice No. 24: C Agustin Ramirez No. 25: RHP Matt Sauer .742 (4th) OPS .786 (1st) Richard Fitts (310) Ist No. 25: RHP Matt Sauer No. 25: RHP Matt Sauer 4.19 (5th) ERA (LOW) 3.56 (1st) Internet Myst (30) Ist No. 25: RHP Matt Sauer No. 26: RHP Matt Sauer 543 (1st) BB (MOST) 104 (11th) Fight Age Mainteio (5) T-Bin Fight Age Mainteio (5) T-Bin Record (GS) CS SB CS% PB E ERA 1158 (5th) K (MOST) 1.25 (1st) Record (GS) CS SB CS% PD L Age	1206 (1st)	SO	105	9 (10	th)	TB		Jassor	n Domii	nguez		6th	 I -	-			No. 1	7 : IN	JF Ty	ler F	lard	man	
1.3.52 (1011) OPS .749 (151) IFAA Nichard Hits (316) 1st 4.1h No. 25: RH ¹ P Matt Sauer No. 25: RH ² P Matt Sauer 4.19 (5th) ERA (LOW) 3.56 (1st) IfAnar Hits (318) 1st 4.1h Transer Myst (38) 1st 1th No. 25: RH ² P Matt Sauer No. 25: RH ² P Matt Sauer 4.19 (5th) ERA (LOW) 3.56 (1st) IfAnar Myst Mauricio (S Transer Myst (38) Ist 1st 1th No. 25: RH ² P Matt Sauer 543 (1st) BB (MOST) 472 (8th) IfAnar Hits (39) Ist IfAnar Hi	474 (9th)	BB	5	70 (1	st)	SB		Jassor	n Domii			3rd	1 -										
.742 (4th) OPS .786 (1st) Item and Filts (100) item and Filts (100) <th< td=""><td>.332 (6th)</td><td>OBP</td><td>.3</td><td>48 (1</td><td>st)</td><td>ERA</td><td>HING</td><td>Richar</td><td>d Fitts</td><td></td><td></td><td>1st</td><td>-</td><td>-</td><td>AINK</td><td></td><td></td><td></td><td></td><td></td><td></td><td></td><td></td></th<>	.332 (6th)	OBP	.3	48 (1	st)	ERA	HING	Richar	d Fitts			1st	-	-	AINK								
PITCHING SV Timer Mystt (38) SV	.742 (4th)	OPS	.7	86 (1	st)											N	lo. 26:	RH	P Yo	endr	ys G	ome	Z
4.19 (5th) ERA (LOW) 3.56 (1st) W Richard Fits (9) T.2nd T.2nd <tht.2nd< th=""> <tht.2nd< th=""> <tht< th=""><th></th><th>PITCHING</th><th></th><th></th><th></th><th></th><th></th><th></th><th></th><th></th><th>io (5)</th><th></th><th></th><th>-</th><th></th><th>I</th><th>No. 29</th><th>): RI</th><th>HP D</th><th>anny</th><th>Wa</th><th>tsor</th><th>l</th></tht<></tht.2nd<></tht.2nd<>		PITCHING									io (5)			-		I	No. 29): RI	HP D	anny	Wa	tsor	l
543 (1st) BB (MOST) 472 (8th) Player GS Record (GS) CS SB CS% PB E ERA 1.37 (7th) WHIP .216 (1st) 1224 (1st) 1224 (1st) 1224 (1st) 1224 (1st) 1225 (1st) 16 10-6 4 22 15.4 00 2 2.01 37 (7th) WHIP .216 (1st) PB E ERA PB E ERA 231 (72nd) BAA .216 (1st) PB E 16 10-6 4 22 15.4 00 2 2.01 301 (72nd) BAA .216 (1st) PB E Somest NTM 9 7-2 1 11 8.3 1 0 1.75 Somest NTM 21 59 .5 82 W5 90 7-13 23-27 14-13 13-10 11-6 2023 vs. Portiand (8-5, 1-0-1) 2022 vs. Portiand (8-5, 1-0-1) 2023 vs. Portiand (8-5, 1-0-1) 2022	4.19 (5th)	ERA (LOW)	3.	56 (1	st)						10 (0)	T-2	nd -					80: C)F Eli	jah L	Junh	am	
1158 (5th) K (MOST) 1224 (1st) 1224 (1st) 125 (1st) 126 (1st) <td>116 (7th)</td> <td>HR (MOST)</td> <td>104</td> <td>4 (11t</td> <td>th)</td> <td></td> <td></td> <td></td> <td></td> <td></td> <td></td> <td>CA</td> <td>TCH</td> <td>ER I</td> <td>DEFE</td> <td>NSE</td> <td></td> <td></td> <td></td> <td></td> <td></td> <td></td> <td></td>	116 (7th)	HR (MOST)	104	4 (11t	th)							CA	TCH	ER I	DEFE	NSE							
1.37 (7th) WHIP	543 (1st)	BB (MOST)	4	72 (8	th)	Pla	iyer				GS	Rec	ord (GS)	CS	SB	CS	%	PE	3	Ε	E	RA
1.37 (7th) WHIP 1.25 (1st) Aguestine 9 7-2 1 11 8.3 1 0 1.75 EAST ERN LEAGUE OKTHEAT V L PC GB EV V V V V V V V V V V V V V V V V V V V V V V V V V V V V V V V V V V V V V V V V V V V V V V V V V V V V V V V V V V V V V V V V V V V V V V V V V V V V V V V V V V V V V V V V V V V V V V V <th<< td=""><td>1158 (5th)</td><td>K (MOST)</td><td>12</td><td>24 (1</td><td>st)</td><td>Ro</td><td>n Di</td><td>ico</td><td></td><td></td><td>16</td><td></td><td>10-6</td><td></td><td>Λ</td><td>22</td><td>15</td><td>Л</td><td>0</td><td></td><td>2</td><td>2</td><td>01</td></th<<>	1158 (5th)	K (MOST)	12	24 (1	st)	Ro	n Di	ico			16		10-6		Λ	22	15	Л	0		2	2	01
ALCO (12/10) DAX DEAL DEAL <td>1.37 (7th)</td> <td>WHIP</td> <td>1.</td> <td>25 (1</td> <td></td> <td>т</td> <td></td> <td></td> <td></td> <td>0</td> <td></td> <td></td> <td></td> <td></td>	1.37 (7th)	WHIP	1.	25 (1											т				0				
EASTERNILAGUE NORTHWAST W L PCT GB EB LD STRK RA DIFF X-WL HOME AUW >500 ALL-TIME VS. POR C29-22, 4-1-4} ALL-TIME VS. POR C29-22, 4-1-4 ALL-VIME C20-28 VS. POR C29-22, 4-1-4 ALL-VIME VS. POR C29-22, 4-1-4 C20-28 C1-0-1	.231 (T2nd)	BAA	.2	16 (1	st)	Ag	usti	n Ra	amir	ez	9		7-2		1	11	8.3	3	1		0	1	.75
Somerset NYY • 31 21 59 - 8-2 W5 305 189 +116 37.15 14.10 17.11 157 ALL-TIME VS. POR (8-5, 1-0, -1). 2023* vs. Portland (8-5, 1-0, -1). 2022* vs. Portland (8-5, 1-0, -1). 202* vs. Portland (8-5, 1-0, 1).		E/	\S T	ER	NL	.E/	\Gl	JE S	STA	ND	DING	S					VS	. P	OR	TL	AN	D	
Separation NVM 27 23 540 30 16 8-2 W2 186 199 -13 23-27 14-13 13-10 11-16 2023 VS. Portland I(8-5, 1-0-1) 2022 VVS. Portland (15-11, 2-1-2) 2022 VVS. Portland (15-1, 2-1) 200 V	EASTERN LEAGUE NORTHE	EAST W	L	PCT	GB	E#	L10	STRK	RS	RA	DIFF	X-W/L	HOME	AWAY	>.500					חסח			
Weigname 27 23 340 30 16 8-2 W2 186 199 -13 23-27 14-13 13-10 11-16 20222* V.S. Portland (15-11, 2-1-2) 2021 V.S. Portland (15-11, 2-1-2) 200 V.S. Portland (15-1, 12-1)	Somerset NYY	* 21																	KEU	υπυ			
Portland BOS 26 26 5.00 5.0 1.0 5.5 L2 261 2.9 2.4 1.411 1.215 1.514 2021 JUST		51	21	.596	-	-	8-2	W5	305	189	+116	37-15	14-10	17-11	15-7			1E v	s. PC)R (2			
Properticate Properity Properity <td>Binghamton NYM</td> <td></td> <td></td> <td></td> <td>- 3.0</td> <td>- 16</td> <td></td> <td></td> <td></td> <td></td> <td></td> <td></td> <td></td> <td></td> <td></td> <td>2</td> <td>2023 v</td> <td>1E v s. P</td> <td>s. P(ortla</td> <td>)R (2 nd (8</td> <td>3-5, 1</td> <td>I-0-1</td> <td>)</td>	Binghamton NYM				- 3.0	- 16										2	2023 v	1E v s. P	s. P(ortla)R (2 nd (8	3-5, 1	I-0-1)
Martine Coll 23 28 451 7.5 11 3.7 W1 219 2.6 5.7 2.0.31 11.14 12.14 12.15 50M 2.26 7.0 20 28 8.7 28 8.8 8.8 8.8 0.95 Mew Hampshire TOR 20 29 4.08 9.5 10 5.5 W1 2.5 C41 -16 2.3.2 10.14 10.15 6.17 OPP 2.3.3 7.6 1.0 7.8 2.8 7.8 2.8 7.8 2.8 7.8 2.8 7.8 2.8 7.8 2.8 7.8 2.8 7.8 2.8 7.8 2.8 7.8 2.8 7.8 2.8 7.8 2.8 7.8 2.8 7.8 2.8 7.8 2.8 7.8 2.8 7.8 2.8 7.8 2.8 7.8 7.8 7.8 7.8 7.8 7.8 7.8 7.8 7.8 7.8 7.8 7.8 7.8 7.8 7.8 7.8 7.8 7.8 7.8 7.8 <th7.8< th=""> 7.8 7.8<td>u_l≫a,</td><td>1 27</td><td>23</td><td>.540</td><td></td><td></td><td>8-2</td><td>W2</td><td>186</td><td>199</td><td>-13</td><td>23-27</td><td>14-13</td><td>13-10</td><td>11-16</td><td>2 20</td><td>2023 v 22* vs</td><td>1E v s. P s. Po</td><td>s. P(ortla</td><td>)R (2 nd (8 nd (1</td><td>8-5, 1 5-11</td><td>l -0-1 , 2-1</td><td>) -2)</td></th7.8<>	u _l ≫a,	1 27	23	.540			8-2	W2	186	199	-13	23-27	14-13	13-10	11-16	2 20	2023 v 22* vs	1E v s. P s. Po	s. P(ortla)R (2 nd (8 nd (1	8-5, 1 5-11	l -0-1 , 2-1) -2)
SOM 5.20 7.0 2.0 7.0 2.0 7.0 2.0 7.0 2.0 7.0 2.0 7.0 2.0 7.0 2.0 7.0 2.0 7.0 2.0 7.0 2.0 7.0 2.0 7.0 2.0 7.0 2.0 7.0 2.0 7.0 2.0 7.0 2.0 7.0 2.0 7.0 2.0 7.0 2.0 7.0 7.0 2.0 7.0 7.0 7.0 7.0 7.0 7.0 7.0 7.0 7.0 7.0 7.0 7.0 7.0 7.0 7.0 7.0 7.0 7.0 7.0 7.0 7.0 7.0 7.0 7.0 7.0 7.0 7.0 7.0 7.0 7.0 7.0 7.0 7.0 7.0 7.0 7.0 7.0 7.0 7.0 7.0 7.0 7.0 7.0 7.0 7.0 7.0 7.0 7.0 7.0 7.0 7.0 7.0 7.0 7.0 7.0 7.0 7.0 7.0 7.0 7.0 7.0 7.0 7.0 <th7< td=""><td>Portland BOS</td><td>۸ 27 26</td><td>23 26</td><td>.540 .500</td><td>5.0</td><td>13</td><td>8-2 5-5</td><td>W2 L2</td><td>186 261</td><td>199 239</td><td>-13 +22</td><td>23-27 28-24</td><td>14-13 14-11</td><td>13-10 12-15</td><td>11-16 15-16</td><td>2 20 2</td><td>2023 v 22* v: 2021 v</td><td>1E v s. P s. Pc s. Pc</td><td>s. PC ortla ortlar ortla</td><td>)R (2 nd (8 nd (1 nd (6</td><td>3-5, 1 5-11 3-6, 1</td><td> -0-1 , 2-1 -0-1</td><td>) -2))</td></th7<>	Portland BOS	۸ 27 26	23 26	.540 .500	5.0	13	8-2 5-5	W2 L2	186 261	199 239	-13 +22	23-27 28-24	14-13 14-11	13-10 12-15	11-16 15-16	2 20 2	2023 v 22* v: 2021 v	1E v s. P s. Pc s. Pc	s. PC ortla ortlar ortla)R (2 nd (8 nd (1 nd (6	3-5, 1 5-11 3-6, 1	-0-1 , 2-1 -0-1) -2))
EASTERN LEAGUE SOUTHWEST W L PCT GB E# L0 STRK R DIF X-WL HOME AWAV 2.00 Player G H B K0 R R R R R R R R R R R R R R R R R R R R R R R R R R R R R R R R R R R R R R R R R R R R R R R R R R R R R R R R R R R R R R R R R R R R R R R R R R R R R R R R R R R R R R R R R R R R R R R R R	Portland BOS	4 27 26 25	23 26 27	.540 .500 .481	5.0 6.0	13 12	8-2 5-5 5-5	W2 L2 L1	186 261 200	199 239 231	-13 +22 -31	23-27 28-24 23-29	14-13 14-11 6-16	13-10 12-15 19-11	11-16 15-16 11-16	2 20 2 * Team	2023 v 22* vs 2021 v two-ga AVG	ME v s. P s. P s. P s. P me pl R	s. PC ortla ortlar ortla ayoff s HR)R (2 nd (8 nd (1 nd (6 series so	3-5, 1 5-11 5-6, 1 win ir вв	I-0-1 , 2-1 I-0-1 iclude sв) -2)) d ops
$ \begin bar bar bar bar bar bar bar bar bar bar$	Portland BOS	4 27 26 25 23	23 26 27 28	.540 .500 .481 .451	5.0 6.0 7.5	13 12 11	8-2 5-5 5-5 3-7	W2 L2 L1 W1	186 261 200 219	199 239 231 276	-13 +22 -31 -57	23-27 28-24 23-29 20-31	14-13 14-11 6-16 11-14	13-10 12-15 19-11 12-14	11-16 15-16 11-16 12-15	20 20 2 * Team SOM	2023 v 22* vs 2021 v two-ga Avg .226	IE v s. P s. P s. P s. P s. P s. P r r 70	s. PC ortla ortla ortla ayoff s HR 20)R (2 nd (8 nd (1 nd (6 series so 87	3-5, 1 5-11 3-6, 1 win ir вв 78	I -0-1 , 2-1 I -0-1 nclude sв 28) -2)) d .764
A C C C C C C C C C C C C C C C C C C C C C C C C C C C C C C C C C C C C C C C C C C C C C C C C C C C C C C C C C C C C C C C C C C C C C C C C C C C C C C C C C C C C C C C C C C C C C C C C C C C C C C C C C C C C C C C C C C C <thc< th=""> <thc< th=""> <thc< th=""></thc<></thc<></thc<>	Portland BOS	4 27 26 25 23 TOR 20	23 26 27 28 29	.540 .500 .481 .451 .408	5.0 6.0 7.5 9.5	13 12 11 10	8-2 5-5 5-5 3-7 5-5	W2 L2 L1 W1 W1	186 261 200 219 245	199 239 231 276 261	-13 +22 -31 -57 -16	23-27 28-24 23-29 20-31 23-26	14-13 14-11 6-16 11-14 10-14	13-10 12-15 19-11 12-14 10-15	11-16 15-16 11-16 12-15 6-17	2 20 2 * Team SOM OPP	2023 v 22* vs 2021 v atwo-gat AVG .226 .234	IE v s. P s. P s. P s. P me pl R 70 54	s. PC ortla ortla ortla ayoff s HR 20 10	DR (2 nd (8 nd (1 nd (1 series so 87 132	3-5, 1 5-11 5-6, 1 win ir вв 78 63	I-0-1 , 2-1 I-0-1 iclude SB 28 38) -2)) d .764 .693
Akron CLE 24 28 462 5.0 13 2.8 L2 2.8 L2 2.9 1.0 1.0 2.4 2.8 4.62 5.0 13 3.7 W2 2.2 2.38 -1.6 2.4.2 1.5.10 1.5.10 1.5.10 1.5.10 1.5.10 1.5.10 1.5.10 1.5.10 1.5.10 1.5.10 1.5.10 1.5.10 1.5.10 1.5.10 1.5.10 1.5.10 1.5.10 1.5.10 1.5.10 1.5.10 1.5.10 1.5.10 1.5.10 1.5.10 1.5.10 1.5.10 1.5.10 1.5.10 1.5.10 1.5.10 1.5.10 1.5.10 1.5.10 1.5.10 1.5.10 1.5.10 1.5.10 1.5.10 1.5.10 1.5.10 1.5.10 1.5.10 1.5.10 1.5.10 1.5.10 1.5.10 1.5.10 1.5.10 1.5.10 1.5.10 1.5.10 1.5.10 1.5.10 1.5.10 1.5.10 1.5.10 1.5.10 1.5.10 1.5.10 1.5.10 1.5.10 1.5.10 1.5.10 1.5.10 1.5.10 1.5.10 1.5.10 1.5.10 1.5.10 1.5.10 1.5.10	Portland BOS Reading PHI Hartford COL New Hampshire T EASTERN LEAGUE SOUTH	1 27 26 25 23 TOR 20 WEST W	23 26 27 28 29 4	.540 .500 .481 .451 .408 PCT	5.0 6.0 7.5 9.5	13 12 11 10	8-2 5-5 3-7 5-5 L10	W2 L2 L1 W1 W1 STRK	186 261 200 219 245 RS	199 239 231 276 261 RA	-13 +22 -31 -57 -16 DIFF	23-27 28-24 23-29 20-31 23-26 X-W/L	14-13 14-11 6-16 11-14 10-14 HOME	13-10 12-15 19-11 12-14 10-15 AWAY	11-16 15-16 11-16 12-15 6-17 ≻.500	Z 20 2 * Team SOM OPP Player Burt, M	2023 v 22* vs 2021 v two-gal AVG .226 .234 G 7	ME v s. P s. P s. P s. P s. P s. P s. P r s. P s. P s. P s. P s. P s. P s. P s. P	s. PC ortla ortlar ortla ayoff s HR 20 10 8 AVG 2 318	DR (2 nd (8 nd (1 nd (1 series so 87 132 SB RBI 1 3	3-5, 1 5-11 5-6, 1 win ir вв 78 63 к н	I-0-1 , 2-1 I-0-1 iclude SB 28 38 iR BB 2 1) -2)) d 0PS .764 .693 so ops 3 .939
Skichmond SF 28 24 .538 10 17 5-5 L1 24 29 +17 28-24 15-9 13-15 12-12 Palensky, A 6 2 14-143 3 1 5< 0 6 1 .655 Akron CLE 24 28 .462 5.0 13 3-7 W2 222 238 -16 24-28 15-10 9-18 16-18 Ramizez, A 1 2 4.500 0 0 0 0 0 0 1 200 1 200 1 200 1 200 1 200 1 200 1 200 1 200 1 200 1 200 1 200 1 200 1 200 1 200 1 200 1 200 1 200 1 200 1 200 1 200 1 200 1 200 1 200 1 200 1 200 1 200 1 200 1 200 1	Portland BOS Reading PHI Hartford COL New Hampshire T EASTERN LEAGUE SOUTH Frie DET Frie DET	1 27 26 25 23 TOR 20 WEST W • 24	23 26 27 28 29 4 29 29 23	.540 .500 .481 .451 .408 PCT .558	5.0 6.0 7.5 9.5 GB	13 12 11 10 E#	8-2 5-5 3-7 5-5 L10	W2 L2 L1 W1 STRK L1	186 261 200 219 245 RS 234	199 239 231 276 261 RA 216	-13 +22 -31 -57 -16 DIFF +18	23-27 28-24 23-29 20-31 23-26 X-W/L 28-24	14-13 14-11 6-16 11-14 10-14 HOME 15-13	13-10 12-15 19-11 12-14 10-15 AWAY 14-10	11-16 15-16 11-16 12-15 6-17 ≻.500 6-6	2 20 2 * Team SOM OPP Player Burt, M Dunham, E	2023 v 22* v 2021 v two-gat Avg .226 .234 G 1 7	ME v s. P s. P s. P s. P s. P s. P r 70 54 1 A	s. PC ortla ortla ayoff s HR 20 10 B AVG 2 318 4 .000	DR (2 nd (8 nd (1 nd (1 series so 87 132 SB RBI 1 3	3-5, 1 5-11 5-6, 1 win ir вв 78 63 к н	I-0-1 , 2-1 I-0-1 iclude SB 28 38 iR BB 2 1) -2) d OPS .764 .693 so oPS 3 939 1 .000
ANDICE 24 26 A62 5.0 13 37 W2 222 236 -10 24+26 15-10 9-16 16-16 Rice, B 1 2 5.400 0 0 1 8.00 1 9 1 8.00 1 9 1 9 10 10 10 1 10 1 10 1 10 1 10 1 10 1 10 1 10 1 10 1 10 10 10 1 10 10 10 10 10 10 10 10 10 10 10 10 10 10 10 10 10 10 10 10 10 10 10 10 10 10 10 10 10 10 10 10 10 10 10 10 10 10 10 10 10 10 10 10 10 10 10 10 10 10 10 10 10 10 10 10 10	Portland BOS Reading PHI Hartford COL New Hampshire T EASTERN LEAGUE SOUTH Frie DET Frie DET	1 27 26 25 23 TOR 20 WEST W • 24	23 26 27 28 29 4 29 29 23	.540 .500 .481 .451 .408 PCT .558	5.0 6.0 7.5 9.5 GB	13 12 11 10 E#	8-2 5-5 3-7 5-5 L10 6-4	W2 L2 L1 W1 STRK L1	186 261 200 219 245 RS 234	199 239 231 276 261 RA 216	-13 +22 -31 -57 -16 DIFF +18	23-27 28-24 23-29 20-31 23-26 X-W/L 28-24	14-13 14-11 6-16 11-14 10-14 HOME 15-13	13-10 12-15 19-11 12-14 10-15 AWAY 14-10	11-16 15-16 11-16 12-15 6-17 ≻.500 6-6	2 20 2 3 3 5 0 M 9 Player Burt, M Dunham, E Durbin, C Gasper, M	2023 v 22* v 2021 v two-gal Avg .226 .234 G 1 7 1 1 1 11 1 5	IE v s. P s. P s. P s. P s 70 54 1 A 7 2 0 0 4 3 1	s. PC ortla ortla ayoff s HR 20 10 8 AVG 2 .318 4 .000 3 .233 5 .200	DR (2 nd (8 nd (1 nd (1 series so 87 132 SB RBI 1 3	3-5, 1 5-11 5-6, 1 win ir вв 78 63 к н	I-0-1 , 2-1 I-0-1 iclude SB 28 38 iR BB 2 1) -2)) d OPS .764 .693 so 0PS 3 .939 1 .000 2 .685 2 .768
# Harrisburg WSH 24 28 .462 5.0 13 2.8 L2 220 199 +21 28-24 17-10 7-18 8-14 Resarrio, J 11 6 36 .167 1 6 2 2 9 10 .666	Portland BOS Reading PHI Hartford COL New Hampshire T EASTERN LEAGUE SOUTH	1 27 26 25 23 TOR 20 WEST W 21 21	23 26 27 28 29 L 29 2 2 3 23 3 24	.540 .500 .481 .451 .408 <u>PCT</u> .558 .538	5.0 6.0 7.5 9.5 GB - 1.0	13 12 11 10 E# - 17	8-2 5-5 3-7 5-5 L10 6-4 6-4	W2 L2 L1 W1 STRK L1 L2	186 261 200 219 245 RS 234 229	199 239 231 276 261 RA 216 262	-13 +22 -31 -57 -16 DIFF +18 -33	23-27 28-24 23-29 20-31 23-26 X-W/L 28-24 23-29	14-13 14-11 6-16 11-14 10-14 HOME 15-13 17-10	13-10 12-15 19-11 12-14 10-15 AWAY 14-10 11-14	11-16 15-16 11-16 12-15 6-17 ≻.500 6-6 17-19	2 200 2 * Team SOM OPP Player Burt, M Dunham, E Durbin, C Gasper, M Jones, S	2023 v 22* v 2021 v two-gat AVG .226 .234 6 I 7 0 11 11 5 1	AE v s. P s. P s. P c s. P c s b c c c c c c c c c c	s. PC ortla ortla ayoff s HR 20 10 8 AVG 2 .318 4 .000 3 .233 5 .200 4 .000	DR (2 nd (8 nd (1 nd (1 series so 87 132 SB RBI 1 3	3-5, 1 5-11 5-6, 1 win ir вв 78 63 к н	I-0-1 , 2-1 I-0-1 iclude SB 28 38 iR BB 2 1) -2)) d OPS .764 .693 so 0PS 3 .939 1 .000 2 .685 2 .768 3 .000
	Portland BOS Reading PHI Hartford COL New Hampshire T EASTERN LEAGUE SOUTHY Erie DET Bowie BAL Richmond SF	1 27 26 25 23 TOR 20 WEST W 21 21 21	23 26 27 28 29 7 L 23 3 23 3 24 3 24	.540 .500 .481 .451 .408 PCT .558 .538 .538	5.0 6.0 7.5 9.5 GB - 1.0 1.0	13 12 11 10 <i>E#</i> 17 17	8-2 5-5 3-7 5-5 L10 6-4 6-4 5-5	W2 L2 L1 W1 STRK L1 L2 L1	186 261 200 219 245 RS 234 229 246	199 239 231 276 261 RA 216 262 229	-13 +22 -31 -57 -16 DIFF +18 -33 +17	23-27 28-24 23-29 20-31 23-26 X-W/L 28-24 23-29 28-24	14-13 14-11 6-16 11-14 10-14 HOME 15-13 17-10 15-9	13-10 12-15 19-11 12-14 10-15 AWAY 14-10 11-14 13-15	11-16 15-16 11-16 12-15 6-17 ≻.500 6-6 17-19 12-12	Zean Zean Som OPP Player Burt, M Dunham, E Durbin, C Gasper, M Jones, S Palensky, A Ramirez, A	2023 v 22* v 2021 v two-ga AVG .226 .234 6 1 11 11 5 3 1 0 6 3 1 1	NE v s. P s. P s. P s. P s b c c c c c c c c c c	S. PC ortlan ortlan ayoff s HR 20 10 8 AVG 2 .318 4 .000 3 .233 5 .200 4 .000 4 .143 4 .500	DR (2 nd (8 nd (1 nd (1 series so 87 132 SB RBI 1 3	3-5, 1 5-11 5-6, 1 win ir вв 78 63 к н	I-0-1 , 2-1 I-0-1 iclude SB 28 38 iR BB 2 1) -2) d OPS .764 .693 so 098 3 .000 2 .685 2 .768 3 .000 1 .695 0 .1250
Itoona PIT 23 27 .460 5.0 14 5-5 W1 191 219 -28 22-28 16-14 7-13 12-13 Tomesha.E 1 0 3 .000 0 1 0 2.50	 Portland BOS Reading PHI Hartford COL New Hampshire T EASTERN LEAGUE SOUTHP Erie DET Bowie BAL Richmond SF Akron CLE 	1 27 26 25 23 TOR 20 WEST W • 29 21 21 21 21 21	23 26 27 28 29 L 29 23 3 24 3 24 3 24 4 28	.540 .500 .481 .451 .408 PCT .558 .538 .538 .538	5.0 6.0 7.5 9.5 GB - 1.0 1.0 5.0	13 12 11 10 <i>E#</i> 17 17 17	8-2 5-5 3-7 5-5 L10 6-4 6-4 5-5 3-7	W2 L2 L1 W1 STRK L1 L2 L1 W2	186 261 200 219 245 RS 234 229 246 222	199 239 231 276 261 RA 216 262 229 238	-13 +22 -31 -57 -16 DIFF +18 -33 +17 -16	23-27 28-24 23-29 20-31 23-26 X-W/L 28-24 28-24 23-29 28-24 28-24 24-28	14-13 14-11 6-16 11-14 10-14 HOME 15-13 17-10 15-9 15-10	13-10 12-15 19-11 12-14 10-15 AWAY 14-10 11-14 13-15 9-18	11-16 15-16 12-15 6-17 ×.500 6-6 17-19 12-12 16-18	Zean Xean SOM OPP Player Burt, M Dunham, E Durbin, C Gasper, M Jones, S Palensky, A Ramiroz, A Rice, B	2023 V 22* V 2021 V two-ga AVG .226 .234 G I 11 11 11 11 5 1 1 1 1 1 1 1 1 1 1 1	NE v s. P s. P s. P s. P R 70 54 4 4 4 4 4 4 4 4 4 	B Avg 10 10 10 10 10 10 10 10 10 10 10 10 10 10 10 10 10 10 10 10 10 10 10 10 10 10 10 10 10 10 10 10 10 10 10 10 10 10 10 10 10 10 10 10 10 10 10 10 10 10 10 10 10 10 10 10 10 10 10 10 10 10 10 10 10 10 10 <	DR (2 nd (8 nd (1 nd (1 series so 87 132 SB RBI 1 3	3-5, 1 5-11 5-6, 1 win ir вв 78 63 к н	I-0-1 , 2-1 I-0-1 iclude SB 28 38 iR BB 2 1	<pre>)-2) d OP5</pre>

SERIES PROBABLES

Date	Time	Portland Starters	Somerset Starters
Tue. 8/29	6:00	RHP Hunter Dobbins (4-4, 4.65 ERA)	RHP Yoendrys Gomez (0-2, 3.14 ERA)
Wed. 8/30	6:00	RHP CJ Liu (5-7, 5.51 ERA)	RHP Richard Fitts (9-5, 3.16 ERA)
Thu. 8/31	6:00	RHP Angel Bastardo (0-0, 4.50 ERA)	RHP Drew Thorpe (3-0, 1.29 ERA)
Fri. 9/1	6:00	RHP Isaac Coffey (6-3, 3.51 ERA)	RHP Matt Sauer (3-3, 4.03 ERA)
Sat. 9/2	1:00	RHP Wikelman Gonzalez (2-1, 2.88 ERA)	RHP Blane Abeyta (8-6, 5.68 ERA)
Sun. 9/3	1:00	RHP Hunter Dobbins (4-5, 4.47 ERA)	RHP Yoendrys Gomez (0-2, 2.87 ERA)

FIRST HALF DAY-BY-DAY

Her Her <th></th> <th></th> <th></th> <th></th> <th></th> <th></th> <th>שרעהש</th> <th>יונהאשריני</th> <th></th> <th></th> <th></th>							שרעהש	יונהאשריני			
V/1 V/1 <th>APRIL</th> <th>OPPONENT</th> <th>SCORE</th> <th>RESULT</th> <th>RECORD</th> <th>WINNER</th> <th>LOSER</th> <th>SAVE</th> <th># H / HR /K (P) / RISP</th> <th>ATT.</th> <th>TIME (delay)</th>	APRIL	OPPONENT	SCORE	RESULT	RECORD	WINNER	LOSER	SAVE	# H / HR /K (P) / RISP	ATT.	TIME (delay)
48. with Harrishung 5-0 W 2-0 Will Warren Mitchell Parker - 6/1/12/17-4 - 158/77 411 Big Ingluenten 7-8 W 3 Jaclaf Micrae Kate Dismon - 7/3 11/2 5/2 216 7/3 11/2 5/2 216 236 36 4/14 Biglighanton 6-0 W 4-3 Daving Parker - 7/1/3 11/2 5/2 36 36 4/16 Biglighanto 6-0 W 4-3 Daving Parker - - 7/1/3 11/2 36 36 4/16 With Minghine 5-1 W 5-4 Hearing Hinghine - - 7/1/3 11/3 36 21/3 21/3 21/3 21/3 21/3 21/3 21/3 21/3 21/3 21/3 21/3 21/3 21/3 21/3 21/3 21/3 21/3 21/3 21/3 21/3 21/3 21/3 21/3 <td>4/6</td> <td>vs. Harrisburg</td> <td>*POSTPO</td> <td>NED TO 4/8</td> <td>DUE TO WE</td> <td>ATHER*</td> <td></td> <td></td> <td></td> <td></td> <td></td>	4/6	vs. Harrisburg	*POSTPO	NED TO 4/8	DUE TO WE	ATHER*					
48 ^m vs. Harrisburgi 9.0 3 L 2-1 Other Binding Claste Demoty Annet Willingham 3/1/11/12-brc-3 4.522 23 Fifth 10 Binghanton 7.8 L 2.3 Samp Timorre Samp Timorre Justin Dentano - 1/1/11/12-brc-3 4.522 2.58 2.58 11 Binghanton 7.8 L 2.3 Samp Timorre Samp Timorre Justin Dentano - 1/1/12/11/12-brc-3 4.58 2.58 2.58 2.58 2.58 2.58 2.58 2.58 2.58 2.58 2.58 2.58 2.58 2.58 2.58 2.58 2.58 2.58 2.58 2.58 2.58 2.58 2.58 2.58 2.58 2.58 2.58 2.58 2.58 2.58 2.58 2.58 2.58 2.58 2.58 2.58 2.58 2.58 2.58 2.58 2.58 2.58 2.58 2.58 2.58 2.58 2.58 2.58 2.58 2.58	4/7	vs. Harrisburg	6-5	W	1-0	Alex Mauricio	Carlos Romero	-	7 / 2 / 10 / 1-for-5	4,071	2:33
V11 Ø Binghantom P W Jassin Manne Nalm Carmey - P/7 J V V/P - V/P - S All 2 28 V11 Ø Binghantom P U Jassin Carmey - P/7 J V V/P - S All 2 28 V11 Ø Binghantom P U V11 Ø Binghantom P Ø Binghantom Ø Binghantom <thø binghantom<="" th=""> Ø Binghantom Ø Binghant</thø>	4/8	vs. Harrisburg	5-0	W	2-0	Will Warren	Mitchell Parker	-	6/1/9/2-for-4	-	1:58 (F/7)
V12 Binghamton B. Binghamton B. Binghamton B. Binghamton B. D. Sourney Townson, Streen Alexange,	4/8*	vs. Harrisburg	0-3	L	2-1	Orlando Ribalta	Clayton Beeter	Amos Willingham	3 / 0 / 10 / 0-for-3	4,522	2:16 (F/7)
4/13 6 Binghamton 7 8 L 3.3 Summy Tavarez Sumon Journings - 101/11/12/an-10 128 306 4/16 6 Binghamton 6 V 4.3 6 Binghamton 6 7/1.9 1/1.9 7/1.9 1/1.9 7/1.9 1/1.9 7/1.9 1/1.9 7/1.9 1/1.9 1/1.9 1/1.9 1/1.9 1/1.9 1/1.9 1/1.9 1/1.9 1/1.9 1/1.9 1/1.9 1/1.9 1/1.9 1/1.9 1/1.9 1/1.9 1/1.9 1/1.9 1/1.9 1/1.9 1/1.9 1/1.9 1/1.9 1/1.9 1/1.9 1/1.9 1/1.9 1/1.9 1/1.9 1/1.9 1/1.9 1/1.9 1/1.9 1/1.9 1/1.9 1/1.9 1/1.9 1/1.9 1/1.9 1/1.9 1/1.9 1/1.9 1/1.9 1/1.9 1/1.9 1/1.9 1/1.9 1/1.9 1/1.9 1/1.9 1/1.9 1/1.9 1/1.9 1/1.9 1/1.9 1/1.9 1/1.9 1/1.9 1/1.9 1/1.9 1/1.9 1/1.9 1/1.9 1/1.9 1/1.9 1/1.9 1/1.9	4/11	@ Binghamton	7-6	W		Justin Maese	Nolan Clenney	-	7 / 3 / 14 / 2-for-5	4,483	2:46
4/13 6 Binghamton 7 8 L 3.3 Summy Tavarez Sumon Journings - 101/11/12/an-10 128 306 4/16 6 Binghamton 6 V 4.3 6 Binghamton 6 7/1.9 1/1.9 7/1.9 1/1.9 7/1.9 1/1.9 7/1.9 1/1.9 7/1.9 1/1.9 1/1.9 1/1.9 1/1.9 1/1.9 1/1.9 1/1.9 1/1.9 1/1.9 1/1.9 1/1.9 1/1.9 1/1.9 1/1.9 1/1.9 1/1.9 1/1.9 1/1.9 1/1.9 1/1.9 1/1.9 1/1.9 1/1.9 1/1.9 1/1.9 1/1.9 1/1.9 1/1.9 1/1.9 1/1.9 1/1.9 1/1.9 1/1.9 1/1.9 1/1.9 1/1.9 1/1.9 1/1.9 1/1.9 1/1.9 1/1.9 1/1.9 1/1.9 1/1.9 1/1.9 1/1.9 1/1.9 1/1.9 1/1.9 1/1.9 1/1.9 1/1.9 1/1.9 1/1.9 1/1.9 1/1.9 1/1.9 1/1.9 1/1.9 1/1.9 1/1.9 1/1.9 1/1.9 1/1.9 1/1.9 1/1.9 1/1.9	4/12	@ Binghamton	8-9	L	3-2	David Griffin	Richard Fitts	Justin Courtney	7/3/15/2-for-6	1,672	2:28
4/14 Ø Binghamon 0 W 4.3 Chryon Bautor Dm (hand) - 7/17/19/19/19/19 4.78 2.23 4/16 Ø Binghamon D.7 L 5.3 Hantor Farzans Anderson Manza Name	4/13	@ Binghamton	7-8	L		Sammy Tavarez	Steven Jennings	- '	10 / 1 / 11 / 2-for-10	1,286	3:06
H15 Ø Binghamton 5-1 W 5-3 Gray Ferture Janis Parto Nate Lawreit 10/10/19/16-for 1/1 235 215 H16 Ø Binghamton 1-2 U 5-4 Janis Mease Janis Mease <thjanis janis="" janis<="" th=""> Janis Janis</thjanis>	4/14		6-0	W				-			
VIID 0.2 L 5-4 Hunter Parsons Anderson Munce Nate Lavander 2/3/3/9-16-14-3 1,330 2:15 VIID v. New Hamphine 4-3 L 5-5 Son Medien Fild in Fild Juin Machine 13/3/9/16-16-3 3,00 2:20 VIID v. New Hamphine 4-3 L 5-5 Son Medien Fild in Fild Juin Machine Tunn Machine 5/9/17/21-16-3 3,00 2:20 2:30 VIID v. New Hamphine 7-3 L 7-7 Adam Kolfenstein Graph Ferter - 2/0 2:10 2:16 2:21 VIID Seven Jenning Juin Machine 7/13/9/14-ori 3:247 2:24 2:23 VIID WIID Tunner Machine Tunner Machine 7/0/17/24-ori 3:247 2:24 2:24 2:24 2:24 2:24 2:24 2:24 2:24 2:24 2:24 2:24 2:24 2:24 2:24 2:24 2:24 2:24 2:24 2:24 2:24				W				-			
Hile v. New Hampshine 17.9 W 6.4 Justim Maese John Concepcion				L				Nate Lavender			
VIIS vs. New Hampshim 4-3 L 6-5 Sam Mellen Richard Fitts Jimmy Robins Jimmy								-			
d/20 vs. New Hampshine 3-2 L 6-6 Toy Watson Michael Giacone 6///1/3/1-6r-8 6.3015 3:015 3:015 3:015 3:015 3:015 3:015 3:015 3:015 3:015 3:015 3:015 3:015 3:015 3:015 3:015 3:015 3:015 3:015 3:015 3:015 3:015 3:015 3:015 3:015 3:015 3:015 3:015 3:015 3:015 3:015 3:015 3:015 3:015 3:015 3:015 3:015 3:015 3:015 3:015 3:015 3:015 3:015 3:015 3:015 3:015 3:015 3:015 3:015 3:015 3:015 3:015 3:015 3:015 3:015 3:015 3:015 3:015 3:015 3:015 3:015 3:015 3:015 3:015 3:015 3:015 3:015 3:015 3:015 3:015 3:015 3:015 3:015 3:015 3:015 3:015 3:015 3:015 3:015 3:015 3:015 3:015 3:015 3:015 3:015 3:015				i.				Jimmy Burnette			
M21 w. N. Nev Hampshine 3-2 W 7-6 Chipron Beeter Jummy Robbins Tanner Myatt 2/10/81/-06-6 6.321 2.32 M22 w. N. We Hampshine 7-3 W B-7 Bites Astron Sam Robberse Justin Wilson 71/21/12/01-66 6.311 2.32 2.16 3.21 2.16 3.21 2.16 3.21 2.16 3.21 2.16 3.21 2.16 3.21 2.16 3.21 2.21 2.16 3.21 2.21 3.21 3.21 3.21 3.21 3.21 3.21 3.21 3.21 3.21 3.21 3.21 3.21 3.21 3.21 3.21 3.21 3.21 3.21 3.21 3.21 3.21 3.21 3.21 3.21 3.21 3.21 3.21 3.21 3.21 3.21 3.21 3.21 3.21 3.21 3.21 3.21 3.21 3.21 3.21 3.21 3.21 3.21 3.21 3.21 3.21 3.21 3.21								-			
vizz viz. viz. <thviz.< th=""> viz. viz. <thv< td=""><td></td><td></td><td></td><td></td><td></td><td></td><td></td><td>Tanner Myatt</td><td></td><td></td><td></td></thv<></thviz.<>								Tanner Myatt			
4/23 w.s. New Hampshine 7.3 W 6-7 Bias Castano Sam Robbersa - 7/3/9/114or6 4.210 216 4/26 W Harrisburg 4-3 W 10-7 Reinhard Erits Mitchell Parker - 9/0.110/4-nr-10 2.231 4/26 W Harrisburg 4-3 W 10-7 Reinhard Erits Mitchell Parker - 9/0.110/4-nr-10 2.231 4/26 W Harrisburg 3-2 W 10-7 Reinhard Reinhard Tomar Myat 7/0.9/3/4-rg - 2.201(F7) 4/27 W Harrisburg 5-2 W 12-7 Mitchell Parker Isand Schaller Tomar Myat 7/0.9/3/4-rg 4.51 2.201(F7) 4/26 W 13-8 Blas Castano Lias Morene Isand Castone 1.110/2/10-8 3.302 2.221 5/2 W Northell 1.48 Blas Castano Isand Castone 1.110/2/10-11 3.302 2.211 1.110/2/10-11 3.302 2.211											
4/25 W 9-7 Biner Abnyta Jatelson Rutledge Justin Wilson 7/2/7/24-0-6 1,822 223 4/27 W Harrisburg -75 W 11-7 Siewen Jamnings Brandi Herrera Indigo Diaz 5/1 / 9/1 / 1-4-4 4,242 223 4/27 W 11-7 Siewen Jamnings Brandi Herrera Indigo Diaz 7/1 / 9/3 / 9/3 - 2 256 4/28 W 12-8 Michael Discours Tamor Myatt 7/1 / 9/3 / 9/3 - 2 228 (F/7) 4/28 W 12-8 Michael Discours Lisandro Santos 7/1 / 9/1 / 9/4 / 9/1 / 9/1 / 9/2 4,851 220 (F/7) 4/28 V. Binghamton 1-5 L 13-8 Dam Hamel Lisandro Santos -10 1/1 / 1/2 / 1-0-5 3,101 2.19 5/5 v. Binghamton 1-5 L 13-8 Dam Hamel Hichard Fitts -10 1/1 / 1/2 / 1-0-5 3,101 2.19 5/5 v. Binghamton 1-5 L 1-8 Diata Diata -10 1/1 / 1/1 / 1/1 / 1/1 / 1/1 / 1/1 / 1/1 / 1/1 / 1/1 / 1/1 / 1/1 / 1/1 / 1/1 / 1/1 / 1/1 / 1/1 / 1/1								-			
4/26 0 Harrisburg 4.3 W 10.7 Richard Fitts								- Justin Wilson			
4/27 W Harrisburg 7-5 W 11-7 Steven Jennings Bonald Herrera Indig Diliz 9 / 0 / 10 / 4-for-10 2.347 2.55 4/28 W Harrisburg 3-2 W 12-7 Michael Biacoon Bial Schaller Tonner Myst 7 / 10 / 3 / 5 / 6 / 7 / 9 / 3 / 6 / 7 / 9 / 3 / 6 / 7 / 9 / 3 / 6 / 7 / 9 / 3 / 6 / 7 / 9 / 3 / 6 / 7 / 9 / 3 / 6 / 7 / 9 / 3 / 6 / 7 / 7 / 9 / 3 / 6 / 7 / 7 / 9 / 3 / 6 / 7 / 7 / 9 / 3 / 6 / 7 / 7 / 7 / 9 / 3 / 6 / 7 / 7 / 7 / 9 / 3 / 6 / 7 / 7 / 7 / 9 / 3 / 6 / 7 / 7 / 7 / 7 / 7 / 7 / 7 / 7 / 7								JUSUN WIISON			
4/28 © Harrisburg ***POSTPORD 10 4/29 DUE 10 WEATHER** Failed Schaller Tamer Myatt 7/1/9/3/tor-9 - 202 (F/7) 4/28 © Harrisburg CAVCELED DUE 10 RAN Biol Schaller Tamer Myatt 7/1/9/3/tor-9 - 202 (F/7) 4/28 © Harrisburg CAVCELED DUE 10 RAN Example Schaller Lisk Morrin - 7/1/9/3/tor-9 - 202 (F/7) 4/28 © Harrisburg CAVCELED DUE 10 RAN Example Schaller Lisk Morrin - 10/1/10/1/Scharts - 10/1/10/Scharts - 10/1/10/Scharts - 202 (F/7) - 202 (F/7) - 202 (F/7) - 202 (F/7) <								- -			
digs eth Harrisburg 3-2 W 12-7 Michael Giacone Haid Schaller Tamer Myatt 7/1/9/3-for-3 - 2.02(67) 4/30 W Harrisburg 5-0 L 8-0 104and Relatu - 7/1/9/3-for-3 - 2.02(67) 4/30 W Harrisburg 5-4 W 13-8 Dam Hande Santos - 1/1/1/2/10-16-3 - 2.02(67) 5/2 vs. Binghamton 7-4 W 13-8 Dam Hande Karlov - 10/1/1/1/2/10-16-3 3.01 2.19 5/4 vs. Binghamton 1-5 L 13-8 Dam Hande Karlov - 10/1/1/1/1/10/10-10 3.02 2.14 5/7 vs. Binghamton 1-3 W 15-8 Gray Fornerado - 13/3/5/3/10-16 5.318 2.214 5/10 Ø Portland 5-6 L 18-9 Blac Schaller List Marka 13/3/5/3/10-16 3.28 2.24 5/10 Ø Portland 5-1 W 13-9 Blac Schaller							Ronald Herrera	Indigo Diaz	9/0/10/4-for-10	2,947	2:55
H2/3** @ Harrisburg CAACULED DUE TO RAIN Lisandro Santos - 7/1/9/3-6/m3 4.851 2.20 (F/) MAY OPPONENT SCORE RESULT RECORD WINNER LOSER SAVE # H/HR //H //H //H //H //H //H //H //H //											/)
4/30 ØP Harrisburg CANCELLED DUE TO FANN FRCORD VINNER LOSER SAVE # I / HB // (P/, HSP ATT. TIME (delay) 5/2 vs. Binghamton 7.4 W 13-8 Bias Castano Luis Moreno Indiga Due 6/1 / 10/2 / 2no-6 3,010 2.19 5/4 vs. Binghamton 10.0 W 14-8 Will Warren Junior Santos - 10/1 / 1/4 / 3no-15 3,111 2.19 5/4 vs. Binghamton 10.0 W 14-8 Will Warren Junior Santos - 10/1 / 1/4 / 3no-16 3,121 2.49 5/7 vs. Binghamton 10.4 W 17-8 Bianc Aborys Kyle Wilson - 17/2 / 1/3 / 10-6 8.81 2.21 5/10 W Portland 5-6 L 18-9 Bias Castano Pinin Van Belle - 8/2 / 10/2 / 2no-14 3.583 3.04 (F/n) 5/11 Ø Portland 5-6 L 18-9 Bias Castano Pinin Van Belle - 8/2 / 10/2 / 2no-7 3.33 / 2 -2n								Ianner Myatt		-	
MAY OPPONENT SORE RESULT RECORD WINNER LOSER SAVE # H/HR/(P/HSP T.T. TIME (delay) 5/3 vs. Binghamton 1-5 L 13-8 Blas Castano Indigo Diaz (-1/10/2-for-5 3,05 22.34 5/3 vs. Binghamton 2-0 W 15-9 Blane Abeyta Fistory Tamer Myatt 5/1/15/10/16-15 3,13 2/49 5/5 vs. Binghamton 2-0 W 15-9 Steven Jennings Justin Guntrey Tamer Myatt 5/1/15/10/16-15 3,13 2/49 2/49 2/49 2/49 2/49 2/49 2/49 2/49 2/49 2/49 2/49 2/49 2/49 2/49 2/49 2/49 2/49 2/49 2/49 2/49 2/49 2/49 2/49 2/49 2/49 2/41 2/49 2/41 2/41 2/41 2/41 2/41 2/41 2/41 2/41 2/41 2/41 2/41 2/41 2/41 2/41 2/41						Urlando Ribalta	Lisandro Santos	-	//1/9/3-for-9	4,851	2:20 (F/7)
\$27 vs. Binghamton 7-4 W 13-8 Blas Castano Luis Moreno Indigo Diaz 6/11/10/2-for-5 3.02 2.34 \$54 vs. Binghamton 10-0 W 14-9 Will Warren Junior Santos - 10/1/14/3-for-15 3.13 2.49 \$54 vs. Binghamton 4-3 W 16-9 Steven Jennings Junior Santos - 10/1/14/14-for-5 5.13 2.12 \$56 vs. Binghamton 4-3 W 16-9 Bas Castano Junior Santos - 11/2/11/14-for-3 3.18 2.44 \$57 Vs. Binghamton 4-4 W 18-9 Bas Castano Prirain Valle - 8.1/2/10/2/cbr-1 3.58 2.41 \$50 Priraind 5-4 L 18-9 Bas Castano - 8.1/2/10/2/cbr-1 3.58 2.44 \$71 Ø Portiand 5-0 L 18-10 Pranemadre Hando Danabasetar - 8.1/2/10/2/cbr-1 7.38 2.14 \$71 Ø Portiand 5-10 L 20-11 Shasonosenple Ean-handinfeitter	4/30										
Sig vs. Binghamton 1-5 L 13-8 Dom Hamel Richard Fitts - 8/1/9/04or-5 3.01 219 5/5 vs. Binghamton 2-0 W 15-9 Steven Jennings Justin Qurthey Tanner 10/1/14/3-for-15 3.137 249 5/5 vs. Binghamton 1-2 W 15-9 Steven Jennings Justin Qurthey Tanner Myst 5/1/15/16/16-8 3.189 249 5/7 vs. Binghamton 1-2 W 17-9 Blane Abeyta Kyle Wilson - 13/2/5/3-for-8 5.88 2.214 5/10 Ø Portland 5-6 L 18-9 Blas Catano Finin Yan Belle - 8/2/10/2-for-14 3.533 3.04(F/10) 5/14 Ø Portland 5-10 L 19-10 Will Warren Chindon Beter - 3/0/11/1-for-10 7.388 2.57 5/14 Ø Portland 1-3 L 20-12 Branc Abeyta Luis Gueroro 6/0/12/11-for-7 7.88 2.14 5/17 W. Portland 1-3 L 22-13 Branc Abeyta Lu	MAY										
Side ws. Binghamton 10-0 W 14-9 Will Waren Junior Santos - 10/11/14/2-for-15 3,137 249 Sir vs. Binghamton 4-3 W 15-9 Strew Jenning Justin Courther Justin Valen Justin Valen Si/11/51/04-for-2 6,592 2:14 Sir vs. Binghamton 4-3 W 15-9 Strew Jenning Justin Valen Justin Valen Siri Valen	5/2	•						Indigo Diaz			
5/5 vs. Binghamton 2-0 W 15-9 Steven Jennings Justin Courtney Tanner Myatt 5/1/10/11-07-2 6,859 2:12 5/7 vs. Binghamton 11-2 W 17-9 Blane Abeyta Kyle Wilson - 13/3 / 1/3-for-8 5,881 221 5/7 Ø: Portland 5-6 L 18-9 Blace Satano Brain Van Belle - 11/3 / 11/3-10-r5 3,893 304 (F710) 5/11 Ø: Portland 5-6 L 18-10 Will Warren Chih-Jung Liu - 8/3 / 3/2-67-7 7,378 255 5/13 Ø: Portland 5-10 L 19-10 Will Warren Chih-Jung Liu - 3/3 / 1/6-r5 7,384 244 5/14 Ø: Portland 1-3 L 21-12 Tann Van Belle Elanchagnetter - 6/1/13 / 3/16-r5 7,384 244 5/17 vs. Reading 1-3 L 21-12 Cristan Hamandez Elac Lanane 6/1/1/13 / 4/6r-7 7,385 213 5/17 vs. Reading 1-3 L 21-12 Cristan Hamandez	5/3	vs. Binghamton	1-5	L	13-9	Dom Hamel	Richard Fitts	-	8/1/9/0-for-5	3,101	2:19
5/5 vs. Binghamton 2-0 W 15-9 Steven Jennings Justin Courtney Tanner Myatt 5/1/10/11-07-2 6,859 2:12 5/7 vs. Binghamton 11-2 W 17-9 Blane Abeyta Kyle Wilson - 13/3 / 1/3-for-8 5,881 221 5/7 Ø: Portland 5-6 L 18-9 Blace Satano Brain Van Belle - 11/3 / 11/3-10-r5 3,893 304 (F710) 5/11 Ø: Portland 5-6 L 18-10 Will Warren Chih-Jung Liu - 8/3 / 3/2-67-7 7,378 255 5/13 Ø: Portland 5-10 L 19-10 Will Warren Chih-Jung Liu - 3/3 / 1/6-r5 7,384 244 5/14 Ø: Portland 1-3 L 21-12 Tann Van Belle Elanchagnetter - 6/1/13 / 3/16-r5 7,384 244 5/17 vs. Reading 1-3 L 21-12 Cristan Hamandez Elac Lanane 6/1/1/13 / 4/6r-7 7,385 213 5/17 vs. Reading 1-3 L 21-12 Cristan Hamandez	5/4	vs. Binghamton	10-0	W	14-9	Will Warren	Junior Santos	-	10 / 1 / 14 / 3-for-15	3,137	2:49
5/16 vs. Binghamton 4.3 W 16-9 Gray Fentrer Jose Chacin Justiw Wilson 5/3/10/1-for-2 6,962 2:14 5/9 @ Portland 8-4 W 18-9 Blas Castano Brian Van Belle - 13/3/5/3-67-8 5.81 2:21 5/10 @ Portland 5-6 L Blas Days Fernandez - 8/2/10/2-10-14 3:53 3:34 (F/10-16 7:38 2:33 3:44 (F/10-16 7:38 2:33 3:44 (F/10-16 7:38 2:35 3:51 3:44 6:70 3:71.01 1:10-10 7:38 2:35 2:57 3:73 0:71.01 7:38 2:57 3:73 0:71.01 7:38 2:57 3:74 0:71.01 7:38 2:57 7:73 4:74 7:71.01 7:75.02 2:71 3:71 5:71 0:71.71 7:75.73 2:73 2:71 7:71 7:71.74 7:71.74 7:71.74 7:71.74 7:71.74 7:71.74 7:71.74 7:71.74 7:71.74 7:71.74 7:71.74 7:71.74 7:71.74 7:71.74 7:71.74 7:71.74 7:71.74 7:71.74 <t< td=""><td>5/5</td><td>vs. Binghamton</td><td>2-0</td><td>W</td><td>15-9</td><td>Steven Jennings</td><td>Justin Courtney</td><td>Tanner Myatt</td><td>5 / 1 / 15 / 0-for-2</td><td>6,959</td><td>2:12</td></t<>	5/5	vs. Binghamton	2-0	W	15-9	Steven Jennings	Justin Courtney	Tanner Myatt	5 / 1 / 15 / 0-for-2	6,959	2:12
5/7 w. Binghamton 11-2 W 17.9 Blane Aboyta Kyle Wilson - 13/3/5/3-for-8 5,881 2.21 5/10 @ Portland 5-6 L 18-10 Ryan Fernandez Indigo Diaz - 8/2/10/2-for-14 3,593 2350 2535 5/12 @ Portland 5-10 L 19-11 Jacob Webb ChinJung Liu - 8/3/3/2-for-7 3,30 2537 5/13 @ Portland 5-10 L 19-11 Jacob Webb ChinJung Liu - 6/2/13/3-for-5 7,304 249 5/14 W. Reading 1-3 L 20-12 Brian Ana Belle Bare Abeyta Liui Guerrero 6/2/13/3-for-7 7,388 2:14 5/17 w. Reading 1-9 L 2:14 Stawn Samplie Stawn Samplie - 11/4/8/3-for-7 4,383 2:34 5/19 w. Reading 1-3 L 2:34 Stawn Samplie Stawn Samplie - 11/4/4/4/4/4/4/4/4/4/4/4/4/4/4/4/4/4/4/	5/6	vs. Binghamton	4-3	W	16-9	Gray Fenter	Jose Chacin	Justin Wilson	5/3/10/1-for-2		
5/19 @ Portland 8-4 W 18-9 Blas Castano Brian Van Belle - 11/3/11/3-for-8 3,189 2-44 5/10 @ Portland 9-1 W 19-10 Will Warren Chin-Jung Lu - 8/2/10/2-for-14 3,365 253 304 (F/10) 5/13 @ Portland 6-10 L 19-11 Shaob Webb Capton Beter - 3/0/11/1-for-10 7,378 257 5/13 @ Portland 6-2 W 20-11 Shaob Webb Capton Beter - 6/2/13/3-for-7 7,388 244 5/16 ws. Reading 14-10 W 21-12 Tanner Myatt Zab Linginfelter - 6/1/12/1-for-7 7,388 251 5/16 ws. Reading 10-3 W 23-13 Shawn Semple Flore Philips - 5/0/9/1-for-8 5,382 233 5/10 ws. Reading 1-3 L 23-15 Standor Sample Standor Sample Flore Philips - 5/0/9/1-for-8 5,7	5/7			W				-			
5/10 @ Portland 5-6 L 19-10 Ryan Fernandez Indigo Diaz - 8 / 2 / 10 / 2 + 0r-14 3.338 230 / 2 + 0r-14 5/12 @ Portland 5-10 L 19-11 Jacob Webb Chin-Jung Liu - 8 / 2 / 10 / 2 + 0r-10 7,338 273 5/14 @ Portland 1-3 L 20-12 Bran Van Belle Blane Abeyta - 6 / 2 / 13 / 3 + 0r-5 7,033 2.51 5/16 vs. Reading 1-9 L 2.113 Cristian Hernandez Blas Castano - 6 / / 1/ 12 / 0 + 0r-5 7,033 2.51 5/17 vs. Reading 1-3 W 2.213 Stawn Semple Tsert Schulze - 5 / 0 / 9 / 1 + 0r-7 7,033 2.54 5/21 vs. Reading 1-3 L 2.215 David Parkinson Blane Abeyta - 5 / 0 / 9 / 1 + 0r-7 7,034 2.54 5/22 Vs. Reading 1-3 L 2.315 David Parkinson Blane Abeyta - 0 / / 1 / 1 + 2 - 0 / 1 / 1 +	5/9	•						-			
Sh1 @ Portland 9-10 Will Warren Chin-Jung Liu - B / 3 / 3 / 2-60-7 3.7.80 2.5.3 Sh12 @ Portland 6-2 W 20-11 Shawn Sample Brendan Nail - B / 2 / 13 / 3-60-7 7.388 2.57 Sh13 @ Portland 6-2 W 20-11 Shawn Sample Brendan Nail - 6 / 2 / 13 / 3-60-7 7.388 2.14 Sh16 W. Portland 1-3 L 20-12 Tanner Myatt Zach Linginfelter - 6 / 2 / 13 / 5-60-77 7.388 2.14 Sh17 vs. Reading 10-3 W 22-13 Shawn Sample Fach Land - 6 / 2 / 13 / 5-60-77 7.368 2.24 Sh19 vs. Reading 5-6 L 23-14 Matscelinger Strven Jennings Taylor Lehman 7 / 3 / 7 / 0-fo-7 6.463 2.33 Sy21 vs. Reading 5-7 L 23-16 Sawyer Gipson-Long Blas Castano - 7 / / 1 / 12 / 5-6-7 7 / 7 / 7 / 7 / 7 / 7 / 7 / 7 / 7 / 7 /								-			
5/13 @ Portland 5-10 L 19-11 Jacob Webb Clayton Beter - 3// (1/1/1-for-10) 7,838 2-57 5/14 @ Portland 1-3 L 20-12 Bran Van Belle Blane Abeyta Luis Guerrero 6// (1/1/1-for-7 7,838 2:14 5/16 vs. Reading 1-9 L 21-13 Cristian Hernandez Blas Castano - 6// (1/1/1-for-7 7,388 2:32 5/17 vs. Reading 1-9 L 21-13 Cristian Hernandez Blas Castano - 6// (1/1/4/8 /3-for-7 7,383 2:34 5/19 vs. Reading 4-3 W 22-13 Stawn Senging Fortupe - 5/0 /9 /1 /1-6r-8 5/38 2:33 5/21 vs. Reading 1-3 L 23-15 David Parkinson Blane Abeyta Brett Schulze 7/ /0 /1 /1 /10-7 4,863 2:33 5/21 vs. Reading 1-3 L 23-16 Savyer Gipson-Long Blas Castano - 7/1 /1 /1 /1 /1 /1 /1 /1 /1 /1 /1 /1 /1 /								_			
Sh14 @ Portland 6-2 W 20-11 Shawn Semple Brendan Nail - 6/2/13/3-for-5 7/034 249 Sh16 vs. Reading 14-10 W 21-12 Tamore Myatt Zach Linginfelter - 16/01/21/16/-57 7/034 214 Sh16 vs. Reading 14-3 W 22-13 Shawn Bemple Tyler Phillips - 6/1/12/16/or-7 4,43 233 251 Sh18 vs. Reading 1-3 W 22-13 Shawn Semple Fyler Phillips - 5/0/9/1-10-7 6,485 233 Sh20 vs. Reading 1-3 L 23-15 Dawl Parkinson Bane Abeyta - 5/0/9/1-10-7 7,485 233 233 257 Staver Openinge 10/0/7/1-10-7 7,405 233 233 257 257 Erie 3-17 W 24-16 Richard Fitts Alger Molton Staver Openings 10/0/7/1-16-7 7,070 220 234 S/26 Erie 3-17 L 24-18 Keider Montero Gray Gampo - 8/1/8/3-for-17 228								_			
5/14 @ Portland 1-3 L 20-12 Bran Van Belle Blane Abeyta Luis Guerrero 6/0/1/2/1-for-7 7,388 2:14 5/16 vs. Reading 1-9 L 21-13 Cristian Hernandez Blas Castano - 6/1/1/2/0-for-5 7,203 251 5/17 vs. Reading 1-3 W 23-13 Lisandro Santos First Schulze - 5/0/9/1-for-8 5/38 234 5/20 vs. Reading 1-3 L 23-15 David Parkinson Blane Abeyta First Schulze 9/0/1/0/1-for-9 4.855 233 5/21 vs. Reading 1-3 L 23-15 David Parkinson Blane Abeyta Brett Schulze 9/0/1/0/1-for-7 7,070 2250 5/23 @ Erie 3-1 L 24-16 Richard Fitts RJ Petit Steven Jennings Taylor Lehman 7/1/1/4/2-for-1 7,070 2230 2331 5/26 @ Erie 3-17 L 24-17 Tim Maughton Jusuth Wilson Alare								-			
5/16 vs. Reading 14-10 W 21-12 Tanner Myatt Zach Linghfelter - 14/3/9/5-for-17 4,037 312 5/17 vs. Reading 1-3 W 22-13 Shawn Sample Tyler Philips - 11/4/8/3-for-7 4,445 233 5/19 vs. Reading 4-3 W 23-13 Lisandro Santos Brett Schulze - 5/0/9/1-for-63 5,738 254 5/20 vs. Reading 1-3 L 23-15 David Parkinson Blane Abeyta Brett Schulze 9/0/10/1-for-9 4,632 233 5/21 vs. Reading 1-3 L 23-15 David Parkinson Blane Abeyta Brett Schulze 9/0/10/1-for-9 4,632 233 5/23 ØErie 3-7 L 23-16 Roider Montero Gray Fenter - 8/1/10/1-40-11 1,71 22-29 2-46 5/26 ØErie 3-17 L 24-18 Mider Mintero Gray Fenter - 8/1/10/1-10-75 4,737 2.41 5/26 ØErie 3-17 L 24-19								- Luia Guarrara			
5/17 vs. Reading 1-9 L 21-13 Cristian Hernandez Blas Castano - 6/1/12/bfor-7 7,203 25:1 5/19 vs. Reading 1-3 W 23-13 Shawn Semple Tyter Phillips - 11/4/8/bfor-7 6,453 23:3 5/19 vs. Reading 5-6 L 23-14 Matt Seelinger Steven Jennings Taylor Lehman 7/3/1/0-for-7 6,453 23:3 5/21 vs. Reading 1-3 L 23-16 David Parkinson Blane Abeyta - 7/1/14/2-for-11 1.791 2:50 5/24 Ø Erie 3-1 W 24-16 Richmorto Gray Fenter - 7/1/14/2-for-11 2,702 2:36 5/26 Ø Erie 3-17 L 24-18 Koider Montoro Gray Fenter - 9/1/16/3-for-17 2:20 2:33 5/27 Ø Erie 3-1 L 25-20 Grant Gambrell Richard Hits Aukar Mauricio 1/1/12/16-16 5/1/12 2:02 2:33 5/28 Ø Erie 3-2 W 25-20 Gra								Luis Guerrero			
5/18 vs. Reading 10-3 W 22-13 Shawn Semple Tyler Phillips - 11/4/8/3-for-7 4,445 2.39 5/10 vs. Reading 5-6 L 23-14 Matt Seelinger Steven Jennings Taylor Lehman 7/3/7/0-for-7 6,463 2.33 5/21 vs. Reading 1-3 L 23-15 David Parkinson Blane Abeyta Brett Schulze 9/0/10/1-for-9 4,855 2.18 5/23 Ø Erie 3-7 L 23-16 Bavid Parkinson Blane Abeyta Brett Schulze 9/0/10/1-for-7 7,070 2.002 2.23 5/26 Ø Erie 3-17 W 24-16 Richard Fitts RJ Petit Steven Jennings 10/0/7/1-for-7 7,070 2.002 2.23 5/26 Ø Erie 3-17 L 24-19 Michael Bienlion Blane Abeyta - 9/1/10/1-for-6 5/172 2.213 5/370 vs. Portland 1-3 L 25-20 Grant Gambrell Richard Fitts Luis Guerrero 4/1/10/0-for-6		•						-			
5/19 vs. Reading 4.3 W 23-13 Lisandro Santos Brett Schulze - 5/0 / 9/1-for-8 5,788 2:54 5/20 vs. Reading 1-3 L 23-15 David Parkinson Blane Abeyta Brett Schulze 9/0/10/1-for-9 4,855 2:18 5/21 @ Erie 3-7 L 23-16 Sawyer Gipson-Long Blas Castano - 7/1/14/2-for-11 1,791 2:50 5/24 @ Erie 3-1 W 24-16 Richard Fitts AJ Petit Steven Jennings 10/0/7/1-for-7 7,070 2:20 2:38 5/26 @ Erie 3-17 L 24-19 Michael Bienlien Blane Abeyta - 8/1/8/3-for-12 2:002 2:33 2:46 5/28 @ Erie 3-2 W 2:5-0 Grant Gambrell Richard Fitts Luis Guerrero 4/1/10/2-for-6 5,172 2:21 5/30 vs. Portland 1-7 W 2?-20 Clayton Beeter Piran Van Belle Alex Maurico <		•						-			
5/20 vs. Reading 5-6 L 23-14 Matt Seelinger Steven Jennings Taylor Lehman 7/3/7/0-for-7 6,463 2.33 5/21 @ Erie 3-7 L 23-16 Sawyer Gipson-Long Blane Abeyta Brett Schulze 9/0/10/1-for-7 7,070 2.20 5/24 @ Erie 3-1 W 24-16 Richard Fitts RJ Petit Steven Jennings 10/0/7/1-lor-7 7,070 2.20 5/25 @ Erie 6-7 L 24-16 Richard Fitts RJ Petit Adam Wolf 7/1/14/2-for-11 1,791 2.002 2.38 5/26 @ Erie 3-10 L 24-18 Keider Montror Gray Fenter - 9/1/10/2-for-6 3,732 2.41 5/26 w. Portland 1-3 L 25-20 Grant Gambrell Blane Abeyta - 9/1/10/2-for-6 5,732 2.21 5/31 vs. Portland 1-7 W 27-20 Gatto Bambrell Bichard Fitts Have Mauricio 6/2/17/0-for-4 7,078 2.21 5/30 vs. Portland 1-7 W		•						-			
5/21 vs. Reading 1-3 L 23-15 David Parkinson Blane Asyta Breit Schulze 9/0/10/1-for-9 4,855 2:18 5/24 @ Erie 3-7 L 23-16 Sawyer Gipson-Long Blas Castano - 7/1/11/3/2-for-12 2:00 2:30 5/26 @ Erie 6-7 L 24-16 Richard Fitts RJ Petit Steven Jennings 10/0/7/1-for-7 7,070 2:20 5/26 @ Erie 4-10 L 24-18 Keider Montero Gray Fenter - 8/1/18/3-for-17 2:22 2:46 5/27 @ Erie 3-17 L 24-19 Michael Bienlien Blae Abeyta - 9/1/10/2-for-5 4,379 2:41 5/28 @ Erie 3-2 W 25-20 Grant Gambrell Richard Fitts Luis Guerrero 4/1/10/0-for-6 5,172 2:21 5/31 vs. Portland 1-7 W 27-20 Justin Wilson Ryaz Erieriafin - 7/2/11/3-for-10 4069 2:45 6/2 5/27 6/2/10/1-4/0-7 5,686 3:18 (3:1)		•						-			
5/23 @ Frie 3-7 L 23-16 Sawyer Gipson-Long Blac Statino - 7/1/14/2-for-11 1,791 2:50 5/26 @ Frie 3-1 W 24-16 Richard Fitts RJ Petit Steven Jennings 10/0/7/1-for-7 7/00 2:20 2:38 5/26 @ Frie 3-11 L 24-19 Kichard Fitts Richard Fitts Adam Wolf 7/1/12/3-for-12 2:00 2:38 5/27 @ Frie 3-17 L 24-19 Michael Bienline Blane Abeyta - 8/1/8/3-for-17 2:22 2:46 5/28 @ Frie 3-2 W 25-19 Justin Wilson Bill Lescher Alex Maurcio 7/0/6/2-for-8 2:301 2:27 5/30 vs. Portland 1-3 L 2:5-20 Grant Gambrel Biale Alex Maurcio 6/2/7/10-for-4 7.078 2:27 JUNE OPPONENT SCORE RESULT RECORD WINNER LOSER Save #HTs/HRs/Ks/RISP ATT TME (delay) 6/1 vs. Portland 3-4 W 2:21								,			
5/24 © Frie 3-1 W 24-16 Richard Fitts R J Petit Staven Jennings 10//07/1-for-7 7,070 2-20 5/25 @ Erie 4-10 L 24-18 Keider Montero Gray Fenter - 8/1/8/3-for-12 20.02 2:38 5/26 @ Erie 3-17 L 24-18 Keider Montero Gray Fenter - 9/1/10/2-for-5 4,379 2.41 5/28 @ Erie 3-17 L 24-19 Michael Bienlien Blae Abeyta - 9/1/10/2-for-8 2,301 2.25 5/30 vs. Portland 1-3 L 25-20 Gray Top Beeter Alker Mauricio 6/1/1/10/0-for-6 5,172 2.21 JUNE OPPONENT SCORE RESULT RECORD WINNER LOSER SAVE #HITs/HRs/Ks/RISP ATT. TIME (delay) 6/1 vs. Portland 9-7 W 23-20 Biane Abeyta - 7/2/3/1/10/1-for-6 7,403 251 6/2 vs. Portland								Brett Schulze			
S/25 @ Erie 6-7 L 24-17 Tim Naughton Justin Wilson Adam Wolf 7/1/12/3-for-12 2.002 2.38 5/26 @ Frie 4-10 L 24-18 Keider Montero Gray Fenter - 8/1/18/3-for-17 2.202 2.38 5/26 @ Frie 3-17 L 24-19 Michael Bienilen Blane Abeyta - 8/1/10/2-for-5 3.79 2.41 5/28 @ Frie 3-2 W 25-19 Grant Gambrell Bien Abeyta Alex Mauricio 7/0/0/6/2-for-8 2.301 2.225 5/31 vs. Portland 4-2 W 26-20 Clayton Beeter Brian Van Belle Alex Mauricio 6/2/7/0-for-4 7.078 2.27 JUNE OPPONENT SCORE RESULT RECORD WINNER LOSER SAVE # HITS/HRS/KS/RISP ATT. TIME (delay) 6/1 vs. Portland 9-7 W 28-20 Blane Abeyta Myan Fernandez - 10/1/13/3-for-12 6.30 2.3								-			
5/26 @ Erie 4-10 L 24-18 Keider Montero Gray Fenter - 8/1/8/3-for-17 2/29 246 5/27 @ Erie 3-17 L 24-19 Michael Bienlien Blane Abeyta - 9/1/10/2-for-5 4,379 2.41 5/28 @ Erie 3-2 W 25-19 Justin Wilson Billy Lescher Alex Mauricio 7/0/6/2-for-6 5,172 2.21 5/30 vs. Portland 4-2 W 26-20 Clayton Beeter Bian Van Belle Alex Mauricio 6/2/7/0-for-4 7,078 2:27 JUNE OPPONENT SCORE RESUT RECORD Wilkon Ryaz Zefrjahn - 7/2/11/3-for-10 4,069 2:45 6/1 vs. Portland 1-7 W 27-20 Justin Wilson Ryaz Zefrjahn - 7/2/2/1/0-for-4 7,078 2:27 6/1 vs. Portland 3-4 L 28-21 Jacob Webb Blas Castano Luis Guerrero 7/2/2/8/1-for-6 7,403 2:56 <td></td>											
5/27 @ Erie 3-17 L 24-19 Michael Bienlen Blane Abeyta - 9/1/10/2-for-5 4,37 2-41 5/28 @ Erie 3-2 W 25-19 Justin Wilson Billy Lescher Alex Mauricio 7/0/6/2-for-5 4,37 2,301 2:25 5/30 vs. Portland 4-2 W 26-20 Clayton Beeter Bina Van Belle Alex Mauricio 6/1/1/0/1-for-4 7/0/8 2:27 6/1 vs. Portland 1-7 W 26-20 Justin Wilson Ryan Zeferjahn - 7/2/11/3-for-10 4,069 2:45 6/1 vs. Portland 3-7 W 28-21 Jacob Webb Blas Castano Luis Guerrero 7/2/8/1-for-6 7,403 2:51 6/2 vs. Portland 5-4 W 29-21 Tanner Myatt Ryan Fernandez - 7/2/13/0-for-7 5,666 3:18 (:31) 6/3 vs. Portland 5-4 W 29-21 Clayton Beeter Nick Garcia - 7/2/13/0-for-7		@ Erie				Tim Naughton	Justin Wilson	Adam Wolf	7 / 1 / 12 / 3-for-12		
5/28 @ Erie 3-2 W 25-19 Justin Wilson Billy Lescher Alex Mauricio 7/0/6/2-for-8 2,201 2:25 5/30 vs. Portland 1-3 L 25-20 Grant Gambrell Richard Fitts Luis Guerrero 4/1/10/0-for-6 5,172 2:21 JUNE OPPONENT SCORE RESULT RECORD WINNER LOSER SAVE # HTS/HBs/Ks/RISP ATT. TIME (delay) 6/1 vs. Portland 9-7 W 27-20 Justin Wilson Ryan Zeferjahn - 7/2/11/3-for-10 4,069 2:45 6/2 vs. Portland 9-7 W 28-20 Biane Abeyta Wyat Olds Danny Watson 9/2/10/3-for-7 5,666 3:18 (:31) 6/2 vs. Portland 5-4 W 29-21 Tanner Myatt Ryan Zeferjahn - 10/1/13/3-for-12 6,302 2:35 6/3 ws. Portland 5-4 W 30-21 Clayton Beeter Nick Garcia - 10/1/13/5-for-15 6,472	5/26	@ Erie	4-10	L	24-18	Keider Montero	Gray Fenter	-	8 / 1 / 8 / 3-for-17		2:46
5/30 vs. Portland 1-3 L 25-20 Grant Gambrell Richard Fitts Luis Guerrero 4/1/10/0-for-6 5,172 2:21 5/31 vs. Portland 4-2 W 26-20 Clayton Beeter Brian Van Belle Alex Mauricio 6/2/7/0-for-4 7,078 2:27 6/1 vs. Portland 11-7 W 27-20 Justin Wilson Ryan Zeferjahn - 7/2/11/3-for-10 4,069 2:45 6/2 vs. Portland 3-4 L 28-20 Blane Abeyta Wyatt Olds Danny Watson 9/2/10/3-for-7 5,686 3:18 (31) 6/4 vs. Portland 5-4 W 29-21 Tanner Myatt Ryan Fernandez - 7/2/8/1-for-6 7,402 2:51 6/6 @ Hartford 4-0 W 30-21 Clayton Beeter Nick Garcia - 7/2/8/1-for-6 7,423 2:48 6/8 @ Hartford 7-5 W 31-22 Blane Abeyta Jacob Kostyshock Zac Houston 10/1/13/5-for-15 6,847 2:43 6/9 @ Hartford 10-2 W <td< td=""><td>5/27</td><td>@ Erie</td><td>3-17</td><td></td><td></td><td>Michael Bienlien</td><td>Blane Abeyta</td><td></td><td>9/1/10/2-for-5</td><td></td><td></td></td<>	5/27	@ Erie	3-17			Michael Bienlien	Blane Abeyta		9/1/10/2-for-5		
5/30 vs. Portland 1-3 L 25-20 Grant Gambrell Richard Fitts Luis Guerrero 4/1/10/0-for-6 5,172 2:21 5/31 vs. Portland 4-2 W 26-20 Clayton Beeter Brian Van Belle Alex Mauricio 6/2/7/0-for-4 7,078 2:27 6/1 vs. Portland 11-7 W 27-20 Justin Wilson Ryan Zeferjahn - 7/2/11/3-for-10 4,069 2:45 6/2 vs. Portland 3-4 L 28-20 Blane Abeyta Wyatt Olds Danny Watson 9/2/10/3-for-7 5,686 3:18 (:31) 6/4 vs. Portland 5-4 W 29-21 Tanner Myatt Ryan Fernandez - 7/2/81/-16-6 7,42 2:33 2:35 (F/10) 6/6 @ Hartford 4-5 L 30-22 Austin Kitchen Tanner Myatt Dugan Darnell 10/2/10/0-for-4 6;46 2:31 6/7 @ Hartford 7-5 W 31-22 Blane Abeyta Jacob Kostyshock Zac Houston 10/1/1/3/5-for-15 6;847 2:43 6/10 @ Hartford	5/28	@ Erie	3-2	W	25-19	Justin Wilson	Billy Lescher	Alex Mauricio	7/0/6/2-for-8	2,301	2:25
5/31 vs. Portland 4-2 W 26-20 Clayton Beeter Brian Van Belle Alex Mauricio 6/2 / 7/0-for-4 7,078 2:27 JUNE OPPONENT SCORE RESULT RECORD WINNER LOSE SAVE #HT5/HR5/K5/RISP ATT. TIME (delay) 6/1 vs. Portland 1-7 W 28-20 Blane Abeyta Wyatt Olds Danny Watson 9/2 / 10/3-for-7 5,686 3:18 (31) 6/3 vs. Portland 5-4 W 29-21 Tanner Myatt Blas Castano Luis Guerrero 7/2 / 8/1 - for-6 7,403 2:51 6/6 @ Hartford 4-0 W 30-21 Clayton Beeter Nick Garcia - 7/2 / 13/3 - for-18 6,309 2:35 (F/10) 6/7 @ Hartford 7.5 W 31-22 Blane Abeyta Jacob Kostyshock Zac Houston 10 / 1 / 13/3 - for-13 6,847 2:43 6/9 @ Hartford 11-4 W 32-22 Edgar Barclay Joe Rock - 8/3 / 13/2 - for	5/30	vs. Portland	1-3	L		Grant Gambrell					
JUNE OPPONENT SCORE RESULT RECORD WINNER LOSER SAVE # HTS/HRs/Ks/RISP ATT. TIME (delay) 6/1 vs. Portland 11-7 W 27-20 Justin Wilson Ryan Zeferjahn - 7 / 2 / 11 / 3 for-10 4,069 2.45 6/2 vs. Portland 3-4 L 28-21 Jacob Webb Blas Castano Luis Guerrero 7 / 2 / 11 / 3 for-12 6,309 2.35 (1710) 6/3 vs. Portland 5-4 W 29-21 Tanner Myatt Ryan Zeferjahn - 7 / 2 / 13 / oftor-4 6,409 2.35 (1710) 6/6 @ Hartford 4-0 W 30-22 Austin Kitchen Tanner Myatt Dugan Darnell 10 / 2 / 10 / oftor-9 6,283 2.48 6/8 @ Hartford 7-5 W 31-22 Edgar Barclay Jacob Kostyshock Zac Houston 10 / 1 / 13 / 5 for-15 6,847 2.43 6/9 @ Hartford 10-2 W 33-22 Richard Fitts Chris McMahon -	5/31	vs. Portland	4-2	W	26-20	Clayton Beeter		Alex Mauricio		7,078	2:27
6/1 vs. Portland 11-7 W 27-20 Justin Wilson Ryan Zeferjahn - 7/2/11/3-for-10 4,069 2:45 6/2 vs. Portland 9-7 W 28-20 Blane Abeyta Wyat Olds Danny Watson 9/2/10/3-for-7 5,686 3:18 (:31) 6/3 vs. Portland 3-4 L 28-20 Blane Abeyta Wyat Olds Danny Watson 9/2/10/3-for-7 5,686 3:18 (:31) 6/4 vs. Portland 5-4 W 29-21 Tanner Myatt Ryan Fernandez - 10/1/13/5-for-6 7,403 2:51 6/6 @ Hartford 4-0 W 30-21 Clayton Beeter Nick Garcia - 7/2/13/0-for-4 6,465 2:31 6/7 @ Hartford 7-5 W 31-22 Blane Abeyta Jacob Kostyshock Zac Houston 10/1/13/5-for-15 6,474 2:43 6/9 @ Hartford 10-2 W 32-22 Edgar Barclay Joe Rock - 8/3/13/2-for-13 7,122 2:55 6/10 @ Hartford 10-2 W 34-22	JUNE			RESULT							
6/2 vs. Portland 9-7 W 28-20 Blane Abeyta Wyatt Olds Danny Watson 9/2/10/3-for-7 5,686 3:18 (:31) 6/3 vs. Portland 3-4 L 28-21 Jacob Webb Blas Castano Luis Guerrero 7/2/8/1-for-6 7,403 2:51 6/4 vs. Portland 5-4 W 29-21 Tanner Myatt Ryan Fernandez - 10/1/13/3-for-12 6,309 2:35 (F/10) 6/6 @ Hartford 4-0 W 30-21 Clayton Beeter Nick Garcia - 7/2/18/0-for-4 6,465 2:31 6/7 @ Hartford 4-5 L 30-22 Austin Kitchen Tanner Myatt Dugan Darnell 10/2/10/0-for-9 6,283 2:48 6/9 @ Hartford 11-4 W 32-22 Edgar Barclay Joe Rock - 8/3/13/2-for-13 7,122 2:55 6/10 @ Hartford 10-2 W 33-22 Richard Fitts Chris McMahon - 6/2/10/1-for-3 7,372 2:15 6/11 @ Hartford 10-2 W 35-22	6/1	vs. Portland	11-7	W	27-20	Justin Wilson	Ryan Zeferjahn	-		4,069	2:45
6/3 vs. Portland 3-4 L 28-21 Jacob Webb Blas Castano Luis Guerrero 7/2/8/1-for-6 7,403 2:51 6/4 vs. Portland 5-4 W 29-21 Tanner Myatt Ryan Fernandez - 10/1/13/3-for-12 6,465 2:31 6/6 @ Hartford 4-0 W 30-21 Clayton Beeter Nick Garcia - 7/2/3/0-for-4 6,465 2:31 6/7 @ Hartford 4-5 L 30-22 Austin Kitchen Tanner Myatt Dugan Darnell 10/2/10/0-for-9 6,283 2:48 6/8 @ Hartford 7-5 W 31-22 Blane Abeyta Jacob Kostyshock Zac Houston 10/1/13/5-for-13 7,122 2:55 6/10 @ Hartford 10-2 W 33-22 Edgar Barclay Joe Rock - 8/3/13/2-for-13 7,122 2:55 6/11 @ Hartford 10-2 W 34-22 Clayton Beeter Nick Garcia - 13/1/10/4-for-14 3,672 2:46 6/14 vs. Altoona 8-4 W 35-22 Ste	6/2			W		Blane Abeyta		Danny Watson			
6/4 vs. Portland 5-4 W 29-21 Tanner Myatt Ryan Fernandez - 10 / 1 / 13 / 3-for-12 6,309 2:35 (F/10) 6/6 @ Hartford 4-0 W 30-21 Clayton Beeter Nick Garcia - 7 / 2 / 13 / 0-for-4 6,465 2:31 6/7 @ Hartford 4-5 L 30-22 Austin Kitchen Tanner Myatt Dugan Darnell 10 / 2 / 10 / 0-for-9 6,283 2:48 6/8 @ Hartford 7-5 W 31-22 Blane Abeyta Jacob Kostyshock Zac Houston 10 / 1 / 13 / 5-for-15 6,847 2:43 6/9 @ Hartford 11-4 W 32-22 Edgar Barclay Joe Rock - 8 / 3 / 13 / 2-for-13 7,122 2:55 6/10 @ Hartford 10-2 W 34-22 Clayton Beeter Nick Garcia - 13 / 1 / 14 / 4 / 14 / 3-for-10 7,254 2:42 6/13 vs. Altoona 8-4 W 35-22 Steven Jennings Omar Cruz - 13 / 1 / 10 / 4-for-14 3,672 2:46 6/14 vs. Altoona 6-3	6/3										
6/6 @ Hartford 4-0 W 30-21 Clayton Beeter Nick Garcia - 7/2/13/0-for-4 6,465 2:31 6/7 @ Hartford 4-5 L 30-22 Austin Kitchen Tanner Myatt Dugan Darnell 10/2/10/0-for-9 6,283 2:48 6/8 @ Hartford 7-5 W 31-22 Blane Abeyta Jacob Kostyshock Zac Houston 10/1/13/5-for-15 6,847 2:43 6/9 @ Hartford 11-4 W 32-22 Richard Fitts Chris McMahon - 8/3/13/2-for-13 7,372 2:15 6/10 @ Hartford 10-2 W 33-22 Richard Fitts Chris McMahon - 6/2/10/1-for-3 7,372 2:15 6/11 @ Hartford 10-2 W 35-22 Steven Jennings Omar Cruz - 13/1/10/4-for-14 3,672 2:46 6/14 vs. Altoona 5-4 W 36-22 Blane Abeyta Jared Jones Danny Watson 11/3/4/2-for-5 4,357 2:40 6/14 vs. Altoona 6-3 W 37-22								-			
6/7 @ Hartford 4-5 L 30-22 Austin Kitchen Tanner Myatt Dugan Darnell 10/2/10/0-for-9 6,283 2:48 6/8 @ Hartford 7.5 W 31-22 Blane Abeyta Jacob Kostyshock Zac Houston 10/1/13/5-for-15 6,847 2:43 6/9 @ Hartford 11-4 W 32-22 Edgar Barclay Joe Rock - 8/3/13/2-for-13 7,122 2:55 6/10 @ Hartford 10-2 W 33-22 Richard Fitts Chris McMahon - 6/2/10/1-for-3 7,372 2:15 6/11 @ Hartford 10-2 W 34-22 Clayton Beeter Nick Garcia - 13/4/4/14/3-for-10 7,254 2:42 6/13 vs. Altoona 8-4 W 35-22 Steven Jennings Omar Cruz - 13/1/10/4-for-14 3,672 2:46 6/14 vs. Altoona 6-3 W 37-22 Tanner Myatt Cameron Junker - 6/2/7/1-for-5 4,357 2:40 6/16 vs. Altoona 8-1 W 38-23 Clayton								-			
6/8 @ Hartford 7-5 W 31-22 Blane Abeyta Jacob Kostyshock Zac Houston 10/1/13/5-for-15 6,847 2:43 6/9 @ Hartford 11-4 W 32-22 Edgar Barclay Joe Rock - 8/3/13/2-for-13 7,122 2:55 6/10 @ Hartford 5-2 W 33-22 Richard Fitts Chris McMahon - 6/2/10/1-for-3 7,372 2:15 6/11 @ Hartford 10-2 W 35-22 Clayton Beeter Nick Garcia - 14/4/14/3-for-10 7,254 2:42 6/14 vs. Altoona 8-4 W 35-22 Blane Abeyta Jared Jones Danny Watson 11/3/4/2-for-9 3,747 2:34 6/15 vs. Altoona 6-3 W 37-22 Tanner Myatt Cameron Junker - 8/2/11/0-for-4 6,609 2:30 6/16 vs. Altoona 8-1 W 39-23 Ian Hamilton Noe Toribio Tanner Myatt 7/111/2-for-6 7,488 2:26 6/18 vs. Altoona 4-3 W 39-23 Ian Ha								Dugan Darnell			
6/9 @ Hartford 11-4 W 32-22 Edgar Barclay Joe Rock - 8/3/13/2-for-13 7,122 2:55 6/10 @ Hartford 5-2 W 33-22 Richard Fitts Chris McMahon - 6/2/10/1-for-3 7,372 2:15 6/11 @ Hartford 10-2 W 34-22 Clayton Beeter Nick Garcia - 14/4/14/3-for-10 7,254 2:42 6/13 vs. Altoona 8-4 W 35-22 Bteven Jennings Omar Cruz - 13/1/10/4-for-14 3,672 2:46 6/14 vs. Altoona 6-3 W 36-22 Blane Abeyta Jared Jones Danny Watson 11/3/4/2-for-9 3,747 2:34 6/15 vs. Altoona 6-3 W 37-23 Nick Dombkowski Richard Fitts - 6/2/7/1/16r-5 4,357 2:40 6/17 vs. Altoona 8-1 W 38-23 Clayton Beeter Anthony Solometo - 9/3/10/2-for-6 7,488 2:26 6/18 vs. Altoona 4-3 W 39-23 Ian Hamilton							'				
6/10 @ Hartford 5-2 W 33-22 Richard Fitts Chris McMahon - 6/2 / 10 / 1-for-3 7,372 2:15 6/11 @ Hartford 10-2 W 34-22 Clayton Beeter Nick Garcia - 14 / 4 / 14 / 3-for-10 7,254 2:42 6/13 vs. Altoona 8-4 W 35-22 Steven Jennings Omar Cruz - 13 / 1 / 10 / 4-for-14 3,672 2:46 6/14 vs. Altoona 5-4 W 36-22 Blane Abeyta Jared Jones Danny Watson 11 / 3 / 4 / 2-for-9 3,747 2:34 6/15 vs. Altoona 6-3 W 37-22 Tanner Myatt Cameron Junker - 6 / 2 / 1 / 1 / 0 - for-4 6,609 2:30 6/16 vs. Altoona 8-1 W 38-23 Clayton Beeter Anthony Solometo - 9 / 3 / 10 / 2-for-6 7,488 2:26 6/18 vs. Altoona 8-1 W 39-23 Ian Hamilton Noe Toribio Tanner Myatt 7 / 1 / 11 / 0-for-6 7,389 2:17 6/20 vs. New Hampshire 1-4								-			
6/11 @ Hartford 10-2 W 34-22 Clayton Beeter Nick Garcia - 14/4/14/3-for-10 7,254 2:42 6/13 vs. Altoona 8-4 W 35-22 Steven Jennings Omar Cruz - 13/1/10/4-for-14 3,672 2:46 6/14 vs. Altoona 5-4 W 36-22 Blane Abeyta Jared Jones Danny Watson 11/3/4/2-for-9 3,747 2:34 6/15 vs. Altoona 6-3 W 37-22 Tanner Myatt Cameron Junker - 6/2/7/1-for-5 4,357 2:40 6/16 vs. Altoona 2-6 L 37-23 Nick Dombkowski Richard Fitts - 8/2/11/0-for-4 6,609 2:30 6/17 vs. Altoona 8-1 W 38-23 Clayton Beeter Anthony Solometo - 9/3/10/2-for-6 7,488 2:26 6/18 vs. Altoona 4-3 W 39-23 Ian Hamilton Noe Toribio Tanner Myatt 7/1/11/2-for-6 7,389 2:17 6/20 vs. New Hampshire 1-4 L 39-25								_			
6/13 vs. Altoona 8-4 W 35-22 Steven Jennings Omar Cruz - 13/1/10/4-for-14 3,672 2:46 6/14 vs. Altoona 5-4 W 36-22 Blane Abeyta Jared Jones Danny Watson 11/3/4/2-for-9 3,747 2:34 6/15 vs. Altoona 6-3 W 37-22 Tanner Myatt Cameron Junker - 6/2/7/1-for-5 4,357 2:40 6/16 vs. Altoona 2-6 L 37-23 Nick Dombkowski Richard Fitts - 8/2/11/0-for-4 6,609 2:30 6/17 vs. Altoona 8-1 W 38-23 Clayton Beeter Anthony Solometo - 9/3/10/2-for-6 7,488 2:26 6/18 vs. Altoona 4-3 W 39-23 Ian Hamilton Noe Toribio Tanner Myatt 7/1/11/2-for-6 7,488 2:26 6/18 vs. New Hampshire 1-4 L 39-24 Gabriel Ponce Carlos Rodon - 2/1/13/0-for-0 3,925 2:32 6/21 vs. New Hampshire 1-2 L 39-25											
6/14 vs. Altoona 5-4 W 36-22 Blane Abeyta Jared Jones Danny Watson 11/3/4/2-for-9 3,747 2:34 6/15 vs. Altoona 6-3 W 37-22 Tanner Myatt Cameron Junker - 6/2/7/1-for-5 4,357 2:40 6/16 vs. Altoona 2-6 L 37-23 Nick Dombkowski Richard Fitts - 8/2/11/0-for-4 6,609 2:30 6/17 vs. Altoona 8-1 W 38-23 Clayton Beeter Anthony Solometo - 9/3/10/2-for-6 7,488 2:26 6/18 vs. Altoona 4-3 W 39-23 Ian Hamilton Noe Toribio Tanner Myatt 7/1/11/2-for-6 7,488 2:26 6/18 vs. New Hampshire 1-4 L 39-24 Gabriel Ponce Carlos Rodon - 2/1/13/0-for-0 4,628 2:14 6/21 vs. New Hampshire 1-2 L 39-25 Chad Dallas Ian Hamilton TJ Brock 2/1/11/0-for-0 3,925 2:32 6/22 vs. New Hampshire 1-2 L 39-25 </td <td></td> <td></td> <td></td> <td></td> <td></td> <td></td> <td></td> <td>_</td> <td></td> <td></td> <td></td>								_			
6/15 vs. Altoona 6-3 W 37-22 Tanner Myatt Cameron Junker - 6/2/7/1-for-5 4,357 2:40 6/16 vs. Altoona 2-6 L 37-23 Nick Dombkowski Richard Fitts - 8/2/11/0-for-4 6,609 2:30 6/17 vs. Altoona 8-1 W 38-23 Clayton Beeter Anthony Solometo - 9/3/10/2-for-6 7,488 2:26 6/18 vs. Altoona 4-3 W 39-23 Ian Hamilton Noe Toribio Tanner Myatt 7/1/11/2-for-6 7,389 2:17 6/20 vs. New Hampshire 1-4 L 39-24 Gabriel Ponce Carlos Rodon - 2/1/13/0-for-0 4,628 2:14 6/21 vs. New Hampshire 1-2 L 39-25 Chad Dallas Ian Hamilton TJ Brock 2/1/13/0-for-0 3,925 2:32 6/22 vs. New Hampshire 4-3 W 40-25 Justin Wilson Adrian Hernandez - 4/2/18/1-for-15 4,558 3:51 (F/14) 6/23 vs. New Hampshire 12-1 W <								- Doppy Motors			
6/16 vs. Altoona 2-6 L 37-23 Nick Dombkowski Richard Fitts - 8/2/11/0-for-4 6,609 2:30 6/17 vs. Altoona 8-1 W 38-23 Clayton Beeter Anthony Solometo - 9/3/10/2-for-6 7,488 2:26 6/18 vs. Altoona 4-3 W 39-23 Ian Hamilton Noe Toribio Tanner Myatt 7/1/11/2-for-6 7,389 2:17 6/20 vs. New Hampshire 1-4 L 39-24 Gabriel Ponce Carlos Rodon - 2/1/13/0-for-0 4,628 2:14 6/21 vs. New Hampshire 1-2 L 39-25 Chad Dallas Ian Hamilton TJ Brock 2/1/11/0-for-0 3,925 2:32 6/22 vs. New Hampshire 4-3 W 40-25 Justin Wilson Adrian Hernandez - 4/2/18/1-for-15 4,558 3:51 (F/14) 6/23 vs. New Hampshire 12-1 W 41-25 Danny Watson Luis Quiñones - 9/5/13/3-for-8 4,092 2:21 (109) 6/24 vs. New Hampshire 3-1 W<								Daminy Watson			
6/17 vs. Altoona 8-1 W 38-23 Clayton Beeter Anthony Solometo - 9/3/10/2-for-6 7,488 2:26 6/18 vs. Altoona 4-3 W 39-23 Ian Hamilton Noe Toribio Tanner Myatt 7/1/11/2-for-6 7,488 2:26 6/20 vs. New Hampshire 1-4 L 39-24 Gabriel Ponce Carlos Rodon - 2/1/13/0-for-0 4,628 2:14 6/21 vs. New Hampshire 1-2 L 39-25 Chad Dallas Ian Hamilton TJ Brock 2/1/11/0-for-0 3,925 2:32 6/22 vs. New Hampshire 4-3 W 40-25 Justin Wilson Adrian Hernandez - 4/2/18/1-for-15 4,558 3:51 (F/14) 6/23 vs. New Hampshire 12-1 W 41-25 Danny Watson Luis Quiñones - 9/5/13/3-for-8 4,092 2:21 (:09) 6/24 vs. New Hampshire 3-1 W 42-25 Ian Hamilton Connor Cooke Alex Mauricio 7/0/8/4-for-15 5,232 2:31 6/25 vs. New Hampshire 7-8 <td></td> <td></td> <td></td> <td></td> <td></td> <td></td> <td></td> <td>-</td> <td></td> <td></td> <td></td>								-			
6/18 vs. Altoona 4-3 W 39-23 Ian Hamilton Noe Toribio Tanner Myatt 7/1/1/1/2-for-6 7,389 2:17 6/20 vs. New Hampshire 1-4 L 39-24 Gabriel Ponce Carlos Rodon - 2/1/13/0-for-0 4,628 2:14 6/21 vs. New Hampshire 1-2 L 39-25 Chad Dallas Ian Hamilton TJ Brock 2/1/11/0-for-0 3,925 2:32 6/22 vs. New Hampshire 4-3 W 40-25 Justin Wilson Adrian Hernandez - 4/2/18/1-for-15 4,558 3:51 (F/14) 6/23 vs. New Hampshire 12-1 W 41-25 Danny Watson Luis Quiñones - 9/5/13/3-for-8 4,092 2:21 (:09) 6/24 vs. New Hampshire 3-1 W 42-25 Ian Hamilton Connor Cooke Alex Mauricio 7/0/8/4-for-15 5,232 2:31 6/25 vs. New Hampshire 7-8 L 42-26 TJ Brock Zac Houston Mason Fluharty 9/0/9/4-for-12 5,120 3:05 (:15)							RICHARD FITTS	-			
6/20 vs. New Hampshire 1-4 L 39-24 Gabriel Ponce Carlos Rodon - 2 / 1 / 13 / 0-for-0 4,628 2:14 6/21 vs. New Hampshire 1-2 L 39-25 Chad Dallas Ian Hamilton TJ Brock 2 / 1 / 11 / 0-for-0 3,925 2:32 6/22 vs. New Hampshire 4-3 W 40-25 Justin Wilson Adrian Hernandez - 4 / 2 / 18 / 1-for-15 4,558 3:51 (F/14) 6/23 vs. New Hampshire 12-1 W 41-25 Danny Watson Luis Quiñones - 9 / 5 / 13 / 3-for-8 4,092 2:21 (:09) 6/24 vs. New Hampshire 3-1 W 42-25 Ian Hamilton Connor Cooke Alex Mauricio 7 / 0 / 8 / 4-for-15 5,232 2:31 6/25 vs. New Hampshire 7-8 L 42-26 TJ Brock Zac Houston Mason Fluharty 9 / 0 / 9 / 4-for-12 5,120 3:05 (:15)								-			
6/21 vs. New Hampshire 1-2 L 39-25 Chad Dallas Ian Hamilton TJ Brock 2 / 1 / 11 / 0-for-0 3,925 2:32 6/22 vs. New Hampshire 4-3 W 40-25 Justin Wilson Adrian Hernandez - 4 / 2 / 18 / 1-for-15 4,558 3:51 (F/14) 6/23 vs. New Hampshire 12-1 W 41-25 Danny Watson Luis Quiñones - 9 / 5 / 13 / 3-for-8 4,092 2:21 (:09) 6/24 vs. New Hampshire 3-1 W 42-25 Ian Hamilton Connor Cooke Alex Mauricio 7 / 0 / 8 / 4-for-15 5,232 2:31 6/25 vs. New Hampshire 7-8 L 42-26 TJ Brock Zac Houston Mason Fluharty 9 / 0 / 9 / 4-for-12 5,120 3:05 (:15)	6/18							Ianner Myatt			
6/22 vs. New Hampshire 4-3 W 40-25 Justin Wilson Adrian Hernandez - 4/2/18/1-for-15 4,558 3:51 (F/14) 6/23 vs. New Hampshire 12-1 W 41-25 Danny Watson Luis Quiñones - 9/5/13/3-for-8 4,092 2:21 (:09) 6/24 vs. New Hampshire 3-1 W 42-25 Ian Hamilton Connor Cooke Alex Mauricio 7/0/8/4-for-15 5,232 2:31 6/25 vs. New Hampshire 7-8 L 42-26 TJ Brock Zac Houston Mason Fluharty 9/0/9/4-for-12 5,120 3:05 (:15)	6/20							-			
6/23 vs. New Hampshire 12-1 W 41-25 Danny Watson Luis Quiñones - 9 / 5 / 13 / 3 -for-8 4,092 2:21 (:09) 6/24 vs. New Hampshire 3-1 W 42-25 Ian Hamilton Connor Cooke Alex Mauricio 7 / 0 / 8 / 4-for-15 5,232 2:31 6/25 vs. New Hampshire 7-8 L 42-26 TJ Brock Zac Houston Mason Fluharty 9 / 0 / 9 / 4-for-12 5,120 3:05 (:15)	6/21							TJ Brock			
6/23 vs. New Hampshire 12-1 W 41-25 Danny Watson Luis Quiñones - 9 / 5 / 13 / 3 -for-8 4,092 2:21 (:09) 6/24 vs. New Hampshire 3-1 W 42-25 Ian Hamilton Connor Cooke Alex Mauricio 7 / 0 / 8 / 4-for-15 5,232 2:31 6/25 vs. New Hampshire 7-8 L 42-26 TJ Brock Zac Houston Mason Fluharty 9 / 0 / 9 / 4-for-12 5,120 3:05 (:15)	6/22	vs. New Hampshire	4-3	W	40-25	Justin Wilson	Adrian Hernandez	-	4 / 2 / 18 / 1-for-15	4,558	3:51 (F/14)
6/24 vs. New Hampshire 3-1 W 42-25 Ian Hamilton Connor Cooke Alex Mauricio 7 / 0 / 8 / 4-for-15 5,232 2:31 6/25 vs. New Hampshire 7-8 L 42-26 TJ Brock Zac Houston Mason Fluharty 9 / 0 / 9 / 4-for-12 5,120 3:05 (:15)	6/23			W				-			
6/25 vs. New Hampshire 7-8 L 42-26 TJ Brock Zac Houston Mason Fluharty 9 / 0 / 9 / 4-for-12 5,120 3:05 (:15)	6/24			W			Connor Cooke	Alex Mauricio			
	6/25			L							
				Voarl							

RAUL DOMINGUEZ: Manager (1st year)

Dominguez begins his 1st season as manager for the Somerset Patriots, 9th overall as a manager and 17th overall coaching in the Yankees organization. He spent the past two seasons (2021-2022) as a defensive coach for Triple-A Scranton/Wilkes-Barre and was assigned to the same post for 2020, before the minor league season was canceled due to the COVID-19 pandemic. Dominguez becomes the 5th manager in Patriots franchise history and the 3rd since becoming the Yankees Double-A affiliate. He succeeds 2022 Eastern League Manager of the Year Dan Fiorito. Dominguez also previously served as the defensive coach for Trenton (2018-2019) and Tampa (2017). The Panama City, Panama native has managerial experience with the GCL Yankees East (2016), DSL Yankees 1 (2011-15) and DSL Yankees 2 (2009-10). From 2012-2015, his teams finished at least 10 games over .500, including reaching the DSL semifinals in 2012 and 2015. An outfielder during his playing days, Dominguez signed with the Yankees as an undrafted free agent in 2001 and spread four minor league seasons for New York between the DSL and the GCL. He then began his coaching career in 2008 with the DSL Yankees 2, after spending 2007 as the Yankees' tryout scout in the Dominican Republic. >>> Assistant coach bios on next page. >>>

SECOND HALF DAY-BY-DAY

JUNE	OPPONENT	SCORE	RESULT	RECORD	WINNER	LOSER	SAVE	# HITs/HRs/Ks/RISP	ATT.	TIME (delay)
6/28	@ Bowie	3-2	W	43-26	Edgar Barclay	Cade Povich	Alex Mauricio	7/3/13/1-for-17	2,016	2:57
6/29	@ Bowie	11-3	W	44-26	Richard Fitts	Peter Van Loon	-	12 / 5 / 7 / 3-for-11	2,683	2:58
6/30	@ Bowie	6-7	L	44-27	Chayce McDermott	Matt Sauer	Ofreidy Gomez	5/1/12/1-for-5	1,498	2:46 (:56)
JULY	<u>OPPONENT</u>	SCORE	RESULT	RECORD	WINNER	LOSER	SAVE	# HITs/HRs/Ks/RISP	ATT.	TIME (delay)
7/1	@ Bowie @ Bowie	9-5 6-4	W W	45-27	Danny Watson	Ignacio Feliz	-	12/3/8/3-for-12	3,314	2:51 3:01 (F/11)
7/2 7/3	@ Bowie @ Bowie	6-4 4-5	L	46-27 46-28	Blas Castano Kade Strowd	Tyler Burch Lisandro Santos	-	13 / 1 / 15 / 5-for-12	3,643 5,470	2:45
7/4	vs. Reading	4-5 4-5	L	40-28 46-29	Braden Zarbnisky	Josh Maciejewski	- Brett Schulze	6 / 2 / 12 / 1-for-7 6 / 0 / 10 / 3-for-10	5,470 6,856	2:51
7/ 4 7/5	vs. Reading	4-5 7-3	Ŵ	40-29	Matt Sauer	Cristian Hernandez	Alex Mauricio	6 / 1 / 11 / 3-for-10	3,219	2:35
7/6	vs. Reading	2-3	L	47-30	Braden Zarbnisky	Lisandro Santos	Tyler McKay	2/0/16/0-for-5	4,177	2:40
7/7	vs. Reading	2-4	Ĺ	47-31	David Parkinson	Blane Abeyta	Tyler McKay	8/1/15/1-for-7	5,867	2:44
7/8	vs. Reading	5-6	Ē	47-32	Carlos Francisco	Alex Mauricio	Braden Zarbnisky	7/1/14/1-for-12	6,633	2:49
7/9	vs. Reading (SUSP to 8/15)		Ĺ	63-44	Trystan Garnett	Bailey Dees	-	9/2/7/2-for-8	4,656	2:40 (:54) (F/10)
7/14	@ Binghamton	4-2	W	48-32	Chase Hampton	, Dom Hamel	Tanner Myatt	9/0/10/4-for-17	6,523	2:39 (:29) (F/7)
7/15	@ Binghamton	1-3	L	48-33	Daniel Juarez	Edgar Barclay	William Woods	6 / 1 / 12 / 1-for-5	3,918	2:20
7/16	@ Binghamton	9-4	W	49-33	Richard Fitts	Luis Moreno	-	11 / 1 / 9 / 5-for-13	4,066	2:51
7/18	@ Hartford	5-7	L	49-34	Nick Garcia	Matt Sauer	Stephen Jones	5/1/8/1-for-7	6,843	3:04
7/19	@ Hartford	9-10	L	49-35	Adam McKillican	Alex Mauricio	-	14 / 0 / 8 / 6-for-16	6,514	3:10
7/20	@ Hartford	6-4	W	50-35	Danny Watson		Zac Houston	9/3/12/3-for-15	7,193	3:03
7/21	@ Hartford	9-2	W	51-35	Edgar Barclay	Joe Rock	-	11/3/14/3-for-8	7,013	2:51 (:26)
7/22	@ Hartford	9-3	W	52-35	Richard Fitts	Andrew Quezada	-	10 / 4 / 10 / 3-for-7	7,556	2:40
7/23 7/25	@ Hartford	7-2	W W	53-35	Matt Sauer	Nick Garcia	-	13/3/12/2-for-10	7,217	2:42 1:57 (·29) (5(6)
7/25 7/26	vs. Bowie vs. Bowie	6-0 5-6	VV L	54-35 54-36	Blane Abeyta Jean Pinto	Carlos Tavera Josh Maciejewski	- Nolan Hoffman	9 / 2 / 3 / 3-for-7 9 / 0 / 11 / 5-for-9	5,815 7,216	1:57 (:38) (F/6) 3:01
7/20 7/27	vs. Bowie	5-0 4-3	W	54-36 55-36	Jean Pinto Jesus Liranzo	Keagan Gillies	Noian Hoinnan	9/0/11/5-101-9 9/1/16/3-for-15	4,475	3:01 3:08 (F/10)
7/28	vs. Bowie	4-3 10-0	Ŵ	56-36	Ryan Anderson	Connor Gillispie	-	12/2/10/4-for-16	7,163	2:31
7/29	vs. Bowie	10-0	Ŵ	50-30 57-36	Richard Fitts	Kyle Brnovich	-	9/2/14/4-for-9	6,948	2:22 (:44)
7/30	vs. Bowie	6-5	Ŵ	58-36	Lisandro Santos	Nolan Hoffman	Danny Watson	7/1/12/2-for-13	5,803	3:02
AUG.	OPPONENT	SCORE	RESULT	RECORD	WINNER	LOSER	SAVE	# HITs/HRs/Ks/RISP	ATT.	TIME (delay)
8/1	@ Akron	1-6	L	58-37	Erik Sabrowski	Blane Abeyta	-	4/0/6/1-for-2	3,543	2:31
8/2	@ Akron	2-4	L	58-38	Doug Nikhazy	Chase Hampton	Bradley Hanner	9/0/6/2-for-9	4,259	2:38
8/3	@ Akron	2-8	L	58-39	Tommy Mace	Yoendrys Gomez	-	5/0/7/1-for-5	2,861	2:41
8/4	@ Akron	5-0	W	59-39	Richard Fitts	Hunter Stanley	-	6 / 2 / 6 / 1-for-7	6,681	2:29
8/5	@ Akron	2-0	W	60-39	Alex Mauricio	Jack Leftwich	Danny Watson	7 / 0 / 8 / 1-for-9	5,548	2:36
8/6	@ Akron	8-10	L	60-40	Erik Sabrowski	Blane Abeyta	Franco Aleman	9/2/7/1-for-11	4,721	3:06 (1:19)
8/8	vs. Binghamton	7-9	L	60-41	Dom Hamel	Chase Hampton	Daison Acosta	13/0/10/5-for-13	5,307	2:40
8/9	vs. Binghamton	2-4	L	60-42	Blade Tidwell	Yoendrys Gomez	Trey McLoughlin	7/2/4/0-for-6	5,955	2:16
8/10	vs. Binghamton	14-0	W W	61-42	Richard Fitts	Tyler Stuart	-	17 / 2 / 13 / 8-for-14	4,965	2:28
8/11 8/12	vs. Binghamton	9-0 0-4	L	62-42 62-43	Drew Thorpe Christian Scott	Luis Moreno Matt Sauer	-	12/4/11/3-for-6	8,076 6,681	2:06 2:52 (:23)
8/12	vs. Binghamton vs. Binghamton	0-4 8-0	Ŵ	63-43	Blane Abeyta	Dom Hamel	-	1 / 0 / 8 / 0-for-3 9 / 2 / 12 / 2-for-6	6,257	2:22
8/15	@ Reading	4-3	Ŵ	64-44	Chase Hampton	Andrew Baker	Danny Watson	7/1/11/0-for-8	4,340	2:19 (:57)
8/16	@ Reading	9-3	Ŵ	65-44	Jesus Liranzo	Mick Abel	-	9/4/17/3-for-11	5,780	2:42
8/17	@ Reading	4-5	L	65-45	Dom Pipkin	Jack Neely	Orion Kerkering	7/1/9/2-for-8	6,711	2:49
8/18	@ Reading	22-3	Ŵ	66-45	Drew Thorpe	Zach Haake	-	23 / 4 / 14 / 11-for-21	7,093	2:50
8/19	@ Reading	7-8	L	66-46	Tommy McCollum	Jesus Liranzo	Orion Kerkering	7/3/13/1-for-3	8,009	2:43
8/20	@ Reading	6-1	W	67-46	Blane Abeyta	Adam Leverett	-	12 / 1 / 10 / 3-for-13	7,013	2:50
8/22	vs. Hartford	4-1	W	68-46	Jack Neely	Alex Barger	-	6 / 1 / 11 / 1-for-8	4,585	2:37 (F/10)
8/23	vs. Hartford	2-3	L	68-47	Nick Kuzia	Ryan Anderson	-	5 / 1 / 8 / 1-for-4	3,811	2:29
8/24	vs. Hartford	2-1	W	69-47	Bailey Dees	Blake Goldsberry	-	6 / 1 / 11 / 1-for-6	4,354	2:32
8/25	vs. Hartford	8-1	W	70-47	Drew Thorpe	Andrew Quezada	-	13 / 1 / 11 / 6-for-13	4,277	2:21
8/26	vs. Hartford	3-1	W	71-47	Matt Sauer	Joe Rock	Jack Neely	9/1/8/3-for-7	6,258	2:13
8/27	vs. Hartford	7-6	W	72-47	Jesus Liranzo	Juan Mejia	Bailey Dees	13/2/8/2-for-10	5,957	2:44
8/29	@ Portland	3-1	W	73-47	Josh Maciejewski	Hunter Dobbins	Ryan Anderson	1/0/13/1-for-12	5,381	2:28
8/30	@ Portland									
8/31 SEP.	@ Portland	CODE	DECILIT	DECODD	WINNER	LOSER	SAVE		ATT	
<u>9/1</u>	OPPONENT @ Portland	SCORE	RESULT	RECORD	WINNER	LUSER	SAVE	# HITs/HRs/Ks/RISP	ATT.	TIME (delay)
9/2	@ Portland									
9/3	@ Portland									
9/5	vs. Erie									
9/6	vs. Erie									
9/7	vs. Erie									
9/8	vs. Erie									
9/9	vs. Erie									
9/10	vs. Erie									
9/12	@ New Hampshire									
9/13	@ New Hampshire									
9/14	@ New Hampshire									
9/15	@ New Hampshire									
9/16 9/17	@ New Hampshire @ New Hampshire									

GRAYSON CRAWFORD: Pitching Coach (1st year)

Grayson Crawford begins his 1st season with Somerset after making his professional coaching debut as the pitching coach for Single-A Tampa in 2022. Under his guidance, Tampa's Yordin Calderon hurled a seven-inning no-hitter for the Tarpons in his Single-A debut on May 25, 2022. Prior to joining the Yankees, Crawford coached in high school and college from 2010 on, most recently serving as pitching coach for two seasons at Lipscomb University (Nashville, TN).

JAKE HIRST: Hitting Coach (2nd year)

Jake Hirst returns for his 2nd season in Somerset and 5th with the Yankees. Under his guidance in 2022, the Patriots slugged a franchise record 205 HR, which led all Double-A teams and ranked 3rd in MiLB. The team also led the Eastern League in TB (1,984), SLG (.445), and OPS (.779), while finishing 2nd in RBI (655) and ODP (.342). Prior to coming to Somerset, he served as hitting coach for Hudson Valley (2021) and the GCL Yankees West (2019-2020).

AARON BOSSI: Defensive Coach (2nd year)

Bossi returns for his 2nd season in Somerset. Under Bossi's leadership in 2022, Patriots infielder Jesus Bastidas was awarded a Minor League Gold Glove for his work at second base. Additionally, with Bossi leading Somerset's base-running program in 2022, Somerset paced all Eastern League teams with 205 stolen bases. Bossi made his coaching debut as Hudson Valley's defensive coach in 2021 and prior to that helped assist rehabbing players at the Yankees minor league complex.



TEAM OFFENSIVE HIGHS

MOST RUNS SCORED, GAME: 22 - 8/18/23 @REA MOST RUNS SCORED, INNING: 8 - 8th inning, 4/18/23 vs. NH* FEWEST HITS, GAME: 1 - 8/12/23 vs. BNG MOST HITS, GAME: 23 - 8/18/23 @REA MOST DOUBLES, GAME: 6 - 6/8/23 @HFD MOST TRIPLES, GAME: 2 - 4/29/23 DH-G2 @HBG MOST HOME RUNS, GAME: 5, 2x - 6/29/23 @BOW and 6/23/23 vs. NH MOST XBH, GAME: 10 - 6/29/23 @BOW MOST RUNNERS LOB, GAME: 14 - 6/22 vs. NH (F/14); 13, 9 inn. - 6/29 @BOW MOST WALKS, GAME: 12 - 5/12/23 @POR MOST STRIKEOUTS, GAME: 19 - 5/17/23 vs. REA MOST STOLEN BASES, GAME: 7 - 4/20/23 vs. NH MOST DOUBLE PLAYS HIT INTO, GAME: 4 - 8/22 vs. HFD (4-1 W, F/10)

INDIVIDUAL OFFENSIVE HIGHS

MOST RUNS, GAME: 4, 5x - last: Dominguez and Ramirez, 8/18/23 @REA **MOST RBI, GAME: 7 - Eduardo Torrealba, 8/18/23** @**REA (all in last 2 innings)** MOST HITS, GAME: 4, 6x - last: Dominguez and Burt, 8/18/23 @REA MOST DOUBLES, GAME: 3, 2x - Dominguez, 8/20 @REA & Lockridge, 6/8 @HFD MOST TRIPLES, GAME: 2 - Brandon Lockridge, 4/29/23 DH-G2 @HBG **MOST HOME RUNS, GAME: 3 - Tyler Hardman, 7/1/23 @BOW** MOST WALKS, GAME: 4 - Jeisson Rosario, 4/18/23 vs. NH MOST STRIKEOUTS, GAME: 4, 7x - last: Tyler Hardman, 7/15/23 @BNG MOST LOB, GAME: 8, 2x - Bastidas, 8/4 @AKR & Hardman, 6/22 vs. NH (F/14) MOST STOLEN BASES, GAME: 3, 4x - last: Dominguez on 8/6; Dunham, Durbin **MOST TOTAL BASES, GAME: 12 - Tyler Hardman, 7/1/23 @BOW (3 HR)** LAST PATRIOT TO HIT FOR CYCLE: Jeisson Rosario, 7/17/22 @POR

TEAM PITCHING HIGHS MOST RUNS ALLOWED, GAME: 17 - 5/27/23 @ERI

MOST RUNS ALLOWED, INNING: 6, 2x - 7th. on 5/27 @ERI & 4th on 4/18 vs. NH MOST RUNS ALLOWED, GAME: 16 - 7/19/23 @HFD FEWEST HITS ALLOWED, GAME: 1 - 6/21/23 vs. NH (lost 2-1) MOST STRIKEOUTS, GAME: 19 - 4/20/23 vs. NH (lost 2-1) MOST STRIKEOUTS, GAME: 10, 3x - last: 6/21/23 vs. NH **MOST WALKS ISSUED, GAME: 10, 3x - last: 6/21/23 vs. NH MOST HOME RUNS ALLOWED, GAME: 6 - 5/27/23 @ERI MOST STOLEN BASES ALLOWED, GAME: 10 - 5/13/23 @POR MOST CONSECUTIVE SCORELESS INNINGS: 28.2 - 8/9-8/12 5th inn. vs. BNG** MOST PITCHERS USED, GAME: 7 - 7/30/23 vs. BOW **INDIVIDUAL PITCHING HIGHS** MOST EARNED RUNS, GAME: 7, 3x - last: Gray Fenter, 6/1 vs. POR; Abeyta 2x

MOST EARNED RUNS, GAME: 7, 3x - last: Gray Fenter, 6/1 vs. PUR; Abeyta 2x MOST HITS ALLOWED, GAME: 9 - Blane Abeyta, 4/18/23 vs. NH MOST HOME RUNS ALLOWED, GAME: 3 - Blane Abeyta, 5/27/23 @ERI MOST STRIKEOUTS, GAME: 12 - Drew Thorpe, 8/18/23 @REA MOST WALKS ISSUED, GAME: 5, 4x - last: Hampton, 7/26 vs. BOW MOST INNINGS PITCHED, RELIEVER: 6.0 - Blane Abeyta, 6/20/23 vs. NH MOST INNINGS PITCHED, STARTER: 8.0, 2x - Thorpe, 8/11/23 & Fitts, 6/10/23 FEWEST INNINGS PITCHED, STARTER: 1.2 - Blane Abeyta, 5/2/23 vs. BNG MOST CONSECUTIVE STRIKEOUTS: 6 - Clayton Beeter, 5/5/23 vs. BNG

MISC. TEAM HIGHS

LONGEST WIN STREAK: 7 - 6/8-6/15 @HFD and vs. ALT LONGEST LOSING STREAK: 4 - 7/6-7/9/23 vs. REA (7/9 was suspended to 8/15) LONGEST HOME WIN STREAK: 4, 2x - 6/11-6/15 vs. POR & ALT, 5/4-5/7 vs. BNG LONGEST HOME LOSING STREAK: 4 - 7/6-7/9/23 vs. REA (7/9 was suspended) LONGEST ROAD WINNING STREAK: 4, 2x - 6/8-6/11 @HFD & 4/25-4/29 @HBG LONGEST ROAD LOSING STREAK: 3 - 5/25-27 @ERI CONSECUTIVE SERIES WINS: 3, 2x - 7/14-7/30 and 5/30-6/18 CONSECUTIVE SERIES LOSSES: -LARGEST MARGIN OF DEFEAT: 14 - 5/27/23 @ERI LARGEST MARGIN OF DEFEAT: 14 - 5/27/23 @ERI LARGEST LEAD GIVEN UP IN LOSS: 5, 2x - 5/25/23 @ERI and 4/13/23 @BNG

LARGEST LEAD GIVEN OF IN E033: 5, 2X = 3/23/23 @EInt and 4/13/23 @BING LARGEST DEFICIT OVERCOME: 7 - 6/1/23 vs. POR (trailed 7-0 in 6th, won 11-7) LONGEST GAME, INNINGS: 14 - 6/22/23 vs. NH (longest in MiLB this year) LONGEST GAME, TIME: 3:51 - 6/22/23 vs. NH (F/14) (longest in EL this year) LONGEST 9-INNING GAME, TIME: 3:18 (:31 rain delay) - 6/3/23 vs. POR SHORTEST 9-INNING GAME, TIME: 2:06 - 8/11/23 vs. BNG LARGEST HOME CROWD: 8,076 - 8/11/23 vs. BNG

BOLD DENOTES SOMERSET PATRIOTS DOUBLE-A RECORD, * ties

PLAYER	OF THE WEEK HONORS
	NOTEC

PLAYER	WEEK	NOTES
Clayton Beeter	6/12	2-0 @HFD, 11.0 scoreless IP, 17 K
Tyler Hardman	7/2	4g: 7-for-15, 7 RBI, 7 R, 5 HR (3 HR game)
Tyler Hardman	7/24	5g: 9-for-19, 8 RBI, 7 R, 4 HR, 1.741 OPS
Tyler Hardman	July Play	er of the Month:
Ben Rice	8/14	6g: 12-for-23, 9 RBI, 7 R, 2 HR, 4 2B (1st of career)
Drew Thorpe	8/14	Started in AA debut: 8.0 IP, 0 R, 2 H, 0 BB, 9 K
Jasson Dominguez	8/21	6g: 13-for-28 (.464), 8 RBI, 8 R, 2 HR, 5 2B, 3 BB

		EJECTIONS		
DATE	NAME	UMPIRE	REASON	FINAL
5/9	Jake Hirst	Denver Dangerfield	Balls & strikes	8-4 W
5/24	Grayson Crawford	Ethan Gorsak	Balls & strikes	7-6 L
6/11	Jeisson Rosario	Justin Juska	Balls & strikes	10-2 W
6/22	Grayson Crawdord	Ethan Gorsak	Check Swing K	4-3 W
6/22	Raul Dominguez	Tyler Witte	Check Swing K	4-3 W
7/6	Grayson Crawford	Justin Juska	Balls & Strikes	3-2 L
7/9	Austin Wells	Justin Juska	B&S catching	SUSP
7/21	Raul Dominguez	Willie Traynor	Arguing	9-2 W
7/27	Max Burt	Justin Juska	Balls & Strikes	4-3 W
8/1	Lisandro Santos	Evin Johnson	Retaliation	6-1 L

ERRORS

MOST TEAM ERRORS, GAME: 3, 2x - 8/19/23 @REA & 6/4/23 vs. POR MOST PLAYER ERRORS, GAME: 2, 2x: Rice, 8/19 & Hardman, 7/18

		S	łŪ	TOUTS
				PITCHERS (# of shutouts partaken in)
(1) 4/8 vs. HBG				Warren (1), Myatt (1)
Notes: Game 2 of	Double hea	ader, / i	nnı	ng game, second game of season
				Beeter (1), Maese (1) n, set career-high 6.2 IP
				Warren (2), Santos (1), Maese (2), Giacone (1) NG, Rumfield GS won a fan \$10,000
				Beeter (2), Jennings (1), Myatt (2) 6, Wells 8th inn. HR broke scoreless tie
				Beeter (3), Mauricio (1), Jennings (2) is career-high in Ks with 11
(6) 7/25 vs. BOW Notes: Rain-short				Abeyta (1) Blane Abeyta 84 pitches, first career CG
				Cortes (1), Anderson (1), Santos (2), Dees (1), Castano (1) on 1st AA win, Dees 1st AA appearance
				Fitts (1), Anderson (2) 1st S/O, 8th win, 12 quality start
(9) 8/5 @AKR Notes : 2nd straigh				Sauer (1), Myatt (3), Mauricio (2), Watson (1)), Dominguez broke 0-0 tie in 9th
				Fitts (2), Myatt (4), Maciejwski (1), Liranzo (1) ight by Fitts, largest margin of victory
				Thorpe (1), Santos (3) in last 7 games, 5th S/O of Binghamton
(12) 8/13 vs BNG	8-0	3	12	Abevta (2) Liranzo (2) Watson (2) Mauricio (3

(12) 8/13 vs. BNG 8-0 3 12 Abeyta (2), Liranzo (2), Watson (2), Mauricio (3) Notes: Fifth consecutive win to come via S/O, 3rd S/O of series, 6th S/O of BNG

NOTABLE PLAYS

CLUTCH PLAYS

Any offensive play in the 7th inning or later that ties or gives the Patriots a lead **bold** = walk-off. *italics* = less than 9-inning game

		DOIU = Wal	K-011, <i>Italics</i> = less tr	ian 5-mining yame	
DATE	INN.	OPP.	BATTER	HIT	FINAL
8/24	9	HFD	Rosario (2)	Walk-off RBI-1B	2-1 W
8/24	9	HFD	Dunham (1)	Tying solo HR	2-1 W
8/22	10	HFD	Rice (4)	Walk-Off GS	4-1 W (F/10)
8/17	8	@REA	Torrealba (1)	Tying RBI-1B	5-4 L
8/15	7	@REA	Rice (3)	Go-ahead 2R-HR	
8/5	9	@AKR	Dominguez (4)	Go-ahead 2R-2B	2-0 W
7/30	8	BOW	Dominguez (3)	Go-ahead 2R-GO	6-5 W
7/27	10	BOW	Gasper (1)	Walk-Off RBI-1B	4-3 W (F/10)
7/27	9	BOW	Breaux (1)	Tying 2R-HR	4-3 W (F/10)
7/20	11	@HFD	Hardman (6)	Go-ahead 2R-HR	6-4 W (F/11)
7/20	8	@HFD	Hardman (5)	Tying RBI-1B	6-4 W (F/11)
7/19	9	@HFD	Rice (2)	Go-ahead RBI-1E	8 10-9 L
7/19	8	@HFD	Sweeney (5)	Go-ahead RBI-2E	8 10-9 L
7/19	8	@HFD	Rice (1)	Tying RBI-1B	10-9 L
7/2	11	@BOW	Pereira (4)	Go-ahead RBI-1E	6-4 W (F/11)
7/2	8	@BOW	Pereira (3)	Go-ahead RBI-1E	6-4 W (F/11)
7/1	7	@BOW	Wells (3)	Go-ahead sac-fly	9-5 W
7/1	7	@BOW	Pereira (2)	Hit into tying E6	9-5 W
6/24	7	NH	Rosario (1)	Go-ahead RBI-1E	3-1 W
6/22	14	NH	Sweeney (4)	Walk-Off Balk	4-3 W (F/14)
6/22	11	NH	Sweeney (3)	Tying 2R-HR	4-3 W (F/14)
6/18	7	ALT	Sweeney (2)	Go-ahead 2R-HR	4-3 W
6/15	8	ALT	Wagaman (1)	Go-ahead GS-HR	6-3 W
6/8	7	@HFD	Lockridge (2)	Go-ahead RBI-1E	8 7-5 W
6/4	10	POR	Rumfield (3)	Walk-Off RBI-1B	5-4 W (F/10)
6/4	7	POR	Wells (2)	Tying RBI-1B	5-4 W (F/10)
6/1	7	POR	Hardman (4)	Go-ahead GS-HR	11-7 W
5/19	9	REA	Rumfield (2)	Walk-Off Sac Fly	4-3 W

RECENT HOME RUNS

INNING	S SINCE LAST HOME RUN	/ SEASON	LONG: 14	/ 35	
DATE	BATTER (#)	OPP.	RUNS	INN.	FINAL
8/27	Ben Rice (12)	HFD	1	3	7-6 W
8/27	Grant Richardson (2)	HFD	2	2	7-6 W
8/26	Agustin Ramirez (2)	HFD	2	5	3-1 W
8/25	Grant Richardson (1)	HFD	1	6	8-1 W
8/24	Elijah Dunham (9)	HFD	1	9	2-1 W
8/23	Ben Rice (11)	HFD	1	6	3-2 L
8/22	Ben Rice (10)	HFD	4	10	4-1 W
8/20	Jesus Bastidas (3)	@REA	1	6	6-1 W
8/19	Aaron Palensky (8)	@REA	2	9	8-7 L
8/19	Josh Breaux (7)	@REA	1	2	8-7 L
8/19	Elijah Dunham (8)	@REA	1	2	8-7 L
8/18	Max Burt (11)	@REA	1	9	22-3 W
8/18	Eduardo Torrealba (1)	@REA	4	9	22-3 W
8/18	Jasson Dominguez (15)	@REA	3	3	22-3 W
8/18	Agustin Ramirez (1)	@REA	2	1	22-3 W

NOTABLE HOME RUNS

	NUIADI				
	HOME RUN GAME				
DATE	BATTER	OPP.	#	INN.	FINAL
4/23	Jeisson Rosario	NH	2	4, 5	7-3 W
6/15	Eric Wagaman	ALT	2	7, 8	6-3 W
6/17	Tyler Hardman	ALT	2	2, 7	8-1 W
6/28	Tyler Hardman	@BOW	2	2, 4	3-2 W
7/1	Tyler Hardman	@BOW	3	4, 6, 7	9-5 W
7/20	Tyler Hardman	@HFD	2	7, 11	6-4 W
7/22	Ben Rice	@HFD	2	4, 5	9-3 W
7/28	Tyler Hardman	BOW	2	6, 8	10-0 W
WALK-	OFF HOME RUNS				
DATE	BATTER	OPP.		INN.	FINAL
8/22	Ben Rice	HFD		10	4-1 W
GRAND	SLAMS				
DATE	BATTER	OPP.		INN.	FINAL
4/12	Max Burt	@BNG		9	9-8 L
4/18	T.J. Rumfield	NH		8	17-9 W
5/4	T.J. Rumfield	NH		5	10-0 W
6/1	Tyler Hardman	POR		7	11-7 W
6/15	Eric Wagaman	ALT		8	6-3 W
7/5	Austin Wells	REA		3	7-3 W
8/18	Eduardo Torrealba	@REA		9	22-3 W
8/22	Ben Rice	HFD		10	4-1 W
BACK-	TO-BACK HOME RI	JNS			
DATE	BATTERS		OPP.	INN.	FINAL
/11	C. Narvez & D. Pe	erez	@BNG	9	7-6 W
5/6	J. Dominguez & A	A. Wells	BNG	1	4-3 W
6/3	A. Wells & T. Har	dman	POR	1	4-3 L
6/28	E. Pereira & T. Ha	rdman	@BOW	4	3-2 W
//3	T. Rumfield & J. B	reaux	@BOW	1	5-4 L
/20	Hardman & Dunh	am	@HFD	7	6-4 W
/23	Rumfield & Dunha		@HFD	2	7-2 W
/29	Rice & Dunham		BOW	1	10-3 W
3/16	Palensky & Domi	nauez	@REA	2	9-3 W
8/18	Torrealba & Burt	3	@REA	9	22-3 W
3/19	Dunham & Breau	х	@REA	2	8-7 L
	THE-PARK HOME	RIING			
INSIDF-					

RECENT TEAM 3+ HOME RUN GAMES

DATE	OPP.	BATTERS	FINAL
8/19	@REA	Dunham, Breaux, Palensky	8-7 L
8/18	@REA	Ramirez, Dominguez, Torrealba, Burt	22-3 W
8/16	@REA	Rice, Seigler, Palensky, Dominguez	9-3 W
8/11	BNG	Breaux, Rice, Dunham, Bastidas	9-0 W

BATTING STREAKS

PLAYER	HIT	ON-BASE	LONG H/OB	PLAYER	HIT	ON-BASE	LONG H / OB
Breaux	3	3	10 / 10	Ramirez	4	4	4 / 4
Burt	-	-	5/9	Rice	4	4	11 / 16
Dunham	-	-	6 / 14	Richardson	2	2	- / -
Durbin	2	8	5 / 18	Rosario	3	8	7 / 16
Gasper	3	6	9/9	Seigler	1	2	6 / 16
Jones	-	-	1/1	Sweeney	3	3	12 / 15
Palensky	-	-	3/7	Torrealba	-	2	5/8

CORING TRENDS S

			\sim	\sim	\sim				\sim	-					\sim			
Overall	73-47	Score By Inni	na	1		2		3		4		5	6		7	8		
Northeast Division	49-33	Patriots		6	4	74		62		67		87	91		71	7	6	
		Opponents		4	8	42		55		68		51	72		58	4	4	
Southwest Divison	24-14	Patriots Sc	oro		1/less	2	less	2/	/less		/less	4+		<u>5</u> +	6+		7+	
Home games	40-24	W-L	010		0-14	3-			-14		20-18	 57-		7-18	40-10	1	31-7	
Road games	33-23																	
Day games	13-9	Opponent S	Score	S	1/less	s 2/	less		/less	4	/less	4+		<u>5</u> +	6+		7+	
Night games	58-36	W-L			21-0	24	-2	32	2-11	3	86-17	16-	34 1	1-27	6-23		4-16	
1-run games	18-22	PLAYER STAR	TS BY P	OSITIO	N									PLAYER	STARTS B	Y BATT	NG ORI	DER
2-run games	13-12	PLAYER	C	1B	2B	3B	SS	1	F	CF	RF	DH	Record	1	2	3	4	5
3-runs or less games	36-36	Breaux	7	4				+-	-	•1		10	12-9	· ·	-	-	2	7
4+ run games	37-11	Burt	1	т	45	11	12					2	45-25				2	3
Extra innings	7-4				40		12	- 1		17	11	2				7	10	
Shutouts	12-3	Dunham				<u> </u>			14	17	11		24-18			7	18	7
Double Headers	2-2	Durbin			28	7	1					2	26-13	6		1	3	9
		Gasper	6	13	8			_				8	18-17				2	5
Scored in the first	25-11	Jones								2			2-0			2		
Opp. scored in first	14-13	Palensky			1			1	16		30		33-14					6
Scores first	47-20	Ramirez	9	3								7	13-6		2	15	2	
Opp. scores first	26-27	Rice	16	10								6	20-12	2	20	2	2	2
		Richardson					1	1	1		2		2-1			-		-
After 6 leading	52-9	Rosario					-	_	26	13	46	7	58-34			5	16	8
trailing	9-30	Rumfield		60					-0	10	40	· ·				-		
tied	11-6			66		_		_	-+			6	45-27			3	16	32
After 7 leading	57-6	Seigler	28		6	_		_				22	34-22	1			4	6
trailing	3-35	Sweeney					85	_				1	55-34	84	1		1	
tied	11-4	Torrealba			11	18							19-10					
After 8 leading	61-0																	
trailing	3-39					MULTI	001	<u> </u>	450			_			MULT			
tied	7-6							1			тот		DL			-		
	44.40			yer		2	3	- 4	4	5+			Playe	r	2	3	_	4
Hit 0 home runs	11-18		Brea			5					5		Breaux		5	1		
Hit 1 home run	21-18		Burt			2	2	1	1	1	6		Burt		7	3	3	1
Hit 2+ home runs	41-10		Dun	ham		2	2				4		Dunham		10	1 3	3	
Hit 3+ home runs	24-3		Durt	oin		1	2				3		Durbin		11	2	2	
Hit 4+ home runs	9-0		Gas			1	1	+			2		Gasper		9	1		
Hit 5+ home runs	2-0		Jone			- ·	+ ·	+	\rightarrow			_	Jones			<u> </u>		
Onn Ohomo muno	41-18					2	3	+ 1	1		6	_			8	_		1
Opp. 0 home runs	21-10			nsky			3		<u> </u>				Palensky					1
Opp. 1 home run Opp. 2+ home runs	11-17		Ram			3					3		Ramirez		5	1		
opp. 2+ nome runs	11-17		Rice)		6	1	4	4		1'		Rice		10	2	2	2
Made 0 errors	33-23		Rich	ardsor	n	1	1				2		Richards	on	1	1		
Made o errors	33-23 31-14		Rosa			5	2	1	1		8		Rosario	-	15	3	3	
	31-14 9-10			field		9	2		2		13		Rumfield		11			
2+ errors	9-10					_			-							- <u> </u> '		
Opp. made 0 errors	31-31		Seig			4	1				5		Seigler		3			
1 error	20-9			eney		8	3	1	1		12		Sweeney		12	6	j	
	20-3		Torr	ealba		1	1			1	3		Torrealba	a	3	1		
	22 1																	
Out-hit opponent	41-9		PI /	VFR	ном	E RUNS	RVF	RI				ΙΔςτι	IOME RU	IN				
Out-hit by opponent	15-35		Pla			SOLO	2R	3R	GS	<u>; то</u>	TAL	DATE			TCHER		GAME	S SI
Hits are tied	7-3		Brea	-		3	4			_	11	8/19	@REA		Osterberg			
Tuesday	12-7		Burt			7	1	2	1	_	19	8/18	@REA		bert Iser			
Wednesday	7-12		Dunh			8		1	<u> </u>		10	8/24	HFD		Goldsberr	v		
Thursday	13-6		Durb			1	2				5	6/16	ALT		ombkows			1
Friday	15-5					4	2			_	4	6/30	@BOW					
Saturday	13-11		Gasp			4				_	4	0/30	@DUW	Chayce	McDerm	οιι		4
			Jone				-			_	40	0/4.0	0.054		0			
Sunday Monday	13-5		Pale			3	5		<u> </u>	_	13	8/18	@REA		Osterberg			
Monday	0-1		Rami				2			_	4	8/26	HFD		e Rock			
White Jerseys	26-14		Rice			5	3	3	1		24	8/27	HFD	÷	Williams			
Blue Jerseys	26-17		Rich	ardson		1	1			_	3	8/27	HFD		Williams			
Grey Jerseys	13-10		Rosa	rio	_ 1	3	4	2			16	6/29	@BOW	Peter	[.] Van Loor			3
Zorros Jerseys	5-3		Seig	ler		1	2				5	8/16	@REA		ck Abel			
Marvel Jerseys	1-1		Swe			10	2	1	1	1	17	7/25	BOW		os Tavera			
Camo Jerseys	0-1		Torre						1		4	8/18	@REA		bert Iser			
Patriotic Jerseys	0-1						ı	I			· 1	5/15		1 101				
Black Yankees	1-0																	

Black Yankees 1-0

	MULT	'I-HI	T G	AMES	S	
Player	2		3	4	5+	TOTAL
Breaux	5		1			6
Burt	7		3	1		11
Dunham	10)	3			13
Durbin	11		2			13
Gasper	9		1			10
Jones	1					1
Palensky	8			1		9
Ramirez	5		1			6
Rice	10)	2	2		14
Richardson	1		1			2
Rosario	15	5	3			18
Rumfield	11		1			12
Seigler	3					3
Sweeney	12	2	6		ĺ	18
Torrealba	3		1			4

8+

23-3

8+

2-12

EX 16

9+

9+

3-8

20-1

Total 667 (+196)

<u>10+</u>

13-0

10+

1-5

YER HOME RUNS BY RBI						LAST H	OME RU	JN	
er	SOLO	2R	3R	GS	TOTAL	DATE	OPP.	PITCHER	GAMES SINCE / LONGEST
х	3	4			11	8/19	@REA	Matt Osterberg	4/4
	7	1	2	1	19	8/18	@REA	Herbert Iser	8/13
m	8		1		10	8/24	HFD	Blake Goldsberry	4/9
ı	1	2			5	6/16	ALT	Nick Dombkowski	10/17
r	4				4	6/30	@BOW	Chayce McDermott	23 / 23
									- / 2
sky	3	5			13	8/18	@REA	Matt Osterberg	5/12
ez		2			4	8/26	HFD	Joe Rock	2/9
	5	3	3	1	24	8/27	HFD	Case Williams	1/4
rdson	1	1			3	8/27	HFD	Case Williams	-/1
0	3	4	2		16	6/29	@BOW	Peter Van Loon	33 / 33
ľ	1	2			5	8/16	@REA	Mick Abel	3/32
ney	10	2	1		17	7/25	BOW	Carlos Tavera	7 / 20
lba				1	4	8/18	@REA	Herbert Iser	7 / 25

PATRIOTS 2023 TRANSACTIONS

FROM

#	DATE	PLAYER
64	8/27	OF Spencer Jones
63	8/23	LHP Josh Maciejewski
62	8/23	INF Jesus Bastidas
61	8/22	OF Jasson Dominguez
60	8/22	OF Grant Richardson
59	8/18	RHP Carlos Gomez
58	8/15	RHP Anderson Muñoz
57	8/14	LHP Lisandro Santos
56	8/12	LHP Josh Maciejewski
55	8/8	RHP Blas Castaño
54 53	8/8	C Agustin Ramirez RHP Jack Neely
53 52	8/8 8/8	RHP Drew Thorpe
52	8/3	INF Eduardo Torrealba
50	8/3	INF Jesus Bastidas
49	8/1	LHP Edgar Barclay
48	7/25	RHP Jesus Liranzo
47	7/25	RHP Bailey Dees
46	7/22	RHP Zac Houston
45	7/22	RHP Jesus Liranzo
44	7/21	C Austin Wells
43	7/18	C Ben Rice
42	7/17	INF Matt Pita
41	7/14	INF Max Burt
40	7/14	RHP Zac Houston
39	7/13	INF Delvin Perez
38	7/8	RHP Zac Houston
37	7/8	LHP Josh Maciejewski
36	7/7	LHP Josh Maciejewski
35	7/7	RHP Blas Castano
34	7/6	RHP Blas Castano
33 32	7/4 7/4	OF Everson Pereira OF Elijah Dunham
31	7/3	LHP Josh Maciejewski
30	7/2	C Josh Breaux
29	6/29	RHP Jesus Liranzo
28	6/23	RHP Clayton Beeter
27	6/23	LHP Ryan Anderson
26	6/23	RHP Blas Castano
25	6/22	INF Max Burt
24	6/21	RHP Blas Castano
23	6/20	INF Matt Pita
22	6/15	RHP Chase Hampton
21	6/13	RHP Tanner Myatt
20	6/11	RHP Tanner Myatt
19	6/10	OF Brandon Lockridge
18	6/3	RHP Shawn Semple
17	5/30	RHP Indigo Diaz
16	5/30	RHP Justin Maese
15	5/30 5/20	RHP Danny Watson
14	5/30 5/20	OF Aaron Palensky
13 12	5/30 5/17	LHP Edgar Barclay RHP Will Warren
12	5/17 5/13	RHP Shawn Semple
10	5/9	INF Eduardo Torrealba
9	5/9	INF Caleb Durbin
8	5/9	C Mickey Gasper
7	5/9	C Carlos Narvaez
6	5/6	C Juan Crisp
		-

A+ Hudson Valley AAA-Scranton/Wilkes-Barre AA-Somerset AA-Somerset A+ Hudson Valley A+ Hudson Valley AA-Somerset AA-Somerset AA-Somerset AA-Somerset A+ Hudson Valley A+ Hudson Valley A+ Hudson Vallev A+ Hudson Valley AA-Somerset AA-Somerset AAA-Scranton/Wilkes-Barre A+ Hudson Valley AA-Somerset AA-Somerset AA-Somerset A+ Hudson Valley AA-Somerset AAA-Scranton/Wilkes-Barre AAA-Scranton/Wilkes-Barre AA-Somerset AA-Somerset AAA-Scranton/Wilkes-Barre AA-Somerset AAA-Scranton/Wilkes-Barre AA-Somerset AA-Somerset AAA-Scranton/Wilkes-Barre AAA-Scranton/Wilkes-Barre AAA-Scranton/Wilkes-Barre Signed to MiLB Contract AA-Somerset A+ Hudson Valley AAA-Scranton/Wilkes-Barre AA-Somerset AA-Somerset AAA-Scranton/Wilkes-Barre A+ Hudson Valley AAA-Scranton/Wilkes-Barre AA-Somerset AA-Somerset AA-Somerset AA-Somerset AA-Somerset A+ Hudson Valley A+ Hudson Valley A+ Hudson Valley AA-Somerset AAA-Scranton/Wilkes-Barre AA-Somerset A+ Hudson Valley AAA-Scranton/Wilkes-Barre AA-Somerset AA-Somerset

TO AA-Somerset AA-Somerset AAA-Scranton/Wilkes-Barre AAA-Scranton/Wilkes-Barre AA-Somerset AA-Somerset A-Tampa Released AAA-Scranton/Wilkes-Barre Released AA-Somerset AA-Somerset AA-Somerset AA-Somerset AAA-Scranton/Wilkes-Barre AAA-Scranton/Wilkes-Barre AA-Somerset AA-Somerset AAA-Scranton/Wilkes-Barre AAA-Scranton/Wilkes-Barre AAA-Scranton/Wilkes-Barre AA-Somerset Released AA-Somerset AA-Somerset Released AAA-Scranton/Wilkes-Barre AA-Somerset AAA-Scranton/Wilkes-Barre AA-Somerset AAA-Scranton/Wilkes-Barre AAA-Scranton/Wilkes-Barre AA-Somerset AA-Somerset AA-Somerset AA-Somerset AAA-Scranton/Wilkes-Barre AA-Somerset AA-Somerset AAA-Scranton/Wilkes-Barre AAA-Scranton/Wilkes-Barre AA-Somerset AA-Somerset AA-Somerset AAA-Scranton/Wilkes-Barre AAA-Scranton/Wilkes-Barre Released A+ Hudson Valley Released AA-Somerset AA-Somerset AA-Somerset AAA-Scranton/Wilkes-Barre AA-Somerset A+ Hudson Valley AA-Somerset AA-Somerset AAA-Scranton/Wilkes-Barre A+ Hudson Valley

MLB REHAB ASSIGNMENTS (2023)

INJURY	DATES	NOTES
Right Hamstring Strain	4/18	Batted 2nd, started at 3B, went 1-for-3, SOM won 17-9
Left Oblique Strain	4/21	Game-winning RBI-double in 5th inn. of 3-2 win
	4/23	Batted 2nd, started at CF again, went 0-for-3 in 7-3 W
Left Shoulder Aneurysm	4/28	1st game of DH, RBI double in 1st AB, 1-for-3 in 3-2 W
Right Lat Strain	5/16	Started with 3.1 IP, 2 ER, K; SOM won 14-10
Right Hamstring Strain	5/30	Went 1-for-4, then homered 2x in 1st game back for NYY
Right Biceps Tendonitis	5/30	Pitched 7th inning, allowed 1 ER on 17 pitches, 1 K
Left Hamstring Strain	5/30	Went 0-for-3, homered in 1st game back for NYY
Right Hamstring Strain	6/14	Went 0-for-4 in 7 innings, commencing 3rd rehab stint with SOM
	6/16	Went 1-for-4 with 108.3 mph single off LF wall in first inning
	6/17	Went 1-for-4 in 11th career game for SOM
Right Groin Strain	6/18	Pitched scoreless 7th inning, was WP in 4-3 W
	6/21	Threw 17 pitches to 3 batters, 2 BB, K, ER, LP in 2-1 L
	6/24	Pitched 1.1 scoreless innings, was WP in 3-1 W
Left Forearm Strain, Back	6/20	Started in NYY Organizational debut, 3 IP, 1 ER, 5 K
	6/25	Started in final game of 1st half: 4 IP, 0 R, 1 H, 4 K
Left Quad Strain	7/20-27	Started 6 games, including 2g @HFD, 4g at home, overall went 5-for-22 with HR on 7/22 @HFD, DFA'd by NYY on 7/28
Left Rotator Cuff Strain	7/23	Started @HFD: 2.1 IP, 12 batters, 42 pitches, 4 H, 1 ER, 4 K, HR allowed to Kyle Datres
	7/28	Started SOM's 7th shutout of season with 4.0 IP, 0 R, 2 H, 1 BB, 5 K on 49 pitches (36 strikes) in 10-0 win
	Right Hamstring Strain Left Oblique Strain Left Shoulder Aneurysm Right Lat Strain Right Hamstring Strain Right Biceps Tendonitis Left Hamstring Strain Right Hamstring Strain Right Groin Strain Left Forearm Strain, Back Left Quad Strain	Right Hamstring Strain4/18Left Oblique Strain4/214/234/23Left Shoulder Aneurysm4/28Right Lat Strain5/16Right Hamstring Strain5/30Left Hamstring Strain5/30Left Hamstring Strain6/146/166/17Right Groin Strain6/186/216/24Left Forearm Strain, Back6/25Left Quad Strain7/20-27Left Rotator Cuff Strain7/23

bold denotes second rehab assignment in Somerset this season

		P		SBU	JLLPEN			
	24 RY	AN AN	DERSON	LHP	6'6" / 205	B/T: L	./L	
60	DOB: 9/09/98	3 (24)	HOMETOWN: Ren	o, NV	ACQ: MLB Draft 2019 (1	2 375)	CAREER HIGHS:	
	PITCH SELE	CTION: -					IP: 4.1 IP	
	LAST APP. T	ıe. 8/29 @	POR: 1.0 perfect IP, K	(1st Double-	A SV in 3-1 W)		4/12/22 vs. DUN (A-) H : 6	
	SCORELESS	STREAK: 1	I.2 IP, H, 2 K in two ap	pearances s	since Sun. 8/27 vs. HFD		5/10/22 @DUN (A-)	
erset on 6/23. In his Do first half championship 2022 : Spent all of 2022 4.26 ERA, 25 BB and 64	R : 5 2023: Began the 2023 season with the High-A Hudson Valley Renegades, posting a 3.16 ERA over 31.1 IP with 37 K to only 4 BB before being promoted to Som- erset on 6/23. In his Double-A debut on 6/23 vs. New Hampshire, Anderson pitched 2.2 scoreless innings with 5 strikeouts, recording the final out in Somerset's first half championship-clinching 12-1 victory. R: 5 2022: Spent all of 2022 with Single-A Tampa, ranking second on the team with 35 appearances, all of which were out of the bullpen. In total, he went 3-7 with a 4.26 ERA, 25 BB and 64 K. R: 5							
a 10.01 ERA with 33 BE 2019: Made his profess College: In three seas school's Friday starter Career Notes: Selecte	 2021: Split his second pro season between the FCL Yankees (four appearances, one start) and Single-A Tampa (12 appearances, six starts), combining to post a 10.01 ERA with 33 BB and 32 K. 2019: Made his professional debut with Rookie-Advanced Pulaski across 11 appearances (eight starts), posting a 4.78 ERA with 16 BB & 43 K. College: In three seasons at Nevada (2017-19), Anderson posted a career 5.65 ERA with 58 BB and 122 K over 50 appearances (21 starts). He took over as the school's Friday starter as a junior in 2019, making 14 starts and leading the team with 70.2 IP. Career Notes: Selected by the Yankees in the 12th round of the 2019 MLB Draft out of the University of Nevada. Parconal Notes: Attandad Snapish School (WIV) where as a sparing high School (WIV) where as a sparing have a schore provide as the Rone-Gazette Journal Northern Nevada Pitcher of WIV (A+) H: 4, 2x 							
Personal Notes: Attended Spanish Springs High School (NV), where as a senior he was recognized as the Reno-Gazette Journal Northern Nevada Pitcher of the Year and named first-team all-state. He was also named the Spanish Springs High School Athlete of the Year his senior season. In total at Spanish Springs, he pitched 134.2 innings with a 2.10 ERA. BB: 2 4/29 @GVL (A+) BB: 2 4/29 @GVL (A+) K: 5 6/23 vs. NH								
	41 BA	ILEY D	EES	RHP	6'8" / 252	B/T: F	R / R	
	DOB: 2/5/99	(24)	HOMETOWN: Cha	rlotte, NC	ACQ: MLB Draft 2021 (1	8 543)	CAREER HIGHS:	
	PITCH SELE	CTION:				-	IP: 3.0	
	LAST APP. S	un. 8/27 vs	s. HFD: 0.1 IP, 6-pitch l	K to earn 1st	AA save in 706 W		7/27 vs. FTM (A) H: 4, 2x	
	SCORELESS	STREAK: 3	3.1 IP, 3 H, BB, 7 K in t	hree appear	ances since 8/20 @REA		last: 5/16/21 vs. BRK (A+)	
2023: Began the seaso	n on the Renegade	s Break Camp	Roster, transferred to Double	e-A Somerset on	July 25. Since 5/23: 0-1, 0.36 ERA, 16	G, 26.1 IP, 6 H, 2 R, 1	R: 4	

			d of the 2021 MLB Draft of hester Institute of Techno				6/3/21 VS. CLR (A) SEASON HIGHS IP: 2.2, 3x last: 8/9 vs. BNG H: 4
							5/16 vs. BRK (A+) R: 3 4/21 @ROM (A+) BB: 2, 3x last: 7/4 @JS (A+) K: 5, 2x last: 6/18 vs. ROM (A
	27	CARLOS	GOMEZ	RHP	6'1" / 175	B/T: R	/ R
	D0B: 6	6/14/98 (25)	HOMETOWN: E	speranza, DOM.	ACQ: Int. Free Agen	t (2018)	CAREER HIGHS
	PITCH	SELECTION:					IP: 5.2
	LAST A	PP. Wed. 8/23	vs. HFD: 1.2 IP, 0 R,	H, BB, 2 K			8/15/18 vs. DSL AN(H: 8
	SCORE	LESS STREAK:	1.2 IP, H, BB, 2 K ii	n one appearance sind	ce 8/24 vs. HFD		8/9/18 vs. DSL ROC
2023: Spent the first 35	games of h	is season with High	-A Hudson Valley (5.33 ER	A, 64 K, 31 BB, 49.0 IP), before	a promotion to Double-A Somers	et on 8/18. Go-	R: 5, 3x last: 8/25/19 vs. LAk
		, 0			@BRK he finished a one-hitter th		BB: 5
South Atlantic League I	North First	Half division title for	' Hudson Valley. En route t	o his promotion, six of Gomez'	's last seven outings in High-A we	re scoreless.	

Gomez posted a 3-3 record, while setting career-bests with a 2.84 ERA, 66.2 IP, 78 K and 9 SV. 2018-21: After spending his debut season with the DSL Yankees in 2018, Gomez pitched most of 2019 with the GCL Yankees, where he pitched in nine games (three starts) and posted a 3.86 ERA. In 2021, Gomez went four GCL games without allowing a run, en route to a Single-A Tampa call-up, where he went 1-1 with a 5.12 ERA in eight relief appearances.

2022: Posted career-best numbers, splitting his first full season between Single-A Tampa (9 games) and High-A Hudson Valley (29 games). In 38 total games,

ER, 9 BB, 35 K, 0.55 WHIP, 072 BAA. Lowered season ERA from 3.94 to 1.74 during stretch. Has thrown 2.0-or-more IP in 11 of 21 appearances since May 2.

over 3 appearances with 8 K and 2 BB. With Tampa: 4-3, 3.31 ERA, 51.2 IP, 35 H, 23 R, 19 ER, 24 BB, 62 K, .186 BAA in 31 G.

College: Was a three-time Academic All-Big Ten selection at Penn State University.

2022: Began the season with the Single-A Tampa Tarpons... promoted to High-A Hudson Valley on August 31. With Hudson Valley: allowed 2 ER in 5.2 innings

Personal Notes: Signed with the Yankees as an international free agent on 4/12/18, two months shy of his 20th birthday.

SEASON HIGHS: IP: 2.1, 4x last: 8/18, @REA **H:** 5, 2x

last: 7/21 @BRK **R:** 4, 2x last: 5/27 @WIL **BB**: 3 8/15 @BRK **K**: 4, 6x last: 8/4 @WIL

8/5/21 @CLR

K: 7, 2x

last: 8/15/21 vs. CLR

9/4/21 vs. JS (A+)

BB: 2, 10x

last: 7/4/21 @JS (A+)

K: 6

PATRIOTS BULLPEN



season between Short-Season Staten Island and Single-A Charleston, before a suspension ended his season. Over 11 total starts, he went 1-3 with a 3.86 ERA. College: Spent three seasons (2015-17) as a two-way player at Norfolk State University. As a junior, he became the first player in Norfolk State history to be named MEAC Player of the Year, when he was also one of nine semifinalists for the John Olerud Two-Way Player of the Year Award. In addition to his 11 games on the mound, Mauricio played 17 games at 2B, 12 games at 1B, eight at DH, two at SS and one in RF. His pitching career at Norfolk State consisted of 29 appearances (11 starts) in which he went 7-5 with a 3.79 ERA. Offensively, over 122 career college games, he slashed .299/.391/.429 with 75 R, 72 RBI & 6 HR. Personal Notes: Attended Manchester High School (VA), playing baseball for three years and volleyball for two years. As a senior, Mauricio posted a 2.13 ERA on the mound, while hitting .333 at the plate. Career Notes: Selected by the Yankees in the 27th round of the 2017 MLB Draft.

R: 3,2x

last: 7/19 @HFD

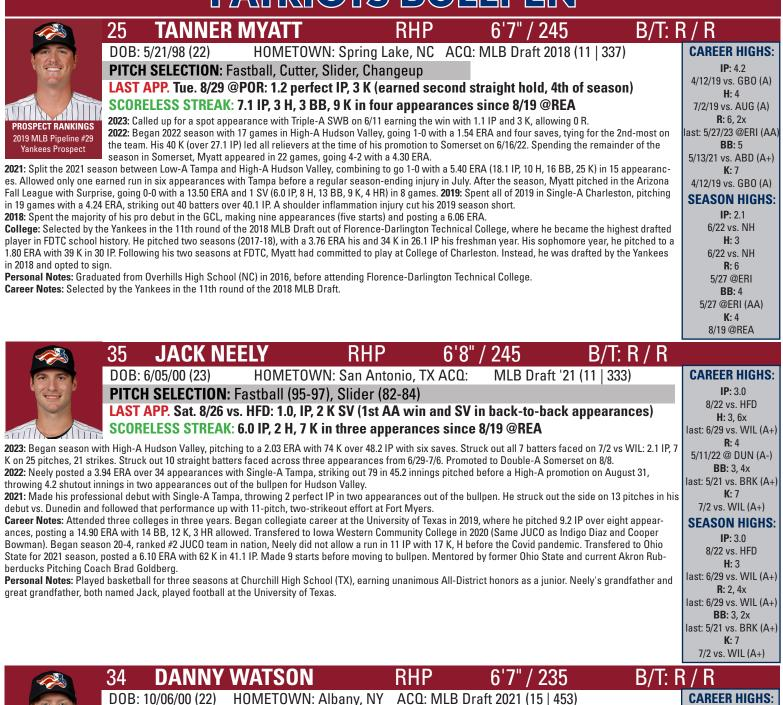
BB: 2

6/17 vs. ALT

K: 3, 4x

Last: 7/8 vs. REA

PATRIOTS BULLPEN



PITCH SELECTION: Fastball, Changeup, Cutter, Slider LAST APP. Sun. 8/27 vs. HFD: 1.1 perfect IP, 3 K (struck out the side on 10 pitches)

SCORELESS STREAK: 1.2 IP, 3 H, 2 BB, 2 K in two appearances since 8/20 @REA

2023: Began season with High-A Hudson Valley, pitching to a 1.48 ERA over 15 appearances, striking out 39 over 24.1 IP. Went on a streak of 18 appearances without allowing a run between 5/4 and 7/1, including 8 appearances for High-A Hudson Valley and 10 for Somerset (26 IP, 8 H, 28 K). After being unranked to start the year, Watson broke on to MLB Pipeline's list of Top-30 Yankees prospects

IP: 3.0 5/13 @ABD (A+)

H: 5 7/31/22 @FTM (A-)

B: 5

4/26/22 vs. LAK (A-)

BB: 3, 3x

Last: 9/6/22 @DBT (A-)

K: 7

4/30 @GVL (A+)

SEASON HIGHS:

IP:30

5/13 @ABD (A+)

H: 2, 4x

last: 7/7 vs. REA

R: 2, 2x

last: 7/4 vs. REA

BB: 2, 4x

last: 7/4 vs. REA K· 7 4/30 @GVL (A+)

at No. 29 in the mid-season update.

PROSPECT RANKINGS

2023 MLB Pipeline #29

Yankees Prospect

2022: Spent the entire season with Single-A Tampa, leading the team with 38 apperances, while going 5-5 with a 4.01 ERA, a save and five holds (58.1 IP, 45 H, 36 BB, 3 HR).

2021: Broke camp with the Renegades. Recorded 20 straight outs via strikeouts from 4/23-5/5: 5 G, 6.2 IP, 6 H, 3 R/2 ER, 4 BB, 20 K.

Worked with Yankees RHP Greg Weissert to re-tool his mechanics during spring training in 2023. Delivery to the plate is completely different this season. College: Watson had always aimed to graduate from college early in three years and get drafted. He accomplished his goal when he earned his bachelors degree in finance in three years at Virginia Commonwealth University. In three college seasons at VCU, he went 8-5 with three saves and a 3.38 ERA (88.0 IP, 73 H, 29 BB, 92 K) in 40 games (seven starts).

Personal Notes: Lifelong Yankee fan who always wanted to be drafted by the organization, grew up idolizing Derek Jeter and Mariano Rivera. Told hometown Albany Times Union his "entire room was decked out in Yankee gear" during childhood. Attended Columbia High School in East Greenbush, NY where he was all-state and a two-time Times Union all-star. He helped Columbia win a Section II title as a senior.

Career Notes: Selected in the 15th round of the 2021 MLB Draft by the Yankees.

PATRIOTS BATTERS

	20 JOSH BREA	UX C	6'1" / 230	B/T: R / R	
660	DOB: 10/7/97 (25)	HOMETOWN: Tomball, TX	ACQ: MLB Draft 2018	(2 61)	CAREER HIGHS:
	THIS SERIES: -				H : 4
	LAST SERIES: (3g) 4-for-13	8, 2 RBI, R, K			6/16/21 vs. JS (A+) R: 3
	HIT STREAK: +3: 4-for-13, 2	2 RBI, R, K (hits in 13 straight	game started, where he	is 17-for-50)	7/10/21 vs. BRK (A+)
AWARDS / HONORS		B IL, then started 13-game rehab assigr			RBI: 5 7/10/21 vs. BRK (A+)
2019 South Atlantic League All-Star		nd played in just three games, before b tween Double-A Somerset and Triple-A			HR: 3
South Atlantic League	1, 5	At the time of his Triple-A promotion on	, ,		7/10/21 vs. BRK (A+)
Player of the Week:		n between High-A Hudson Valley (64 ga		games) ranking among	SB: 1 last: 7/31/22 @ROC (AAA)
7/11/21 (HV) PROSPECT RANKINGS		t (23, 4th), RBI (63, 6th), SLG (.503, 4th) ar Charleston, where he was named a So		ll-Star for slashing	SEASON HIGHS:
2022 MLB Pipeline	.271/.324/.518 with 13 HR, 49 RBI and			in olar, for olaoning	H: 3, 3x
Yankees No. 20 Prospect		2018, Breaux played 30 games (betwee	en Short-season Class-A Staten Is	land and the FCL Yan-	n. 3, 3x last: 7/27 vs. BOW
2022 Baseball America No. 20 Yankees Prospect	kees, combining to hit .269/.289/.352	With 13 RBI and 6 R. Lennan Community College and was rar	ked as the nation's ton junior coll	an recruit entering the	R: 2
2021 MLB Pipeline		player at MCC, hitting 37 home runs, wh			5/31 vs. ABD (A+)
Yankees No. 19 Prospect		at Arkansas, before the Yankees drafte		1 / · · 0010 1	RBI: 2, 3x last: 8/11 vs. BNG
2020 MLB Pipeline		ligh School in his hometown, where hit nd of the 2017 MLB draft and did not sig			HR: 1
Yankees No. 23 Prospect 2019 MLB Pipeline	Josh Hamilton. Played for the "Yank		n. Grew up a Texas nungers fan, n	is lavoine player being	last: 8/11 vs. BNG
Yankees No. 15 Prospect		ees in the second round (pick No. 61 ov			SB: -
		inkees took fellow catcher and Patriots ich of the past four seasons (2019-23).	teammate Anthony Seigler in the	first round. Breaux has	-
			6' <u>2" / 205</u>	D /T, I)/D
	10 MAX BURT	INF	6'2" / 205	B/T: F	n / n

🐼 IU WAXBURI INF 02/200 B/1:1	K/K
DOB: 8/28/96 (27) HOMETOWN: North Andover, MA ACQ: MLB Draft 2018 (28 847)	CAREER HIGHS:
THIS SERIES: (1g) 0-for-4, 2 K	H: 4
LAST SERIES: (5g) 3-for-16, HBP, 6 K	8/18/23 @REA B : 4
HIT STREAK: -1: 0-for-4, 2 K	4/18/23 vs. NH
2023: Assigned to Somerset break camp roster, played 39 games with Somerset, before being promoted to Triple-A SWB on 6/22. Played seven games for the	RBI: 5, 2x
RailRiders before returning to Somerset on 7/14.	last: 4/12/23 @BNG
2022: Spending the entire season with Somerset, Burt played in 85 games and set new career-highs in HR (11) and SB (19). On 7/16/22 at Portland, he accom-	HR: 2 7/16/22 @POR
plished the first two-home run game of his career which came in his 313th career minor league game. Burt's 19 stolen bases in 85 games came after he had 16 career stolen bases in 253 career games (his first three seasons). During MLB Spring Training in 2022, he went 2-for-7 with his two hits each being home runs.	SB: 2, 7x
2018-2021: Spent all of 2018 with Rookie-level Pulaski, batting a career-high .274. Played the majority of 2019 in Low-A Charleston (71 games), while also	last: 4/23 vs. NH
splitting 35 games between High-A Tampa and Double-A Trenton. In 2021, Burt again played at three different levels of the Yankees' system, none more than	SEASON HIGHS:
Double-A Somerset (49 games). He earned a late-season promotion to Triple-A Scranton/Wilkes-Barre, where he played in 36 games and hit .187 with 10 RBI.	H: 4
College: Played four seasons at Northeastern University in Boston, MA and helped lead the Huskies to their first NCAA berth in 14 years (2018). In 57 games his senior year, he hit .272 with 33 R and 32 RBI.	8/18 @REA
Personal Notes: Attended High School at St. John's Prep, was captain of the baseball team, which won its league championships in 2013 and 2014. Awarded	R : 4
2013-14 Best Athlete Award at St. John's Prep. Three-sport athlete played basketball all four years of high school and golf for two years. Grew up a New	4/18 vs. NH
England sports fan, with David Ortiz as his favorite player growing up. Max's father, Bill has been a longtime sportwriter in the New England area since 1983,	RBI: 5
covering the Red Sox, (New England) Patriots and other New England sports. Spends his offseasons hitting with close friend Anthony Volpe. He spent the 2022 season has been living at the Volpe household, alongside teammates Blake Perkins and Austin Wells. Burt and Perkins created the Patriots' 2022 home run	4/12 @BNG HR: 1
tradition, where they took photos with a polaroid camera, while wearing "Joey B" glasses, oversized chains and other flashy gear in the dugout after every	last: 8/4 @AKR
home run. Burt is an exceptional ping pong player and his family includes professional athletes in lacrosse, golf and tennis.	SB: 2, 2x
Career Notes: Selected by the Yankees in the 28th round of the 2018 MLB Draft.	last: 4/23 vs. NH

CALEB DURBIN B/T: R / R 5 INF 5'7" / 185 HOMETOWN: Lake Forest, IL DOB: 2/22/00 (23) ACQ: Trade from ATL ('22) **CAREER HIGHS: H**: 4 THIS SERIES: (1q) 2-for-5, 2 2B, K 7/16/22 vs. FBG (A) LAST SERIES: (5g) 6-for-21, RBI, 4 R, 2B, BB, 4 SB **R**: 4 HIT STREAK: +2: 4-for-10, R, 2 2B, K, SB 7/4/22 @CSC (A) **RBI:** 3, 6x 2023: Made Yankees organizational debut with High-A Hudson Valley to start the season, playing in 22 games while slashing .333/.464/.397 (.861 OPS). At the ast: 5/25/23 @ERI (AA) time of his promotion from Hudson Valley to Somerset on 5/9, Durbin was tied for the team lead with 26 H and 20 R, while leading the team outright with 15 SB, HR: 1, 8x which tied for the most in the South Atlantic League. His .464 OBP ranked 2nd in the league. On 5/30, Durbin appeared on SportsCenter's Top Ten Plays (#9) for last: 8/27/22 @BG (A+) a diving play behind second base where he used a glove flip to record the out. **SB**: 4 2022: In his final season with the Braves organization, Durbin spent the bulk of his second pro season with Single-A Augusta (73 games), before a promotion to 9/2/21 @PIRG (ROK) High-A Rome (32 games). Across 105 total games, Durbin ranked among the Braves organization leaders in RBI (62, 6th), 2B (22, T-7th), R (72, T-5th) and SB (31, 4th). Overall, Durbin hit .241/.352/.372 with an even 50 BB and 50 K. On December 28, 2022, Durbin was acquired by the Yankees alongside RHP Indigo Diaz in **SEASON HIGHS:** exchange for LHP Lucas Luetge. H: 3, 3x 2021: Made his professional debut across 17 games with the FCL Braves, slashing .268/.339/.304 with 8 R, 6 RBI and 12 SB. last: 6/11 @HFD College: Played three seasons at Washington University in St. Louis (2019-21). As a freshman in 2019, he was named the UAA Rookie Of the Year and selected **R:** 2, 7x to the All-UAA First Team, after having led the league with 51 runs scored. In his final season at Washington (2021), he was named to the World Series All-Tourlast: 6/2 vs. POR nament Team, ABCA/Rawlings Second Team All-Central Region and All-UAA. Starting in all 40 games at shortstop as a junior, he hit .385, while collecting 46 R, **RBI**: 3, 2x 47 RBI and 20 SB. last: 6/11 @HFD Personal Notes: Attended Lake Forest High School (IL), where he batted .500 during his junior season and set various school records with 121 H, 111 R, 72 SB and 12 3B. Additionally, he set five school records in wrestling. HR: 1, 2x last: 6/11 @HFD Career Notes: Acquired by the Yankees in a trade with the Braves on December 28, 2022 alongside RHP Indigo Diaz, in exchange for LHP Lucas Luetge. Durbin was originally drafted by the Atlanta Braves in the 14th round of 2021 MLB Draft at pick No. 427 overall. **SB:** 3, 3x last: 5/9 @POR



MICKEY GASPER 6 C/1B5'9" 205 B/T: S / DOB: 10/11/95 (27) HOMETOWN: Merrimack, NH ACQ: MLB Draft 2018 (27 | 817) H: 3, 9x THIS SERIES: (1a) 1-for-3, BB LAST SERIES: (3q) 3-for-9, 2 R, 2B, 3 BB, K **R**: 3, 4x HIT STREAK: +3: 4-for-9, R. 2B, 3 BB, K **RBI:** 5 AWARDS / HONORS 2023: Assigned to Triple-A Scranton/Wilkes-Barre to begin his fifth pro season. Over 21 games splitting time between catcher and 8/3/19 vs. CSC (A) 2019 South Atlantic first base, Gasper slashed .191/.286/.265. Gasper was transferred to Somerset on 5/9. After going hitless in his first 22 at-bats with HR: 2, 2x League Mid-Season Somerset, Gasper went on a nine game hit streak, going 14-for-31 (452) over that span with 4 HR, 9 RBI, and 11 R. During late July, Pa All-Star (CSC) triots' primary first basemen T.J. Rumfield and Eric Wagaman both sustained long-term injuries, which has resulted in Gasper seeing **SB**: 2 significant playing time at the position, while he has also learned to play second base this season for the first time in his career. 7/29/23 vs. BOW 2022: Spending all of the 2022 season in Double-A Somerset, Gasper began the season backing up at catcher, before transitioning to work at first base for a majority of the season. Across 70 games, he slashed .266/.407/.453 with 8 HR, 27 RBI and 34 R. Gasper posted his second career two-home run game on 6/9/22 vs. Akron. On 4/26/22 vs. Portland, he hit a walkoff single to supply the Patriots with their second walkoff hit and first extra innings win of the season. In his H: 3 first 15 starts of the season, the Patriots went 15-0 with Gasper in the starting lineup. 6/7 @HFD (AA) 2018-2021: In 2021, Gasper was limited to 21 games (10 in Somerset), due to an injury that landed him on the 60-day IL. Overall during 2021 he hit .318 across 21 R: 3 games. During his first full season in 2019, Gasper began the year with 84 games in Low-A Charleston, where he hit .233 with 8 HR. Upon earning a promotion 6/9 @HFD (AA) to High-A Tampa, he hit .321 with 11 RBI and 10 R. Gasper made his pro debut in 2018 with Rookie-Advanced Pulaski, where he hit .257 in 42 games with 9 HR. **RBI:** 3 College: Attended Bryant University, where he played four seasons. As a senior in 2018, he hit .340 and led the team in HR (8), R (59), OBP (.468) and BB (42). 5/28 @ERI He was the first player in DI program history to post back-to-back seasons with 40 BB and the first catcher in program history to score 50+ R in a season. HR: 1 Personal Notes: Attending Merrimack High School (NH) in his hometown, he was named the Hitter of the Year in the Granite State Baseball Fall Showcase

league in 2012, after hitting .462 with a 1.314 OPS. Dual-sport athlete was also a two-year member of the varsity basketball team. After high school, Gasper relocated to Freehold, NJ, where he currently resides with his family, including during the season while he plays for Somerset. Career Notes: Selected by the Yankees in the 27th round of the 2018 MLB Draft.

HR: 2 6/3/21 vs. LAK (A-) **SB:** 3, 4x last: 7/19/23 @HFD SEASON HIGHS: H: 3 6x last: 7/23 @HFD **R**: 3 7/19 @HFD

CAREER HIGHS: H: 4, 2x

R: 3, 5x

RBI: 5

RBI: 2, 6x last: 8/18 @REA HR: 1 last: 8/11 vs. BNG **SB:** 3, 2x last: 7/19 @HFD

coach for one year (2019) at Indiana, and he calls his favorite coach of all time. Dunham was originally drafted in the 40th round of the 2019 MLB Draft by the

College: Played two full seasons at Indiana, plus 2020. In his last full season as a sophomore in 2019, he led the team in batting (.310) and OBP (.434) en route to being named Third-Team All-Big Ten after 43 games. He began his junior season in 2020 hitting .390/.493/.559 in 15 games with 11 walks. His seven doubles and .493 OBP led the Hoosiers. He earned Big Ten Player of the Week honors for the week of 2/24/20, before the remainder of the season was cancelled. Personal Notes: Attended Reitz High School in Evansville, where he hit .386 his senior year with a .541 OBP and 26 stolen bases. Three-sport athlete lettered in baseball, basketball and football. Grew up a Cardinals fan, with Albert Pujols his favorite player. Dunham's family owns a donut shop in Fort Worth, Texas, called "Parlor Donuts." His brother, Isaiah, who is a graduate of Yale, runs the business.

Yankees No. 30 Prospect	League Breakout Pl
2023 Baseball America	Career Notes: Dunh
Yankees No. 16 Prospect	No. 186 Draft Prosp
	team. Dunham chos

2022 MLB Pipeline Yankees No. 21 Prospect 2022 Baseball America Eastern League Best Outfield Arm 2022 Baseball America Yankees No. 17 Prospect 2021 MLB Pipeline ankees No. 25 Prospect

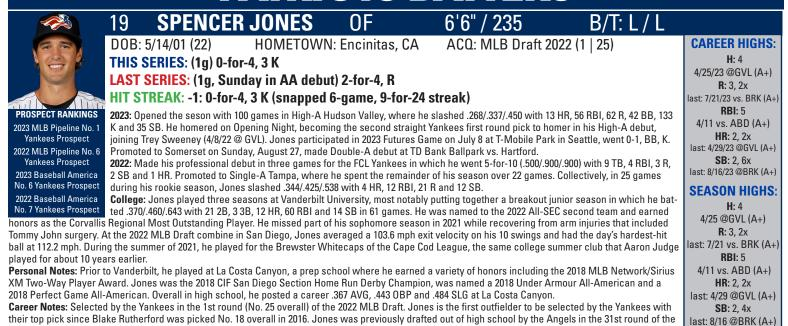
All-Star

last: 5/29/22 @ POR last: 7/19/23 @HFD 6/3/21 vs. LAK (A-)

> **CAREER HIGHS:** last: 6/7/23 @HFD (AA) last: 6/9/23 @HFD (AA) last: 6/9/22 vs. AKR **SEASON HIGHS:**

last: 6/30 @BOW **SB**: 2 7/29 vs. BOW

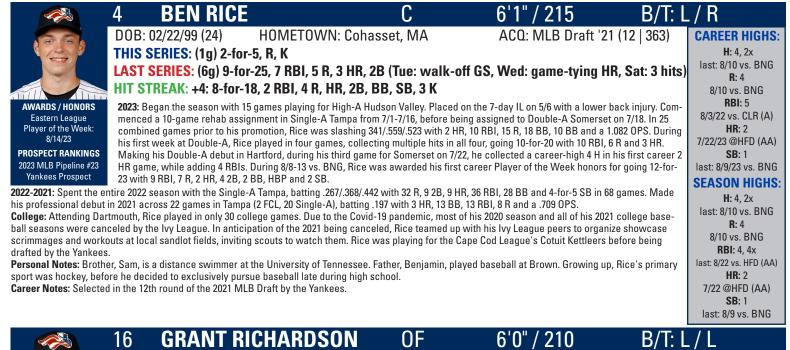
PATRIOTS BATTERS



2019 MLB Draft, but did not sign.

	1 AARON P	ALENSKY 0	F 5'11" / 190	B/T: R / R	
	DOB: 9/22/98 (24)	HOMETOWN: Omaha, NE	ACQ: Non-drafted FA (2020	0) CAREER HIG	HS:
	THIS SERIES: -			H : 4, 3x	
	LAST SERIES: (4g) 2-for	r-14, 2 BB, HBP, 5 K		last: 6/11@HFD	(AA)
	HIT STREAK: -1: 0-for-4			R : 4 5/24/23 @WII	L
 AWARDS / HONORS South Atlantic League Player of the Week: 5/29/23 (IV) 2023: Broke camp by playing in 32 games for High-A Hudson Valley. At the time of his promotion to Somerset on 5/30, Palensky's 12 HR and 34 RBI were both tied for the Yankees MiLB lead, while his .744 SLG and 1.178 OPS led all MiLB players. During his final week with Hudson Valley, Palensky earned South Atlantic League Player of the Week honors, the first POW honors of his career, when @WIL he slashed .619/.680/1.238 with 9 R, 5 2B, 1 3B, 2 HR, 7 RBI and 3 SB. 2022: Spent entire season with Hudson Valley, batting .251/.369/.475 with 46 R, 10 HR, 34 RBI and 34 BB in 77 games. In first 18 games, he was just 7-for-51 (.137 BA). In his final 58 games, he slashed .287/.409/.524, raising his OPS 331 points. 2021: After signing as a non-drafted free agent, Palensky was assigned to make his professional debut with Double-A Somerset, where he hit safely in nine of his first 12 games (.342/.432/.605) with 10 RBI. In total, Palensky played in 37 games for the Patriots, slashing .216/.360/.378. College: Played one season at Southeast Community College (NE) in 2018, before transferring to his dream school, the University of Nebraska, where he played two seasons (2019-20). During 2019 in his only full season, he led the team in BA (.320), H (71), R (43), HR (7) and TB (107). Personal Notes: Graduated from Papillion La Vista South High School (NE) in 2017. As a senior, he batted .342 with 23 R, 15 RBI, 8 XBH and a .485 OBP. In addi- tion to playing baseball, Palensky lettered four times in tennis, earning a spot on the honorable-mention all-state tennis list. Career Notes: After Palensky's 2020 NCAA season at Nebraska was shut down due to the Covid pandemic, the June 10, 2020 MLB Draft was shortened to five rounds and Palensky did not have his name called. In the days following the draft, Palensky was working as an Amazon delivery driver. He was in the middle of his delivery route in Fremont, N					/L /L GVL i HS: (AA) +) (A+) (A+)
-				last: 4/26 vs. GVL	. (A+)

PATRIOTS BATTERS						
	23 AGUSTIN RAMIREZ C 6'0" / 210 B/T: F	R / R				
	DOB: 09/10/01 (21) HOMETOWN: Santo Domingo, DOM. ACQ: Int. FA (2018) THIS SERIES: (1g) 2-for-4, R, 2B	CAREER HIGHS: H: 4 7/12/22 @ PHI (ROK)				
	LAST SERIES: (6g) 6-for-22, 4 RBI, 3 R, HR, 2 2B, 3 BB, SB (Sat: go-ahead, decisive 2R-HR in 3-1 W) HIT STREAK: +4: 7-for-15, 4 RBI, 3 R, HR, 3 2B, 2 BB, K, SB	R : 4 8/18/23 @REA BBI : 6				
AWARDS / HONORS South Atlantic League Player of the Month: July 2023	2023: Began season with Single-A Tampa, making his full-season debut in the Yankees organization. Hit .245 with 7 HR, 35 RBI, 43 BB, 41 K in 56 games prior to a promotion to High-A Hudson Valley on 6/29. Hit .529 with HR, 3 RBI over his first six High-A games. Named South Atlantic League Player of the Month for July in his first month with Hudson Valley. Hit .415/.467/.756 for Hudson Valley in July, leading the South Atlantic League in batting average, hits (34), doubles (10), total bases (62), slugging percentage, and OPS (1.223). He homered six times in 20 July games, including in four straight games from July 23-27, joining Aaron Palensky as the only Hudson Valley player to accomplish this streak. Reached base in 26 of 27 High-A games before he was promoted to Somerset on 8/8. 2022: Played 44 games for the FCL Yankees, hitting .304/.386/.506 with 34 R, 6 HR, 51 RBI, ranking 3rd among Yankees qualified farmhands in AVG, T-3rd in SLG, and 6th in OPS. Named FCL Player of the Week from 6/13/22-6/19/22, when he hit .429 with 2 HR, 12 RBI in four games, and was named an FCL Post-Season All Star.					
2022 FCL Post-Season All-Star						
FCL Player of the Week: 6/19/22 2019 Dominican Summer						
League Mid-Season All-Star PROSPECT RANKINGS	 2021: Hit .220 with 4 HR, 15 RBI in 32 games for the FCL Yankees on a roster which included as many as five catchers at once, primarily splitting time with Antonio Gomez, Alex Guerrero, Juan Crisp, and Hemmanuel Rosario. 2019: Slashed .239/.300/.374 with 4 HR and 26 RBI in 41 games for the DSL Yankees. Named a Mid-Season All-Star in the Dominican 	last: 8/18 @REA R: 4 8/18 @REA				
2023 MLB Pipeline Yankees No. 24 Prospect	Summer League. Career Notes: Initially signed by Yankees as an International Free Agent on 7/12/18 for \$400K.	RBI : 5 6/15 @CLR (A-) HR : 1				
2023 Baseball America ′ankees No. 25 Prospect		last: 8/26 vs. HFD SB: 2				





Player of the Week:

9/19/21 (NYY)

Florida State League

Player of the Week:

6/19/22 (TAM)

DOB: 07/13/99 (24) HOMETOWN: Fishers, IN ACQ: MLB Draft '21 (17 | 513) THIS SERIES: -LAST SERIES: (3g) 5-for-12, 5 RBI, 3 R, 2 HR, 3 K (first week at Double-A)

HIT STREAK: +2: 5-for-9. 5 RBI. 3 R. 2 HR. K

2023: Richardson began this season on the 7-day IL in High-A Hudson Valley, before being reinstated on 4/18 and playing in 77 games for the Renegades, slashing .204/.306/.389 with 13 HR, 37 RBI, 34 R and 14 SB. During his final week in High-A on 8/17, Richardson hit his 23rd career High-A home run, which tied him with Everson Pereira and Spencer Jones for the Hudson Valley Renegades franchise career record, prior to his promotion to Double-A Somerset on 8/22.

2022: Began his second pro season with Single-A Tampa, playing in 55 games for the Tarpons and hitting .253/.350/.421 with 6 HR, 32 RBI and 28 R. He was promoted to High-A Hudson Valley alongside teammate Jasson Dominguez on 7/15/22, when he broke the news to Dominguez in a viral social media video on the Yankees' Player Development account. Finishing the season with the Renegades, Richardson hit .208/.288/.477 over 35 games in which he collected 10 HR, 28 RBI and 19 R.

2021: Made his professional debut across 27 games with the FCL Yankees, slashing .269/.376/.516 with 3 HR, 18 RBI and 24 R.

College: Played three years (2019-21) at the University of Indiana, alongside fellow Yankees farmhand Elijah Dunham for the 2019 and 2020 seasons. His hitting coach in 2019 at Indiana was the Yankees' now assistant hitting coach, Casey Dykes. During his final season in 2021, Richardson hit .320 with 33 RBI, 32 R and 7 HR en route to being named First-Team All-Big Ten and Second-Team ABCA Midwest All-Region.

Personal Notes: Attended Bishop Dwenger High School (IN) as a three-year letterwinner, then transferred to Fishers High School (IN) where he played his senior season. In 2018, he went 5-0 on the mound with a 2.75 ERA, striking out 78 batters in 43.1 innings, winning a state championship Career Notes: Selected by the Yankees in the 17th round of the 2021 MLB Draft.

SEASON HIGHS: H: 4 6/6 @JS (A+) **R**: 3 6/6 @JS (A+) **RBI:** 3 4/25 @GVL (A+) HR: 1 last: 8/17 @BRK (A+) **SB**: 2

8/20 @BRK (A+)

CAREER HIGHS:

H: 4, 2x last: 6/6 @JS (A+)

R: 3, 4x

last: 6/6 @JS (A+) **BBI:** 5

8/3/22 vs. CLR (A)

HR: 2

8/14/22 vs. ABD (A+)

SB: 3

8/21/21 vs. PHI (ROK)

6/6 vs. LAK (A-)

RIOTS BAI



SEASON HIGHS: H: 3 8/18 @REA (AA) **R**: 3 8/18 @REA (AA) **RBI:** 7 8/18 @REA (AA) **HR:** 1 last: 8/18 @REA (AA) SB: 1 last: 7/29 @HIC (A+)

H: 4, 5x

R: 4

8/24/19 @LAN (A) **RBI:** 4, 4x

HR: 2

SB: 2, 7x

H: 3, 3x

last: 7/28 vs. BOW

R: 3, 3x

last: 8/18 @REA

RBI: 4

4/23 vs. NH **HR**: 2 4/23 vs. NH **SB**: 2 6/10 @HFD

H: 3 (4x)

R: 4

RBI: 4 (4x)

HR: 2

SB: 4

7/6/22 @JS (A+)

H: 2, 3x

last: 8/9 vs. BNG

R: 2, 4x

last: 6/15 vs. ALT

RBI: 3

4/13 @BNG

HR: 1

last: 8/9 vs. BNG **SB:** 1 last: 6/2 v s. POR

H: 4, 2x

R: 3, 6x

RBI: 7

HR· 2

8/31/21 @GB0 (A+)

SB: 3

8/10/21 vs. JS (A+)

R

S