
A

V



BOWIE BAYSOX (7-16) VS. ERIE SEAWOLVES (11-14) RHP PETER VAN LOON (0-0, 2.25 ERA) VS. RHP WILMER FLORES (0-2, 8.27 ERA)

MAY 6, 2023 • 6:35 P.M. • PRINCE GEORGE'S STADIUM • BOWIE, MD GAME #24 • HOME GAME #16 • WNAV 1430AM • BAYSOX.COM/LISTEN • BALLY LIVE • MILB.TV

STANDINGS

QUICK COMP.

Stats BOW

35 29

190 241

201.1 227.0

2

28 29

AVG .226

OPS .668 707

R 92

HR 18

2B

3B

SO

BB 84 108

SB 19 18

LOB 158 195

ERA 3.98 5.83

WHIP 1.30 1.56

> κ 210 237

BB 90 113

K/BB 2 33 2 10

HR

SV

Opp 7 7

IP

ERI

.233

120

28

SPLITS Southwest Rk Tm W-L GB Stk % W-L W1 .625 1 RIC 15-9 - W1 .625 2 ALT 12-11 2.5 L1 .522 Home 4-11 Road 3-5 Vs. LH SP AKR 11-13 4.0 W1 .458 0-4 3 4 HBG 11-13 4.0 L2 .458 5 ERI 11-14 4.5 W1 .440 Vs. RH SP 7-12 L10 2-8 6 BOW 7-16 7.5 L1 .304 Extras 0-2 One Run vs. W Rec 2-4 4-9 NORTHEAST Rk Tm W-L GB Stk % Day L1 .720 Night 6-11 2 SOM 15-9 2.5 W2 .625 3 HFD 12-11 5.0 L1 .522 4 BNG 11-12 6.0 L2 .478 11-13 6.5 W2 .458 NH 6 REA 9-15 8.5 W1 .375

UPCOMING SCHEDULE AND PROBABLE STARTERS

L			RHP Chayce McDermott (1-2, 2.66 ERA) vs. RHP Brant Hurter (1-0, 0.43 ERA)
L	@ HBG 6:00		
L	@ HBG 6:0	5 PM	TBA vs. TBA

LAST GAME

1-5

#

.359

1.059

8

18

33 8

34

LEAGUE BATTING LEADERS

Stat Rk

AVG

HR

н

OPS 1

R 2

2B 3

Stat Rk

Player

Prieto

Kjerstad

Kjerstad

Kjerstad

, Prieto Mayo

LEAGUE PITCHING LEADERS

Player

Povich

The Bowie Baysox dropped the third game in their last four to the Erie SeaWolves last night, by a 7-4 final. Erie struck first in the top of the third inning with a solo home run by Diego Rincones, before Luis Santana scored later in the frame, thanks in part to an error from Bowie. The Baysox would get one back in the bottom of the fourth on a solo shot from Heston Kjerstad, his eighth home run of the season. However, the SeaWolves would answer with two runs of their own in the top of the fifth, chasing Baysox starter Cade Povich in the process, as Colt Keith and Julio Rodriguez registered RBI singles to make it 4-1 Erie. Bowie would once again close the gap to within a run in the sixth inning off a two-run single by Billy Cook, but a troublesome seventh inning that saw three walks and three hits combined given up by relievers Dillon Tate and Conner Loeprich plated three additional runs for Erie, granting a 7-3 advantage. The Baysox got a run back late in the eighth on an RBI groundout by Donta' Williams but were held in check the rest of the way by the SeaWolves bullpen in the defeat.

TODAY'S OPPONENT

The Seawolves enter tonight with a record of 11-14 and sit in fifth place in the Southwest division standings - three games ahead of Bowie. The Double-A affiliate of the Detroit Tigers, The SeaWolves have hit eight home runs in the first four games of the series and lead the Eastern League with 28 home runs on the season. However, Erie has the worst staff ERA in the league at 5.83. SeaWolves arms has allowed the most hits (242), earned runs (147), and home runs (29) in the league. The SeaWolves welcome back Gabe Alvarez for his second season as the team's manager, alongside a mostly new staff. Erie's roster consists of nine of the Tigers' top 30 prospects, per MLB Pipeline. Position players include infielders Colf Keith (No. 4 DET/ No. 94 overall), Wenceel Perez (No. 8 DET) and Gage Workman (No. 29 DET), along with C Dillon Dingler (No. 14 DET). Right-handers Wilmer Flores (No. 3 DET/ No. 85 overall), Ty Madden (No. 5 DET), Dylan Smith (No. 15 DET), and Elvis Alvarado (No. 23 DET), alongside left-hander Brant Hurter (No. 21 DET) feature on the mound.

TODAY'S OPPOSING STARTER

The SeaWolves look to send right-hander Wilmer Flores to the hill this evening. Despite his status as the No. 3 prospect in the Tigers' system, and the No. 85 overall prospect, per MLB Pipeline, Flores has struggled a bit thus far in 2023. Through five starts, he has allowed 15 earned runs in just 16.1 innings on 20 hits - good for a 8.27 ERA. However, the last two starts for Flores have been much better, allowing only a pair of runs across eight combined frames on six hits between division-leading Richmond and Portland. The right-hander made 19 starts for the SeaWolves last season, and posted a 3.01 ERA in 83.2 innings, with 95 strikeouts compared to just 21 walks. In three starts against Bowie last season, Flores allowed six earned runs across 14.1 innings (3.77 ERA), striking out seven batters in each of his three outings. He is the brother of 11-year big league vet Wilmer Flores and was originally signed by the Tigers as a free agent in July of 2020. His arsenal features a mid-90s fastball, high-70s curveball, and a mid-80s cutter

AVOIDING THE TRAFFIC

Out of the 17 home runs hit by the Baysox this season, all of them have been either solo or two-run shots. Bowie is the only Eastern League team that has yet to hit a three-run homer or a grand slam in 2023. More specifically, 13 of the 18 home runs hit by the Baysox this season have been solo bombs, accounting for just over 72% of their long ball production. Only Portland has a higher portion of solo home runs in the Eastern League, at 81.3% (13/16)

HESTON IS BESTON

OF/1B Heston Kjerstad has shown out as one of the top bats in the Eastern League so far this season. Kjerstad launched his eighth home run of the season last night, putting him back atop the League leaderboards in that category. Beyond the home runs, the Orioles' No. 5 prospect has also demonstrated plenty offensive consistency - leading the Eastern League in OPS (1.059) and slugging percentage (.671) among qualifiers, while standing second in extra-base hits (14) and total bases (57). Kjerstad has the most home runs and extra-base hits throughout the Orioles' system while his OPS is third best and his slugging percentage is second. Kjerstad's standout start to the season earned him Orioles Minor League Player of the Month honors for April.

HAIL CESAR

INF Cesar Prieto continues to pace the Eastern League with his 33 hits and .359 batting average. Last night's 2-3 performance was Prieto's 10th multi-hit contest in his first 23 games of 2023. Prieto's 11-game hitting streak last month is the second-longest in the Eastern League this season and is also the longest streak for any Orioles minor leaguer. Prieto's average and hits total are second best on the Baltimore farm among qualifiers

HOBBLING AT HOME

The Baysox have not enjoyed much success at home this season. Bowie is just 4-11 in games played at Prince George's Stadium this season the worst home record in the Eastern League. The Baysox have been outscored by their opponents 79-58 at home this season. The Baysox have struggled containing the long ball in particular. Bowie arms have given up 23 of the staff's 28 home runs at home in 2023. The 23 home runs surrendered at home are the most in the Eastern League.

HEAI	р-то -	HEAD	RESULT	TS

TIEAD	-IU-IILAL	KESULI	3	
Date	Time	Орр	Final	H2H Rec
5/2	11:05AM	ERI	L/6-2	0-1
5/3	6:35PM	ERI	L/12-7	0-2
5/4	6:35PM	ERI	W / 12-4	1-2
5/5	7:05PM	ERI	L/7-4	1-3
5/6	6:35PM	ERI		
5/7	1:05PM	ERI		
6/6	6:05PM	@ ERI		
6/7	6:05PM	@ ERI		
6/8	6:05PM	@ ERI		
6/9	6:35PM	@ ERI		
6/10	6:05PM	@ ERI		
6/11	1:35PM	@ ERI		
8/22	6:05PM	@ ERI		
8/23	6:05PM	@ ERI		
8/24	6:05PM	@ ERI		
8/25	6:35PM	@ ERI		
8/26	6:05PM	@ ERI		
8/27	1:35PM	@ ERI		
		_		

TODAY'S STARTING PITCHER

PETER VAN LOON R/R | 6'5" | 210 LBS | 2/18/1999

GAME LOGS	*Relief Appearance	R/R 6'5" 210 LBS 2/18/1999 Draft - 16th Round 2021 (UC Irvine)
	BF ERA Res	Quick Hits
4/8 @ HFD* 2.0 2 1 1 0 1 0 0 26/21 4/29 v RIC 2.0 1 0 0 0 3 0 0 34/22	7 4.50 L 7 2.25 L	Was a part of a combined no-hitter with Daniel Lloyd and 1 Xavier Moore on June 18, where he started and contributed five scoreless frames.
CAREER STATISTICS		2 Most wins and tenth most innings across Orioles' system in 2022.
Yr Tm G/S W-L Sv/O ERA IP H R ER 2021 DEL 6/2 0-1 0/1 3.46 13.0 11 5 2022 ABD 24/14 11-4 0/0 3.25 88.2 80 37 32 2023 BOW 2/1 0-0 0/0 2.25 4.0 3 1 1 CAREER 32/17 11-5 0/1 3.24 105.2 94 43 38	K BB HR WHIP 16 0 1 0.85 97 32 7 1.26 4 0 0 0.75 117 32 8 1.19	3 Struck by a line drive on his forearm in his Double-A debut on 4/8 in Hartford and missed three weeks.
CAREER VS. THIS ORGANIZATION		4 CEAM (22 22) CHITTED (24 22) CLIDED (20 22) CLITTED (26 22)
Date Gm W-L IP H R ER	K BB HR	4 SEAM (93-97) SPLITTER (84-87) SLIDER (78-80) CUTTER (86-88) Active Scoreless Streak Longest Scoreless Streak
Course The Tour		3.0 4/8- 1H, 0BB, 3K 3.0 4/8- 1H, 0BB, 3K
CAREER VS. THIS TEAM [^] Player H AB 2B 3B HR RBI	K BB GIDP	CAREER NOTES
Split GP/S Rec ERA IP K BBHRWHIP Split Home Games 1/1 0-0 0.00 2.0 3 0 0.50 Leading Off Away Games 1/0 0-0 4.50 2.0 1 0 1.00 vs Right Day Games 1/0 0-0 4.50 2.0 1 0 1.00 vs Left	BAA WHIP K BBHR .250 1.00 1 0 0 .222 0.86 2 0 0 .200 0.60 2 0 0 .250 0.75 1 0 0 .250 0.75 1 0 0	 Championship Series. Pitched two seasons at UC Irvine, where he posted a 4.03 career ERA in 19
Season Highs Career Highs		
Stat Game Dec/Res Stat Game		
IP 2.0 4/29 VRIC ND / L 6.0 6/30/22 / 1/22 @ H 2 4/8 @ HFD ND / L 6 7/31/22 @ R 1 4/8 @ HFD ND / L 5 7/13/22 @ ER 1 4/8 @ HFD ND / L 4 7/13/22 @ HR 0 4/29 v RIC ND / L 4 7/13/22 @ HR 0 4/29 v RIC ND / L 2 7/24/22 @ K 3 4/29 v RIC ND / L 8 5/19/22 w BB 0 4/29 v RIC ND / L 4 9/1/22 w Pitches 34 4/29 v RIC ND / L 87 9/1/22 w Strikes 22 4/29 v RIC ND / L 55 6/30/22 w	WS W / W ASH ND / W v JS L / L QGVL W / W ROM W / W HIC W / W HIC W / W	
		Reliever Miscellaneous [^]
Active Rotation		Pitcher 1st Batter Faced/Retired (HR/K/BB) Sv SVO Sv% IR IRS % Tyler Burch 6/4 (1/1/1) 0 0 0 0
Pitcher W L ERA WHIP G GS IP ER R K BB HR BA	AGIDP HBP WP PO	Tyler Burch $6/4$ (1 / 1 / 1) 0 0 0 0 0 0 0 0 0 0 0 0 0 0 0 0 0 0 0 0 0 0 0 0 0 0 0 0 0 0 0 0 0 0 0 0 0 0 0 0 0 0 0 0 0 0 0 0 0 0 0 0 0 0 0 0 0 0 0 0 0 0 0 0 0 0 0 0 0 0 0 0 0 0 0 0 0 0 0 0 0 0 0 0 0 0 0 0 0 0 0 0 0 0 0 0 0 0 0 0 0 0 0 0

Pitcher	W	L	ERA	WHIP	G	GS	IP	ER	R	Κ	BB	HR	BAA	GIDP	HBP	WP	PO
Justin Armbruester	1	1	1.88	1.25	5	5	24.0	5	6	19	10	1	.230	4	2	1	1
Chayce McDermott	1	2	2.66	1.18	5	3	20.1	6	7	27	11	2	.173	1	0	1	0
Cade Povich	2	2	4.15	1.25	5	5	21.2	10	11	34	9	1	.217	1	0	1	1
Carlos Tavera	0	1	7.24	1.54	4	2	13.2	11	12	14	9	3	.226	0	1	3	0
Peter Van Loon	0	0	2.25	0.75	2	1	4.0	1	1	4	0	0	.214	0	0	0	0

Pitcher	1st Batter Faced/Retired (HR/K/BB)	Sv	SVO	Sv%	IR	IRS	%
Tyler Burch	6/4 (1 / 1 / 1)	0	0		0	0	
Jensen Elliott	6/5 (0 / 2 / 1)	1	1	100%	4	0	0%
Connor Gillispie	5/4 (0/2/1)	0	0		0	0	
Nolan Hoffman	6/1 (0 / 1 / 0)	2	2	100%	5	3	60%
Conner Loeprich	6/3 (0 / 2 / 3)	0	2	0%	4	3	75%
Easton Lucas	5/3 (0 / 1 / 1)	0	0		2	0	0%
Xavier Moore	4/2 (0 / 2 / 0)	0	0		3	3	100%
Houston Roth	4/2 (0 / 0 / 0)	0	0		0	0	
Garrett Stallings	4/4 (0 / 1 / 0)	0	0		0	0	
Kade Strowd	6/4 (1/0/0)	0	0		2	1	50%
Antonio Velez	3/1 (2/0/0)	0	1	0%	0	0	

QUALIFIED PITCHING LEADERS

QUALIFIED PITCHING	Leader	s								SPLITS		
Plaver	W	Plaver	L	Plaver	SV	Plaver	ERA	Plaver	IP	Starters	-	Relievers
Connor Gillispie	2	Chayce McDermott	2	Nolan Hoffman	2	Justin Armbruester	1.88	Justin Armbruester	24.0	4-8	W-L	3-8
Cade Povich	2	Cade Povich	2	Jensen Elliott	1	Chayce McDermott	2.66	Cade Povich	21.2	3.24	ERA	5.06
Justin Armbruester	1	Justin Armbruester	1	Chavce McDermott	1	Connor Gillispie	2.84	Chavce McDermott	20.1	100.0	IP	101.1
Easton Lucas	1	Kyle Bradish	1			Cade Povich	4.15	Connor Gillispie	19.0	109 36	K BB	101
Chayce McDermott	1	Tyler Burch	1					Garrett Stallings	18.0	11	HR	54
Player	WHIP	Player	K	Player	BB	Player	HR	Player	Н	.204	BAA	.247
Connor Gillispie	1.16	Cade Povich	34	Chayce McDermott	11	Houston Roth	4	Justin Armbruester	20	1.11	WHIP	1.49
Chayce McDermott	1.18	Chayce McDermott	27	Justin Armbruester	10	Garrett Stallings	4	Cade Povich	18	.620	Strk%	.620
Cade Povich	1.25	Justin Armbruester	19	Cade Povich	9	Tyler Burch	3	Connor Gillispie	15	1.09	GO/AO	1.24
Justin Armbruester	1.25	Connor Gillispie	15	Kade Strowd	9	Carlos Tavera	3	Garrett Stallings	15	3.03	K/BB	1.87
		Carlos Tavera	14	Carlos Tavera	9	Antonio Velez	3	Chayce McDermott	13	6.75	H/9	8.62

^STATISTICS WITH BOWIE ONLY

PITCHING INFORMATION

TYLER BURCH

	La	ast Five G	ames	(^GS / *G	F)		1		Splits (V	Vith BOV	V)
Date	Dec	IP(Pit)	R/ER	` H/HR	Ý K/E	BB IR	/S	Split	' BAÀ	HR	΄ K/BΒ
4-15 v AKR	ND	1.0(27)	2/2	1/1	1/	1 0/	0	Home	.250	3	1.5
4-20 @ ALT	ND*	1.0(17)	0/0	0/0	0/	0 0/	0	Away	.143	0	00
4-25 v RIC	L	1.0(15)	2/2	2/2	1/	0 0/	0	VLHĚ	.455	3	1
4-29 v RIC	ND*	1.0(23)	0/0	0/0	3/	1 0/	0	VRHF	.063	0	3
5-5 v ERI	ND*	2.0(38)	0/0	2/0	1/	2 0/	0	RISP	.000	0	00
				С	areer S	tats					
Yr	W-L	Sv/O/H	ERA	GP/S/F	: IF	P K/E	3B	R/ER	H/HR	WHIP	HBP/WP
2019	4-1	1/1/1	1.51	12/4/2			/6	8/6	29/2	0.98	1/1
2021	5-3	7/9/7	4.12	35/0/23	3 43	.2 64/	14	26/20	37/8	1.17	2/6
2022	0-5	2/4/1	5.40	33/0/12			17	33/27			3/4
2023	0-1	0/0/1	5.14	6/0/3	7.	0 8/	4	4/4	6/3	1.43	1/0
Career	9-10	10/14/10	3.91	86/4/40) 13'	1.1 151	/41	71/57	117/23	3 1.20	7/11
					Highs	5					
	IP			R	ER	HR		K	BB	Pit	Stk
Season	2.0(1x) 2(2)	<) 1	2(2x)	2(2x)	2(1x)	3(1x)	2(1x)	38(1x)	24(1x)
Season	5-5	5 5-5	5	4-25	4-25	4-25	4	-29	5-5	5-5	5-5
Career	5.0(1x) 5(1)	<) 4	4(2x)	4(1x)	2(2x)	6((2x)	2(7x)	65(1x)	43(1x)
Career	8-24				5-2-22	4-25-23	8-2	9-19	5-5-23	7-31-19	7-31-19
		Scorele							Adv. S		
Active	4.0		4/20-			3B, 4K			GB/FB	LD%	HR/FB
Longest	4.0)	4/20-		2H, 3E	3B, 4K	11	.9%	0.9	31.6%	0.4
					Quick H	lit:					

Quick Hit: Opponents hit. 388 against him with RISP in 2022. Finished final two months of the season with a 2.75 ERA in 16.11P but missed the last series of the 2022 season due to injury. Walked off in his first series against the Phillies' organization after being traded - Allowed a one-out two-RBI single in the 11th inning on 513, and a leadoff solo home run by Logan O'Hoope in the seventh inning on 5/15 @ Reading, // In 2021, appeared for four different Minor League teams between two organizations. He made nine appearances with Neoretaences with Aberdeen, eight appearances with Jersey Shore, (High-A, PHI) and 15 appearances with Clearwater (Low-A, PHI) // Traded to Baltimore on July 30, 2021, in exchange for SS Freddy Galvis, // In 2019, was the final pitcher for a combined no-hitter with the GCL Phillies West, throwing a perfect ninth inning to complete the 5-0 win against the GCL Phillies East, his own tearmmates. // Initially signed by the Phillies as a Non-Drafted Free Agent in 2019 out of Lewis-Clark State College in his home state of Idaho.

WANE	DIS	SON	Ch	IAR	RLES	5			I	R/R 6'4		9/7/1996 B FA - 2022
	La	st Five G	ames	(^GS / 3	*GF)					Splits (V	Vith BO	(N)
Date	Dec	IP(Pit)	R/ER	H/H	RK	'BB	IR/S	S	Split		HR	K/BB
4-26 v RIC	ND	1.1(18)	0/0	1/0) 3	3/1	2/0)	Home		0	2
5-3 v ERI	ND*	1.0(17)	0/0	0/0) 1	/1	0/0)	VLHP	.000	0	2
									VRHF	.167	0	2
									RISP	.000	0	~~
					Career							
Yr	W-L	Sv/O/H	ERA	GP/S		IP	K/B	В	R/ER	H/HR	WHIP	HBP/WP
2015	1-5	0/0/0	4.12	12/12		9.1	37/3	38	23/18		1.75	3/11
2016	5-1	2/4/1	7.12	14/0		6.2	48/3		31/29		1.96	1/19
2017	2-0	5/6/0	3.43	15/0		1.0	29/1		10/8	15/1	1.57	1/8
2018	0-0	0/1/2	4.91	12/1	/6 1	1.0	19/1	19	7/6	6/1	2.27	1/4
2019	4-0	2/4/5	2.89	40/0	/9 6	2.1	93/4	43	28/20	35/3	1.25	4/15
2022	2-0	0/1/4	11.43	30/0/	10 3	7.0	34/3	38	51/47	57/6	2.57	1/5
2023	0-0	0/0/0	0.00	2/0/	1 2	2.1	4/2	2	0/0	1/0	1.29	0/0
Career	14-6	9/16/12	5.49	125/13	3/38 20	9.2	264/1	191	150/12	8 184/11	1.79	11/62
					High	าร						
	IP			R	ER		HR		K	BB	Pit	Stk
Season	1.1(1			D(2x)	0(2x)		(2x)		(1x)	1(2x)	18(1x)	14(1x)
Season	4-2	6 4-2	6	5-3	5-3		5-3´		-26	5-3	4-26	4-26
Career	5.0(3			6(1x)	6(1x)	1	(11x)	6	(4x)	6(1x)	50(1x)	31(1x)
Career	7-22-	15 6-23	-16 4-	21-22	4-21-22	2 8-	26-22	8-2	28-16	7-14-16	5-9-19	6-23-16
		Scorele	ss Stre	eaks						Adv. S		
Active										GB/FB	LD%	HR/FB
Longest								20	0.0%	2.0	25.0%	0.0
Arsen	al:		4 Sear	n	Sp	litte	r		Sink	er	SI	ider

 Arsenal:
 4 Seam
 Splitter
 Sinker
 Slider

 Signed by the Orioles as an MiLB free agent on 12/19/22 after electing free agency from the Oakland Athletics organization on 11/10/22. // Highest EFA in the A's system with at least 50 innings last season. Opposition average was also second highest in the A's organization (min. 30 IP). Allowed a .403 average with runners in scoring position last season. Walked 18.8% of batters faced. // Had not pitched in MiLB in previous two seasons due to injury (2021) and the COVID cancelled season (2020). Threw 2.1 innings combined in the Dominican Winter League across those two seasons for Toros del Este. // Split time eventy in 2019 between Advanced-A Stockton and Single-A Beloit, before being called up to Double-A Midland on 7/27/19, allowing just three earned runs in 14.1 innings. // Pitched 11 innings in Single-A Beloit before and suffer being promoted on 6/21 and suffering an L sint on 8/4 for the remainder of the 2018 season. // Signed by the As as an international free agent on 4/24/15, pitching his first professional season in the Dominican Summer League. Worked primarily as a starter in the DSL before transitioning to a relief role beginning in 2016.

JENSE	'N E	LLIC)T 7	Γ			D	RAF		•		4/8/1997 анома St.)
	Las	st Five G	ames	(^GS / *	GF)			T		Splits ()	With BOV	N)
Date	Dec	IP(Pit)	R/ER			BB	IR/S	S	Split	BAÀ	HR	K/BB
4-14 v AKR	ND*	1.1(20)	0/0	0/0	1	/0	2/0)	Hom	e .000	0	00
4-19 @ ALT	ND	0.2(13)	0/0	1/0	0	/1	1/0)	Away	.235	0	1.5
4-21 @ ALT	ND	3.0(32)	0/0	2/0	2	/0	0/0)	VLHÉ	.250	0	2
4-29 v RIC	Sv*	1.0(9)	0/0	0/0	0	/0	0/0)	VRH	D.125	0	2
5-4 v ERI	ND	0.1(6)	0/0	0/0		/0	1/0)	RISF	.400	0	0
					Career S							
Yr		Sv/O/H	ERA	GP/S		Р	K/B		R/EF			HBP/WP
2019	0-0	0/0/2	1.40	10/7/		5.2	25/1		4/4	16/0		0/3
2021	4-2	0/1/0	4.65	22/6/		0.1	39/1		35/26		1.55	4/5
2022	7-3	2/7/6	4.26	36/0/		3.1	48/1		35/30			3/3
2023	0-1	1/1/0	0.00	6/0/3		.0	5/2		1/0	4/0	0.75	0/0
Career	11-6	3/9/8	3.67	74/13/	18 14	7.1	117/4	40	75/60) 165/1	3 1.39	7/11
					High	s						
	IP	Н		R	ER	H	R		K	BB	Pit	Stk
Season	3.0(1)			1(1x)	0(6x)	0(6	ίx)		1x)	1(2x)	32(1x)	24(1x)
Season	4-21			4-8	5-4	5-			-21	4-19	4-21	4-21
Career	5.0(1)			5(1x)	4(3x)	2(1	IX)	6(3x)	3(2x)	69(1x)	42(1x)
Carcor	9-14-2			5-4-22	5-4-22	9-18	<u>3-22</u>	4-1	<u>5-22</u>	<u>7-29-19</u>	9-14-21	9-14-21
		Scoreles								Adv.		
Active	6.1				H, 1BB, 4				Str%	GB/FB	LD%	HR/FB
Longest	6.1				H, 1BB, 4				.7%	1.1	15.0%	0.0
4 Seam/9			nker/91		Chang				Slider/7			r/86-88
Third-most appe Aberdeen. // Ma	earances ade four	s across Or appearanc	rioles' s es with	ystem in 2 the IronB	2022. // Jo irds, goin	pined B g 1-0 w	owie o vhile a	on 5 Illowi	4 after	starting the earned rur	season w s in 12 inr	rith High-A

Aberdeen. // Made four appearances with the IronBitds, going 1-0 wine to over enrol our enter starting the season with High-Aberdeen. // Made four appearances with the IronBitds, going 1-0 withe allowing four earned runs in 12 innings of work, while three earned runs were limited to just one outing. Also struck out 12 batters and walked one. // In 2021, made most of his appearances with Lov-A Delmarva, but missed most of June with injury before a short rehab stint in the Florida Complex League. // With Delmarva in 2021, he went 4-1 with a 4.37 ERA, striking out 34 and only walking nine in 45.1 innings. // Spent four seasons pitching at Oklahoma State University but missed most two seasons due to Tommy John Surgery. // Brother Jake was drafted by the Chicago White Sox, and most recently played in the Toronto organization, appeared with New Hampshire in 2022. Had signed to play with Atlanta in 2023, but elected retirement.

CONNOR GILLISPIE

R/R | 6'2" | 190 LBS | 9/2/1997

TRADE - 2021 (PHI)

R/R | 5'11" | 185 LBS | 11/10/1007 DRAFT - 9TH ROUND 2019 (VCU)

	La	st Five G	ames	^GS /	*GF)					Splits (V	Vith BO	N)
Date	Dec	IP(Pit)	R/ER	` H/H	RÍK	/BB	IR/		Split		HR	K/BB
4-7 @ HFD	ND^	3.0(61)	0/0	3/0		4/2	0/0		Home		2	7
4-13 v AKR	ND*	4.0(56)	1/1	1/1		5/1	0/0		Away		0	1.5
4-19 @ ALT	W*	4.0(57)	1/1	3/0		2/2	0/0		VLHĚ	.250	2	2
4-26 v RIC	L^	4.0(59)	4/4	7/1	1	2/0	0/0		VRHF	241 °	0	3.5
5-4 v ERI	W*	4.0(49)	1/0	1/0) :	2/2	0/0		RISF	.308	1	00
					Career		;					
Yr	W-L	Sv/O/H	ERA	GP/S		IP	K/B	В	R/EF	R H/HR	WHIP	HBP/WP
2019	0-0	4/5/0	1.77	14/0/	/10 2	0.1	21/	5	4/4	13/0	0.89	1/0
2021	4-8	2/3/1	4.97	21/1:	2/2 7	9.2	78/2	29	46/44	70/16	1.24	2/4
2022	8-5	0/1/0	3.79	25/14	4/4 9	7.1	113/	48	47/41	72/18	1.23	8/6
2023	2-1	0/0/0	2.84	5/2/	3 1	9.0	15/	7	7/6	15/2	1.16	1/0
Career	14-14	6/9/1	3.95	65/28	/19 2	16.1	227/	89	104/9	5 170/36	1.20	12/10
					Hig	hs						
	IP	Н		R	ER		HR		K	BB	Pit	Stk
Conner	4.0(4	x) 7(1	x) 4	4(1x)	4(1x)	1	(2x)	5(1x)	2(3x)	61(1x)	40(1x)
Season	5-4	Á-2	б.	4-26	4-26	4	-26	4-	13	Ś-4´	4-7 ´	4-26
Corres	6.0(5	ix) 8(1)	<) 7	7(2x)	7(1x)	4	(2x)	8(2x)	6(1x)	91(1x)	58(1x)
Career	7-4-2	22 7-2-	2 [′] 1 6-	20-21	6-20-2	1 6-2	29-22	5-1	9-22 ·	5-31-22	7-4-22	6-29-22
		Scorele	ss Stre	aks						Adv. S	Stats	
Active								Sw	Str%	GB/FB	LD%	HR/FB
Longest								11.	.6%	1.3	18.2%	0.1

Sixth-most strikeouts and innings across the Orioles' system in 2022, along with the third-most wins. Held opponents to a .183 average with runners in scoring position. // Threw four, one-hit, shutout innings and picked up a save for Aberdeen in the South Atlantic League pitvision Series vs Brooklyn. // Named South Atlantic League pitcher of the Week on May 15, after twirling six shutout innings with eight strikeouts against Hudson Valley. Part of a month where he pitched to a 1.64 ERA and held opponents to a .116 average. // Spent all three seasons in Aberdeen, but due to the reclassification of minor league baseball, advanced to High-A from Single-A short season in between 2019 and 2021. // Spent three seasons starting games for VCU. Was first-leam all-conference as a senior, posting a 2.50 ERA through 20 starts and 86.1 innings. His 118 strikeouts in 2019 are fourth-most in program history.

Quick Hit

ΝΟΙ ΔΝ ΗΟΕΕΜΔΝ

R/R | 6'4" | 190 LBS | 8/9/1997 MILB RULE 5 DEAST - 107 DOWN

INCLA			1412				Mil	LB RULE	5 DRAFT - 1	ST ROUND	2021 (SEA)
	La	ast Five G	ames	(^GS / *	GF)				Splits (With BO	N)
Date	Dec	IP(Pit)	R/ER			BB	IR/S	Sp	lit BAA	HR	K/BB
4-12 v AKR	Sv*	1.0(7)	0/0	0/0	1	/0	0/0	Hor	ne .235	1	00
4-16 v AKR	L*	2.0(20)	2/1	2/1	2	/0	0/0	Awa	ay .500		00
4-21 @ ALT	ND*	1.0(28)	3/3	4/0	1	/0	0/0	VLH	IÝ .385	1	00
4-27 v RIC	ND	1.1(19)	0/0	1/0	0	/0	3/2	VRH	IP .313		00
5-5 v ERI	ND	0.1(3)	0/0	1/0	0	/0	2/1	RIS	SP .438	1	00
					Career \$	Stats					
Yr	W-L	Sv/O/H	ERA	GP/S			K/BB	R/E	R H/HF	R WHIP	HBP/WP
2018	2-3	4/5/3	2.16	21/0/	12 25	5.0	23/8	10/	6 20/0	1.12	4/5
2019	0-1	4/4/0	1.08	9/0/		.1	7/4	2/		0.96	0/0
2021	1-2	6/7/2	3.53	37/2/	25 5'	1.0	55/14	21/2	20 40/2	1.06	2/2
2022	2-2	0/2/1	3.62	20/0			25/9	15/	11 28/1	1.35	3/1
2023	0-1	2/2/0	6.75	6/0/	46	.2	4/0	6/	5 10/1	1.50	0/1
Career	5-9	16/20/6	3.27	93/2/	54 11	8.1 1	114/3	5 54/4	43 102/-	4 1.16	9/9
					High	S					
	IP	' Н		R	ER	HF	र	K	BB	Pit	Stk
Season	2.0(3(1x)	3(1x)	1(1)		2(1x)	0(6x)	28(1x)	18(1x)
Season	4-1			4 - 21	4-21	4-1		4-16	5-5	4-21	4-21
Career	3.0(6(1x)	5(1x)	1(4)		5(1x)	2(7x)	41(1x)	
Career	9-15	-21 9-7-	22 9	-7-22	9-8-21	4-16-	-23 9	9-15-21	9-16-22	8-17-21	8-17-21
		Scorele								Stats	
Active	1.2		4/28-			BB, 0K		SwStr%		LD%	HR/FB
Longest	2.0) 4	1/12-4/	16	0H, 0	BB, 3K		9.0%	1.1	29.2%	0.1
Arsen	al:	4 5	Seam/8	8-90	Chang	je/86-8	8	Slider	/75-77	Cutte	r/83-85
11					11 D.1		0.000		0000 4		

Arsental: 4 Setamore 20 Criangeroo-co Singer/73-77 Cutter/73-63 Has missed 191 games between two seasons of injury. 1 Pitched for Scottsdale in the 2022 Arizona Fall League. Allowed 5 ER in 12.1 IP, with 17 strikeouts compared to just 2 walks. // Missed 71 games on the Injured List stint that began on May 31st. Activated on 8/23, finishing the season with scoreless performances in 5 of his final 6 outings, despite allowing 6 runs (4 ER) in an inning to Richmond on 9/7. Did not throw more than 10 innings in a month (May) all season. // Selected as the first overall pick in the Minor League portion of the Rule 5 draft in December 2021. // In 2021, appeared in 13 games for High-A Everett, and 24 games for Low-A Modesto. // His 37 appearances were the sixth-most in the Seattle organization, while his 25 games finished were the most in the system. // Only made nine appearances in 2019 before being shut down at the end of April and requiring Tommy John surgery. // Initially drafted by Seattle in the 5th round of the 2018 draft out of Texas A&M University. // Played two seasons at Hutchison Valley CC prior to transferring to Texas A&M. CC prior to transferring to Texas A&M

R/R | 6'3" | 215 LBS | 9/13/1997

CONN	EK	LUE	PR	ЮН							TRADE -	2020 (PIT)
	La	st Five G	ames	(^GS /	*GF)					Splits (With BO	N)
Date	Dec	IP(Pit)	R/ER	` H/H	R K	/BB	IR/	S	Split	BAÀ	HR	K/BB
4-15 v AKR	ND*	1.0(13)	0/0	0/0) '	1/1	0/0)	Home		0	2
4-20 @ ALT	L	1.0(30)	2/0	2/0) '	1/1	0/0)	Away	.250	0	1.5
4-27 v RIC	ND*	1.0(15)	0/0	0/0) 2	2/0	0/0)	VLHÉ	.000	0	2
5-2 v ERI	ND*	1.0(12)	0/0	0/0		2/0	0/0)	VRHF			1.6
5-5 v ERI	ND	0.2(23)	0/0	1/0		1/2	2/2	2	RISP	.200	0	1.3
					Career		;					
Yr	W-L	Sv/O/H	ERA	GP/S	S/F	IP	K/B	В	R/ER	H/HF	WHIP	HBP/WP
2018	1-4	7/7/1	2.83	22/0/		8.2	31/1	14	12/9	18/1		1/2
2019	5-4	1/2/6	3.94	33/8		6.0	95/2	25	51/42	112/6	5 1.43	5/10
2021	2-5	0/0/0	5.63	14/1:	2/1 5	6.0	57/1	16	35/35	61/11		1/9
2022	3-1	6/6/4	4.50	32/3/	/13 7	2.0	77/2	27	36/36	73/10) 1.39	0/10
2023	0-1	0/2/0	0.00	6/0/		5.1	9/5		2/0	3/0	1.50	1/1
Career	11-15	14/17/11	4.26	107/2	3/40 25	58.0	269/	87	136/12	2 267/2	8 1.37	8/32
					High	าร						
	IP	Н		R	ER		HR		K	BB	Pit	Stk
Season	1.0(4	x) 2(1)	<) :	2(1x) 4-20	0(6x)		(6x)	2	(3x)	2(1x)	30(1x)	18(1x)
0003011	5-2		0	4-20	5-5		5-5		5-2	5-5	4-20	4-20
Career	6.0(3			7(1x)	7(1x)		(1x))(1x)	4(1x)	91(1x)	62(1x)
Carcor	8-27-			-16-21	7-16-21	4-1	2-22	7-	5-19	3-28-21	9-15-21	8-27-19
		Scoreles								Adv.		
Active	2.2		4/27-		1H, 2					GB/FB	LD%	HR/FB
Longest	2.2		4/27-		1H, 2				.4%	1.0	20.0%	0.0
4 Seam/s	92-95	Cha	ange/8	5-87	Cu	rve/8	0		Slider/8	0-83	Cutte	r/87-90

4 Seam/92-95 Change/85-87 Curve/80 Sider/80-83 Cutter/87-90 Led the Baysox in saves last season while ranking 5th in the Orioles' system. Also had the 4th-most strikeouts and innings in Bowie. // Second pitch thrown in his Double-A career was a solo HR. Leoprich would go on to allow a career-high three home runs to the Rumble Ponies in a 9-4 Bowie loss on 4/12. Pitched four, one-hit, shutout innings to pick up the save against Harribsurg on 6/7. After pitching to a 10.61 ERA in April and May, rebounded with a 1.71 ERA through the month of August. Pitched to a 0.90 ERA in 2019 during day games, as opposed to a 5.88 ERA in 52 IP during night games. (Ji ni 2021, made 11 appearances for High-A Aberdeen, and three for FCL Onoles. // Made six appearances (four starts) with the Mesa Solar 5ox in the Arizona Fall League in 2021. 2-11 8.33 ERA / 15 K / 18 B9 / 19.11P/17 traded to Baitimore on September 20, 2020 from Pitsburgh in exchange for cash and international borus pool capacity. // Tom meniscus in his left knee kept him from making his start in 2021 tunil late June // Return to High-A after recovering from his tom meniscus was tough, allowed T earned runs over eight innings, including five home runs. Allowed only 18 earned runs over his following 38 innings to complete the season. // After initially being drafted as a reliever, began the transition into more starting roles in May 2019. Made 33 appearances out of the bulghen before making his first career start. // Initially drafted in the 20th round of the 2018 draft by Pittsburgh out of Saint Mary's College of Californal / Only a part-time starter af Saint Mary's made 11 starts in 38 career appearances. Played with 2021 NL Cy Young Award Winner Corbin Burnes during his firstnam season at Saint Mary's. appear Mary's

PITCHING INFORMATION

EASTON LUCAS

EASTO		1116	Λς					-/-		-	<i>y</i> /- <i>y</i> /. <i>y</i> / <i>y</i> /
LAJIC											2019 (MIA)
	La	st Five G	ames	(^GS / 1	*GF)				Splits (V	/ith BO\	N)
Date	Dec	IP(Pit)	R/ER	`H/H	R ′ K/	BB I	R/S	Split	' BAÀ	HR	΄ K/BΒ
4-7 @ HFD	W	1.0(20)	0/0	0/0) 2	0	0/0	Hom	e .000	0	00
4-15 v AKR	ND	2.0(28)	0/0	0/0) 4	0	0/0	Away	.000	0	2 3
4-20 @ ALT	Н	0.2(10)	0/0	0/0) 0.	/1	2/0	VLHÉ	.000	0	3
4-25 v RIC	ND*	1.0(11)	0/0	0/0) 1.	0	0/0	VRH	000. ^o	0	00
4-29 v RIC	ND	1.0(22)	1/1	2/0) 3	/1	0/0	RISF	.000	0	0
					Career S	Stats		·			
Yr	W-L	Sv/O/H	ERA	GP/S	S/F I	P k	(/BB	R/EF	R H/HR	WHIP	HBP/WP
2019	1-2	0/0/1	3.63	13/9	/0 34	.2 4	1/9	14/14	1 29/3	1.10	2/1
2021	3-1	1/2/1	3.96	27/0	/8 38	.2 5	0/13	19/17	7 35/5	1.24	3/2
2022	3-1	1/3/5	4.76	32/0	/9 56	6.2 6	5/25	32/30) 50/6	1.32	3/4
2023	1-0	0/0/1	1.59	5/0/	1 5	.2 '	10/2	1/1	2/0	0.71	0/0
Career	8-4	2/5/8	4.11	77/9/	18 13	5.2 16	6/49	66/62	2 116/14	1.22	8/7
					High	S					
	IP	Н		R	ER	HR		K	BB	Pit	Stk
Season	2.0(1	x) 2(1)	x) .	1(1x)	1(1x)	0(5x) 4	l(1x)	1(2x)	28(1x)	18(1x)
Season	4-1	5´ 4`-2	9	4 ` -29́	4 - 29	4-29	4	1-15 [́]	4-29	4-15	4-15
Career	4.0(1	x) 9(1)	x) (6(1x)	6(1x)	2(1x) 8	3(1x)	2(12x)	55(1x)	39(1x)
Career	8-2-1	19 8-18	-19 8·	18-19	8-18-19	8-18-1	98	-7-19	8-23-22	8-7-19	8-7-19
		Scorele	ss Stre	eaks					Adv. S	stats	
Active							Sv	vStr%	GB/FB	LD%	HR/FB
Longest	4.2		4/7-4/2	5	0H, 1	BB, 7K	1	1.6%	2.5	0.0%	0.0
Arsen	al:	4 S	eam/9	2-96	Chang	e/83-87		Slider/8	30-82	Cutte	r/89-92

L/L | 6'4" | 180 LBS | 9/23/1996

Arserfai: 4 Searl/92-36 Criange/05-67 Side/70-62 Cutter/09-92 Cutter/0 Change/03-01

XAVIE	R A	100	RE					R	/R 6'2"		5 1/7/1999 2019 (TEX)
	La	ist Five G	ames (^GS /	*GF)				Splits (V	Vith BO	N)
Date	Dec	IP(Pit)	R/ER	H/H		BB I	R/S	Split	BAÀ	HR	K/BB
4-11 v AKR	ND*	2.0(36)	2/2	5/0) 3.		0/0	Home		0	4
4-18 @ ALT	ND	0.2(28)	4/4	3/1			2/2	Away		1	2
4-26 v RIC	ND*	1.0(21)	0/0	0/0			0/0	∨LHĖ		0	3
5-2 v ERI	ND	1.2(36)	1/1	2/0) 2	/1	1/1	VRHF		1	4
								RISF	.600	1	3
					Career S						
Yr	W-L	Sv/O/H	ERA	GP/S			(/BB	R/ER		WHIP	HBP/WP
2017	0-0	2/2/0	3.60	12/0			17/8	8/6	15/0	1.53	2/3
2018	0-1	0/1/0	5.30	13/0			1/10	12/11		1.61	1/4
2019	2-1	0/0/0	5.59	9/4			6/11	13/12		1.50	1/4
2021	2-4	0/0/3	5.97	21/3			0/25	29/25		1.38	4/5
2022	2-4	10/10/1	1.36	30/0			8/15	11/5		1.00	2/8
2023	0-0	0/0/0	11.81	4/0			10/3	7/7	10/1	2.44	0/1
Career	6-10	12/13/4	4.60	89/7			72/72	80/66	5 108/12	2 1.40	10/25
				_	High						
	IP			R	ER	HR		K	BB	Pit	Stk
Season	2.0(1			l(1x)	4(1x)	1(1x) 3	8(2x)	1(3x)	36(2x)	26(1x)
000000	4-1			4-18	4-18	4-18		1-26	5-2	5-2	4-11
Career	4.0(4		x) _5	5(3x)	_5(2x)	_3(1x	2 7	'(1x)	5(1x)	66(1x)	39(2x)
	5-20-			<u>20-21</u>	7-20-21	7-20-2	21 5-	14-21		5-26-21	5-26-21
A	4.0	Scorele		aks	011.4			01-0/	Adv. S		
Active	1.0		5/2-			BB, 1K			GB/FB 2.0	LD%	HR/FB
Longest	1.0		5/2-	0.05		BB, 1K		7.6%		45.5%	0.5
Arsen	al:	4 5	eam/9	3-95	Chang	e/80-83	5	Slider/8	30-83		

 ruserial.
 4 opeami/y3-vo
 Change/80-83

 ERA and BAA was lowest, and 15.82 K/9 was highest through Orioles' system among players with at least 30 innings in 2022. Had the second-most saves across the Orioles' system. // Was a part of a combined no-hitter with Daniel Lloyd and Peter Van Loon on 6/18/2022 where he contributed a scoreless inith inning. Did not allow an earned run in 6 of final 17 appearances (18.1 innings) in 2022, after recording two shutout innings and a save in postseason action for first-hall champion High-A Aberdeen. Named SAL 2022 Postseason All-Star. // Began 2021 with Single-A Delmarva, posting a 2.89 ERA through 18.2 innings, before promotion to Aberdeen on 6/25/2021. Allowed 19 earned runs in as many innings for the IronBirds. // Pitched to a 5.59 ERA through 19.1 innings in 2019 for the GCL Orioles. Never appeared for Twins organization but pitched in 25 games in the Texas Rangers organization across the Arizona Complex League and Single-A short season Spokane after being selected by Texas in the 16th round in the 2017 draft.

HOUS	ТО	N RC)TI	H				DI				3/9/1998 Aississippi)
	La	st Five G	ames	(^GS / 3	*GE)					Splits ()	With BO	N)
Date	Dec	IP(Pit)	R/ER			/BB	IR/S	s	Split			K/BB
4-7 @ HFD	Н	4.0(64)	2/2	4/1		2/2	0/0)	Home		3	2.2
4-14 v AKR	ND	2.2(74)	3/3	4/2	2 3	3/3	0/0)	Away	.286	1	1
4-25 v RIC	ND [^]	4.0(63)	0/0	1/0) {	5/1	0/0)	VLHÉ		2	1.5
5-3 v ERI	ND	4.0(67)	3/3	4/1	1 3	3/1	0/0)	VRHF	.259	2	2.3
									RISF	.182	2	3
					Career	Stats	5					
Yr	W-L	Sv/O/H	ERA	GP/S		IP	K/B	В	R/ER	H/HR	WHIP	HBP/WP
2019	4-0	0/0/1	1.42	10/4	/0 3	1.2	39/1	13	5/5	19/1	1.01	0/0
2021	8-4	2/2/0	4.54	23/10	0/5 8	1.1	77/3	31	48/41	69/8	1.23	4/7
2022	10-5	0/0/0	4.49	26/10	6/1 10	0.1	108/	42	53/50	93/10) 1.35	4/5
2023	0-0	0/0/1	4.91	4/1/	0 1	4.2	13/	7	8/8	13/4	1.36	1/1
Career	22-9	2/2/2	4.11	63/3	1/6 22	28.0	237/	93	114/10	4 194/2	3 1.26	9/13
					High	าร						
	IP	н		R	ER		HR		K	BB	Pit	Stk
Season	4.0(3	3x) 4(3	x)	3(2x)	3(2x)	2	(1x)	5	(1x)	3(1x)	74(1x)	42(1x)
Season	5-3			<u>Ś-</u> 3´	Ś-3´		-14		-25	4 - 14	4-14	4-25
Caraar	5.2(1	x) 7(2	x)	6(4x)	6(4x)	2	(4x)	8	(1x)	4(2x)	86(1x)	54(1x)
Career	5-11-			-21-22	6-21-22	2 4-1	Ì4-23	6-1	Ì5-22	8-19-19	5-17-22	5-17-22
		Scorele	ss Stre	eaks						Adv.	Stats	
Active	3.0) 4/7-P	res	1	H, 1BB,	2K		Sw	/Str%	GB/FB	LD%	HR/FB
Longest								11	.9%	1.1	12.8%	0.3
4 Seam/9	90-93	Cha	ange/7	'8-81	Curv	e/70-	73		Slider/8	0-82	Cutte	r/83-86

A searing of the search of the

R/R | 6'2" | 200 LBS | 8/8/1007 **GARRETT STALLINGS** TRADE - 2020 (LAA) Last Five Games (^GS / *GF ec IP(Pit) R/ER H/HR Splits (With BOW) Last Five Games Dec IP(Pit) R/EF ND^ 4.0(69) 2/2 ND^ 6.0(72) 0/0 ND^ 5.0(82) 2/2 Date K/BB IR/S Split BA/ HR 4-11 v AKR 4-16 v AKR 4-23 @ ALT 4-29 v RIC 4/0 3/0 4/2 1/2 0/0 0/0 0/0 4/1 Home 171 2/0 3/2 Away vLHP vRHP 0 2/2 5/5 .115 L 3.0(70) 6/1 0/0 231 RISP 000 Career Stats GP/S/F IP W-L Sv/O/H ERA K/BB R/ER H/HR WHIP HBP/WP 106.0 2021 10-6 0/1/0 4.67 23/19/3 96/20 59/55 111/19 1.24

K/BB

2

4

3/2

2022	6-10	0/0/0 6.2	28 26/2	2/2 119	9.0 124/	29 90/8	3 140/2	7 1.42	3/7
2023	0-1	0/0/0 4.5	50 4/3	/0 18	.0 12/	4 9/9	15/4	1.06	0/1
Career	16-17	0/1/0 5.4	14 53/4	4/5 243	3.0 232/	53 158/1	47 266/5	0 1.31	6/10
				Highs	5				
	IP	н	R	ER	HR	K	BB	Pit	Stk
Season	6.0(1x)	6(1x)	5(1x)	5(1x)	2(1x)	4(2x)	2(2x)	82(1x)	50(1x)
Season	4-16	4-29	4-29	4-29	4-23	4-23	4-29	4-23	4-23
Career	7.0(2x)	11(2x)	10(1x)	10(1x)	3(4x)	10(1x)	4(2x)	98(1x)	66(1x)
Career	9-16-22	2 6-26-22	6-26-22	6-26-22	6-26-22	7-2-22	8-21-22	9-16-22	9-16-22
	5	Scoreless S	Streaks				Adv.	Stats	
Active						SwStr%	GB/FB	LD%	HR/FB
Longest						10.8%	1.5	17.5%	0.2

Quick Hit: Set a franchise record in 2022 for most home runs allowed (27). // Record the fifth-most strikeouts and the second-most starts in the Orioles' system in 2022, all while throwing the second-most innings and giving up the most hits. Also gave up the second-highest batting average and slugging percentage amongst Baysox arms with at least 30 innings. I/ Stats told the story of a very mixed bag in 2022. Was part of the 11th no-hitter in Baysox franchise history on 5/8 against Harrisburg, alongside Morgan McSweeney – pitched six of the seven innings in what was the front end of a doubleheader, allowing just two walks. Shifted to the bullpen in July from the rotation after allowing 43 runs in 17 innings from 5/27-8/26. Proceed to win Orioles Minor League Pitcher of the Month in July, pitching to a 1.46 ERA in 5 appearances (1 start), which included a career-high 10 strikeouts in 4 innings against Richmond on 7/2. // Held right-handed hitters to a .236 average, as opposed to a .345 average for right-handers. Held opponents to a .176 average in 19 innings as a reliever. // Began 2021 season in High-A Aberdeen with a 4.39 ERA in 80 innings before being promoted to Bowie on 8/17. // Traded to the Orioles in December of 2020 in the Jose Iglesias deal alongside fellow Baysox arm Jean Pinto. // Never made an appearance for the Angels' organization after being draft but was taken earlier by the Angels. // Throw two complete game shutouts in his junior season at Tennessee. He earmed two SEC Pitcher of the Week awards, and was also named to the 2019 SEC All-Defensive team

Quick Hit:

KADE	СТ	DAV							R /	R 6'2"	200 LBS	9/17/1997
NAVE	31	RUV	ν						DRAFT -	12TH RD 2	019 (WES	T VIRGINIA)
	La	st Five G	ames	(^GS /	*GF)						Nith BO	N)
Date	Dec	IP(Pit)	R/ER	` H/H	IR K	/BB	IR/		Split	BAA	HR	K/BB
4-13 v AKR	ND	1.0(16)	0/0	0/0) (0/1	2/1		Hom	e .500	1	0.2
4-18 @ ALT	ND*	3.0(37)	0/0	0/0) ^	1/1	0/0)	Awa	y .056	0	0.8
4-23 @ ALT	L*	1.2(31)	1/1	1/0) ^	1/2	0/0)	vLHĖ	.267 ²	0	0.4
4-27 v RIC	ND	0.2(30)	4/0	2/0) ()/2	0/0)	vRHI	235	1	1
5-3 v ERI	ND	0.1(25)	5/5	5/*	1 '	1/1	0/0)	RISF	.300	0	0.2
					Career	Stats	;					
Yr	W-L	Sv/O/H	ERA	GP/S	S/F	IP	K/B	В	R/EF	R H/HR	WHIP	HBP/WP
2019	2-0	3/3/1	0.00	13/1	/11 1	7.0	19/	7	1/0	11/0	1.06	0/3
2021	0-3	1/3/4	8.05	21/1	/4 3	8.0	45/1	15	34/34	4 47/6	1.63	2/6
2022	2-1	1/1/2	1.06	13/1	/7 1	7.0	24/	6	6/2	10/2	0.94	1/1
2023	0-1	0/0/1	6.75	6/0	12 8	3.0	5/9)	12/6	8/1	2.13	0/1
Career	4-5	5/7/8	4.73	53/3	/24 8	0.0	93/3	37	53/42	2 76/9	1.41	3/11
					High	าร						
	IP	Н		R	ER		HR		K	BB	Pit	Stk
Connen	3.0(1	x) 5(1)	x) {	5(1x)	5(1x)	1	(1x)	2	(1x)	2(3x)	37(1x)	21(1x)
Season	4-1	8´ 5-3		Ś-3	Ś-3´		5-3´	4	à-8´	4-27	4-18	4-18
Career	3.0(3	3x) 8(1)	x) (5(1x)	6(1x)	2	(1x)	5	(1x)	3(3x)	57(1x)	41(1x)
Career	4-18-			16-21	7-16-21		8-21			4-15-22	7-16-21	7-16-21
		Scorele	ss Stre	eaks						Adv.	Stats	
Active								Sw	/Str%	GB/FB	LD%	HR/FB
Longest	5.0) 4	/13-4/2	23	0H, 3	BBB, 1	2K	6	.3%	1.7	7.7%	0.1
Arsen	al·		4 Sear	n		ande			Cur	VA		ider

Arsertar. A search of the search the search that the search the search that the search that the search the search that the search that the search that the search the search that in school history.

BOWIE BAYSOX GAME NOTES

BATTING INFORMATION

QUALIFIED BATTING LEADERS

Player	AVG	Player	HR	Player	RBI	Player	SB	Player	OPS
Cesar Prieto	.359	Heston Kjerstad	8	Heston Kjerstad	14	Zach Watson	4	Heston Kjerstad	1.059
Heston Kjerstad	.294	Coby Mayo	3	John Rhodes	14	Donta' Williams	4	Coby Mayo	.877
Coby Mayo	.266	Zach Watson	3	Zach Watson	13	Billy Cook	3	Cesar Prieto	.877
Zach Watson	.254	Cesar Prieto	2	Coby Mayo	10	Heston Kjerstad	3	Zach Watson	.730
John Rhodes	.213	Billy Cook	1	Donta' Williams	10	Cesar Prieto	3	John Rhodes	.601
Player	2B	Player	3B	Player	XBH	Player	K	Player	BB
Coby Mayo	8	Heston Kjerstad	2	Heston Kjerstad	14	Billy Cook	25	Coby Mayo	13
Heston Kjerstad	4			Coby Mayo	11	Donta' Williams	24	Donta' Williams	10
Cesar Prieto	4			Zach Watson	7	Coby Mayo	21	Billy Cook	8
Zach Watson	4			Cesar Prieto	6	John Rhodes	21	Heston Kjerstad	8
Donta' Williams	4			John Rhodes	4	Jacob Teter	17	Ramon Rodriguez	8

GAMES BY LINEU	P Positio	ON (OPS)							1	Mul	ті-Н	IT G		Nul	tı-R	BI G		Номе	Ru	IN TR	АСК	(ER		
Player	1st	2nd	3rd	4th	5th	6th	7th	8th	9th	2 H	3 H	4+ H	Tot H	2 RBI	3 RBI	4+ RBI	Tot RBI	Solo :	2R	3R (GS	Tot	GA Tie	Last
Billy Cook	6 (.507)			2 (.111)	1 (.250)	3 (.641)	5 (.611)		3 (.111)	1			1	1	1		2		1			1	1	5/3 v ERI
Randy Florentino						1 (1.000)			5 (.250)				0				0					0		
Shayne Fontana				1 (.000)	3 (.717)		2 (.873)	1 (1.000)		2			2				0					0		
Heston Kjerstad	7 (.751)	14 (1.234)	1 (.333)							7	1		8	3	1		4	8				8	3	5/5 v ERI
Gilbert Lara						1 (.000)	3 (.697)	2 (.250)	8 (.452)	2	1		3	2			2					0		
Coby Mayo		9 (.976)	12 (.870)	1 (.200)						4	5		9	1	1		2	3				3	1	4/19 @ ALT
Connor Pavolony								4 (.250)	1 (.000)				0				0					0		
Cesar Prieto	6 (.646)		9 (.906)	8 (.989)						6	4		10	1	1		2	1	1			2	2	5/4 v ERI
John Rhodes			1 (.400)	2 (.572)	11 (.549)	3 (.899)				4			4	3	1		4		1			1	1	4/9 @ HFD
Ramon Rodriguez				1 (2.333)	2 (.125)		4 (.393)	5 (.801)	2 (1.000)	1	1		2				0					0		
Noelberth Romero							1 (.000)	1 (.000)	4 (.464)	1			1				0					0		
Anthony Servideo						1 (.000)	1 (.500)	2 (.286)	1 (.000)				0				0					0		
Jacob Teter				1 (1.000)		2 (1.000)	4 (.125)	8 (.460)	1 (.500)	2			2				0					0		
Zach Watson	4 (.616)			5 (.596)	3 (1.326)	4 (.462)	1 (.500)		1 (1.250)	4			4	2	2		4	1	2			3		4/29 v RIC
Donta' Williams				3 (1.042)	3 (.154)	9 (.472)	2 (.619)	1 (.750)		1			1		1	1	2					0		
Team Totals										35	12	0	47	13	8	1	22	13	5	0	0	18	8 0	

FIELDING STATISTICS

Name Coby Mayo Cesar Prieto Noelberth Romero

	LF					CF							RF				
Name	G (GS A	ν E	Fld%	Name	G GS	S /	A E	E F	-Id%		Name	G	GS	A	E	
John Rhodes	10	10 1	0	1.000	Donta' Williams	12 12	2 () () 1	.000		Billy Cook	9	9	1	1	
Zach Watson	4	4 C	0	1.000	Zach Watson	11 10) '	1 '	1.	969		Heston Kjerstad	8	8	0	0	
Donta' Williams	3	3 0	0	1.000	Billy Cook	1 1	() () 1	.000		John Rhodes	4	4	0	0	
Shayne Fontana	3	3 1	0	1.000								Donta' Williams	1	1	0	0	
Heston Kjerstad	2	2 0	1	.750								Zach Watson	1	1	0	0	
Billy Cook	1	1 C	0	.000													-





		2		.001
1	1	2	1	.857
5	5	4	1	.944
6	6	1	3	.903
11	11	5	2	.968
G	63			FIU 70

Name	G	GS	DP	Е	Fld%
Jacob Teter	15	14	9	0	1.000
Heston Kjerstad	6	6	6	2	.962
Coby Mayo	2	2	1	0	1.000
Shayne Fontana	1	1	0	0	1.000

				C						
Name	G	GS	SB	CS	SB%	PB	E	Fld%	ERA	CI
Ramon Rodriguez	13	12	10	3	.769	1	1	.991	3.69	0
Randy Florentino	7	6	8	0	1.000	1	1	.984	6.53	0
Connor Pavolony	5	5	3	3	.500	1	0	1.000	2.51	0

BOWIE B	AYSOX	GAME N	IOTES

зB

G GS DP E Fld% 17 17 3 5 .881 5 5 1 0 1.000 1 1 0 0 1.000

BATTING INFORMATION

BILLY COOK

BILLY (LUU	K					DRAFT - 10	TH RD 202	1 (PE	
									· · ·	
		Last Five (lits (With		
Date	H-A		HR	K	BB	SB	Split	AVG	HR	K/BB
4-29 v RIC			0 1 1		0	Home	.159	1	3.1	
5-2 v ERI	0-3		0	3	0	0	Away	.107	0	3
5-3 v ERI	1-3		1	2	1	0	VLHP	.077	0	3.5
5-4 v ERI	2-4		0	1	1	0	VRHP	.153	1	3
5-5 v ERI	1-4	1 2	0	1	0	0	RISP	.125	0	1.7
					r Stats					
Yr	G		HR	RBI	OPS		R	K	BB	SB
2021	29	.263	6	29	.819	8 (20	41	9	10
2022	112	2 .221	15	65	.720) 21	49	139	34	25
2023	20	.139	1	6	.452	2 2	9	25	8	3
Career	16	1.219	22	100	.706	6 31	78	205	51	38
			Highs					Ad	v. Sta	ats
	н	RBI	HR		K	BB	SB	Pull%		31.9%
Season	2(1x)	3(1x)	1(1x)	3	(2x)	1(8x)	1(3x)	Oppo%)	36.2%
Season	Ś-4´	Ś-3´	Ś-3´	5	5-2´	Ś-4´	4-21 [´]	SwStr%	b	12.3%
Career	4(1x)	9(1x)	3(1x)	4((6x)	2(6x)	2(5x)	GB/FB		0.6
Galeel	9-4-21	9-4-21	9-4-21	5-2	1-22	8-27-22	8-31-22	Pit/PA		4
Streaks		Hitt	ing				On	-Base		
Active	+3	5/3-	· ·	4/11		+4	5/2-		4-14	
Longost	+4	4/8-4/13	4	1-18		+8	4/6-4/16		5-33	
Longest	-5	4/15-4/20	()-16		-3	4/23-4/25		0-12	
	(Quick Hit: 2	SB in 1	st 2G	of sea	son, only	one since			

Quick Htt 2 SB in 1st 2G of season, only one since Finished with the second-most triples, fourth-most stolen bases, and sixth most strikeouts across the Orioles' system in 2022. Also finished with the seventh-most extra-base hits, eighth-most home runs and RBI, and ninth-most doubles, all with the seventh-most games played across the system. // Had best month of the season in August, where he hit. 305 with five home runs, 21 RBI, seven stolen bases, and a 977 OPS. // Hit. 253 (5-for-19) with a double, four RBI and there stolen bases in postseason action with High-A Aberdeen. // Began 2021 season with seven games in the Florida Complex League before being promoted to Single-A Delmarva on August 17. Batted .258 for the Shorebirds across 22 games with six home runs, 25 RBI and seven steals. Had a historic three home run, nine RBI performance, which included two grand slams, for the Shorebirds on September 4, 2021, against the Carolina Mudcats. // Regular starter all four years at Pepperdine, where he finished ninth in program history with 26 home runs, including a conference-leading 17 as a senior in 2021. Had a three-home run performance on May 22 against BYU.

RANDY FLORENTINO

L/R | 5'11" | 182 LBS | 7/5/2000 MILB FREE AGENT - 2023

R/R | 6'1" | 200 LBS | 1/7/1999

	L	ast Five	Games				Sp	olits (With	BOW	/)
Date	H-AB	RBI	HR	K	BB	SB	Split	AÙG	HR	΄ Κ/BB
4-21 @ AL	T 1-3	0	0	0	0	0	Home	.000	0	1
4-25 v RIC	0-3	0	0	1	0	0	Away	.200	0	0
4-27 v RIC		0	0	1	1	0	VLHP	.000	0	00
4-29 v RIC		0	0	1	0	0	VRHP	.091	0	0.3
5-3 v ERI	0-2	0	0	0	2	0	RISP	.000	0	0.5
					r Stats					
Yr	G	AVG	HR	RBI	OP		R	K	BB	SB
2018	60	.309	6	35	1.00		48	51	53	8
2019	40	.243	2	21	.67		18	41	25	0
2021	52	.148	3	12	.49		19	54	20	2
2022	51	.242	4	25	.68		24	44	21	2
2023	8	.211	0	2	.664		2	3	3	0
Career	211	.239	15	95	.73	4 32	111	193	122	12
			Highs						lv. Sta	
	Н	RBI	ЪНR		K	BB	SB	Pull%		31.3%
Season	3(1x)	2(1x)	0(8x)		(3x)	2(1x)	0(8x)	Oppo%		37.5%
Couson	4-14	4-14	5-3		-29	5-3	5-3	SwStr%		6.3%
Career	3(9x)	4(1x)	2(1x)	4	(2x)	3(6x)	1(12x)	GB/FB		0.9
	4-14-23	6-9-18	6-9-18	9-	<u>3-22</u>	8-20-22	8-20-22	Pit/PA		3.4
Streaks		Hit	ting					-Base		
Active	-3	4/25-		0-7		+2	4/27-		0-5	
Longest	+1	4/21		1-3		+2	4/27-		0-5	
209001	-3	4/25-		0-7		-1	4/25		0-3	
				Quic	k Hit:					

Began 2023 in Single-A Delmarva, where he went 3-for-4 at the plate with a double and 2 RBI in a single game of action on 4/14. // Claimed by the Orloles' organization off waivers from the Texas Rangers' system on 12/7/22. // Spent all of 2022 at High-A Hickory, where he hit. 242 in 51 games with four home runs and 25 runs batted in. // Spent 2021 at Single-A Down East. Hit. 148 in 52 games, with just three home runs and 12 runs batted in. // The majority of his 2019 season was played with the AL Rangers, where he hit. 243 in 39 games, and was promoted to Short-A Spokane at the end of the season, where he only featured in one contest. // Was a DSL All-Star in 2018, when he hit. 309 in 60 games, with 29 of his 59 hits going for extra bases. // Signed by the Rangers as an international free agent in July of 2017 out of San Juan De La Manguana in the Dominican Republic.

HESTON KIERSTAD

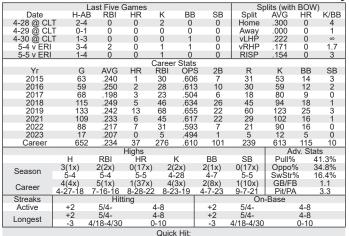
L/R | 6'3" | 205 LBS | 2/12/1999 DRAFT - 1CT PD

						DRAF	T = 15T KD 2	2020, #2 (OVR (AF	(KANSAS)
		Last Five C	Games				Sp	lits (With	1 BOW	/)
Date	H-AI	3 RBI	HR	K	BB	SB	Split	AÙG	HR	K/BB
4-29 v RIC			0	1	0	0	Home	.333	7	2.2
5-2 v ERI	1-5	0	0	1	0	0	Away	.214	1	1.6
5-3 v ERI	1-5		0	1	0	0	VLHP	.333	0	2
5-4 v ERI	2-5	3	1	0	0	0	VRHP	.284	8	2
5-5 v ERI	2-3	1	1	0	1	0	RISP	.176	0	3
			(r Stats					
Yr	G	AVG	HR	RBI	OPS		R	K	BB	SB
2022	65	.309	5	37	.851	17	45	64	29	1
2023	22	.294	8	14	1.059		18	16	8	3
Career	87	.305	13	51	.905	21	63	80	37	4
			Highs						dv. Sta	
	н	RBI	HR		K	BB	SB	Pull%	, 3	38.6%
Season	3(1x)	3(1x)	1(8x)	2	(3x)	2(1x)	1(3x)	Oppo?	6 2	28.6%
Season	4-13	5-4	5-5		-20	4-7´	4-16	SwStr		5.9%
Career	3(6x)	3(3x)	1(13x)	4	(1x)	2(6x)	1(4x)	GB/FE		1
-	4-13-23	5-4-23	5-5-23	7-2	28-22	4-7-23	4-16-23	Pit/PA	۱	3.7
Streaks		Hitt						-Base		
Active	+4	5/2-		5-18		+12	4/20-		14-46	
Longest	+4	5/2-		5-18		+12	4/20-		14-46	
Longest	-2	4/23-4/26		0-7		-1	4/18		0-4	
Qu	ick Hit: All	eight hom	e runs h	ave b	een so	lo. Four h	nave come	eleading	off	

Quick Hit: All eight home runs have been solo. Four have come leading off Enters 2023 as the No. 6 overall prospect in the Orioles' system, and the 80th overall prospect in baseball, per MLB.com // Went 12-for-27 (44 BA) for the Orioles in Spring Training, including hitting two home runs, in his spring training debut, finishing with a team-high three. // 2022 Arizona Fall League MVP, where he slashed 357/385/622 with five home runs, nine doubles and 17 RBI through 22 games for Scottsdale. // Was named an Organization All-Star for the Orioles after a successful 2022 campaign between Single-A Delmarva and High-A Aberdeen. Missed the first two months of 2022 with a hamstring injury sustained in Spring Training. Upcon activation on 6/10, hit 463 with a 1.201 OPS and 17 RBI for Delmarva in 22 games, before being promoted to Aberdeen on 7/13. Struggled to maintain torid offensive pace with the InoRifds but finished the regular season going 9-for-31 with four extra base hits before going 6-for-23 with six RBI in six, postseason contests. // Did not participate in game action each of his first two seasons with the organization, due to myocarditis. Did not make professional debut until two years and one day after his draft selection. // Selected second overall by the Orioles in 2020 out of Arkansas. Was a three-year starter for the Razotbacks, finishing with a career 343 BA, 421 OBF, 129 RBI and 37 HR (7th in school history). Honors in college include 2x All-SEC Second Team (2018, 2019). 2x Golden Spikes Watch List (2019, 2020), Preseason First Team All-American (2020), Freshman All-American and SEC Freshman of the Year (2018). Made College World Series twice with Razotbacks, including the Finals in 2018. // Selected in the 36th round of the 2017 MLB Draft by Seattle prior to deciding to play at Arkansas.

GILBERT LARA

R/R | 6'4" | 198 LBS | 10/30/1997 MILB FREE AGENT - 2023



UICK HIL: Signed by the Orioles in February as a minor league free agent after he elected to enter free agency from the Nationals' organization in November. // In total across two seasons for Double-A Harrisburg. 151 CP. 232 BA, 11 home runs. 24 doubles CA runs hatted in 140 strikeouts 25 walks. One stolen base, // 258 BA lifetime vs BQwie 2021 In High-A Wilmington. Hit 220 in 39 games before initial promotion to Double-A, where he hit 252 in 63 games with four home runs, 200 in 29 games before initial promotion to Double-A, where he hit 252 in 63 games with four home runs, 200 in 29 games before initial promotion to Double-A, where he hit 252 in 63 games with our home runs, 200 in 20 games before initial promotion to Double-A, where he hit 252 in 63 games with our home runs, 246 with a career best hit home runs and 49 RBI. Was then promoted to Class-A hattonals from the Brewers' organization on 83/116 as a part of the Gio Gonzalez trader. Toget Helena // Spent entries of 2017 in Single-A full season Wisconsin Javing only one game in 2017 for Rookie-level Helena // Spent entries of 2016 in Helena at the same level, hitting 250 in 59 games, // Organaly promoted to Helena // Spent entries of 2016 in Helena at the same level, hitting 250 in 59 games, // Organaly promoted to Helena season. // Spend entries of 2016 in Helena at the same level, hitting 250 in 59 games, // Organaly promoted to Helena season. // Spend entries of 2016 in Helena at the same level, hitting 250 in 59 games, // Organaly promoted to Helena season. // Singed by Nitwakee on 7/2/14 as an international free agent for a \$3.2 million signing bonus, which remains a record for Brewers international spending.

COBY	MAY	<i>(</i> 0		Drai	FT - 4T	н RD 2020	R/R 6'	5″ 215 LE Stonema		
		Last Five (Games				Sp	lits (With	BOW	/)
Date	H-A	B RBI	HR	Κ	BB	SB	Split	AÙG	HR	K/BB
4-29 v RIC	; 0-:	3 0	0	2	0	0	Home	.217	0	1.7
4-29 v RIC	: 1-2	2 0	0	1	1	0	Away	.276	3	1.2
5-2 v ERI	0-3	3 0	0	1	2	0	VLHÝ	.063	0	1.7
5-3 v ERI	0-4	4 0	0	1	1	0	VRHP	.288	3	1.4
5-4 v ERI	3-4	4 3	0	1	0	0	RISP	.167	0	1.6
			C	Career	Stats					
Yr	G	AVG	HR	RBI	OPS	5 2B	R	K	BB	SB
2021	53	.319	9	41	.981	1 14	46	40	29	11
2022	10	4 .247	19	69	.782	2 20	72	114	40	5
2023	22	.266	3	10	.877	78	14	21	13	0
Career	17	9.270	31	120	.851	1 42	132	175	82	16
			Highs					Ad	v. Sta	ts
	Н	RBI	HR	ł	<	BB	SB	Pull%	4	18.1%
Cassan	3(1x)	3(1x)	1(3x)	3(*	1x)	2(3x)	0(24x)	Oppo%	> 2	22.2%
Season	Ś-4 ´	Ś-4´	4 ` -19́	4-	26	Ś-2´	`5-4 ´	SwStr%	ъ́ 1	10.3%
Career	3(9x)	6(1x)	2(3x)	4(2	2x)	3(2x)	2(2x)	GB/FB		0.9
Career	5-4-23	9-15-22	5-19-22	9-8	-22	9-11-22	8-6-21	Pit/PA		4.1
Streaks		Hitt	ing		1		On	-Base		
Active	+2	5/4-		3-4		+7	4/23-		8-22	
Longest	+4	4/23-4/29	5	-13		+7	4/23-		8-22	
Longest	-3	4/11-4/13	0-1	4, 3K		-2	4/11-4/12	0	-9, 2K	
			Quick	Hit: 7	BB in	L8G				

Quick Hit: 7BB in L8G 5 for 18 with 3 doubles for the Orioles in 2023 Spring Training, including multiple balls with an exit velo above 100 mph – one of only two Orioles to do so on record this spring, "Enters 2023 season as the Ioth overall Orioles prospect and the No. 9 third base prospect in baseball, per ML8 Pipeline. / Finished 2022 tied for the third-most home runs across the Orioles' system, along with the sixth-most RBI and the eighth-most 2021 tied of the third-most for a start of the No. 9 third base prospect in baseball, per ML8 Pipeline. / Finished 2022 tied for the third-most home runs across the Orioles' system, along with the sixth-most RBI and the eighth-most 2021 tied of the third-most for a start of the No. 9 third base prospect in baseball percentage tas season. To errors were fifth-most in the featured in three games before being put on the IL on 7/11 through 8/9 due to back spasms. Had a career-high 6 RBI against Akron on 9/16. Jack Wo fils on the night, including a grand slam. / Regan the season with High-A berdeen, slashing 250.326/ 379 in 63 games with 13 home runs and 42 RBI. Hair of his fils (32 of 64) were for extra bases. / Spril time in 2021 between the FCL broles and Stinge-A Delmary. Earled promotion to Delmarya, finding his power swing with 14 XBH and 26 KBI ofta a 311 average. //Altended Majory Stoneman starting pitcher Jesus Luzardo. Mayo was originally committed to play at the University of Florida before signing. **LR 1 s'0'' 1175 tBSI 1 scroorea**

CECAD DDIETO

L/R | 5'9" | 175 LBS | 5/10/1999

CESAR	K PRI						INTERNAT	IONAL FRE	E AGE	NT - 2022
	L	_ast Five (Games				Sp	lits (With	BOW	/)
Date	H-AE	3 RBI	HR	K E	3B	SB	Split	AÙG	HR	΄ Κ/BB
4-29 v RIC	0-4	0	0	0 0		0	Home	.305	2	0.7
5-2 v ERI	1-4	0	0		0	0	Away	.455	0	0.6
5-3 v ERI	1-4	0	0	0	1	0	VLHĎ	.190	0	1
5-4 v ERI	2-5	2	1	0	0	0	VRHP	.408	2	0.6
5-5 v ERI	2-3	0	0	0	1	0	RISP	.316	1	2
				areer Sta						
Yr	G	AVG	HR	RBI O	PS	2B	R	K	BB	SB
2022	115	.273	11	57 .7	'18	28	57	74	20	5
2023	23	.359	2	9.8	377	4	13	5	7	3
Career	138	.287	13	66 .7	'45	32	70	79	27	8
			Highs					Ac	lv. Sta	ts
	Н	RBI	HR	K		BB	SB	Pull%	4	14.8%
Season	3(4x)	3(1x)	1(2x)	1(5x)		2(1x)	1(3x)	Oppo%	6 3	35.6%
Season	4-23	4-7´	Ś-4´	4-26		4-19	4-25	SwStr%	6	5.9%
Career	4(2x)	5(1x)	2(1x)	2(15x)		2(2x)	1(8x)	GB/FE	3	1.9
Galeel	6-30-22	6-29-22	4-22-22	9-15-22	2 4	-19-23	4-25-23	Pit/PA		3.2
Streaks		Hitt	ing				On	-Base		
Active	+4	5/2-		16		+4	5/2-		6-16	
Longoot	+11	4/7-4/20				+11	4/7-4/20	20	-45, H	IR
Longest	-1	4/27	0	-4		-1	4/27		0-4	
							e			

Quick Hit: Had B2B 3H games in 2nd and 3rd game of the season, 4 total Quick Hit: Had B2B 3H games in 2nd and 3rd game of the season, 4 total Enters the 2023 season as the No. 18 overall prospect in the Orioles' system, per NLB Pipeline. // 2023 NRI -3-for-14 in game action. // Hit .189 in 10 games for Scottsdale in the 2022 Arizong Fail League, with five of his ten hits being for extra bases. // Tenth in Orioles system in overall average and filtin in doubles. // 20 doubles for Bowie was third-highest total on Bayson in 2007 // Hit.221 overall vs LHP and .285 vs RHP. // Spent nine days Opened the year with High-Aberdeen, and slashed 340/ 361/ 061 in September, but maintained stars games. Finished his stint in High-A werd and slashed 340/ 361/ 061 in September, but maintained starsed your games. Finished his stint in High-A werdeen, and this treak. Upon promotion, saw his average drop each of his four months in Bowie starting in June, going from .261 to hitting .163 in September, but maintained stared your four seasons in the Cuban National Series, the primary professional league in the country. He played most of his career with Elefantes de Cuban National Series, the primary professional league in the country. He played most of his defecting on the 2020 of the potter box and by games. He was amid a league-record 44-game hitting streak with 11 home runs and 93 fruns driven in over 15 / games. He was amid a league hear of the foreign career with Beante hitting streak weferching on the 2020 of the potter box and y league hear mid a league hitting league hear hear the bared by a basebal Qualifiers. // Upon arriving in the United States, trained with 10-year MLB vet Andres Blanco de a fielding coach.

BATTING INFORMATION

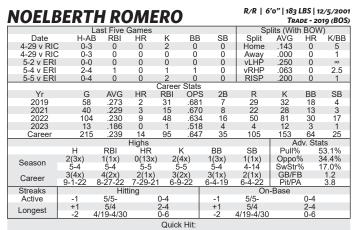
RAMON RODRIGUEZ

		Last Five (Games				Sp	lits (With	1 BOW	/)
Date	H-A		HR	K	BB	SB	Split	AVG	HR	K/BB
4-26 v RIC			0	0	1	0	Home	.269	0	0.5
4-29 v RIC			0			0	Away	.214	0	0
5-2 v ERI	2-4		0	0	0	0	VLHP	.455	0	0.3
5-4 v ERI	0-5		0	0	0	0	VRHP	.172	0	0.6
5-5 v ERI	3-3	3 0	0	0	1	0	RISP	.167	0	0
					r Stats					
Yr	G		HR	RBI	OPS		R	K	BB	SB
2016	1	.000	0	0	.000		0	0	0	0
2017	32		2	24	.837	' 8	17	17	10	0
2018	70		1	26	.582	2 9	22	30	22	0
2019	36		3	16	.791		11	25	12	0
2021	54	.253	5	29	.688	3 10	20	39	13	0
2022	63		3	27	.676		26	27	15	7
2023	14		0	2	.675		1	4	8	1
Career	27		14	124	.689	9 43	97	142	80	8
			Highs						dv. Sta	
	Н	RBI	THR		K	BB	SB	Pull%		24.3%
Season	3(1x)	1(2x)	0(14x)	2((1x)	2(2x)	1(1x)	Oppo?		3.2%
Jeason	5-5	Ś-2´	5-5		-14	4-16	4-25	SwStr		7.1%
Career	4(1x)	4(3x)	2(1x)		(2x)	3(2x)	2(1x)	GB/FE		1.5
	7-2-18	7-9-22	7-24-2	1 9-3	3-21	7-26-18	5-10-22	Pit/PA	۱	3.7
Streaks		Hitt						-Base		
Active	+1	5/5-		3-3		+1	5/5-		3-3	
Longest	+2	4/25-4/26		2-4		+4	4/25-5/3		4-10	
Longest	-3	4/14-4/16		0-7		-1	5/4		0-5	
				Quic	k Hit:					

R/R | 6'0" | 210 LBS | 10/30/1998

MILB FA - 2021

Curick Hit: Stats overall for the Baysox: 5-for-24, 3 doubles, RBI // 2023 Spring Training NRI – 1-for-3 at the plate in Grapefruit League action. // Participated in the Puerto Rican Winter League for the second straight season in 2022-23. Hit 148 in 26 games en route to a league championship with Indios de Mayaguez. // Had a brief stint in Triple-A Norfolk in the beginning of September, going 10-for-17 with a home run and 6 RBI in five games, but ended 2022 with a two-game came on Bowie, where he hit a pair of doubles in seven at-bats. Began the season with High-A Aberdeen, slashing. 257/320/361 in 31 games, hitting one home run and colleng 13 RBI. // Spent 2021 mostly split between Low-A Delmava and High-A Aberdeen but made three separate two-game stints with Bowie in July, August, and September, going a combined 3-for-17 with a double and an RBI. // Originally drafted by the Los Angeles Dodgers in the 30th round of the 2016 draft from the Puerto Rico Basebal/Academy, the same academy as Carlos Correa. // Has not played in more than 70 games in a single season in his career.



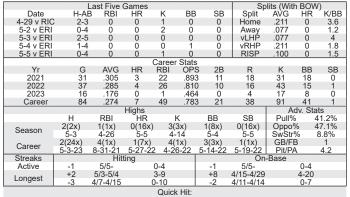
Began 2023 season with High-A Aberdeen. Went 6-for-23 (261) with three doubles and a stolen base through six games. // Spent all of 2022 at Single-A Delmarva. Hit. 309 against left-handed pitching in 2022 (17-for-55). Played across the infield with five starts at first base, 29 starts at second base, 14 starts at shortstop, and 43 starts at third base. However, his 12 errors were second-most on Shorebirds. // Injured at the end of the 2021 season playing for the FCC Droiles, ending his season on 97. // Was acquired by Batimore in July of 2019 alongside OF Eli Prado when the Orioles sent RHP Andrew Cashner to the Boston Red Sox. Split time in 2019 between the Dominican Summer League teams for both the Orioles and Red Sox organizations. // Signed by the Red Sox in July of 2018 as an international free agent out of Caracas, Venezuela

ANTH	ΟΝΥ	SER	VID	EO			L/R 5' Draft - 3	'10" 175 RD RD 202		
		ast Five	Games				Sp	lits (With	n BOW	()
Date	H-AE	B RBI	HR	К	BB	SB	Split	AÙG	HR	K/BB
4-25 v RIC	: 1-4	0	0	3	0	0	Home	.118	0	00
4-27 v RIC	0-4	0	Ó	3	0	Ó	VLHP	.250	0	00
4-29 v RIC	0-2	0	0	0	0	0	VRHP	.077	0	00
4-29 v RIC	0-3	0	Ó	3	0	Ó	RISP	.000	0	00
5-3 v ERI	1-4	0	0	2	0	0				
			(Caree	r Stats	\$	÷			
Yr	G	AVG	HR	RBI	OP	S 2B	R	K	BB	SB
2021	20	.246	0	7	.80	0 4	24	26	28	4
2022	24	.123	1	5	.45	9 1	6	33	16	0
2023	15	.137	1	3	.52	91	10	28	12	0
Career	59	.168	2	15	.599	96	40	87	56	4
			Highs					Ac	dv. Sta	ts
	Н	RBI	HR		K	BB	SB	Pull%	5	2.2%
Season	2(1x)	2(1x)	1(1x)	5(1x)	3(1x)	0(30x)	Oppo%	6 2	21.7%
Season	4-21 [´]	4-21´	4-21 [´]	8	-18	6-11	5-3	SwStr	% 1	0.8%
Career	3(1x)	3(1x)	1(2x)		1x)	3(3x)	1(4x)	GB/FE	3	2
Galeel	5-23-21	5-23-21	4-21-23	8-1	8-22	6-11-22	5-23-21	Pit/PA	۱.	4.6
Streaks			ting					-Base		
Active	+1	5/3-	- ·	1-4		+1	5/3-		1-4	
Longest	+1	4/25		1-4		+1	4/25		1-4	
Longest	-1	4/27	()-4		-1	4/27		0-4	
				Quic	k Hit:					

Began season in Single-A Delmarva. // Last season, was promoted to Delmarva on 6/21/22 but was placed on injured list after just nine Single-A games on 7/16 with a groin strain. Activated on 8/9 but spent remainder of season with FCL Croices. // Spent all of 2021 with Single-A Delmarva but was limited to 20 games after being placed on the 7-day injured list on 6/5 and transferred to the 60-day injured list on 7/28 after being season with Sis season. // Drafted by the Orioles out of 00e Miss, where he was two-year collegiate teammates with Baysox pitcher Houston Roth. 2020 Second Team All-American after ranking top-10 nationally with 24 walks (2nd) and a. 575 on-base percentage (9th). 2018 SEC All-Freshman Team selection. // Played on 2019 Hyannis Harbor Hawks in the Cape Cod Collegiate Summer League with fellow Orioles prospect Jordan Westburg. // Grandfather, Curt Blefary, had 8-year NLB career that included a 1965 AL Rookie of the Year award and 1966 World Series championship with the Baltimore Orioles.

JACOB TETER


L/L | 6'6" | 225 LBS | 2/26/1999 DRAFT 13TH RD 2021 (FLORIDA SOUTHERN)



Dealt with injuries in the second half of 2022 that halted his production. Hit .308 in the month of May with three home runs, six doubles, and 17 runs batted in, but only registered 12 at-bats the remainder of the season. Placed on the injured list June 21, before being briefly removed, then reinstated on July 3 for the remainder of the season. If Began 2021 playing seven games for the FCL Orloles before promotion to Single-A Delmarva, where he slashed .316/.420/.516 across 24 games, with three home runs and 20 runs batted in .// Started all four years at Division II Florida Southerm, where he finished third in program history with 33 home runs, despite having two seasons shortened due to the COVID-19 pandemic (146 GP).

ZACH WATSON

R/R | 6'0" | 160 LBS | 6/25/1997

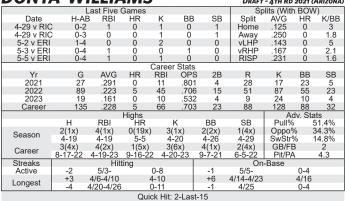


Quick Hit: 34% K Rate in 2022, 22% so far in 2023

Quick Hit: 34% K Rate in 2022, 22% so far in 2023 Second-most strikeouts on the Baysox and the eighth-most across the Orioles' system in 2022. // Hit a season-high. 290 in the month of September to close the season and hit. 269 with a .333 OEP against left-handed pliching, versus a .186 average and .235 OEP vs right-handers. // Had a brief IL stimt in late Maylearly June and a brief developmental list stimt from 8/17-8/30. Went on an 0-for-21 skid from 5/3 to 5/13 with the first three legs, including an RBI triple in the tenth inning of a Bowle loss, and hit a solo home run of his first at bat of the following game on 5/15. // Listed as the best defensive outfielder in the Orioles organization entering 2022. // 21 home runs in 2021 ranked fourth in the Orioles system, behind only Kyle Stowers, Adley Rutschman, and Patrick Dorrian. Despite the high home run number, his .768 OFS was only good for 39th in the organization. // When combined with his 24 stolen bases, Watson was the only player in the system with a 20-20 season in 2021, and the first since DJ Stewart in 2017. // First selected by Boston in the 40th round of the 2018 draft but elected not to sign. // Played 49 games in Bowie, 56 in Aberdeen. In 2019, played 16 games in Delmarva, 20 in Aberdeen. // Two-time ABCA Gold Glove Team and SEC All-Defensive Team (2018, 2019) at LSU. Also was named to 2017 College World Series All-Tournament Team, as he went 9-for-26 (.346) with LSU losing in the Finals to Florida. // Played infield before arriving at LSU and was heralded as the fastest player in the state of Louisiana in high school.

DONTA' WILLIAMS

L/L | 5'10" | 185 LBS | 6/30/1999 DRAFT - 4TH RD 2021 (ARIZONA)



Fifth-most steals across the Orioles' system in 2022. If Promoted to Bowie on September 16 from High-A Aberdeen. Homered to right-center field on the very first pitch he saw in Double-A and drew a season-high three walks in the same game. Also doubled the final game of the regular season. Spent his first 86 games with High-A Aberdeen, slashing. 222(349):342 with four home runs and 42 RBI. Also stole 23 bases in 28 attempts. If Appeared in 21 games with Single-A Deimarva in his draft year, slashing 286(343):364 / Three-year starter at the University of Arizona, named an ABCA First Team All-American in his final season after hitting. 342 in 62 games with eight home runs and 49 RBI, while also drawing 50 walks and striking out only 40 times. Two-time Pac-12 All-Defensive Team (2019, 2021).

ELLANEOUS STATISTICS SPLIT RECORDS SINGLE-GAME HIGHS - TEAM

	SPLIT RECORD)S			SINGLE-GAME HIGH	s - Tean	1																	
		Ovr	Home	Away			Bow	/ie						Op	ponent					Tea	ms Co	ombir	ned	
	<3R Scored	2-8	2-5	0-3			at PGS		Away			at	PGS			Awa	ay		at	PGS			Awa	ay
	3-9R Scored	4-8	1-6	3-2	Runs	12 (*	1x 5-04 vERI)	9 (1x 4-19 v	ALT)	1	12 (1x !	5-03 v	(ERI)	8	(1x 4-2	1 vALT)	1	19 (1x క	5-03 vEl	RI)	12	(1x 4-1	9 vALT)
	>9R Scored	1-0	1-0	0-0	Hits	16 (*	1x 5-04 vERI)	9 (4x 4-20 v/	ALT)	1	13 (1x 4	4-26 v	(RIC)	11	(1x 4-2	1 vALT) 2	23 (1x క	5-04 vEI	RI)	17 ((1x 4-0	8 vHFD)
	<10 Hits	6-15	3-10	3-5	Fewest Hits	4 (2	x 4-29 vRIC)	3 (1x 4-18 v/	ALT)		1 (1x 4	-29 vl	RIC)	5	(3x 4-2) vALT)		6 (1x 4	-29 vRI	C)	8 (1x 4-1	3 vALT)
	≥10 Hits	1-1	1-1	0-0	Doubles	5 (1	x 5-04 vERI)	2 (3x 4-19 v/	ALT)		5 (1x 4	-26 vl	RIC)	3 (1x 4-07	VHFD)	7 (1x 5	-04 vEF	RI)	4 (2x 4-08	8 vHFD)
SE	W/o a HR	2-7		0-3	Triples	1 (2	x 5-02 vERI)		8x 4-23 v/			1 (4x 4	-29 vl	RIC)	1	(2x 4-2	1 vALT)		1 (6x 5	-02 vEF	RI)			1 vALT)
OFFENSE	With a HR	5-9	2-7	3-2	Home Runs	2 (3	x 5-04 vERI)	2 (1x 4-19 v/	ALT)		4 (1x 5	-03 v	ERI)	3	(1x 4-2	3 vALT)		5 (2x 5	-03 vEF	RI)	3 (1x 4-2	3 vALT)
Ē	<10 Strikeouts		3-6	3-3	GIDP		x 5-05 vERI)		4x 4-23 v/			2 (2x 5				(4x 4-2			3 (1x 5	-05 vEF	RI)			1 vALT)
ō	≥10 Strikeouts	1-7	1-5	0-2	K, Batters	14 (2	2x 4-27 vRIC)	11	(2x 4-20 v	ALT)) 1	13 (2x !	5-02 v	/ERI)	11	(1x 4-0	8 vHFD) 2	23 (4x క	5-02 vEI	RI)	22	(1x 4-0	8 vHFD)
BOWIE	<5 Walks	5-13	4-8	1-5	Fewest K, Batters	4 (1	x 5-04 vERI)	3 (1x 4-23 v/	ALT)		6 (2x 5	-04 v	ERI)	5	(1x 4-2) vALT)	1	10 (1x క	5-04 vEI	RI)	9 (1x 4-2	3 vALT)
Š	≥5 Walks	2-3	0-3	2-0	BB, Batters		x 5-03 vERI)	10	(1x 4-19 v	ALT)		6 (1x 5			7 (1x 4-08	VHFD) '	11 (1x §	5-03 vEF	RI)			9 vALT)
BC	W/o a SB	2-10		0-3	Fewest BB, Batters		x 4-29 vRIC)	,	1x 4-08 vł			1 (2x 4-				(1x 4-2			,	-11 vAK	/	,		1 vALT)
	With a SB	5-6	2-4	3-2	HBP		x 5-04 vERI)	· ·	1x 4-06 vł			1 (4x 5				(3x 4-2			· ·	-04 vEF	/			8 vHFD)
	W/o an E		1-4	1-1	Stolen Bases		x 4-25 vRIC)	,	1x 4-07 vł			2 (2x 5				(1x 4-2			,	-25 vRI	/			1 vALT)
	With an E	5-11		2-4	Caught Stealing		x 4-25 vRIC)	,	3x 4-19 v/			1 (1x 5				1x 4-07			· ·	-25 vRI	/	,		9 vALT)
	<3R Scored	4-1	3-0	1-1	Errors	5 (1	x 4-27 vRIC)	3 (1x 4-20 v/	ALT)		3 (2x 5	5-02 v	ERI)	1	(4x 4-2	3 vALT)		5 (2x 4	-29 vRI	C)	3 (1x 4-2) vALT)
			1-10	2-4	Longest Hit Streaks																			
	>9R Scored	0-1	0-1	0-0					RUNS B		NING													
OFFENSE	<10 Hits	7-11		3-4	G PLAYER	DATES	STATS		_		-													
5	≥10 Hits		0-4	0-1	11 Cesar Prieto	4/7-4/20	20-45/1 HR/7 R		Inning	1:		2nd	3r		4th	5th	6t		7th	8th	9t		10th	Total
	W/o a HR	4-3		2-3	6 Zach Watson	4/18-4/25	9-23/1 HR/7 RI	BI	Opp	9		7	12		15	17	8		24	12	5		3	109
		3-13		1-2					Bowie Diff		3 4	8	8		<u>13</u> -2	-13	19		10 -14	14	-2		-3	92
2	<10 Strikeouts		1-6	2-3					Dili	-	+		-4	+	-2	-13	- 1		-14	2	-2	2	-3	-17
H	≥10 Strikeouts		3-5	1-2					-															
õ	<5 Walks	6-10		2-2					STATIST	ics	вү Мо	олтн												
OPPONENT	≥5 Walks		0-3	1-3						G	AVG	OPS	R	HR	КВ	B SB	Rec	Sv/O	ERA	WHIP	К	BB	HR	SB BAA
0	W/o a SB	2-8		1-1	LONGEST SCORELESS ST	REAKS			Overall	23	.226				190 8		7-16	4/7	3.98	1.30		90		21 .227
	With a SB	5-8		2-4	IP PLAYER	DATE	S STATS		APR	19	.213	.637	67	14	162 6	8 19	6-13	4/7	3.43		171	73	20	18 .216
	W/a an E	1-8 6-8	0-5	1-3	13.0 Chayce McDermo	ott 4/6-4/	18 4H. 7BB. 17	κ	MAY	4	.282	.802		4	28 1		1-3	0/0	6.50	1.56		17	8	3 .271
~	With an E		4-6 3-4	2-2 2-2					JUN/22		.253				231 9			8/13	4.74	1.33		76		11 .262
COMBINED	Outhit Opp Outhit by Opp	5-6		2-2					JUL/22 AUG/22		.247 .265	.778			213 8 267 11		15-8	8/10 9/14	3.21 4.16	1.13 1.27	226 251	60		17 .220 22 .226
N.	3R Games	0-2	0-7	1-3 0-0					SEP/22		.205	.790		32 18			6-10	9/14 3/6	4.10		155			12 .242
MB	2R Games	1-4	0-2	1-0						10	.210	.002	10	10			10 10	0,0	4.40	1.21	100	40	- 1	12 .272
0		2-4	0-4 2-1	0-3										-		-								
U U	1R Games	Z-4	∠-1	0-3										S	INGLE-	GAME	HIGHS	- IND	IVIDU	ALS				

Comeback Wins in Last Two In	ININGS	Shutouts					Stat	Player	Date	Орр
DATE OPP DOWN FINAL	HOW	DATE OPP W/L FINAL	PITCHERS (V	VP BOLD)		Hits	3 (8x)	Ramon Rodriguez	5/5	ERI
	11011	4/6 HFD W/1 8-0	Armbruester.	McDermott		2B	2 (2x)	Zach Watson	5/3	ERI
			,			3B	1 (2x)	Heston Kjerstad	5/2	ERI
		4/29 RIC W/2 1-0	Povich, Give	ens, Elliott		HR	1 (18x)	Heston Kjerstad	5/5	ERI
						BB	2 (12x)	Randy Florentino	5/3	ERI
						K	4 (2x)	John Rhodes	4/21	ALT
						SB	1 (19x)	Donta' Williams	4/29	RIC
						R	3 (2x)	Cesar Prieto	4/19	ALT
						RBI	4 (1x)	Donta' Williams	4/19	ALT
						TB	7 (2x)	Heston Kjerstad	4/26	RIC
BLOWN GAMES IN LAST TWO INNI	NGS	Walk-OFF Plays					Stat	Player	Date	Орр
DATE OPP LED FINAL	HOW	DATE OPP W/L FINAL	Batter/Run	Pitcher	Play	IP	6.0 (1x)	Garrett Stallings	4/16	AKR
	-					BB	3 (6x)	Carlos Tavera	4/26	RIC
4/8 HFD 5-3/M8 6-5/10 2 UEF	R in 8th, Walk-Off Loss in 10	4/8 HFD L/1 6-5/10	Palma/Goodman	Elliott	1B	K	10 (1x)	Cade Povich	4/29	RIC
		4/23 ALT L/2 5-4	Sanchez/Macias	Strowd	SF8	HR	2 (5x)	Carlos Tavera	5/3	ERI

Justin Armbruester

Cade Povich

Stat Opp Date

RIC 4/29

RIC 4/26

5/4

5/5

ERI

ERI

Pitches

Strikes 56 (1x)

Largest Crowd 9172

Longest Game 2:54

89 (1x)

THE LAST TIME IT HAPPENED

Baysox Complete Game (9 innings)	Michael Baumann vs. RIC, 8/14/19	Opponent's Three Home Run Game	Dylan Cozens (REA), 8/3/16
Opponent's Complete Game (9 innings)	Sean Brady (ALT), 8/23/19	Baysox Back-to-Back Home Runs	Maverick Handley (Solo) and Chris Givin vs. RIC 9/9/2
Baysox CG Shutout	Michael Baumann vs. RIC, 8/14/19	Opponent's Back-to-Back Home Runs	Elehuris Montero and Coco Montes vs. HFD, 7/25/21
Opponent's CG Shutout	Chance Kirby (ERI), 5/27/22 (5 Innings)	Baysox Back-to-Back-to-Back Home Runs	Hudson Haskin (GS), Shayne Fontana, and Dylan Harris vs. AKR, 4/19/22
Both teams score 10+, Game	6/2/22 @ ALT (L, 13-12)	Baysox Walk-Off Home Run	Colton Cowser vs. Altoona, 8/28/22
Baysox No-Hitter	Michael Baumann vs. Harrisburg, 7/16/19	Opponent's Walk-Off Home Run	Logan O'Hoppe @ REA, 5/15/22
Opponent's No-Hitter	Jimmy Journell (New Haven), 9/2/01 - G1	Baysox Leadoff Home Run	Connor Norby @ AKR, 9/14/22
Baysox No-Hitter, Combined	Garrett Stallings, Morgan McSweeney, 5/8/22 G1 vs. HBG	Opponent's Leadoff Home Run	Ismael Munguia (RIC), 4/27/23
Opponent's No-Hitter, Combined	L. Severino, S. Semple, R. Marinaccio @ SOM, 8/8/21	Baysox Pinch Hit Home Run	Malquin Canelo @ RIC, 7/30/21
Baysox CG One-Hitter	Brandon Erbe vs. HBG, 9/5/09 - G1	Opponent's Pinch Hit Home Run	Kevin Mahar (REA), 6/24/10
Opponent's CG One-Hitter	Mitch Keller (ALT), 9/7/17	Baysox Five-Hit Game	Cedric Mullins @ HBG, 9/7/19 (WDCS Game 4)
Baysox CG Two-Hitter	Terry Doyle @ AKR, 7/3/15	Opponent's Five-Hit Game	Joey Terdoslavich (BNG), 7/25/18
Opponent's CG Two-Hitter	Chance Kirby (ERI), 5/27/22 (5 Innings)	Baysox Triple Play	vs. HBG, 6/29/00 (7th)
Baysox Hit for the Cycle	Cedric Mullins @ HBG, 9/7/19 (WDCS Game 4)	Opponent's Triple Play	AKR, 7/3/09 (4th)
Opponent's Hit for the Cycle	Josh Satin (BNG), 6/24/11	Doubleheader Sweep, Home	vs. AKR, 7/15/22
Baysox Grand Slam	Cesar Prieto vs. RIC 6/29/22	Doubleheader Sweep, Road	@ HBG, 9/8/21
Opponent's Grand Slam	Jordan Groshans vs. New Hampshire, 6/25/21	Six-Game Sweep, Home	vs. REA, 5/11 - 5/16/21
Baysox Two Home Run Game	Connor Norby at ERI 8/30/22	Six-Game Sweep, Road	@ HBG 8/2 - 8/7/22
Opponent's Two Home Run Game	Julio Rodriguez (ERI), 5/3/23	Opponent Six-Game Sweep, Home	None
Baysox Three Home Run Game	Hudson Haskin vs. RIC 4/10/22	Opponent Six-Game Sweep, Road	None

TEAM INFORMATION

TRANSACTIONS

#	Date	First Half Transactions	#	Date	Second Half Transactions
1	4/14	Add RHP Kyle Bradish (Major League Rehab Assignment) Add RHP Kyle Bradish (Major League Rehab Assignment) Add CR Zandy Florentino from Single-A Delmarva Remove C Connor Pavolory (Injured List) Add INF Noelberth Romeo from High-A Aberdeen Remove O Change Fontana to Trojle-A Norfolk Remove RHP Kyle Bradish (Rehab Returned to Baltimore Orioles) Remove RHP Aryle Bradish (Rehab Returned to Baltimore Orioles) Remove RHP Artonio Velez (Development List) Add RHP Myndia Grwen Kilgric League Rehab Assignment) Add RHP Dillon Tate (Major League Rehab Assignment) Add INF Oilber A Norfolk Remove OF John Rhodes (Injure A List)			
23	4/16	Remove C Connor Pavolony (Injured List)			
4	4/18 4/18	Add INF Noelberth Romero from High-A Aberdeen			
5	4/19	Remove RHP Kyle Bradish (Rehab Returned to Baltimore Orioles)			
7	4/24 4/24	Remove INF Gilbert Lara to Triple-A Norfolk Add INF Anthony Servideo from Single-A Delmarva			
8	4/25	Remove LHP Antonio Velez (Development List)			
10 11	4/25 4/27	Add RHP Wandisson Chanes from the Development List Add RHP Mychal Givens (Major League Rehab Assignment)			
12	4/27	Add RHP Dillon Tate (Major League Rehab Assignment)			
13 14	5/4	Remove OF John Rhodes (Injured List)			

Award Winners

- 1				
	PLAYER	AWARD	DATE	STATS
	Cade Povich	EL Pitcher OTW	4/24	5.0 IP, 1 H, 0 R / 2 BB / 10 K
	Heston Kjerstad	BAL MiLB Player OTM	April	.284/.392/.612/

EJECTIONS														
DATE	PERSONNEL	UMPIRE	REASON											
4/21	Zach Watson	Willie Traynor	Arguing Called Strike Three											
4/21	Kyle Moore	Willie Traynor	Arguing Watson Ejection											
4/23	Kyle Moore	Willie Traynor	Arguing Out Call at First Base											

COACHING STAFF

Manager - Kyle Moore

2023 will be Kyle Moore's second season as the manager of the Baysox, and his 14th within the Orioles' organization. After leading Bowie to a division-best 14-28 through the back half of last season, Moore continues to display consistency at the heim of recent successful teams throughout the Orioles sys-tem. Moore led Class-A Delmarva to a minor league-best 90 wins as manager in 2019. The Shorebirds were named MiLB.com's Team of the Year and Moore won South Atlanic Manager of the Year honors. Moore's career managerial record sits at 254-216 (.540) entering the 2023 season. Prior to his managerial career, Moore also spent three seasons as a player/coach in the Orioles managerial career, Moore also spent three seasons as a player/coach in the Orioles system (2013 Frederick Keys, 2014 Bowie Baysox, 2015 Delmarva Shorebirds). He then took a position as the Shorebirds hitting coach in 2016, before joining the Keys in the same role in 2017. Moore played collegiately at Alabama, before signing with Battimore as an undrafted free agent in 2010. He currently resides in Sarasota alongside his wife Whitney, and his two daughters, Madilyn and Cameron.

Hitting Coach - Sherman Johnson

Sherman Johnson makes his coaching debut, as he joins the Baysox staff as the hitting coach in 2023. Johnson had a brief stint in the major leagues with the Los Angeles Angels back in 2018 and spent parts of nine minor league seasons across the Angels, Reds and Minnesota Twins organizations. Johnson's Japking career most recently landed him in independent ball this past season with the Kane County Cougars. Johnson as Japked two seasons collegiately at Florida State.

Pitching Coach - Forrest Herrmann

Priching Coach - Forrest Herrmann Forrest Hermann joins the Bowie Baysox coaching staff in his second season with the Orioles organization. He served as the pitch-ing coach of the Aberdeen IronBirds during the 2022 season, helping Aberdeen clinch a first-half division title and make it all the way to game three of the South Atlantic League Championship Series. Hermann guided one of the best staffs in the SAL last season, which led the league in strikeouts. Prior to joining the Orioles organization, Hermann spent two seasons as a pitching coach within the Cincinnati Reds organization, Hermann also served as a pitching strategist in 2019 for the Seattle Mariners organization at their facility in Peoria. Hermann also worked with current Orioles left-hander John Means at P3 Premier Pitching Performance center in Missouri. He pitched for three seasons at the University of Evansville prior to his coaching career.

Fundamentals Coach - Tim DeJohn

Tim DeJohn returns to the Baysox in 2023 for a second season as Fundamentals coach. However, DeJohn also received a promotion this season and will also serve as the Minor League Infield Coordinator at all levels. DeJohn has been a part of the Orioles' staff since November 2019. Prior to joining the organization, DeJohn had an extensive background in the college ranks. He served as an assistant coach at the University of Memphis between 2017 and 2019 and was an assistant at the University of Hartford the two seasons prior. DeJohn played at Western Connecticut State from 2003-2008.

Development Coach - Ryan Goll

Ryan Goll, much like pitching coach Forrest Hermann, is making a jump from High-A in 2023. Goll serves as the Baysox develo-other filling the same role for Aberdean last season. Goll has also been promoted to Offseason Camp Coordinator entering 2023. Goll first served as a Player Development Intern for the Orioles organization in 2020, before joining the minor league staff full-time n 2021. Goll attended the University of Minnesota, where he began as a bullpen catcher and Head Student Manager from 2015-2018, before moving on to be a Student Undergraduate Assistant Coach in September of 2018.

161 IN 2022

GAME-BY-GAME

Date	Time	Орр	Final	WP	LP	SV	Rec	TOG	Att S	tk .50	0 PI	c GB	Note	Date	Time	Орр	Final	WP	LP	SV	Rec	TOG	Att :	Stk .500 F	Plc GB No
4/6	7:10	@HFD	W/8-0	Armbruester	Williams	McDermott		2:37						6/28		SOM									
4/7			W/5-3	Lucas	Quezada	Hoffman	2-0	2:50	4413 +	2 +2	2 1	+1.0		6/29	6:35	SOM									
			L/6-5	Kitchen	Elliott			2:49					10^	6/30	7:05	SOM									
4/11 4/12		AKR AKR	L/7-4 W/2-1	Daniels McDermott	Velez Leftwich	Smith Hoffman		2:31 2:04						7/1		SOM									
	6:35	AKR	L/3-2	Williams	Armbruester	Sharpe		2:36						7/2	6:35 6:05	SOM SOM									
4/14	7:05	AKR	L/7-5	Hanner	Bradish	Smith	3-4	2:36	3885 -	2 -1	T	4 1.0		7/4		@RIC									
4/15	6:35	AKR	W/6-2	Povich	Stanley		4-4	2:33	4271 +	1 0	T	2 1.0			6:35	@RIC									
	1:05	AKR	L/4-2	Hanner	Hoffman	Smith	4-5					5 1.0	10	7/6	6:35	@RIC									
4/18		-	L/6-1 W/9-3	Nicolas Gillispie	McDermott Meis		4-6 5-6	2:06 2:35						7/7	6:35	@RIC									
4/20		@ALT	L/2-1	MacGregor	Loeprich	Toribio		2:19						7/8		@RIC									
4/21	6:00	@ALT	L/8-1	Junker	Povich		5-8	2:25	4091 -	2 -3	6	3.5			1:35	@RIC									
4/22	4:00	@ALT											PPD	7/14 7/15		AKR AKR									
4/23		@ALT	L/5-4	Thomas	Strowd			2:21					^	7/16		AKR									
4/25	6:35	RIC RIC	L/4-2 L/9-3	Sanchez Frisbee	Burch Gillispie	Burgos		2:20 2:54						7/18	6:35	HBG									
	6:35	RIC	L/7-2	Rodriguez	Tate			2:28						7/19	6:35	HBG									
4/28	7:05	RIC											PPD	7/20	6:35	HBG									
4/29	5:35	RIC	W/1-0	Povich	Teng	Elliott		1:33						7/21		HBG									
	5:40	RIC	L/6-4	Sanchez	Stallings	Miller	6-13	2:08	9172 -	1 -7	6			7/22		HBG									
	1:05 11:05a	RIC ERI	L/6-2	Hurter	McDermott		6-14	2:21	5840	2 -8	1 6		PPD	7/23		HBG @SOM									
5/3	6:35		L/12-7	Lescher	Tavera			2:42						7/26		@SOM									
5/4	6:35	ERI	W/12-4	Gillispie	Higginbotham		7-15	2:30	1306 +	-1 -8	6	6.5		7/27		@SOM									
5/5	7:05	ERI	L/7-4	Gipson-Long	Povich	De Jesus	7-16	2:42	5089 -	1 -9	6	7.5		7/28	7:05	@SOM									
5/6	6:35	ERI												7/29	7:05	@SOM									
5/7 5/9	1:05 6:30	ERI @HBG														@SOM									
5/10		@HBG												8/1		POR									
		@HBG												8/2	12:05 6:35	POR POR									
5/12	7:00	@HBG												8/4		POR									
5/13		@HBG												8/5		POR									
5/14 5/16	1:00 6:35	@HBG ALT												8/6	1:05	POR									
5/17		ALT												8/8	6:35	@RIC									
	6:35	ALT												8/9		@RIC									
5/19	7:05	ALT												8/10 8/11		@RIC @RIC									
	6:35	ALT												8/12		@RIC									
5/21		ALT @AKR												8/13		@RIC									
		@AKR												8/15	6:35	ALT									
5/25		@AKR												8/16	6:35	ALT									
5/26	7:05	@AKR												8/17	6:35	ALT									
		@AKR												8/18		ALT									
		@AKR													6:35	ALT ALT									
5/30 5/31	6:35 6:35	HBG HBG												8/22		@ERI									
6/1	6:35	HBG												8/23		@ERI									
6/2	7:05	HBG												8/24	6:05	@ERI									
6/3	6:35	HBG												8/25		@ERI									
6/4 6/6	1:05 6:05	HBG @ERI												8/26		@ERI									
6/7	6:05	@ERI												8/27		@ERI									
	6:05	@ERI												8/29 8/30		@AKR @AKR									
6/9	6:35	@ERI												8/31		@AKR									
6/10		@ERI														@AKR									
6/11 6/13	1:35 6:35	@ERI RIC												9/2	7:05	@AKR									
6/13		RIC														@AKR									
6/14	5:40	RIC												9/5		NH									
6/15		RIC												9/6 9/7		NH NH									
6/16		RIC												9/8		NH									
6/17 6/18		RIC RIC												9/9		NH									
6/20		@ALT												9/10	1:05	NH									
6/21		@ALT												9/12		@HBG									
6/21		@ALT												9/13		@HBG									
6/22		@ALT												9/14		@HBG									
6/23 6/24		@ALT @ALT												9/15 9/16		@HBG @HBG									
6/25		@ALT														@HBG									
			Other TI	han 9 PPD) - Postnoner		ancele	* 1 be	Gam	e Co	mnl	leted F					^ _ Walk	Offloss							