
(O)



BOWIE BAYSOX (1-0) VS. HARTFOR YARD GOATS (0-1)

RHP CONNOR GILLISPIE (0-0, 0.00 ERA) VS. RHP MIKE RUFF (0-0, 0.00 ERA)

APRIL 7, 2023 • 7:10 P.M. • DUNKIN' PARK • HARTFORD, CT GAME #2 • ROAD GAME #2 • WNAV 1430AM • BAYSOX.COM/LISTEN • MILB.TV

STANDINGS

Sou	THWEST					Splits	
Rk	Tm	W-L	GB	Stk	%		W-L
1	BOW	1-0	-	W1	1.000	Home	0-0
2	ERI	1-0	-	W1	1.000	Road	1-0
3	HBG	0-0	0.5		.000	Vs. LH SP	0-0
4	RIC	0-0	0.5		.000	Vs. RH SP	1-0
5	AKR	0-1	1.0	L1	.000	L10	1-0
6	ALT	0-1	1.0	L1	.000	Extras	0-0
Nor	THEAST					One Run	0-0
Rk	Tm	W-L	GB	Stk	%	Day	0-0
1	NH	1-0	00	W1	1.000	Night	1-0
2	POR	1-0	-		1.000		
3	REA	0-0	0.5		.000		
4	SOM	0-0	0.5		.000		
5	BNG	0-1	1.0	L1	.000		
6	HFD	0-1	1.0	L1	.000		

UPCOMING SCHEDULE AND PROBABLE STARTERS

4/8	@ HFD	1:10 PM	LHP Cade Povich (0-0, 0.00 ERA) vs. LHP Joe Rock (0-0, 0.00 ERA)
4/9	v AKR	6:35 PM	TBA vs. TBA
4/10	v AKR	6:35 PM	TBA vs. TBA

LAST GAME

Thursday was a strong first chapter for the Bowie Baysox in 2023, as they walloped the Hartford Yard Goats 8-0 on Opening Day at Dunkin' Park in Hartford. Justin Armbruester and Chayce McDermott combined to hold Hartford to only five hits, while striking out five. Heston Kjerstad was the most pivotal bat for the Baysox on the night, as the first baseman went 2-for-4 with a walk. He opened the scoring for Bowie in the fourth inning with a towering solo home run to center field, and ignited a six-run rally in the sixth inning with a one-out single. Coby Mayo, John Rhodes, Shayne Fontana, and Connor Pavolonyall drove in runs later in the frame.

TODAY'S OPPONENT

Last season, the Yard Goats finished with the second-best record overall in the Northeast Division at 77-60. Despite setting a franchise-record in wins, Hartford missed out on the postseason, finishing just a game behind Somerset in the first half, before ending 10.5 games behind second-half champion Portland. Entering 2023, Hartford's roster is led by three top-10 prospects in the Rockies system, per MLB Pipeline - OF Zac Veen (No. 2 COL, No. 27 overall), C Drew Romo (No. 4 COL, No. 84 overall) and INF Warming Bernabel (No. 7 COL). INF Hunter Goodman is also a potent bat, as his 36 HR across three levels were the third-most in MiLB in 2022, while his 106 RBI were tied for ninth-most.

TODAY'S OPPOSING STARTER

Hartford sends right-hander Mike Ruff to the mound this evening. Ruff has had, well, a very "rough" go of it so far in Dobule-A. He made seven starts for the Yard Goats last season and had a 6.75 ERA in 30.2 innings. In total, opponents hit .309 against Ruff at Double-A in 2022, His ERA and opposing average were both second worst on the Yard Goats for pitchers with at least 30 innings. However, Ruff had much more success at Dunkin' Park in 2022, where his ERA was only 4.50 compared to 8.64 on the road. He ended his 2022 campaign with a brief stint on the injured list in early September after getting the initial call-up to Hartford in early August. In total, Ruff had the sixth-most innings and strikeouts across the Rockies' system last season

HESTON IS BESTON

Heston Kjerstad delivered in his Double-A debut last night for the Baysox, reaching base three times with a pair of hits and RBIs. The former No. 2 overall pick back in 2020 and current top-100 prospect clobbered a solo home run to center field in his second Double-A plate appearance in last night's fourth inning, before adding on an RBI single in the sixth. Homering in his debut was nothing new for Kjerstad, who launched two homers in his Grapefruit League debut just a few months prior in Orioles Spring Training. His 1.219 OPS and four home runs led the Orioles this past spring, leading to a lot of buzz around his name entering the 2023 campaign. Kjerstad also showed off some defensive versatility, making his minor-league debut at first base last night and notching a clean game defensively. Kjerstad is one of three active Baysox to have homered in their first Double-A series, alongside OF Donta' Williams and INF Coby Mayo. Williams also homered in his debut at this level, on the first pitch no less, in the final series of last season in Akron.

MEET THE CREW

The Baysox 2023 opening roster is a balanced mix of old and new. Bowie welcomes back seven arms with at least 45 innings in a Baysox uniform (RHP Garrett Stallings, Justin Armbruester, Connor Loeprich, Jensen Elliot, Tyler Burch and LHP Antonio Velez, Easton Lucas) in 2022, along with RHP Chayce McDermott and Nolan Hoffman in addition to LHP Cade Povich, who all made significant contributions to Bowie in the second half of last season. The Baysox also roster four position players (INF Coby Mayo, César Prieto and OF Zach Watson, Shayne Fontana) with over 140 plate appearances for the Baysox last season. Highlighting the newcomers is 2020 No. 2 overall pick Heston Kjerstad. The outfielder led the Orioles with four home runs and 34 total bases in Spring Training, along with a 1.219 OPS. In total, six of the Orioles' top 30 prospects, per MLB Pipeline (OF Heston Kjerstad – No. 6 BAL/No. 80 overall, INF Coby Mayo – No. 10 BAL, LHP Cade Povich – No. 13 BAL, INF César Prieto – No. 18 BAL, RHP Chayce McDermott – No. 19 BAL, OF John Rhodes – No. 21 BAL) will begin 2023 with Bowie.

LOCK UP YOUR VALUABLES

The Baysox were not a notable stolen base threat in 2022, sporting the fewest stolen base attempts (99) and second-fewest steals (75). Bowie swiped two bags on Opening Day against Hartford. The Baysox only stole two or more bases in a game 16 times in 2022.

WELL-WORN TRAVELERS

Bowie was forced to get used to heartbreak on the road in 2022. The Baysox were dealt 12 walk-off losses in 2022, tied for the most in MiLB (St. Paul)

QUICK	Сом	».	LEAG	JE E	BATTING LEAD	DERS
Stats	BOW	HFD	Stat	Rk	Player	#
G	1	1	AVG	3	Fontana	.500
AVG	.257	.167	AVG	3	Kjerstad	.500
OPS	.781	.409	OPS	3	Kjerstad	1.850
R	8	0	HR	1	Kjerstad	1
HR	1	0	RBI	4	Kjerstad	2
2B	2	0	R	1	Kjerstad	3
3B	0	0	Н	1	Fontana	2
SO	9	10	н	1	Kjerstad	2
BB	4	3	2B	2	Fontana	1
SB	2	2	2B	2	Mayo	1
LOB	8	6	K	4	Pavolony	2
ERA	0.00	7.00	Κ	4	Williams	2
WHIP	0.89	1.44	BB	2	Mayo	2
IP	9.0	9.0	SB	1	Cook	1
K	10	9	SB	1	Kjerstad	1
BB	3	4				
K/BB	3.33	2.25	LEAG	JE F	PITCHING LEA	DERS
HR	0	1	Stat	Rk	Player	#
SV	1	0	G	1	Armbruester	1
Орр	1	0	G	1	McDermott	1
			ERA	1	Armbruester	0.00
			ERA	1	McDermott	0.00
			WHIP	5	McDermott	0.50
			W	1	Armbruester	1
			Sv	1	McDermott	1
			IP	2	Armbruester	5.0
			K	4	McDermott	6

HEAD-TO-HEAD RECORDS

Date	Time	Орр	Final	H2H Rec
4/6	7:10PM	@ HFD	W / 8-0	1-0
4/7	7:10PM	@ HFD		
4/8	1:10PM	@ HFD		



TODAY'S STARTING PITCHER

CONNOR GILLISPIE

R/R | 5'11" | 185 LBS | 11/10/1997 GAME LOGS *Relief Appearance DRAFT - 9TH ROUND 2019 (VCU) Pit/Stk 62/40 67/44 52/30 Res W Game 4/12 v WIL* 4/17 v WIL* 4/23 @ GBC* 4/29 v JS* 5/8 v BRK 5/13 @ HV* 5/19 v ROM 5/25 v WIL 6/11 @ BRK 6/17 @ JS 6/23 @ WIL* 6/29 v WS 7/4 @ BRK* 7/16 v JS 7/23 @ GVL* 7/27 @ ASH 8/3 @ WIL* 8/11 @ HV 8/17 v ASH IP HR WP ERA 15.00 Н R ER BB Dec W K BF 18 **QUICK HITS** 4.0 4.0 L 3 0 000000 18 17 9.00 ï Due to the reclassification of the minor leagues, he spent three consecutive seasons with the Aberdeen Ironbirds 7.36 2 W W 5.0 2 1 02 54/39 $\begin{array}{c} 17\\13\\19\\20\\22\\14\\12\\16\\20\\9\\19\\24\\16\\18\\5\\13\\19\\15\\20\\18\end{array}$ 5.63 3.0 0 0 0 55/35 4.74 Three-year starter at VCU, First-Team All-Conference as a W 6.0 0 0 8 3.60 3.30 3.00 3.32 WW 0 66/47 81/48 87/52 60/27 67/40 64/44 74/44 52/32 76/58 91/55 70/41 76/51 27/17 51/29 64/44 68/38 77/48 77/51 2 senior. 5.0 0 0 Threw four, one-hit, shutout innings and picked up a save for Aberdeen in the South Atlantic League Division Series vs Brooklyn. 6.0 5 0 1 4 L 0 Ŵ 3 6 2 3.0 0 3.07 0 5 4.0 6.0 0 0 2 W 2.65 2.73 3.34 W 3 0 04 0 4.0 0 L W W L 5 L 4 6 0 3.16 3.11 3.06 3.27 3.68 4.0 3 2 0 0 W 2 0 1.0 5 2 5.0 3.0 5.0 3.68 3.65 3.86 3.79 Ŵ 3 2 3 0 w 2 2 4 2 3 W W W 2 3 0 4 ACTIVE SCORELESS STREAK LONGEST SCORELESS STREAK 4.0 3 8/31 v HIC³ 9/8 @ JS* W 3.0 4.0 0 42/25 63/48 12 19 3.76 3.79 W

CAREER STATISTICS

-														
Yr	Tm	G/S	W-L	Sv/O	ERA	IP	Н	R	ER	Κ	BB	HR	WHIP	•
2019	ABD	14/0	0-0	4/5	1.77	20.1	13	4	4	21	5	0	0.89	
2021	ABD	21/12	4-8	2/3	4.97	79.2	70	46	44	78	29	16	1.24	
2022	ABD	25/14	8-5	0/1	3.79	97.1	72	47	41	113	48	18	1.23	•
	CAREER	60/26	12-13	6/9	4.06	197.1	155	97	89	212	82	34	1.20	

CAREER VS. THIS ORGANIZATION

Date	Gm	W-L	IP	Н	R	ER	К	BB	HR

CAREER VS. THIS TEAM

Player	Н	AB	2B	3B	HR	RBI	Κ	BB	GIDP

SPLIT STATISTICS

Split	GP/S	Rec	ERA	IP	K	BBHRWHIP	Split	BAA WHIP K BBHR
Home Games							Scoring Position	
Away Games							Bases Loaded	
Day Games							Leading Off	
Night Games							vs Right	
Ū							vs Left	

STATISTICS BY INNING

Split	1	2	3	4	5	6	7	8	9
R / ER									
ERA									
VVHIP									
HR									

ADVANCED STATISTICS (PER FANGRAPHS)

Ĩ	BABIP	GB/FB	HR/FB	LD%	Pull%	Cent%	%oggO	SwStr%	Pitches/IP	Notes by Outing [^]
	.239	0.84	0.17	16.4%	38.7%	26.3%	35.0%	13.7%	16.7	

	SEASON	ı Hıgнs		CAREER	Нідня	
Stat	Stat	Game	Dec/Res	Stat	Game	Dec/Res
IP	6.0	7/4 @ BRK	W/W	6.0	7/4/22 @ BRK	W/W
Н	7	6/29 v WS	L/L	8	7/2/21 v BRK	L/L
R	5	7/27 @ ASH	L/L	7	6/20/21 @ ASH	L/L
ER	5	6/29 v WS	L/L	7	6/20/21 @ ASH	L/L
HR	4	6/29 v WS	L/L	4	6/29/22 v WS	L/L
K	8	5/19 v ROM	ND / W	8	5/19/22 v ROM	ND / W
BB	6	5/31 v HV	ND / W	6	5/31/22 v HV	ND / W
Pitches	91	7/4 @ BRK	W/W	91	7/4/22 @ BRK	W/W
Strikes	58	6/29 v WS	L/L	58	6/29/22 v WS	L/L

ACTIVE ROTATION [^]

Pitcher W L ERA WHIP G SS IP ER K B HR BAAGIDP HBP VP Pitcher 1st Batter Faced/Retired (HR/K/BB) stin Armbruester 4 1 3.69 1.03 14 10 63.1 26 29 63 16 13 .210 4 4 0		1			-											
stin Armbruester 4 1 3.69 1.03 14 10 63.1 26 29 63 16 13 .210 4 4 0 0 Chayce McDermott 1/0 (0 / 0 / 1)	Pitcher	W L	<u>ERA</u>	WHIP	G	<u>GS</u>	IP	ER	R	<u>K B</u>	<u>B HR</u>	BAA	GIDF	P HBF	' WP	PO
ovich 2 2 6.94 1.37 6 5 23.1 18 18 26 11 5 .231 0 0 0 0 Chayce with bernout 1 1/0 (07071)	brugator	4 1	2 60	1 02	11	10	62 1	26	20 6	22 1	6 12	210	4	4	0	0
		4	3.09		14						0 13		4	4	0	0
	Cada Davich	12 3	601	1 37	6	5	22 1	10	10 0	26 1	1 5	221	0	0	0	0
anor Cillionia		14 4	. 0.34	1.57	0	J	20.1	10	10 2	20 1	1 3	.201	0	0	0	0
	Connor Cillionio															

RELIEVER MISCELLANEOUS

QUALIFIED PITCHING LEADERS

Player	W	Player	L	Player	SV	Player	ERA	Player	IP
Justin Armbruester	1			Chayce McDermott	1	Justin Armbruester	0.00	Justin Armbruester	5.0
						Chayce McDermott	0.00	Chayce McDermott	4.0
						-		-	
Player	WHIP	Player	K	Player	BB	Player	HR	Player	н
Chayce McDermott	0.50	Chayce McDermott	6	Chayce McDermott	2			Justin Armbruester	5
Justin Armbruester	1.20	Justin Armbruester	4	Justin Armbruester	1				

CAREER NOTES

Sixth-most strikeouts and innings across the Orioles' system in 2022, along with the third-most wins.

Held opponents to a .183 average with runners in scoring position. Named South Atlantic League pitcher of the Week on May 15, after twirling six shutout innings with eight strikeouts against Hudson Valley. Part of a month where he pitched to a 1.64 ERA and held opponents to a .116 average. Spent all three seasons in Aberdeen, but due to the reclassification of minor league baseball, advanced to High-A from Single-A short season in between

2019 and 2021. Spent three seasons starting games for VCU. Was first-team all-conference as a senior, posting a 2.50 ERA through 20 starts and 86.1 innings. His 118 strikeouts

in 2019 are fourth-most in program history.

 Starters
 Relievers

 1-0
 W-L
 0-0

 0.00
 ERA
 0.00

 5.0
 IP
 4.0

 4
 K
 6

 1
 BB
 2

 0
 HR
 0

 .294
 BAA
 .000

 1.20
 WHIP
 0.50

 .630
 Strk%
 .680

 1.00
 GO/AO
 1.33

 4.00
 K/BB
 3.00

 9.00
 H/9
 0.00

SPLITS

STATISTICS WITH BOWIE ONLY

PITCHING INFORMATION

TYLER BURCH

	La	st Five G	ames	(^GS / *G	F)					Splits (With BO	N)
Date	Dec	IP(Pit)	R/ER	H/HR	′ K/I	3B	IR/	S	Spli	t BAÀ		K/BB
8-26 v ALT	Sv*	2.1(28)	0/0	0/0	1/	1	3/0)	Hom	e .224	6	2.1
8-31 @ ERI	ND	1.0(26)	1/1	3/1	1/	1	0/0)	Awa	y .277	4	3.5
9-4 @ ERI	ND	1.0(16)	1/1	2/0	2/	0	0/0)	VLH	ó. 257	2	2.2
9-9 v RIC	ND	1.1(30)	0/0	0/0	2/	1	1/0)	vRH	P.243	8	2.9
9-13 @ AKR	ND*	3.0(43)	1/1	2/0	3/	1	0/0)	RISE	.388	6	1.8
				С	areer S	stats						
Yr	W-L	Sv/O/H	ERA	GP/S/F			K/B	В	R/EF	r H/HF	WHIP	HBP/WP
2019	4-1	1/1/1	1.51	12/4/2	35		34/	6	8/6			1/1
2021	5-3	7/9/7	4.12	35/0/23	43	.2	64/1	14	26/2	0 37/8	1.17	2/6
2022	0-5	2/4/1	5.40	33/0/12	45	.0	45/1	17	33/2	7 45/10) 1.38	3/4
Career	9-9	10/14/9	3.84	80/4/37	124	1.1	143/	37	67/5	3 111/2	0 1.19	6/11
					High	5						
	IP	H		R	ER	H	IR		K	BB	Pit	Stk
Season	3.0(1			4(2x)	4(1x)		1x)	4	(2x)	2(2x)	46(1x)	27(1x)
Season	9-1:	3 5-2	6	6-2	6-2	5-	-26		-12	6-18	4-8	4-8
Career	5.0(1	x) 5(1)	x) ·	4(2x)	4(1x)	2(1x)	6	(2x)	2(6x)	65(1x)	43(1x)
Career	8-24-	19 5-26	- <u>22</u> 6	-2-22 6	-2-22	5-2	6-22	8-2	9-19	6-18-22	7-31-19	7-31-19
		Scorele	ss Stre	eaks						Adv.		
Active									Str%	GB/FB	LD%	HR/FB
Longest								12	.2%	1.0	21.5%	0.2
					Quick I	lit:						

R/R | 6'2" | 190 LBS | 9/2/1997

TRADE - 2021 (PHI)

Opponents hit. 388 against him with RISP in 2022. Finished final two months of the season with a 2.75 ERA in 16.11 P but missed the last series of the 2022 season due to injury. Walked off in his first series against the Phillies' organization after being traded - Allowed a one-out two-RBI single in the 11th inning on 5/13, and a leadoff solo home run by Logan O'Hoppe in the seventh inning on 5/15 @ Reading. // In 2021, appeared for four different Minor League teams between two organizations. He made nine appearances with Neoperances with Aderdeen, eight appearances with Jersey Shore, (High-A, PHI) and 15 appearances with Clearwater (Low-A, PHI) // Traded to Baltimore on July 30, 2021, in exchange for SS FredO Galvis. // In 2019, was the final pitcher for a combined no-hitter with the GCL Phillies West, throwing a perfect ninth inning to complete the 5-0 win against the GCL Phillies East, his own tearmmates. // Initially signed by the Phillies as a Non-Drafted Free Agent in 2019 out of Lewis-Clark State College in his home state of Idaho.

JENSE	N E	ELLIC)T	Γ			D	RAF		•		4/8/1997 анома St.)
	La	st Five G	ames	(^GS / *	GF)					Splits (With BO	N)
Date	Dec	IP(Pit)	R/ER			BB	IR/S	S	Spli	BAÀ	HR	K/BB
9-2 @ ERI	L*	1.0(20)	1/1	2/1	2	/0	0/0		Hom		2	2.3
9-6 v RIC	ND	2.0(31)	0/0	1/0	4	/1	0/0		Awa		5	2.8
9-10 v RIC	ND	2.0(30)	1/1	2/0	1	/0	0/0)	VLH			1.3
9-16 @ AKR	ND	1.0(14)	0/0	1/0		/0	0/0		vRH			3.5
9-18 @ AKR	ND	2.0(38)	2/2	4/2		/0	2/0)	RISE	.286 P	1	2
					Career \$							
Yr	W-L	Sv/O/H	ERA	GP/S		Р	K/B		R/EF			HBP/WP
2019	0-0	0/0/2	1.40	10/7		5.2	25/1		4/4	16/0		0/3
2021	4-2	0/1/0	4.65	22/6).1	39/1		35/2			4/5
2022	7-3	2/7/6	4.26	36/0/		3.1	48/1		35/3			3/3
Career	11-5	2/8/8	3.88	68/13		9.1	112/3	38	74/6	<u>) 161/1</u>	<u>3 1.43</u>	7/11
					High	S						
	IP	Н		R	ER	H			K	BB	Pit	Stk
Season	4.0(2			5(1x)	4(1x)	2(*			(1x)	2(2x)	56(1x)	36(1x)
Occoon	5-10			5-4	5-4	9-			-15	8-20	4-15	4-15
Career	5.0(1			5(1x)	4(3x)	2(*			(3x)	3(2x)	69(1x)	42(1x)
Ouroor	9-14-			-4-22	5-4-22	9-18	<u>3-22</u>	4-1	5-22	7-29-19	9-14-21	9-14-21
		Scorele	ss Stre	eaks							Stats	
Active									Str%	GB/FB	LD%	HR/FB
Longest								12	2.4%	2.9	19.0%	0.2
					Quick	Hit:						

Quick Hit: Third-most appearances across Orioles' system in 2022. // Joined Bowie on 5/4 after starting the season with High-A Aberdeen. // Made four appearances with the IronBirds, going 1-0 while allowing four earned runs in 12 innings of work, while three earned runs were limited to just one outing. Also struck out 12 batters and walked one. // In 2021, made most of his appearances with Lov-A Delmarva, but missed most of June with injury before a short rehab stint in the Florida Complex League. // With Delmarva in 2021, he went 4-1 with a 4.37 EFA, striking out 34 and only walking nine in 45.1 innings. // Spent four seasons pitching at Oklahoma State University but missed most two seasons due to Tommy John Surgery. // Brother Jake was drafted by the Chicago White Sox, and most recently played in the Toronto organization, appeared with New Hampshire in 2022. Had signed to play with Atlanta in 2023, but elected retirement.

NOLA	N H	IOFF	M/	4 <i>N</i>			м	lıLB				8/9/1997 2021 (SEA)
	La	st Five G	ames	(^GS /	*GF)					Splits (With BO	V)
Date	Dec	IP(Pit)	R/ER	`Н/Н	IR ∕ ŀ	K/BB	IR/	S	Spli	t BAÀ	HR	K/BB
8-30 @ ERI	W	2.0(27)	0/0	1/0)	3/0	0/0)	Hom		1	3.5
9-4 @ ERI	ND	1.0(14)	0/0	1/0)	1/0	0/0)	Awa	y .212	0	2.6
9-7 v RIC	L	1.0(38)	6/4	6/*	1	1/0	0/0)	vLHI	Á.306	0	1.8
9-10 v RIC	ND	1.0(13)	0/0	1/0)	0/0	0/0)	vRH		1	6.5
9-16 @ AKR	ND*	1.0(23)	0/0	0/0)	0/2	0/0)	RISI	.429	0	1
					Career	^r Stats						
Yr	W-L	Sv/O/H	ERA	GP/S	S/F	IP	K/B	В	R/EF	r H/HF	R WHIP	HBP/WP
2018	2-3	4/5/3	2.16	21/0	/12 2	25.0	23/	8	10/6	3 20/0	1.12	4/5
2019	0-1	4/4/0	1.08	9/0	17	8.1	7/4	1	2/1	4/0	0.96	0/0
2021	1-2	6/7/2	3.53	37/2		51.0	55/1	14	21/2			2/2
2022	2-2	0/2/1	3.62	20/0)/6 2	27.1	25/	9	15/1	1 28/1	1.35	3/1
Career	5-8	14/18/6	3.06	87/2	/50 1	11.2	110/	35	48/3	8 92/3	1.14	9/8
					Hig	hs						
	IP	Н		R	ER		IR		K	BB	Pit	Stk
Season	2.0(7			6(1x)	4(1x)		1x)		(1x)	2(3x)	38(1x)	24(1x)
Jeason	8-3			9-7	9-7		9-7		-20	9-16	9-7	9-7
Career	3.0(1			6(1x)	5(1x)		3x)		(1x)	2(7x)	41(1x)	29(1x)
Career	9-15-	21 9-7-	22 9	-7-22	9-8-2	1 9-1	7-22	9-1	5-21	9-16-22	8-17-21	8-17-21
		Scorele	ss Stre	eaks							Stats	
Active									Str%	GB/FB	LD%	HR/FB
Longest								8.	.9%	3.4	16.5%	0.1
					Quick	< Hit:						

Has missed 191 games between two seasons of injury. I Pitched for Scottsdale in the 2022 Arizona Fall League. Allowed 5 ER in 12.1 IP, with 17 strikeouts compared to just 2 walks. // Missed 71 games on the Injured List stirt that began on May 31st. Activated on 8/23, finishing the season with scoreless performances in 5 of his final 6 outings, despite allowing 6 runs (4 ER) in an inning to Richmond on 97. Did not throw more than 10 innings in a month (May) all season. // Selected as the first overall pick in the Minor League portion of the Rule 5 draft in December 2021. // In 2021, appeared in 13 games for High-A Everett, and 24 games for Low-A Modesto. // His 37 appearances were the sixth-most in the Seattle organization, while his 25 games finished were the most in the system. // Only made nine appearances in 2019 before being shut down at the end of April and requiring Tommy John surgery. // Initially drafted by Seattle in the 5th round of the 2018 draft out of Texas A&M University. // Played two seasons at Hutchison Valley CC prior to transferring to Texas A&M. by Seattle in the 5th round of the 2010 CC prior to transferring to Texas A&M.

CONNER LOEPRICH

TRADE - 2020 (PIT) Last Five Games (^GS / *C Date Dec IP(Pit) R/ER H/HR 9-1 @ ERI ND* 1.0(17) 0/0 1/0 9-7 v RIC H 2.0(35) 1/1 3/0 9-10 v RIC W* 1.0(14) 0/0 0/0 9.14 @ A/E Sv* 2.0(27) 0/0 1/0 Splits (With BOW) K/BB K/BB IR/S Split BAA HR 2/0 2/0 0/1 0/0 0/0 0/0 .273 2.4 3.3 2.5 Home 3 H W* Sv* Away vLHP .256 9-14 @ AKR 9-18 @ AKR 0/0 1/02/1VRHF 258 3.1 ND 2/2 4/0 3/0 0/0 RISP 2.6 Career Stats GP/S/F IP Sv/O/H ERA K/BB R/ER H/HR WHIP HBP/WP W-L 7/7/1 1/2/6 0/0/0 2.83 3.94 5.63 1.12 1.43 1.38 2018 1-4 22/0/16 28.2 31/14 12/918/1 1/22019 2021 5-4 2-5 33/8/7 14/12/1 96.0 56.0 95/25 57/16 51/42 35/35 112/6 61/11 5/10 1/9 4.50 36/36 1.39 2022 6/6/4 32/3/13 72.0 77/27 73/10 0/10 Caree 11-14 14/15/11 4.35 101/23/37 260/82 134/122 1.37 264/28 7/31 Highs IF R HR BB Stk Н Pit ER 6(2x) 5-26 7(1x) 3(1x) 4-12 3(1x) 6(1x) 3(2x) 6-23 6-16 10(1x) 4(1x) 40(1x) 5-19 62(1x) 6-12 5-26 6.0(3x) 11(1x) 8-27-19 8-6-19 4.0(3x) 6(1x) 6(2x) 65(1x) Season 5-26 7(1x) 5-19 91(1x) Career <u>8-6-19 7-16-21</u> preless Streaks 7-16-21 4-12-22 <u>7-5-19</u> 8-28-21 9-15-21 Adv. Stats <u>8-27-19</u> Active SwStr% GB/FB LD% HR/FB 14.2% Longest 1.1 0.1 Quick Hit:

R/R | 6'3" | 215 LBS | 9/13/1997

Quick Hit: Led the Baysox in saves last season while ranking 5th in the Orioles' system. Also had the 4th-most strikeouts and innings in Bowie. // Second pitch thrown in his Double-A career was a solo HR. Loeprich would go on to allow a career-high three home runs to the Rumble Ponies in a 9-4 Bowie loss on 4/12. Pitched four, one-hit, shutout innings to pick up the save against Harribsurg on 6/7. After pitching to a 10.61 ERA in April and May, rebounded with a 1.71 ERA through the month of August. Pitched to a 0.90 ERA in 201P during day games, as opposed to a 5.88 ERA in 52.1P during night games. (J In 2021, made 11 appearances for High-A bedreden, and three for FCL Orioles. // Made six appearances (four starts) with the Mesa Solar Sox in the Arizona Fall League in 2021. 2-11 8.38 ERA / 15 K / 18 BB / 19.11P./1 Traded to Baitimore on September 20, 2020 from Pitsburgt in exchange for cash and International bonus pool capacity. // Tom meniscus in his left knee kept him from making his start in 2021 tunel (J Return to High-A after recovering from his torm meniscus was tough, allowed in 7 earned runs over eight innings, including five home runs. Allowed only 18 earned runs over his following 38 innings to complete the season. // After initially being drafted as a reliever, began the transition into more starting roles in May 2019. Made 33 appearances out of the bullpen before of California // Only a part-time starter at Saint Mary's. made 11 starts in 38 career appearances. Played with 2021 NL Cy Young Award Winner Corbin Burnes during his freshman season at Saint Mary's. appear Mary's.

EASTO)N	LUC	AS					L/	L 6'4" :		9/23/1996 2019 (MIA)
	La	st Five G	ames	(^GS /	*GF)				Splits (V	Vith BO	N)
Date	Dec	IP(Pit)	R/ER	` H/H	R ′K/I	BB I	IR/S	Spli		HR	K/BB
9-2 @ ERI	ND	1.0(26)	0/0	2/0) 1/	/1	0/0	Hom		3	2.4
9-4 @ ERI	ND	0.2(24)	3/3	4/0) 0/	0	0/0	Awa	y .236	3	2.8
9-9 v RIC	ND	2.0(27)	1/1	1/0) 3/	0	0/0	VLH	Ý .203	0	2.6
9-14 @ AKR	W	3.0(45)	1/1	3/1	1 2	0	0/0	VRH	P .254	6	2.6
9-17 @ AKR	L*	2.0(29)	2/2	2/0) 1/	0	0/0	RIS	283	4	2
					Career S	Stats					
Yr	W-L	Sv/O/H	ERA	GP/S	S/F II	> k	K/BB	R/EF	R H/HR	WHIP	HBP/WP
2019	1-2	0/0/1	3.63	13/9	/0 34	.2 4	41/9	14/1	4 29/3	1.10	2/1
2021	3-1	1/2/1	3.96	27/0	/8 38	.2 5	50/13	19/1	7 35/5	1.24	3/2
2022	3-1	1/3/5	4.76	32/0	/9 56	.2 6	5/25	32/3	0 50/6	1.32	3/4
Career	7-4	2/5/7	4.22	72/9/	17 13	0.0 15	56/47	7 65/6	1 114/14	1.24	8/7
					High	s					
	IP	Н		R	ER	HR		К	BB	Pit	Stk
	3.0(3	3x) 5(1	x)	5(1x)	5(1x)	1(6x		5(2x)	2(7x)	54(1x)	32(2x)
Season	9-1-			6-19	6-19	9-14		8-19	8-23	5-12	9-14
	4.0(1			6(1x)	6(1x)	2(1x		8(1x)	2(12x)	55(1x)	39(1x)
Career	8-2-			-18-19	8-18-19			8-7-19	8-23-22	8-7-19	8-7-19
		Scorele							Adv. S		
Active		2 2 51 610					S	SwStr%	GB/FB	LD%	HR/FB
Longest								12.4%	1.0	26.2%	0.1
					Quick I	-lit [.]					

Conceded 4 ER in 11 IP for Scottsdale in the 2022 Arizona Fall League – striking out 14 and walking 7, // Tied for the second-most appearances for the Baysox and the seventh-most through the Orioles' system in 2022. Held left-handed hitters to a .203 average, // Allowed 20 ER over 20 IP in May and June, before not allowing a run in 10 IP during the month of July. Ended an up-and-down 2022 season on a sour note, allowing 7 ER across his final 8.2 IP through the month of Septemberr, // 27 appearances for Aberdeen in 2021 was one shy of tying the team high. // Second season in the Orioles organization after being traded from Miami in exchange for 28 Jonathan Villar in December of 2019, who has now been a part of eight organizations, and is currently a FA. // Initially drafted in the 14th round of the 2019 draft by Miami out of Pepperdine. Threw a complete game on 3/23/19 against Gonzaga. // Oldest of seven children. Oldest of seven children

CHAY	CEI	MCE) ER	МО	TT			L/			8/22/1998 2022 (HOU)
	La	st Five G	ames ('^GS / *	GF)				Splits (V	Vith BO	N)
Date	Dec	IP(Pit)	R/ER	H/HF	₹´K/E	3B I	R/S	Spli	t BAÀ	HR	K/BB
4-6 @ HFD	Sv*	4.0(62)	0/0	0/0	6/	2	0/0	Awa	v .000	0	3
								VLH		0	2
								VRH	P .000	0	00
					Career S	Stats					
Yr	W-L	Sv/O/H	ERA	GP/S	/F IF	> K	(/BB	R/EF	R H/HR	WHIP	HBP/WP
2021	0-0	0/0/0	2.95	7/4/() 21	.1 4	0/11	8/7	12/3	1.08	0/2
2022	7-3	0/1/0	5.56	27/18	/4 103	3.2 16	60/64	68/6	4 77/17	1.36	5/15
2023	0-0	1/1/0	0.00	1/0/*	1 4.	0	6/2	0/0	0/0	0.50	0/0
Career	7-3	1/2/0	4.95	35/22	/5 129	9.0 20	06/77	76/7	1 89/20	1.29	5/17
					Highs	3					
	IP	Н		R	ER	HR		К	BB	Pit	Stk
0	4.0(1	x) 0(1	x) ()(1x)	0(1x)	0(1x)) 6	6(1x)	2(1x)	62(1x)	42(1x)
Season				23-4-62	2023-4-6	2023-4	-620	23-4-6	2023-4-62		32023-4-́6
Caraar	6.0(2	2x) 7(1	x) 8	3(1x)	8(1x)	3(1x)) 1	0(1x)	6(1x)	93(1x)	58(1x)
Career	6-7-2	22 4 - 26			8-17-22	8-17-2	2 6	-7-22	8-17-22	9-9-22	6-7-22
		Scorele	ss Stre	aks					Adv. S	Stats	
Active	4.0	P 4/6-F	res	0H	I, 2BB, 6	K	Sv	vStr%	GB/FB	LD%	HR/FB
Longest							1	7.1%	1.0	25.8%	0.3
					Quick H	Hit:					

Quick Hit: Ranked as the 19th overall prospect in the Orolee's system, per MLB Pipeline, entering the 2023 season. // Pitched to a 6.08 ERA in Bowie across 6 starts and 26.2 innings last season. Held opponents to a .179 average but struggled with 20 walks and 7 home runs given up in a Baysox uniform. Made his Double-A debut for Bowie on 8/17 after making two brief appearances with High-A - his first two in the Orolees system. Surrendered 14 earned runs in his first two starts (8 IP) for Bowie, before finishing the season by allowing 4 ER in his final 4 starts (18.2 IP). // Acquired by the Oriolees this past July as a part of the Trey Mancini trade. Final start as an Astros farmhand was against Aberdeen, the team he would join four days later. // Played two-plus seasons at Ball State in two seasons, across 139 innings. Redshirted his first season at Ball State in 2018 while recovering from Tommy John Sorgery. // Comes from a long legacy of Indiana basketball. Odde brother Sean, played in the Indiana State. Grandfather, Alan Darner, was a high school basketball. Oach who won two Indiana State titles, also in the Indiana Basketball Hall of Fame. Uncles, Linc and Tige, played at Purdue and Appalachian State, respectively. Uncle Linc was head mens basketball coach at D2 Fiordfa Southerm and won a national championship in 2015 - also coached Wisconsin-Green Bay and reached the March Madness tournament in 2016. Linc was Associate Head Coach at Ball State in 2022. truggled

PITCHING INFORMATION

XAVIER MOORE

XAVIE	R	NOO	RF					R/R	6'2"		1/7/1999 2019 (TEX)		CARLO	25	ταν	FR/	1
		ast Five G			GE)			Sn	lits (V	Vith BOV			CAREC		ast Five G		
Date	Dec	IP(Pit)	R/ER			BB IR	/S SI		BAA	HR	K/BB		Date	Dec	IP(Pit)	R/ER	C
8-19 v ASH	ND	0.2(16)	0/0	1/0	2/			me	0,01		1000		6-19 @ JS	ND [^]	2.0(46)	5/5	
8-23 v WIL	ND*	1.0(14)	0/0	1/0	1/			/av					7-10 @ BRK		2.1(41)	0/0	
8-27 @ WIL	ND*	1.0(14)	0/0	0/0	2/			HP					7-17 v JS	L^	1.2(51)	1/1	
9-1 v HIC	Sv*	1.0(19)	0/0	0/0	3/			HP					7-24 @ GVL	ND^	3.0(51)	1/1	
9-7 @ JS	W*	1.2(34)	0/0	0/0	3/			SP					7-31 @ ASH		2.1(56)	4/4	
				(Career S	tats											
Yr	W-L	Sv/O/H	ERA	GP/S/	F IF	P K/E	3B R/	ER ŀ	H/HR	WHIP	HBP/WP		Yr	W-L	Sv/O/H	ERA	(
2017	0-0	2/2/0	3.60	12/0/	6 15	.0 17			15/0	1.53	2/3		2021	0-0	0/0/0	2.25	
2018	0-1	0/1/0	5.30	13/0/	6 18	.2 21/	10 12	/11	20/2	1.61	1/4		2022	3-3	0/0/0	4.40	1
2019	2-1	0/0/0	5.59	9/4/0					18/1	1.50	1/4		Career	3-3	0/0/0	4.02	2
2021	2-4	0/0/3	5.97	21/3/					27/7	1.38	4/5						
2022	2-4	10/10/1	1.36	30/0/2					18/1	1.00	2/8			IP	' Н	1	R
Career	6-10	12/13/4	4.29	85/7/4			/69 73	/59 9	98/11	1.35	10/24		Season	6.0(1x) 6(3	x) 7	7(1
					Highs	6							Season	6-6			6-
	IF			R	ER	HR	K	B		Pit	Stk		Career	6.0(7(1
Season	2.1(3(1x)	2(1x)	1(1x)	5(1x)	2(4		45(1x)	27(1x)		Carcer	6-8-			<u>-1-</u>
ocuson	6-			4-13	4-13	8-5	7-3	6-		6-5	6-5				Scorele	ess Stre	ak
Career	4.0(5(3x)	5(2x)	_3(1x)	7(1x)	5(1	X)	66(1x)	39(2x)		Active				
	5-20				7-20-21	7-20-21	5-14-2			<u>5-26-21</u>	5-26-21		Longest				
		Scorele	ss Stre	eaks					Adv. S								
Active							SwStr%			LD%	HR/FB		Ninth most star	ts in the	Orioles' sv	/stem in 1	202
Longest							22.1%	0.	1	10.2%	0.0		held opponents	to a .0	98 average	- was na	ame
					Quick H	Hit:						1	months afterwa	rd, mov	ing on-and	-off the 7	-da

ULICK HIT: ERA and BAA was lowest, and 15.82 K/9 was highest through Orloides' system among players with at least 30 innings in 2022. Had the second-most saves across the Orloides' system, // Was a part of a combined no-hitter with Daniel Lloyd and Peter Van Loon on 61/8/2022 where he contributed a scoreless ninth inning. Did not allow an earned run in 16 of final 17 appearances (18.1 innings) in 2022, after recording two shutout innings and a save in postseason action for first-half champion High-A Aberdeen. Named SAL 2022 Postseason All-Star. // Began 2021 vith Single-A Delmarva, posting a 2.89 ERA through 18.2 innings, before promotion to Aberdeen on 6/25/2021. Allowed GC Derived runs in as many innings for the IronBirds. // Pitched to a 5.59 ERA through 19.1 innings in 2019 for the GCL Orloles. // Acquired by the Orloles in March of 2019 from the Minnesota Twins for international signing borus slot money. Never appeared for Twins organization but pitched in 25 games in the Texas Rangers organization across the Arizona Complex League and Single-A short season Spokane after being selected by Texas in the 16th round in the 2017 draft.

CARLC)S 1	ΓΑν	ER/	4		Dra	FT - 5T	н Rou				ARLINGTON)
	La	st Five G	ames	(^GS /	*GF)					Splits ()	Nith BO	N)
Date	Dec	IP(Pit)	R/ER			K/BB	IR/	S	Split			K/BB
6-19 @ JS	ND [^]	2.0(46)	5/5	6/0)	4/1	0/0	D I	Home)		
7-10 @ BRK	ND^	2.1(41)	0/0	0/0		5/2	0/0		Away			
7-17 v JS	L^	1.2(51)	1/1	2/1		2/2	0/0	D L	VLHP			
7-24 @ GVL	ND^	3.0(51)	1/1	3/0		4/2	0/0	D L	VRHF)		
7-31 @ ASH	ND^	2.1(56)	4/4	2/1		3/5	0/0) C	RISP			
					Career							
Yr	W-L	Sv/O/H	ERA	GP/S		IP	K/E	BB	R/ER			HBP/WP
2021	0-0	0/0/0	2.25	6/3/		12.0	13/		3/3	4/0	1.33	0/3
2022	3-3	0/0/0	4.40	16/1		57.1	81/3		28/28		1.34	2/2
Career	3-3	0/0/0	4.02	22/1		<u>69.1</u>	94/-	46	31/31	47/8	1.34	2/5
					Hig	jhs						
	IP	H		R	ER		HR		Κ	BB	Pit	Stk
Season	6.0(1			7(1x)	7(1x)		2(2x)		(1x)	5(2x)	87(1x)	53(2x)
ocason	6-8			6-1	6-1		6-1		14	7-31	6-8	6-8
Career	6.0(1			7(1x)	7(1x)		2(2x)		(1x)	6(1x)	87(1x)	53(2x)
Oarcor	6-8-2			-1-22	6-1-22	<u>26</u>	-1-22	<u>6-1</u>	4-22	9-3-21	6-8-22	6-8-22
		Scorele	ss Stre	eaks						Adv.		
Active										GB/FB	LD%	HR/FB
Longest								15	.6%	1.0	20.5%	0.2

Ninth most starts in the Orioles' system in 2022. // Had a stellar month of May, where he pitched to a 0.49 ERA and held opponents to a .098 average - was named South Atlantic League Pitcher of the Month. Struggled in the two months afterward, moving on-and-off the 7-day injured list while posting a 6.57 ERA through June and July, before being placed on the injured list for the remainder of the season on August 4. Control issues also resurfaced in June in July with twice as many walks in each month as the had in April of May. // Pitched two seasons Texas-Artington, where he set a single-season program record for strikeouts as a junior in 2021 with 117. Also pitched nine no-hit innings as part of an 11-inning combined no-hitter against Little Rock on May 1. // Transferred to UT-Artington from Weatherford College in 2020, after pitching at Weatherford for two seasons.

Quick Hit:

PFTFR VAN I OON

R/R | 6'5" | 210 LBS | 2/18/1999

R/R | 6'1" | 195 LBS | 10/6/1998

HOUS	ТО	N RC)TF	1			0				3/9/1998 (IISSISSIPPI)
	La	st Five G	ames	(^GS / 1	GF)				Splits ()	Nith BOV	V)
Date	Dec	IP(Pit)	R/ER	H/H	R ′ K/I	3B I	IR/S	Split		HR	K/BB
8-16 @ ASH	L^	4.0(66)	5/5	6/1	5/	1	0/0	Hom	е		
8-21 v ASH	ND^	4.0(51)	1/1	3/0) 3/	0	0/0	Awa	v		
8-27 @ WIL	W	4.0(74)	1/1	4/0) 4/	3	0/0	VLH	5		
9-3 v HIC	L^	4.0(75)	3/3	3/0) 4/	3	0/0	VRH	>		
9-9 @ JS	W	2.0(47)	0/0	0/0) 5/	2	0/0	RISE	2		
					Career S						
Yr	W-L	Sv/O/H	ERA	GP/S			<td>R/EF</td> <td></td> <td></td> <td>HBP/WP</td>	R/EF			HBP/WP
2019	4-0	0/0/1	1.42	10/4			39/13	5/5	19/1	1.01	0/0
2021	8-4	2/2/0	4.54	23/10			7/31	48/4		1.23	4/7
2022	10-5	0/0/0	4.49	26/10			08/42				4/5
Career	22-9	2/2/1	4.05	59/30			24/86	106/9	6 181/1	9 1.25	8/12
					Highs						
	IP	H		R	ER	HR		K	BB	Pit	Stk
Season	5.2(1			6(3x)	6(3x)	2(2x		8(1x)	3(6x)	86(1x)	54(1x)
Ocason	5-1			6-21	6-21	6-21		6-15	9-3	5-17	5-17
Career	5.2(1			6(4x)	6(4x)	2(3x		8(1x)	4(2x)	86(1x)	54(1x)
Garcer	5-11-			21-22	6-21-22	6-21-2	<u>22 6-</u>	-15-22	8-19-19	5-17-22	5-17-22
		Scorele	ss Stre	eaks					Adv.		
Active								wStr%	GB/FB	LD%	HR/FB
Longest							1	2.4%	1.0	19.0%	0.1
					Quick I	Hit:					

One of five Orioles' minor league arms to throw over 80 innings each of the past two seasons. // Fifth most innings, eighth most strikeouts and second most wins across the Orioles' system in 2022. // Struck out a career-high eight in four shutout, one-hit innings against Jersey Shore on June 15. Allowed only one earned run across his last 20.2 innings of the season, including four scoreless innings across two postseason outings. // Also spent 2019 in Aberdeen when it was the Single-A short season affiliate of the Orioles, before spending 2020 in Single-A Delmarva. // Pitched in both a starting and relief role for three seasons at 06 Miss after growing up and attending high school in Oxford. Named a Freshman All-American in 2017, with a staff low 1.57 ERA. // Had a 20-strikeout complete game for Elmira in the Perfect Game Collegiate Baseball League in the summer of 2017.

KADE	_							D		12TH RD 2	019 (WES	9/17/1997 t Virginia)
	La	st Five G	ames	(^GS / [•]	*GF)					Splits (With BO	V)
Date	Dec	IP(Pit)	R/ER	` H/H	R ′K/	BB	IR/	s	Spli	t BAÀ	HR	K/BB
8-24 v WIL	ND*	1.0(20)	0/0	0/0) 3	/1	0/0)	Hom	е		
8-27 @ WIL	ND	1.0(22)	0/0	2/0) 1	/0	0/0)	Awa	v		
9-1 v HIC	Н	1.0(18)	1/0	1/0) 1	/0	0/0		VLH	5		
9-4 v HIC	Sv*	1.0(25)	1/0	2/0) 1	/0	0/0)	vRH	Р		
9-10 @ JS	ND*	1.0(16)	1/1	1/1	2	/0	0/0		RISI	2		
					Career	State	3					
Yr	W-L	Sv/O/H	ERA	GP/S	S/F I	Р	K/B	В	R/EF	R H/HF	WHIP	HBP/WP
2019	2-0	3/3/1	0.00	13/1/	11 1	7.0	19/	7	1/0	11/0	1.06	0/3
2021	0-3	1/3/4	8.05	21/1	/4 3	B.0	45/	15	34/3	4 47/6	1.63	2/6
2022	2-1	1/1/2	1.06	13/1	/7 1	7.0	24/	6	6/2	10/2	0.94	1/1
					High							
	IP	Н		R	ER		HR		K	BB	Pit	Stk
Season	2.0(4	x) 2(3	x)	1(6x)	1(2x)	1	(2x)	4((1x)	3(1x)	38(1x)	24(1x)
Season	8-1			9 ` 10	9 ` 10	g)-10		5-8´	4-15	4-15	5-8
Career	3.0(2	2x) 8(1	x)	6(1x)	6(1x)	2	(1x)	50	(1x)	3(3x)	57(1x)	41(1x)
Career	7-6-2	2í 7-16	-21 7·	-16-21	7-16-21	5-1	18-21	7-1	`6-21	4-15-22	7-16-21	7-16-21
		Scorele	ss Stre	eaks							Stats	
Active								Sw	Str%	GB/FB	LD%	HR/FB
Longest								14	.7%	2.7	21.2%	0.3
					Quick	Hit						

2023 Spring Training NRI – Allowed an earmed run with four walks and two strikeouts in two-thirds of an inning against Detroit on 2/26. // Limited to 17 regular season innings in 2022 due to injury. Placed on the IL on 5/21 after eight innings and just one earmed run allowed to start the season for High-A Aberdeen. Sent on a rehab assignment on 8/12 to the FCL Orioles, before being sent back to Aberdeen four days later. Plitched 11 innings to close out the season for the IronBirds, including four innings of postseason action, which ended with him allowing three earmed runs in the seventh inning of game three in the South Atlantic League Championship Series – a game the IronBirds would lose 4-0. // Saw 2021 season end in late August, also due to injury in Aberdeen. His ERA and BAA were both a team worst for any picher with at least 20 innings. // Piched for the IronBirds in 2019 as the A-SS Birliafe for the Orioles in 2019. // Played three seasons for West Virginia – two as a full-time starter. His 36 career starts are eighth in school history. in school history

FEIER	VF	4/4 L						DRAFT -	16тн Rou	ND 2021	(UC IRVINE)
	La	st Five G	ames	(^GS /	*GF)				Splits (V	Vith BO	N)
Date	Dec	IP(Pit)	R/ER				s/s	Split	BAÀ	HR	K/BB
8-13 @ HV	ND [^]	4.0(50)	1/1	3/0			/0	Home	;		
8-20 v ASH	L^	4.0(75)	2/2	4/0) 6	2 0	/0	Away	,		
8-26 @ WIL	W^	5.0(72)	1/0	2/0) 4	3 0	/0	VLHÉ)		
9-1 v HIC	W	5.0(87)	2/2	1/0) 5.	4 0	/0	VRHF)		
9-8 @ JS	L^	4.0(67)	2/1	4/1	5	0 0	/0	RISP			
					Career S						
Yr	W-L	Sv/O/H	ERA	GP/S			BB	R/ER	H/HR	WHIP	HBP/WP
2021	0-1	0/1/1	3.46	6/2/			5/0	5/5	11/1	0.85	0/1
2022	11-4	0/0/0	3.25	24/1	4/3 88	.2 97	/32	37/32	80/7	1.26	7/2
Career	11-5	0/1/1	3.28	30/1	5/3 10	1.2 113	3/32	42/37	91/8	1.21	7/3
					High	S					
	IP			R	ER	HR		K	BB	Pit	Stk
Season	6.0(1	x) 6(2 0 7-3	x)	5(1x)	4(1x)	2(2x)	8	3(1x)	4(1x)	87(1x)	55(1x)
Season	6-30	0 7-3	1	7-13	7-13	7-24	5	5-19	9-1´	9-1	6-30
Career	6.0(1			5(1x)	4(1x)	2(2x)	8	3(1x)	4(1x)	87(1x)	55(1x)
Career	6-30-	22 7-31	-22 7	-13-22	7-13-22	7-24-22	2 5-	19-22	9-1-22	9-1-22	6-30-22
		Scorele	ss Stre	eaks					Adv. S		
Active							Sv	vStr%	GB/FB	LD%	HR/FB
Longest							1.	4.0%	1.0	16.0%	0.1

Quick Hit: Most wins and tenth most innings across Orioles' system in 2022. // Pitched to a 0.96 ERA in the month of June, allowing just three rune across 28 innings, while striking out 32 compared to just 10 walks. Also held opponents to .188 average in the month of June. Was a part of a combined no-hitter with Daniel Loyd and Xavier Moore on June 18, where he started and contributed five scoreless frames. Went four or more scoreless innings, including going four scoreless frames in the South Atlantic League Championship Series, // Pitched two seasons at UC Irvine, where he posted a 4.03 career ERA in 19 appearances (18 stars) across for innings, including poing after spending two seasons at Ohlone College, pitching 26 games (22 starts) with an ERA of 2.19, striking out 133 batters and walking just 33 in 119 innings. // Pitched two leason in San Ramon and entered college with a mid-80s fastball before truly developing his game at Ohlone. // Oldest of six siblings.

Quick Hit:

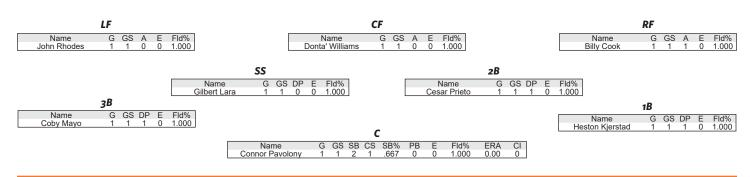
BATTING INFORMATION

QUALIFIED BATTING LEADERS

Player	AVG	Player	HR	Player	RBI	Player	SB	Player	OPS
Shayne Fontana	.500	Heston Kjerstad	1	Heston Kjerstad	2	Billy Čook	1	Heston Kjerstad	1.850
Heston Kjerstad	.500	,		Shayne Fontana	1	Heston Kjerstad	1	Shayne Fontana	1.350
Coby Mayo	.333			Coby Mayo	1			Coby Mayo	1.267
Donta' Williams	.333 .333			Connor Pavolony	1			Donta' Williams	.833
Billy Cook	.250			John Rhodes	1			Billy Cook	OPS 1.850 1.350 1.267 .833 .650
Player	2B	Player	3B	Player	XBH	Player	K	Player	BB
Shayne Fontana	1			Shayne Fontana	1	Connor Pavolony	2	Coby Mayo	2
Coby Mayo	1			Heston Kjerstad	1	Donta' Williams	2	Heston Kjerstad	1
				Coby Mayo	1	Billy Cook	1	John Rhodes	1
						Shayne Fontana	1		
						Coby Mayo	1		

GAMES BY LINEU	P Positi	ON (OPS)									Mul	ті-Н	lit G	Mul	TI-R	BI G		Номе 🖡	lun 1	RACI	KER		
Player	1st	2nd	3rd	4th	5th		6th	7th	8th	9th	2	3	4+ TO1	2	3	4+	тот	Solo 2F	3R	GS	тот	GA	Tie Last
Billy Cook	1 (.650)												0	1			0				0		
Shayne Fontana								1 (1.350)			1		1				0				0		
Heston Kjerstad		1 (1.850)									1		1	1			1	1			1	1	4/6 @ HFD
Gilbert Lara										1 (.000)			0				0				0		
Coby Mayo			1 (1.267)										0				0				0		
Connor Pavolony									1 (.500)				0				0				0		
Cesar Prieto				1 (.000)								0				0				0		
John Rhodes					1 (.65	i0)							0				0				0		
Donta' Williams						1	(.833)						0				0				0		
Team Totals											2	0	0 2	1	0	0	1	1 0	0	0	1	1	0

FIELDING STATISTICS



BATTING INFORMATION

RILIV COOK

DILLI	CUU						DRAFT - 10	TH RD 202	1 (PEF	PPERDINE)
		ast Five						lits (With		
Date	H-AI		HR	Κ	BB		Split	AVG	HR	K/BB
4-6 @ HFI	D 1-4	0	0	1	0	1	Away	.250	0	~~
							VRHP	.250	0	00
							RISP	.000	0	0
	0	41/0			er State		-	14	-	0.0
Yr	G	AVG	HR	RBI	OP		R	K	BB	SB
2021	29	.263	6	29	.81		20	41	9	10
2022	112		15	65	.72		49	139	34	25
2023	1	.250	0	0	.65		1	1	0	1
Career	142	.231	21	94	.74	2 29	70	181	43	36
			Highs						v. Sta	
	н	RBI	HR		K	BB	SB	Pull%		17.2%
Season	1(1x)	0(1x)	0(1x)		(1x)	0(1x)	1(1x)	Oppo%		28.0%
ocason							2023-4-6		, [,]	17.2%
Career	4(1x)	9(1x)	3(1x)		(6x)	2(6x)	2(5x)	GB/FB		0.8
-	9-4-21	9-4-21	9-4-21	5-2	21-22	8-27-22	8-31-22	Pit/PA		3.8
Streaks			ting					-Base		
Active	+1	4/6-Pres	1-	4, R		+1	4/6-Pres	1	-4, R	
Longest										
20.19001										

R/R | 6'1" | 200 LBS | 1/7/1999

Quick Hit:

Quick Hit: Finished with the second-most triples, fourth-most stolen bases, and sixth most strikeouts across the Orioles' system in 2022, Also finished with the seventh-most extra-base hits, eighth-most home runs and RBI, and hinth-most doubles, all with the seventh-most games played across the system. // Had best month of the season in August, where he hit .305 with five home runs, 21 RBI, seven stolen bases, and a .977 OPS. // Hit .263 (5-for-19) with a double, four RBI and three stolen bases in postseason action with High-A Aberdeen. // Began 2021 season with seven games in the Florida Complex League before being promoted to Single-A Delmarva on August 17. Batted .258 for the Shorebirds across 22 games with six home runs, 25 RBI and seven steals. Had a historic three home run, nine RBI performance, which included two grand slams, for the Shorebirds on September 4, 2021, against the Carolina Mudcats. // Regular starter all four years at Pepperdine, where he finished ninth in program history with 26 home runs, including a conference-leading 17 as a senior in 2021. Had a three-home run performance on May 22 against BYU.

SHAYI					D	RAFT - 23	RD ROUND	2019 (L)	NN UNI	
		Last Five	Games				Sp	lits (Witl	h BOW)
Date	H-A	3 RBI	HR	K	BB	SB	Split	AVG	HR	K/BB
4-1 @ DUF	R 0-3	0	0	1	1	0	Away	.500	0	00
4-6 @ HFE) 2-4	1	0	1	0	0	VRHP	.500	0	00
							RISP	.500	0	00
			C	areer	Stats					
Yr	G	AVG	HR	RBI	OPS		R	K	BB	SB
2019	51	.275	2	19	.780		34	33	21	15
2021	96	.227	8	37	.717	7 15	54	99	53	6
2022	72	.247	10	39	.783	38	42	81	39	5
2023	2	.286	0	1	.929	9 1	2	2	1	0
Career	221	.245	20	96	.75	5 32	132	215	114	26
			Highs					A	dv. Sta	ts
	н	RBI	HR	K		BB	SB	Pull%	5 4	3.7%
Season	2(1x)	1(1x)	0(4x)	1(3	x)	1(1x)	0(4x)	Oppo	% 3	31.8%
Season	2023-4-6	2023-4-6	2023-4-6	i 202`3	-4-6	2023-4-1	2023-4-6	SwStr	% 1	0.2%
Career	4(1x)	5(1x)	2(1x)	3(12	2x)	3(3x)	2(3x)	GB/FI	В	1.4
Galeel	6-6-21	7-2-22	7-2-22	7-24	-22	4-27-22	5-15-21	Pit/P/	4	4
Streaks		Hit	ting				On	-Base		
Active	+1	4/6-Pres	2-4, 2E	B, RBI,	R	+1	4/6-Pres	2-4,	2B, RE	3I, R
Longoot										
Longest										
				Quick	Hit:					

Quick Hit: Made 2023 season debut on 4/1 for Triple-A Norfolk before joining Bowie. // Played for RA12 in the 2022-23 Puerto Rican Winter League. Hi. 222 in 18 games. // Played between four different levels in 2022, starting in Bowie for the first two months of the season, where he hit. 294 with four home runs, before missing 45 games on the IL after fracturing his wrist making a leaping catch in center field. Had a successful rehab stint from late June to early July between the FCL Orioles and High-A Aberdeen, then rejoined Bowie for 14 games before being promoted to Norfolk at the beginning of August. Returned to the injured list on 8/30 through the remainder of the season for the Tides. In total, hit. 278 with an .898 OPS and a 16% walk rate in 43 games for the Baysox, with seven home runs and 27 runs bated in through 2022. // 6 triples in 2021 were tied for the most in the Orioles organization. Began 2021 with 76 games in Aberdeen before promotion to Bowie on 857 OPS in home games, but just a .582 mark in road games. // Played 17 games for Lov-A Delmarva in 2019, as well as 19 games for Short-Season Aberdeen, and 15 games for the GEL Corioles. // Began collegiate carer at Kean University as a freshman, before joining County College of Morris his sophomore year, and spending his final two years at Lynn University.

HESTON K IEDSTAD

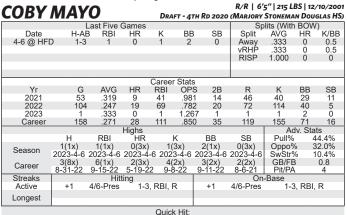
L/R | 6'3" | 205 LBS | 2/12/1999

LJIC	/14 /1.	JLKJ	IAL			Drai	FT - 1ST RD 2	2020, #2 0	VR (AF	RKANSAS)
		Last Five	Games				Sp	lits (With	BOW	/)
Date	H-AI	3 RBI	HR	K	BB	SB	Split	AÙG	HR	΄ Κ/BB
4-6 @ HFI	D 2-4	2	1	0	1	1	Away	.500	1	0
-							vRHP	.500	1	0
							RISP	1.000	0	0
				Caree						
Yr	G	AVG	HR	RBI	OP		R	K	BB	SB
2022	65	.309	5	37	.85		45	64	29	1
2023	1	.500	1	2	1.85		3	0	1	1
Career	66	.312	6	39	.86	<u>8 17</u>	48	64	30	2
			Highs						v. Sta	
	Н	RBI	HR		K	BB	SB	Pull%		10.4%
Season	2(1x)	2(1x)	1(1x)	0(1x)	1(1x)	1(1x)	Oppo%		36.1%
oodoon							2023-4-6			11.2%
Career	3(5x)	3(2x)	1(6x)		1x)	2(5x)	1(2x)	GB/FB		1.8
	9-8-22	7-6-22	4-6-23	7-2	8-22	8-17-22	4-6-23	Pit/PA		3.9
Streaks			ting	000				-Base		
Active	+1	4/6-Pres	2-4, HR	, 2RB	I, 3R	+1	4/6-Pres	2-4, HF	R, 2RI	BI, 3R
Longest										
	1			Quic	k Hit:					

Quick Hit: Enters 2023 as the No. 6 overall prospect in the Orioles' system, and the 80th overall prospect in baseball, per MLB.com // Went 12-for-27 (.444 BA) for the Orioles in Spring Training, including hitting two home runs in his spring training debut, finishing with a team-high three. // 2022 Arizona Fall League MVP, where he slashed .357/.385/.622 with five home runs, nine doubles and 17 RBI through 22 games for Scottsdale. // Was named an Organization AII-Star for the Orioles after a successful 2022 campaign between Single-A Delmarva and High-A Aberdeen. Missed the first two months of 2022 with a hamstring niury sustained in Spring Training. Upon activation on 6/10, hit. 463 with a 1.201 OPS and 17 RBI for Delmarva in 22 games, before being promoted to Aberdeen on 7/13. Struggled to maintain torrid offensive pace with the IronBifds but finished the regular season going 9-for-31 with four extra base hits before going 6-for-23 with six RBI in six postseason contests. // Did not participate in game action each of his first two seasons with the organization, due to myocarditis. Did not make professional debut until two years and one day after his draft selection. // Selected second overall by the Orioles in 2020 out of Arkanass. Was a three-year starter for the Razorbacks, finishing with a career .343 BA, 421 OBP, 129 RBI and 37 HR (7th in school history). Honors in college include 2x AII-SEC Second Team (2018, 2019), 2x Golden Spikes Watch List (2019, 2020), Preseason First Team AII-American (2020), Freshman AII-American and SEC Freshman of the Year (2018). Made College World Series twice with Razorbacks, including the Finals in 2018. // Selected in the 36th round of the 2017 MLB Draft by Seattle prior to deciding to play at Arkansas.

GILBE	RT L/	ARA					R/R 6'4	" 198 LB MiLB Fre		
		_ast Five (Games				Sp	lits (with	BOW)
Date	H-AI	3 RBI	HR	K	BB	SB	Split	AVG	HR	K/BI
4-6 @ HFI	D 0-4	0	0	0	0	0	Away	.000	0	0
-							VRHP	.000	0	0
							RISP	.000	0	0
			0	areer S	tats					
Yr	G	AVG			OPS	2B	R	К	BB	SB
2015	63	.240	1		.606		31	53	14	3
2016	59	.250	2	28	.613	10	30	59	12	2
2017	68	.198	3	23	.504	6	18	80	9	0
2018	115		5		.634		45	94	18	1
2019	133		13		.655		60	123	25	3
2021	109				.617		29	102	16	1
2022	88	.217	7		.593		21	90	16	Ó
2023	1	.000	Ó		.000		0	0	0	Ő
Career	636	.235	37 3		.612		234	601	110	10
			Highs					Ad	v. Sta	ts
	Н	RBI	HR	K		BB	SB	Pull%	(0.0%
Season	0(1x)	0(1x)	0(1x)	0(1x)	0(1x)	0(1x)	Oppo%	, (0.0%
Season	2023-4-6	2023-4-6	2023-4-6				2023-4-6	SwStr%	5 (0.0%
Career	4(4x)	5(1x)	1(37x)	4(3x)	2(7x)	1(10x)	GB/FB		0
Career	4-27-18	7-16-16	8-28-22	8-23-1	19	9-9-22	9-7-21	Pit/PA		0
Streaks		Hitt	ing					-Base		
Active	-1	4/6-Pres	~ O	-4		-1	4/6-Pres		0-4	
Longest										
	I									

Quick Hit: Signed by the Orioles in February as a minor league free agent after he elected to enter free agency from the Nationals' organization in November. // In total across two seasons for Double-A Harrisburg: 151 GP. 232 BA, 11 home runs, 24 doubles, 63 runs batted in, 140 strikeouts, 25 walks, one stolen base. // 258 BA lifetime vs Bowie // Had a season-high 9-game on-base streak between 6/19/22 and 7/222 for Double-A Harrisburg. // Started 2021 in High-A Wilmington. Hit: 220 in 39 games before initial promotion to Double-A. Harrisburg. // Started 2021 in High-A Wilmington. Hit: 220 in 39 games before initial promotion to Double-A. Harrisburg. // Started 2021 in High-A Wilmington. Hit: 220 in 39 games before initial promotion to Double-A. Harrisburg. // Started 2021 in High-A Wilmington. Hit: 220 in 39 games before initial promotion to Double-A. Harrisburg. // Started 2021 in High-A Wilmington. Hit: 220 in 39 games before initial promotion to Double-A. Harrisburg. // Started 2021 in High-A Wilmington on 24 and the acreer-best inne home runs and 49 RBI. Neas then promoted to Class-A Advanced Potomac, recording a .232 average with four home runs and 19 RBI in 52 games. // Acquired by the Nationals from the Brewers' organization on 8/3/118 as a part of the Gio Gonzalez trade. // Spent all of 2018 and the majority of 2017 in Single-A full season (Wisconsin, playing only one game in 2017 for Rookie-level Helena. // Spent antirety of 2016 in Helena at the same level, hitting. .250 in 59 games. // Originally promoted to Helena on 8/27/15 from the AZL Brewers after 12 games with them, going 9-for-44, Hit .248 for Helena in 51 games that season. // Signed by Milwaukee on 77/2/14 as an international free agent for a \$3.2 million signing bonus, which remains a record for Brewers international spending. **// R I 6's'' 1215 LBS I 12/10/200**



 Quick Hit:

 5 for 18 with 3 doubles for the Orioles in 2023 Spring Training, including multiple balls with an exit velo above 109 mph – one of only two Orioles to do so on record this spring. // Enters 2023 season as the 10th overall Orioles prospect and the No. 9 third base prospect in baseball, per MLB Pipeline. // Finished 2022 tied for the third-most home runs across the Orioles' system, along with the sixth-most RBI and the eighth-most XBH, despite missing 36 games. Also had the system's eighth-best slugging percentage last season. 17 errors were fifth-most in the Orioles' system, along with the sixth-most RBI and the eighth-most XBH, despite missing 36 games. Also had the system's for Bowie were third-most on the Bayson. // Promoted to Bowie on 6/28, but only featured in three games before being put on the IL on 7/11 through 8/9 due to back spasms. Had a career-high 6 RBI against Akron on 9/15 – had two hits on the night, including a grand slam. // Began the season with High-A Aberdeen, slashing 250/326/479 in 63 games with 13 home runs and 42 RBI. Half of his hits (32 of 64) were for cerute hases. // Spit time in 2021 between the FCL Orioles and Single-A Delmava. Earned promotion to the Shorebirds on 8/17 after hitting 329 in 26 games between the FCL Orioles squads. Played 27 games in Delmarva, finding his power swing with 14 XBH and 26 RBI of a 3.11 average. // Attended Majory Stoneman Douglas HS in Forida, the same school that three-time All-Star Anthrony Rizzo attended, in addition to Marlins starting pitcher Jesus Luzardo. May owas originally committed to play at the University of Florida before signing.

R/R | 6'1" | 195 LBS | 10/25/1999 CONNOR PAVALONY DRAFT - 7TH RD 2021 (TENNESSEE) Splits (With BOW) Last Five Games Split AVG .250 Date H-AR RBI HR K 2 BB SB HR K/BB 4-6 @ HFD 0 0 Away vRHP 0 .250 00 RISP .500 0 Career Stats G AVG HR RBI OPS 2B R BB SB Yr Κ 2021 2022 23 60 .157 .197 .590 .691 11 26 13 26 45 24 64 19 38 3 1 2023 250 500 0 0 0 Ω Caree 186 660 37 90 84 40 Highs HR Adv. Stats Pull% 45 RBI 45.5% BB SB
 1(1x)
 1(1x)
 0(1x)
 2(1x)
 0(1x)
 0(1x)

 2023 4-6
 2023 4-6
 2023 4-6
 2023 4-6
 2023 4-6
 2023 4-6
 2023 4-6
 2023 4-6
 2023 4-6
 2023 4-6
 2023 4-6
 2023 4-6
 2023 4-6
 2023 4-6
 2023 4-6
 2023 4-6
 2023 4-6
 2023 4-6
 2023 4-6
 2023 4-6
 2023 4-6
 2023 4-6
 2023 4-6
 2023 4-6
 2023 4-6
 2023 4-6
 2023 4-6
 2023 4-6
 2023 4-6
 2023 4-6
 2023 4-6
 2023 4-6
 2023 4-6
 2023 4-6
 2023 4-6
 2023 4-6
 2023 4-6
 2023 4-6
 2023 4-6
 2023 4-6
 2023 4-6
 2023 4-6
 2023 4-6
 2023 4-6
 2023 4-6
 2023 4-6
 2023 4-6
 2023 4-6
 2023 4-6
 2023 4-6
 2023 4-6
 2023 4-6
 2023 4-6
 2023 4-6
 2023 4-6
 2023 4-6
 2023 4-6
 2023 4-6
 2023 4-6
 2023 4-6
 2023 4-6
 2023 4-6
 2023 4-6
 2023 4-6
 2023 4-6
 2023 4-6
 2023 4-6
 2023 4-6
 2023 4-6
 2023 4-6
 2023 4-6
 2023 4-6
 Oppo% SwStr% 34.8% Season 11.3% GB/FB 0.9 Career 9-4-22 9-1 Hitting Pit/PA 4.1 Streaks On-Ba 4/6-Pres 1-4, RBI 4/6-Pres +1 +1 1-4. RBI Longest Quick Hit:

Missed a large portion of last season, after being placed on the injured list on April 7 through July 31. Struggled through most of the season but ended the regular season going 5-for-15 with two home runs in the month of September. However, was only 1-for-19 with a walk and 10 strikeouts across five postseason contests for the IronBirds. Four passed balls in 503 innings through last season. // In 2021, went 2-for-15 in five games with the FCL Orioles before promotion to Single-A Delmarva, where he hit .164 across 18 contests, adding 13 RBI and two stolen bases. // Started at catcher for three seasons for Tennessee, where he hit .260 his final season in 2021 while dealing with a hand injury and appeared in the College World Series.

BATTING INFORMATION

	CESAR							INTERNAT		E AGEN	NT - 2022
			_ast Five	Games				Sp	lits (With	BOW	()
	Date	H-AI	3 RBI	HR	K I	BB	SB	Split	AVG	HR	K/BB
	4-6 @ HFI	D 0-5	0	0	1	0	0	Away	.000	0	00
	0							VRHÝ	.000	0	~~~
								RISP	.000	0	00
F				C	areer St	ats					
	Yr	G	AVG	HR	RBI C	PS	6 2B	R	K	BB	SB
	2022	115	.273	11	57 .	718	28	57	74	20	5
	2023	1	.000	0		000		0	1	0	Õ
- []	Career	116		11		711		57	75	20	5
				Highs					Ac	lv. Sta	ts
		Н	RBI	HR	K		BB	SB	Pull%		1.6%
	0	0(1x)	0(1x)	0(1x)	1(1x)		0(1x)	0(1x)	Oppo%	63	2.0%
	Season	2023-4-6	2023-4-6	2023-4-6		-6 2		2023-4-6			8.6%
	~	4(2x)	5(1x)	2(1x)	2(15x		2(1x)	1(5x)	GB/FE		1.7
	Career	6-30-22	6-29-22	4-22-22			4-21-22	6-30-22	Pit/PA		3.6
	Streaks		Hit			- T			-Base		
- 11	Active	-1	4/6-Pres		5. K	1	-1	4/6-Pres		0-5. K	
	1									,	
	Longest										
_											

Quick Hit: Quick Hit: Enters the 2023 season as the No. 18 overall prospect in the Orioles' system, per MLB Pipeline. // 2023 NRI.– 3-for-14 in game action. // Hit. 188 in 10 games for Soctisdale in the 2022 Arizona Fall League, with five of his ten hits being for extra bases. // Tenth in Orioles' system in overall average and fifth in doubles. // 22 doubles for Bowie was third-highest total on Baysox in 2022. / Hit. 221 overall vs LHP and. 285 vs RHP. // Spent nine days on the injured List in early May with a Grade 1 Hamstring Sprain. // 2022 was his professional season in America. Opened the year with High-A Aberdeen, and slashed 340/3311.619 with seven home runs and 20 RBI in 25 games. Finished his stint in High-A with a 10-game hit streak. Upon promotion, saw his average drop each of his four months in Bowie stating in June, going from. 281 to hitting, 163 in September, but maintained steady power numbers, despite being heralded as more of a contact hitter prior to signing with the Orioles. // Played for parts of four seasons in the Cuban National Series, the primary professional league in the country. He played most of his career with Elefantes de Cienfuegos in his hometown. In his complete foreign career, he slashed. 370/433/520 with 11 home runs and 39 runs driven in over 157 games. He was and/a league-corod 44-game hitting streak when his career in Cuba ended upon defecting. // Played with the Cuban National Team arrived in Maim to complete the 2021 Olympic Baseball Qualifiers. // Upon arriving in the United States, trained with 10-year MLB vet Andres Blanco as a fielding coach.

JOHN	RHO	DES					R/R 6'0 Draft -	0" 200 L 3RD RD 2		
		Last Five	Games				Sp	lits (With	n BOW)
Date	H-AI	3 RBI	HR	K	BB	SB	Split	AVG	HR	K/BB
4-6 @ HFI) 1-4	1	0	1	1	0	Away	.250	0	1
Ŭ							VRHÝ	.250	0	1
							RISP	.500	0	0
			C	areer	State	6				
Yr	G	AVG	HR	RBI	OP	S 2B	R	K	BB	SB
2021	29	.259	2	23	.70	2 4	23	19	12	6
2022	83	.237	5	44	.73	7 18	55	72	47	16
2023	1	.250	0	1	.65	0 0	1	1	1	0
Career	113	.243	7	68	.72	7 22	79	92	60	22
			Highs					A	dv. Sta	ts
	н	RBI	HR	ŀ	(BB	SB	Pull%	, 4	3.0%
Cassan	1(1x)	1(1x)	0(1x)	1(1	lx)	1(1x)	0(1x)	Oppo ⁹	6 3	5.7%
Season	2023-4-6	2023-4-6	2023-4-6	i 2023	3-4-6	2023-4-6	2023-4-6	SwStr	%	8.1%
0	4(1x)	5(1x)	1(7x)	3(2	2x)	3(1x)	2(5x)	GB/FE	3	0.9
Career	7-31-22	8-19-21	7-24-22		7-22	5-13-22	7-31-22	Pit/PA	۱.	4.1
Streaks			ting				On	-Base		
Active	+1	4/6-Pres		RBI, F	2	+1	4/6-Pres	1-4	1, RBI,	R
Longoot										
Longest										
				0	1.1.1					

Quick Hit:

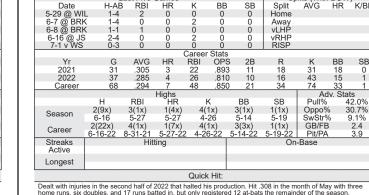
Quick Hit: Ranked as the No. 21 overall prospect in the Orioles' system entering the 2023 season, per MLB Pipeline. // Went 17-for-90 (189) with 9 RBI for the Bayson in 25 games to close last season. First Double-A hit was an RBI triple. // Promoted from High-A Aberdeen ahead of August after slashing. 259/389/428 in 58 games, hitting five home runs. 35 RBI, and going 16-for-16 in stolen base attempts. // Roommates with Colon Cowser at High-A Aberdeen, revealed to Orioles reporters that Cowser was taking up the entire kitchen table while constructing a Lego Milenium Facon from Star Wars. // Spent two seasons at the University of Kentucky, and slashed .294/.471/548 in 69 games with 12 home runs and 55 RBI. // Was eligible for the draft after just two collegiate seasons when MLB moved the 2021 Draft from June to July, allowing his birthday to come before the 8/27 cutoff point. // National Co-Freshman of the Year in 2020, where he was second in the nation with 10 doubles, in addition to hitting .426 with 19 RBI in just 17 games. // Was a catcher until he broke his back his freshman year of high school and was told he could never catch again.

RAMON RODRIGUEZ

R/R | 6'0" | 210 LBS | 10/30/1998 MILB FA - 2021

Last Five Games Splits (With BOW)	
Date H-AB RBI HR K BB SB Split AVG HR	K/BB
9-4 v LHV 3-4 2 0 0 0 0 Home .333 0	0
9-7 @ MEM 1-3 1 0 0 0 0 Away .250 0	0
9-8 @ MEM 3-3 1 0 0 0 0 VRHP .286 0	0
9-10 @ MEM 0-3 0 0 2 0 0	
9-17 @ AKR 1-4 0 0 0 0 0	
Career Stats	
Yr G AVG HR RBI OPS 2B R K BB	SB
2016 1 .000 0 0 .000 0 0 0 0	0
2017 32 .315 2 24 .837 8 17 17 10	0
2018 70 .230 1 26 .582 9 22 30 22	0
2019 36 .283 3 16 .791 9 11 25 12	0
2021 54 .253 5 29 .688 10 20 39 13	0
2022 63 .272 3 27 .676 5 26 27 15	7
Career 256 .263 14 122 .689 41 96 138 72	7
Highs Adv. State	
H RBI HR K BB SB Pull% 43	3.4%
	3.5%
9-8 7-9 9-3 9-10 8-23 5-10 SWStr% 12	2.7%
	1.6
7-2-18 7-9-22 7-24-21 9-3-21 7-26-18 5-10-22 PII/PA	3.5
Streaks Hitting On-Base	
Active	
Longest	
Longest	
Quick Hit:	

Curick Hit: Stats overall for the Baysox: 5-for-24, 3 doubles, RBI // 2023 Spring Training NRI – 1-for-3 at the plate in Grapefruit League action. // Participated in the Puerto Rican Winter League for the second straight season in 2022-23. Hit 1-84 in 26 games en route to a league championship with Indios de Mayaguez. // Had a brief stint in Triple-A Norfolk in the beginning of September, going 10-for-17 with a home run and 6 RBI in five games, but ended 2022 with a two-game came on Bowie, where he hit a pair of doubles in seven at-bats. Began the season with High-AAberdeen, slashing. 2571/3201/361 in 31 games, hitting one home run and occuring 13 RBI. // Spent 2021 mostly split between Low-A Delmarva and High-AAberdeen but made three separate two-game stints with Bowie in July, August, and September, going a combined 3-for-17 with a double and an RBI. // Originally drafted by the Los Angeles Dodgers in the 30th round of the 2016 draft from the Puerto Rico Baseball Academy, the same academy as Carlos Correa. // Has not played in more than 70 games in a single season in his career.



Last Five Games

Dealt with injuries in the second half of 2022 that halted his production. Hit .308 in the month of May with three home runs, six doubles, and 17 runs batted in, but only registered 12 at-bats the remainder of the season. Placed on the injured list June 21, before being briefly removed, then reinstated on July 3 for the remainder of the season. // Began 2021 playing seven games for the FCL Orioles before promotion to Single-A Delmarva, where he slashed .316/.420/.516 across 24 games, with three home runs and 20 runs batted in. // Started all four years at Division II Forida Southerm, where he finished third in program history with 33 home runs, despite having two seasons shortened due to the COVID-19 pandemic (146 GP).

7ACH WATSON

JACOB TETER

R/R | 6'0" | 160 LBS | 6/25/1997

L/L | 6'6" | 225 LBS | 2/26/1000

13TH RD 2021 (FLORIDA SOUTHERN)

Splits (With BOW)

K/BB

SB

0

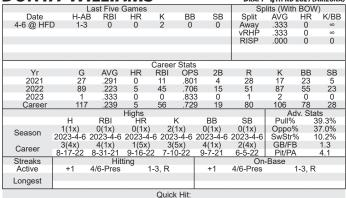
DRAFT

LACII		501					DI	RAFT - 3RL) KD 20	019 (LSU)
	L	ast Five	Games				Sp	lits (With	BOW	/)
Date	H-AE	B RBI	HR	K	BB	SB	Split	AVG	HR	K/BB
9-14 @ AKI		1	0	1	0	0	Home	.199	5	4.1
9-15 @ AKI		0	0	1	1	0	Away	.200	3	9.1
9-16 @ AKI		0	0	1	0	0	vLHP	.269	1	4
9-17 @ AKI	R 1-4	1	0	2	0	0	VRHP	.186	7	6.8
9-18 @ AKI	R 1-3	1	0	1	1	0	RISP	.182	0	8.6
					Stats					
Yr	G	AVG	HR	RBI	OPS		R	K	BB	SB
2019	36	.224	5	17	.726		26	30	10	5
2021	105	.248	21	66	.762		63	122	22	24
2022	95	.199	8	32	.577		40	123	20	5
Career	236	.226	34	115	.684	38	129	275	52	34
			Highs					Ac	lv. Sta	
	н	RBI	ЪНR		K	BB	SB	Pull%		57.0%
Season	3(3x)	6(1x)	1(8x)		9x)	2(2x)	1(5x)	Oppo%		23.4%
Jeason	9-15	8-31	9-7		-2	5-21	9-10	SwStr?		20.3%
Career	3(9x)	6(1x)	2(2x)		6x)	2(2x)	3(1x)	GB/FE		1
Career	9-15-22	8-31-22	8-10-21	9-2	2-22	5-21-22	7-7-21	Pit/PA		3.7
Streaks		Hit	ting				On	-Base		
Active			•							
Longest										
Longest										
				Quick	Hit:					

Quick Hit: Second-most strikeouts on the Baysox and the eighth-most across the Orioles' system in 2022. // Hit a season-high. 290 in the month of September to close the season and hit 296 with a .33 OBP against left-handed pitching, versus a. 186 average and .235 OBP vs right-handers. // Had a brief LL stint in late Mayleatry June and a brief developmental list stint from 8/17-8/30. Went on an O-for-21 skid from 5/13 to 5/13, broke out of it on 5/13 when he began a stretch of five at bats where he hit for the cycle. Went 3-for-5 on 5/13 with the first three legs, including an RBI triple in the tenth inning of a Bowie loss, and hit a solo home run of his first at bat of the following game on 5/15. // Listed as the best defensive outfielder in the Orioles' organization entering 2022. // 21 home runs in 2021 ranked fourth in the Orioles' OPS was only good for 38th in the organization. // When combined with his 24 stolen bases, Watson was the only player in the system with a 20-20 season in 2021, and the first since DJ Stewart in 2017. // First selected by Boston in the 40th round of the 2018 draft but elected not to sign. // Played 49 games in Bowie, 56 in Aberdeen. In 2019, played 16 games in Delmarva, 20 in Aberdeen. // Two-time RBCA Gold Glove Team and SEC All-Defensive Team (2018, 2019) at LSU. Also was named to 2017 College World Series All-Tournament Team, as he went 9-for-26 (346) with LSU Losing in the Finals to Florida. // Played infield before arriving at LSU and was heralded as the fastest player in the state of Louisiana in high school.

DONTA' WILLIAMS

L/L | 5'10" | 185 LBS | 6/30/1999 DRAFT - 4TH RD 2021 (ARIZONA)



Fifth-most steals across the Orioles' system in 2022. // Promoted to Bowie on September 16 from High-A Aberdeen. Homered to right-center field on the very first pitch he saw in Double-A and drew a season-high three walks in the same game. Also doubled the final game of the regular season. Spent his first 86 games with High-A Aberdeen, slashing. 222/349/342 with four home runs and 42 RBI. Also stole 23 bases in 28 attempts. // Appeared in 21 games with Single-A Deimarva in his draft year, slashing. 286/343/364 // Three-year starter at the University of Arizona, named an ABCA First Team All-American in his final season after hitting. 342 in 62 games with eight home runs and 49 RBI, while also drawing 50 walks and striking out only 40 times. Two-time Pac-12 All-Defensive Team (2019, 2021).

MISCELLANEOUS STATISTICS

RUNS BY INNING

Inning	1s		2nd	3	rd	4th		5th	6tl	1	7th	8th	9	th	Total		
Орр	0		0		0	0		0	0		0	0		0	0		
Bowie	0		0		0	1		0	6		0	0		1	8		
Diff	0		0		0	1		0	6		0	0		1	8		
STATISTICS BY	Монтн																
	G	AVG	OPS	R	HR	K	BB	SB	Rec	Sv/O	ERA	WHIP	К	BB	HR	SB	BAA
Overall	1	.257	.781	8	1	9	4	2	1-0	1/1	0.00	0.89	10	3	0	2	.167
APR	1	.257	.781	8	1	9	4	2	1-0	1/1	0.00	0.89	10	3	0	2	.167
MAY (2022)	25	.246	.749	114	24	217	103	14	8-17	2/7	5.46	1.47	230	77	44	7	.278
JUN (2022)	28	.253	.760	136	34	231	95	20	13-15	8/13	4.74	1.33	248	76	31	11	.262
JUL (2022)	23	.247	.778	111	31	213	83	7	15-8	8/10	3.21	1.13	226	60	26	17	.220
AUG (2022)	27	.265	.790	178	32	267	110	12	17-10	9/14	4.16	1.27	251	105	32	22	.226
SEP (2022)	16	.218	.692	76	18	171	72	5	6-10	3/6	4.48	1.27	155	45	21	12	.242

SINGLE-GAME HIGHS - TEAM (2022)

Single-Game Higi	нs - Теам (2022)						SHUTOUTS	
	Bo	wie	Opp	onent	Teams C	ombined	DATE OPP W/L FINA	PITCHERS (WP BOLD)
	at PGS	Away	at PGS	Away	at PGS	Away	4/6 HFD W 8-0	Armbruester. McDermott
Runs	20 (1x 4-19 vAKR)	8 (1x 4-06 vHFD)	17 (1x 5-26 vERI)	0 (69x 9-17 vHBG)	26 (1x 4-19 vAKR)	8 (1x 4-06 vHFD)		
Hits	17 (1x 5-29 vERI)	9 (1x 4-06 vHFD)	22 (1x 5-26 vERI)	5 (1x 4-06 vHFD)	27 (1x 5-26 vERI)	14 (1x 4-06 vHFD)		
Fewest Hits	1 (1x 8-13 vAKR)	0 (68x 9-17 vHBG)	0 (1x 5-08 vHBG)	0 (68x 9-17 vHBG)	5 (2x 7-14 vAKR)	0 (68x 9-17 vHBG)		
Doubles	6 (1x 6-30 vRIC)	2 (1x 4-06 vHFD)	7 (1x 5-26 vERI)	0 (69x 9-17 vHBG)	8 (2x 5-26 vERI)	2 (1x 4-06 vHFD)		
Triples	1 (5x 8-26 vALT)	0 (69x 9-17 vHBG)	1 (7x 9-09 vRIC)	0 (69x 9-17 vHBG)	1 (12x 9-09 vRIC)	0 (69x 9-17 vHBG)		
Home Runs	5 (1x 7-31 vALT)	1 (1x 4-06 vHFD)	5 (1x 5-24 vERI)	0 (69x 9-17 vHBG)	7 (2x 8-17 vSOM)	1 (1x 4-06 vHFD)		
GIDP	2 (6x 7-29 vALT)	0 (69x 9-17 vHBG)	3 (1x 7-17 vAKR)	1 (1x 4-06 vHFD)	3 (6x 7-30 vALT)	1 (1x 4-06 vHFD)		
K, Batters	17 (3x 8-19 vSOM)	9 (1x 4-06 vHFD)	16 (2x 9-11 vRIC)	10 (1x 4-06 vHFD)	31 (1x 8-19 vSOM)	19 (1x 4-06 vHFD)	WALK-OFF PLAYS	
Fewest K, Batters	1 (1x 6-14 vBNG)	0 (68x 9-17 vHBG)	3 (1x 7-17 vAKR)	0 (68x 9-17 vHBG)	7 (1x 6-14 vBNG)	0 (68x 9-17 vHBG)		
BB, Batters	11 (3x 5-05 vHBG)	4 (1x 4-06 vHFD)	10 (1x 4-09 vRIC)	3 (1x 4-06 vHFD)	16 (1x 5-05 vHBG)	7 (1x 4-06 vHFD)	DATE OPP W/L FINA	L Batter/Run Pitcher Play
Fewest BB, Batters	0 (2x 9-07 vRIC)	0 (68x 9-17 vHBG)	0 (4x 7-14 vAKR)	0 (68x 9-17 vHBG)	0 (1x 5-27 vERI)	0 (68x 9-17 vHBG)		
HBP	5 (1x 6-29 vRIC)	3 (1x 4-06 vHFD)	2 (4x 9-11 vRIC)	0 (69x 9-17 vHBG)	5 (1x 6-29 vRIC)	3 (1x 4-06 vHFD)		
Stolen Bases	4 (1x 5-08 vHBG)	2 (1x 4-06 vHFD)	2 (9x 8-21 vSOM)	2 (1x 4-06 vHFD)	4 (2x 5-08 vHBG)	4 (1x 4-06 vHFD)		
Caught Stealing	1 (9x 9-08 vRIC)	1 (1x 4-06 vHFD)	1 (17x 9-06 vRIC)	1 (1x 4-06 vHFD)	2 (3x 8-28 vALT)	2 (1x 4-06 vHFD)		
Errors	4 (1x 5-17 vHFD)	1 (1x 4-06 vHFD)	3 (1x 8-23 vALT)	1 (1x 4-06 vHFD)	4 (3x 8-23 vALT)	2 (1x 4-06 vHFD)		

SINGLE-GAME HIGHS - INDIVIDUALS (2022)

	St	tat		Pla	yer		Date	Орр
Hits	2 (2x)	F	leston	Kjerstad		4/6	HFD
2B	1 (2x)		Coby	Mayo		4/6	HFD
3B	2 (1x)	H	ludsor	Haskin	8/3	2/202	2 HBG
HR	1(1x)	H	leston	Kjerstad		4/6	HFD
BB	2 (1x)		Coby	Mayo		4/6	HFD
K	2 (2x)	D	Donta'	Villiams		4/6	HFD
SB	1 (2x)	H	leston	Kjerstad		4/6	HFD
R	3 (1x)	H	leston	Kjerstad		4/6	HFD
RBI	2 (1x)	H	leston	Kjerstad		4/6	HFD
TB	5 (1x)	H	leston	Kjerstad		4/6	HFD
	St			Die	Vor		Date	Onn
15	Sta				yer nbruester			Орр
IP		(1x)				4/6	HFD	
BB	· · ·	1x)		-	lcDermott		4/6	HFD
K	6 (1x)	Ch	ayce N	1cDermott		4/6	HFD
HR	5 (1x)		Antoni	o Velez	5/2	24/202	22 ERI
Pitches	73	(1x)	Ju	stin Arı	nbruester		4/6	HFD
Strikes	46	(1x)	Ju	stin Arı	nbruester		4/6	HFD
		Stat	Opp	Date			Stat	From
Largest C	rowd	5625	@	4/6	Win Stree	ak	1	4/6 - 4/6
Longest G			@	4/6	Losing Str		7	5/12/2022 -

LONGEST HIT STREAKS

DNGEST SCORELESS STREAKS		
ngest Scoreless Streaks		
NGEST SCORELESS STREAKS		
NGEST SCORELESS STREAKS		

COMEBACK WINS IN LAST TWO INNINGS

DATE OPP	DOWN FINAL	HOW

BLOWN GAMES IN LAST TWO INNINGS

DATE OPP LED FINAL HOW

THE LAST TIME IT HAPPENED

Baysox Complete Game (9 innings)	Michael Baumann vs. RIC, 8/14/19	Opponent's Three Home Run Game	Dylan Cozens (REA), 8/3/16
Opponent's Complete Game (9 innings)	Sean Brady (ALT), 8/23/19	Baysox Back-to-Back Home Runs	Maverick Handley (Solo) and Chris Givin vs. RIC 9/9/22
Baysox CG Shutout	Michael Baumann vs. RIC, 8/14/19	Opponent's Back-to-Back Home Runs	Elehuris Montero and Coco Montes vs. HFD, 7/25/21
Opponent's CG Shutout	Chance Kirby (ERI), 5/27/22 (5 Innings)	Baysox Back-to-Back-to-Back Home Runs	Hudson Haskin (GS), Shayne Fontana, and Dylan Harris vs. AKR, 4/19/22
Both teams score 10+, Game	6/2/22 @ ALT (L, 13-12)	Baysox Walk-Off Home Run	Colton Cowser vs. Altoona, 8/28/22
Baysox No-Hitter	Michael Baumann vs. Harrisburg, 7/16/19	Opponent's Walk-Off Home Run	Logan O'Hoppe @ REA, 5/15/22
Opponent's No-Hitter	Jimmy Journell (New Haven), 9/2/01 - G1	Baysox Leadoff Home Run	Connor Norby @ AKR, 9/14/22
Baysox No-Hitter, Combined	Garrett Stallings, Morgan McSweeney, 5/8/22 G1 vs. HBG	Opponent's Leadoff Home Run	Jose Tena (AKR) 9/14/22
Opponent's No-Hitter, Combined	L. Severino, S. Semple, R. Marinaccio @ SOM, 8/8/21	Baysox Pinch Hit Home Run	Malquin Canelo @ RIC, 7/30/21
Baysox CG One-Hitter	Brandon Erbe vs. HBG, 9/5/09 - G1	Opponent's Pinch Hit Home Run	Kevin Mahar (REA), 6/24/10
Opponent's CG One-Hitter	Mitch Keller (ALT), 9/7/17	Baysox Five-Hit Game	Cedric Mullins @ HBG, 9/7/19 (WDCS Game 4)
Baysox CG Two-Hitter	Terry Doyle @ AKR, 7/3/15	Opponent's Five-Hit Game	Joey Terdoslavich (BNG), 7/25/18
Opponent's CG Two-Hitter	Chance Kirby (ERI), 5/27/22 (5 Innings)	Baysox Triple Play	vs. HBG, 6/29/00 (7th)
Baysox Hit for the Cycle	Cedric Mullins @ HBG, 9/7/19 (WDCS Game 4)	Opponent's Triple Play	AKR, 7/3/09 (4th)
Opponent's Hit for the Cycle	Josh Satin (BNG), 6/24/11	Doubleheader Sweep, Home	vs. AKR, 7/15/22
Baysox Grand Slam	Cesar Prieto vs. RIC 6/29/22	Doubleheader Sweep, Road	@ HBG, 9/8/21
Opponent's Grand Slam	Jordan Groshans vs. New Hampshire, 6/25/21	Six-Game Sweep, Home	vs. REA, 5/11 - 5/16/21
Baysox Two Home Run Game	Connor Norby at ERI 8/30/22	Six-Game Sweep, Road	@ HBG 8/2 - 8/7/22
Opponent's Two Home Run Game	Dane Myers (ERI), 6/22/22	Opponent Six-Game Sweep, Home	None
Baysox Three Home Run Game	Hudson Haskin vs. RIC 4/10/22	Opponent Six-Game Sweep, Road	None

TEAM INFORMATION

RANSACTIONS				161 IN 20
# Date	First Half Transactions	# Date	Second Half Transactions	

Award Winners

PLAYER

AWARD

STATS

EJECTIONS

DATE PERSONNEL

REASON

COACHING STAFF

Manager - Kyle Moore

2023 will be Kyle Moore's second season as the manager of the Baysox, and his 14th within the Orioles' organization. After leading Bowie to a division-best 14-28 through the back half of last season, Moore continues to display consistency at the helm of recent successful teams throughout the Orioles sys-tem. Moore led Class-A Delmarva to a minor league-best 90 wins as manager in 2019. The Shorebirds were named MiLB.com's Team of the Year and Moore won South Atlanic Manager of the Year honors. Moore's career managerial record sits at 254-216 (540) entering the 2023 season. Prior to his managerial career, Moore also spent three seasons as a player/coach in the Orioles managerial career, Moore also spent three seasons as a player/coach in the Orioles system (2013 Frederick Keys, 2014 Bowie Baysox, 2015 Delmarva Shorebirds). He then took a position as the Shorebirds hitting coach in 2016, before joining the Keys in the same role in 2017. Moore played collegiately at Alabama, before signing with Battimore as an undrafted free agent in 2010. He currently resides in Sarasota alongside his wife Whitney, and his two daughters, Madilyn and Cameron. Hitting Coach - Sherman Johnson

DATE

Sherman Johnson makes his coaching debut, as he joins the Baysox staff as the hitting coach in 2023. Johnson had a brief stint in the major leagues with the Los Angeles Angels back in 2018 and spent parts of nine minor league seasons across the Angels, Reds and Minnesota Twins organizations. Johnson's Japking career most recently landed him in independent ball this past season with the Kane County Cougars. Johnson as Japked two seasons collegiately at Florida State.

Pitching Coach - Forrest Herrmann

Priching Coach - Forrest Herrmann Forrest Hermann joins the Bowie Baysox coaching staff in his second season with the Orioles organization. He served as the pitch-ing coach of the Aberdeen IronBirds during the 2022 season, helping Aberdeen clinch a first-half division title and make it all the way to game three of the South Atlantic League Championship Series. Hermann guided one of the best staffs in the SAL last season, which led the league in strikeouts. Prior to joining the Orioles organization, Hermann spent two seasons as a pltching coach within the Cincinnati Reds organization. Hermann also served as a pltching strategist in 2019 for the Seattle Mariners organization at their facility in Peoria. Hermann also worked with current Orioles left-hander John Means at P3 Premier Pltching Performance center in Missouri. He pltched for three seasons at the University of Evansville prior to his coaching career.

Fundamentals Coach - Tim DeJohn

UMPIRE

Tim DeJohn returns to the Baysox in 2023 for a second season as Fundamentals coach. However, DeJohn also received a promotion this season and will also serve as the Minor League Infield Coordinator at all levels. DeJohn has been a part of the Onoles' staff since November 2019. Prior to joining the organization, DeJohn had an extensive background in the college ranks. He served as an assistant coach at the University of Memphis between 2017 and 2019 and was an assistant at the University of Hartford the two seasons prior. DeJohn played at Western Connecticut State from 2003-2008.

Development Coach - Ryan Goll

Ryan Goll, much like pitching coach Forrest Hermann, is making a jump from High-A in 2023. Goll serves as the Baysox develo-other filling the same role for Aberdean last season. Goll has also been promoted to Offseason Camp Coordinator entering 2023. Goll first served as a Player Development Intern for the Orioles organization in 2020, before joining the minor league staff full-time n 2021. Goll attended the University of Minnesota, where he began as a bullpen catcher and Head Student Manager from 2015-2018, before moving on to be a Student Undergraduate Assistant Coach in September of 2018.

GAME-BY-GAME

Date Time Opp Final WP LP SV Rec TOG Att Stk.500Plc GB Note	Date Time Opp Final WP LP SV Rec TOG Att Stk.500Plc GB Note
4/6 7:10 @HFD W/8-0 Armbruester Williams McDermott 1-0 2:37 5625 +1 +1 T1+0.5	6/28 6:35 SOM
4/7 7:10 @HFD	6/29 6:35 SOM
4/8 1:10 @HFD 4/11 6:35 AKR	6/30 7:05 SOM 7/1 6:35 SOM
4/12 6:35 AKR	7/2 6:35 SOM
4/13 6:35 AKR	7/3 6:05 SOM
4/14 7:05 AKR	7/4 6:35 @RIC
4/15 6:35 AKR 4/16 1:05 AKR	7/5 6:35 @RIC
4/16 1.05 AKK 4/18 6:00 @ALT	7/6 6:35 @RIC 7/7 6:35 @RIC
4/1911:00a @ALT	7/8 6:05 @RIC
4/20 6:00 @ALT	7/9 1:35 @RIC
4/21 6:00 @ALT	7/14 7:05 AKR
4/22 4:00 @ALT 4/23 1:00 @ALT	7/15 6:35 AKR 7/16 1:05 AKR
4/2511:05a RIC	7/18 6:35 HBG
4/26 6:35 RIC	7/19 6:35 HBG
4/27 6:35 RIC	7/20 6:35 HBG
4/28 7:05 RIC 4/29 6:35 RIC	7/21 7:05 HBG 7/22 6:35 HBG
4/30 1:05 RIC	7/23 1:05 HBG
5/2 11:05a ERI	7/25 12:05 @SOM
5/3 6:35 ERI	7/26 7:05 @SOM
5/4 6:35 ERI 5/5 7:05 ERI	7/27 7:05 @SOM 7/28 7:05 @SOM
5/6 6:35 ERI	7/29 7:05 @SOM
5/7 1:05 ERI	7/30 5:05 @SOM
5/9 6:30 @HBG	8/1 6:35 POR
5/10 6:05 @HBG 5/11 11:00a@HBG	8/2 12:05 POR 8/3 6:35 POR
5/12 7:00 @HBG	8/4 7:05 POR
5/13 6:00 @HBG	8/5 6:35 POR
5/14 1:00 @HBG	8/6 1:05 POR
5/16 6:35 ALT 5/17 6:35 ALT	8/8 6:35 @RIC 8/9 6:35 @RIC
5/18 6:35 ALT	8/10 6:35 @RIC
5/19 7:05 ALT	8/11 6:35 @RIC
5/20 6:35 ALT	8/12 6:05 @RIC
5/21 1:05 ALT 5/2311:05a@AKR	8/13 1:35 @RIC 8/15 6:35 ALT
5/24 6:35 @AKR	8/16 6:35 ALT
5/25 6:35 @AKR	8/17 6:35 ALT
5/26 7:05 @AKR	8/18 7:05 ALT
5/27 7:05 @AKR 5/28 6:35 @AKR	8/19 6:35 ALT 8/20 1:05 ALT
5/30 6:35 HBG	8/22 6:05 @ERI
5/31 6:35 HBG	8/23 6:05 @ERI
6/1 6:35 HBG	8/24 6:05 @ERI
6/2 7:05 HBG 6/3 6:35 HBG	8/25 6:35 @ERI 8/26 6:05 @ERI
6/4 1:05 HBG	8/27 1:35 @ERI
6/6 6:05 @ERI	8/29 6:35 @AKR
6/7 6:05 @ERI	8/30 6:35 @AKR
6/8 6:05 @ERI 6/9 6:35 @ERI	8/31 6:35 @AKR 9/1 7:05 @AKR
6/10 6:05 @ERI	9/1 7:05 @AKR 9/2 7:05 @AKR
6/11 1:35 @ERI	9/3 6:05 @AKR
6/13 6:35 RIC	9/5 6:35 NH
6/14 6:35 RIC 6/15 6:35 RIC	9/6 6:35 NH 9/7 6:35 NH
6/16 7:05 RIC	9/7 0.35 NH 9/8 7:05 NH
6/17 6:35 RIC	9/9 6:35 NH
6/18 1:05 RIC	9/10 1:05 NH
6/20 6:00 @ALT 6/21 6:00 @ALT	9/12 6:30 @HBG 9/13 6:30 @HBG
6/21 6:00 @ALT 6/22 6:00 @ALT	9/13 6:30 @HBG 9/14 6:30 @HBG
6/23 6:00 @ALT	9/15 7:00 @HBG
6/24 6:00 @ALT	9/16 1:00 @HBG
6/25 6:00 @ALT	9/17 1:00 @HBG
# - Innings Played Other Than 9 PPD - Postponed CLD - Canceled * - Game Completed Early	: - YYAIK-UII YYIII `` - YYAIK-UII LUSS