

Omaha Storm Chasers | 12356 Ballpark Way, Papillion, Nebraska 68046 | (402) 738-5100 | OmahaStormChasers.com | @OMAStormChasers

UPCOMING SCHEDULE & PROBABLE PITCHERS

UPCOMING GAMES	OPPONENT	TIME (CT)	PROBABLE PITCHERS	
Tuesday, April 18	GWINNETT	6:35 p.m. CT	LHP Austin Cox (0-0, 3.86 ERA) vs. TBD	
Wednesday, April 19	GWINNETT	12:05 p.m. CT	RHP Jonathan Heasley (0-1, 11.68 ERA) vs. TBD	
Thursday, April 20	GWINNETT	6:35 p.m. CT	LHP Drew Parrish (1-0, 2.70 ERA) vs. TBD	
Friday, April 21	GWINNETT	6:35 p.m. CT	RHP Max Castillo vs. TBD	

(UNDERLINE = MILB LEADER) (BOLD = TRIPLE-A LEADER) (ITALICS = TRIPLE-A WORST)								
Ø				Ø				
.280 (5тн)		AVG >	.293 (1st)	6.57 (20тн)	ERA >	• 5.85 (17тн)		
93 (3rd)		R >	<u>103 (1sт)</u>	1.68 (19тн)	WHIP>	• 1.65 (18тн)		
130 (3rd)	<	н	120 (бтн)	.292 (19тн)	AVG >	• .269 (16тн)		
24 (1st)	<	HR	19 (7тн)	115.0 (12тн)	< IP	103.0 (20тн)		
59 (8тн)		BB >	62 (бтн)	137 (20тн)	Н >	 111 (^т8тн) 		
114 (6тн)	<	ĸ	125 (10тн)	91 (19тн)	R >	• 81 (17тн)		
21 (^т 4тн)	<	SB	8 (^т 19тн)	21 (^т 18тн)	HR >	• 18 (16тн)		
.366 (бтн)		OBP >	.398 (^т 1sт)	56 (11тн) 🔹	< BB	59 (⊺13тн)		
.511 (3rd)		SLG >	.516 (2ND)	123 (т10тн)	< K	111 (16тн)		
.877 (5тн)		OPS >	.914 (1sт)	0 (т8тн)	SHO -	- 0 (т8тн)		
ALL-TIME vs. Cubs								

Since 2005: ALL-TIME in Omaha	74-72 (.507)
Since 2005: ALL-TIME in Iowa	68-88 (.436)

2023 vs. Cubs	2-2 (.500)
2023 at Werner Park	
2023 at Principal Park	2-2 (.500)

DATE H/R SCORE WIN LOSS SAVE R. Elías M. Mayers M. Rodríguez 4/12 4/13 4/14 4/15 W. 10-6 J. Kowa Thompson N. Neidert J. Heasley C. Snider W. 11-8 M. Rodríguez N. Wittgren PPD/Rain 4/16 G1 4/16 G2 8/10 8/11

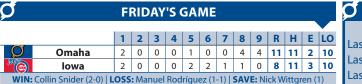
STORM CHASERS ON THE RISE

/		
Omaha players that appear	on a Top-30 Royals p	rospects ranking 🥆
PLAYER (POSITION)	MLB PIPELINE	B ASEBALL AMERICA
Maikel Garcia (INF)	Royals No. 3	Royals No. 6
Nick Loftin (INF/OF)	Royals No. 4	Royals No. 10
Tyler Gentry (OF)	Royals No. 8	Royals No. 7
Samad Taylor (INF/OF)	Royals No. 21	Royals No. 24
Tucker Bradley (OF)	Royals No. 25	-
Jackson Kowar (RHP)	-	Royals No. 17
Max Castillo (RHP)	-	Royals No. 18

STORM CHASERS PRESS BOX

Game Notes compiled by Nicholas Badders

Omaha Storm Chasers gameday information, as well as the 2023 Storm Chasers Media Guide can be found at milb.com/omaha/ballpark/media or by scanning the QR code to the right.



DES MOINES, IOWA - Despite trailing by four runs after the seventh inning, the Omaha Storm Chasers stirred up a comeback and scored four in the eighth and four in the ninth to come-from-behind and beat the Iowa Cubs, 11-8 on Friday at Principal Park.

- Omaha struck first, scoring two runs in the top of the 1st on a two-run single from đ Nick Loftin, who added one more run in the 5th on a sac fly, at the time for a 3-2 lead. lowa tied the game in the bottom of the 1st inning with a pair of runs, then took a lead in the bottom of the 5th with a pair of RBI singles ... the Cubs added two more đ
- runs of insurance in the 6th and one in the 7th for a 7-3 lead heading to the 8th. In the top of the 8th, the Chasers immediately began to mount a comeback, as **Freddy** Fermin opened the inning with a double, then Dairon Blanco was hit by a pitch.
- Pinch-hitter Tucker Bradley came off the bench and drove a two-run double into the gap on the first pitch he saw, then scored from third on an RBI single from Tyler Gentry with two outs, Gentry scored from second base and tie the game on a dropped fly ball by I-Cubs right fielder *Brennen Davis* that put **Logan Porter** on second. Iowa took back the lead in the bottom of the eighth, as **Collin Snider** issued a bases-
- loaded walk to Mike Tauchman to move the score to 8-7 Chasers hitters got back to work in the ninth inning, as **CJ Alexander** walked, Fermin reached on another Cubs error and Blanco walked to load the bases for Bradley, who đ
- again came through in the clutch and singled home Alexander to tie the game at 8-8 Samad Taylor immediately gave Omaha the lead with a groundout that scored Fermin from third and Maikel Garcia doubled in two runs of insurance. đ
- đ Nick Wittgren took over in the bottom of the ninth and allowed a leadoff single, but proceeded to strike out the next three hitters he faced to lock down his first save of the year and finish off the thrilling come-from-behind win.

NOTES AND NUGGETS SAMAD (TAYLOR'S VERSION)

Samad Taylor has led off all 13 games this season for the Omaha Storm Chasers and gone 19-for-60 at the plate, with 7 extra-base hits and 14 runs batted in.

- Taylor has collected multiple hits in seven different games this season, including each of the first four, with hits in 11 of the 13 games he's played.
- ø His 19 hits rank tied 1st in the International League, while and 14 runs batted are tied 4th in the league and he ranks tied 7th with 31 total bases.

SLICK NICK

Few hitters for Omaha have had a better series this week in Des Moines than third baseman Nick Loftin, who enters this afternoon on a 6-game hitting streak. Loftin has gone 8-for-17 at the plate in four games against the I-Cubs with 2 doubles

- and 2 home runs, for a team-best 16 total bases this week ... he has the most hits, total bases, homers and runs batted in (7) for an Omaha hitter this week.
- After recording just three hits in his first four games of the season, Loftin has đ connected for 10 hits in his last 6 games, a six-game hitting streak since 4/5 ... in that streak, he's hitting .417 (10-for-24) with a 1.298 OPS.

HOMER HAPPY

Omaha's 24 home runs through the first 12 games of this season have combined to account for 40 runs, or 43.0% of the team's total scoring (93 runs scored).

- the Minor Leagues, one behind the Salt Lake Bees (Angels Triple-A đ
- Logan Porter and Nick Loftin's 4 home runs lead the Storm Chasers, are <u>tied 6th</u> in the league. After not homering on Opening Day (3/31 @ Indianapolis), Omaha hit at least one
- ø home run in 11 straight games (4/1 to 4/13), the longest streak in the Minors this year.

COMEBACK KIDS

The Omaha Storm Chasers have consistently battled down the final moments of the game, with 3 comeback wins this season (trailing after the 7th inning). Yesterday, the Storm Chasers trailed by four runs at the end of the seventh, but scored 4 in the 8th and 4 in the 9th to win.

Twice in the season-opening series at Indy (3/31 to 4/2), Omaha came back to win, ø overcoming a five-run deficit in the first on 3/31 and 3 runs after the 2nd on 4/2.

ONE THOUSAND WINS

After managing the Triple-A Omaha franchise from 1995 to 1997 and 2003 to 2013, **Mike** Jirschele returned in 2023 to manage the Storm Chasers, his 15th season at the helm in Omaha and won his 1,000th game with the Triple-A Omaha franchise last Saturday. For more information, see the back page of today's game notes. đ

🖉 AT A GLANCE
RECENT
Last 5 Games 2-3
Last 10 Games
Last 10 Games
HOME/AWAY
Home Games2-4
Away Games
TIME OF DAY
Night Games
Day Games 4-3
MONTH
March1-0
April6-6
Мау0-0
June0-0
July0-0
August0-0
September0-0
OPPONENT
vs. Columbus0-0
vs. Gwinnett0-0
vs. Indianapolis3-0
vs. lowa2-2
vs. Louisville0-0
vs. Memphis0-0
vs. Nashville0-0
vs. Rochester0-0
vs. Scranton/WB0-0
vs. St. Paul0-0
vs. Toledo 2-4
DAY OF THE WEEK
on Monday0-0
on Tuesday0-2
on Wednesday 1-1
on Thursday0-2
on Friday
on Saturday2-0
on Sunday1-1 THIS ROAD TRIP
Record
Batting Average(.269) Runs/Per Game28/7.0
Home Runs
Strikeouts (K/9)42 (11.1)
Strikeouts (K/9)42 (11.1) Saves/Opportunities 1/1
Saves/Opportunities 1/1



CHASERS NOTES

PRO-NUN-SEE-AY-SHUNS

PLAYERS	•
0 SAMAD TAYLOR	(suh-mod)
2 RYAN GOINS	(GO-ins)
4 FREDDY FERMIN	(furr-meen)
11 MAIKEL GARCIA	(my-KELL gar-SEE-uh)
16 DAIRON BLANCO	(DYE-rone)
17 ANGELO CASTELLANO	(kass-tay-AH-noh)
21 MIKE MAYERS	
32 NICK PRATTO	(praw-toh)
37 JACKSON KOWAR	(coh-wahr)
44 RYAN WEISS	
50 MAX CASTILLO	
58 BROOKS KRISKE	(KRISS-kee)
62 NICK WITTGREN	(wit-grinn)

COACHES

23 MIKE JIRSCHELE	(jursh-LEE)
33 DAVID NOWORYTA	
52 BIJAN RADEMACHER	(bi-ZHON RAH-de-moch-err)



/igc 27	(international)	(Millor League) +	01101011120/2
Age 281	Acquired by Royals v	ia Trade	8
Age 292	Acquired by Royals v	ia Waivers	1
Age 300			
Age 312		1 T	
Age 320	(2nd Year/College)1	(Rounds 6-10)1	(2018 Draft)5
Average Age26 Years 68 Days	(3rd Year/College)6	(Rounds 11-20)2	(2019 Draft)1
Median Age26	(4th+Year/College)2	(Rounds 21-40)2	(2020 Draft)2

UNIFORM RECORDS



TRANSACTIONS 2023 BREAKING ROSTER

Pitchers (15): RHP Max Castillo, LHP Austin Cox, RHP Jonathan Heasley, RHP Jackson Kowar, RHP Brooks Kriske, LHP Marcelo Martinez, RHP Mike Mayers, RHP Andrés Núñez, LHP Drew Parrish, LHP Evan Sisk, RHP Collin Snider, RHP Josh Staumont, LHP Josh Taylor, RHP Ryan Weiss, **RHP Nick Wittgren**

Catchers (3): Freddy Fermin, Logan Porter, Jakson Reetz Infielders (6): CJ Alexander, Angelo Castellano, Maikel Garcia, Nick Loftin, Nick Pratto, Samad Taylor Outfielders (3): Dairon Blanco, Tucker Bradley, Brewer Hicklen

- Kansas City Royals announce Breaking Roster 3/31 1.
- 2. 4/5 1B Nick Pratto recalled by KANSAS CITY from Omaha (AAA)
- 4/6 1B Nick Pratto optioned to Omaha (AAA) 3.
- 4. 4/12 LHP Josh Dye activated from the Development List
- RHP Josh Staumont recalled to KANSAS CITY from Omaha 5. 4/14
- LHP Josh Taylor recalled to KANSAS CITY from Omaha 6. 4/16

QUICK FACTS

Royal Blue, Twister Gold, Blackout Black
International League (Since 2021)
Alliance Baseball Omaha LLC
Laurie Schlender (4th Year)
LF - 310 CF - 402 RF - 315

ROSTER BREAKDOWN

Age 22



MANAGER: Mike Jirschele • 23

- Mike Jirschele returns for his 15th season as Omaha's manager, his 18th season managing in Minor League Baseball and 32nd season overall with the Royals organization, named to the position of Storm Chasers manager on January 13, 2023, after previously managing Triple-A Omaha from 1995-97 and 2003-13.
- Jirschele served on the Kansas City Royals coaching staff as the Third Base Coach from 2014-19 and won the World Series in 2015. Jirschele most recently served as the bench coach under manager Chris Widger during the 2022 season with the Double-A Northwest Arkansas Naturals. He spent the 2021 season as Widger's bench coach for the High-A Central champion Quad Cities River Bandits and served as Special Assistant to the General Manager in 2020.
- In his second stint as Omaha's manager, over 11 years from 2003 to 2013, he led the team to four division titles, three consecutive trips to the Pacific Coast League Championship Series (2011-2013), two PCL titles (2011, 2013) and the team's first of two Triple-A National Championships in 2013.
 He earned the 2011 Mike Coolbaugh Award for outstanding baseball work ethic, knowledge of the game and skill in mentoring young players on the field and he is
- a four-time recipient of the Dick Howser Award (1992, 1994, 2005, 2011), recognizing outstanding work in player development within the Royals organization.
 Prior to his time with Omaha and Kansas City, he served as the Royals Minor League Infield Coordinator for four years, from 1998-2002, and he held
- managerial positions with Wilmington (1994), Rockford (1993) and the Gulf Coast Royals (1992).
- F He appeared 999 games in the Minor Leagues across 13 years, between 1977 and 1990, including 22 games with the Omaha Royals between 1988 and 1989.



PITCHING COACH: Dane Johnson • 59

- g Dane Johnson enters his fourth year in the Royals organization and as the Storm Chasers pitching coach, after joining Kansas City ahead of the 2020 season. 2023 marks his 24th season coaching overall.
- P He previously spent one season in the Miami Marlins organization (2019) as a Pitching Consultant and 19 seasons with the Toronto Blue Jays as a Minor League Pitching Coach from 2000-03, Pitching Coordinator from 2004-14 and Major League Bullpen Coach from 2015-18.
- Prior to entering coaching, spent 15 years as a player, including over 280 games in the Minor Leagues and parts of three seasons in the Majors with the Chicago White Sox (1994), Blue Jays (1996) and Oakland Athletics (1997), also playing two seasons (1990-1991) in the Chinese Professional Baseball League.
- Johnson and his wife, Gina, reside in Palm Harbor, Florida. They have two children: a daughter, Madison (31), and son, Cobi (27).



HITTING COACH: BIJAN RADEMACHER • 52

- Bijan Rademacher (bi-ZHON RAH-de-moch-err) joins the Royals as the Omaha Storm Chasers Hitting Coach this year after spending the last two years with the Arizona Diamondbacks as their Minor League Hitting Coordinator (2021) and ACL Hitting Coach (2022).
- Prior to coaching, he spent eight years playing professionally (2012-2019), spanning seven seasons in the Chicago Cubs organization (2012-18) and slashed .280/.361/.402 over 702 career MiLB games, reaching as high as Triple-A. He also played one season in independent baseball (2019) with the New Britain Bees in the Atlantic League, in addition to an offseason in the Mexican Pacific Winter League.
 Over 243 career Triple-A games with the lowa Cubs, he played 11 games at Werner Park and was a .378 hitter (14-for-37) with one homer and 5 runs batted in while playing in Omaha.
- Rademacher lives in Tempe, Arizona with his wife Melissa.



BENCH COACH: David Noworyta • 33

- David Noworyta (Nova-REE-tah) enters his second year in the Royals organization and first as Omaha's Bench Coach, after making his coaching debut in 2022 as the Assistant Hitting Coach for the River Bandits Kansas City's High-A affiliate.
- Prior to coaching, he spent four years playing professionally (2018-21), including three minor league seasons in the Detroit Tigers organization (2018-20), and one with the Independent Pioneer League's Billings Mustangs in 2021. Before signing with Detroit in 2018, Noworyta graduated from the University of Hawaii with a bachelor's degree in communications and journalism, and played in parts of three seasons for their baseball team.
- 🕫 Noworyta attended Holy Cross Academy (N.J.), where he played baseball and basketball, and was selected by the Royals in the 37th round of the 2014 MLB Draft. He resides in Hainesport, N.J. in the offseason.




CERTIFIED ATHLETIC TRAINER: JAMES STONE

- James Stone is entering his fifth season as the Certified Athletic Trainer for the Storm Chasers after serving the previous seven seasons with the Wilmington Blue Rocks (Royals High-A), including the 2015 season, in which he was named Carolina League Athletic Trainer of the Year.
- He joined the Kansas City organization in 2010 as the athletic trainer for the Class-A Burlington Bees. He came to the Royals after spending one season with the Central Valley Coyotes (Fresno, California) in Arena Football 2.
- Stone worked three seasons in the Florida Marlins organization, with stops in Jupiter (2008), Greensboro (2007) and Jamestown (2006), winning New York-Penn League Trainer of the Year honors in 2006.
- He was the Strength and Conditioning Coach for the Baltimore Orioles Class-A affiliate, the Delmarva Shorebirds, in 2005.
- 🔊 Stone graduated with a bachelor's of science in kinesiology from Cal State-Northridge. He resides in Simi Valley, California with his dog, Ozzie.



STRENGTH & CONDITIONING COACH: YANNICK PLANTE

- Yannick Plante is entering his third season as the Strength & Conditioning Coach for the Storm Chasers, after being slated to serve in that role with Northwest Arkansas in 2020.
- He began with the Kansas City Organization in 2019 as the athletic trainer for the Burlington Royals (Advanced Rookie, Appalachian League. He was then a staff member of the Surprise Saquaros of the Arizona Fall League in the fall of 2019.
- Plante has a master's degree in kinesiology from the University of Calgary and a bachelor's degree in human kinetics with specialization in biophysics from the University of Ottawa. He currently lives in Ottawa, Ontario.



BEN NICHOLAS PLAYER DEVELOPMENT TRAINEE

JEREMY OWENS Player Development Trainee

GAME 1 STARTING PITCHER

								Мах	Castil	lo - Pitr	china -	Stat Sr	alits - 2	2023 -	Regula	r Seasor	,									
Split	Team	w	L	ERA	G	GS	CG	SHO	SV	IP	H	R	ER	HR		BB	IBB	so	WHIP	AVG	AB	WP	BK	GIDP	TBF	NP-S
Home Games	OMA	0	2	7.27	2	2	0	0	0	8.2	15	8	7	3	0	3	0	3	2.08	.366	41	0	0	2	44	168 - 106
Day Games	OMA	0	1	6.23	1	1	0	0	0	4.1	9	4	3	2	0	1	0	1	2.31	.391	23	0	0	1	24	94 - 60
Night Games	OMA	0	1	8.31	1	1	0	0	0	4.1	6	4	4	1	0	2	0	2	1.85	.333	18	0	0	1	20	74 - 46
On Grass	OMA	0	2	7.27	2	2	0	0	0	8.2	15	8	7	3	0	3	0	3	2.08	.366		0	0	2	44	168 - 106
April	OMA	0	2	7.27	2	2	0	0	0	8.2	15	8	7	3	0	3	0	3	2.08	.366		0	0	2	44	168 - 106
On Tuesdays	OMA	0	1	8.31	1	1	0	0	0	4.1	6	4	4	1	0	2	0	2	1.85	.333		0	0	1	20	74 - 46
On Sundays	OMA	0	1	6.23	1	1	0	0	0	4.1	9	4	3	2	0	1	0	1	2.31	.391	23	0	0	1	24	94 - 60
In games following a win	OMA	0	2	7.27	2	2	0	0	0	8.2	15	8	7	3	0	3	0	3	2.08	.366		0	0	2	44	168 - 106
Starter	OMA	0	2	7.27	2	2	0	0	0	8.2	15	8	7	3	0	3	0	3	2.08	.366		0	0	2	44	168 - 106
0	T			~				Max Cas			-	-	•			gular Se		~			~ ~	000				
Split	Team OMA		VG 300	G 2	AB 10	R		H : 3	2 B	3B 0	HR	RB		3 B 0	1 BB	SO	SB	CS	5 OE .3		.700	OPS 1.000	HBP 0	SAC	SI 0	
vs Left									-	0		3				2								0		
vs Right	OMA		387	2	31			12	5	0	2	5		3	0	2			.4		.742	1.183	0		0	
Team is ahead	OMA		144	2	9			4	2		1	2		0	0				.4		1.000	1.444	0	0	0	
Team is behind	OMA		556	2	9			5	1	0	1	4		0	•	0			.5		1.000	1.556	0	0	0	
Score is tied	OMA		261	2	23			6	3	0	1	2		3	0	2				46	.522	.868	0	0	0	
Batting First	OMA		333	2	6			2	1	0	1	3		0	0	0			.3		1.000	1.333	0	0	0	
Batting Second	OMA		200	2	5			1	1	0	0	1		1	0	1				33	.400	.733	0	0	0	
Batting Third	OMA		400	2	5			2	0	0	0	0		0	0	0				00	.400	.800	0	0	0	
Batting Fourth	OMA		400	2	5			2	1	0	0	0		0	0	0				00	.600	1.000	0	0	0	
Batting Fifth	OMA		200	2	5			1	0	0	1	1		0	0	0				00	.800	1.000	0	0	0	÷
Batting Sixth	OMA		750	2	4			3	1	0	0	1		1	0	0					1.000	1.800	0	0	0	
Batting Seventh	OMA	.0	000	2	4			0	0	0	0	0		0	0	0			.0	00	.000	.000	0	0	0	
Batting Eighth	OMA	.6	667	2	3			2	1	0	1	1		1	0	0			.7	50 2	2.000	2.750	0	0	0	0
Batting Ninth	OMA	.5	500	2	4			2	1	0	0	1		0	0	2			.5	00	.750	1.250	0	0	0	0
Leading Off	OMA	.3	333	2	9			3	2	0	1	1		1	0	1			.4	00	.889	1.289	0	0	0	0
First Inning	OMA	.1	143	2	7	0		1	0	0	0	0		0	0	1	0	0	.1	43	.143	.286	0	0	0	1
Second Inning	OMA	.2	250	2	8	0		2	1	0	0	0		0	0	0	0	0	.2	50	.375	.625	0	0	0	0
Third Inning	OMA	.3	333	2	9	1		3	2	0	0	1		1	0	2	0	0	.4	00	.556	.956	0	0	0	0
Fourth Inning	OMA	.5	500	2	10	3		5	2	0	2	3		1	0	0	0	0	.5	45	1.300	1.845	0	0	0	1
Fifth Inning	OMA	.5	571	2	7	4		4	1	0	1	4		1	0	0	0	0	.6	25	1.143	1.768	0	0	0	0
Bases Empty	OMA	.3	333	2	21			7	3	0	2	2		2	0	2			.3	91	.762	1.153	0	0	0	0
Runner at 1st	OMA		333	2	6			5	2	0	0	2		0	0	0			.8		1.167	2.000	0	0	0	0
Runner at 2nd	OMA		222	2	9			2	1	0	1	3		1	0	1				00	.667	.967	0	0	0	
Runners at 1st & 2nd	OMA		000	2	4			0	0	0	0	0		0	0	0				00	.000	.000	0	0	0	
Runners at 2nd & 3rd	OMA		000	1	1			1	0	0	0	1		0	0	0			1.0		1.000	2.000	0	0	0	
Runners On	OMA		400	2	20			8	3	0	1	6		1	0	1				29	.700	1.129	0	0	0	
Scoring Position	OMA		214	2	14			3	1	0	1	4		1	0	1			.2		.500	.767	0	0	0	
No Outs	OMA		353	2	17			6	3	0	2	4		1	0	2				89	.882	1.271	0	0	0	
One Out	OMA		250	2	12			3	1	0	0	1		1	0	1				08	.333	.641	0	0	0	
Two Outs	OMA		500	2	12			6	2	0	1	3		1	0	0				38	.917	1.455	0	0	0	
Ahead in Count	OMA		300	2	10			3	0	0	2	3		0	0	0			.3		.900	1.200	0	0	0	
Behind in Count	OMA		333	2	12			4	3	0	0	1		3	0	2			.4		.583	1.050	0	0	0	
	OMA		500	2	6			4	1	0	0	2		0	0	0			.4		.667		0	0	0	
0-0 Count					3			2	0	0	1	2		0	0	0						1.167	0	0	0	-
0-1 Count	OMA		67	2	-				0		-				-						1.667	2.334		-	-	-
0-2 Count	OMA		000		3			0	-	0	0	0		0	0	0			.0		.000	.000	0	0	0	
1-0 Count	OMA		200	2	5			1	0	0	0	0		0	0	0			.2		.200	.400	0	0	0	
1-1 Count	OMA		67	2	3			2	1	0	0	1		0	0	0					1.000	1.667	0	0	0	
1-2 Count	OMA		250	2	4			1	0	0	1	1		0	0	0					1.000	1.250	0	0	0	-
2-0 Count	OMA		000	2	1			0	0	0	0	0		0	0	0			.0		.000	.000	0	0	0	
2-1 Count	OMA		000	2	1			0	0	0	0	0		0	0	0				00	.000	.000	0	0	0	
2-2 Count	OMA	.3	300	2	10			3	1	0	1	1		0	0	1			.3		.700	1.000	0	0	0	1
3-0 Count	OMA	.(000	2	0			0	0	0	0	0		0	0	0			.0	00	.000	.000	0	0	0	0
3-1 Count	OMA	.(000	2	0			0	0	0	0	0		1	0	0			1.0	000	.000	1.000	0	0	0	0
3-2 Count	OMA	.6	500	2	5			3	3	0	0	1		2	0	2			.7	14	1.200	1.914	0	0	0	0
Pitcher	OMA	.3	366	2	41			15	6	0	3	8		3	0	3			.4	09	.732	1.141	0	0	0	2



#50 MAX CASTILLO **RIGHT-HANDED PITCHER**

BORN: May 4, 1999 in Caracas, Venezuela (Age 23) HOMETOWN: Caracas, Venezuela **RESIDES:** Caracas, Venezuela

HEIGHT/WEIGHT: 6'2" / 285 LBS TRADED: August 2, 2022 - from Toronto with Samad Taylor to Kansas City in exchange for Whit Merrifield. SIGNED: September 25, 2015 – International Free Agent (Toronto) **MLB SERVICE TIME:** 56 Days

SEASON WITH STORM CHASERS: 2nd Season

SCOUTING REPORT (4SFB, CH, SL)

FASTBALL: Last outing: 89-93 mph, averaging 91.5... threw it 57% of the time (54/94 pitches) CHANGEUP: Last outing: 83-90 mph, averaging 86.0... threw it 29% of the time (27/94 pitches) SLIDER: Last outing: 81-86 mph, averaging 83.7... threw it 14% of the time (13/94 pitches)

2023 SEASON

Appeared in 4 Cactus League games for the Royals and went 2-0 with a 11.12 ERA (7 ER in 5.2 IP) and 7 K. 0 Q Started Tuesday & Sunday last week vs. Toledo ... allowed 4 runs over 4.1 innings in both starts ... came one away from a career-high and allowed 9 hits on Sunday 4/9 ... only struck out one on 94 pitches on Sunday as well.

CAREER NOTES

- 2022 Degan the 2022 season in the Toronto Blue Jays organization and made 20 appearances (11 in the Minor Leagues and 9 in the big leagues) before being acquired by Kansas City in a trade on August 2 with Samad Taylor in exchange for Whit Merrifield ... had three stints with the Royals: August 18-20, September 4-7 and September 25 through the end of the season. Appeared in five games (four starts) for the Royals, after debuting with Toronto in June ... in 14 outings (six starts) between Kansas City and Toronto, went 0-1 with a 5.95 ERA (26 ER in 39.1 IP). Started the year back in New Hampshire (AA), where he posted a 3-1 record with a 3.10 ERA (10 ER in 29.0 IP) before earning a promotion on May 15 to Buffalo (AAA), where his success carried over into a 2-0 record and a 0.66 ERA (2 ER in 27.1 IP) over five games City earls in the Yankees, pitching in relief and allowing two runs on two hits over 1.0 inning of work. After being traded to Kansas City minutes before the Trade Deadline from Toronto, was assigned to Omaha (AAA) and appeared in two games before being recalled to make his Royals debut on August 18 works downal constants) for the games City and Toronto, was assigned to Omaha (AAA) and appeared in two games before being recentled to make his Royals debut on August 18 works. đ
- Ø đ
- Ø
- games before being recalled to make his Royals debut on August 18 of Tampa Bay. Pitched to a 2.97 ERA (10 ER in 30.1 IP) in his first 11 big league games (4 starts), including two starts with the Royals in which he allowed just three runs in 9.2 innings ... but in his final three outings (two starts) of the year, allowed 16 runs on 15 hits in 9.0 innings, ø
- raising his ERA from 2.97 to 5.95. Across three stints with Omaha, pitched in seven games (six starts) with 22 strikeouts in 21.1 innings
- 2021 ø
- 121 Spent the entire season with the New Hampshire Fisher Cats (AA), appearing in 21 games (20 starts) while going 11-4 with a 4.85 ERA (55 ER in 102.0 IP) and 89 strikeouts ... 2021 marked his third consecutive season with double-digit wins and triple-digit innings. Led all Double-A pitchers with 11 wins, while third in the league in innings pitched and tied fourth in starts ... among qualified pitchers in the Double-A Northeast league, was fourth in opponents' average (.265), fifth in ERA and fifth in WHIP (1.38). Pitched 5.0+ innings in 14 games (13 starts), including 5 quality starts and 1 relief outing in which he pitched 6.0 innings of 2-run ball on June 19 vs. Hartford (COL). đ
- ø 2019
- Ø
- Spent the entire season with the Dunedin Blue Jays (A+) and made 24 starts, while going 11-5 with a career-best 2.69 ERA (39 ER in 130.1 IP), en route to being named a Florida State League postseason All-Star. Made six scoreless starts, with at least one in each month and two in July. Ranked as one of the best pitchers in Toronto's system, tied for the organization lead in wins, while fourth in innings pitched, tied fourth in games started and fifth in strikeouts... among qualified Blue Jays Minor League pitchers, was second in the system in ERA, second in WHIP (1.10) and third in opponents' average (.235). Ø
- 2018 ø
- Spent his first year of full-season ball with the Lansing Lugnuts (A), making 28 appearances (22 starts) with a 10-5 record and 4.52 ERA (66 ER in 131.1 IP). Ranked tied third in the Midwest League in wins, seventh in innings pitched and tied ninth in strikeouts ... among Blue Jays đ
- famhands, ranked sixth in strikeouts and tied seventh in wins. Set career highs in innings pitched (131.1) and strikeouts (115) en route to being named a Midwest League Midseason All-Star. Pitched 1.0 scoreless inning with two strikeouts in the Midwest League All-Star Game on June 19 at Lansing's home field of Cooley
- 0 0
- Aux School Stadium. Law School Stadium. Struck out a career-high nine batters across 5.0 innings of one-run baseball on May 30 vs. Lake County (CLE), on just 65 pitches (46 strikes). Made three straight scoreless starts on June 15 vs. South Bend (CHC), June 23 vs. Great Lakes (LAD) and June 28 @ Great Lakes, a span in which he allowed just 10 hits and five walks while striking out 14 ... those three starts represent a large chunk of the longest scoreless streak of his career, 20.1 scoreless innings between June 15 and July 3. đ d
- 2017 Spent the entire season with the Bluefield Blue Jays (R) in the Appalachian League, going a perfect 6-0 across 10 starts with a 3.80 ERA (20 ER in 47.1 IP) ... struck out 52 batters while walking only 7, producing the highest S0/9 of his career (9.89). Pitched 5.0 innings in 7 of his 10 starts, including three scoreless outings (June 30 @ Pulaski, July 25 @ Bristol and August 1 vs. Princeton) – two of which he held the opponent to just two hits (7/25 and 8/1).
- ø
- 2016
- Solit his first professional season between Toronto's Rookie affiliates in the Dominican Summer League and Gulf Coast League, making 13 combined appearances (12 starts) while pitching to a 4.14 ERA (23 ER in 50.0 IP) and a 1.22 WHIP. Was transferred from the DSL Blue Jays to the GCL Blue Jays less than a month into the season, on June 24, after four outings in the ø
- Ø
- DSL where he never allowed more than one run in a game

Season / Career Highs										
SEASON		CAREER								
<i>Last: <u>4/9/2023 vs.</u> Toledo</i> 4.1 <i>(2x)</i>	INNINGS PITCHED	7.0 (3x) Last: <u>5/20/2022 vs. Syracuse</u>								
<u>4/9/2023 vs. Toledo</u> 9	HITS ALLOWED	10 (2x) Last: 8/7/2021 vs. Hartford								
<i>Last: <u>4/9/2023 vs.</u> Toledo</i> 4 <i>(2x)</i>	RUNS ALLOWED	8 (2x) Last: <u>6/10/2018 @ Fort Wayne</u>								
<u>4/4/2023 vs. Toledo</u> 4	EARNED RUNS ALLOWED	8 (2x) Last: <u>6/10/2018 @ Fort Wayne</u>								
<u>4/9/2023 vs. Toledo</u> 2	HOME RUNS ALLOWED	2 (11x) Last: 10/2/2022 @ CLEVELAND								
<u>4/4/2023 vs. Toledo</u> 2	WALKS ALLOWED	4 (6x) Last: 9/25/2022 vs. SEATTLE								
<u>4/4/2023 vs. Toledo</u> 2	STRIKEOUTS	9 <u>5/30/2018 vs. Lake County</u>								
<u>4/9/2023 vs. Toledo</u> 24	BATTERS FACED	26 (3x) Last: <u>5/20/2022 vs. Syracuse</u>								
<u>4/9/2023 vs. Toledo</u> 94	PITCHES THROWN	97 <u>7/30/2018 @ Dayton</u>								
<u>4/9/2023</u> 3.2 IP	SCORELESS STREAK	20.1 IP 6/15/2018 to 7/3/2018								

	2023	RUN	Supp	ORT	(Ом/	AHA	Star	тs О	NLY)		
RUNS SCOR		1	2	3	4	5	6	7	8	9	10+
GAMES		2									
PLAYER W-L		0-2									
Team W-L		0-2									

		2	023 GAME-	BY-	GA	M	E							
		(OMAHA STORM (HASE	RS,	AA	A							
DATE	OPPONENT	RES	LEFT GAME	DEC	IP	H	R	ER	HR	HB	BB	SO	BF	NP-S
4/4 4/9	vs. Toledo	L, 9-2	Top 5th, losing 4-1	L	4.1	6	4	4	1	0	2	2	20	74 - 46
4/9	vs. Toledo	L, 8-2	Top 5th, losing 4-1	L	4.1	9	4	3	2	0	1	1	24	94 - 60

		202	23 BAT	ited B	BALL S	TATISTI	cs (A	AA)		
ABIP	GB/FB	LD%	GB%	FB%	IFFB%	HR/FB	Pull%	Cent%	Oppo%	SwStr%
.343	1.60	27.8%	44.4%	27.8%	0.0%	30.0%	57.9%	26.3%	15.8%	7.1%

vs. Iowa in 2023

W L ERA G GS CG SHO GF HLD SV SVO IP H R ER HR HB BB IBB SO WHIP AVG

																					_
st							VS	. Ic)W	A F	łп	TERS IN 2	2023								
	PLAY	'ER	AVG A	B	H	2B	3B	HR	RBI	BB	SO	PLAYER	AVG A	B	H	2B	3B	HR	RBI	BB	SO

										CA	RE	ERI	PIT	CHI	NG												
SEASON	TEAM	W	L	ERA	G	GS	CG	SHO	SV	SVO	IP	H	R	ER	HR	HB	BB	IBB	SO	WHIP	AVG	AB	WP	BK	GIDP	TBF	NP-S
2016	DSL Blue Jays (R)	0	0	2.45	4	3	0	0	0	0	11.0	7	3	3	0	1	3	0	11	0.91	.175	40	2	0	0	44	79 - 62
	GCL Blue Jays (R)	2	3	4.62	9	9	0	0	0	0	39.0	38	23	20	2	3	13	0	29	1.31	.257	148	6	0	3	169	286 - 220
2017	Bluefield (R)	6	0	3.80	10	10	0	0	0	0	47.1	54	23	20	4	1	7	0	52	1.29	.284	190	4	1	4	200	730 - 505
2018	Lansing (A)	10	5	4.52	28	22	0	0	1	2	131.1	142	74	66	12	7	42	0	115	1.40	.277	512	13	3	10	568	2033 - 1320
2019																											
2020 Did not pitch (No Minor League season)																											
2021 New Hampshire (AA) 11 4 4.85 21 20 0 0 0 102.0 106 60 55 12 4 35 0 89 1.38 .265 400 9 1 6 441 1669-1086																											
2022	New Hampshire (AA)	3	1	3.10	6	6	0	0	0	0	29.0	21	10	10	3	0	14	0	35	1.21	.198	106	2	0	0	122	465 - 287
	Buffalo (AAA)	2	0	0.66	5	3	0	0	0	0	27.1	10	2	2	2	1	10	0	29	0.73	.112	89	0	0	2	100	384 - 244
	Omaha (AAA)	1	1	8.44	7	6	0	0	0	0	21.1	35	24	20	3	2	9	0	22	2.06	.354	99	0	0	1	113	437 - 289
	TORONTO	0	0	3.05	9	2	0	0	0	0	20.2	15	9	7	4	0	5	0	20	0.97	.197	76	1	0	2	81	334 - 209
	KANSAS CITY	0	2	9.16	5	4	0	0	0	0	18.2	23	19	19	4	2	10	0	17	1.77	.307	75	1	0	1	89	363 - 223
2023	Omaha (AAA)	0	2	7.27	2	2	0	0	0	0	8.2	15	8	7	3	0	3	0	3	2.08	.366	41	0	0	2	44	168 - 106
MAJO	R LEAGUE TOTALS (1 Season)	0	2	5.95	14	6	0	0	0	0	39.1	38	28	26	8	2	15	0	37	1.35	.252	151	2	0	3	170	697 - 432
Minor	League Totals (7 Seasons)	46	21	3.98	116	105	0	0	1	2	547.1	543	273	242	49	23	164	0	499	1.29	.257	2114	39	5	36	2324	8255 - 5465

B/

GAME 2 STARTING PITCHER

								Mike	e Maye	rs - Pite	ching -	Stat S	plits - 2	023 - R	egular	Seaso	n									
Split	Team	W	L	ERA	G	GS	CG	SHO	SV	IP	н	R	ER	HR	HB	BB	IBB	SO	WHIP	AVG	AB	WP	BK	GIDP	TBF	NP-S
Home Games	OMA	0	0	1.80	1	1	0	0	0	5.0	7	1	1	0	0	1	0	6	1.60	.333	21	1	0	1	22	88 - 55
Away Games	OMA	0	1	19.50	2	2	0	0	0	6.0	11	13	13	3	2	4	0	7	2.50	.379	29	0	0	0	35	124 - 75
Day Games	OMA	0	0	1.80	1	1	0	0	0	5.0	7	1	1	0	0	1	0	6	1.60	.333	21	1	0	1	22	88 - 55
Night Games	OMA	0	1	19.50	2	2	0	0	0	6.0	11	13	13	3	2	4	0	7	2.50	.379	29	0	0	0	35	124 - 75
On Grass	OMA	0	1	11.45	3	3	0	0	0	11.0	18	14	14	3	2	5	0	13	2.09	.360	50	1	0	1	57	212 - 130
March	OMA	0	0	11.25	1	1	0	0	0	4.0	7	5	5	1	1	0	0	4	1.75	.368	19	0	0	0	20	61 - 42
April	OMA	0	1	11.57	2	2	0	0	0	7.0	11	9	9	2	1	5	0	9	2.29	.355	31	1	0	1	37	151 - 88
On Tuesdays	OMA	0	1	36.00	1	1	0	0	0	2.0	4	8	8	2	1	4	0	3	4.00	.400	10	0	0	0	15	63 - 33
On Wednesdays	OMA	0	0	1.80	1	1	0	0	0	5.0	7	1	1	0	0	1	0	6	1.60	.333	21	1	0	1	22	88 - 55
On Fridays	OMA	0	0	11.25	1	1	0	0	0	4.0	7	5	5	1	1	0	0	4	1.75	.368	19	0	0	0	20	61 - 42
In games following a loss	OMA	0	1	11.57	2	2	0	0	0	7.0	11	9	9	2	1	5	0	9	2.29	.355	31	1	0	1	37	151 - 88

D

								0			0											
Split	Team	AVG	G	AB	R	Н	Mayers 2B	- Oppos 3B	ING HITTII HR	ng - Stat RBI	BB	2023 - Re IBB	egular Se SO	eason SB	cs	OBP	SLG	OPS	НВР	SAC	SF	GIDP
vs Left	OMA	.391	3	23	ĸ	9	3	0	3	9	4	0	6	30	63	.500	.913	1.413	1	0	0	1
vs Len	OMA	.333	3	23		9	0	0	0	2	4	0	7			.379	.333	.712	1	0	0	0
Team is behind	OMA	.333	3	28		9	1	0	1	7	5	0	9			.457	.333	.921	2	0	0	0
	OMA	.321	3	20		9	2	0	2	4	0	0	9			.457		1.182	0	0	0	1
Score is tied	OMA	.250	3	8		2	2	0	0	0	0	0	4			.409	.773	.750	0	0	0	0
Batting First						0	2	0					3							0	0	0
Batting Second	OMA	.000	3	8					0	0	0	0	3			.000	.000	.000	0	0	0	1
Batting Third	OMA	.500	3			3	0	0		3						.571	1.500	2.071	0	-	0	0
Batting Fourth	OMA	.500	3	6 5		-	-	0	0	0	1	0	3			.571	.500	1.071	0	0	-	0
Batting Fifth	OMA	.400	3			2	0	0	0	0	1	0				.500	.400	.900	0	0	0	
Batting Sixth	OMA	.600	3	5		3	0	0	0	1	1	0	0			.667	.600	1.267	0	0	0	0
Batting Seventh	OMA	.500	3	4		2	0	0	0	2	0	0	0			.600	.500	1.100	1	0	0	0
Batting Eighth	OMA	.250	3	4		1	0	0	0	0	0	0	2			.400	.250	.650	1	0	0	0
Batting Ninth	OMA	.500	3	4		2	1	0	1	5	1	0	1			.600	1.500	2.100	0	0	0	0
Leading Off	OMA	.300	3	10		3	2	0	0	0	2	0	2			.417	.500	.917	0	0	0	0
First Inning	OMA	.500	3	18	6	9	2	0	2	6	1	0	3	0	0	.550	.944	1.494	1	0	0	0
Second Inning	OMA	.182	3	11	3	2	0	0	1	3	1	0	5	0	0	.308	.455	.763	1	0	0	0
Third Inning	OMA	.444	3	9	4	4	1	0	0	1	2	0	0	0	0	.545	.556	1.101	0	0	0	1
Fourth Inning	OMA	.333	2	9	1	3	0	0	0	1	1	0	2	0	0	.400	.333	.733	0	0	0	0
Fifth Inning	OMA	.000	1	3	0	0	0	0	0	0	0	0	3	0	0	.000	.000	.000	0	0	0	0
Bases Empty	OMA	.308	3	26		8	2	0	1	1	3	0	10			.379	.500	.879	0	0	0	0
Runner at 1st	OMA	.500	3	8		4	0	0	0	0	0	0	0			.556	.500	1.056	1	0	0	1
Runner at 2nd	OMA	.200	2	5		1	0	0	0	0	0	0	2			.200	.200	.400	0	0	0	0
Runner at 3rd	OMA	1.000	1	1		1	0	0	1	2	0	0	0			1.000	4.000	5.000	0	0	0	0
Runners at 1st & 2nd	OMA	.667	3	3		2	0	0	1	4	1	0	1			.800	1.667	2.467	1	0	0	0
Runners at 1st & 3rd	OMA	.000	1	0		0	0	0	0	0	1	0	0			1.000	.000	1.000	0	0	0	0
Runners at 2nd & 3rd	OMA	.000	2	4		0	0	0	0	1	0	0	0			.000	.000	.000	0	0	0	0
Bases Loaded	OMA	.667	3	3		2	1	0	0	3	0	0	0			.667	1.000	1.667	0	0	0	0
Runners On	OMA	.417	3	24		10	1	0	2	10	2	0	3			.500	.708	1.208	2	0	0	1
Scoring Position	OMA	.375	3	16		6	1	0	2	10	2	0	3			.474	.813	1.287	1	0	0	0
No Outs	OMA	.353	3	17		6	2	0	0	1	3	0	3			.476	.471	.947	1	0	0	0
One Out	OMA	.267	3	15		4	0	0	2	6	0	0	6			.267	.667	.934	0	0	0	1
Two Outs	OMA	.444	3	18		8	1	0	1	4	2	0	4			.524	.667	1.191	1	0	0	0
Ahead in Count	OMA	.211	3	19		4	1	0	0	2	0	0	9			.250	.263	.513	1	0	0	1
Behind in Count	OMA	.462	3	13		6	1	0	1	4	5	0	2			.632	.769	1.401	1	0	0	0
0-0 Count	OMA	.625	3	8		5	1	0	2	4	0	0	0			.625	1.500	2.125	0	0	0	0
0-1 Count	OMA	.333	3	6		2	1	0	0	2	0	0	0			.333	.500	.833	0	0	0	0
0-2 Count	OMA	1.000	3	1		1	0	0	0	0	0	0	0			1.000	1.000	2.000	0	0	0	0
1-0 Count	OMA	.500	3	4		2	0	0	0	1	0	0	0			.600	.500	1.100	1	0	0	0
1-1 Count	OMA	.667	3	3		2	0	0	0	0	0	0	0			.667	.667	1.334	0	0	0	0
1-2 Count	OMA	.083	3	12		1	0	0	0	0	0	0	9			.154	.083	.237	1	0	0	1
2-0 Count	OMA	.000	3	0		0	0	0	0	0	0	0	0			.000	.000	.000	0	0	0	0
2-1 Count	OMA	.333	3	3		1	0	0	0	0	0	0	0			.333	.333	.666	0	0	0	0
2-2 Count	OMA	.143	3	7		1	0	0	0	1	0	0	2			.143	.143	.286	0	0	0	0
3-0 Count	OMA	.000	2	0		0	0	0	0	0	0	0	0			.000	.000	.000	0	0	0	0
3-1 Count	OMA	.500	3	2		1	1	0	0	0	2	0	0			.750	1.000	1.750	0	0	0	0
3-2 Count	OMA	.500	2	4		2	0	0	1	3	3	0	2			.714	1.250	1.964	0	0	0	0
Pitcher	OMA	.360	3	50		18	3	0	3	11	5	0	13			.439	.600	1.039	2	0	0	1
	·		-				•	•	~		•	•							-		•	•



#21 MIKE MAYERS

RIGHT-HANDED PITCHER (MY-ers) **BORN:** December 6, 1991 in Grove City, Ohio (Age 31) HOMETOWN: Grove City, Ohio **RESIDES:** Naples, Florida HEIGHT/WEIGHT: 6'2" / 220 LBS SIGNED: December 22, 2022 as a Minor League Free Agent DRAFTED: 2013 MLB Draft – 3rd Round, St. Louis (93rd Overall) **COLLEGE:** University of Mississippi (Oxford, Mississippi) HIGH SCHOOL: Grove City High School (Grove City, Ohio) MLB SERVICE TIME: 4 Years, 134 Days SEASON WITH STORM CHASERS: 1st Season

SCOUTING REPORT (4SFB, SL, CH, SNK, CB, CUT)

4-SEAM FASTBALL: Sits 89-93, averages 91.2 MPH, 2,175 RPM ... usage: 31% SLIDER: Sits 80-85, averages 82.7 MPH, 2,089 RPM ... usage: 28% CHANGEUP: Sits 83-89, averages 85.9 MPH, 1,583 RPM ... usage: 21% SINKER: Sits 90-93, averages 91.1 MPH, 2,001 RPM ... usage: 13%

2023 SEASON

Pitched in 6 Cactus League games (2 starts) for Kansas City and went 0-1 with a 5.02 ERA (8 ER in 14.1 IP) ... struck out 15 and walked just 5 (3.0 K/BB) with a .200 opponents' batting average (11-for-55). 3/31 @ Indianapolis: Started Opening Day and allowed 5 runs on 6 hits in first inning, then retired 10 of his last 11 batters. 4/5 vs. Toledo: Held Mud Hens to one run over 5.0 innings, struck out six but didn't get run support. 4/11 vs. lowa: Allowed four runs over the first two innings, then did not get an out in the 3rd inning, all four batters faced reached

- aaa

CAREER NOTES

- **2022** Ø Spe Spent much of the season with the Los Angeles Angels in the Major Leagues, as he made 24 appearances (3 starts) and went 1-1 with a 5.68 ERA ... Designated for Assignment on May 26 and outrighted off the 40-man roster on June 2. Made eight starts for the Salt Lake Bese (AAA) before he returned to the Angels on August 6, where he finished the season. Designated for Assignment again on September 27, outrighted to Triple-A on October 2 ... elected free agency on October 5.
- σ
- 2021

Ø

- For the second straight season, spent the entire year in the Major Leagues and pitched in a career-high 72 games for the Angels, tied for the 4th-most in the American League and 8th in MLB ... 88 of his career-high 90 strikeouts came in relief, and 7th among A.L. relievers. ٥ 2020
- After being claimed off waivers by the Los Angeles Angels on November 1, 2019, was one of the American League's best relief pitchers in 2022 as he pitched in 29 of the Angels' 60 games (48.3%).
 Among American League pitchers who threw at least 30.0 innings, ranked 1st in opponent batting average (.167) and opponent OPS (.484), 3rd in ERA (2.10), 3rd in K/9 (12.9), 5th in WHIP (0.90) and 8th in HR/9 (0.60) ... struck out 35.5% of the batter he faced (43 K of 121 BF), the 3rd-highest rate in the American League and 6th-best in all of Major League Baball.
 Among Anerican League Reliever of the Month in September, went 2-0 with 2 saves and a 0.98 ERA (2 ER in 18.1 IP), 25 strikeouts in 14 outings.
 E or the second straight was made the \$t_louis (ardinals Opening Dav rotes and dirtched in 16 names over three stirks in Major.
- 19 For the second straight year, made the St. Louis Cardinals Opening Day roster and pitched in 16 games over three stints in Major Leagues (Opening Day-April 16, July 23-August 4, September 1-October 1) ... was out of action in the big leagues from April 16 to July 23, initially placed on the 10-Day injured List, then transferred to the 60-Day injured List on June T / with a right shoulder lat strain. Pitched in 20 games over two stints with the Memphin Redbirds (Adebirds (Adugust appearances in Triple-A, recorded six saves and pitched to a 1.80 ERA (2 ER in 10.0 IP) with 10 hits allowed, three walks and 15 strikeouts. Ø ø
- and pitched to a 1.80 EKA (2 EK in 10.01P) With 10 Ints allowed, three Walks and 15 strikeouts.
 2018
 Made his first Opening Day roster in the Major Leagues and pitched in 50 games for the St. Louis Cardinals across seven stints (Opening Day-April 9, April 12-16, April 27-May 11, May 6-7, May 10-30, May 31-June 5, June 8-August 26 and September 11 through the end of the season) ... on the 10-Day Disabled List with right shoulder inflammation from August 26-September 11
 Also pitched in firve games and threw 7.2 scoreless innings for the eventual Triple-A National Champion Memphis Redbirds (AAA).
 2017
 Spent most of season with the Memphis Redbirds (AAA), but also pitched three games for the St. Louis Cardinals across three stints (June 26-Z) and Auroit 18-19 in the Major Leagues to Italing 4.7 innings of relief
- 2017 Spectra and Grampins Redbirds (AAA).
 Spectra most of season with the Memphis Redbirds (AAA), but also pitched three games for the St. Louis Cardinals across three stints (June 25-July 3, July 26-27 and August 18-19) in the Major Leagues, totaling 4.2 innings of relief.
 Began the season in the Memphis rotation and made 15 starts at Triple-A before converting to a relief role in mid-July.
 Pitched in four big league games and went 1-1 over 51 innings across the season in the Leaf to the season of the St. Louis Cardinals across three starts at Triple-A before converting to a relief role in mid-July.

- Pitched in four big league games and went 1-1 over 5.1 innings ... made his Major League debut with the St. Louis Cardinals on July 24 against the Los Angeles Dodgers at Busch Stadium but allowed career-high 9 runs (all earned) on 8 hits over 1.1 innings of work. Made 25 Minor League starts between the Springfield Cardinals (AA) and Memphis Redbirds (AAA) and went 9-10 with a 3.19 ERA.
- 2015 Ø Spli Split an injury-shortened season between the GCL Cardinals (R) and Springfield Cardinals (AA), as he went a combined 2-4 with a 5.87 ERA and 43 strikeouts in 12 starts ... spent two stints on the Disabled List, dealing with a right elbow strain.
- 2014 Began the season in High-A and ended in Triple-A, beginning with the Palm Beach Cardinals (A+), then assigned to the Springfield Cardinals (AA) on June 19 and promoted to the Memphis Redbirds (AAA) on August 31 to end his season ... combined between the three levels, made a career-high 26 starts and had a 3.39 ERA (58 ER in 154.0 IP) with decisions in 20 of those starts. ø
- 2013 lit his first professional season between the GCL Cardinals (R) in the Gulf Coast League and Peoria Chiefs (A) in the Midwest League.
- MISCELLANEOUS Attended the University of Mississippi where he held a 12-9 record with a 3.43 ERA (82 ER in 215.0 IP) over three seasons in Oxford. Attended Grove City HS (0H), where he played baseball and also lettered three years in basketball and two years in football (QB). Learned his cutter after seeing a social media post of a baseball that Mariano Rivera had marked for Roy Halladay to help him with his grip. 0 0
- đ

	SE	ASON / CAREER HI	GHS	
SE	ASON		CARE	ER
<u>4/5/2023 vs Toledo</u>	5.0	INNINGS PITCHED	9.0	<u>5/2/2015 @ Arkansas</u>
Last: <u>4/5/2023 vs Toledo</u>	7 (2x)	HITS ALLOWED	11	<u>5/5/2015 @ Jupiter</u>
<u>4/11/2023 vs. Iowa</u>	8	RUNS ALLOWED	9	7/24/2016 vs. LOS ANGELES (NL)
<u>4/11/2023 vs. Iowa</u>	8	EARNED RUNS ALLOWED	9	7/24/2016 vs. LOS ANGELES (NL)
<u>4/11/2023 vs. lowa</u>	2	HOME RUNS ALLOWED	3 <i>(4x)</i>	Last: 8/30/2022 vs. NEW YORK (AL)
<u>4/11/2023 vs. lowa</u>	4	WALKS ALLOWED	4 (5x)	Last: 5/1/2017 vs. Round Rock
<u>4/5/2023 vs Toledo</u>	6	STRIKEOUTS	10 (2x)	Last: <u>6/3/2017 vs. Omaha</u>
<u>4/5/2023 vs Toledo</u>	22	BATTERS FACED	33	<u>5/2/2015 @ Arkansas</u>
<u>4/5/2023 vs Toledo</u>	88	PITCHES THROWN	102 <i>(2x</i> ,) <i>Last</i> : <u>6/3/2017 vs. Omaha</u>
<u>3/31/2023 to 4/5/2023</u>	6.2 IP	SCORELESS STREAK	19.1 IP	8/24/2020 to 9/23/2020

	2023 F	RUN S	Supp	ORT	(Ом/	ана S	Star	ts O	NLY)		
RUNS SCORED	0	1	2	3	4	5	6	7	8	9	10+
GAMES	2	1									
PLAYER W-L	0-1	0-0									
Team W-L	0-2	1-0									

I D							
1 K	ER	HR	HB	BB	SO	BF	NP-S
/ 5	5	1	1	0	4	20	61 - 42
71	1	0	0	1	6	22	88 - 55
48	8	2	1	4	3	15	63 - 33
7	5 1	5 5 1 1	5 5 1 1 1 0	5 5 1 1 1 1 0 0	5 5 1 1 0 1 1 0 0 1	5 5 1 1 0 4 1 1 0 0 1 6	5 5 1 1 0 4 20 1 1 0 0 1 6 22

2023 BATTED BALL STATISTICS (OMAHA)

BABIP	GB/FB	LD%	GB%	FB%	IFFB%	HR/FB	Pull%	Cent%	Oppo%	SwStr%
.441	2.71	29.7%	51.4%	18.9%	14.3%	42.9%	45.9%	27.0%	27.0%	12.8%
				vs . l o	WA IN	2023				

W	L	ERA	G	GS	CG	SHO	GF	HLD	SV	SVO	IP	H	R	ER	HR	HB	BB	IBB	SO	WHIP	AVG
0	1	36.00	1	1	0	0	0	0	0	0	2.0	4	8	8	2	1	4	0	3	4.00	.400

vs. Iowa Hitters in 2023

PLAYER	AVG AB	H	2B	3B	HR	RBI	BB	SO	PLAYER	AVG	AB	H	2B	3B	HR	RBI	BB	SO
Alcántara, S	.000 1	0	0	0	0	0	0	1	Perlaza, Y	1.000	1	1	0	0	0	1	1	0
Bote, D	1.000 1	1	0	0	0	0	1	0	Suzuki, S	.000	2	0	0	0	0	0	0	0
Hill, D	.000 2	0	0	0	0	0	0	2	Tauchman, M	.000	1	0	0	0	0	0	1	0
Mervis, M	1.000 1	1	0	0	1	1	1	0	Young, J	.000	0	0	0	0	0	0	0	0
Nuñez, D	1.000 1	1	0	0	1	3	0	0										

										CA	RE	ERI	PIT	CHI	NG												
SEASON	I TEAM	W	L	ERA	G	GS	CG	SHO	SV	SVO	IP	H	R	ER	HR	HB	BB	IBB	SO	WHIP	AVG	AB	WP	BK	GIDP	TBF	NP-S
2013	GCL Cardinals (R)	1	0	1.50	5	3	0	0	0	0	12.0	6	4	2	1	0	6	1	13	1.00	.146	41	1	1	1	47	95 - 69
	Peoria (A)	0	3	3.70	5	5	0	0	0	0	24.1	29	10	10	2	1	5	0	14	1.40	.302	96	2	0	3	102	323 - 214
2014	Palm Beach (A+)	2	7	3.72	12	12	1	0	0	0	72.2	84	35	30	5	2	13	0	61	1.33	.294	286	1	0	6	306	573 - 459
	Springfield (AA)	6	5	2.83	13	13	0	0	0	0	76.1	81	29	24	2	4	23	0	52	1.36	.277	292	2	1	7	325	1135 - 726
	Memphis (AAA)	0	0	7.20	1	1	0	0	0	0	5.0	9	5	4	2	0	1	0	4	2.00	.409	22	1	0	1	24	82 - 55
2015	GCL Cardinals (R)	1	0	1.29	2	2	0	0	0	0	7.0	6	1	1	0	0	0	0	7	0.86	.250	24	0	0	2	25	40 - 39
	Springfield (AA)	1	4	6.56	10	10	1	1	0	0	46.2	53	39	34	8	5	21	0	36	1.59	.291	182	7	1	6	211	770 - 491
2016	Springfield (AA)	5	2	2.30	9	9	0	0	0	0	54.2	47	17	14	4	1	17	0	43	1.17	.229	205	3	1	4	224	788 - 498
	Memphis (AAA)	4	8	3.73	16	16	1	0	0	0	89.1	87	44	37	8	5	31	2	84	1.32	.256	340	2	0	7	379	1460 - 939
	ST. LOUIS	1	1	27.00	4	1	0	0	0	0	5.1	16	16	16	3	1	3	0	2	3.56	.533	30	0	0	1	35	120 - 82
2017	Memphis (AAA)	5	6	3.28	31	15	0	0	0	0	109.2	117	44	40	12	4	32	1	97	1.36	.270	434	1	0	7	477	1804 - 1205
	ST. LOUIS	0	0	11.57	3	0	0	0	0	0	4.2	8	8	6	2	0	4	1	3	2.57	.421	19	0	0	1	25	101 - 64
2018	Memphis (AAA)	0	0	0.00	5	0	0	0	3	3	7.2	5	0	0	0	0	4	0	8	1.17	.185	27	0	0	0	33	133 - 87
	ST. LOUIS	2	1	4.70	50	0	0	0	1	1	51.2	59	28	27	7	1	15	1	49	1.43	.289	204	4	0	3	226	908 - 582
2019	Memphis (AAA)	0	1	3.15	20	1	0	0	6	7	20.0	21	10	7	4	0	7	0	24	1.40	.266	79	1	0	1	86	344 - 224
	ST. LOUIS	0	1	6.63	16	0	0	0	0	0	19.0	21	14	14	3	1	11	2	16	1.68	.276	76	1	0	1	88	357 - 206
2020	LOS ANGELES (AL)	2	0	2.10	29	0	0	0	2	4	30.0	18	10	7	2	1	9	0	43	0.90	.162	111	0	0	2	121	512 - 318
2021	LOS ANGELES (AL)	5	5	3.84	72	2	0	0	2	5	75.0	71	32	32	11	3	26	0	90	1.29	.250	284	0	0	6	315	1236 - 794
2022	Salt Lake (AAA)	0	3	6.27	8	8	0	0	0	0	33.0	30	27	23	7	2	17	0	34	1.42	.236	127	4	0	2	148	578 - 349
	LOS ANGÈLES (AL)	1	1	5.68	24	3	0	0	0	1	50.2	52	35	32	15	2	18	0	45	1.38	.259	201	3	0	5	223	890 - 556
2023	Omaha (AAA)	0	1	11.45	3	3	0	0	0	0	11.0	18	14	14	3	2	5	0	13	2.09	.360	50	1	0	1	57	212 - 130
MAJOR	R LEAGUE TOTALS (7 Seasons)	11	9	5.10	198	6	0	0	5	11	236.1	245	143	134	43	9	86	4	248	1.40	.265	925	8	0	19	1033	4124 - 2602
	r League Totals (9 Seasons)	25	40	3.79	140	98	3	1	9	10	569.1	593	279	240	58	26	182	4	490	1.36	.269	2205	26	4	48	2444	8337 - 5485

BULLPEN BRIEFS

STORM CHASERS AT CUBS | APRIL 16, 2023 AT

PLAYER	QUICK NOTES	CAREER HIGHS
50 MAX CASTILLO RHP • R/R • 6'2" • 285 lbs • 5/4/1999 (23) <i>Traded from Toronto - 8/2/2022</i> Born/Resides: Caracas, Venezuela	Ranked by Baseball America as the No. 18 Royals prospect 2023: Appeared in 4 Cactus League games for the Royals and went 2-0 with a 11.12 ERA (7 ER in 5.2 IP) and 7 K. 2022: Bedra the 2022 searon in the Blue Jays organization and made 20 appearances (11 in Mill B and 9 in MlB) before being traded to Kansas City ion August 2 with Samad Layfor in exchange for Whith Americal had three stints with the Royals: 8/18-20, 9/4-7 and 9/25 through the end of the season across three stints with 0 maha, pitched in 7 games (6 starts) with 22 strikeouts in 21 innings. 2021: Segme the entire season with New Hampshire (AA), appearing in 21 games (20 starts) while going 11-4 with a 4.85 ERA (55 ER in 102.0 IP) and 89 strikeouts. 4SFB (89-93), CH, SL CONSECUTIVE BATTERS RETIRED: 0	IP 7.0 (3x) Last: 5/20/22 vs. Syracuse K 9 5/30/18 vs. Lake County BB 4 (6x) Last: 9/25/22 vs. SEATTLE H 10 (2x) Last: 6/7/21 vs. Hartford ER 8 (2x) Last: 6/10/18 @ Fort Wayne NP 97 7/30/18 @ Dayton
57 DYLAN COLEMAN RHP • R/R • 6'5" • 235 lbs • 9/16/1996 (26) <i>Traded from San Diego</i> – 11/5/2020 Born: Potosi, Missouri • Resides: Mineral Point, Missouri	 2023: Made his second consecutive Opening Day Roster with the Royals, but allowed 10 ER in 5.0 IP (18.00 ERA) in 5 games with 7 H, 7 BB & 5 K optioned to Omaha on 4/14. 2022: Spent nearly the entire season in Kansas City, pitching in 68 games for the Royals with a 5-2 record and 2.78 (21 ER in 68.0 IP) and 71 strikeouts 2nd-most appearances among rookie relievers, 8th in ERA, and 9th in strikeouts did not allow a HR over the final 26.0 innings of the season pitched 1 game for Omaha on May 24. 2021: Opened the season in NW Arkanasa (AA) and assigned to Omaha on 7/8 earned his first MLB call-up on 9/20 and pitched in 5 games for Kansas City with 7 K in 6.1 IP. 4SFB (91-96), SL, SW CONSECUTIVE BATTERS RETIRED: SCORELESS STREAK: 	IP 3.0 8/31/19 vs. Lansing K 4 (4x) Last: 9/12/21 @ St. Paul BB 4 4/10/23 @ TEXAS H 5 7/4/21 @ Springfield ER 6 4/10/23 @ TEXAS NP 38 8/22/18 @ Great Lakes
AUSTIN CONCOMPARTMENT LIP-L/L+6'4"-235 lbs-3/28/1997 (26) 2018 MB Draft - Round 5 (Mercer) Born: Macon, Georgia - Resides: Kansas City, Missouri	 2023: As a non-roster invitee, appeared in 4 Cactus League games for the Royals and went 0-1 with a 2.08 ERA (1 ER in 4.1 IP) and 8 K. 2022: Spent the entire season with Omaha and made 29 appearances (24 starts) for the Storm Chasers, going 7-7 with his 1st career save maintained a 4.21 ERA (69 ER in 147.1 IP) with a career high 105 strikeouts 147.1 IP and the 1st among all Royals farmhands, while 24 starts ranked 4th, 7V ranked tied 4th and 105 K was 6th. 2021: Joined NW Arkansas (AA) at the end of May, made his 2021 debut 5/26 and remained with the Naturals through the end of the postseason, before a promotion to Omaha for the Triple-A final stretch on 9/26, pitching twice appeared in 15 games (all starts) for the Naturals, going 4-1 with a 3.00 ERA (1 ER in 63.10)P and 56 strikeouts. 2021: Spenered in 2 Cactus League games for the Royals with a 9.00 ERA (1 ER in 1.0 IP) activated by OMA off the Development List 4/12 and threw 	BB 5 (Zx) Last: 5///22 vs. Columbus H 10 6/29/22 @ St. Paul ER 5 (6x) Last: 8/2/22 vs. St. Paul NP 119 6/14/19 @ Columbia
24 JOSH LIP - L/L - 6'5" - 180 lbs - 9/14/1996 (26) 2018 MLB Draft Round 23 (Florida Gulf Coast) Born: DeLand, Florida - Resides: Fort Myers, Florida	 1.2 perfect innings in his season debut 4/13. 2022: Spent the entire season with Omaha, made 48 appearances (6 starts) with a 5-3 record and 4.48 ERA (31 ER in 62.1 IP) 2nd on Chasers staff with 48 games played, 3rd-most in the Royals system among Royals Minor League pitchers who threw at least 60.0 innings, ranked 1 st in LOB% (82.6%), 3rd in BB/9 (2.31), 4th in K/BB (3.63). 2021: Spent most of the year with NW Arkansas (AA) and pitched in a team-high 38 games, with a 2.52 ERA (17 ER in 60.2 IP) and 3.78 K/BB ratio (68/18) led all Royals Minor Leaguers with nine saves in 2021, all of which he earned with the Naturals before being promoted for two games at Omaha (AAA) to finish the year. CONSECUTIVE BATTERS RETIRED: 5 (4/13) 	IP 5.0 (3x) Last: 9/2/18 vs. Potomac K 8 4/26/19 vs. Greenville BB 4 7/9/22 vs. Toledo H 9 8/19/18 vs. Danville ER 5 7/2/22 vs. Toledo H 9 8/19/18 vs. Danville ER 5 7/2/22 vs. Toledo H 9 8/19/18 vs. Danville ER 5 7/2/22 vs. Toledo
BID STATIONAL AND AND AND AND AND AND AND AND AND AND	 2023: Appeared in 4 Cactus League games for the Royals (2 starts) and went 0-1 with a 17.36 ERA (18 ER in 9.1 IP) and 7 K. 2022: Solid If the season between Karkas City and Omaha, making 21 starts rover four stinks with the Royals and nine starts with the Storm Chasers his 21 MLB starts rapked thamong Major League rookies opened the year in Triple-A, with six of his nine storm with the Royals and nine starts with the Storm Chasers his 21 MLB starts rapked thamong Major League rookies opened the year in Triple-A, with six of his nine storm with strips with of the Storm Chasers his 21 MLB starts rapked thamong Major League rookies opened the year in Triple-A, with six of his nine storm with the Royals and the Storm Chasers starts coming before his first call-up to Kansas (ity on 5/12 across all nine of this votings with Omaha, struck could share \$(13, 4%). 2021: Named Kansas City's Double-A Pricher of the Year with NW Arkansas (AA) and spent much of the season with the Naturals before making his MLB debut with Kansas (ity on 9/17 and timishing the year with the Royals in 22 appearances (21 starts) with NWA, went 7-3 with a 3.33 ERA (39 ER in 105.1 IP) and 120 strikeouts (10.3 K/9). 2021: Named Kansas City - CH. SNK C: J ConsectUTIVE BATTERS RETURED: 0 	NP 1013 9/3/22 @ DETROIT
37 JACKSON RHP - R/R - 6'5" - 215 lbs - 10/4/1996 (26) 2018 MLB Draft - Round 1/33rb OverauL (Florida) Born: Weddington, N.C Resides: Charlotte, N.C.	 2023: Appeared in 4 Cactus League games for the Royals (1 start) and went 1-1 with a 6.75 ERA (6 ER in 10.1 IP) and 11 K to just 3 BB. 2022: Made his first Opening Day roster with Kansas City, bit only pitched in 7 games over three stints with the Major League club, also making 20 starts with Omaha (AAA) across three stintsallowed less than two earned runs in 8 of his 20 starts with Omaha including three scores because a start of the league Pitcher of the Year, the inple-A tast Pitcher of the Year, and a rost prevances (16 starts) and went 9-4 with a 3.46 ERA (31 ER his 0.21 P) and 115 stinteous (12.8 K/V), which led all inple-A pitchers at the time of time being recalled on September 1. 4SFB (93-98), SL, CH CONSECUTIVE BATTERS RETIRED: 1 (4/12) 	IP 8.0 (2x) Last: 8/24/19@ Frisco K 10 (2x) Last: 7/3/21@ St. Paul BB 5 (3x) Last: 7/31/22 vs. Indianapolis H 11 (2x) Last: 6/14/22 @ lowa ER 9 6/14/22 @ lowa PI 007 6/8/19 vs. Fayetteville
58 BROOKS RHP • R/R • 6'3" • 210 lbs • 2/3/1994 (29) Signed 12/14/2022 as a Minor League Free Agent Born/Resides: Scottsdale, Arizona	 2023: As a non-roster invitee, appeared in 10 Cactus League games for the Royals and went 0-1 with a 3.48 ERA (4 ER in 10.1 IP) and 11 K to just 3 BB. 2022: Signed with the Yokohama DeNA Baystars of Nippon Professional Baseball (NPB) on December 8, 2021 and pitched in 32 games, going 1-3 with two saves, a 3.25 ERA (13 ER in 36.0 IP) and 56 strikeouts (10.3 K/9) between Japan's (entral League (equivalent to Major League Baseball and Eastern League (Japan's Minor Leagues), 2020-2022: Trichted 16 games in the Major League debut on July 29 @ Baltimore. 2020: Proceeding 1, 2010: Procee	IP 3.1 8/1/18 vs. Aberdeen K 6 8/8/18 vs. Lowell BB 5 9/1/21 vs. Rochester H 5 7/2/18 vs. Brooklyn ER 5 (2x) Last: 9/6/21 vs. TORONTO PG 3/8/18 vs. Lowell
46 MARCELO MARCTINEZ LHP-L/L-6'2" - 190 lbs - 8/10/1996 (26) Signed 3/7/2018 as an International Free Agent Born/Resides: Reynosa, México	 2023: Retired 6 straight to end his outing 4/11 @ lowa. 2022: Spent the majority of the season with Omaha, appearing in 27 games with the Storm Chasers but also made three starts with NW Arkansas (AA) in a stint from 5/3-21 Made 15 starts with the Chasers, while making 12 relief appearances as well, with a season-high five straight starts between 6/19 and 7/13 9 of his 11 relief appearances with Omaha were 2.0 infinitos of longer, including 4.0 Scoreless frames on 7/22 vs. lowa. 2021: Began the season with W Arkansas (AA) promoted to Omaha on 6/15 where he pitched for the remainder of the season. between the two levels, led all Royals Minor League pitchers with 24 starts and 112.2.1P, also lead the Chasers in starts (17), 2010 on the team in IP (84.1) and 4th in K (84) nanked 4th in the system with 117 K. 4SFB (84-89), SL, CH CONSECUTIVE BATTERS RETIRED: 6 (4/11) 	IP 7.4 7/7/22 vs. Toledo K 12 (2x) - Last: 8/1/18 @ Pulaski BB 6 5/10/22 vs. Wichita H 10 7/13/21 @ Indianapolis ER 8 (3x) Last: 9/11/22 vs. Indianapolis NP 104 7/30/19 vs. Fayetteville
211 MIKE MAYERS RHP • R/R • 6'2" • 220 lbs • 12/6/1991 (31) Signed 12/22/2022 as a Minor League Free Agent Born: Grove City, Ohio • Resides: Naples, Florida	 2023: As a non-roster invitee, appeared in 6 Cactus League games for the Royals (2 starts) and went 0-1 with a 5.02 ERA (8 ER in 14.1 IP). 2022: Spent much of the season with the Los Angeles Angels, as he made 24 MLB appearances (3 starts) and went 1-1 with a 5.68 ERA Designated for Assignment on 5/26 and outrighted off the 40-man roster on 6/2 made eight starts for Salt Lake (AAA) before he returned to the Angels on 8/6, where he finished the season. 2021: For the Second straining teason, spent the entire year in the Major Leagues and pitched in a career-high 27 games for the Angels, tied for the 4th-most in the American League and 8th in MLB 88 of his career-high 90 strikeouts came in relief, and 7th among American League relievers. 2051: For Second strain (CAL), SLK, CB CONSECUTIVE BATTERS RETIRED: 0 	
ANDRÉS NÚÑEZ RHP • R/R • 6 4" • 265 lbs • 9/20/1995 (27) 2018 MLB Draft - Round 29 (Florida International) Born/Resides: Southwest Ranches, Florida	 2023: As a non-roster invitee, appeared in 2 Cactus League games for the Royals and struck out 4 with a 16.20 ERA (3 ER in 1.2 IP). 2022: Spent the entire season with Omaha and was named Kansas (Iry's Triple-A Pricher of the Jean with the Storm Chasers, going 5-4 with a team-high-tring 8 saves, a 3.61 ERA (25 ER in 6.1.19) with d9 stricebus to its int 17 with easily in a team-best 54 relief appearance. Interw the Indigers Score(ess streak in MILB, a stretch of 26.1 in innings and 22 appearances from 5/19 to 7/26 in which he did not allow a run, holding opponents to a. 183 average (17- for-93) with 34 strikeouts. 2021: Began the season with NW Arkansas (AA) and split the season between the Naturals and Omaha with 47 combined games pitched (1 start), the third-most appearances among Koyals Minor League pitchers. SNKK (89-93), SL, CH, CUT CONSECUTIVE BATTERS RETIRED: 0 	IP 5.0 6/23/19 vs. Greenville K 6 7/16/19 @ Rome BB 3 (2x) Last: 6/13/21 @ Frisco H 5 (5x) Last: 4/8/22 vs. Toledo ER 8 9/11/21 @ St. Paul NP 60 6/23/19 vs. Greenville
LHP - L/L - 5'11" - 1195 lbs - 2/8/1997 (25) 2019 MLB Draft - Round 8 (Florida State) Born: Cape Canaveral, Fla Resides: Tallahassee, Fla.	 2023: Appeared in 2 Cactus League games for the Royals and produced a 3.00 ERA (1 ER in 3.0 IP) and 1 K. 2023: Appeared in 2 Cactus League games for the Royals and produced a 3.00 ERA (1 ER in 3.0 IP) and 1 K. 2022: Bedan the season with NW Arkanasa (AA), made 10 starts before being assigned to Omaha on 6/3, where he finished the season, pitchd in 17 games (15 starts) for Omaha) and went 3-8 with a 5.0 ERA (46 ER in 73.2 IP) with the NaturalS, was named the leasa League Pitcher of the Week Back-to-back, op 5/9 and 5/16, did not allowed an earmed run in 28.2 linnings between 5/1 and 5/26 was the leasa League May Pitcher of the More getting called up to Inple-A. 2021: Split the season between Ugad Cities (A+) and W/ Arkanass (AA), with a break in between to pitch for feam USA at the 2027 WBSC Olympic Raseball Qualifiers named an MLB.com Organization AII-Star among qualified MILB pitchers (96.0 IP), ranked 14th in WHIP, 14th in opponents average (198) and 16th in ERA (2.83). SNK (86-92), CH, CB CONSECUTIVE BATTERS RETIRED: 0 SCORELESS STREAK: 0.0 IP 	IP 7.0 0/25/179/x stretmin IP 7.0 (4x) Last: 5/13/22 vs. Wichita K 9 (3x) Last: 5/13/22 vs. Wichita BB 6 6/22/22 vs. Columbus H 7 (4x) Last: 9/1/22 @st. Paul ER 7 9/1/22 @st. Paul NP 100 (2x) Last: 7/8/22 vs. Toledo
477 EVAN LHP • L/L • 6'2" • 195 lbs • 4/23/1997 (25) <i>Traded from Minnesota</i> – 1/24/2023 Born: Pineville, N.C. • Resides: Chester, S.C.	 2023: Spherared in 6 Cacus League games for the Royals in his first MLB Spring Training and went 1-0 with a 4.50 ERA (3 ER in 6.0 IP) and 3 K. 2022: Split his first rull season in the lwins organization between Wichtig (AA) and 5L Paul (AAA), earned Minnesota MilB.com Organization All-Star honors as a relief pitcher posted a 1.57 ERA (1 Hin 65.0 IP) with 76 strikeouts against 29 walks (10.86 K/9 and 2.6 K/BB) across 30 games between the two levels, the best ERA in 2022 arrong all MLB relieves that made 50-4 appearances and threw a minimum of 60.0 IP) with 76 strikeouts against 29 walks (10.86 K/9 and 2.6 K/BB) across 30 games between the two levels, the best ERA in 2022 arrong all MLB relieves that made 50-4 appearances and threw a minimum of 60.0 IP) across 30 games between the two levels, the best ERA in 2022 arrong all must be the strike in the strike and threw a minimum of 60.0 IP) and 3.5 Combined to the strike and the strike and threw a minimum of 60.0 IP) and 3.5 Combined to the strike and a strike and threw a minimum of 60.0 IP and 3.5 Combined to the strike and the strike and threw a minimum of 60.0 IP and 3.5 Combined to the strike and a strike and threw a minimum of 60.0 IP and 3.5 Combined to the strike and threw a minimum of 60.0 IP and 3.5 Combined to the strike and a strike and threw a minimum of 60.0 IP and 3.5 Combined to the strike and a strike and threw a minimum of 60.0 IP and 3.5 Combined to the strike and a strike and threw a minimum of 60.0 IP and 3.5 Combined to the strike and a strike and the strike and a strike and a strike and a strike and the strike and a strike and threw a minimum of 60.0 IP and 3.5 Combined to the strike and a strike and the strike and a strike and the str	H Ed. L13 (15) (22 + 3) (0100 F 3.0 (23) (13 + 5) (7) (22 + 3) (1000 P) (1100 K 5 (4x) Last: 8/20/21 @ Springfield BB 3 (3x) Last: 8/20/21 @ Indianapolis H 5 (3x) Last: 8/12/12 @ Indianapolis FR 4 8/12/21 @ Tuba NP 55 8/20/21 @ Springfield
43 COLLIN RHP • <i>R</i> /R • 6′4″ • 205 • 10/10/1995 (27) 2017 <i>MLB Draft</i> – <i>Round</i> 12 (<i>Vanderbilt</i>) Born/Resides: Murfreesboro, Tennessee	2021: Split the season with the Royals and went 1-0 with a 3.52 ERA (3 ER in 7.2 IP) and 10 K to just 1 BB. 2022: Made the Opening Day Roster and his MLB Debut with Kansas (it) in his first season in the long leagues, started and ended the season with Kansas (it) pitched in 42 games across five stinks with the Royals, going 4-2 with a 6.55 ERA (25 ER in 34, 11P) began his career with 5.1 scoreless innings over 6 games, and pitched in 27 of KC's of games during his first season in the bind of the season with Kansas (it) pitched in 22 of 221: Split the season between NW Arkansas (AA) and Ornaha, making a Career-high 48 appearances with a career-high 44 appearances with a career-high 44 appearances with a 3.5 ERA in 3.5 ERA in 25.5 ENA (5.5 ERA (H E Oral Algorithms Openation K 5 (2x) Last: 6/30/21 @ Springfield BB 3 (2x) Last: 8/7/22 vs. 5t. Paul H 11 9/2/18 @ Greenville ER 7 5/14/21 @ Columbus NP 90 4/13/18 @ Augusta
44 EVALUATE: RHP • R/R • 6'4" • 220 • 12/10/1996 (26) Claimed off Waivers from Arizona – 7/1/2022 Born: South Elgin, III. • Resides: Raleigh, N.C.	2023: As a non-roster invitee, appeared in 8 Cactus League games for the Royals and went 2-0 with a 1.93 ERA (2 ER in 9.11P) and 15 K to 5 B8. 2022: Began the season on Anzonas 40-man toster and opened the year with Amarillo (AA) and made 10 papearances before being prompted to Reno (AA) DFA'd on June 26 and charmed by Kanss (I'ty on July). Dut optioned of the 40-man noter at completion of the deal in 47 appearances (I's dari Jacos the three affiliates went 3-2 with a 6.93 EFA (48 ER in 6.2.1P)made his Omain debut 7/3 e St. Paul and made 30 Relief appearances with the Chasers, with 34 Stinkeouts in 52 Jinning (68 K/9). 2021: Split the season between Amarillo (AA) and Reno (AAA)appearing in 34 games (5 starts), combined to go 6-3 with ne save, and a 4.06 TRA (40 ER in 78, 1P), along with 85 stineouts back-to-back Doubler A. Central Pricher Of the Week to open the season, with a career-best 17.2-inning scores treak from May to to 23. CH. C. 64. 45ER (89-92). SL [CONSECUTIVE BATTERS RETIRED: 2 (47/3)	IP 6.0 (10x) Last: 5/18/21 vs. Midland K 8 (2x) Last: 5/18/21 vs. Midland BE 4 (2x) Last: 7/9/21 vs. Last Vegas H 11 9/1/19 @ Modesto ER 7 (2x) Last: 7/9/21 @ Corpus Christi P 26 / 01/21 vs. Chruse Christi
62 NICK INF - R/R - 6'Z' - 210 - 5/29/1991 (31) Signed 12/23/2022 as a Minor League Free Agent Born: Torrance, California - Resides: Jupiter, Florida	 2023: As a non-roster invitee, appeared in 7 Cactus League games for the Royals and produced a 2.25 ERA (2 ER in 8.0 IP) and 9 K 5 of 6 appearances with Omaha have been scoreless, has retired 20 of 26 batters faced (77%). 2022: Product in 29 games for the 51 Louis (Gradinals and allowed just 1 run over his first 9 appearances (6.1 JP), but recorded a 7.50 ERA (10 ER in 12.0 IP) in May and a 6.75 ERA (2 ER in 8.0 IP) and 9 K 5 of 6 appearances (6.1 JP). The score being DFA on July 2 and released on July 9. did not play professional baseball for the rest of the season. 2016: 22: Over parts of seven seasons in the Major Leagues with Miami, Icevland and Cat Louis, pitched in 29 games (1 start) with a 3 be ERA (123 ER in 30.0 IIP) and 282 strikeouts has allowed only 27 of 130 inherited runners to score in his MLB career, and that rate of 20.8% ranks 5th in the Majors since 2016 (min. 275 appearances). 4SFB (88-92), SL, CH, CUT CONSECUTIVE BATTERS RETIRED: 3 (4/14) 	IP 3:0 (4x) 4/13/17 vs. NEW YORK (NL) K 5 4/20/13 vs. Charlotte BB 3 (2x) Last: 9/20/21 vs. KANSAS CITY H 5 4/20/14 vs. Fensacola ER 5 7/23/21 vs. TAMPA BAY NP 48 (2x) Last: 5/16/17 vs. HOUSTON



WHIP

AVG

1.55

.279

1.85

.309

OMAH	A RELIEVERS	E NTRA	NCE SIT	UATION		NIN	IG	Εντ	ER	ING	TH	ie (GAI	ИE	INHER	ITED RU	NNERS	1-2	2-3 IN	NINGS
PITCHER	LAST OMA APPEARANCE (IP)	LEAD	TRAIL	TIED	1	2	3	4	5	6	7	8	9	10+	BR INHER.	BR SCORE	% SCORE	TOTAL	POSSIBL	E %1-2-3
30 Cox, Austin	THU 4/6 vs. Toledo (2.1 IP)	-	-	1	-	-	1	-	-	-	-	-	-	-	3	3	100.0%	0	2	0.0%
24 Dye, Josh	THU 4/13 @ lowa (1.2 IP)	-	1	-	-	-	1	-	-	-	-	-	-	-	-	-	-	1	1	100.0%
37 Kowar, Jackson	WED 4/12 @ lowa (2.0 IP)	1	1	-	-	-	-	-	2	-	-	-	-	-	-	-	-	0	5	0.0%
58 Kriske, Brooks	THU 4/13 @ lowa (2.0 IP)	1	4	-	-	-	-	-	2	1	-	2	-	-	-	-	-	1	6	16.7%
46 Martinez, Marcelo	TUE 4/11 @ Iowa (3.0 IP)	1	2	-	-	-	1	1	-	-	1	-	-	-	3	2	66.7%	2	6	33.3%
41 Núñez, Andrés	FRI 4/14 @ Iowa (1.1 IP)	1	4	-	-	-	-	-	2	3	-	-	-	-	1	1	100.0%	3	4	75.0%
53 Parrish, Drew	SAT 4/1 @ Indianapolis (3.0 IP)	1	-	-	-	-	-	1	-	-	-	-	-	-	-	-	-	2	3	66.7%
47 Sisk, Evan	FRI 4/14 @ Iowa (1.2 IP)	2	4	-	-	-	-	-	-	1	2	2	1	-	1	1	100.0%	1	6	16.7%
43 Snider, Collin	FRI 4/14 @ Iowa (1.0 IP)	1	2	1	-	-	-	-	-	-	-	4	-	-	1	1	100.0%	1	3	33.3%
44 Weiss, Ryan	THU 4/13 @ lowa (2.0 IP)	3	2	-	-	-	-	-	-	-	2	1	2	-	-	-	#VALUE!	0	4	0.0%
62 Wittgren, Nick	FRI 4/14 @ lowa (1.0 IP)	5	1	-	-	-	-	-	1	1	1	2	1	-	2	0	0.0%	3	7	42.9%
Staumont, Josh	WED 4/12 @ lowa (1.0 IP)	2	2	-	-	-	-	-	-	-	-	-	4	-	-	-	#VALUE!	1	4	25.0%
Taylor, Josh	WED 4/12 @ lowa (1.0 IP)	3	2	-	-	-	-	-	-	1	2	1	1	-	2	2	100.0%	1	5	20.0%
		-	-	-	-	-	-	-	-	-	-	-	-	-	-	-	-	-	-	-
		21	25	2	0	0	3	2	7	7	8	12	9	0	13	10	76.9%	16	56	28.6%

ОМАНА	STA	RTIN	IG PITO	CHER S	PLITS	1sт P	итсн S	TRIKES	1-2	2-3 Inni	NGS	Omaha St	ARTERS VS.	RELIEVERS
PITCHER	GS	W-L	TEAM W-L	R SUPPORT	SUPPORT/START	FPS	TBF	% FPS	TOTAL	POSSIBLE	<u>% 1-2-3</u>	CTADTEDC		DELIEVEDC
21 Mayers, Mike	3	0-1	1-2	1	0.33	29	57	50.9%	3	11	27.3 %	STAKTERS		KELIEVEKS
60 Heasley, Jonathan	3	1-1	2-1	10	3.33	41	64	64.1%	2	12	16.7%	1-5	W-L	6-1
50 Castillo, Max	2	0-2	0-2	2	1.00	31	44	70.5 %	1	8	12.5%	8.51	ERA	5.16
31 Cox, Austin	2	0-0	2-0	7	3.50	18	27	66.7%	3	7	42.9%	48.2	INNINGS	66.1
53 Parrish, Drew	2	0-0	2-0	10	5.00	20	32	62.5%	3	7	42.9%	64 (13)	HITS (HR)	73 (8)
37 Kowar, Jackson	1	0-1	0-1	1	1.00	9	14	64.3%	0	2	0.0%	48 (46)	R (ER)	43 (38)
	13			31	2.38	148	238	62.2%	12	47	25.5%	26	BB	30
												51	K	72

							0	M	Ał	HA	ST	AR	TH	١G	Ρ	IT(СН	ER	/CA	TC	HE	R	Μ	A1	ſCł	HUP	S									
				RED	DY F	ER	۸IN					.OGAN	I POF	RTER				J	JAKSO	N RE	ETZ											1	OTAL	S		
	PITCHER	GS	W - L	ER/	A I	P	ER	BB	SO	GS	W - L	ERA	IP	ER	BB	SO	GS	W - L	ERA	IP	ER	BB	SO	GS	W - L	ERA	IP	ER	BB SC) GS	W -	. ERA	IP	E	RB	<u>8 SO</u>
21	Mayers, Mike	2	0 - 1	19.5	0 6	.0	13	4	7		-						1	0 - 0	1.80	5.0	7	1	6		-					3	0 -	1 11.4	5 11.	01	45	: 13
60	Heasley, Jonathan	3	1 - 1	11.6	8 1	2.1	16	8	11		-							-							-					3	1-	11.6	3 12.	1 1	68	11
50	Castillo, Max	1	0 - 1	8.3	14	.1	4	2	2	1	0 - 1	6.23	4.1	4	1	1		-							-					2	0	2 7.27	8.2	2	73	3
31	Cox, Austin		-							2	0 - 0	2.57	7.0	2	3	10		-							-					2	0 - 0) 2.57	7.0) 2	23	10
53	Parrish, Drew	2	0 - 0	3.8	67	.0	3	3	11		-							-							-					2	0 - 0) 3.86	7.0) 3	3 3	11
37	Kowar, Jackson	1	0 - 1	13.5	0 2	.2	4	4	3		-							-							-					1	0 - 1	13.5) 2.2	2 4	4 4	3
	Relievers	-	4 - 0	4.9.	54	3.2	24	21	47	-	2 - 0	4.60	15.2	9	4	17	-	0 - 1	7.71	7.0	10	5	8	-	-					-	6 -	5.16	66.	13	83	0 72
	TOTALS	9	5 - 4	7.5	8 7	5.0	64	42	81	3	2-1	4.33	27.0	13	8	28	1	0-1	5.25	12.0	7	6	14		-					13	7	6.57	115	.08	45	6 123
		C	S/ATT		1/5		РСТ	20.0)%	CS	/ATT	1	/2	РСТ	50.	.0%	CS/	ATT		/	PCT	0.0)%	CS	/ATT		/	PCT	0.0%	Ċ	S/ATT		2/8	P	ст	25.0%

							C)MA	\HA	CA	TC	IER	PI1	ГСН	INC	G STA	TS								
	CATCHERS	W	L	ERA	GS	SV	IP	H	R	ER	HR	HB	BB	IBB	SO	WHIP	AVG	WP	GDP	TBF	SB	CS	ATT	% CS	PB
4	Freddy Fermin	5	4	7.58	9	2	76.0	94	66	64	15	7	42	1	81	1.79	.299	2	7	366	5	1	6	16.67%	2
14	Logan Porter	2	1	4.33	3	0	27.0	26	15	13	5	4	8	0	28	1.26	.255	0	7	114	1	1	2	50.0%	0
25	Jakson Reetz	0	1	5.25	1	0	12.0	17	10	7	1	2	6	0	14	1.92	.321	1	2	61	0	0	0		0

AUTOMAT	IC BALLS CA	\LLE [O ON ON	IAHA PI	TCHERS (2)			FAS	FEST S	TOR	и сна	SERS	ΡΙΤΟ	HE	S
DATE	PITCHER (# IN '23)	INNING	UMPIRE	COUNT AT CALL	BATTER RESULT (COUNT)		MP	H PITCHER	DATE		P ITCHER	Рітсн Туре	RPM	COUNT	RESULT
1. April 4 vs. Toledo	Marcelo Martinez (1)	▲ 7	Dane Poncsak	0-0	Strikeout Swinging (1-2)	1.	99.1	Josh Staumont	4/9 vs. Toledo	▲ 9	Jermaine Palacios	Sinker	2,300	2-2	Strikeout
2. April 9 vs. Toledo	Max Castillo (1)	▲ 3	Cody Oakes	0-0	Strikeout Swinging (3-2)	2.	98.9	Josh Staumont	4/6 vs. Toledo	▲ 9	Jermaine Palacios	Sinker	2,402	3-2	Foul Ball
3.						3.	98.8	Josh Staumont	4/9 vs. Toledo	▲ 9	Michael Papierski	4-seam FB	2,253	0-2	Called Ball
4.						4.	98.1	Josh Staumont	4/9 vs. Toledo	▲ 9	Parker Meadows	Sinker	2,241	0-0	Called Ball
5.							98.1	Josh Staumont	4/9 vs. Toledo	▲ 9	Michael Papierski	Sinker	2,327	0-0	Swinging Strike
б.						6.	98.0	Josh Staumont	4/6 vs. Toledo	▲ 9	Jonathan Davis	Sinker	2,349	3-2	Fielders Choice
7.						7.	97.9	Jackson Kowar	4/12 @ lowa	▼ 6	Sergio Alcántara	4-seam FB	2,178	0-2	Single
8.						8.	97.8	Josh Staumont	4/6 vs. Toledo	▲ 9	Parker Meadows	Sinker	2,275	3-2	Foul Ball
9.							97.8	Jackson Kowar	4/12 @ lowa	▼ 6	Levi Jordan	4-seam FB	2,144	1-1	Foul Ball
10						10	. 97.7	Josh Staumont	4/9 vs. Toledo	▲ 9	Parker Meadows	Sinker	2,354	3-2	Foul Ball

HITTER HIGHLIGHTS

STORM CHASERS AT CUBS | APRIL 16, 2023



HITTER HIGHLIGHTS

So Nice, They Did it	Μι	JLTI-	Ηп	Gai	MES	Mu	ILTI-	Run	GA	MES	Μι	JLTI-	RBI	GA	MES	Μ	JLTI-	BB	Gai	MES	Μ	ULTI	-K (Gan	IES	М	JLTI-	SB	Gan	NES
Twice (Or More)	2	3	4	5+	Т	2	3	4	5+	Т	2	3	4	5+	T	2	3	4	5+	T	2	3	4	5+	T	2	3	4	5+	T
19 Alexander, CJ	2	2	-	-	4	1	1	-	-	2	1	-	-	-	1	-	-	-	-	-	4	-	-	-	4	-	-	-	-	-
16 Blanco, Dairon	-	2	-	-	2	2	-	-	-	2	-	-	-	-	-	1	-	-	-	1	1	1	-	-	2	-	-	-	-	-
3 Bradley, Tucker	2	1	-	-	3	2	1	-	-	3	1	1	-	-	2	2	-	-	-	2	-	-	-	-	-	1	-	-	-	1
17 Castellano, Angelo	1	-	-	-	1	3	-	-	-	3	-	-	-	-	-	1	-	-	-	1	-	-	-	-	-	-	-	-	-	-
4 Fermin, Freddy	-	1	1	-	2	3	1	-	-	4	1	-	-	1	2	1	-	-	-	1	2	1	-	-	3	-	-	-	-	-
11 Garcia, Maikel	4	1	-	-	5	1	-	-	-	1	2	2	-	-	4	2	1	-	-	3	2	-	-	-	2	-	-	-	-	-
28 Gentry, Tyler	3	-	-	-	3	1	1	-	-	2	1	1	-	-	2	2	-	-	-	2	2	2	-	-	4	-	-	-	-	-
13 Loftin, Nick	3	1	-	-	4	-	-	-	-	-	-	3	-	-	3	-	-	-	-	-	1	-	-	-	1	-	-	-	-	-
14 Porter, Logan	1	1	-	-	2	2	-	-	-	2	2	-	-	-	2	-	1	-	-	1	3	1	-	-	4	-	-	-	-	-
32 Pratto, Nick	-	1	-	-	1	1	-	-	-	1	-	-	-	-	-	2	-	-	-	2	2	-	-	-	2	-	-	-	-	-
25 Reetz, Jakson	-	1	-	-	1	-	-	-	-	-	-	-	-	1	1	1	-	-	-	1	1	-	-	-	1	-	-	-	-	-
0 Taylor, Samad	6	1	-	-	7	3	-	-	-	3	2	2	-	-	4	-	-	-	-	-	5	-	-	-	5	1	-	-	-	1
	22	12	1	0	35	19	4	0	0	23	10	9	0	2	21	12	2	0	0	14	23	5	0	0	28	2	0	0	0	2

			Нітті	NG S	TREAKS	5							ОN-В	ASE	Str	REAKS					
PLAYER	CURRENT	LONGEST			DATES	RESU					CURRENT	LONGEST	(74.07		1	DATES/RE					
			START	END	AVG	<u>2</u> B	3B	HR	RBI	OPS			START	END		AVG	2B	HR	BB	HBP	OBP
19 Alexander, CJ	-	3	4/6	4/8	.462 (6 - 13	2	0	2	4	1.539	-	5	4/6	4/12	.364	(8 - 22)	3	3	1	0	.391
16 Blanco, Dairon	4	4 (2x)	4/9	4/14	.308 (4 - 13,	3	0	0	0	1.009	4	5	3/31	4/5	.400	(8 - 20)	0	1	2	1	.478
3 Bradley, Tucker	-	3	4/6	4/8	.500 (4-8)	0	1	0	0	1.417	-	5	4/6	4/12	.364	(8 - 22)	3	3	1	0	.391
17 Castellano, Angelo	-	3	4/7	4/9	.400 (4 - 10	1	0	2	4	1.600	7	7	4/1	4/14	.300	(6 - 20)	1	2	6	0	.462
4 Fermin, Freddy	5	5	4/7	4/14	.526 (10-19	2	0	3	8	1.631	5	5	4/7	4/14	.526	(10 - 19)	2	3	0	0	.526
11 Garcia, Maikel	2	5	3/31	4/5	.450 (9-20	3	0	1	10	1.288	2	9	3/31	4/9	.353	(12 - 34)	3	1	10	0	.489
28 Gentry, Tyler	3	5	4/5	4/9	.350 (7 - 20	1	0	1	6	.967	3	9	3/31	4/9	.289	(11 - 38)	2	1	6	0	.378
13 Loftin, Nick	6	6	4/5	4/14	.417 (10-24	2	0	3	8	1.298	6	6	4/5	4/14	.417	(10 - 24)	2	3	1	0	.423
14 Porter, Logan	-	7	4/7	4/12	.360 (9-25	2	0	1	7	.920	8	8	4/1	4/14	.345	(10 - 29)	2	4	4	0	.412
32 Pratto, Nick	-	-			-						-	4	3/31	4/4	.250	(4 - 16)	0	0	5	0	.429
25 Reetz, Jakson	-	-			-						-	-				-					
0 Taylor, Samad	-	6	4/7	4/13	.345 (10-29	3	0	1	7	.897	7	7	4/7	4/14	.294	(10 - 34)	3	1	0	1	.314
		ROLD indica	atos lonas	oct ctro:	uk in 2023 an	ond a	ctivo I	hlavers			Italics indicates la	napet noreanal et	roak is acti	VP							

BOLD indicates longest streak in 2023 among active players

Italics indicates longest personal streak is active

Рітсне	s/PLA	ге Арр	PEARA	NCE & P		٩Р	earance D	ЕРТН			Рілсн	-HITTIN	g Log	
PLAYER	AVG. P/PA	TOTAL PA	TOTAL P	LONGEST PA (#)	DATE	INN.	PITCHER	RESULT	#	DATE	INNING	PINCH HITTER	HITTING FOR	RESULT
19 Alexander, CJ	3.93	46	181	8 (2x)	4/9 vs. TOL	▼3	Alex Faedo (TOL)	Flyout (F7)	1.	4/5 vs. Toledo	▼ 9	CJ Alexander	Angelo Castellano	Fielder's Choice (4-6)
16 Blanco, Dairon	3.58	52	186	8	4/8 vs. TOL	▼ 2	Michael Lorenzen (TOL)	Strikeout Looking	2.	4/14 @ lowa	▲ 8	Tucker Bradley	Angelo Castellano	2-RBI Double
3 Bradley, Tucker	3.97	37	147	7 (3x)	4/12 @ IOW	▲ 8	Anthony Kay (IOW)	Strikeout Swinging	3.					
17 Castellano, Angelo	4.38	26	114	8 (3x)	4/13 @ IOW	▲ 2	Nick Neidert (IOW)	Strikeout Looking	4.					
4 Fermin, Freddy	3.54	41	145	7 (2x)	4/11 @ IOW	▲ 3	Roenis Elías (IOW)	Single	5.					
11 Garcia, Maikel	4.34	65	282	10	4/12 @ IOW	▲ 3	Riley Thompson (IOW)	Strikeout Swinging	6.					
28 Gentry, Tyler	4.31	65	280	8 (2x)	4/14 @ IOW	▲ 9	Anthony Kay (IOW)	Strikeout Swinging	7.					
13 Loftin, Nick	3.50	46	161	8 (2x)	4/14 @ IOW	▲ 8	Manuel Rodriguez (IOW)	Groundout (3-1)	8.					
14 Porter, Logan	4.68	34	159	8	4/9 vs. TOL	▼ 2	Alex Faedo (TOL)	Popout (P3)	9.					
32 Pratto, Nick	4.26	43	183	8 (4x)	4/9 vs. TOL	▼ 2	Alex Faedo (TOL)	Flyout (F7)	10	ι.				
25 Reetz, Jakson	3.29	14	46	6	4/9 vs. TOL	▼ 8	Jace Fry (TOL)	Walk	11					
0 Taylor, Samad	3.40	65	221	7	4/1@IND	▲ 7	Hunter Stratton (IND)	Strikeout Looking	12					
	3.94	534	2,105						13					

			t-Used Pinch Hitter:	Most Frequently Pinch-Hit For:
			<u>Omaha Pinch H</u>	itters: 1-for-2, 2B, 2 RBI
		15.		
		14.		
		13.		
D)	Strikeout Looking	12.		
	Walk	11.		
	Flyout (F7)	10		
	Popout (P3)	9.		
OW)	Groundout (3-1)	Q		
()	Strikeout Swinging	7.		
W)	Strikeout Swinging	6.		
)	Siligie	э.		

Most-Used Pinch Hitter:
Alexander & Bradley (1x)

no (2x)

1x)	Angelo Castellan

	HIC	JHEST	STORM	C	F	IASER.	S EXIT	VEL	.0C	ITIES
	MPH	PITCHER	DATE	Inn	ING	PITCHER	Рітсн Туре	DST (FT)	COUNT	RESULT
1.	115.3	CJ Alexander	4/7 vs. Toledo	▼	1	Reese Olson	Changeup	291	1-2	Double
2.	109.6	Dairon Blanco	4/7 vs. Toledo	▼	5	Kervin Castro	4-seam FB	18	0-0	Grounded Into DP
3.	108.0	Dairon Blanco	4/8 vs. Toledo	▼	3	Will Vest	Slider	311	0-2	Field Out
4.	107.3	Nick Loftin	4/14 @ lowa		3	Brendon Little	Sinker	145	2-2	Single
5.	107.2	Freddy Fermin	4/14 @ lowa		8	Nick Burdi	Sinker	371	1-1	Double
6.	106.9	Tucker Bradley	4/7 vs. Toledo	▼	4	Reese Olson	Changeup	107	1-1	Single
7.	106.7	Maikel Garcia	3/31 @ Indianapolis		9	Cam Alldred	Slider	58	2-2	Fielders Choice
8.	106.6	Logan Porter	4/1 @ Indianapolis		4	Caleb Smith	4-seam FB	417	2-2	Home Run
9.	106.5	Tyler Gentry	4/5 vs. Toledo	▼	6	Tyler Holton	Cutter	417	2-0	Home Run
10.	106.3	CJ Alexander	4/7 vs. Toledo	▼	7	Andrew Magno	Slider	189	3-2	Single

Αυτο	MATIC SI	RIKES CA	LLED ON O	MAHA H i	TTERS (1)
DATE	INNING	UMPIRE	HITTER	COUNT AT CALL	BATTER RESULT (COUNT)
1. 4/12 @ lowa	▲ 9	Tom Hanahan	Samad Taylor (1)	0-1	Single (0-2)
2.					
3.					
k.					
i.					
б.					
7.					



HR#	PLAYER (SEASON #)	GM # – DATE	OPPONENT	PITCHER	PITCH TYPE	DIRECTION	ON BASE	INNING	OUTS	COUNT	SCORE	FINAL	DISTANCE	EXIT VELO
1.	Logan Porter (1)	2 – April 1	@ Indianapolis	Caleb Smith (L)	4-seam FB	LF	0	4th	1	2-2	3-0	W, 12-1	417 FT	106.6 MPH
2.	Jakson Reetz (1)	2 – April 1	@ Indianapolis	Caleb Smith (L)	Slider	LF	3	5th	2	2-1	8-0	W, 12-1	408 FT	103.9 MPH
3. 4.	Dairon Blanco (1) Samad Taylor (1)	3 – April 2 3 – April 2	@ Indianapolis @ Indianapolis	Mike Burrows J.C. Flowers	4-seam FB 4-seam FB	LCF LF	0	5th 8th	2 0	3-2 2-1	1-3 2-3	W, 8-3 W, 8-3	411 FT 334 FT	105.2 MPH 104.5 MPH
4. 5.	Nick Loftin (1)	3 – April 2 3 – April 2	@ Indianapolis	Daniel Zamora (L)	4-seam FB	LF	2	8th	1	1-2	2-3 5-3	W, 8-3 W, 8-3	362 FT	97.2 MPH
6.	Maikel Garcia (1)	4 – April 4	vs. Toledo	Alex Faedo	4-seam FB	RF	0	1st	1	2-1	1-0	L, 9-2	349 FT	94.3 MPH
7.	Tyler Gentry (1)	5 – April 5	vs. Toledo	Tyler Holton (L)	Cutter	CF	2	6th	0	2-0	3-1	L, 7-6	417 FT	106.5 MPH
8.	Logan Porter (2)	5 – April 5	vs. Toledo	Tyler Holton (L)	Slider	LF	0	6th	0	3-1	4-1	L, 7-6	346 FT	103.3 MPH
9. 10.	Logan Porter (3) Nick Loftin (2)	5 — April 5 6 — April 6	vs. Toledo vs. Toledo	Matt Wisler Brenan Hanifee	4-seam FB Slider	RCF LCF	0	8th 2nd	0 0	2-2 2-2	5-6 1-1	L, 7-6 L, 8-5	364 FT 401 FT	94.7 MPH 101.8 MPH
11.	CJ Alexander (1)	6 – April 6	vs. Toledo	Brenan Hanifee	Sinker	CF	0	4th	1	2-2	3-6	L, 8-5	409 FT	101.1 MPH
12.	Logan Porter (4)	7 – April 7	vs. Toledo	Reese Olson	4-seam FB	LF	0	3rd	0	3-2	5-2	W, 9-4	395 FT	104.3 MPH
13.	Freddy Fermin (1)	8 – April 8	vs. Toledo	Will Vest	Slider	CF	3	3rd	2	0-0	6-1	W, 13-8	401 FT	102.1 MPH
14. 15.	Angelo Castellano (1) Freddy Fermin (2)	8 — April 8 8 — April 8	vs. Toledo vs. Toledo	Will Vest Ashton Goudeau	4-seam FB Changeup	LCF CF	1	4th 5th	0	2-0 1-1	8-1 10-1	W, 13-8 W, 13-8	401 FT 428 FT	102.8 MPH 105.9 MPH
16.	CJ Alexander (2)	8 – April 8	vs. Toledo	Ashton Goudeau	Changeup	LF	0	7th	0	1-0	11-8	W, 13-8	351 FT	92.4 MPH
17.	Angelo Castellano (2)	9 – April 9	vs. Toledo	Alex Faedo	4-seam FB	LF	0	3rd	1	0-0	1-0	L, 8-2	373 FT	98.0 MPH
18.	Samad Taylor (2)	10 – April 11	@ lowa	Roenis Elías (L)	4-seam FB	CF	2	5th	2	0-2	3-9	L, 9-6	405 FT	100.9 MPH
19. 20.	Freddy Fermin (3) CJ Alexander (3)	10 – April 11 11 – April 12	@ lowa @ lowa	Brandon Hughes (L) Riley Thompson	4-seam FB Changeup	LF RF	0	6th 2nd	2 0	0-1 1-0	6-9 2-1	L, 9-6 W, 10-6	398 FT 394 FT	100.3 MPH 104.3 MPH
20.	Tyler Gentry (2)	11 – April 12 11 – April 12	@ lowa	Riley Thompson	Slider	LF	0	3rd	2	1-2	3-1	W, 10-6	393 FT	103.3 MPH
22.	Tucker Bradley (1)	11 – April 12	@ lowa	Rowan Wick	4-seam FB	RCF	1	6th	2	1-1	7-3	W, 10-6	392 FT	98.2 MPH
23.	Nick Loftin (3)	11 – April 12	@ lowa	Anthony Kay (L)	Slider	CF	0	8th	0	2-1	8-6	W, 10-6	420 FT	104.3 MPH
24.	Nick Loftin (4)	12 – April 13	@ lowa	Nick Neidert	4-seam FB	LF	0	4th	2	3-2	1-11	L, 14-1	370 FT	100.4 MPH

STORM CHASERS AT CUBS | APRIL 16, 2023 AT

					Η	C		Л	E	R	RU	J	N	BR		/		K	D	0	W	N					
						(DUT	S	RU	NNE	RS (DN	TIED	GO		DIR	RECI	ΓΙΟΝ	N	BE	STS			LAST	1		
PLAYER	2023 TOTAL	HOME	ROAD	RHP	LHP	0	1	2	0	1	2	3	GAME	AHEAD	LF	LCF	CF	RCF	FRF	FT	MPH	DATE	OPPONENT	PITCHER	KIND	INN	PA SINCE
Nick Loftin	4	1	3	2	2	2	1	1	3	-	1	-	1	1	2	1	1	-	-	420	104.3	4/13	@ lowa	N. Neidert	Solo	4	7
Logan Porter	4	3	1	2	2	3	1	-	4	-	-	-	-	-	3	-	-	1	-	417	106.6	4/7	vs. Toledo	R. Olson	Solo	▼ 3	19
CJ Alexander	3	2	1	3	-	2	1	-	3	-	-	-	-	1	1	-	1	-	1	409	104.3	4/12	@ lowa	R. Thompson	Solo	▲ 2	12
Freddy Fermin	3	2	1	2	1	1	-	2	-	2		1	-	-	1	-	2			428	105.9	4/11	@ lowa	B. Hughes	2-Run	A 6	8
Tyler Gentry	2	1	1	1	1	1	-	1	1	-	1	-	-	1	1	-	1	-	-	417	106.5	4/12	@ lowa	R. Thompson	Solo	▲ 3	13
Samad Taylor	2	-	2	1	1	1	-	1	1	-	1	-	-		1	-	1		-	405	104.5	4/11	@ lowa	R. Elías	3-Run	▲ 5	17
Angelo Castellano	2	2	-	2	-	1	1	-	1	1	-	-	-	1	1	1	-	-	-	401	102.8	4/9	vs. Toledo	A. Faedo	Solo	▼ 3	9
Tucker Bradley	1	-	1	1		-		1	-	1			-	-	-	-	-	1		392	98.2	4/12	@ lowa	R. Wick	2-Run	A 6	6
Maikel Garcia	1	1	-	1		-	1	-	1	-		-	-	1	-	-	-		1	349	94.3	4/4	vs. Toledo	A. Faedo	Solo	▼1	47
Dairon Blanco	1	-	1	1		-		1	1				-	-	-	1	-			411	105.2	4/2	@ Indianapolis			▲ 5	40
Jakson Reetz	1	-	1	-	1	-	-	1	-	-		1	-		1	-	-			408	103.9	4/1	@ Indianapolis	C. Smith	Grand Slam	▲ 5	15
	_																										
	24	12	12	16	8	11	5	8	15	4	3	2	1	5	11	3	6	2	2								

					NG D ISTRIE	BUTION								
1st Inning	1st Inning 2nd Inning 3rd Inning 4th Inning 5th Inning 6th Inning 7th Inning 8th Inning 9th Inning 10th Inning 11th Inning													
1	2	4	4	4	4	1	4	-	-	-				

		Νοταε	BLE STORM C	HASERS HOME	Runs		
BACK-TO-BAC	K HOMERS (1)	2-HOMER G	AMES (2)	3-HOMER G	AMES (0)	GRAND S	LAMS (2)
PLAYERS	DATE/OPPONENT (INN.)	PLAYER (CAREER NO.)	DATE/OPPONENT	PLAYER (CAREER NO.)	DATE/OPPONENT	PLAYER (CAREER NO.)	DATE/OPPONENT (INN.)
Tyler Gentry & Logan Porter	4/5 vs. Toledo (6th)	Logan Porter (3rd)	4/5 vs. Toledo			Jakson Reetz (1st)	4/1 @ Indianapolis (5th)
		Freddy Fermin (4th)	4/8 vs. Toledo			Freddy Fermin (3rd)	4/8 vs. Toledo (3rd)

LEADOFF HO	OMERS (0)	INSIDE-THE PA	RK HOMERS (0)	PINCH-HIT H	HOMERS (0)	WALK-OFF	HOMERS (0)
PLAYER (CAREER NO.)	DATE/OPPONENT	PLAYER (CAREER NO.)	DATE/OPPONENT (INN.)	PLAYER (CAREER NO.)	DATE/OPPONENT (INN.)	PLAYER	DATE/OPPONENT

HOME RUN SITUATION	# OF	DATE O	F LAST B	ATTER ('23 HR #)		PITCHER	COUNT	RUNNERS ON	OUTS	INNING	SCORE @ HR	FINAL
GO-AHEAD HOME RUN	5	April 12	@ lowa	CJ Alexander (3)	Ri	ley Thompson	1-0	0	0	▲ 2	2-1	10-6
GAME-TYING HOME RUN	1	April 6 vs	s. Toledo	Nick Loftin (1)	Bi	renan Hanifee	2-2	0	0	▼ 2	1-1	5-8
				Notable C) PPOS			c (a)		CD4		
BACK-TO-BACK	HOMERS (J)	2-H0	MER GAMES (0)		3-H(OMER GAME	S (U)		GKA	ND SLAMS (1)	
PLAYERS	DATE/OPPOI	NENT (INN.)	PLAYER (CAREER	NO.) DATE/OPPO	ONENT	PLAYER (CAREER	R NO.) E	ATE/OPPONENT		PLAYER	DATE/OPP	ONENT (INN.)
										Andy Ibáñez	April 6 vs	. Toledo (3rd)

LEADOFF H	HOMERS (1)	INSIDE-THE	PARK HOMERS (0)	PINCH-H	IT HOMERS (0)	WALK-OFI	F HOMERS (0)
PLAYER	DATE/OPPONENT	PLAYER	DATE/OPPONENT (INN.)	PLAYER	DATE/OPPONENT (INN.)	PLAYER	DATE/OPPONENT
Christopher Morel	4/14 @ lowa						

GAMES SUMMARY

AFTE	er-Innin	ig R ecor	DS				Sco	RE E	By In	NING	S					
	LEADING	TRAILING	TIED		1	2	3	4	5	6	7	8	9	10	11+	TOTA
After 1 Inning	1 - 1	1-3	5 - 2	Omaha	6	4	12	8	15	15	6	15	12	0	0	93
AFTER 2 INNINGS	2 - 1	3 - 2	2 - 3	Opponents	13	14	14	5	7	14	8	14	2	0	0	91
AFTER 3 INNINGS	4 - 1	2 - 3	1 - 2	Difference	-7	-10	-2	3	8	1	-2	1	10	0	0	2
AFTER 4 INNINGS	4 - 0	2 - 5	1-1	SCORE BY INNINGS V. IOWA	1	2	3	4	5	6	7	8	9	10	11+	TOTA
After 5 Innings	4 - 0	3 - 6	0 - 0	Omaha	3	1	1	1	5	6	0	5	6	0	0	28
AFTER 6 INNINGS	4 - 1	3 - 5	0 - 0	lowa	6	9	9	0	3	5	2	3	0	0	0	37
After 7 Innings	4 - 1	3 - 5	0 - 0	vs. Iowa Difference	-3	-8	-8	1	2	1	-2	2	6	0	0	-9
AFTER 8 INNINGS	5 - 0	2 - 6	0 - 0				Mul	тı-R	un Ir	NNIN	GS					
					2	3	4		5	6	7	8	9	10)+ [TOTAL
STORM	CHASER	s BIG I n	NINGS	Storm Chasers	9	5	4		1	1	1	-	-		-	21
DATE			DIINC	Onnonents	7	0	1		3	2	_		_			22

DATE	INNING	RUNS	Орр	onents	7	1	9	1	3	2		-	-	-	-		22
1. April 2 @ Indianapolis	8th	7			D			Dy Di		Scon		^					
2. April 8 vs. Toledo	3rd	6			<u> </u>	ECO	KD D		JNS :	Scor	ED/I	ALLO	WED				
3			RUNS	0	1	2	3	4	5	6	7	8	9	10	11	12	13+
л. А			SCORED	0 - 0	0 - 1	0 - 2	0 - 0	0 - 0	0 - 1	0 - 2	0 - 0	2 - 0	1 - 0	1 - 0	1 - 0	1 - 0	1 - 0
4.			ALLOWER	0 - 0	0 - 0	1 - 0	1-0	1 - 0	0 - 0	2 - 0	0 - 1	2 - 2	0 - 2	0 - 0	0 - 0	0 - 0	0 - 1
5.																	
6.					REC	ORD	Βγ	MAF	GIN	OF V	істо	RY/C	Defe	AT			
7.			1 Run	2 Runs	3 Runs	5 4 F	Runs	5 Ru	ns	6 Runs	7	Runs	8 Ru	ns	9 Runs	10+	- Runs
8.			0 - 1	1 - 0	1 - 2	1	- 0	3 -	0	0 - 1	() - 1	0 -	0	0 - 0	1	-1

										H	IITTI	NG											
NONTH	AVG	G	AB	R	H	TB	2B	3B	HR	RBI	BB	IBB	SO	SB	CS	OBP	SLG	OPS	SAC	SF	HBP	GIDP	LOB
March	.300	1	40	8	12	16	2	1	0	8	9	0	12	5	0	.429	.400	.829	0	0	0	0	14
APRIL May	.278	12	424	85	118	221	27	2	24	81	50	0	102	16	4	.360	.521	.881	0	5	7	8	83
UNE ULY IUGUST																							
EPTEMBER																							
OTAL	.280	13	464	93	130	237	29	3	24	89	59	0	114	21	4	.366	.511	.877	0	5	7	8	97
										P	ITCH	ING											
NONTH	W	L	ERA	G	GS	CG	SHO	GF	HLD	SV	SVO	IP	H	R	ER	HR	HB	BB	SO	WP	BK	WHIP	AV
larch	1	0	6,00	1	1	0	0	1	0	1	1	9.0	. 11	6	6	1	1	2	7	0	1	1.44	.29
PRIL	6	6	6.62	12	12	0	0	12	2	1	2	106.0	126	85	78	20	12	54	116	3	1	1.70	.29
Aay																							
UNE																							
uly August																							
EPTEMBER																							
OTAL	7	6	6.57	13	13	0	0	13	2	2	3	115.0	137	91	84	21	13	56	123	3	2	1.68	.29
					2	2023	3 W/	ALK	-OF	FΤ	RAC	KEF	()	FOR,	0 A	GAIN:	ST)						
	DATE	(OPPONE	NT		NAL (I			AYER			NNING			CHER		НОИ	1			0	UTS C	OUN
SAME #															CITER.							015 0	

Bold Indicates Omaha Walk-Off Win

		2023 STO	RM CHASERS EJECT	IONS
DATE	INNING	WHO (Position)	WHY	UMPIRE (Position)

PITCHING vs. Left-Handed Starter 1-2 vs. Right-Handed Starter6-4 WITH Left-Handed Starter.....4-0 0-5 strikeouts 11+ strikeouts1-3 0 runs of support.....0-3 1-4 runs of support5-3 5-9 runs of support2-0 10+ runs of support..... SCORING 1-Run Games 0-1 3-4-Run Games2-2 5+ Run Games......4-3 Extra Innings..... Shutouts Doubleheaders ______ Scoring 0-2 Runs.....0-3 3-5 Runs.....0-1 10+ Runs4-0 Opponent 0-2 Runs......1-0 3-5 Runs......2-0 6-9 Runs......4-5 10+ Runs0-1 Scored in 1st Inning3-1 Opponent scored in 1st.....4-3 HITTING Omaha 0-5 hits..... 6-9 hits.....0-5 10+ hits......7-1 Opponent 0-5 hits.....1-0 6-9 hits.....2-1 10+ hits......4-5 Hit 0 home runs2-0 1 home run.....1-3 2 home runs.....1-2 3+ home runs......3-1 Opponent hit 0 home runs.....2-0 1 home run......3-1 2 home runs......2-2 3+ home runs.....0-3 Out-hit opponent.....5-1 Out-hit by opponent.....1-5 Hits are tied1-0 Leave 0-5 runners on base.....2-2 6-9 on base.....2-3 Opponent leaves 0-5 runners on base2-1 6-9 on base.....1-4 10+ on base4-1 Steals 0 bases.....2-3 2 bases1-2 2 bases1-0 3+ bases FIELDING Made 0 errors..... 5-2 1 error.....0-2 3+ errors.....1-1 Opponent made 0 errors......3-3 1 error.....0-2 2 errors..1-0 3+ errors.....

TEAN	1 HIGHS	
LONGEST WIN STREAK	3 Games	
LONGEST LOSING STREAK	3 Games	April 4 - April 6
LONGEST HOME WINNING STREAK		
LONGEST HOME LOSING STREAK LONGEST ROAD WINNING STREAK	3 Games	April 4 - April 6
LONGEST ROAD WINNING STREAK	3 Games	March 31 - April 2
LONGEST ROAD LOSING STREAK		
LARGEST MARGIN OF VICTORY	11 Runs	
LARGEST MARGIN OF DEFEAT	13 Runs	
LONGEST GAME, INNINGS	9 (13x)	Last: 4/14 @ Iowa (11-8 Win)
LONGEST GAME, TIME LONGEST 9-INNING GAME, TIME SHORTEST 9-INNING GAME, TIME SHORTEST GAME, TIME	3:16	
LONGEST 9-INNING GAME, TIME	3:16	
SHORIEST 9-INNING GAME, TIME		
SHORIEST GAME, TIME		
LARGEST COMEBACK WIN		
LARGEST MARGIN OF LEAD SURRENDERED (IN LOSS)		
MOST ERRORS, TEAM		A Alaysian day $A/14 \odot$ lays (11.0)
MOST ERRORS, PLAYER	I (IZX)Last: Lottir	1 & Alexander, 4/14 @ Iowa (11-8 Win)
LARGEST CROWD, HOME		$\frac{4}{4}$ VS. IOIEdO (9-2 LOSS)
LARGEST CROWD, ROAD	8,095	
WARMEST FIRST PITCH COLDEST FIRST PITCH		
	35 Degrees	

OFFENSIVE HIGHS

MOST RUNS SCORED, GAME	13	4/8 vs. Toledo (13-8 Win)
MOST RUNS SCORED, INNING	7, 8th Inning	4/2 @ Indianapolis (8-3 Win)
MOST CONSECUTIVE INNINGS SCORED	5, 1st-5th Innings	
FEWEST HITS, GAME	6 (3x)	4/13 @ Iowa (14-1 Loss)
MOST HITS, GAME	16	4/1 @ Indianapolis (12-1 Win)
MOST DOUBLES, GAME	5	4/12 @ lowa (10-6 Win)
MOST TRIPLES, GAME	1 (2x)	Last: 4/4 vs. Toledo (9-2 Loss)
MOST HOME RUNS, GAME	4 (2x)	Last: 4/12 @ Iowa (10-6 Win)
MOST EXTRA-BASE HITS, GAME	9	4/12 @ lowa (10-6 Win)
MOST BBL GAME	13	4/8 vs Toledo (13-8 Win)
MOST RUNNERS LOB, GAME	14	3/31 @ Indianapolis (8-6 Win)
MOST TOTAL BASES, GAME	29	
MOST WALKS, GAME	9	3/31 @ Indianapolis (8-6 Win)
MOST STRIKEOUTS, GAME	12 (3x)	Last: 4/9 vs. Toledo (8-2 Loss)
FEWEST STRIKEOUTS, GAME	4	
MOST STOLEN BASES, GAME		
MOST HIT BY PITCHES	2 (2x)	Last: 4/14 @ lowa (11-8 Win)

INDIVIDUAL OFFENSIVE HIGHS

MOST RUNS, GAME	. 3 (4x)Last: Nick Loftin, 4/14 @ Iowa (11-8 Win)
MOST HITS, GAME	4, Freddy Fermin
MOST DOUBLES, GAME	. 1 (29x)Last: Three on 4/14 @ lowa (11-8 Win)
MOST TRIPLES, GAME	. 1 (3x)Last: Tucker Bradley, 4/6 vs. Toledo (8-5 Loss)
MOST HOME RUNS, GAME	. 2 (2x)Last: Freddy Fermin, 4/8 vs. Toledo (13-8 Win)
MOST RBI, GAME	. 6, Freddy Fermin
MOST WALKS, GAME	. 3 (2x)Last: Logan Porter, 4/14 @ lowa (11-8 Win)
MOST STRIKEOUTS, GAME	. 3 (4x)Last: Tyler Gentry, 4/9 vs. Toledo (8-2 Loss)
MOST STOLEN BASES, GAME	. 2 (2x)Last: Samad Taylor, 4/14 @ Iowa (11-8 Win)
MOST HIT BY PITCHES, GAME	. 1 (7x) Last: Taylor & Blanco, 4/14 @ Iowa (11-8 Win)

PITCHING HIGHS

6 (2x)	Last: 2nd Inning, 4/13 @ Iowa (14-1 Loss)
	Last: 4/12 @ Iowa (10-6 Win)
3 (3x)	Last: 4/9 vs. Toledo (8-2 Loss)

INDIVIDUAL PITCHING HIGHS


MOST RUNS ALLOWED, GAME	. 11, Jonathan Heasley
MOST EARNED RUNS ALLOWED, GAME	. 11, Jonathan Heasley
FEWEST HITS ALLOWED, GAME (STARTER)	. 1 (2x)Last: Jackson Kowar, 4/6 vs. Toledo (8-5 Loss)
MOST HITS ALLOWED, GAME	.9 (2x)Last: Jonathan Heasley, 4/13 @ Iowa (14-1 Loss)
MOST HOME RUNS ALLOWED, GAME	. 2 (6x) Last: Jonathan Heasley, 4/13 @ Iowa (14-1 Loss)
MOST STRIKEOUTS	. 6 (2x)Last: Drew Parrish, 4/14 @ Iowa (11-8 Win)
	. 3 (4x)Last: Drew Parrish, 4/14 @ Iowa (11-8 Win)
MOST WALKS ALLOWED, GAME	. 4 (2x)Last: Mike Mayers, 4/11 @ Iowa (9-6 Loss)
MOST HIT BATTERS, GAME	. 1 (13x) Last: Sisk & Snider, 4/14 @ lowa (11-8 Win)
MOST INNINGS PITCHED, STARTER	. 6.0, Jonathan Heasley
	.94, Max Castillo
MOST INNINGS PITCHED, RELIEVER	. 3.0 (2x)Last: Jackson Kowar, 4/2 @ Indianapolis (8-3 Win)
MOST PITCHES THROWN, RELIEVER	. 65, Austin Cox 4/6 vs. Toledo (8-5 Loss)

^ Indicates All-Time Storm Chasers Record Tied

* Indicates All-Time Storm Chasers Record Set


GAME-BY-GAME STARTERS





GAME-BY-GAME STARTERS



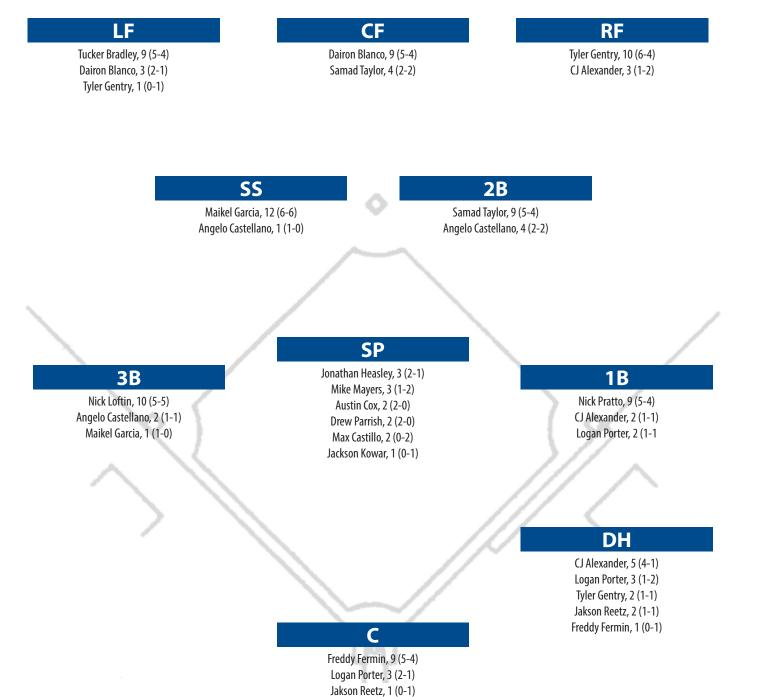




STARTER SUMMARY

18

STORM CHASERS AT CUBS | APRIL 16, 2023 AT



1	2	3	4	5	6	7	8	9
Samad Taylor, 13 (7-6)	Maikel Garcia, 13 (77-6)	Tyler Gentry, 9 (4-5) Nick Pratto, 4 (3-1)	Nick Pratto, 5 (3-2) Tyler Gentry, 4 (3-1) Logan Porter, 3 (1-2) CJ Alexander, 1 (0-1)	Nick Loftin, 9 (4-5) CJ Alexander, 3 (3-0) Nick Pratto, 1 (0-1)	CJ Alexander, 6 (3-3) Logan Porter, 3 (1-2) Freddy Fermin, 2 (2-0) Nick Loftin, 1 (1-0) Jakson Reetz, 1 (0-1)	Freddy Fermin, 8 (3-5) Dairon Blanco, 3 (2-1) Logan Porter, 1 (1-0) Jakson Reetz, 1 (1-0)	Dairon Blanco, 10 (6-4) Tucker Bradley, 1 (1-0) Angelo Castellano, 1 (0-1) Jakson Reetz, 1 (0-1)	Tucker Bradley, 7 (3-4) Angelo Castellano, 6 (4-2)

STARTER SUMMARY

19

STORM CHASERS AT CUBS | APRIL 16, 2023 AT

					P	OSI	TIC	DN					B	AT	TIN	G	OR	DE	R		OUTFIELC	ASSIS	TS	(2)
PLAYER	GS	С	1B	2B	3B	SS	LF	CF	RF	OF	DH	1sт	2ND	3rd	4тн	5тн	6 тн	7тн	8тн 9	гн	TUCKER BRADL	EY (1)	LF	1
Samad Taylor	13			9				4		4		13									TYLER GENTRY	(1)	RF	1
Maikel Garcia	13				1	12							13											
Tyler Gentry	13						1		10	11	2			9	4									
Dairon Blanco	12						3	9		12								3	9		# OF LINE		ИВ	OS
Freddy Fermin	10	9									1						2	8				Games		
CJ Alexander	10		2						3	3	5				1	3	6				12 Unique Lineu	p Combinati	ons U	sed
Nick Loftin	10				10											9	1				MOST USE		ID (3 .1
Fucker Bradley	9						9			9									2 7	7		DLINE		_
Nick Pratto	9		9											4	4	1				_	PLAYER			Pos.
Logan Porter	8	3	2								3				4		3	1		-	1. Samad Tayl			2B
Angelo Castellano	7			4	2	1													1 6	5 -	2. Maikel Garc	ia		SS
Jakson Reetz	3	1									2						1	1	1	-	3. Nick Pratto			1B
																					4. Tyler Gentry	1		RF

		S	ΓΟΙ	RM	Сн	AS	ERS	5 P (DSI.	ΓΙΟ	n P	RO	DU	СТІ	ON		
	AVG	AB	H	TB	2B	3B	HR	RBI	BB	SO	OBP	SLG	OPS	SAC	SF	HBP	GIDP
C	.265	49	13	28	3	0	4	11	5	11	.345	.571	.916	0	0	1	0
1B	.192	52	10	25	1	1	4	8	7	13	.295	.481	.776	0	1	1	0
2B	.315	54	17	28	3	1	2	13	5	14	.373	.519	.892	0	0	0	0
3B	.309	55	17	35	3	0	5	14	3	6	.339	.636	.975	0	1	0	2
SS	.308	52	16	27	5	0	2	15	11	15	.422	.519	.941	0	1	0	0
LF	.318	44	14	21	2	1	1	4	8	10	.444	.477	.921	0	0	2	2
CF	.235	51	12	19	4	0	1	2	5	12	.322	.373	.695	0	1	2	4
RF	.231	52	12	20	2	0	2	8	9	14	.349	.385	.734	0	1	1	0
DH	.340	53	18	32	5	0	3	12	6	19	.407	.604	1.011	0	0	0	0

	S	OR	M	Сн	ASE	RS	B	ATT I	NG	0	RDE	r F	RO	DU	СТ	ION	
	AVG	AB	H	TB	2B	3B	HR	RBI	BB	SO	OBP	SLG	OPS	SAC	SF	HBP	GIDP
19	t .317	60	19	31	4	1	2	14	3	14	.354	.517	.871	0	1	1	2
2r	d .296	54	16	24	5	0	1	14	10	15	.400	.444	.844	0	1	0	0
31	d .269	52	14	24	2	1	2	10	11	15	.400	.462	.862	0	1	1	0
41	h .189	53	10	21	2	0	3	6	7	15	.279	.396	.675	0	1	0	0
51	h .364	55	20	40	5	0	5	14	3	10	.400	.727	1.127	0	1	1	2
61	h .241	54	13	30	2	0	5	10	2	17	.268	.556	.824	0	0	0	0
71	h .229	48	11	21	4	0	2	9	5	8	.327	.438	.765	0	0	2	1
81	h .310	42	13	18	2	0	1	2	11	13	.473	.429	.902	0	0	2	1
91	h .304	46	14	28	3	1	3	10	7	7	.396	.609	1.005	0	0	0	2

5.

6.

7.

8.

Nick Loftin

CJ Alexander

Freddy Fermin

Dairon Blanco

9. Tucker Bradley

3B

DH

C CF

LF

GAME-BY-GAME RESULTS

														Ι ςτορ	M CHASEI	oc I		OPPONI	:NT
GM # 1	MARCH 3/31	OPPONENT @ Indianapolis	Score W, 8-6	Record 1-0	STANDINGS ^T 1st +0.5	WIN C. Snider (1-0)	Loss Y. De Los Santos (0-1)	Save J. Staumont (1)	Темр. 66°	<mark>1st Р</mark> псн 7:05 PM	Т іме 2:54	<mark>Атт.</mark> 8,095	Номе Атт.	R 8 1	I E	L0 14	R 6	H	E LO 2 7
GM #	APRIL	OPPONENT	SCORE	RECORD	STANDINGS	WIN	Loss	Save	TEMP.	1st Pitch	Тіме	Att.	Номе Атт.	R	I E	LO	R	H	E LO
2 3	4/1 4/2	@ Indianapolis @ Indianapolis	W, 12-1 W, 8-3	2-0 3-0	[™] 1st +1.0 [™] 1st +1.0	D. Parrish (1-0) J. Kowar (1-0)	C. Smith (0-1) D. Zamora (0-1)	-	42° 49°	1:37 PM 1:36 PM	2:26 2:53	4,012 4,240		12 1 8 1	60 20	11 9	1 3		23 210
4	4/4	TOLEDO	L, 9-2	3-1	2nd -0.5	B. White (1-0)	M. Castillo (0-1)	-	55°	6:42 PM	2:27	3,200	3,200	2	50	6	9		0 5
5	4/5	TOLEDO	L, 7-6	3-2	^T 2nd -1.0	T. Holton (1-0)	R. Weiss (0-1)	M. Díaz (2)	35°	12:07 PM	2:40	1,405	4,605	6		6	7		19
6 7	4/6 4/7	TOLEDO TOLEDO	L, 8-5 W, 9-4	3-3 4-3	¹ 3rd -2.0 1 2nd -1.0	J. Fry (1-0) J. Heasley (1-0)	J. Kowar (1-1) R. Olson (0-2)	M. Del Pozo (1) -	45° 70 °	12:06 PM 6:35 PM	2:48 2:35	1,607 1,968	6,212 8,180	5 91	7 1 2 0	4 6	8 4		29 011
8	4/8	TOLEDO	W, 13-8	5-3	¹ 2nd -0.5	M. Martinez (1-0)	M. Lorenzen (0-1)	-	71°	2:05 PM	2:49	2,070	10,250		2 3	4	8		0 12
9	4/9	TOLEDO	L, 8-2	5-4	^T 2nd -1.5	T. Holton (2-0)	M. Castillo (0-2)	- 	73°	2:11 PM	2:57	2,119	12,369		53	12	8		0 11
10 11	4/11 4/12	@ lowa @ lowa	L, 9-6 W, 10-6	5-5 6-5	¹ 5th -2.5 1 5th -1.5	R. Elías (1-0) J. Kowar (2-0)	M. Mayers (0-1) R. Thompson (0-1)	M. Rodríguez (1) -	79° 77 °	6:38 PM 12:09 PM	2:34 2:26	3,557 4,085			00 20	6 5	9 6		16 04
12	4/13	@ lowa	L, 14-1	6-6	¹ 6th -2.5	N. Neidert (1-1)	J. Heasley (1-1)	-	81°	6:38 PM	2:18	3,647		1 (5 1	4	14	15	0 8
13	4/14 4/15	@ lowa	W, 11-8	7-6	¹ 6th -2.0	C. Snider (2-0)	M. Rodríguez (1-1)	N. Wittgren (1)	79 °	7:09 PM	3:16	6,257		11 1	12	10	8	11	3 10
14	4/16 G1	@ lowa @ lowa		rrD/nulli	(To be made up A	(prii 10)													
15	4/16 G2	@ lowa																	
16 17	4/18 4/19	GWINNETT GWINNETT																	
18	4/20	GWINNETT																	
19	4/21	GWINNETT																	
20 21	4/22 4/23	GWINNETT GWINNETT																	
22	4/25	@ Nashville																	
23	4/26	@ Nashville																	
24 25	4/27 4/28	@ Nashville @ Nashville																	
26	4/29	@ Nashville																	
27	4/30	@ Nashville					APRIL Hitting Results: //	APRIL Pitching Resu	lts										
				-											M CHASE			OPPON	
GM # 28	MAY 5/2	OPPONENT LOUISVILLE	SCORE	RECORD	STANDINGS	WIN	Loss	Save	TEMP.	1st Pitch	Тіме	Att.	Номе Атт.	R	H E	LO	R	H	E LO
29	5/3	LOUISVILLE																	
30	5/4	LOUISVILLE																	
31 32	5/5 5/6	LOUISVILLE																	
33	5/7	LOUISVILLE																	
34	5/9	@ Scranton/WB																	
35 36	5/10 5/11	@ Scranton/WB @ Scranton/WB																	
37	5/12	@ Scranton/WB																	
38	5/13	@ Scranton/WB																	
39 40	5/14 5/16	@ Scranton/WB TOLEDO																	
41	5/17	TOLEDO																	
42 43	5/18 5/19	TOLEDO TOLEDO																	
45	5/20	TOLEDO																	
45	5/21	TOLEDO																	
46 47	5/23 5/24	@ St. Paul @ St. Paul																	
48	5/25	@ St. Paul																	
49	5/26	@ St. Paul																	
50 51	5/27 5/28	@ St. Paul @ St. Paul																	
52	5/30	MEMPHIS																	
53	5/31	MEMPHIS					MAY Hitting Results: //	MAY Pitching Result	s:										
GM #	JUNE	OPPONENT	SCORE	RECORD	STANDINGS	WIN	Loss	Save	TEMP.	1st Р ітсн	Тіме	۸	Номе Атт.		M CHASEI I E			OPPONI H	E LO
GM # 54	6/1	MEMPHIS	SCORE	RECORD	JIANDINGS	VVIN	LUSS	DAVE	I EMP.	IST FIICH	TIME	Att.	HUME ATT.	n I		10	n	п	. 10
55	6/2	MEMPHIS																	
56 57	6/3 6/4	MEMPHIS MEMPHIS																	
58	6/6	@ Indianapolis																	
59	6/7	@ Indianapolis																	
60 61	6/8 6/9	@ Indianapolis @ Indianapolis																	
62	6/10	@ Indianapolis																	
63 64	6/11 6/13	@ Indianapolis COLUMBUS																	
64 65	6/13	COLUMBUS																	
66	6/15	COLUMBUS																	
67 68	6/16 6/17	COLUMBUS COLUMBUS																	
69	6/18	COLUMBUS																	
70	6/20	@ Rochester																	
71 72	6/21 6/22	@ Rochester @ Rochester																	
73	6/23	@ Rochester																	
74 75	6/24 6/25	@ Rochester @ Rochester																	
15	0/25	@ nocliester				15	T HALF Hitting Results: . //	1ST HALF Pitching R	osults.										

GAME-BY-GAME RESULTS

Đ

															OPPONENT
GM #	JUNE	OPPONENT	SCORE	RECORD	STANDINGS	WIN	Loss	SAVE	TEMP.	1st Pitch	Тіме	Att.	Номе Атт.	STORM CHASERS R H E LO	OPPONENT R H E LO
76	6/28	IOWA													
77 78	6/29 6/30	IOWA IOWA													
						JUNE	Hitting Results: TBD// JU	NE Pitching Resu	lts: TBD						OPPONENT
GM #	JULY	OPPONENT	SCORE	RECORD	STANDINGS	WIN	Loss	SAVE	TEMP.	1st Pitch	Тіме	Атт.	Номе Атт.	STORM CHASERS R H E LO	OPPONENT R H E LO
79	7/1	IOWA													
80 81	7/2 7/3	IOWA IOWA													
82	7/4	@ Gwinnett													
83 84	7/5 7/6	@ Gwinnett @ Gwinnett													
85	7/7	@ Gwinnett													
86	7/8	@ Gwinnett													
87 88	7/9 7/14	@ Gwinnett INDIANAPOLIS													
89	7/15	INDIANAPOLIS													
90 91	7/16 7/18	INDIANAPOLIS ST. PAUL													
92	7/19	ST. PAUL													
93 94	7/20 7/21	ST. PAUL ST. PAUL													
95	7/22	ST. PAUL													
96 97	7/23 7/25	ST. PAUL @ Columbus													
98	7/26	@ Columbus													
99 100	7/27 7/28	@ Columbus @ Columbus													
101	7/29	@ Columbus													
102	7/30	@ Columbus				101 9	'Hitting Results: TBD // JU	V Pitching Resul	ts• TRD						
				-										STORM CHASERS	OPPONENT
GM # 103	AUGUST 8/1	OPPONENT @ Louisville	SCORE	RECORD	STANDINGS	WIN	Loss	SAVE	TEMP.	1st Pitch	Тіме	Атт.	Номе Атт.	R H E LO	R H E LO
104	8/2	@ Louisville													
105 106	8/3 8/4	@ Louisville @ Louisville													
107	8/5	@ Louisville													
108 109	8/6 8/8	@ Louisville IOWA													
110	8/9	IOWA													
111	8/10	IOWA													
112 113	8/11 8/12	IOWA IOWA													
114	8/13	IOWA													
115 116	8/15 8/16	@ Toledo @ Toledo													
117	8/17	@ Toledo													
118 119	8/18 8/19	@ Toledo @ Toledo													
120	8/20	@ Toledo													
121 122	8/22 8/23	ST. PAUL ST. PAUL													
123	8/24	ST. PAUL													
124 125	8/25 8/26	ST. PAUL ST. PAUL													
126	8/27	ST. PAUL													
127 128	8/29 8/30	LOUISVILLE													
129	8/31	LOUISVILLE													
						AUGÜST	Hitting Results: TBD // AU	GUST Pitching Re	esults: TBD					STORM CHASERS	OPPONENT
	EPTEMBER		SCORE	RECORD	STANDINGS	WIN	Loss	SAVE	TEMP.	1st Pitch	Тіме	Атт.	Номе Атт.		R H E LO
130 131	9/1 9/2	LOUISVILLE													
132	9/3	LOUISVILLE													
133 134	9/5 9/6	@ lowa @ lowa													
135	9/7	@ lowa													
136 137	9/8 9/9	@ lowa @ lowa													
138	9/10	@ lowa													
139 140	9/12 9/13	INDIANAPOLIS INDIANAPOLIS													
141	9/14	INDIANAPOLIS													
142 143	9/15 9/16	INDIANAPOLIS INDIANAPOLIS													
144	9/17	INDIANAPOLIS													
145 146	9/19 9/20	@ Columbus @ Columbus													
147	9/21	@ Columbus													
148 149	9/22 9/23	@ Columbus @ Columbus													
149	9/23 9/24	@ Columbus @ Columbus													
						SEPTEMBER	Hitting Results: TBD // SE	PTEMBER Pitchin	a Results: Th	BD					

GAME-BY-GAME PITCHING

D



_																							
	OPPONENT	RESULT	IP	H	R	ER	BB	<u>SO</u>	2B	3B	HR	TB	AVG	WHIP	WP	BK	HB	GIDP	IBB	TBF	SV		ERA (SEASON)
3/31	@ Indianapolis	W, 8-6	9.0	11	6	6	2	7	4	0	1	18	(.297)	(1.44)	0	1	1	1	0	40	1	1	6.00
	@ Indianapolis	W, 12-1	9.0 9.0	5 11	2	2	2	8 10	1	0	0	6 17	(.185)	(0.78)	0	0	2	5 3	0	31 40	0 0	0	3.50
4/2 4/4	@ Indianapolis TOLEDO	W, 8-3 L, 9-2		12	3	3 9	5	8	1	0	1 3	27	(.314)	(1.78)	0	0	0	3 1	0		0		3.33 4.75
	TOLEDO	L, 9-2 L, 7-6	9.0 9.0	12	9 7	9 6	5	0 10	6 3	0	3 1	18	(.324) (.316)	(1.78) (1.89)	1	0	0	2	0	41 43	0	0	5.00
4/6	TOLEDO	L, 7-0 L, 8-5	9.0 9.0	12	8	8	8	10	3	0	3	22	(.286)	(2.00)	0	0	0	1	0	43	0	0	5.50
	TOLEDO	W, 9-4	9.0	9	4	4	5	8	0	2	1	16	(.250)	(1.56)	1	0	1	0	0	42	0	0	5.29
4/8	TOLEDO	W, 13-8	9.0	13	8	7	4	8	2	0	0	15	(.317)	(1.89)	0	1	2	1	0	47	0	0	5.50
	TOLEDO	L, 8-2	9.0	13	8	6	4	10	2	0	3	24	(.317)	(1.89)	0	0	1	1	0	46	0	0	5.56
4/11	@ lowa	L, 9-6	8.0	7	9	9	7	10	3	0	2	16	(.226)	(1.75)	0	0	1	0	0	39	0	10.13	5.97
4/12	@ lowa	W, 10-6	9.0	8	6	6	2	10	2	1	2	18	(.235)	(1.11)	0	0	1	1	0	37	0	6	5.97
4/13	@ lowa	L, 14-1	8.0	15	14	12	4	8	7	0	2	28	(.375)	(2.38)	0	0	2	0	0	46	0	13.5	6.54
4/14	@ lowa	W, 11-8	9.0	11	8	7	4	14	2	0	2	19	(.297)	(1.67)	1	0	2	0	1	45	1	7	6.57
4/15	@lowa	PPD/Rain																					
4/16 G1																							
4/16 G2 4/18	GWINNETT																						
	GWINNETT																						
4/20	GWINNETT																						
	GWINNETT																						
4/22	GWINNETT																						
	GWINNETT																						
4/25	@ Nashville																						
	@ Nashville																						
4/27	@ Nashville																						
	@ Nashville																						
4/29 4/30	@ Nashville @ Nashville																						
5/2	LOUISVILLE																						
5/3	LOUISVILLE																						
	LOUISVILLE																						
5/5	LOUISVILLE																						
	LOUISVILLE																						
	LOUISVILLE																						
5/9	@ Scranton/WB																						
5/10 5/11	@ Scranton/WB @ Scranton/WB																						
	@ Scranton/WB																						
5/12	@ Scranton/WB																						
	@ Scranton/WB																						
	TOLEDO																						
5/17	TOLEDO																						
5/18	TOLEDO																						
	TOLEDO																						
5/20	TOLEDO																						
5/21 5/23	TOLEDO @ St. Paul																						
	@ St. Paul																						
	@ St. Paul																						
	@ St. Paul																						
5/27	@ St. Paul																						
5/28	@ St. Paul																						
5/30	MEMPHIS																						
5/31	MEMPHIS																						
6/1 6/2	MEMPHIS																						
6/2 6/3	MEMPHIS MEMPHIS																						
6/4	MEMPHIS																						
	@ Indianapolis																						
6/7	@ Indianapolis																						
6/8	@ Indianapolis																						
	@ Indianapolis																						
6/10	@ Indianapolis																						
	@ Indianapolis																						
6/13 6/14	COLUMBUS COLUMBUS																						
	COLUMBUS																						
6/16	COLUMBUS																						
	COLUMBUS																						
	COLUMBUS																						
	@ Rochester																						
	@ Rochester																						
6/22	@ Rochester																						
6/23	@ Rochester																						
6/24 6/25	@ Rochester																						
0/25	@ Rochester																						

GAME-BY-GAME HITTING



|--|

101 104 104 104 104 10	e			<i></i>			7															
10 10																						
12 14 15<																						
44 1 <td< th=""><th>4/1 4/2</th><th>@ Indianapolis</th><th></th><th>42 39</th><th></th><th></th><th></th><th></th><th></th><th></th><th></th><th></th><th></th><th></th><th></th><th></th><th></th><th></th><th></th><th></th><th></th><th></th></td<>	4/1 4/2	@ Indianapolis		42 39																		
15 0.20 1.5 3.4 5. 5. 3.4 5. 5. 3.4 5. 3.4 5. 3.4	4/4			29				1		1												
17 0.100 0.54 0.5 </th <th>4/5</th> <th>TOLEDO</th> <th>L, 7-6</th> <th>34</th> <th>6</th> <th></th> <th></th> <th>1</th> <th>0</th> <th>3</th> <th></th> <th>4</th> <th>0</th> <th>10</th> <th>1</th> <th>1</th> <th>1</th> <th></th> <th>0</th> <th></th> <th></th> <th>.293</th>	4/5	TOLEDO	L, 7-6	34	6			1	0	3		4	0	10	1	1	1		0			.293
				32												1				1		
19 10.0 1.5.4 5.8 6.9 10 10 2 6 0 10 10 0	4/7																					
	4/8 4/0			36										9 12								
1010 1010 101 10												1										
11 10 10 0				38								3										
				31	1		12			1	1	1	0		0							
				38	11	11	14	3	0	0	10	7	0	7	5	1	2	0	1	0	10	.280
			PPD/Kain																			
 Value Source Sour																						
Vial Viabrile Viabrile Viabrile																						
422 Abdwle 92 OSWILE 92 OSWILE 93 OSWILE 94 OSWILE 95 OSWILE 94 OSWILE 95 OSWILE 96 Scambr/MS 97 OSWILE 98 Scambr/MS 99 Scambr/MS 91 Scambr/MS 92 Scambr/MS 93 Scambr/MS 94 Scambr/MS 95 Scambr/MS 95<																						
843 Bakonile 843 BUSWILE 843 BUSWILE 844 BUSWILE 844 BUSWILE 844 BUSWILE 844 BUSWILE 845 BUSWILE 846 BUSWILE 846 BUSWILE 846 BUSWILE 847 BUSWILE 848 BUSWILE 848 BUSWILE 848 BUSWILE 844 844 844																						
92 00/SNLE 94 00/SNLE 95 00/SNLE 96 00/SNLE 97 00/SNLE 98 00/SNLE 98 00/SNLE 98 00/SNLE 98 00/SNLE 98 00/SNLE 99 00/SNLE 90 00/SNLE 91 00/SNLE 91 00/SNLE 92 00/SNLE </th <th></th>																						
94 UUSMILE 95 UUSMILE 95 UUSMILE 96 UUSMILE 97 UUSMILE 98 Scantowine 99 Scantowine 91 Scantowine 92 Scantowine 93 Scantowine 94 Scantowine 95 Scantowine 94 Scantowine 95 Scantowine 95 Scantowine 95 Scantowine 96 Scantowine 97 TURD 97 TURD 9100 TURD 920 TURD 921 TURD 922 Scantowine 923 Scantowine 924 Scantowine 925 Scantowine 926 Scantowine 927 Scantowine 928 Scantowine 929 Scantowine 920 Scantowine	5/2																					
15 LUSYNLLE 17 LUSYNLLE 17 LUSYNLLE 17 LUSYNLLE 17 LUSYNLLE 17 LUSYNLLE 18 Scantow/WB 19 Scantow/Scantow/Scantow/Scantow/Scantow/Scantow/Scantow/Scantow/Scantow/																						
MUSHUE MUSHUE 99 ScantowNB ScantowNB ScantowNB																						
Stantar/WB St	5/9																					
Scantac/WB Sc																						
//1 Scantar/WB //11 Scantar/WB /11 Scantar/WB /11 Scantar/WB /11 Scantar/WB /11 Scantar/WB<																						
SY14 # Scantan/WB SY15 TOLEDO SY17 TOLEDO SY18 TOLEDO SY14 #S. Paul SY14 #S. Paul SY14 #S. Paul SY25 #S. Paul SY26 #S. Paul SY27 #S. Paul SY28 #S. Paul SY29 #S. Pau																						
SN7 Dicbo SN7 Dicbo SN7 Dicbo SN7 Dicbo SN7 Dicbo SN2 Dicbo SN3 Michinis SN3 Michinis SN4 Dicbo SN4 Dicbo SN4 Dicbo SN4 Dicbo SN4 Dicbo D																						
5/18 TOLEDO 5/19 TOLEDO 5/20 TOLEDO 5/21 TOLEDO 5/22 TOLEDO 6/23 #SL Paul 5/24 #SL Paul 5/25 #SL Paul 5/26 #SL Paul 5/27 #SL Paul 5/28 #SL Paul 5/29 #SL Paul 5/20 #SL Paul 5/28 #SL Paul 5/28 #SL Paul 5/29 #SL Paul 5/20 #SL Paul 5/21 #SL Paul 5/22 #SL Paul 5/23 #SL Paul 5/24 #SL Paul 5/25 #SL Paul 5/26 #Indemapolis 5/27 #SL Paul 5/28 #Indemapolis 5/29 #Indemapolis 5/20 #Indemapolis 5/20 #Indemapolis 6/20 #Indemapolis 6/20 #Indemapolis																						
SVP TOLDO 1015D0 Stand SV2 TOLDO SV2 SV Paul SV2 SV2 SV2 SV2 SV2 SV2 SV2 SV2 SV2 SV2 SV2 SV2																						
5/20 DUEDO 5/21 DUEDO 5/23 Ø St Paul 5/24 Ø St Paul 5/27 Ø St Paul 5/28 Ø St Paul 5/29 Ø St Paul 5/20 MEMPHS 5/21 Ø St Paul 5/28 Ø St Paul 5/29 Ø St Paul 5/20 MEMPHS 5/21 MEMPHS 5/21 MEMPHS 5/22 MEMPHS 5/24 MEMPHS 5/25 MEMPHS 5/26 Ø Indinapolis 5/27 Ø Indinapolis 5/28 Ø Indinapolis 5/29 Indinapolis 5/21 Ø Indinapolis																						
10/12 OUEDO 10/20 ØSL Paul 10/20 MEMPHIS 10/20																						
S2A Ø S. Paul S2D MEMPHIS S2D MEMPHIS S2D MEMPHIS S4D MEMPHIS S4D MEMPHIS S4D MEMPHIS S62 Ø Indianapolis S70 Ø Indianapolis S711 Ø Indianapolis S712 Ø Indianapolis S713 OLUMBUS S714 Ø Indianapolis S715 OLUMBUS S716 OLUMBUS <																						
725 © \$1. Paul 726 © \$1. Paul 727 © \$1. Paul 728 © \$1. Paul 728 © \$1. Paul 729 MEMPHIS 720 MEMPHIS 721 MEMPHIS 721 MEMPHIS 722 MEMPHIS 723 MEMPHIS 724 MEMPHIS 725 MEMPHIS 725 MEMPHIS 726 @ Indianapolis 726 @ Indianapolis 727 @ Indianapolis 728 @ Indianapolis 729 @ Indianapolis 7200 MEMPHIS 7211 @ Indianapolis 7212 @ Indianapolis 7213 @ Indianapolis 7214 @ Indianapolis 7215 @ Indianapolis																						
5/26 # \$ \$ 1. Paul 5/27 # \$ \$ 5. Paul 5/28 # \$ 5. Paul 5/20 MEMPHIS 5/21 MEMPHIS 5/21 MEMPHIS 5/22 MEMPHIS 5/2 MEMPHIS 5/2 MEMPHIS 5/2 MEMPHIS 5/4 MEMPHIS 5/4 MEMPHIS 5/4 MEMPHIS 5/4 MEMPHIS 5/4 MEMPHIS 5/6 # Indianapolis 5/7 # Indianapolis 5/8 # Indianapolis 5/9 # Indianapolis 5/10 # Indianapolis 5/11 # Indianapolis 5/12 # Indianapolis 5/13 © ULUMBUS 5/14 © ULUMBUS 5/15 © ULUMBUS 5/16 © ULUMBUS 5/17 © ULUMBUS 5/18 © ULUMBUS 5/19 © Anchester 5/20 @ Rochester 5/21 @ Rochester 5/22																						
5/27 Ø 5k Paul 6/28 Ø 5k Paul 5/29 McMPHIS 5/31 McMPHIS 5/31 McMPHIS 6/3 McMPHIS 6/3 McMPHIS 6/4 McMPHIS 6/5 Indianapolis 6/6 @ Indianapolis 6/7 @ Indianapolis 6/7 @ Indianapolis 6/7 @ Indianapolis 6/7 @ Indianapolis 6/10 @ Indianapolis 6/11 @ Indianapolis 6/12 @ Indianapolis 6/13 COLUMBUS 6/14 COLUMBUS 6/15 COLUMBUS 6/16 COLUMBUS 6/17 COLUMBUS 6/18 COLUMBUS 6/19 @ Rochester 6/20 @ Rochester 6/21 @ Rochester 6/22 @ Rochester																						
5/28 @ St. Paul 5/30 MEMPHIS 5/31 MEMPHIS 5/31 MEMPHIS 5/32 MEMPHIS 5/3 MEMPHIS 5/3 MEMPHIS 5/4 MEMPHIS 5/5 @ Indianapolis 5/6 @ Indianapolis 5/7 @ Indianapolis 5/8 @ Indianapolis 6/9 @ Indianapolis 6/10 @ Indianapolis 6/11 @ Indianapolis 6/12 CULMBUS 6/13 CULMBUS 6/14 CULMBUS 6/15 CULMBUS 6/16 CULMBUS 6/17 CULMBUS 6/18 CULMBUS 6/17 CULMBUS 6/18 CULMBUS 6/19 @ Rochester 6/20 @ Rochester 6/21 @ Rochester 6/22 @ Rochester 6/23 @ Rochester																						
5/1 MEMPHIS 6/1 MEMPHIS 6/2 MEMPHIS 6/3 MEMPHIS 6/4 MEMPHIS 6/4 MEMPHIS 6/6 Indianapolis 6/7 Indianapolis 6/8 Indianapolis 6/9 Indianapolis 6/10 Indianapolis 6/11 Indianapolis 6/12 Indianapolis 6/13 COLUMBUS 6/14 COLUMBUS 6/15 COLUMBUS 6/16 COLUMBUS 6/17 COLUMBUS 6/18 COLUMBUS 6/17 COLUMBUS 6/18 COLUMBUS 6/19 Rochester 6/21 @ Rochester 6/21 @ Rochester	5/28	@ St. Paul																				
6/1 MEMPHIS 6/2 MEMPHIS 6/4 MEMPHIS 6/4 MEMPHIS 6/4 MEMPHIS 6/4 MEMPHIS 6/6 el Indianapolis 6/7 el Indianapolis 6/8 el Indianapolis 6/9 el Indianapolis 6/9 el Indianapolis 6/10 el Indianapolis 6/11 el Indianapolis 6/12 el Indianapolis 6/13 COLUMBUS 6/14 COLUMBUS 6/15 COLUMBUS 6/16 COLUMBUS 6/17 COLUMBUS 6/18 COLUMBUS 6/17 COLUMBUS 6/18 COLUMBUS 6/17 COLUMBUS 6/18 COLUMBUS 6/19 e Rochester 6/20 e Rochester 6/21 e Rochester 6/22 e Rochester 6/23 e Rochester 6/24 e Ro																						
6/2 MEMPHIS 6/3 MEMPHIS 6/4 MEMPHIS 6/4 MEMPHIS 6/6 Indianapolis 6/7 @ Indianapolis 6/7 @ Indianapolis 6/8 @ Indianapolis 6/9 @ Indianapolis 6/10 @ Indianapolis 6/11 @ Indianapolis 6/11 @ Indianapolis 6/11 @ Indianapolis 6/11 @ Indianapolis 6/12 OLUMBUS 6/14 OLUMBUS 6/15 OLUMBUS 6/16 OLUMBUS 6/17 OLUMBUS 6/18 OLUMBUS 6/19 @ Rochester 6/20 @ Rochester 6/21 @ Rochester 6/22 @ Rochester 6/24 <t< th=""><th></th><th></th><th></th><th></th><th></th><th></th><th></th><th></th><th></th><th></th><th></th><th></th><th></th><th></th><th></th><th></th><th></th><th></th><th></th><th></th><th></th><th></th></t<>																						
6/3 MEMPHIS 6/4 MEMPHIS 6/6 @ Indianapolis 6/6 @ Indianapolis 6/7 @ Indianapolis 6/8 @ Indianapolis 6/9 @ Indianapolis 6/9 @ Indianapolis 6/10 @ Indianapolis 6/11 @ Indianapolis 6/11 @ Indianapolis 6/11 @ Indianapolis 6/12 CULMBUS 6/14 CULMBUS 6/15 CULMBUS 6/16 CULMBUS 6/17 CULMBUS 6/18 CULMBUS 6/19 @ Rochester 6/20 @ Rochester 6/21 @ Rochester 6/22 @ Rochester 6/23 @ Rochester 6/24 @ Rochester																						
6/6 @ Indianapolis 6/7 @ Indianapolis 6/8 @ Indianapolis 6/9 @ Indianapolis 6/9 @ Indianapolis 6/10 @ Indianapolis 6/11 @ Indianapolis 6/13 COLUMBUS 6/14 COLUMBUS 6/15 COLUMBUS 6/16 COLUMBUS 6/17 COLUMBUS 6/18 COLUMBUS 6/19 COLUMBUS 6/10 COLUMBUS 6/12 @ Rochester 6/13 @ Rochester 6/14 COLUMBUS 6/15 COLUMBUS 6/16 COLUMBUS 6/17 COLUMBUS 6/18 COLUMBUS 6/19 COLUMBUS 6/10 @ Rochester 6/12 @ Rochester <th>6/3</th> <th>MEMPHIS</th> <th></th>	6/3	MEMPHIS																				
6/7 @ Indianapolis 6/8 @ Indianapolis 6/9 @ Indianapolis 6/9 @ Indianapolis 6/10 @ Indianapolis 6/11 @ Indianapolis 6/13 CULMBUS 6/14 COLUMBUS 6/15 COLUMBUS 6/16 COLUMBUS 6/17 COLUMBUS 6/18 COLUMBUS 6/19 @ Rochester 6/12 @ Rochester																						
6/8 @ Indianapolis 6/9 @ Indianapolis 6/10 @ Indianapolis 6/11 @ Indianapolis 6/13 COLUMBUS 6/14 COLUMBUS 6/15 COLUMBUS 6/16 COLUMBUS 6/17 COLUMBUS 6/18 COLUMBUS 6/19 @ Rochester 6/20 @ Rochester 6/21 @ Rochester 6/22 @ Rochester 6/23 @ Rochester 6/24 @ Rochester																						
6/9 @ Indianapolis 6/10 @ Indianapolis 6/11 @ Indianapolis 6/13 COLUMBUS 6/14 COLUMBUS 6/15 COLUMBUS 6/16 COLUMBUS 6/17 COLUMBUS 6/18 COLUMBUS 6/19 COLUMBUS 6/14 COLUMBUS 6/17 COLUMBUS 6/18 COLUMBUS 6/19 COLUMBUS 6/10 COLUMBUS 6/17 COLUMBUS 6/18 COLUMBUS 6/19 @ Rochester 6/20 @ Rochester 6/21 @ Rochester 6/22 @ Rochester 6/23 @ Rochester 6/24 @ Rochester																						
6/10 @ Indianapolis 6/11 @ Indianapolis 6/13 COLUMBUS 6/14 COLUMBUS 6/15 COLUMBUS 6/16 COLUMBUS 6/17 COLUMBUS 6/18 COLUMBUS 6/19 COLUMBUS 6/10 COLUMBUS 6/17 COLUMBUS 6/18 COLUMBUS 6/19 COLUMBUS 6/20 @ Rochester 6/21 @ Rochester 6/22 @ Rochester 6/23 @ Rochester 6/24 @ Rochester																						
6/13 COLUMBUS 6/14 COLUMBUS 6/15 COLUMBUS 6/16 COLUMBUS 6/17 COLUMBUS 6/18 COLUMBUS 6/18 COLUMBUS 6/20 @ Rochester 6/21 @ Rochester 6/22 @ Rochester 6/23 @ Rochester 6/24 @ Rochester	6/10	@ Indianapolis																				
6/14 COLUMBUS 6/15 COLUMBUS 6/16 COLUMBUS 6/17 COLUMBUS 6/18 COLUMBUS 6/18 COLUMBUS 6/20 @ Rochester 6/21 @ Rochester 6/22 @ Rochester 6/23 @ Rochester 6/24 @ Rochester																						
6/15 COLUMBUS 6/16 COLUMBUS 6/17 COLUMBUS 6/18 COLUMBUS 6/19 @ Rochester 6/20 @ Rochester 6/21 @ Rochester 6/22 @ Rochester 6/23 @ Rochester 6/24 @ Rochester																						
6/16 COLUMBUS 6/17 COLUMBUS 6/18 COLUMBUS 6/20 @ Rochester 6/21 @ Rochester 6/22 @ Rochester 6/23 @ Rochester 6/24 @ Rochester																						
6/17 COLUMBUS 6/18 COLUMBUS 6/20 @ Rochester 6/21 @ Rochester 6/22 @ Rochester 6/23 @ Rochester 6/23 @ Rochester																						
6/20 @ Rochester 6/21 @ Rochester 6/22 @ Rochester 6/23 @ Rochester 6/23 @ Rochester	6/17	COLUMBUS																				
6/21 @ Rochester 6/22 @ Rochester 6/23 @ Rochester 6/24 @ Rochester																						
6/22 @ Rochester 6/23 @ Rochester 6/24 @ Rochester																						
6/23 @ Rochester 6/24 @ Rochester																						
6/24 @Rochester																						
6/25 @ Rochester	6/24																					
	6/25	@ Rochester																				

SERIES-BY-SERIES STATS



									HI	TTI	NG														
SERIES	OPPONENT	DATES	AVG	G	AB	R	H	TB	2B	3B	HR	RBI	BB	IBB	SO	SB	CS	OBP	SLG	OPS	PA	SAC	SF	HBP	GIDP
SERIES 1	@ Indianapolis	3/31 - 4/2	.331	3	121	28	40	62	5	1	5	28	19	0	27	10	0	.420	.512	.932	143	0	2	1	0
SERIES 2	TOLEDO	4/4 - 4/9	.258	6	198	37	51	100	9	2	12	34	28	0	61	5	2	.355	.505	.860	231	0	2	3	7
SERIES 3	@ lowa	4/11 - 4/16																							
SERIES 4	GWINNETT	4/18 - 4/23																							
SERIES 5	@ Nashville	4/25 - 4/30																							
SERIES 6	LOUISVILLE	5/2 - 5/7																							
SERIES 7	@ Scranton/WB	5/9 - 5/14																							
SERIES 8	TOLEDO	5/16 - 5/21																							
SERIES 9	@ St. Paul	5/23 - 5/28																							
SERIES 10	MEMPHIS	5/30 - 6/4																							
SERIES 11	@ Indianapolis	6/6 - 6/11																							
SERIES 12	COLUMBUS	6/13 - 6/18																							
SERIES 13	@ Rochester	6/20 - 6/25																							
SERIES 14	IOWA	6/28 - 7/3																							
SERIES 15	@ Gwinnett	7/4 - 7/9																							
SERIES 16	INDIANAPOLIS	7/14 - 7/16																							
SERIES 17	ST. PAUL	7/18 - 7/23																							
SERIES 18	@ Columbus	7/25 - 7/30																							
SERIES 19	@ Louisville	8/1 - 8/6																							
SERIES 20	IOWA	8/8 - 8/13																							
SERIES 21	@ Toledo	8/15 - 8/20																							
SERIES 22	ST. PAUL	8/22 - 8/27																							
SERIES 23	LOUISVILLE	8/29 - 9/3																							
SERIES 24	@ lowa	9/5 - 9/10																							
Series 25	INDIANAPOLIS	9/12 - 9/17																							
Series 26	@ Columbus	9/19 - 9/24																							

PITCHING

											I CIII															
SERIES	OPPONENT	DATES	W	L	ERA	G	GS	CG	SHO	GF	HLD	SV	SVO	IP	H	R	ER	HR	HB	BB	IBB	SO	AVG	WP	BK	GIDP
SERIES 1	@ Indianapolis	3/31 - 4/2	3	0	3.33	3	3	0	0	3	0	1	1	27.0	27	10	10	2	3	9	0	25	.273	0	1	9
SERIES 2	TOLEDO	4/4 - 4/9	2	4	6.67	6	6	0	0	6	0	0	1	54.0	69	44	40	11	4	30	0	56	.303	2	1	6
SERIES 3	@ lowa	4/11 - 4/16																								
SERIES 4	GWINNETT	4/18 - 4/23																								
Series 5	@ Nashville	4/25 - 4/30																								
SERIES 6	LOUISVILLE	5/2 - 5/7																								
SERIES 7	@ Scranton/WB	5/9 - 5/14																								
SERIES 8	TOLEDO	5/16 - 5/21																								
SERIES 9	@ St. Paul	5/23 - 5/28																								
SERIES 10	MEMPHIS	5/30 - 6/4																								
SERIES 11	@ Indianapolis	6/6 - 6/11																								
SERIES 12	COLUMBUS	6/13 - 6/18																								
SERIES 13	@ Rochester	6/20 - 6/25																								
SERIES 14	IOWA	6/28 - 7/3																								
SERIES 15	@ Gwinnett	7/4 - 7/9																								
SERIES 16	INDIANAPOLIS	7/14 - 7/16																								
SERIES 17	ST. PAUL	7/18 - 7/23																								
SERIES 18	@ Columbus	7/25 - 7/30																								
SERIES 19	@ Louisville	8/1 - 8/6																								
SERIES 20	IOWA	8/8 - 8/13																								
SERIES 21	@ Toledo	8/15 - 8/20																								
SERIES 22	ST. PAUL	8/22 - 8/27																								
SERIES 23	LOUISVILLE	8/29 - 9/3																								
SERIES 24	@ lowa	9/5 - 9/10																								
Series 25	INDIANAPOLIS	9/12 - 9/17																								
Series 26	@ Columbus	9/19 - 9/24																								

SERIES WINS: <u>1</u> (On Road)

SERIES LOSSES: <u>1</u> (At Home)

SERIES SPLITS: 0

	TIME IT HAPPENED STORM CHASERS AT CUBS APRIL 16, 2023
THE LAST TIME THE STORM CHASERS	THE LAST TIME AN OMAHA HITTER
THREW A PERFECT GAME. THREW A 9-INNING NO-HITTER	HAD 6 HITS IN ONE GAME
THREW A COMBINED 1-HITTER (9 Innings)	HIT 3 HOME RUNS IN ONE GAME
THREW A COMBINED 1-HITTER (7 Innings)	HTT 2 TRIPLES IN ONE GAME Angel Franco, 5/6/2016 @ Iowa HTT 4 DOUBLES IN ONE GAME JOINT ADDUCTION AND A DOUBLES IN ONE GAME JOINT ADDUCTION AND A DOUBLES IN ONE GAME DATION BIANCO, 9/15/2022 @ Columbus HTT 3 DOUBLES IN ONE GAME DATIONAL
GOT NO-HIT (9 INNINGS)	
	HIT A GRAND SLAM Brent Rooker, 9/26/2022 @ 5t. Paul HIT AN INSIDE-THE PARK HOME RUN Bobby Witt Jr., 9/82/2021 @ 5t. Paul LED OFF A HOME GAME WITH A HOME RUN Drew Waters, 8/13/2022 w. 5t. Paul LED OFF A ROAD GAME WITH A HOME RUN Drew Waters, 8/13/2022 @ Louisville HIT A PINCH-HIT HOME RUN Drew Waters, 8/13/2022 w. cluisville HIT A WALK-OFF HOME RUN Bier Hernández, 5/22/2019 vs. lova HIT A WALK-OFF GRAND SLAM Jimmy Govern, 5/11/2022 vs. Indianapolis HIT A WALK-OFF FINCH-HIT HOME RUN Chad Santos, 8/23/2002 vs. S. New Orleans HIT FOR THE CYCLE Jimmy Paredes, 5/12/2014 vs. New Orleans
THREW A COMBINED 9-INNING SHUTOUT 8/12/2022 @ Toledo (5-0 Win) Pitchers: Drew Parrish (6.0 IP), Collin Snider (2.0 IP), Sam Freeman (1.0 IP) THREW SHUTOUTS IN 3 STRAIGHT GAMES. 8/7/2018 vs. Salt Lake and 8/9 and 8/10/2018 @ Round Rock(5-0, 9-0, 2-0) THREW BACK-TO-BACK SHUTOUTS. 8/9 and 8/10/2018 @ Round Rock(9-0 Win & 2-0 Win) GOT SHUT OUT (9) INNINGS. 8/9 and 8/10/2018 @ Round Rock(9-0 Win & 2-0 Win) GOT SHUT OUT (9) INNINGS. 7/20 Salt Salt Salt Salt Salt Salt Salt Salt	HIT A WALK-OFF GRAND SLAMJimmy Govern, 57/2022 VS. Columbus HIT A WALK-OFF PINCH-HIT HOME RUNChad Santos 8/23/2005 vs. New Orleans HIT FOR THE CYCLEJimmy Paredes, 5/12/2014 vs. New Orleans
GOT SHUT OUT (LESS THAN 9 INNINGS)	HAD 11 RBI IN ONE GAME Mile Moustakas, 8/30/2010 vs. Round Rock HAD 9 RBI IN ONE GAME Brett Eibner, 4/9/2014 vs. Memphis HAD 8 RBI IN ONE GAME JUNE VS. New Orleans
WON 10 GAMES IN A ROW June 5 to June 16, 2012 WON 9 GAMES IN A ROW May 22 to June 1, 2021 WON 8 GAMES IN A ROW May 23 to May 30, 2010 WON 8 GAMES IN A ROW July 21 to July 26, 2015 WON 6 GAMES IN A ROW August 25 to August 31, 2021	HAD 9 RBI IN ONE GAME Brett Eibner, 4/9/2014 vs. Memphis HAD 8 RBI IN ONE GAME Jimmy Paredes, 5/12/2014 vs. New Orleans HAD 7 RBI IN ONE GAME Brett Hapes, 4/14/2013 vs. Nashville HAD 6 RBI IN ONE GAME Brett Hapes, 4/14/2013 vs. Nashville HAD 6 RBI IN ONE GAME Brett Hapes, 4/14/2013 vs. Toledo HAD 7 RBI IN ONE GAME Freddy Fermin, 4/8/2023 vs. Toledo HAD 7 RBI IN ONE GAME Jakson Reetz, 4/1/2023 @ Indianapolis HAD 8 RBI IN ONE GAME Brett Hooker, 9/26/202 @ St. Paul
WON 7 GAMES IN A ROW July 21 to July 26, 2015 WON 6 GAMES IN A ROW August 21 to July 26, 2015 LOST 10 GAMES IN A ROW August 21, 2021 LOST 10 GAMES IN A ROW August 21, 2021	SCORED 5 RUNS IN ONE GAMEBrett Eibner, 5/12/2014 vs. New Orleans SCORED 4 RUNS IN ONE GAMEBrett Eibner, 5/12/2014 vs. New Orleans Maikel Garcia, 9/15/2022 @ Columbus SCORED 3 RUNS IN ONE GAMETyler Gentry, 4/12/2023 @ Iowa
LOST 10 GAMES IN A ROW August 6 to August 16, 2006 LOST 8 GAMES IN A ROW June 6 to June 14, 2016 LOST 7 GAMES IN A ROW April 20 to April 28, 2019 LOST 6 GAMES IN A ROW May 4 to May 9, 2018	WALKED 4 TIMES IN ONE GAME
STRUCK OUT 19+ OPPOSING HITTERS 5/6/2021 vs. St. Paul (19) STRUCK OUT 17+ OPPOSING HITTERS 5/6/2021 vs. St. Paul (19) STRUCK OUT 15+ OPPOSING HITTERS 9/22/2022 vs. lowa (15) STRUCK OUT 10+ OPPOSING HITTERS 4/14/2023 @ lowa (14)	STOLE 3 BASES IN ONE GAME Jarrod Dyson, 6/10/2013 @ Nashville STOLE 3 BASES IN ONE GAME Syracuse StroLE 2 BASES IN ONE GAME Samad Taylor, 4/14/2023 @ Iowa
SCORED 20+ RUNS IN ONE GAME	STRUCK OUT 5 TIMES IN ONE GAME
SCORED 10+ RUNS IN ONE GAME /4/14/2023 @lova (11) ALLOWED 20+ RUNS IN ONE GAME	REACHED BASE 6 TIMES IN ONE GAME
HAD 27+ HITS IN ONE GAME	REACHED BASE 4 TIMES IN ONE GAME
ALLOWED 22+ HITS IN ONE GAME	
ALLOWED 20+ HITS IN ONE GAME	HAD 2 HOME RUNS IN THE SAME INNING Breat Eibner: 5th inning, 5/12/2015 vs. Memphis HAD 2 DOUBLES IN THE SAME INNING Clay Dungan: 6th inning, 6/26/2022 vs. Columbus HAD 2 HITS IN THE SAME INNING Samad Taylor and Maikel Garcia: 8th inning, 4/2/2023 @ Indianapolis REACHED 2 TIMES IN THE SAME INNING Samad Taylor and Maikel Garcia: 8th inning, 4/2/2023 @ Indianapolis SCORED 2 RUNS IN THE SAME INNING Server Hicklen: 6th inning, 8/26/2022 vs. Scranton/WB
WALKED 14+ TIMES IN ONE GAME 4/14/2022 vs. Louisville (14) WALKED 10+ TIMES IN ONE GAME	HIT HOME RUNS IN 6 STRAIGHT GAMES
ALLOWED 13+ WALKS IN ONE GAME 5/8/2007 vs. Sacramento (13) ALLOWED 10+ WALKS IN ONE GAME 9/21/2022 vs. Iowa (11) ALLOWED 8+ WALKS IN ONE GAME 4/6/2023 vs. Toledo(8)	HIT HOME RUNS IN BACK-TO-BACK GAMES. HIT HOME RUNS IN BACK-TO-BACK GAMES. HIT HOME RUNS IN BOTH GAMES OF A DOUBLEHEADER. Nick Pratto, 4/7/2022 @ Indianapolis HIT HOME RUNS FROM BOTH SIDES OF THE PLATE, GAME HIT HOME RUN IN FIRST OMAHA AT-BAT HIT HOME RUN IN FIRST OMAHA AT-BAT
HIT 9+ HOME RUNS IN A GAME .7/3/2022 vs. Toledo (9) HIT 7+ HOME RUNS IN A GAME .7/3/2022 vs. Toledo (9) HIT 5+ HOME RUNS IN A GAME .7/3/2022 vs. Toledo (9) HIT 5+ HOME RUNS IN A GAME .7/3/2022 vs. Toledo (9) HIT 5+ HOME RUNS IN A GAME .7/3/2022 vs. Toledo (9)	HIT HOME RUN IN FIRST OMAHA AT-BAT Jakson Reetz, 8/28/2022 vs. Scranton/WB [G1] HAD 2+ HITS IN 7 STRAIGHT GAMES Johnny Giavotella, August 3 to August 14, 2014 HAD 2+ HITS IN 6 STRAIGHT GAMES Dairon Blanco, September 10 to September 17, 2022 HAD 2+ HITS IN 5 STRAIGHT GAMES MJ Welendez, September 25 to October 2, 2021
ALLOWED 7+ HOME RUNS IN A GAME 9/5/2021 vs. Toledo (7) ALLOWED 5+ HOME RUNS IN A GAME 4/27/2022 vs. Toledo (5) ALLOWED 3+ HOME RUNS IN A GAME 4/9/2023 vs. Toledo (3)	
HAD 2 PLAYERS HIT 2 HOME RUNS IN A GAMENate Eaton & Roman Quinn, 7/4/2022 vs. Toledo (120-6 win) HIT BACK-TO-BACK HOME RUNS	HAD A 20+ GAME HITTING STREAK Frank Schwindel, 20 Games: July 22 to August 13, 2018 HAD A 18+ GAME HITTING STREAK Frank Schwindel, 20 Games: July 22 to August 13, 2018 HAD A 16+ GAME HITTING STREAK Frank Schwindel, 20 Games: July 22 to August 13, 2018 HAD A 16+ GAME HITTING STREAK Frank Schwindel, 20 Games: July 22 to August 13, 2018 HAD A 16+ GAME HITTING STREAK Dairon Blanco, 15 Games: May 15 to July 10, 2022 HAD A 12+ GAME HITTING STREAK Dairon Blanco, 15 Games: May 15 to July 10, 2022
HIT 3 STRAIGHT HOME RUNS	HAD A 40+ GAME REACHED BASE STREAK
SCORED 10+ RUNS IN AN INNING 12 Runs, 2nd Inning – 4/8/2019 @ Memphis (14-3 win) SCORED 7+ RUNS IN AN INNING 7 Runs, 8th Inning –4/8/2023 @ Indianapolis (8-3 win) SCORED 5+ RUNS IN AN INNING 6 Runs, 3rd Inning –4/8/2023 w. Toledo (13-9 win) SCORED 5+ RUNS IN AN INNING 6 Runs, 3rd Inning –4/8/2023 vs. Toledo (13-9 win) SCORED 5+ RUNS IN AN INNING 10 Runs, 6th Inning –9/11/2012 vs. Oklahoma City (16-6 loss) ALLOWED 10+ RUNS IN AN INNING 8 Runs, 4th Inning –9/11/2022 vs. Indianapolis (19-9 loss) ALLOWED 5+ RUNS IN AN INNING 6 Runs, 2nd Inning –4/1/3/2023 @ lowa (14-1 Loss) ALLOWED 5+ RUNS IN AN EXTRA INNING 14 Runs –7/4/2023 vs. Toledo (20-6 win) WON A GAME BY 15+ RUNS 11 Runs – 4/1/2023 vs. Indianapolis (19-1 loss) LOST A GAME BY 10+ RUNS 16 Runs – 9/11/2022 vs. Indianapolis (19-1 loss) LOST A GAME BY 10+ RUNS 13 Runs – 4/13/2023 @ lowa (14-1 Loss)	
ALLOWED 7+ RUNS IN AN INNING	THE LAST TIME AN OMAHA PITCHER THREW A 1-HITTER (9 Innings) Luis Mendoza, 7/18/2011 @ Memphis THREW A 1-HITTER (7 Innings) Jeff Suppan, 6/21/2011 @ Nashville THREW A 2-HITTER (7 Innings) Arnaldo Hernandez, 7/21/2018 vs. Round Rock [G1'
WON A GAME BY 10+ RUNS 11 Runs - 4/1/2023 vs. Indianapolis (12-1 win) LOST A GAME BY 15+ RUNS 16 Runs - 9/11/2022 vs. Indianapolis (19-3 loss) LOST A GAME BY 10+ RUNS	THREW A 2-HITTER (7 Innings). THREW A 2-HITTER (7 Innings). THREW A 2-HITTER (7 Innings). Arnaldo Hernandez, 7/21/2018 vs. Round Rock [G1'
SCORED 12+ RUNS IN CONSECUTIVE GAMES	THREW A 9-INNING COMPLETE GAME SHUTOUT
SCORED MULTIPLE RUNS WITHOUT AN RBI4/30/2018 @ Iowa (10-3 loss) SCORED MORE RUNS THAT RECORDED HITS4/8/2023 vs. Toledo(13-8 win, 13 R on 12 H) TURNED 6 DOUBLE PLAYS IN ONE GAME	THREW A 9-INNING COMPLETE GAME Arnaldo Hernandez, 8/15/2018 vs. Oklahoma City THREW AN 8-INNING COMPLETE GAME John Lannan, 6/16/2016 @ Oklahoma City THREW A 7-INNING COMPLETE GAME Austin Cox, 8/28/2022 vs. Scranton/WB [G1] THREW A 5-INNING COMPLETE GAME Mattin Cox, 8/28/2022 vs. Scranton/WB [G1] THREW A 5-INNING COMPLETE GAME Mattin Cox, 8/28/2028 @ Nashville [G2] THREW A 5-INNING COMPLETE GAME Trevor Oaks, 8/6/2028 Vs. Satt Lake
TURNED 5 DOUBLE PLAYS IN ONE GAME	THREW A S-INNING COMPLETE GAME MILLION AND A SINNING COMPLETE GAME THREWA S-INNING COMPLETE GAME THREWA SINNING COMPLETE GAME STRUCK OUT 12 IN A GAME Jakob Junis, 5/26/2017 @ Nashville
TURNED 6 DOUBLE PLAYS IN ONE GAME 8/25/08 vs. New Orleans TURNED 5 DOUBLE PLAYS IN ONE GAME 4/1/2023 vs. Indianapolis TURNED 4 DOUBLE PLAYS IN ONE GAME 8/24/2022 vs. Scranton/Wilkes-Barre TURNED 3 + DOUBLE PLAYS IN ONE GAME 8/24/2022 vs. Scranton/Wilkes-Barre TURNED A TRIPLE PLAY	STRUCK OUT 12 IN A GAMEJakob Junis, 5/26/2017 @ Nashville STRUCK OUT 11 IN A GAMEJohn Lamb, 7/9/2014 vs. lova STRUCK OUT 10 IN A GAMEJakson Kovar, 7/3/2021 @ St. Paul WALKED 7 IN A GAMEJosh Staumont, 5/24/2017 @ Nashville
COMMITTED 6 ERRORS. .5/10/2012 @ Sacramento COMMITTED 5 ERRORS. .4/16/2006 @ Memphis COMMITTED 4 ERRORS. .6/29/2022 @ St. Paul COMMITTED 3+ ERRORS. .4/9/2023 vs. Toledo (3)	WALKED 6 IN A GAMEDrew Parrish, 6/22/2022 vs. Columbus WALKED 5 IN A GAMEDrew Parrish, 9/16/2022 @ Columbus
COMMITTED 3+ ERRORS	ALLOWED 6 HOME RUNS IN A GAME
EVERY STORM CHASER IN THE STARTING LINEUP HAD A HIT AND SCORED A RUN	THREW 120+ PITCHES IN A GAME Brett Tomko, 5/8/2014 @ Round Rock (127) THREW 115+ PITCHES IN A GAME Luke Farrell, 6/8/2017 vs. Nashville (116) THREW 115+ DIFCHEE IN A CAME Chief and Chief
LOST ON THE LAST AT-BAT OF THE GAME (WALK-OFF LOSS)	THREW 110+ PITCHES IN A GAME Christian Binford, 9/3/2017 vs. Iowa (110) THREW 100+ PITCHES IN A GAME Austin Cox, 9/22/2022 vs. Iowa (100) THREW 95+ PITCHES IN A GAME Austin Cox, 9/22/2022 vs. Iowa (100) THREW 90+ PITCHES IN A GAME Jonathan Heasley, 4/7/2023 vs. Toledo (92)
PITCHED SHUTOUTS IN BOTH GAMES OF A DOUBLEHEADER	WON HIS OMAHA DEBUT

WON HIS OMAHA DEBUT THREW A AN IMMACULATE INNING...

.....Alec Marsh, 9/23/2022 vs. Iowa ... Anthony Swarzak, 6/3/2021 vs. Iowa



MIKE JIRSCHELE WINS 1000TH GAME AS OMAHA MANAGER

PAPILLION, Neb. – The Omaha Storm Chasers are excited to congratulate manager Mike Jirschele on his 1000th win managing the Triple-A Omaha franchise, as the Storm Chasers beat the Toledo Mud Hens 13-8 Saturday afternoon at Werner Park.

Now in his third stint at the helm of the Omaha Triple-A club, 2023 marks Jirschele's 32nd season with the Royals organization, his 18th as a Minor League manager (all within Kansas City's system) and 15th as the skipper at Triple-A Omaha.

Jirschele first managed the Omaha Royals from 1995 to 1997, a period where he won 216 games over three seasons. After a stint as a Minor League roving instructor for the Kansas City Royals from 1998 to 2002, Jirschele returned to Omaha in 2003 and managed the club again for 11 more seasons through 2013, a season that ended with a Triple-A National Championship. With 995 wins over his first two stints and 14 seasons with the Omaha Royals and Storm Chasers, "Jirsch" returned to Werner Park in 2023 to manage the club and entered the season five wins away from his 1,000th with the organization.

With a season-opening weekend sweep over Indianapolis March 31 – April 2 and a 9-4 win over Toledo on Friday, April 7, Jirschele entered Saturday one win away from the milestone and secured the victory, thanks to a four-homer effort from the Omaha offense.

"1,000 wins is a really big number at the highest level in our organization. It shows the impact he's had on so many players and his impact on the Kansas City Royals organization itself," said Kansas City Royals Director of Player Development **Mitch Maier**. "When you start looking at the grand scale, the impact is what comes to mind for me – for the organization, direct impact for players who put on the uniform in Kansas City. It's a major impact for the organization and the players at the highest level before reaching the Major Leagues.

"I think of Jirsch when I think of loyalty and growing this game. 1,000 wins and all the players that were a part of those teams he managed make you realize how much time and commitment he has given to the game."

Jirschele's first win in Omaha came as a 36-year-old on Thursday, April 6, 1995, an 8-7 win in 13 innings over the lowa Cubs at Rosenblatt Stadium. His 500th win with Omaha took place 12 years later, in the second game of a doubleheader on May 15, 2007, a 2-1 win over the Fresno Grizzlies in seven innings at Rosenblatt Stadium.

Having managed three seasons in the Royals organization (1992-1994) prior to leading the Triple-A Omaha club, Jirschele picked up his 1000th overall managerial win on May 23, 2011. That season, he won the Mike Coolbaugh Award for "outstanding baseball work ethic, knowledge of the game and skill in mentoring young players on the field." He is also a four-time recipient of Kansas City's Dick Howser Award (1992, 1994, 2005, 2011), which recognizes outstanding work in player development within the Royals organization.

"The affect that Jirsch has had in Omaha and throughout professional baseball is vast," said Storm Chasers President **Martie Cordaro** said. "Not only has he positively impacted players and coaches lives, but front office staff and fans as well. Having worked with Jirsch for seven plus seasons, I can tell you that his efforts he has committed to the Royals' organization are unrivaled. His jersey, number 23, is retired in Omaha for many reasons and 1,000 wins is yet another example."

After making the playoffs with the Omaha Royals in 1995 and 1996, Jirschele returned the club to the postseason in the first year at Werner Park in 2011. In his second stint as Omaha's manager, Jirschele led the team to four division titles, three consecutive trips to the Pacific Coast League Championship Series (2011-2013), two PCL titles (2011, 2013) and the team's first of two Triple-A National Championships (2013).

Jirschele joined the Royals' Major League coaching staff on October 25, 2013 and was named Kansas City's third base coach on May 29, 2014. He spent six seasons in that position through the 2019 season and won the World Series in 2015. Prior to returning to Omaha in 2023, he most recently served as the bench coach under manager **Chris Widger** during the 2022 season with the Northwest Arkansas Naturals (Royals Double-A Affiliate). He spent the 2021 season as Widger's bench coach for the High-A Central champion Quad Cities River Bandits (Royals High-A Affiliate) and served as Special Assistant to the General Manager in 2020.

He began his coaching career in 1990 as a player-coach for Class-A Appleton, then served as a coach the following year in 1991, both seasons under manager **Joe Breeden**. Jirschele began his managerial career in 1992 as the manager of the Gulf Coast League Royals (Royals Rookie Affiliate) and was named GCL Manager of the Year, as he led the team to a 41-18 record and league title. After managing the Midwest League's Rockford Royals (Royals Class-A affiliate) to a playoff appearance in 1993, Jirschele led the Carolina League's Wilmington Blue Rocks (Royals Advanced-A affiliate) to a 94-44 record and Mills Cup Championship in 1994, named Minor League Manager of the Year by The Sporting News, also his first of four seasons as the Dick Howser Award recipient.

Originally selected by the Texas Rangers in the 5th round of the 1977 June Amateur Draft, he played 999 Minor League games over 13-plus seasons in the Rangers and Royals systems, including 23 games for the Omaha Royals between 1988 and 1989. When he was named Omaha's manager in 1995, he became the third former Omaha player (of now six) to go on to manage the club.

The Omaha Storm Chasers will honor the milestone throughout the remainder of the season, including when the team returns home to Werner Park the week of April 18-23 for a series against the Gwinnett Stripers. More details will be released closer to the date.