
A

V

(O)



BOWIE BAYSOX (0-0) VS. HARTFOR YARD GOATS (0-0)

RHP JUSTIN ARMBRUESTER (0-0, 0.00 ERA) VS. RHP CASE WILLIAMS (0-0, 0.00 ERA)

APRIL 6, 2023 • 7:10 P.M. • DUNKIN' PARK • HARTFORD, CT GAME #1 • ROAD GAME #1 • WNAV 1430AM • BAYSOX.COM/LISTEN • MILB.TV

STANDINGS

UPCOMING SCHEDULE AND PROBABLE STARTERS

32 38	4/8	@ HFD	1:10 PM	RHP Connor Gillispie (0-0, 0.00 ERA) vs. RHP Mike Ruff (0-0, 0.00 ERA) LHP Cade Povich (0-0, 0.00 ERA) vs. LHP Joe Rock (0-0, 0.00 ERA) TBA vs. TBA
12 58	4/9	V AKR T gamf	6:35 PM	TBA vs. TBA

The Baysox saw their 2022 close in Akron with a disappointing evening loss. After spending the final month of the regular season in a dogfight with the Erie SeaWolves for the Southwest Division's playoff spot for the second half, Bowie entered the final day of the season in a tie for first place. While Erie held the tiebreaker, they had also lost their game earlier in the day, giving Bowie a "win-and-in" path to the playoffs. After pouncing for three runs in the first inning, Akron turned the tables on Bowie starter Cade Povich, sending across six-consecutive runs against Povich and the Bowie bullpen, ultimately handing Bowie an 8-5 loss, and their ticket home for the winter.

TODAY'S OPPONENT

Last season, the Yard Goats finished with the second-best record overall in the Northeast Division at 77-60. Despite setting a franchise-record in wins, Hartford missed out on the postseason, finishing just a game behind Somerset in the first half, before ending 10.5 games behind second-half champion Portland. Entering 2023, Hartford's roster is led by three top-10 prospects in the Rockies system, per MLB Pipeline – OF Zac Veen (No. 2 COL, No. 27 overall), C Drew Romo (No. 4 COL, No. 84 overall) and INF Warming Bernabel (No. 7 COL). INF Hunter Goodman is also a potent bat, as his 36 HR across three levels were the third-most in MiLB in 2022, while his 106 RBI were tied for ninth-most.

TODAY'S OPPOSING STARTER

Hartford sends right-hander Case Williams out for his first career Opening Day start. Williams currently ranks as the No. 25 overall prospect in the Rockies system, per MLB Pipeline. The Colorado-native, out of Douglas County High School, only has one Double-A start to his name. He went six innings and allowed four earned runs but tied a franchise record with 12 strikeouts in Binghamton against the Rumble Ponies in the penultimate game of last season for the Yard Goats. Williams was originally drafted by the Rockies in the fourth round of the 2020 draft, before he was dealt to the Reds prior to his professional debut, then re-acquired by the Rockies at the 2021 deadline. His 135 strikeouts across three levels in 2022 was third in the Rockies system and his 11 wins led the way.

NEW BEGINNINGS

Thursday's opener marks the first time in franchise history the Baysox will open against the Yard Goats, along with it being the team's first opener in the state of Connecticut. Hartford also marks the first opener outside of the division for Bowie since it took on the former Yankee-affiliate Trenton Thunder on April 5, 2007. Opening Day has not been kind to Bowie in recent seasons, as the Baysox have dropped five of their last seven Opening Day contests, dating back to 2014. During this rough skid, Bowie has allowed nearly six runs per game in its opening games.

MEET THE CREW

The Baysox 2023 opening roster is a balanced mix of old and new. Bowie welcomes back seven arms with at least 45 innings in a Baysox uniform (RHP Garrett Stallings, Justin Armbruester, Connor Loeprich, Jensen Elliot, Tyler Burch and LHP Antonio Velez, Easton Lucas) in 2022, along with RHP Chayce McDermott and Nolan Hoffman in addition to LHP Cade Povich, who all made significant contributions to Bowie in the second half of last season. The Baysox also roster four position players (INF Coby Mayo, César Prieto and OF Zach Watson, Shayne Fontana) with over 140 plate appearances for the Baysox last season. Highlighting the newcomers is 2020 No. 2 overall pick Heston Kjerstad. The outfielder led the Orioles with four home runs and 34 total bases in Spring Training, along with a 1.219 OPS. In total, six of the Orioles' top 30 prospects, per MLB Pipeline (OF Heston Kjerstad – No. 6 BAL/No. 80 overall, INF Coby Mayo – No. 10 BAL, LHP Cade Povich – No. 13 BAL, INF César Prieto – No. 19 BAL, OF John Rhodes – No. 21 BAL) will begin 2023 with Bowie.

SLIM MARGINS

Bowie had a love-hate relationship with one-run games in 2022. One-run games were one of the most common outcomes for Bowie, as their 50 one-run games lead the Eastern League. Their .429 winning percentage in one-run games (21-29) was the second-lowest in the Eastern League, trailing only Binghamton. The 29 one-run losses was the most in all of Minor League Baseball.

WELL-WORN TRAVELERS

Bowie was forced to get used to heartbreak on the road in 2022. The Baysox were dealt 12 walk-off losses in 2022, tied for the most in MiLB (St. Paul)

Rk	Tm	W-L	GB	Stk	%		W-L
1	AKR	0-0	-		.000	Home	37-32
2	ALT	0-0	-		.000	Road	31-38
3	BOW	0-0	-		.000	Vs. LH SP	13-12
4	ERI	0-0	-		.000	Vs. RH SP	55-58
5	HBG	0-0	-		.000	L10	5-5
6	RIC	0-0	-		.000	Extras	3-9
Nor	THEAST					One Run	21-29
Rk	Tm	W-L	GB	Stk	%	Day	11-18
			GD	SIK		Night	57-52
1	BNG	0-0	-		.000		
2	HFD	0-0	-		.000		
3	NH	0-0	-		.000		
4	POR	0-0	-		.000		
5	REA	0-0	-		.000		
6	SOM	0-0	-		.000		

SPLITS

QUICK COMP. LEAGUE BATTING LEADERS Stats BOW HFD Stat Rk Player .269 138 137 AVG Ortiz AVG .248 .246 OPS 6 Haskin .822 OPS .760 .742 **RBI 10** Ortiz 71 R 717 677 R 10 Ortiz 69 HR 163 160 Ortiz 117 2B 250 231 2B 5 Ortiz 28 3B 18 23 Κ 4 Daschbach 165 1318 1298 SO BB 558 509 SB 75 177 LEAGUE PITCHING LEADERS LOB 1011 935 ERA Stat Rk Player 4.42 4.74 1.30 WHIP 1.34 ERA 10 6.28 Stallings IP 1194.1 1189.1 WHIP 8 Stallings 1.42 1304 1216 W 7 Rom Watson BB 433 471 W 7 7 3.01 2.58 Stallings 10 119.0 K/BB 2 IP Stallings HR 172 189 sv 35 Stallings 124 54 48 HR 1 Stallings Opp 27

HEAD-TO-HEAD RECORDS

Date	Time	Орр	Final	H2H Rec
4/6	7:10PM	@ HFD		
4/7	7:10PM	@ HFD		
4/8	1:10PM	@ HFD		



TODAY'S STARTING PITCHER

GAME LOGS *Relief Appearance Res W Game 4/10 @ JS 4/16 VML 4/22 @ GBO 4/28 V JS 5/5 V BRK 5/12 @ HV 5/18 V ROM 5/29 @ WIL 6/4 V HV 6/10 @ BRK 6/16 @ JS 6/22 @ ERI 6/28 V RIC* 7/3 V RIC* 7/3 V ALT IP Pit/St 59/37 Dec Н R ER BB HR WP ERA K BF 67/48 67/42 70/45 5.0 4.0 4.70 5.40 ñ 6 0000 18 17 WW 4.2 3 0 0 4 0 3.86 W 18 16 21 19 18 19 4.0 3 Õ 68/46 3.10 W 6.0 0 67/51 75/53 78/50 71/47 3.08 Ŵ 3 0 5.0 02 Ŵ 3.63 3.1 5 3 5 0 4 W 5.0 Ŵ 5.0 3 0 83/51 3.63 3 8 20 20 21 21 15 16 W 73/50 79/51 5.0 4.0 L 5 5 4 3 4.02 L 2 4.0 5.0 4.0 4.0 87/60 60/44 61/46 5.40 3.00 2.77 000 Sv 3 0 Ō 0 WW 0 Sv W 0 8 0 83/55 60/42 73/50 63/46 71/51 73/56 90/51 83/56 3.00 3.92 4.38 4.55 5.0 6 2 0 W 22 14 18 17 21 20 21 14 20 17 63 4.0 0 W 5.0 0 6 8/6 @ HBG 8/12 @ AKR 8/20 v SOM W W W 3.89 3.98 3.74 3.51 5.0 6.0 3 03 0 Ō 6 0 0 W Ň WW 5.0 0 2 3 4 8/26 v ALT 5.2 8 9/1 @ ERI 9/7 v RIC 9/14 @ AKR 3.0 0 72/48 68/39 3.81 3.64 W 4.0 2 2 0 78/48 3.69

CAREER STATISTICS

_														
•	WHIP	HR	BB	Κ	ER	R	Н	IP	ERA	Sv/O	W-L	G/S	Tm	Yr
	1.07	1	6	16	2	2	4	9.1	1.93	0/0	0-0	8/1	TOTAL	2021
	1.50	0	2	3	0	0	1	2.0	0.00	0/0	0-0	1/1	ORIO	2021
•	0.95	1	4	13	2	2	3	7.1	2.45	0/0	0-0	7/0	DEL	2021
	1.07	21	34	126	50	54	91	117.0	3.85	2/2	6-2	26/22	TOTAL	2022
	1.12	8	18	63	24	25	42	53.2	4.02	0/0	2-1	12/12	ABD	2022
	1.03	13	16	63	26	29	49	63.1	3.69	2/2	4-1	14/10	BOW	2022
•	1.07	22	40	142	52	56	95	126.1	3.70	2/2	6-2	34/23	CAREER	

CAREER VS. THIS ORGANIZATION

Date	Gm	W-L	IP	Н	R	ER	Κ	BB	HR

CAREER VS. THIS TEAM

Player	Н	AB	2B	3B	HR	RBI	K	BB	GIDP

SPLIT STATISTICS

Split	GP/S	Rec	ERA	IP	Κ	BB	HR	WHIP	Split	BAA	WHIP	K	BB	HR
Home Games	7/4	1-0	2.87	31.1	35	10	5	0.96	Scoring Position	.286	1.23	7	1	4
Away Games	7/6	3-1	4.50	32.0	28	6	8	1.09	Bases Loaded					
Day Games	3/2	0-0	6.94	11.2	12	3	3	1.29	Leading Off	.133	0.63	16	3	1
Night Games	11/8	4-1	2.96	51.2	51	13	10	0.97	vs Right					
June	2/1	0-0	3.00	9.0	8	0	1	1.11	vs Left	.245	1.23	26	7	8
July	5/2	1-0	5.23	20.2	24	4	4	1.26						

STATISTICS BY INNING

Split	1	2	3	4	5	6	7	8	9
R/ER	4/4	1/1	6/6	5/5	1/1	4/4	0/0	8/5	0/0
ERA	3.60	0.90	5.40	4.50	1.13	6.35	0.00	12.27	0.00
WHIP	1.20	0.40	1.00	1.30	0.38	1.76	0.50	3.00	0.00
HR	3	1	2	3	1	1	0	2	0

Advanced Statistics (per fangraphs)

BABIP	GB/FB	HR/FB	LD%	Pull%	Cent%	Oppo%	SwStr%	Pitches/IP
.246	0.86	0.18	26.4%	44.8%	22.5%	32.7%	14.3%	16.1

		SEASON	і Ніднз		CAREER	а Highs			
l l	Stat	Stat	Game	Dec/Res	Stat	Game	Dec/Res		
	IP	6.0	8/12 @ AKR	W/W	6.0	8/12/22 @ AKR	W/W		
	Н	7	6 @ ERI	ND/L	7	8/12/22 @ AKR 6/22/22 @ ERI	ND/L		
	R	6	7/17 v AKR	ND / L	6	7/17/22 v AKR	ND/L		
	ER	4	6/16 @ JS	L/L	4	6/16/22 @ JS	L/L		
	HR	2	9/14 @ AKR	ND / W	2	9/14/22 @ AKR	ND / W	Reliever Miscellane	ous
	K	8	8/26 v ALT	ND / W	8	8/26/22 v ALT	ND / W		
	BB	4	9/7 v RIC	ND / L	4	9/7/22 v RIC	ND/L		1st Batter Faced/Retired
	Pitches	90	8/20 v SOM	W / W	90	8/20/22 v SOM	W / W	Pitcher	(HR/K/BB)
	Strikes	60	6 @ ERI	ND/L	60	6/22/22 @ ERI	ND/L		(HR/N/DD)
								N/A	1

ACTIVE ROTATION

Pitcher	W	L	ERA	WHIP	G	GS	IP	ER	R	K	BB	HR	BAA	GIDP	HBP	WP	PO
Justin Armbruester	4	1	3.69	1.03	14	10	63.1	26	29	63	16	13	.210	4	4	0	0
Cade Povich	2	2	6.94	1.37	6	5	23.1	18	18	26	11	5	.231	0	0	0	0
Connor Gillispie																	

NOTES BY OUTING

QUALIFIED PITCHING LEADERS (2022)

Player	W	Player	L	Player	SV	Player	ERA	Player	IP	Starters		Relievers
Drew Rom	7	Garrett Stallings	10	Conner Loeprich	6	Garrett Stallings	6.28	Garrett Stallings	119.0	33-34	W-L	35-36
Ryan Watson	7	Antonio Velez	7	Clayton McGinness	4	0		Ryan Watson	95.0	4.71	ERA	4.16 605.1
Jensen Elliott	6	Tyler Burch	5	Hector Perez	3			Drew Rom	82.1	589.0	IP	605.1
Garrett Stallings	6	Rvan Watson	5	Shelton Perkins	3			Conner Loeprich	72.0	635	K	669
Justin Armbruester	4	Griffin McLarty	4	Justin Armbruester	2			Justin Armbruester	63.1	191	BB	669 242 72
Plaver	WHIP	Plaver	K	Plaver	BB	Plaver	HR	Plaver	Н	100	HR BAA	.245
Garrett Stallings	1.42	Garrett Stallings	124	Griffin McLarty	31	Garrett Stallings	27	Garrett Stallings	140	1.26	WHIP	.240
g_		Drew Rom	101	Adam Stauffer	31	Rvan Watson	15	Drew Rom	92	.650	Strk%	1.33 .630 0.95
		Rvan Watson	100	Drew Rom	29	Justin Armbruester	13	Rvan Watson	81	0.89	GO/AO	0.05
		Conner Loeprich	77	Garrett Stallings	29	Antonio Velez	12	Conner Loeprich	73	3.32	K/BB	2.76
		Adam Stauffer	74	Conner Loeprich	27	Tyler Burch	10	Jensen Elliott	72	8.40	H/9	2.76 8.39

STATISTICS WITH BOWIE ONLY

JUSTIN ARMBRUESTER

DRAFT - 12TH ROUND 2021 (UNIV OF NEW MEXICO)

R/R | 6'4" | 235 LBS | 10/21/1998

QUICK HITS Made 12 starts with High-A Aberdeen before being promoted to Bowie on 6/21/22. Split starting and relief roles in Bowie 1 First minor league season was spent mostly as a reliever, all seven appearances with Low-A Delmarva were in relief 2 Attended Division 3 Pacific Lutheran University for two years before transferring to New Mexico 3 Went 6-2 in 17 career starts at New Mexico with a 3.01 ERA along with 125 strikeouts and only 24 walks. 4 Younger brother Will also pitched at New Mexico, Sophomore reliever went 0-2 with a 10.09 ERA in 19 appearances in 2022, transferred to Arizona State ahead of 2023 ĽΧ 5

ACTIVE SCORELESS STREAK

LONGEST SCORELESS STREAK

CAREER NOTES

4th most strikeouts (126), 3rd most innings (117.0), and 2nd most starts (22) across the Orioles' system in 2022.

Named an Orioles Organization All-Star in 2022 after successful stints in High-A Aberdeen and Bowie. Pitched to a 3.69 ERA in 14 appearances/10 starts across 63.1 innings for the Baysox, including a 2.08 ERA in August with a .137 BAA. Named Moutain West Pitcher of the Year in 2021.

Nearly quit baseball before when only team offering him a roster spot out of high school was Division III Pacific Lutheran, "I honestly almost gave up baseball at the end of my high school career, I didn't really know if I loved it, but then I got that one opportunity ... and kind of found this new passion toward baseball."

SPLITS (2022)

SVO

Sv%

Sv

.0	I IP	605.1
5 1	K	669
1	BB	242
)	HR	72
4	BAA	.245
4 6 9 2 0	WHIP	1.33
0	Strk%	.630
9	GO/AO	0.95
2	K/BB	2.76
0	H/9	8.39

IRS

IR

%

PITCHING INFORMATION

TYLER BURCH

	La	st Five G	ames	(^GS / *GI	-)				Splits (\	Nith BOV	V)
Date	Dec	IP(Pit)	R/ER	` H/HR	Ý K/E	BI	IR/S	Spli		HR	K/BB
8-26 v ALT	Sv*	2.1(28)	0/0	0/0	1/		3/0	Hom		6	2.1
8-31 @ ERI	ND	1.0(26)	1/1	3/1	1/	1	0/0	Awa	y .277	4	3.5
9-4 @ ERI	ND	1.0(16)	1/1	2/0	2/0)	0/0	VLH	.257 ⁵	2	2.2
9-9 v RIC	ND	1.1(30)	0/0	0/0	2/	1	1/0	VRH	243	8	2.9
9-13 @ AKR	ND*	3.0(43)	1/1	2/0	3/	1	0/0	RISE	.388	6	1.8
				Ca	reer S		·				
Yr	W-L	Sv/O/H	ERA	GP/S/F	IF	' ł	K/BB	R/EF	R H/HR	WHIP	HBP/WP
2019	4-1	1/1/1	1.51	12/4/2	35.	2 3	34/6	8/6	29/2	0.98	1/1
2021	5-3	7/9/7	4.12	35/0/23	43.	2 6	64/14	26/2	37/8	1.17	2/6
2022	0-5	2/4/1	5.40	33/0/12	45.	0 4	5/17	33/2	7 45/10	1.38	3/4
Career	9-9	10/14/9	3.84	80/4/37	124	.1 14	43/37	67/5	3 111/20) 1.19	6/11
					Highs						
	IP	Н		R	ER	HR		K	BB	Pit	Stk
Season	3.0(1	x) 5(1)	x) ·	4(2x) 4	(1x)	2(1x) 4	(2x)	2(2x)	46(1x)	27(1x)
Season	9-1:	3´ 5-2	6	6-2 [′]	6-2´	5-26	Ś 8	3-12´	6-18	4-8	4-8
Career	5.0(1	x) 5(1)	x) ·	4(2x) 4	(1x)	2(1x) 6	6(2x)	2(6x)	65(1x)	43(1x)
Career	8-2À-	19 5-26	-22 G	-2-22 6	2-22	5-26-2	Ź2 8-:	29-19	6-18-22	7-31-19	7-31-19
		Scorele	ss Stre	eaks					Adv.	Stats	
Active								vStr%	GB/FB	LD%	HR/FB
Longest							1	2.2%	1.0	21.5%	0.2
				(Quick H	it:					

R/R | 6'2" | 190 LBS | 9/2/1997

TRADE - 2021 (PHI)

Opponents hit. 388 against him with RISP in 2022. Finished final two months of the season with a 2.75 ERA in 16.11 P but missed the last series of the 2022 season due to injury. Walked off in his first series against the Phillies' organization after being traded - Allowed a one-out two-RBI single in the 11th inning on 5/13, and a leadoff solo home run by Logan O'Hoppe in the seventh inning on 5/15 @ Reading. // In 2021, appeared for four different Minor League teams between two organizations. He made nine appearances with Neoperances with Aderdeen, eight appearances with Jersey Shore, (High-A, PHI) and 15 appearances with Clearwater (Low-A, PHI) // Traded to Baltimore on July 30, 2021, in exchange for SS FredO Galvis. // In 2019, was the final pitcher for a combined no-hitter with the GCL Phillies West, throwing a perfect ninth inning to complete the 5-0 win against the GCL Phillies East, his own tearmmates. // Initially signed by the Phillies as a Non-Drafted Free Agent in 2019 out of Lewis-Clark State College in his home state of Idaho.

JENSE	N E	ELIC) T	Γ			Ľ	DRAF		•		4/8/1997 анома St.)
	La	st Five G	ames	(^GS / 1	*GF)					Splits (Nith BO	N)
Date	Dec	IP(Pit)	R/ER			BΒ	IR/	S	Spli	BAÀ	HR	K/BB
9-2 @ ERI	L*	1.0(20)	1/1	2/1	2	2/0	0/0		Hom		2	2.3
9-6 v RIC	ND	2.0(31)	0/0	1/0) 4	/1	0/0)	Awa			2.8
9-10 v RIC	ND	2.0(30)	1/1	2/0		/0	0/0		VLH		3	1.3
9-16 @ AKR	ND	1.0(14)	0/0	1/0		/0	0/0		vRH		4	3.5
9-18 @ AKR	ND	2.0(38)	2/2	4/2	2 2	2/0	2/0)	RISE	.286	1	2
					Career							
Yr	W-L	Sv/O/H	ERA	GP/S	S/F	Р	K/B	В	R/EF	R H/HF	WHIP	HBP/WP
2019	0-0	0/0/2	1.40	10/7	/0 2	5.2	25/1	10	4/4	16/0	1.01	0/3
2021	4-2	0/1/0	4.65	22/6	/4 5	D.1	39/1	13	35/2	65/4	1.55	4/5
2022	7-3	2/7/6	4.26	36/0/		3.1	48/1		35/3) 80/9	1.50	3/3
Career	11-5	2/8/8	3.88	68/13	/15 13	9.1	112/	38	74/6) 161/1	3 1.43	7/11
					High	IS						
	IP	Н		R	ER	H	IR		K	BB	Pit	Stk
Season	4.0(2	x) 9(1	x) :	5(1x)	4(1x)	2((1x)	6	(1x)	2(2x)	56(1x)	36(1x)
Season	5-10) 5-4		5-4	5-4	9	-18	4	-15	8-20	4-15	4-15
Career	5.0(1	x) 9(1	x) :	5(1x)	4(3x)	2((1x)	6	(3x)	3(2x)	69(1x)	42(1x)
Caleer	9-14-	21 5-4-	22 5	-4-22	5-4-22	9-1	8-22	4-1	5-22	7-29-19	9-14-21	9-14-21
		Scorele	ss Stre	eaks						Adv.	Stats	
Active									Str%	GB/FB	LD%	HR/FB
Longest								12	2.4%	2.9	19.0%	0.2
					Quick	Hit:						

Quick Hit: Third-most appearances across Orioles' system in 2022. // Joined Bowie on 5/4 after starting the season with High-A Aberdeen. // Made four appearances with the IronBirds, going 1-0 while allowing four earned runs in 12 innings of work, while three earned runs were limited to just one outing. Also struck out 12 batters and walked one. // In 2021, made most of his appearances with Lov-A Delmarva, but missed most of June with injury before a short rehab stint in the Florida Complex League. // With Delmarva in 2021, he went 4-1 with a 4.37 EFA, striking out 34 and only walking nine in 45.1 innings. // Spent four seasons pitching at Oklahoma State University but missed most two seasons due to Tommy John Surgery. // Brother Jake was drafted by the Chicago White Sox, and most recently played in the Toronto organization, appeared with New Hampshire in 2022. Had signed to play with Atlanta in 2023, but elected retirement.

NOLA	N H	IOFE	M	ΔΝ						• •		8/9/1997
		st Five G			*CE)		IV	ILB	KULE 5		With BO	2021 (SEA)
Date	Dec	IP(Pit)	R/ER			(/BB	IR/	\$	Spli			K/BB
8-30 @ ERI	W	2.0(27)	0/0	1/0		3/0	0/0		Hom			3.5
9-4 @ ERI	ND	1.0(14)	0/0	1/0		1/0	0/0		Awa			2.6
9-7 v RIC	L	1.0(38)	6/4	6/		1/0	0/0		VLH			1.8
9-10 v RIC	ND	1.0(13)	0/0	1/0		0/0	0/0		vRH			6.5
9-16 @ AKR	ND*	1.0(23)	0/0	0/0		0/2	0/0		RIS			1
0 10 (0) / 1111		1.0(20)	0/0		Career				1.00			
Yr	W-L	Sv/O/H	ERA	GP/S		IP	K/B	В	R/EF	R H/HF	WHIP	HBP/WP
2018	2-3	4/5/3	2.16	21/0		25.0	23/		10/6			4/5
2019	0-1	4/4/0	1.08	9/0		8.1	7/4		2/1	4/0	0.96	0/0
2021	1-2	6/7/2	3.53	37/2		51.0	55/1		21/2			2/2
2022	2-2	0/2/1	3.62	20/0		27.1	25/		15/1	1 28/1		3/1
Career	5-8	14/18/6	/50 1	11.2	110/	35	48/3	8 92/3	1.14	9/8		
					Hig	hs						
	IP	H		R	ER	H	IR		K	BB	Pit	Stk
Season	2.0(7			6(1x)	4(1x)		1x)		(1x)	2(3x)	38(1x)	24(1x)
Jeason	8-30			9-7	9-7		9-7		-20	9-16	9-7	9-7
Career	3.0(1			6(1x)	5(1x)		3x)		(1x)	2(7x)	41(1x)	29(1x)
Career	9-15-			9-7-22	9-8-21	9-1	7-22	9-1	5-21	9-16-22	8-17-21	8-17-21
		Scorele	ss Stre	eaks							Stats	
Active									Str%	GB/FB	LD%	HR/FB
Longest								8.	.9%	3.4	16.5%	0.1
					Quick	Hit:						

Has missed 191 games between two seasons of injury. I Pitched for Scottsdale in the 2022 Arizona Fall League. Allowed 5 ER in 12.1 IP, with 17 strikeouts compared to just 2 walks. // Missed 71 games on the Injured List stirt that began on May 31st. Activated on 8/23, finishing the season with scoreless performances in 5 of his final 6 outings, despite allowing 6 runs (4 ER) in an inning to Richmond on 97. Did not throw more than 10 innings in a month (May) all season. // Selected as the first overall pick in the Minor League portion of the Rule 5 draft in December 2021. // In 2021, appeared in 13 games for High-A Everett, and 24 games for Low-A Modesto. // His 37 appearances were the sixth-most in the Seattle organization, while his 25 games finished were the most in the system. // Only made nine appearances in 2019 before being shut down at the end of April and requiring Tommy John surgery. // Initially drafted by Seattle in the 5th round of the 2018 draft out of Texas A&M University. // Played two seasons at Hutchison Valley CC prior to transferring to Texas A&M. by Seattle in the 5th round of the 2010 CC prior to transferring to Texas A&M.

CONNER LOEPRICH

TRADE - 2020 (PIT) Last Five Games (^GS / *G ec IP(Pit) R/ER H/HR D* 1.0(17) 0/0 1/0 H 2.0(35) 1/1 3/0 V* 1.0(14) 0/0 0/0 V* 2.0(37) 0/0 1/0 Splits (With BOW) La: Date Dec 9-1 @ ERI ND* 9-7 v RIC H 9-10 v RIC W* 9-14 @ AVD K/BB K/BB IR/S Split BAA HR 2/0 2/0 0/1 0/0 0/0 0/0 .273 2.4 3.3 2.5 Home 3 Away vLHP .256 9-14 @ AKR 9-18 @ AKR 0/0 1/02/1VRHF 258 3.1 ND 4/0 3/0 0/0 RISP 2.6 Career Stats GP/S/F IP Sv/O/H ERA K/BB R/ER H/HR WHIP HBP/WP W-L 7/7/1 1/2/6 0/0/0 2.83 3.94 5.63 1.12 1.43 1.38 2018 1-4 22/0/16 28.2 31/14 12/918/1 1/22019 2021 5-4 2-5 33/8/7 14/12/1 96.0 56.0 95/25 57/16 51/42 35/35 112/6 61/11 5/10 1/9 4.50 36/36 1.39 2022 6/6/4 32/3/13 72.0 77/27 73/10 0/10 Caree 11-14 14/15/11 4.35 101/23/37 260/82 134/122 1.37 264/28 7/31 Highs R HR BB Stk Н Pit ER 6(2x) 5-26 7(1x) 3(1x) 4-12 3(1x) 6(1x) 3(2x) 6-23 6-16 10(1x) 4(1x) 40(1x) 5-19 62(1x) 6-12 5-26 6.0(3x) 11(1x) 8-27-19 8-6-19 4.0(3x) 6(1x) 6(2x) 65(1x) Season 5-26 7(1x) 5-19 91(1x) Career 8-6-19 7-oreless Stre <u>7-16-21</u> treaks 7-16-21 4-12-22 <u>7-5-19</u> 8-28-21 9-15-21 Adv. Stats <u>8-27-19</u> Active SwStr% GB/FB LD% HR/FB 14.2% Longest 1.1 0.1

R/R | 6'3" | 215 LBS | 9/13/1997

Quick Hit: Quick Hit: Led the Baysox in saves last season while ranking 5th in the Orioles' system. Also had the 4th-most strikeouts and innings in Bowie. // Second pitch thrown in his Double-A career was a solo HR. Loeprich would go on to allow a career-high three home runs to the Rumble Ponies in a 9-4 Bowie loss on 4/12. Pitched four, one-hit, shutout innings to pick up the save against Harribsurg on 6/7. After pitching to a 10.61 ERA in April and May, rebounded with a 1.71 ERA through the month of August. Pitched to a 0.90 ERA in 201P during day games, as opposed to a 5.88 ERA in 52.1P during night games. (J In 2021, made 11 appearances for High-A bedreden, and three for FCL Orioles. // Made six appearances (four starts) with the Mesa Solar Sox in the Arizona Fall League in 2021. 2-11 8.38 ERA / 15 K / 18 BB / 19.11P./1 Traded to Baitimore on September 20, 2020 from Pitsburgt in exchange for cash and International bonus pool capacity. // Tom meniscus in his left knee kept him from making his start in 2021 tunel (J Return to High-A after recovering from his torm meniscus was tough, allowed in 7 earned runs over eight innings, including five home runs. Allowed only 18 earned runs over his following 38 innings to complete the season. // After initially being drafted as a reliever, began the transition into more starting roles in May 2019. Made 33 appearances out of the bullpen before of California // Only a part-time starter at Saint Mary's. made 11 starts in 38 career appearances. Played with 2021 NL Cy Young Award Winner Corbin Burnes during his freshman season at Saint Mary's. appear Mary's.

EASTO)N	LUC	AS					L/L	6'4" 1		9/23/1996 2019 (MIA)
	La	ist Five G	ames	(^GS / *	*GF)		1		Splits (V	Vith BO	W)
Date	Dec	IP(Pit)	R/ER			3B IR	/S	Split		HR	K/BB
9-2 @ ERI	ND	1.0(26)	0/0	2/0) 1/	/1 0/	0	Home	.236	3	2.4
9-4 @ ERI	ND	0.2(24)	3/3	4/0				Away		3	2.8
9-9 v RIC	ND	2.0(27)	1/1	1/0) 3/	0 0/	0	VLHP	.203	0	2.6
9-14 @ AKR	W	3.0(45)	1/1	3/1				VRHF		6	2.6
9-17 @ AKR	L*	2.0(29)	2/2	2/0			0	RISP	.283	4	2
					Career S						
Yr	W-L	Sv/O/H	ERA	GP/S				R/ER		WHIP	
2019	1-2	0/0/1	3.63	13/9				14/14		1.10	2/1
2021	3-1	1/2/1	3.96	27/0				19/17		1.24	3/2
2022	3-1	1/3/5	4.76	32/0			25	32/30		1.32	3/4
Career	7-4	2/5/7	4.22	72/9/	17 13	0.0 156	6/47	65/61	114/14	1.24	8/7
					High	S					
	IP	H		R	ER	HR		K	BB	Pit	Stk
Season	3.0(3			5(1x)	5(1x)	1(6x)		2x)	2(7x)	54(1x)	32(2x)
Season	9-1			6-19	6-19	9-14		-19	8-23	5-12	9-14
Career	4.0(1			6(1x)	6(1x)	2(1x)			2(12x)	55(1x)	39(1x)
Career	8-2-			<u>-18-19</u>	8-18-19	8-18-19	8-7	7-19 8	3-23-22	8-7-19	8-7-19
		Scorele	ess Stre	eaks					Adv. S		
Active									GB/FB	LD%	HR/FB
Longest							12	.4%	1.0	26.2%	0.1
-					Ouick F	-lit-					

Quick Hit: Conceded 4 ER in 11 IP for Scottsdale in the 2022 Arizona Fall League – striking out 14 and walking 7. // Tied for the second-most appearances for the Baysox and the seventh-most through the Oricles' system in 2022. Held left-handed hitters to a 203 average. // Allowed 20 ER over 20 IP in May and June, before not allowing a run in 10 IP during the month of July. Ended an up-and-down 2022 season on a sour note, allowing 7 ER across his final 8.2. IP through the month of September. // 27 appearances for Aberdeen in 2021 was one shy of tyng the team high. // Second season in the Orioles organization after being traded from Miami in exchange for 28 Jonathan Villar in December of 2019, who has now been a part of eight organizations, and is currently a FA. // Initially drafted in the 14th round of the 2019 draft by Miami out of Pepperdine. Threw a complete game on 3/23/19 against Gonzaga. // Oldest of seven children.

CHAY	CE I	МСС) ER	RMC)TT				L/	rR 6′3″		8/22/1998 2022 (HOU)
	La	st Five G	ames	(^GS /	*GF)					Splits (With BO	N)
Date	Dec	IP(Pit)	R/EF			BB	IR/	S	Spli			K/BB
8-23 v ALT	L^	4.1(89)	6/6	5/2		/4	0/0)	Hom		5	1.6
8-28 v ALT	ND^	5.0(75)	1/1	1/0		/2	0/0		Awa			2.4
9-3 @ ERI	W^	5.0(78)	1/1	3/1		/2	0/0		VLH		3	3.8
9-9 v RIC	ND [^]	4.2(93)	1/1	1/0		/3	0/0		VRH		4	1.1
9-15 @ AKR	ND [^]	4.0(88)	1/1	3/1)	RIS		2	2.6		
					Career	State	;					
Yr	W-L	Sv/O/H	ERA	GP/S	S/F	Р	K/B	В	R/EI	R H/HR	WHIP	HBP/WP
2021	0-0	0/0/0	2.95	7/4/	0 2	1.1	40/1	11	8/7	12/3	1.08	0/2
2022	7-3	0/1/0	5.56			3.2	160/	64	68/6			5/15
Career	7-3	0/1/0	5.11	34/2		5.0	200/	75	76/7	1 89/20		5/17
					High							
	IP	H		R	ER		HR		K	BB	Pit	Stk
Season	6.0(2	x) 7(1	X)	8(1x)	8(1x)	3	(1x)	10)(1x)	6(1x)	93(1x)	58(1x)
Season	6-7	′´4-2		8-17	8-17		-17	6	3 ` -7 ´	8-17	9 ` 9 ´	6-7 ´
Career	6.0(2	x) 7(1	x)	8(1x)	8(1x)	3	(1x)	10)(1x)	6(1x)	93(1x)	58(1x)
Career	6-7-2		-22 8	-17-22	8-17-22	8-1	ì7-22		7-22	8-17-22	9-9-22	6-7-22
		Scorele	ess Str	eaks						Adv.	Stats	
Active								Sw	/Str%	GB/FB	LD%	HR/FB
Longest								17	7.1%	1.0	25.8%	0.3
					Quick	Hit:						

Quick Hit: Ranked as the 19th overall prospect in the Orioles' system, per MLB Pipeline, entering the 2023 season. // Pitched to a 6.08 ERA in Bowie across 6 starts and 26.2 innings last season. Held opponents to a .179 average but struggled with 20 walks and 7 home runs given up in a Baysox uniform. Made his Double-A debut for Bowie on 8/17 after making two brief appearances with High-A - his first two in the Orioles system. Surrendered 14 earned runs in his first two starts (8 H) for Bowie, before finishing the season by allowing 4 ER in his final 4 starts (18.2 IP). // Acquired by the Orioles this past July as a part of the Trey Mancini trade. Final start as an Astros farmhand was against Aberdeen, the team he would join four days later. // Played two-plus seasons at Ball State. Originally drafted by the Houston Astros in the 4th round of the 2021 draft. Struck out 199 batters for Ball State in two seasons, across 139 innings. Redshirted his first season at Ball State in 2018 while recovering from Tommy John Surgery. // Comes from a long legacy of Indiana basketball. Older brother Sean, played in the NBA for the Memphis Grizzlies during the 2020-21 season, and collegiately at Butter. Morther, Kim, played at Indiana State. Grandfather, Alan Damer, was a high school basketball. Coach who won two Indiana state titles, also in the Indiana Basketball Hall of Fame. Uncles, Linc and Tige, played at Purdue and Appalachian State, respectively. Uncle Linc was head mer's basketball coach at D2 Florida Southerm and won a national championship in 2015- also coached Wisconsin-Green Bay and reached the March Madness tournament in 2016. Linc was Associate Head Coach at Ball State in 2022.

PITCHING INFORMATION

XAVIER MOORE

XAVIE	RЛ	лоо	RE								2019 (TEX)
	La	st Five G	ames	(^GS / '	GF)				Splits (With BO	N)
Date	Dec	IP(Pit)	R/ER			3B IR	/S	Split	BAÀ	HR	K/BB
8-19 v ASH	ND	0.2(16)	0/0	1/0) 2/	0 1/	1	Hom			
8-23 v WIL	ND*	1.0(14)	0/0	1/0) 1/	1 0/	0	Awa			
8-27 @ WIL	ND*	1.0(14)	0/0	0/0				VLH			
9-1 v HIC	Sv*	1.0(19)	0/0	0/0				vRHI			
9-7 @ JS	W*	1.2(34)	0/0	0/0			0	RISF	>		
_					Career S						
Yr	W-L	Sv/O/H	ERA	GP/S				R/EF			HBP/WP
2017	0-0	2/2/0	3.60	12/0				8/6	15/0		2/3
2018	0-1	0/1/0	5.30	13/0				12/1			1/4
2019	2-1	0/0/0	5.59	9/4/				13/12		1.50	1/4
2021	2-4	0/0/3	5.97	21/3				29/2			4/5
2022	2-4	10/10/1	1.36	30/0/				11/5		1.00	2/8
Career	6-10	12/13/4	4.29	85/7/			/69	73/59	9 98/11	1.35	10/24
					High						
	IP			R	ER	HR		K	BB	Pit	Stk
Season	2.1(1			3(1x)	2(1x)	1(1x)	5	(1x)	2(4x)	45(1x)	27(1x)
000000	6-5			4-13	4-13	8-5		7-3	6-5	6-5	6-5
Career	4.0(4			5(3x)	_5(2x)	_3(1x)		(1x)	_5(1x)	66(1x)	39(2x)
	5-20-			20-21	7-20-21	7-20-21	5-1	4-21	7-25-21	5-26-21	5-26-21
		Scorele	ss Stre	eaks				01.07	Adv.		
Active								Str%	GB/FB	LD%	HR/FB
Longest							1 22	.1%	0.7	10.2%	0.0
					Quick I	Hit:					

R/R | 6'2" | 175 LBS | 1/7/1999

ERA and BAA was lowest, and 15.82 K/9 was highest through Orloles' system among players with at least 30 innings in 2022. Had the second-most saves across the Orloles' system. // Was a part of a combined no-hitter with Daniel Lloyd and Peter Van Loon on 6/18/2022 where he contributed a scoreless ninth inning. Did not allow an earned run in 16 of final 17 appearances (18.1 innings) in 2022, after recording two shutout innings and a save in postseason action for first-half champion High-A Aberdeen. Named SAL 2022 Postseason All-Star. // Began 2021 vitik Single-A Delmarva, posting a 2.89 ERA through 18.2 innings, before promotion to Aberdeen on 6/25/2021. Allowed 19 earned runs in as many innings for the IronBirds. // Pitched to a 5.59 ERA through 19.1 innings in 2019 for the GCL Orloles. // Acquired by the Orioles in March of 2019 from the Minnesota Twins for international signing borus slot money. Never appeared for Twins organization but pitched in 25 games in the Texas Rangers organization across the Arizona Complex League and Single-A short season Spokane after being selected by Texas in the 16th round in the 2017 draft.

LAKLU	13	ΙΑΥΙ	EKA	•		Draf	T - 5TI	H ROUND	202	ι (Univ o	F TEXAS-	Arlington)
	La	st Five G	ames	^GS /	*GF)					Splits (V	Vith BO	N)
Date	Dec	IP(Pit)	R/ER	H/H	R′K	/BB	IR/	S S	plit	BAÀ	HR	΄ K/BΒ
6-19 @ JS	ND [^]	2.0(46)	5/5	6/0) 4	4/1	0/0) H	ome			
7-10 @ BRK	ND^	2.1(41)	0/0	0/0)	5/2	0/0) A	wav			
7-17 v JS	L^	1.2(51)	1/1	2/1		2/2	0/0) vi	-HÝ			
7-24 @ GVL	ND^	3.0(51)	1/1	3/0) 4	4/2	0/0) vF	RHP			
7-31 @ ASH	ND [^]	2.1(56)	4/4	2/1		3/5	0/0	R	ISP			
					Career	Stats	5					
Yr	W-L	Sv/O/H	ERA	GP/S		IP	K/B	B R	/ER	H/HR	WHIP	HBP/WP
2021	0-0	0/0/0	2.25	6/3/	0 1	2.0	13/	12 🕄	3/3	4/0	1.33	0/3
2022	3-3	0/0/0	4.40			7.1	81/3	34 28	3/28	43/8	1.34	2/2
Career	3-3	0/0/0	4.02	22/1	9/0 6	9.1	94/4	46 3 [.]	1/31	47/8	1.34	2/5
					Hig	าร						
	IP	Н		R	ER		HR	K		BB	Pit	Stk
Season	6.0(1	Ix) 6(3	x) 7	7(1x)	7(1x)	2	(2x)	10(1x)	5(2x)	87(1x)	53(2x)
Season	6-8	3´ 6-1	9	6-1´	6-1´		ŝ-1´	6-14	,	7-31	6`-8 ′	6-8
Corres	6.0(1	Ix) 6(3	x) 7	7(1x)	7(1x)	2	(2x)	10(1x)	6(1x)	87(1x)	53(2x)
Career	6-8-2	22 6-19	-22 6	-1-22	6-1-22	6-	1-22	6-14-2	29	9-3-21	6-8-22	6-8-22
		Scorele	ss Stre				Adv. S	Stats				
Active								SwStr	% (GB/FB	LD%	HR/FB
Longest								15.6%	6 0	1.0	20.5%	0.2

Ninth most starts in the Orioles' system in 2022. // Had a stellar month of May, where he pitched to a 0.49 ERA and held opponents to a .098 average - was named South Atlantic League Pitcher of the Month. Struggled in the two months afterward, moving on-and-off the 7-day injured list while posting a 6.57 ERA through June and July, before being placed on the injured list for the remainder of the season on August 4. Control issues also resurfaced in June in July with twice as many walks in each month as the had in April of May. // Pitched two seasons Texas-Artington, where he set a single-season program record for strikeouts as a junior in 2021 with 117. Also pitched nine no-hit innings as part of an 11-inning combined no-hitter against Little Rock on May 1. // Transferred to UT-Artington from Weatherford College in 2020, after pitching at Weatherford for two seasons.

K/BB

1/1

IR/S

0/0 0/0 0/0

Quick Hit:

PETER VAN LOON Last Five Games (^GS / *GF ec IP(Pit) R/ER H/HR

Dec IP(Pit) ND^A 4.0(50)

Ŵ^

4.0(75) 5.0(72)

Date 8-13 @ HV 8-20 v ASH 8-26 @ WIL

CADIOS TAVEDA

R/R | 6'5" | 210 LBS | 2/18/1999 DRAFT - 16TH ROUND 2021 (UC IRVINE) Splits (With BOW) BAA HR

0.85

1.26

1.21

Pit

87(1x) 9-1

87(1x) 9-1-22

LD%

16.0%

-22

K/BB

0/1

7/2 7/3

Stk

55(1x) 6-30

55(1x) 6-30-22

HR/FB

0.1

Split

Home

Away vLHP

R/R | 6'1" | 195 LBS | 10/6/1998

HOUS	ТО	N RC)TF	1			D				3/9/1998 (IISSISSIPPI)
	La	st Five G	ames	(^GS / 1	GF)				Splits ()	Vith BOV	V)
Date	Dec	IP(Pit)	R/ER	H/H	R ′ K/I	3B I	R/S	Split	BAÀ	HR	K/BB
8-16 @ ASH	L^	4.0(66)	5/5	6/1	5/	1	0/0	Hom	е		
8-21 v ASH	ND^	4.0(51)	1/1	3/0) 3/	0	0/0	Away	/		
8-27 @ WIL	W	4.0(74)	1/1	4/0) 4/	3	0/0	VLHÉ	0		
9-3 v HIC	L^	4.0(75)	3/3	3/0) 4/	3	0/0	VRH	>		
9-9 @ JS	W	2.0(47)	0/0	0/0) 5/	2	0/0	RISF	0		
					Career S						
Yr	W-L	Sv/O/H	ERA	GP/S			(/BB	R/EF			HBP/WP
2019	4-0	0/0/1	1.42	10/4			9/13	5/5	19/1	1.01	0/0
2021	8-4	2/2/0	4.54	23/10			7/31	48/4		1.23	4/7
2022	10-5	0/0/0	4.49	26/10			08/42	53/50			4/5
Career	22-9	2/2/1	4.05	59/30			24/86	106/9	6 181/19	9 1.25	8/12
					Highs						
	IP	H		R	ER	HR		K	BB	Pit	Stk
Season	5.2(1			6(3x)	6(3x)	2(2x		3(1x)	3(6x)	86(1x)	54(1x)
Ocason	5-1			6-21	6-21	6-21		6-15	9-3	5-17	5-17
Career	5.2(1			6(4x)	6(4x)	2(3x		3(1x)	4(2x)	86(1x)	54(1x)
Garcer	5-11-			21-22	6-21-22	6-21-2	<u>22 6-</u>	15-22	<u>8-19-19</u>	5-17-22	5-17-22
		Scorele	ss Stre	eaks					Adv. S		
Active								wStr%	GB/FB	LD%	HR/FB
Longest							1	2.4%	1.0	19.0%	0.1
					Quick I	Hit:					

One of five Orioles' minor league arms to throw over 80 innings each of the past two seasons. // Fifth most innings, eighth most strikeouts and second most wins across the Orioles' system in 2022. // Struck out a career-high eight in four shutout, one-hit innings against Jersey Shore on June 15. Allowed only one earned run across his last 20.2 innings of the season, including four scoreless innings across two postseason outings. // Also spent 2019 in Aberdeen when it was the Single-A short season affiliate of the Orioles, before spending 2020 in Single-A Delmarva. // Pitched in both a starting and relief role for three seasons at 06 Miss after growing up and attending high school in Oxford. Named a Freshman All-American in 2017, with a staff low 1.57 ERA. // Had a 20-strikeout complete game for Elmira in the Perfect Game Collegiate Baseball League in the summer of 2017

KADE	_							D		12TH RD 2	2019 (WES	9/17/1997 T Virginia)
	La	st Five G	ames	(^GS / [:]	*GF)					Splits (With BOV	N)
Date	Dec	IP(Pit)	R/ER	` H/H	R ′K/	BB	IR/S	s	Spli	t BAÀ	HR	K/BB
8-24 v WIL	ND*	1.0(20)	0/0	0/0) 3	/1	0/0)	Hom	е		
8-27 @ WIL	ND	1.0(22)	0/0	2/0) 1	/0	0/0)	Awa	v		
9-1 v HIC	н	1.0(18)	1/0	1/0) 1	/0	0/0		VLH	5		
9-4 v HIC	Sv*	1.0(25)	1/0	2/0) 1	/0	0/0)	vRH	Р		
9-10 @ JS	ND*	1.0(16)	1/1	1/1	2	/0	0/0		RISE	2		
					Career S	Stats						
Yr	W-L	Sv/O/H	ERA	GP/S	6/F I	P	K/B	В	R/EF	R H/HF	WHIP	HBP/WP
2019	2-0	3/3/1	0.00	13/1/	11 17	7.0	19/	7	1/0	11/0	1.06	0/3
2021	0-3	1/3/4	8.05	21/1	/4 38	3.0	45/1	15	34/3	4 47/6	1.63	2/6
2022	2-1	1/1/2	1.06	13/1	/7 17	7.0	24/	6	6/2	10/2	0.94	1/1
					High	s						
	IP	Н		R	ER		IR		K	BB	Pit	Stk
Season	2.0(4	x) 2(3	x) '	1(6x)	1(2x)	1(2x)	4(1x)	3(1x)	38(1x)	24(1x)
Season	8-1			9 ` 10	9 ` 10		-10		-8	4-15	4-15	5-8
Career	3.0(2	2x) 8(1	x) (6(1x)	6(1x)	2((1x)	5(1x)	3(3x)	57(1x)	41(1x)
Career	7-6-2	21 7-16	-21 7·	-16-21	7-16-21		8-21	7-1	6-21	4-15-22	7-16-21	7-16-21
		Scorele	ss Stre	eaks						Adv.	Stats	
Active								Sw:	Str%	GB/FB	LD%	HR/FB
Longest								14	.7%	2.7	21.2%	0.3
					Quick	Hit						

2023 Spring Training NRI – Allowed an earmed run with four walks and two strikeouts in two-thirds of an inning against Detroit on 2/26. // Limited to 17 regular season innings in 2022 due to injury. Placed on the IL on 5/21 after eight innings and just one earmed run allowed to start the season for High-A Aberdeen. Sent on a rehab assignment on 8/12 to the FCL Orioles, before being sent back to Aberdeen four days later. Plitched 11 innings to close out the season for the IronBirds, including four innings of postseason action, which ended with him allowing three earmed runs in the seventh inning of game three in the South Atlantic League Championship Series – a game the IronBirds would lose 4-0. // Saw 2021 season end in late August, also due to injury in Aberdeen. His ERA and BAA were both a team worst for any picher with at least 20 innings. // Piched for the IronBirds in 2019 as the A-SS Birliafe for the Orioles in 2019. // Played three seasons for West Virginia – two as a full-time starter. His 36 career starts are eighth in school history. in school history

6/2 4/3 5/4 Ŵ 9-1 v HIC 5.0(87 2/2 1/00/0VRHF 9-8 @ JS 4/1 5/0 Career Stats GP/S/F IP 6/2/0 13.0 4.0(67 2/1 0/0 RISP Sv/O/H ERA K/BB R/ER H/HR WHIP HBP/WP W-L 2021 0-1 0/1/13.46 16/05/511/13.25 3.28 2022 11-4 0/0/0 24/14/3 88.2 97/32 37/32 80/7 0/1/1 101.2 113/32 Career 11-5 30/16/3 91/8 42/37 Highs IP н R FR HR BB K $\begin{array}{cccc} 1F & T \\ 6.0(1x) & 6(2x) \\ 6-30 & 7-31 \\ 6.0(1x) & 6(2x) \\ 6-20 & 7-21 & 22 \end{array}$ 5(1x) 7-13 5(1x) 4(1x) 7-13 2(2x) 7-24 8(1x) 5-19 4(1x) 9-1 Season 8(1x) 4(1x)2(2x)4(1x)Career 6-30-22 Sc 9-1-22 5-Adv. Stats 2 7-13-Streaks 7-31-22 7-13-22 7-24-22 5-19-22 SwStr% Active Longest 14.0% 1.0 Quick Hit:

1/1

2/2 1/0

3/0

4/0

2/0

Quick Hit: Most wins and tenth most innings across Orioles' system in 2022. // Pitched to a 0.96 ERA in the month of June, allowing just three rune across 28 innings, while striking out 32 compared to just 10 walks. Also held opponents to .188 average in the month of June. Was a part of a combined no-hitter with Daniel Loyd and Xavier Moore on June 18, where he started and contributed five scoreless frames. Went four or more scoreless innings, including going four scoreless frames in the South Atlantic League Championship Series, // Pitched two seasons at UC Irvine, where he posted a 4.03 career ERA in 19 appearances (18 stars) across for innings, including going after spending two seasons at Ohlone College, pitching 26 games (22 starts) with an ERA of 2.19, striking out 133 batters and walking just 33 in 119 innings. // Pitched two leason in San Ramon and entered college with a mid-80s fastball before truly developing his game at Ohlone. // Oldest of six siblings.

BOWIE BAYSOX GAME NOTES

BATTING INFORMATION

QUALIFIED BATTING LEADERS (2022)

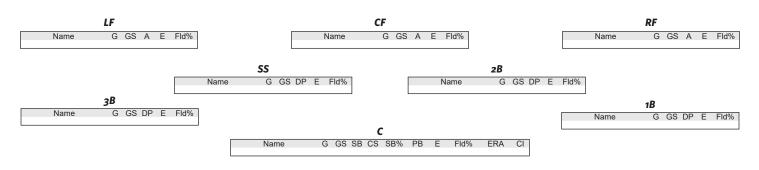
Player	AVG	Player	HR	Player	RBI	Player	SB	Player	OPS
Joey Ortiz	.269	Connor Norby	17	Joey Ortiz	71	Adam Hall	16	Hudson Haskin	.822
Hudson Haskin	.264	Andrew Daschbach	15	Hudson Haskin	56	Gunnar Henderson	12	Joey Ortiz	.792
Cesar Prieto	.255	Hudson Haskin	15	Andrew Daschbach	46	Connor Norby	10	Andrew Daschbach	.690
Andrew Daschbach	.191	Joey Ortiz	15	Connor Norby	46	Maverick Handley	6	Cesar Prieto	.644
		Maverick Handley	11	Maverick Handley	45	Hudson Haskin	5		
Player	2B	Player	3B	Player	XBH	Player	K	Player	BB
Joey Ortiz	28	Joey Ortiz	4	Joey Ortiz	47	Andrew Daschbach	165	Andrew Daschbach	55
Hudson Haskin	23	Hudson Haskin	3	Hudson Haskin	41	Zach Watson	123	Hudson Haskin	43
Cesar Prieto	22	Gunnar Henderson	3	Connor Norby	33	Hudson Haskin	101	Gunnar Henderson	41
Cody Roberts	16	Zach Watson	3	Andrew Daschbach	26	J.D. Mundy	85	Joey Ortiz	41
J.D. Mundy	15	Connor Norby	2	Cesar Prieto	26	Joey Ortiz	81	Colton Cowser	36

GAMES BY LINEUP POSITION (OPS)

MULTI-HIT G MULTI-RBI G HOME RUN TRACKER

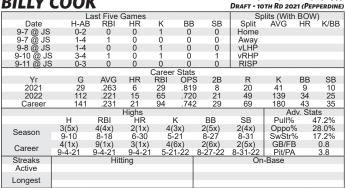
Player	1st	2nd	3rd	4th	5th	6th	7th	8th	9th	2	3	4+	TOT	2	3	4+ TOT	Solo 2R	3R	GS T	OT G	GA Ti	e L	.ast
Totals																							

FIELDING STATISTICS



BATTING INFORMATION

BILLY COOK



R/R | 6'1" | 200 LBS | 1/7/1999

Quick Hit

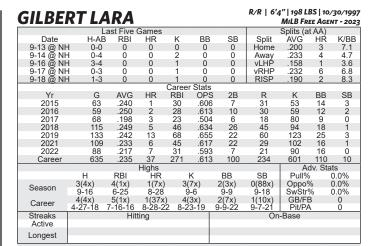
Quick Hit: Quick Hit: Finished with the second-most triples, fourth-most stolen bases, and sixth most strikeouts across the Orioles' system in 2022. Also finished with the seventh-most extra-base hits, eighth-most home runs and RBI, and ninth-most doubles, all with the seventh-most extra-base hits, eighth-most home runs and RBI, and ninth-most doubles, all with the seventh-most extra-base hits, eighth-most home runs and RBI, and ninth-most doubles, all with the sevent runs, 21 RBI, seven stolen bases, and a 977 OPS. // Hit 253 (5-for-19) with a double, four RBI and three stolen bases in postseason action with High-AAberdeen. // Began 2021 Batted 258 for the Shorebirds across 22 games with six home runs, 25 RBI and seven steals. Had a historic three home run, nine RBI performance, which included two grand stams, for the Shorebirds on September 4, 2021, against the Carolina Mudcats. // Regular starter all four years at Pepperdine, where he finished ninth in program history with 26 home runs, including a conference-leading 17 as a senior in 2021. Had a three-home run performance on May 22 against BYU.

SHAYI	NE FC	DNT	ANA		D	RAFT - 23	L/L RD ROUND			/21/1997 IVERSITY)
	L	ast Five	Games				Sp	lits (Witl	n BOW	/)
Date	H-AE	B RBI	HR	K	BB	SB	Split	AÙG	HR	K/BB
2022-7-28 v A		0	0	0	1	0	Home	.259	5	1.9
2022-7-29 v A		0	0	2	1	0	Away	.308	2	1.5
2022-7-30 v A		0	0	1	0	0	VLHP	.269	1	1.5
2022-7-31 v A		0	0	1	1	0	VRHP	.280	6	1.8
4-1 @ DUF	R 0-3	0	0	1	1	0	RISP	.324	3	1.5
_					r Stats					
Yr	G	AVG	HR	RBI	OPS		R	K	BB	SB
2019	51	.275	2	19	.780		34	33	21	15
2021	96	.227	8	37	.717		54	99	53	6
2022	72	.247	10	39	.783		42	81	39	5
2023	1	.000	0	0	.400		1	1	1	0
Career	220	.244	20	95	.752	2 31	131	214	114	26
			Highs						dv. Sta	
	Н	RBI	HR		K	BB	SB	Pull%		13.7%
Season	3(4x)	5(1x)	2(1x)		(3x)	3(1x)	1(5x)	Oppo		31.8%
Season	7-2	7-2	7-2		-24	4-27	7-26	SwStr		10.2%
Career	4(1x)	5(1x)	2(1x)		12x)	3(3x)	2(3x)	GB/FI		1.4
	6-6-21	7-2-22	7-2-22	7-2	24-22	<u>4-27-22</u>	5-15-21	Pit/P/	۹	4
Streaks		Hi	tting				On	-Base		
Active										
Longest										
				Quic	k Hit:					

Quick Hit: Made 2023 season debut on 4/1 for Triple-A Norfolk before joining Bowie. // Played for RA12 in the 2022-23 Puerto Rican Winter League. Hit .222 in 148 games. // Played between four different levels in 2022, starting in Bowie for the first two months of the season, where he hit .294 with four home runs, before missing 45 games on the IL after fracturing his wrist making a leaping catch in center field. Had a successful rehab stirt from late June to early July between the FCL Orioles and High-A Aberdeen, then rejoined Bowie for 14 games before being promoted to Norfolk at the beginning of August. Paturned to the injured list on 8/30 through the remainder of the season for the Tides. In total, hit .278 with an .898 OPS and a 16% walk rate in 43 games for the Baysox, with seven home runs and 27 runs batted in through 2022. // 6 triples in 2021 were tied for the most in the Orioles organization. Began 2021 with 76 games in Aberdeen before promotion to Dowie on 8/10. Hit Just .158 in 20 games for the Baysox, but three of his nine hits were home runs. // Sported an .857 OPS in home games, but just a.582 mark in road games. // Played 17 games for Low-A Delimarva in 2019, as well as 19 games for Short-Season Aberdeen, and 15 games for the GCL Orioles. // Began collegiate career at Kean University as a freshman, before joining County College of Morris his sophomore year, and spending his final two years at Lynn University.

HESTO)N KJ	ERS	TAD)		Draf	L/R 6' T - 1ST RD 2	3″ 205 L 020, #2 0		
	L	ast Five	Games				Sp	lits (With	BOW	/)
Date	H-AB	RBI	HR	Κ	BB	SB	Split	AÙG	HR	K/BB
9-7 @ JS	0-3	0	0	0	0	0	Home			
9-7 @ JS	1-4	0	0	2	0	0	Away			
9-8 @ JS	3-4	0	0	0	0	0	VLHÝ			
9-10 @ JS	1-5	0	0	3	0	0	VRHP			
9-11 @ JS	2-3	2	1	0	1	0	RISP			
			(Career	r Stats					
Yr	G	AVG	HR	RBI	OPS		R	K	BB	SB
2022	65	.309	5	37	.851		45	64	29	1
Career	65	.309	5	37	.851	1 17	45	64	29	1
			Highs					Ad	v. Sta	ts
	н	RBI	тнк		K	BB	SB	Pull%		10.4%
Season	3(5x)	3(2x)	1(5x)	4(1x)	2(5x)	1(1x)	Oppo%		36.1%
Season	9-8	7-6	9-11	7-	-28	8-17	8-19	SwStr%		1.2%
Career	3(5x)	3(2x)	1(5x)	4(1x)	2(5x)	1(1x)	GB/FB		1.8
Career	9-8-22	7-6-22	9-11-22	7-2	8-22	8-17-22	8-19-22	Pit/PA		3.9
Streaks		Hit	ting				On	-Base		
Active			-							
Longest										
Longest										
				Quick	k Hit:					

Quick Hit: Enters 2023 as the No. 6 overall prospect in the Orioles' system, and the 80th overall prospect in baseball, per MLB.com // Went 12-for-27 (.444 BA) for the Orioles in Spring Training, including hitting two home runs in his spring training debut, finishing with a team-high three. // 2022 Arizona Fall League MVP, where he slashed .357/.385/.622 with five home runs, nine doubles and 17 RBI through 22 games for Scottsdale. // Was named an Organization AII-Star for the Orioles after a successful 2022 campaign between Single-A Delmarva and High-A Aberdeen. Missed the first two months of 2022 with a hamstring niury sustained in Spring Training. Upon activation on 6/10, hit. 463 with a 1.201 OPS and 17 RBI for Delmarva in 22 games, before being promoted to Aberdeen on 7/13. Struggled to maintain torrid offensive pace with the IronBifds but finished the regular season going 9-for-31 with four extra base hits before going 6-for-23 with six RBI in six postseason contests. // Did not participate in game action each of his first two seasons with the organization, due to myocarditis. Did not make professional debut until two years and one day after his draft selection. // Selected second overall by the Orioles in 2020 out of Arkanass. Was a three-year starter for the Razorbacks, finishing with a career. 343 BA, 421 OBP, 129 RBI and 37 HR (7th in school history). Honors in college include 2x AII-SEC Second Team (2018, 2019), 2x Golden Spikes Watch List (2019, 2020), Preseason First Team AII-American (2020), Freshman AII-American and SEC Freshman of the Year (2018). Made College World Series twice with Razorbacks, including the Finals in 2018. // Selected in the 36th round of the 2017 MLB Draft by Seattle prior to deciding to play at Arkansas.



Quick Hit:

Quick Hit: Signed by the Orioles in February as a minor league free agent after he elected to enter free agency from the Nationals' organization in November. // In total across two seasons for Double-A Harrisburg: 151 GP, 232 BA, 11 home runs, 24 doubles, 63 runs batted in, 140 strikeouts, 25 walks, one stolen base. //.258 BA lifetime vs Bowie // Had a season-high 9-game on-base streak between 6/19/22 and 7/2/22 for Double-A Harrisburg. // Started 2021 in High-A Wilmington. Hit. 220 in 39 games before initial promotion to Double-A harrisburg. // Started 2021 in High-A Wilmington. Hit. 220 in 39 games before initial promotion to Double-A harrisburg. // Started 2021 in High-A Wilmington. Hit. 220 in 39 games before initial promotion to Double-A, where he hit. 252 in 63 games with four home runs and a career-high 17 doubles. Promoted on 9/21/21 to Triple-A Rochester for seven games, where he went 3-for-23 with his first career Triple-A home run. // Split 2019 with 83 games in Single-A full season Haggerstown, hitting. 248 with a career-best nine home runs and 49 RBI in 52 games. // Acquired by the Nationals from the Brewers' organization on 8/31/18 as a part of the Gio Gonzalez trade. // Spent all of 2018 and the majority of 2017 in Single-A full season Wisconsin, playing only one game in 2017 for Rokie-level Helena. // Spent aftrety of 2016 in Helena at the same level, hitting. 250 in 65 games. // Originally promoted to Helena on 8/27/15 from the AZL Brewers after 12 games with them, going 9-for-44. Hit .248 for Helena in 51 games that season. // Signed by Milwakee on 77/21/4 as an international free agent for a \$3.2 million signing bonus, which remains a record for Brewers international spending.

R/R 6'5'' 215 LBS 12/1 DRAFT - 4TH RD 2020 (MARJORY STONEMAN DOUG)											
	L	ast Five	Games				Sp	lits (With	BOW	/)	
Date	H-AE	3 RBI	HR	K	BB	SB	Split	AÙG	HR	K/BB	
9-14 @ AK		0	0	3	0	0	Home	.194	3	3.8	
9-15 @ AK		6	1	1	0	0	Away	.303	2	4.7	
9-16 @ AK		0	0	2	0	0	VLHP	.318	1	4	
9-17 @ AK		1	0	2	1	0	VRHP	.236	4	4.2	
9-18 @ AK	<u>R 1-4</u>	0	0	2	1	0	RISP	.270	3	3	
_					r Stats						
Yr	G	AVG	HR	RBI	OPS		R	K	BB	SB	
2021	53	.319	9	41	.981		46	40	29	11	
2022	104	.247	19	69	.782		72	114	40	5	
Career 157 .270 28 110 .847 34 118 154 69 1											
			Highs						lv. Sta		
	Н	RBI	HR		K	BB	SB	Pull%		14.4%	
Season	3(4x)	6(1x)	2(2x)		(2x)	3(1x)	1(5x)	Oppo%		32.0%	
Season	8-31	9-15	5-19		9-8	9-11	5-22	SwStr%		10.4%	
Career	3(8x)	6(1x)	2(3x)	(2x)	3(2x)	2(2x)	GB/FB		0.8		
-	8-31-22	9-15-22	5-19-22	9-8	<u>8-22</u>	9-11-22	8-6-21	Pit/PA		4	
Streaks		Hit	ting				On	-Base			
Active											
Longest											
Longoot											
				Quic	k Hit:						

Quick Hit: 5 for 18 with 3 doubles for the Oricles in 2023 Spring Training, including multiple balls with an exit velo above 109 mph – one of only two Oricles to do so on record this spring, // Enters 2023 beason as the 10th overall Oricles. In the original of the Mo. 9 third bases proceed in usabellal mer MLB Pripatine. // Frinkred 2022 lied for the third-most prome runs across the Oricles' system: along with the sight-most RBI and the eighth-most 2028 the original of the third-most in the Oricles' system. His 7 errors for Bowie were third-most on the Baysox. // Promoted to Bowie on 6/28, but only featured in three games before being put on the IL on 7/11 through AVG due to back spasms. Had a career-high 6 RBI against Akron on 9/15 – had two hits on the night, including a grand slam. // Began the season with High-A Aberdeen, Isashing .250/.236/.479 in 63 games with 13 home runs and 42 RBI. Half of his hits (32 of 64) were for extra bases. // Split time in 2021 between the FCL Oricles and Single-A Delmarva. Earned promotion to the Shorebirds on 8/17 after hitting .329 in 26 games between the FCL Oricles and Single A Delmarva. Earned promotion to Delmarva, finding his power swing with 14 XBH and 26 RBI off a .311 average. // Attended Majory Stoneman Douglas HS in Florida, the same school that three-time All-Star Anthrony Rizzo attended, in addition to Marlins starting pitcher Jesus Luzardo. Mayo was originally committed to play at the University of Florida before signing.

CONNOR PAVALONY R/R | 6'1" | 195 LBS | 10/25/1999 DRAFT - 7TH RD 2021 (TENNESSEE) Splits (With BOW) it AVG HR Last Five Games AB RBI K/BB Date 9-3 v HIC BB SE Split Home 0-1 0 0 0 Away vLHP 9-4 v HIC 2-3 1-2 0 0 9-7 @ JS 9-8 @ JS 9-10 @ JS Ō 0 C 0 VRHP 0-3 0 0 0 0 Career Stats RBI OPS G AVG HR OPS 2B BB SB R 2021 157 197 .590 4 19 23 60 3 2022 5 26 691 5 26 64 38 185 37 88 Caree 83 39 .663 Highs HR Adv. Stats 45.5% RBI SB Pull% BB 2(4x) 9-4 2(6x) 4(1x) 9-4 4(3x) 3(2x) 5-18 3(2x) 3(2x) 7-31 3(3x) 1(1x) 8-31 1(4x) 1(5x)Oppo% SwStr% 34.8% Season 9-10 1(6x) 11.3% 0.9 GB/FB Career 9-4-22 9-à-2 9-10-22 5-18-22 7-31-2 8-31-2 Pit/PA 4.1 Streaks Hitting Longest Quick Hit:

Missed a large portion of last season, after being placed on the injured list on April 7 through July 31. Struggled through most of the season but ended the regular season going 5-for-15 with two home runs in the month of September. However, was only 1-for-19 with a walk and 10 strikeouts across five postseason contests for the IronBirds. Four passed balls in 503 innings through last season. // In 2021, went 2-for-15 in five games with the FCL Orioles before promotion to Single-A Delmarva, where he hit. 1Ad across 18 contests, adding 13 RBI and two stolen bases. // Started at catcher for three seasons for Tennessee, where he hit. 260 his final season in 2021 wo stoten bases. // Started at catcher for three seasons for Tennessee, wi while dealing with a hand injury and appeared in the College World Series.

BATTING INFORMATION

CESAR PRIETO

							INTERNAT	IONAL I RE	E AGEI	11-2022
		ast Five	Games				Sp	lits (With	BOW	/)
Date	H-AE	3 RBI	HR	Κ	BB	SB	Split	AÙG	HR	K/BB
9-10 v RIC	C 1-4	0	0	2	1	0	Home	.251	1	3.7
9-11 v RIC	0-5	0	0	0	0	0	Away	.259	3	4
9-13 @ AK	R 1-3	0	0	1	1	0	VLHP	.246	2	4
9-15 @ AK		1	0	2	0	0	VRHP	.257	2	3.8
9-18 @ AK	R 1-4	1	0	1	0	0	RISP	.234	3	3.6
			0	Caree	r Stats					
Yr	G	AVG	HR	RBI	OPS	5 2B	R	K	BB	SB
2022	115	.273	11	57 .7		3 28	57	74	20	5
Career	115	.273	11	57	.718	3 28	57	74	20	5
			Highs						lv. Sta	ts
	н	RBI	HR		K	BB	SB	Pull%	4	1.6%
Season	4(2x)	5(1x)	2(1x)	2(15x)	2(1x)	1(5x)	Oppo%		32.0%
Season	6-30	6-29	4-22	9	-15	4-21	6-30	SwStr%	6	8.6%
Career	4(2x)	5(1x)	2(1x)		15x)	2(1x)	1(5x)	GB/FE		1.7
Career	6-30-22	6-29-22	4-22-22	9-1	5-22	4-21-22	6-30-22	Pit/PA		3.6
Streaks		Hit	ting				On	-Base		
Active			-							
Longest										
209001	1									

Quick Hit:

a fielding

JOHN	RHO	DES					R/R 6'0 Draft -	0" 200 L 3RD RD 2		
	L	ast Five	Games				Sp	lits (With	BOW	/)
Date	H-AE	B RBI	HR	K	BB	SB	Split	AVG	HR	K/BB
9-14 @ AKI		0	0	1	0	0	Home	.214	0	1.4
9-15 @ AKI	R 1-5	0	0	1	0	0	Away	.167	0	2.4
9-16 @ AKI		0	0	0	2	0	VLHP	.200	0	00
9-17 @ AKI	R 0-4	0	0	2	0	0	VRHP	.186	0	1.5
9-18 @ AKI	R 1-3	0	0	0	1	0	RISP	.190	0	0.6
			(Caree	r Stats	3				
Yr	G	AVG	HR	RBI	OP	S 2B	R	K	BB	SB
2021	29	.259	2	23	.70	2 4	23	19	12	6
2022	83	.237	5	44	.73	7 18	55	72	47	16
Career	112	.243	7	67	.72	8 22	78	91	59	22
			Highs					Ac	lv. Sta	its
	Н	RBI	HR		K	BB	SB	Pull%	4	43.0%
Season	4(1x)	3(4x)	1(5x)	3	(2x)	3(1x)	2(4x)	Oppo%	6 3	35.7%
Season	7-31	6-17	7-24	7	-27	5-13	7-31	SwStr%	6	8.1%
Career	4(1x)	5(1x)	1(7x)		(2x)	3(1x)	2(5x)	GB/FE	\$	0.9
Gareer	7-31-22	8-19-21	7-24-22	7-2	27-22	5-13-22	7-31-22	Pit/PA		4.1
Streaks		Hit	ting				On	-Base		
Active			0							
Longoot										
Longest										
				Quic	k Hit:					

Quick Hit: Ranked as the No. 21 overall prospect in the Orioles' system entering the 2023 season, per MLB Pipeline, // Went 17-for-90 (.189) with 9 RBI for the Baysox in 25 games to close last season. First Double-A hit was an RBI triple. // Promoted from High-A Aberdeen, ahead of August after stating. 259/394/28 in 58 games, hitting five home runs, 53 RBI, and going 16-for-16 in stolen base attempts. // Roommates with Colton Cowser at High-A Aberdeen, trillerium Palcon from Star Wars. // Spent 2021 Inter FCL sentiel keet with Low-A Delemenc, built and 29 total games following his draft. // Spent two seasons at the University of Kentucky, and slashed 224/417/548 in 69 games with 12 home runs and 55 RBI. // Was eligible for the draft after just two collegies seasons when MLB moved the 2021 Draft from June to July, allowing his birthday to come before the 8/27 cutoff point. // National Co-Freshman of the Year in 2020, where he was second in the nation with 10 doubles, in addition to hitting .426 with 19 RBI in just 17 games. // Was a catcher until he broke his back his freshman year of high school and was told he could never catch again.

RAMON RODRIGUEZ

R/R | 6'0" | 210 LBS | 10/30/1998 MILB FA - 2021

L/R | 5'9" | 175 LBS | 5/10/1999

INTERNATIONAL FREE AGENT - 2022

$\begin{array}{c c c c c c c c c c c c c c c c c c c $												
$ \begin{array}{c c c c c c c c c c c c c c c c c c c $												
9-7 @ MEM 1-3 1 0 0 0 0 0 Away 250 0 0 9-8 @ MEM 3-3 1 0 0 0 0 0 Way 250 0 0 9-10 @ MEM 0-3 0 2 0								Split				
9-8 @ MEM 3-3 1 0 <th< td=""><td></td><td></td><td>2</td><td>0</td><td></td><td></td><td></td><td></td><td></td><td></td><td></td></th<>			2	0								
9-10 MEM 0-3 0 0 2 0<	9-7 @ MEN		1			0						
9-17 @ AKR 1-4 0 <t< td=""><td>9-8 @ MEN</td><td>Л 3-3</td><td>1</td><td>0</td><td></td><td>0</td><td>0</td><td>VRHP</td><td>.286</td><td>0</td><td>0</td></t<>	9-8 @ MEN	Л 3-3	1	0		0	0	VRHP	.286	0	0	
Yr G AVG HR RBI OPS 2B R K BB SB 2016 1 .000 0 0.000 0												
$\begin{array}{c c c c c c c c c c c c c c c c c c c $	9-17 @ AKI	R 1-4	0									
2016 1 .000 0 </td <td></td>												
2017 32 315 2 24 837 8 17 17 10 0 2018 70 .230 1 26 .582 9 22 30 22 0 2019 36 .283 3 16 .791 9 11 25 12 0 2021 54 .253 5 29 .688 10 20 39 13 0 2022 63 .272 3 27 .676 5 26 27 15 7 Career .256 .263 14 122 .689 41 96 138 72 7 Career .400 Stats .400 Stats .400 Stats Gareer .4(1x) .1(3x) .2(7x) .2(1x) .2(1x) .2(1x) .2(1x) .2(1x) .2(1x) .2(1x) .2(1x) .2(1x) .2(1x) <th .2<="" td=""><td></td><td>G</td><td></td><td>HR</td><td></td><td></td><td></td><td></td><td></td><td></td><td>SB</td></th>	<td></td> <td>G</td> <td></td> <td>HR</td> <td></td> <td></td> <td></td> <td></td> <td></td> <td></td> <td>SB</td>		G		HR							SB
2018 70 230 1 26 582 9 22 30 22 0 2019 36 .283 3 16 .791 9 11 25 12 0 2021 54 .253 5 29 .688 10 20 39 13 0 2022 63 .272 3 27 .676 5 26 27 15 7 Career .256 .263 .14 .122 .689 41 96 138 72 7 H RB HR K BB SB Pull% 43.4% Season .9-8 .7-9 .9-3 .9-10 &2.23 5-10 SwBtr% 12.7% Career .4(1x) .4(3x) .2(1x) .3(2x) .2(1x) SWBtr% 12.7% Career .7-2.18 .7-9.22 .7-24.21 9-3-21 7-26-18 5-10-22 Pit/PA		1										
2019 36 2283 3 16 791 9 11 25 12 0 2021 54 .253 5 29 .688 10 20 39 13 0 2022 63 .272 3 27 .676 5 26 27 15 7 Career 256 .263 14 122 .689 41 96 138 72 7 Career 463 .471 1(3x) .2(7x) .2(1x) .2(1x) <t< td=""><td></td><td></td><td></td><td></td><td></td><td></td><td></td><td></td><td></td><td></td><td></td></t<>												
$ \begin{array}{c ccccccccccccccccccccccccccccccccccc$	2018						2 9					
2022 63 .272 3 27 .676 5 26 27 15 7 Career 256 .263 14 122 .689 41 96 138 72 7 H RBI HR K BB SB Pull% 43.4% Season 3(6x) 4(1x) 1(3x) 2(7x) 2(1x) Oppo% 38.5% Gareer 4(1x) 4(3x) 2(1x) 3(2x) 3(2x) 2(1x) Oppo% 38.5% Streaks - Fitting On-Base On-Base												
Career 256 .263 14 122 .689 41 96 138 72 7 Highs Highs Adv. Stats Adv. Stats Adv. Stats Adv. Stats Adv. Stats Season 3(6x) 4(1x) 1(3x) 2(7x) 2(1x) 2(1x) 0ppo% 38.5% Season Gareer 4(1x) 4(3x) 2(1x) 3(2x) 3(2x) 2(1x) GB/FB 1.6 Career 4(1x) 4(3x) 2(1x) 3(2x) 3(2x) 2(1x) GB/FB 1.6 Streaks Hitting On-Base On-Base On-Base On-Base				5								
Highs Highs Adv. Stats H RBI HR K BB SB Season 9-8 7-9 9-3 9-10 8-23 5-10 SwStr% 12.7% Career 4(1x) 4(3x) 2(1x) 3(2x) 3(2x) 2(1x) B/FB 1.6 Streaks Hitting On-Base On-Base On-Base												
H RBI HR K BB SB Pull% 43.4% Season 3(6x) 4(1x) 1(3x) 2(7x) 2(1x) 2(1x) Oppo% 38.5% 9-8 7-9 9-3 9-10 8-23 5-10 SwStr% 12.7% Career 4(1x) 4(3x) 2(1x) 3(2x) 3(2x) 2(1x) BI/FB 1.6 7-2-18 7-9-22 7-24-21 9-3-21 7-26-18 5-10-22 Pit/PA 3.5 Streaks Hitting On-Base On-Base On-Base	Career	256	.263		122	.689	9 41	96				
Season 3(6x) 9-8 4(1x) 7-9 1(3x) 9-3 2(7x) 9-10 2(1x) 8-23 2(1x) 5-10 SwStr% 8xStr% 12.7% Career 4(1x) 4(3x) 2(1x) 3(2x) 3(2x) 2(1x) GB/FB 1.6 Streaks 7-2-18 7-9-22 7-24-21 9-3-21 7-26-18 5-10-22 Pit/PA 3.5 Active Hitting On-Base On-Base On-Base On-Base				Highs								
Season 9.8 7.9' 9.3' 9.10 8-23 5-10 SwStr% 12.7% Career 4(1x) 4(3x) 2(1x) 3(2x) 3(2x) 2(1x) B/FB 1.6 7-2-18 7-9-22 7-24-21 9-3-21 7-26-18 5-10-22 Pit/PA 3.5 Streaks Hitting On-Base On-Base On-Base												
9-5 7-9 9-3 9-10 8-23 5-10 823 5-10 12.7% Career 4(1x) 4(3x) 2(1x) 3(2x) 3(2x) 2(1x) GB/FB 1.6 Streaks Active Hitting On-Base On-Base	Season		4(1x)				2(1x)					
Career 7-2-18 7-9-22 7-24-21 9-3-21 7-26-18 5-10-22 Pit/PA 3.5 Streaks Hitting On-Base Active Itting On-Base	Season											
Streaks Hitting On-Base	Caroor											
Active	Caleel	7-2-18			1 9-3	3-21	7-26-18			4	3.5	
			Hit	tting				On	-Base			
Longest	Active											
Longoot	Longest											
	Longest											

Quick Hit: Curick Hit: Stats overall for the Baysox: 5-for-24, 3 doubles, RBI // 2023 Spring Training NRI – 1-for-3 at the plate in Grapefruit League action. // Participated in the Puerto Rican Winter League for the second straight season in 2022-23. Hit 1-84 in 26 games en route to a league championship with Indios de Mayaguez. // Had a brief stint in Triple-A Norfolk in the beginning of September, going 10-for-17 with a home run and 6 RBI in five games, but ended 2022 with a two-game came on Bowie, where he hit a pair of doubles in seven at-bats. Began the season with High-AAberdeen, slashing. 2571/3201/361 in 31 games, hitting one home run and occuring 13 RBI. // Spent 2021 mostly split between Low-A Delmarva and High-AAberdeen but made three separate two-game stints with Bowie in July, August, and September, going a combined 3-for-17 with a double and an RBI. // Originally drafted by the Los Angeles Dodgers in the 30th round of the 2016 draft from the Puerto Rico Baseball Academy, the same academy as Carlos Correa. // Has not played in more than 70 games in a single season in his career.

13TH RD 2021 (FLORIDA SOUTHERN) Last Five Games Splits (With BOW) K/BB Date H-AB RBI HR K 0 BB SB Split AÙG HR 5-29 @ WIL 6-7 @ BRK 6-8 @ BRK 0 Home 1_4 0000 0 0 0 Away vLHP 0 0 1-1 0 6-16 6-16 @ JS 7-1 v WS VRHF 0 0-3 ñ ñ RISP Career RBI Stats OPS G AVG HR 2B R BB SB 2021 2022 31 37 .305 .285 3 22 893 11 10 18 31 18 15 0 26 810 16 43 Career 68 .294 74 48 .850 21 34 Highs HR Adv Stats RB BB SB Pull% 42 0% н 1(4x) 5-27 1(7x) 3(1x) 5-27 4(1x) 1(1x) 5-19 1(1x) Oppo% SwStr% GB/FB 30.7% 9.1% 2(9x) 3(1x) 5-14 4(1x) Season 6-16 4-26 4(1x) 2(22x)3(3x) 2.4 Career 14-Pit/PA 6-16-2 8-19-<u>22 |</u> On-| Streaks Hitting ase Active Longest

JACOB TETER

Dealt with injuries in the second half of 2022 that halted his production. Hit .308 in the month of May with three home runs, six doubles, and 17 runs batted in, but only registered 12 at-bats the remainder of the season. Placed on the injured list June 21, before being briefly removed, then reinstated on July 3 for the remainder of the season. // Began 2021 playing seven games for the FCL Orioles before promotion to Single-A Delmarva, where he slashed .316/.420/.516 across 24 games, with three home runs and 20 runs batted in. // Started all four years at Division II Forida Southerm, where he finished third in program history with 33 home runs, despite having two seasons shortened due to the COVID-19 pandemic (146 GP).

Quick Hit:

7464	14/47	100					R/R 6'	'o" 160 l	.BS 6,	/25/1997
ZACH	VVAI	<u> 201</u>					Di	RAFT - 3R	D RD 20	19 (LSU)
		ast Five						lits (With		
Date	H-AE		HR	K	BB	SB	Split	AVG	HR	K/BB
9-14 @ AKI		1	0	1	0	0	Home	.199	5	4.1
9-15 @ AKI		0	0	1	1	0	Away	.200	3	9.1
9-16 @ AKI		0	0	1	0	0	VLHP	.269	1	4
9-17 @ AKI		1	0	2	0	0	VRHP	.186	7	6.8
9-18 @ AKI	R 1-3	1	0	1	1	0	RISP	.182	0	8.6
			(Career	Stats					
Yr	G	AVG	HR	RBI	OPS	S 2B	R	K	BB	SB
2019	36	.224	5	17	.726		26	30	10	5
2021	105	.248	21	66	.762	2 17	63	122	22	24
2022	95	.199	8	32	.577		40	123	20	5
Career	236	.226	34	115	.684	38	129	275	52	34
			Highs					A	dv. Sta	ts
	Н	RBI	Ъ́НК	ŀ	<	BB	SB	Pull%) 5	57.0%
Season	3(3x)	6(1x)	1(8x)	3(9	9x)	2(2x)	1(5x)	Oppo ⁹	6 2	23.4%
Season	9-15	8-31´	9-7´	ģ-		5-21	9 ` 10	SwStr	% 2	20.3%
Coroor	3(9x)	6(1x)	2(2x)	3(1	6x)	2(2x)	3(1x)	GB/FE	3	1
Career	9-1 ⁵ -22	8-31-22	8-10-21			5-21-22	7-7-21	Pit/PA	4	3.7
Streaks			ting				On	-Base		
Active			Ũ							
Langest										
Longest										
				Quick	Hit					

Quick Hit: Second-most strikeouts on the Baysox and the eighth-most across the Orioles' system in 2022. // Hit a season-high .290 in the month of September to close the season and hit .269 with a .333 OBP against left-handed pitching, versus a .186 average and .235 OBP vs right-handers. // Had a brief IL stirt in late Maylearly June and a brief developmental list stirt from 8/17-8/30. Were loss, and hit a solo home run of his first at bat of the following game on 5/15. // Listed as the best defensive outleft on the cycle. Went 3-for-5 on 5/13 with the first at bat of the following game on 5/15. // Listed as the best defensive outleft on the cycle. Went 3-for-5 on 5/13, broke out of it on 5/14. Droke the logh and the logh of the cycle as the best defensive outleft on the cycle. Went 3-for-5 on 5/13, broke out of it on 5/15. June 1021 ranked fourth in the Cycle system, behind only Kyle Stowers, Adley Rutschman, and Patrick Dorrian. Despite the high home run number, his .768 OPS was only good for 39th in the organization. // When combined with his 24 solor bases. Westow was the only player in the system with a 20-20 season in .2021, ankeed to sign. .// Played 40 games in Box/le, 56 in Aberda In 0:2019, played 16 games in Delmara.20 in Aberdaen. .// Two-time ABCA Gold Glove Team and SEC ALi-Defensive Team (2018, 2019) at LSU, Also was named to 2017 College World Series All-Tournament Team, as he went 9-for-26 (.346) with LSU losing in the Finals to Fiorda. // Played before arriving at LSU and was heralded as the fastest player in the state of Louisiana in high school.

DONTA' WILLIAMS

L/L | 5'10" | 185 LBS | 6/30/1999 DRAFT - ATH RD 2021 (ARIZONA)

L/L | 6'6" | 225 LBS | 2/26/1000

DRAFT

							DKAFI	- 410 KD	2021 (/	ARIZONA)
	L	ast Five	Games				Sp	lits (With	BOW	/)
Date	H-AE		HR	K	BB	SB	Split	AÙG	HR	′K/BB
9-9 @ JS			1	1	1	0	Away	.250	1	0.5
9-10 @ JS			0	1	1	0	VLHP	.000	0	00
9-16 @ AK		1	1	1	3	0	VRHP	.333	1	0.2
9-17 @ AK		1	0	0	0	0	RISP	1.000	0	0
9-18 @ AK	R 1-3	1	0	1	1	0				
					er Stats					
Yr	G	AVG	HR	RBI	OPS		R	K	BB	SB
2021	27	.291	0	11	.801		28	17	23	5
2022	89	.223	5	45	.706		51	87	55	23
Career	116	.238	5	56	.728	19	79	104	78	28
			Highs						v. Sta	
	Н	RBI	HR		K	BB	SB	Pull%		39.3%
Season	3(3x)	3(5x)	1(5x)		(4x)	3(1x)	2(4x)	Oppo%		37.0%
Jeason	8-17	8-24	9-16		-10	9-16	6-5	SwStr%		0.2%
Career	3(4x)	4(1x)	1(5x)		(5x)	4(1x)	2(4x)	GB/FB		1.3
	8-17-22	8-31-21	9-16-2	<u>2 7-1</u>	10-22	9-7-21	6-5-22	Pit/PA		4.1
Streaks		Hit	ting				On	-Base		
Active										
Longest										
Longest										

Fifth-most steals across the Orioles' system in 2022. // Promoted to Bowie on September 16 from High-A Aberdeen. Homered to right-center field on the very first pitch he saw in Double-A and drew as eason-high three walks in the same game. Also doubled the final game of the regular season. Spent his first 66 games with High-A Aberdeen, slashing. 222/.349/.342 with four home runs and 42 RBI. Also stole 23 bases in 28 attempts. // Appeared in 21 games with Single-A Delmarva in his draft year, slashing. 286/.434/.364 // Three-year starter at the University of Arizona, named an ABCA First Team All-American in his final season after hitting. 342 in 62 games with eight home runs and 49 RBI, while also drawing 50 walks and striking out only 40 times. Two-time Pac-12 All-Defensive Team (2019, 2021). es with

Quick Hit:

MISCELLANEOUS STATISTICS

RUNS BY INNING

Inning	1	2	3	4	5	6	7	8	9	10	Total
Орр											
Bowie											
Diff											
Dili	l										

STATISTICS BY MONTH

	G	AVG	OPS	R	HR	K	BB	SB	Rec	Sv/O	ERA	WHIP	K	BB	HR	SB	BAA
Overall	138	.248	.760	717	163	1318	558	75	68-70	32/54	4.42	1.30	1304	433	172	84	.245
APR (2022)	19	.241	.765	102	24	219	95	17	9-10	2/4	4.42	1.28	194	70	18	15	.230
MAY (2022)	25	.246	.749	114	24	217	103	14	8-17	2/7	5.46	1.47	230	77	44	7	.278
JUN (2022)	28	.253	.760	136	34	231	95	20	13-15	8/13	4.74	1.33	248	76	31	11	.262
JUL (2022)	23	.247	.778	111	31	213	83	7	15-8	8/10	3.21	1.13	226	60	26	17	.220
AUG (2022)	27	.265	.790	178	32	267	110	12	17-10	9/14	4.16	1.27	251	105	32	22	.226
SEP (2022)	16	.218	.692	76	18	171	72	5	6-10	3/6	4.48	1.27	155	45	21	12	.242

SINGLE-GAME HIGHS - TEAM (2022)

Single-Game Higi	нs - Теам (2022)						SHUTOUTS		
		ui.	0.55	anant	Teama	Combined	DATE OPP W/L FIN	AL PITCH	IERS (WP BOL
	at PGS	wie Away	at PGS	onent Away	at PGS	Away			
Runs	20 (1x 4-19 vAKR)		17 (1x 5-26 vERI)	13 (1x 6-02 vALT)	26 (1x 4-19 vAKR)				
Hits	17 (1x 5-29 vERI)	20 (1x 8-31 vERI)	22 (1x 5-26 vERI)	17 (1x 6-26 vERI)	27 (1x 5-26 vERI)	31 (1x 5-13 vREA)			
Fewest Hits	1 (1x 8-13 vAKR)	2 (1x 6-10 vHBG)	0 (1x 5-08 vHBG)	2 (2x 6-15 vBNG)	5 (2x 7-14 vAKR)	6 (1x 4-29 vRIC)			
Doubles	6 (1x 6-30 vRIC)	6 (1x 5-13 vREA)	7 (1x 5-26 vERI)	4 (3x 6-21 vERI)	8 (2x 5-26 vERI)	6 (4x 8-31 vERI)			
Triples	1 (5x 8-26 vALT)	3 (1x 8-02 vHBG)	1 (7x 9-09 vRIC)	3 (1x 6-02 vALT)	1 (12x 9-09 vRIC)	3 (2x 8-02 vHBG)			
Home Runs	5 (1x 7-31 vALT)	4 (1x 6-02 vALT)	5 (1x 5-24 vERI)	4 (2x 5-01 vRIC)	7 (2x 8-17 vSOM)	6 (1x 4-17 vBNG)			
GIDP	2 (6x 7-29 vALT)	4 (1x 6-03 vALT)	3 (1x 7-17 vAKR)	4 (2x 8-02 vHBG)	3 (6x 7-30 vALT)	4 (6x 8-02 vHBG)			
K, Batters	17 (3x 8-19 vSOM)	17 (1x 4-14 vBNG)	16 (2x 9-11 vRIC)	14 (1x 6-11 vHBG)	31 (1x 8-19 vSOM)	29 (1x 4-14 vBNG)	WALK-OFF PLAYS		
Fewest K, Batters	1 (1x 6-14 vBNG)	3 (1x 8-07 vHBG)	3 (1x 7-17 vAKR)	4 (1x 6-01 vALT)	7 (1x 6-14 vBNG)	11 (1x 6-08 vHBG)	DATE OPP W/L FIN	AL Batter/Ru	un Pitcher
BB, Batters	11 (3x 5-05 vHBG)	13 (1x 8-04 vHBG)	10 (1x 4-09 vRIC)	8 (1x 7-07 vSOM)	16 (1x 5-05 vHBG)	15 (1x 4-28 vRIC)			
Fewest BB, Batters	0 (2x 9-07 vRIC)	0 (2x 8-02 vHBG)	0 (4x 7-14 vAKR)	0 (2x 9-17 vAKR)	0 (1x 5-27 vERI)	1 (2x 6-25 vERI)			
HBP	5 (1x 6-29 vRIC)	4 (2x 6-02 vALT)	2 (4x 9-11 vRIC)	5 (1x 6-10 vHBG)	5 (1x 6-29 vRIC)	6 (1x 6-10 vHBG)			
Stolen Bases	4 (1x 5-08 vHBG)	3 (3x 6-08 vHBG)	2 (9x 8-21 vSOM)	4 (2x 8-13 vAKR)	4 (2x 5-08 vHBG)	5 (1x 8-13 vAKR)			
Caught Stealing	1 (9x 9-08 vRIC)	1 (15x 9-17 vAKR)	1 (17x 9-06 vRIC)	2 (4x 7-04 vSOM)	2 (3x 8-28 vALT)	3 (1x 6-03 vALT)			
Errors	4 (1x 5-17 vHFD)	3 (1x 9-04 vERI)	3 (1x 8-23 vALT)	3 (6x 9-16 vAKR)	4 (3x 8-23 vALT)	5 (1x 8-02 vHBG)			

SINGLE-GAME HIGHS - INDIVIDUALS (2022)

	S	tat		Pla	iye	er		Date		Орр
Hits	4 (*	11x)		Cody F	Ro	berts		8/31		ERI
2B	3 (1x)	H	ludsor	۱H	laskin		4/8		RIC
3B	2 (1x)	ŀ	ludsor	۱H	laskin		8/2		HBG
HR	3 (1x)	H	ludsor	۱H	laskin		4/10		RIC
BB	4 (2x)	(Colton	С	owser		8/12		AKR
K	5 (1x)	An	drew D	as	schbach		4/14		BNG
SB	3 (1x)	Gu	nnar H	ler	nderson		5/8		HBG
R	4 (3x)		Toby	W	/elk		8/31		ERI
RBI	6 (3x)		Coby	Μ	ayo		9/15		AKR
TB	12	(1x)	H	ludsor	۱H	laskin		4/10		RIC
	S	tat		Pla	We	r		Date		Орр
IP		(1x)	(arrett	-		9/	16/202	2	AKR
BB		1x)				Dermott		17/202		SOM
К		(2x)		arrett			7/	2/202	2	RIC
HR	5 (1x)		Antoni	٥١	/elez	5/2	24/202	2	ERI
Pitches	98	(1x)	Ģ	arrett	St	allings	9/	16/202	2	AKR
Strikes	66	(1x)	G	arrett	St	allings	9/	16/202	2	AKR
	Stat			Date	1			Stat		From
L armaet C			Opp	5/20		Win Strea	.L.	8 8		
Largest C		9658	HFD					8		30 - 8/7
Longest Game 3:23		3:23	RIC	4/9	9 Losing Streak 7 5/12 - 5				2 - 5/19	

LONGEST HIT STREAKS G PLAYER

Longes	t Scoreless Str	EAKS	Blown Games in Last Two	Innings

STATS

DATES

COMEBACK WINS IN LAST TWO INNINGS				
DATE OPP	DOWN FINAL	HOW		

HOW

PITCHERS (WP BOLD)

Play

THE LAST TIME IT HAPPENED

Baysox Complete Game (9 innings)	Michael Baumann vs. RIC, 8/14/19	Opponent's Three Home Run Game	Dylan Cozens (REA), 8/3/16
Opponent's Complete Game (9 innings)	Sean Brady (ALT), 8/23/19	Baysox Back-to-Back Home Runs	Maverick Handley (Solo) and Chris Givin vs. RIC 9/9/22
Baysox CG Shutout	Michael Baumann vs. RIC, 8/14/19	Opponent's Back-to-Back Home Runs	Elehuris Montero and Coco Montes vs. HFD, 7/25/21
Opponent's CG Shutout	Chance Kirby (ERI), 5/27/22 (5 Innings)	Baysox Back-to-Back-to-Back Home Runs	Hudson Haskin (GS), Shayne Fontana, and Dylan Harris vs. AKR, 4/19/22
Both teams score 10+, Game	6/2/22 @ ALT (L, 13-12)	Baysox Walk-Off Home Run	Colton Cowser vs. Altoona, 8/28/22
Baysox No-Hitter	Michael Baumann vs. Harrisburg, 7/16/19	Opponent's Walk-Off Home Run	Logan O'Hoppe @ REA, 5/15/22
Opponent's No-Hitter	Jimmy Journell (New Haven), 9/2/01 - G1	Baysox Leadoff Home Run	Connor Norby @ AKR, 9/14/22
Baysox No-Hitter, Combined	Garrett Stallings, Morgan McSweeney, 5/8/22 G1 vs. HBG	Opponent's Leadoff Home Run	Jose Tena (AKR) 9/14/22
Opponent's No-Hitter, Combined	L. Severino, S. Semple, R. Marinaccio @ SOM, 8/8/21	Baysox Pinch Hit Home Run	Malquin Canelo @ RIC, 7/30/21
Baysox CG One-Hitter	Brandon Erbe vs. HBG, 9/5/09 - G1	Opponent's Pinch Hit Home Run	Kevin Mahar (REA), 6/24/10
Opponent's CG One-Hitter	Mitch Keller (ALT), 9/7/17	Baysox Five-Hit Game	Cedric Mullins @ HBG, 9/7/19 (WDCS Game 4)
Baysox CG Two-Hitter	Terry Doyle @ AKR, 7/3/15	Opponent's Five-Hit Game	Joey Terdoslavich (BNG), 7/25/18
Opponent's CG Two-Hitter	Chance Kirby (ERI), 5/27/22 (5 Innings)	Baysox Triple Play	vs. HBG, 6/29/00 (7th)
Baysox Hit for the Cycle	Cedric Mullins @ HBG, 9/7/19 (WDCS Game 4)	Opponent's Triple Play	AKR, 7/3/09 (4th)
Opponent's Hit for the Cycle	Josh Satin (BNG), 6/24/11	Doubleheader Sweep, Home	vs. AKR, 7/15/22
Baysox Grand Slam	Cesar Prieto vs. RIC 6/29/22	Doubleheader Sweep, Road	@ HBG, 9/8/21
Opponent's Grand Slam	Jordan Groshans vs. New Hampshire, 6/25/21	Six-Game Sweep, Home	vs. REA, 5/11 - 5/16/21
Baysox Two Home Run Game	Connor Norby at ERI 8/30/22	Six-Game Sweep, Road	@ HBG 8/2 - 8/7/22
Opponent's Two Home Run Game	Dane Myers (ERI), 6/22/22	Opponent Six-Game Sweep, Home	None
Baysox Three Home Run Game	Hudson Haskin vs. RIC 4/10/22	Opponent Six-Game Sweep, Road	None
Baysox Two Home Run Game Opponent's Two Home Run Game	Connor Norby at ERI 8/30/22 Dane Myers (ERI), 6/22/22	Six-Game Sweep, Road Opponent Six-Game Sweep, Home	@ HBG 8/2 - 8/7/22 None

TEAM INFORMATION

RANSACTIONS				161 IN 20
# Date	First Half Transactions	# Date	Second Half Transactions	

Award Winners

PLAYER

AWARD

STATS

EJECTIONS

DATE PERSONNEL

REASON

COACHING STAFF

Manager - Kyle Moore

2023 will be Kyle Moore's second season as the manager of the Baysox, and his 14th within the Orioles' organization. After leading Bowie to a division-best 14-28 through the back half of last season, Moore continues to display consistency at the helm of recent successful teams throughout the Orioles sys-tem. Moore led Class-A Delmarva to a minor league-best 90 wins as manager in 2019. The Shorebirds were named MiLB.com's Team of the Year and Moore won South Atlanic Manager of the Year honors. Moore's career managerial record sits at 254-216 (540) entering the 2023 season. Prior to his managerial career, Moore also spent three seasons as a player/coach in the Orioles managerial career, Moore also spent three seasons as a player/coach in the Orioles system (2013 Frederick Keys, 2014 Bowie Baysox, 2015 Delmarva Shorebirds). He then took a position as the Shorebirds hitting coach in 2016, before joining the Keys in the same role in 2017. Moore played collegiately at Alabama, before signing with Battimore as an undrafted free agent in 2010. He currently resides in Sarasota alongside his wife Whitney, and his two daughters, Madilyn and Cameron. Hitting Coach - Sherman Johnson

DATE

Sherman Johnson makes his coaching debut, as he joins the Baysox staff as the hitting coach in 2023. Johnson had a brief stint in the major leagues with the Los Angeles Angels back in 2018 and spent parts of nine minor league seasons across the Angels, Reds and Minnesota Twins organizations. Johnson's Japking career most recently landed him in independent ball this past season with the Kane County Cougars. Johnson as Japked two seasons collegiately at Florida State.

Pitching Coach - Forrest Herrmann

Priching Coach - Forrest Herrmann Forrest Hermann joins the Bowie Baysox coaching staff in his second season with the Orioles organization. He served as the pitch-ing coach of the Aberdeen IronBirds during the 2022 season, helping Aberdeen clinch a first-half division title and make it all the way to game three of the South Atlantic League Championship Series. Hermann guided one of the best staffs in the SAL last season, which led the league in strikeouts. Prior to joining the Orioles organization, Hermann spent two seasons as a pitching coach within the Cincinnati Reds organization, Hermann also served as a pitching strategist in 2019 for the Seattle Mariners organization at their facility in Peoria. Hermann also worked with current Orioles left-hander John Means at P3 Premier Pitching Performance center in Missouri. He pitched for three seasons at the University of Evansville prior to his coaching career.

Fundamentals Coach - Tim DeJohn

UMPIRE

Tim DeJohn returns to the Baysox in 2023 for a second season as Fundamentals coach. However, DeJohn also received a promotion this season and will also serve as the Minor League Infield Coordinator at all levels. DeJohn has been a part of the Onoles' staff since November 2019. Prior to joining the organization, DeJohn had an extensive background in the college ranks. He served as an assistant coach at the University of Memphis between 2017 and 2019 and was an assistant at the University of Hartford the two seasons prior. DeJohn played at Western Connecticut State from 2003-2008.

Development Coach - Ryan Goll

Ryan Goll, much like pitching coach Forrest Hermann, is making a jump from High-A in 2023. Goll serves as the Baysox develo-other filling the same role for Aberdean last season. Goll has also been promoted to Offseason Camp Coordinator entering 2023. Goll first served as a Player Development Intern for the Orioles organization in 2020, before joining the minor league staff full-time n 2021. Goll attended the University of Minnesota, where he began as a bullpen catcher and Head Student Manager from 2015-2018, before moving on to be a Student Undergraduate Assistant Coach in September of 2018.

GAME-BY-GAME

Date Time Op Final WP LP SV Rec TOG< Att	
481100HPD630706635SOM111625ARR71635SOM113635ARR73635SOM114705AR746350RC115635ARR766350RC1166000AT766350RC1166000AT766350RC1166000AT766350RC1176000AT766350RC1186000AT766350RC11911000AT766350RC11000AT766350RC11000AT766350RC11000AT766350RC11000AT766350RC11100AT766350RC11200AT767358RC11200AT767358RC11200AT767358RC11210AT747558RC11210AT747558RC11210AT7675775611210A747558RC11210A747558RC11210A747558RC11210A747558RC11210A747568C11210A8R757<	
1112.63ARR716.736001126.35ARR726.356001147.05ARR746.356RC1156.36ARR766.356RC1161.05ARR766.356RC118706.356RC6RC1191.0056AT786.356RC1101.056AT786.356RC1111.056AT786.356RC1121.006AT787.56.351121.006AT786.358RC1121.006AT786.358RC1121.006AT786.358RC1121.006AT786.358RC1121.006AT787.558RC1121.006AT787.558RC1121.006AT787.558RC1121.006AT7.557.558RC1121.006AT7.557.558RC1121.006AT7.557.558RC1121.006AT7.557.558RC1121.006AT7.557.558RC1121.008.658.658.658.651121.008.657.558.651131.008.657.658.65 <trr< td=""><td></td></trr<>	
4128.38AR4138.35AR41476.8AR4158.35AR41610.83.80417.18.40AR41810.9AR41910.0AR41910.0AR41910.0AR41910.0AR41910.0AR41910.0AR41910.0AR41010.0AR41110.0AR41210.0AR41210.0AR41310.0AR41410.0AR41510.0AR41210.0AR41210.0AR41310.0AR41410.0AR41510.0AR41510.0AR41610.0AR41710.0AR41810.0AR41910.0AR41910.0AR41010.0AR41010.0AR41210.0AR41310.0AR41410.0AR41510.0AR41610.0AR41710.0AR41710.0AR41810.0AR41910.0AR41010.0AR41010.0AR4	
414 7.8 8.84 414 7.8 8.05 414 7.8 8.05 415 8.05 8.05 416 8.05 8.05 417 8.00 8.01 418 8.00 8.01 418 8.00 8.01 418 8.00 8.01 418 8.00 8.01 418 8.00 8.01 419 1.00 8.01 418 8.00 8.01 419 1.00 8.01 410 8.00 8.01 411 8.00 8.01 412 8.00 8.01 412 8.00 8.01 413 8.00 8.01 414 8.00 8.01 412 8.00 8.01 412 8.00 8.01 413 8.00 8.01 414 8.00 8.01 415 1.00 8.01 414 1.00 8.01 415 1.00 416 1.00 417 1.00 418 1.00 417 1.00 418 <	
414 7.05 AKR 7.4 6.35 QRC 415 6.35 ARR 7.6 6.35 QRC 418 6.00 QALT 7.6 6.35 QRC 419 1.00 QALT 7.6 6.35 QRC 419 1.00 QALT 7.6 6.35 QRC 420 6.00 QALT 7.6 6.35 QRC 422 4.00 QALT 7.6 6.35 QRC 422 4.00 QALT 7.6 6.35 QRC 422 4.00 QALT 7.6 6.35 ARR 422 4.00 QALT 7.6 6.35 ARR 422 4.00 QALT 7.6 5.3 ARR 422 4.00 QALT 7.6 5.8 ARR 423 1.00 QALT 7.6 5.8 ARR 424 6.35 RIC 7.6 5.8 HG 427 6.35 RIC 7.6 5.0 HG <	
4156.35ARR756.35RIC416105ARR766.35QRC4186.00QALT776.35QRC4206.00QALT717156.35QRC4206.00QALT7147156.35ARR4224.00QALT7167156.35ARR4231.00QALT7167166.35HGC4231.00QALT7167166.35HGC4251.00QALT7166.35HGC4251.00QALT7166.35HGC4251.00QALT7166.35HGC4266.35RC7166.35HGC4276.35RC7166.35HGC4287.05RC7066.35HGC4296.35RC727705§COM521.105RC727705§COM527.05RC727705§COM546.35RI728727705§COM557.05RC706§COM727705§COM566.35RI706§COM728707§COM577.05RI706§COM728707§COM567.05RI706§COM728707§COM577.05RI706 <t< td=""><td></td></t<>	
418 6:00 @ALT 77 6:35 @RIC 419 1:00a @ALT 78 6:05 @RIC 419 1:00a @ALT 79 1:35 @RIC 420 6:00 @ALT 79 1:35 @RIC 422 4:00 @ALT 714 7:05 AKR 422 4:00 @ALT 716 1:05 AKR 422 4:00 @ALT 716 1:05 AKR 422 4:00 @ALT 716 1:05 AKR 423 1:00a RIC 716 1:05 AKR 425 1:05a RIC 719 6:35 HBG 426 6:35 RIC 719 6:35 HBG 427 6:35 RIC 712 7:05 HBG 428 7:05 RIC 722 6:35 HBG 430 1:05 RIC 722 6:35 HBG 430 1:05 RIC 722 7:05 @SOM 53 6:35 ERI 727 7:05 @SOM 54 6:35 ERI 729 7:05 @SOM 55 7:05 ERI 720 7:05 @SOM 56 6:35 ERI 720 7:05 @SOM 57 7:05 ERI 720 7:05 @SOM </td <td></td>	
4/19 11:00 @ALT 78 6.05 @RC 4/20 6:00 @ALT 7/8 1.35 @RC 4/21 6:00 @ALT 7/8 1.35 @RC 4/22 4:00 @ALT 7/8 6.35 ARR 4/23 1:00 @ALT 7/8 6.35 ARR 4/23 1:00 @ALT 7/8 6.35 ARR 4/25 1:05a RIC RIC 7/8 6.35 HBG 4/25 1:05a RIC RIC 7/8 6.35 HBG 4/28 7:05 RIC RIC 7/8 6.35 HBG 5/1 1:05 RIC RIC 7/8 7.35 HBG 5/2 1:05 RIC RIC 7/8 7.35 SOM 5/3 6.35 RIC RIC 7/8 7.35 SOM 5/3 6.35 RIC RIC 7/9 7.35 SOM 5/3 6.35 RIC RIC 7/9 7.35 SOM 5/3 6.35 RIC RIC 7/9 7.35 SOM 5/3 6.35 RIC RIC	
4/20 6.00 ØALT 7/9 1.35 ØRIC 4/21 6.00 ØALT 7/14 7.05 AKR 4/22 4.00 ØALT 7/16 6.35 AKR 4/22 1.00 ØALT 7/16 6.35 AKR 4/25 1.05 ØALT 7/16 6.35 HBG 4/25 1.05 RIC 7/16 6.35 HBG 4/26 6.35 RIC 7/16 1.05 HBG 4/27 6.35 RIC 7/16 1.05 HBG 4/28 7.05 RIC 7/26 HBG 7/26 4/29 6.35 RIC 7/26 SOM 7/26 4/20 1.05 RIC 7/26 SOM 7/26 4/29 6.35 RIC 7/26 SOM 7/27 5/2 1.05 RIC 7/26 SOM 7/27 5/3 6.30 GHG 7/27	
4/21 6.00 @ALT 7/14 7/15 AKR 4/22 4.00 @ALT 7/15 6.35 AKR 4/23 1.00 @ALT 7/16 1.05 AKR 4/24 1.00 @ALT 7/16 1.05 AKR 4/25 11.05 RC 7/16 1.05 AKR 4/26 6.35 RC 7/19 6.35 HBG 4/27 6.35 RC 7/20 6.35 HBG 4/28 7.05 RC 7/20 8.35 HBG 4/29 6.35 RC 7/20 8.35 HBG 4/29 6.35 RC 7/20 8.35 HBG 4/29 6.35 RC 7/20 8.35 HBG 5/2 1.05 RC 7/20 8.35 HBG 5/2 1.05 RC 7/20 8.50 SOM 5/3 6.35 ERI 6.35 ERI 6.35 SOM 5/4 6.35 BC 7/20 9.05 <td></td>	
4/22 4.00 0/AT 0/AT 715 6.35 AR 4/23 1.00 0/AT 0/AT 716 1.05 AR 4/25 11.05 RC 719 6.35 HBG 4/26 6.35 RC 719 6.35 HBG 4/26 7.05 RC 719 6.35 HBG 4/28 7.05 RC 720 8.36 HBG 4/28 7.05 RC 721 7.05 HBG 4/30 1.05 RC 723 1.05 HBG 5/2 1.05 RC 723 1.05 HBG 5/3 6.35 ERI 725 2.05 SOM 5/4 6.35 ERI 726 7.05 SOM 5/5 7.05 ERI 727 7.05 SOM 5/6 6.30 PHBG 728 7.05 SOM 5/6 6.30 PHBG 729 7.05 SOM 5/1 1.0 SPHG 720 SOM 5/1 1.0 SPH	
4/28 1.00 @AT QAT 716 1.05 AR 4/28 1.05 RC RC 718 6.35 BC 4/26 7.63 RC RC 719 6.35 BC 4/27 6.35 RC RC 710 6.35 BC 4/28 7.63 RC RC 720 6.35 BC 4/29 6.35 RC RC 720 6.35 BC 4/30 1.05 RC RC 720 7.35 BC 5/3 6.35 RC RC 720 7.35 BC 5/3 6.35 RC RC 720 7.55 BC 5/3 6.35 RC RC 720 8.05 5/5 7.05 RC RC 720 8.05 5/6 6.35 RC RC 720 8.05 5/7 1.05 BC RC 816 9.05 5/10 8.05 BC RC <td></td>	
4/25 11:05 RIC 7/18 6.35 HBG 4/26 6.35 RIC 7/19 6.35 HBG 4/27 6.35 RIC 7/20 6.35 HBG 4/28 7.05 RIC 7/2 6.35 HBG 4/28 6.35 RIC 7/2 6.35 HBG 4/29 6.35 RIC 7/2 6.35 HBG 5/2 11.05 RIC 7/2 6.35 HBG 5/2 11.05 RIC 7/2 6.35 HBG 5/2 11.05 RIC 7/2 7/2 80 5/3 6.35 RI 7/2 7/2 80 5/4 6.35 RI 7/2 7/2 80 5/5 7/5 RI 7/2 7/2 80 5/6 6.30 RIB 8/2 8/2 8/2 5/7 1.05 RI 7/2 8/2 8/2 8/2 5/14 1.00 HBG 8/2 8/3 9/2 <tr< td=""><td></td></tr<>	
4/27 6.35 RC 720 6.35 HBG 4/28 7.05 RC 720 7.05 HBG 4/29 6.35 RC 720 6.35 HBG 4/30 1.05 RC 720 6.35 HBG 5/2 1.05 RC 720 1.05 HBG 5/2 1.05 RC 720 1.05 HBG 5/2 1.05 RC 720 500 500 5/3 6.35 RC 720 7.05 600 5/4 6.35 RC 720 7.05 600 5/5 7.05 RC 7.05 600 7.05 600 5/6 6.35 RC 7.05 600 7.05 600 5/7 1.05 RC 7.05 600 7.05 600 5/8 6.35 RC 8.00 7.05 600 600 5/8 6.36 0.16 6.35 9.07 600 600 600 600 600	
4/28 7.05 RG 725 7.05 HBG 4/29 6.35 RC 722 6.35 HBG 4/30 1.05 RC 723 1.05 HBG 5/2 11.05 RT 725 9.05 5/3 6.35 RT 726 9.05 5/4 6.35 RT 726 9.05 5/5 7.05 RT 726 9.05 5/6 6.35 RT 728 7.05 9.05 5/7 1.05 RT 728 7.05 9.05 5/6 6.35 RT 728 7.05 9.05 5/7 1.05 RT 728 7.05 9.05 5/8 6.36 RT 728 7.05 9.05 5/9 6.05 HBG 728 7.05 9.05 5/10 6.05 HBG 728 7.05 9.05 5/11 10.05 HBG 729 7.05 9.05 5/11 10.05 HBG 729	
4/29 6.35 RC 7/22 6.35 HBG 4/30 1.05 RC 7/23 1.05 HBG 5/2 11.05 ERI 7/26 2.05 @SOM 5/3 6.35 ERI 7/27 7.05 @SOM 5/4 6.35 ERI 7/27 7.05 @SOM 5/4 6.35 ERI 7/27 7.05 @SOM 5/4 6.35 ERI 7/26 0.50 0.50 5/5 7.05 ERI 7/26 0.50 0.50 5/6 6.37 ERI 7/26 0.50 0.50 5/7 1.05 ERI 7/26 0.50 0.50 5/10 0.05 0.16 0.50 0.50 0.50 5/11 1.00 0.16 0.50 0.70 </td <td></td>	
4/30 1:05 RC 7/23 1:05 HBG 5/2 11:05 ERI 7/25 0.50M 5/3 6:35 ERI 7/27 7:05 0.50M 5/4 6:35 ERI 7/28 7:05 0.50M 5/5 7:05 ERI 7/28 7:05 0.50M 5/6 6:35 ERI 7/29 7:05 0.50M 5/7 1:05 ERI 7/20 0.50M 0.50M 5/1 0:05 0.4BG 8/1 6.35 0.50M 5/1 0:05 0.4BG 8/2 1.05 POR 5/1 1:00 0.4BG 8/2 1.05 POR 5/1 0:00 0.4BG 6/2 1.05 POR 5/1 0:00 0.4BG 1.05 POR 1.0	
5/2 11:05 ERI 7/2 12:05 @SOM 5/3 6:35 ERI 7/2 7:05 @SOM 5/4 6:35 ERI 7/2 7:05 @SOM 5/5 7:05 ERI 7/2 7:05 @SOM 5/6 6:35 ERI 7/2 7:05 @SOM 5/7 1:05 ERI 7/2 7:05 @SOM 5/1 6:05 @HBG 8/1 6:35 POR 5/1 1:1:00 @HBG 8/2 7:05 POR 5/1 4 1:00 @HBG 8/4 7:05 POR 5/1 4 1:00 @HBG 8/4 7:05 POR 5/1 4 1:00 @HBG 8/5 9/5 POR<	
5/3 6.35 ERI 7/2 7.05 @SOM 5/4 6.35 ERI 7/2 7.05 @SOM 5/5 7.05 ERI 7/2 7.05 @SOM 5/6 6.35 ERI 7/2 7.05 @SOM 5/7 1.05 ERI 7/2 7.05 @SOM 5/1 0.50 @HBG 7/2 7.05 @SOM 5/1 6.05 @HBG 8/2 12.05 POR 5/1 1.11:00-@HBG 8/4 7.05 POR 5/1 6.00 @HBG 8/6 5.05 POR	
5/4 6:35 ERI 7/2 7:05 @SOM 5/5 7:05 ERI 7/2 7:05 @SOM 5/6 6:35 ERI 7/2 7:05 @SOM 5/7 1:05 ERI 7/3 5:05 @SOM 5/9 6:30 @HBG 8/1 6:35 POR 5/1 1:05 @HBG 8/2 12:05 POR 5/1 1:05 @HBG 8/2 6:35 POR 5/1 1:104 @HBG 8/4 7:05 POR 5/1 6:00 @HBG 8/4 7:05 POR 5/1 6:00 @HBG 8/4 7:05 POR 5/1 6:00 @HBG 8/4 7:05 POR 5/1 1:00 @HBG 8/6 1:05 POR 5/14 1:00 @HBG 8/6 1:05 POR 5/14 1:00 @HBG 8/6 1:05 POR 5/16 6:35 ALT 8/8 6:35 @RIC	
5/5 7.05 ERI 7/28 7.05 @SOM 5/6 6.35 ERI 7/29 7.05 @SOM 5/7 1.05 ERI 7/30 5.05 @SOM 5/9 6.30 @HBG 8/1 6.35 POR 5/10 6.05 @HBG 8/2 12.05 POR 5/11 11:00 @HBG 8/3 6.35 POR 5/12 7:00 @HBG 8/4 7.05 POR 5/13 6:00 @HBG 8/4 7.05 POR 5/14 1:00 @HBG 8/6 1.05 POR 5/14 1:00 @HBG 8/6 3.05 <	
5/6 6.35 ERI 7/29 7.05 @SOM 5/7 1.05 ERI 7/30 5.05 @SOM 5/9 6.30 @HBG 8/1 6.35 POR 5/1 6.05 @HBG 8/2 12.05 POR 5/1 11.00 @HBG 8/3 6.35 POR 5/1 6.00 @HBG 8/4 7.05 POR 5/1.3 6.00 @HBG 8/4 7.05 POR 5/1.4 1.00 @HBG 8/6 6.35 POR 5/1.4 1.00 @HBG 8/6 6.35 POR 5/1.4 6.35 ALT 8/8 6.35 @RIC 5/1.7 6.35 ALT 8/9 6.35 @RIC	
5/9 6:30 @HBG 8/1 6:35 POR 5/10 6:05 @HBG 8/2 12:05 POR 5/11 11:00a @HBG 8/3 6:35 POR 5/12 7:00 @HBG 8/4 7:05 POR 5/13 6:00 @HBG 8/5 6:35 POR 5/14 1:00 @HBG 8/6 1:05 POR 5/14 6:35 ALT 8/8 6:35 @RIC 5/17 6:35 ALT 8/9 6:35 @RIC	
5/10 6:05 0HBG 8/2 12:05 POR 5/11 11:00 0HBG 8/3 6:35 POR 5/12 7:00 0HBG 8/4 7:05 POR 5/13 6:00 0HBG 8/6 6:35 POR 5/14 1:00 0HBG 8/6 1:05 POR 5/16 6:35 ALT 8/8 6:35 @RIC 5/17 6:35 ALT 8/8 6:35 @RIC	
5/11 11:00 @HBG 8/3 6:35 POR 5/12 7:00 @HBG 8/4 7:05 POR 5/13 6:00 @HBG 8/5 6:35 POR 5/14 1:00 @HBG 8/6 1:05 POR 5/16 6:35 ALT 8/8 6:35 @RIC 5/17 6:35 ALT 8/8 6:35 @RIC	
5/12 7:00 0HBG 8/4 7:05 POR 5/13 6:00 0HBG 8/5 6:35 POR 5/14 1:00 0HBG 8/6 1:05 POR 5/16 6:35 ALT 8/8 6:35 @RIC 5/17 6:35 ALT 8/9 6:35 @RIC	
5/13 6:00 0HBG 8/5 6:35 POR 5/14 1:00 0HBG 8/6 1:05 POR 5/16 6:35 ALT 8/8 6:35 @RIC 5/17 6:35 ALT 8/9 6:35 @RIC	
5/14 1:00 @HBG 8/6 1:05 POR 5/16 6:35 ALT 8/8 6:35 @RIC 5/17 6:35 ALT 8/9 6:35 @RIC	
5/16 6:35 ALT 8/8 6:35 @RIC 5/17 6:35 ALT 8/9 6:35 @RIC	
5/17 6:35 ALT 8/9 6:35 @RIC	
5/18 6:35 ALT 8/10 6:35 @RIC	
5/19 7:05 ALT 8/11 6:35 @RIC	
5/20 6:35 ALT 8/12 6:05 @RIC	
5/21 1:05 ALT 8/13 1:35 @RIC	
5/23 11:05a @AKR 8/15 6:35 ALT 5/24 6:35 @AKR 8/16 6:35 ALT	
5/25 6:35 @AKR 8/17 6:35 ALT	
5/26 7:05 @AKR 8/18 7:05 ALT	
5/27 7:05 @AKR 8/19 6:35 ALT	
5/28 6:35 @AKR 8/20 1:05 ALT	
5/30 6:35 HBG 8/22 6:05 @ERI	
5/31 6:35 HBG 8/23 6:05 @ERI	
6/1 6:35 HBG 8/24 6:05 @ERI 6/2 7:05 HBG 8/25 6:35 @ERI	
6/3 6:35 HBG 8/26 6:05 @ERI	
6/4 1:05 HBG 8/27 1:35 @ERI	
6/6 6:05 @ERI 8/29 6:35 @AKR	
6/7 6:05 @ERI 8/30 6:35 @AKR	
6/8 6:05 @ERI 8/31 6:35 @AKR	
6/9 6:35 @ERI 9/1 7:05 @AKR	
6/10 6:05 @ERI 9/2 7:05 @AKR 6/11 1:35 @ERI 9/3 6:05 @AKR	
6/13 6:35 RIC 9/5 6:35 NH	
6/14 6:35 RIC 9/6 6:35 NH	
6/15 6:35 RIC 9/7 6:35 NH	
6/16 7:05 RIC 9/8 7:05 NH	
6/17 6:35 RIC 9/9 6:35 NH	
6/18 1:05 RIC 9/10 1:05 NH	
6/20 6:00 @ALT 9/12 6:30 @HBG 6/21 6:00 @ALT 9/13 6:30 @HBG	
6/21 6:00 @ALT 9/13 6:30 @HBG 6/22 6:00 @ALT 9/14 6:30 @HBG	
6/23 6:00 @ALT 9/15 7:00 @HBG	
6/24 6:00 @ALT 9/16 1:00 @HBG	
6/25 6:00 @ALT 9/17 1:00 @HBG	
# - Innings Played Other Than 9 PPD - Postponed CLD - Canceled * - Game Completed Early ! - Walk-Off Win ^ - Walk-Off Loss	