

OMAHA STORM CHASERS GAME NOTES

AT ST. PAUL SAINTS

RHP Max Castillo (0-5, 6.66 ERA) @ Simeon Woods Richardson (0-5, 7.12 ERA)

Sunday, May 28, 2023 | Game #49 | Road Game #25 5:07 p.m. CT First Pitch | CHS Field | Saint Paul, Minnesota Radio: stormchasers.mixlr.com | TV: Bally Live, MiLB.TV

21-27

26-22



UPCOMING SCHEDULE & PROBABLE PITCHERS UPCOMING GAMES OPPONENT TIME (CT) **PROBABLE PITCHERS** Tuesday, May 30 **MEMPHIS** 7:05 p.m. CT LHP Anthony Veneziano (0-0, 22.50 ERA) vs. TBD LHP Austin Cox (2-0, 3.13 ERA) vs. TBD Wednesday, May 31 **MEMPHIS** 7:05 p.m. CT Thursday, June 1 **MEMPHIS** 7:05 p.m. CT LHP Drew Parrish (2-2, 4.46 ERA) vs. TBD **MEMPHIS** RHP Jonathan Heasley (1-5, 8.38 ERA) vs. TBD Friday, June 2 7:05 p.m. CT THE MATCHUP

(UNDERLINE = MiLB LEADER) (BOLD = TRIPLE-A LEADER) (ITALICS = TRIPLE-A WORST)												
\mathbf{Q}	***	O S										
.258 (12тн) < AVG	.251 (16тн)	5.58 (^т 15тн) ERA > 4.46 (6тн)										
263 (11тн) < R	253 (14тн)	1.62 (15тн) WHIP > 1.49 (^т 6тн)										
418 (14тн) < Н	398 (20тн)	.282 (20тн) AVG > .250 (8тн)										
58 (^т 10тн) < HR	57 (12тн)	424.1 (10тн) < IP 419.2 (17тн)										
222 (^т 12тн) < ВВ	216 (16тн)	470 (^т 17тн) Н > 399 (6тн)										
414 (6тн) < К	521 (19тн)	292 (14тн) R > 239 (4тн)										
96 (1sт) < SB	56 (8тн)	67 (^т 16тн) HR > 49 (3rd)										
.354 (10тн) < ОВР	.350 (т13тн)	216 (^т 6тн) < ВВ 225 (^т 10тн)										
.438 (^т 7тн) < SLG	.429 (т11тн)	415 (17тн) К > 464 (4тн)										
.792 (9тн) < OPS	.779 (^т 11тн)	1 (^т 11тн) – SHO – 1 (^т 11тн)										

ALL-TIME vs. Saints3	0-32 (.484)
ALL-TIME in Omaha1	3-11 (.542)
ALL-TIME in St. Paul1	7-21 (.447)

2023 vs. Saints	2-3 (.400)
2023 at Werner Park	0-0 ()
2023 at CHS Field	2-3 (.400)

phy
man

STORM CHASERS ON THE RISE

Omaha players that appear on a Top-30 Royals prospects ranking

SITION)	MLB PIPELINE	BASEBALL AMERICA
NF/OF)	Royals No. 4	Royals No. 8
(OF)	Royals No. 7	Royals No. 7
r (INF/OF)	Royals No. 20	Royals No. 24
ey (OF)	Royals No. 27	_
ar (RHP)	_	Royals No. 17
(RHP)	_	Royals No. 18
	INF/OF) (OF) or (INF/OF) ey (OF) var (RHP) (RHP)	INF/OF) Royals No. 4 (OF) Royals No. 7 or (INF/OF) Royals No. 20 ey (OF) Royals No. 27 var (RHP) –

STORM CHASERS PRESS BOX

Game Notes compiled by Nicholas Badders Credential Requests: nicholasb@omahastormchasers.com

Omaha Storm Chasers gameday information, as well as the 2023 Storm Chasers Media Guide can be found at milb.com/omaha/ballpark/media or by scanning the QR code to the right.



5	YESTERDAY'S GAME

		1	2	3	4	5	6	7	8	9	R	Н	Е	LO
Ø	Omaha	0	0	0	0	1	0	0	0	0	1	6	3	8
****	St. Paul	0	3	0	0	7	2	0	2	х	14	16	1	10

WIN: Randy Dobnak (2-1) | LOSS: Jonathan Heasley (1-5) | SAVE: None

SAINT PAUL, MINN. – The Omaha Storm Chasers fell behind to the St. Paul Saints in the second inning and trailed the remainder of the game, losing 14-1 Saturday night at CHS Field.

CHS rield.

The lone run of the game for Omaha came in the top of the fifth inning, as third baseman **Johan Camargo** connected on a solo shot to open the frame, his first of the year with the chasers and second of three times on base, also drawing a pair of walks in the loss.

wilks in the loss.

Samad Taylor also walked twice and **Angelo Castellano** connected on a pair of hits with a walk, but the offense otherwise went quiet in what ties for Storm Chasers' biggest loss of the year.

Starter **Jonathan Heasley** held the Saints to three runs over four innings of work, while striking out a season-high eight.

Behind Heasley, St. Paul jumped on Omaha's bullpen and reliever **Daniel Mengden** was only able to record one out, charged with six runs (four earned) ... **Jonah Dipoto** allowed three runs (two earned) behind Mengden, as the two combined to surrender seven runs in the bottom of the fifth inning, the most runs allowed by Omaha pitching in a single inning this season.

Left-hander **Evan Sisk** was the only Omaha pitcher able to put up a scoreless frame, as he held. St. Paul off the board in the seventh ... **Brooks Kriske** allowed a pair of runs in eighth, as he and Dipoto each allowed two-run homers.

14 runs tied a season-high for most runs allowed, matching the number of runs Chasers pitchers surrendered on April 13 @ lowa (14-1 loss) and May 9 @ Scranton/Wilkes-Barre (14-2 loss).

NOTES AND NUGGETS THAT'S WHAT SPEED DO

THAT'S WHAT SPEED DO

With a season-high seven steals Friday, the Chasers have 96 steals in 48 games (average 2.00 SB/game) and have been caught only 19 times for a success rate of 83.48%.

96 steals are the most of any Triple-A team and tied 5th of all teams in Minor League Baseball ... the Lynchburg Hillcats lead the minors (130) and Kansas City's Single-A affiliate, the Columbia Fireflies are 2nd in MilB (1111).

Outfielder Dairon Blanco stole a career-best four bases against the Saints Thursday and now has a Minor-League best 33 steals this season (in 37 tries) ... Blanco has stolen 20 bases in 17 games this month ... he already has seven games of 2+ steals this year.

Samad Taylor stole three bases Friday and is 2nd on the team behind Blanco with 25 steals (in 29 attempts) and ranks tied 3rd in the league, tied 3rd in Triple-A and is tied 8th in the Minors ... he's stolen 13 bases in 23 games this month.

The Chasers have stolen at least one base in 33 of 48 games (69%), with multiple steals in 28 games and SEVEN occasions of 5+ steals ... yesterday's game was the first time in 2023 Omaha was caught stealing twice in a single game.

Omaha's average sprint speed of 29.2 ft/sec is 2nd among all Triple-A squads.

Dairon Blanco's average sprint speed of 31.1 ft/sec is tied for the fastest among all Triple-A hitters, while Nate Eaton is tied 17th at 30.0 ft/sec.

Blanco's sprint speed would tie him as the 3rd-fastest player in MLB, just ahead of Bobby Witt Jr's 30.8 ft/sec sprint speed.

SAMAD (TAYLOR'S VERSION)

Samad Taylor has been one of Omaha's most consistent hitters this season, a consistent presence at the top of the team's lineup in 2023

His 25 steals rank tied 3rd in the International League, while 38 runs scored are 5th and his 56 hits rank tied 7th ... he's also tied 3rd in Triple-A in steals and tied 8th in Mil.B.

Taylor has a team-best 19 multi-hit games this season, including each of the first four games, with hits in 34 of the 47 games he's played ... he's reached base in 42 of his 47 games, including a pair of 14-game on-base streaks between April 7 and 26, and actively May 12 to 27.

Taylor has served as Omaha's leadoff hitter in 35 of 48 games, including 30 of the first 31 ... when leading off innings, Samad is a .328 hitter (22-for-67) with a .444 OBP.

SLICK NICK

Nick Loftin has turned things around at the plate in May after a slow start in April and has been one of the International League's best run producers this month.

In May, Loftin is slashing .321/.392/.536 (27-for-84) with 23 runs batted ... this month, he leads Omaha with 23 RBI, 27 hits and 45 total bases, tied 5th in the league in RBI.

Loftin enters today's game on a 10-game hitting streak and 14-game on base streak, his hitting streak is Omaha's longest this season, his on-base streak is tied with Samad Taylor for the longest (acitve and in 2023).... he's hitting .390 (16-for-41) on the hitting streak (since May 16) and has a .403 OBP in his on-base streak (since May 10).

CHALLENGING THE SYSTEM

Omaha challenged three pitches in yesterday's ABS Challenge game and were 1-for-3, with all two challenges made by catcher **Logan Porter** and one from pitcher **Jonah Dipoto**.

poto.
As a team, Omaha is 17-for-42 (40.5%) in challenges this season, catcher Jakson Reetz alone has made over half of those, is 10-for-23 (43%) ... the rest of the team combined is 7-for-19 (36.8%).
Dipoto successfully challenged a ball called in the bottom of the fifth inning, the first successful challenge (of four) this season by a Storm Chasers pitcher.

AT A GLANCE RECENT (L1) Last 5 Games Last 10 Games.....

HOME/AWAY

Last 20 Games.....

Home Games.....9-16 Away Games......12-11

TIME OF DAY

Night Games.....12-17 Day Games9-10

MONTH

March......1-0 April.....9-15 May.....11-12 August.....

September..... **OPPONENT**

vs. Columbus.....

vs. Gwinnett......1-5 vs. Indianapolis.....3-0 vs. Louisville2-4 vs. Memphis..... vs. Nashville.....2-4

vs. Rochester..... vs. Scranton/WB......3-3

vs. St. Paul2-3 vs. Toledo6-6

DAY OF THE WEEK

on Monday..... on Tuesday 1-7 on Wednesday2-6 on Thursday3-5 on Friday7-2 on Saturday......3-5

ı	orr surrauy 2
	THIS WEEK'S SERIES
	Record2-3
	Batting Average(.266)
	Runs/Per Game24/4.8
	Home Runs 4
	ERA 5.79 (27 ER / 42.0 IP)
	Strikeouts (K/9)44 (9.43)
	Saves/Opportunities 1/2





QUICK FACTS 2011 (1969-2010: Omaha Royals) Founded Colors. Royal Blue, Twister Gold, Blackout Black ..International League (Since 2021) LeagueAlliance Baseball Omaha LLC Ownership. General Manager. ..Laurie Schlender (4th Year) Home Ballpark (Capacity)Werner Park (9,023, 6,254 fixed seats) Dimensions.. LF- 310 CF- 402 RF- 315

Ø ROSTI	ER BREAK	DOWN							
Age 230	Native of Cuba		1						
Age 244	Native of Panama								
Age 254	Native of United States								
Age 2610	Native of Venezuela								
Age 275	Acquired by Royals via Free Agency8								
Age 281	(International)1	(Minor League)4	(Undrafted)3						
Age 292	Acquired by Royals via Trade7								
Age 302	Acquired by Royals v	ia First Year Playe	er Draft13						
Age 310	(High School)0	(Rounds 1-5)4	(2015-17 Drafts)2						
Age 320	(2nd Year/College)1	(Rounds 6-10)4	(2018 Draft)5						
Average Age 26 Years 130 Days	(3rd Year/College)9	(Rounds 11-20)2	(2019 Draft)4						
Median Age26	(4th+ Year/College)3	(Rounds 21-40)3	(2020 Draft)2						

PRO-NUN-SEE-AY-SHUNS

PLA	YERS
O SAMAD TAYLOR	(suh-mod)
2 RYAN GOINS	(GO-ins)
	(duhn-ginn)
12 JOHAN CAMARGO	(YO-hahn cuh-MAR-go)
16 DAIRON BLANCO	(DYE-rone)
17 ANGELO CASTELLANO	(kass-tay-AH-noh)
36 DANIEL MENGDEN	(MING-den)
	(coh-wahr)
41 ANDRÉS NÚÑEZ	(ahn-drez NOON-yez)
50 MAX CASTILLO	(ca-STEE-yo)
	(dih-POH-to)
	(va-neez-ee-ah-no)
58 BROOKS KRISKE	(KRISS-kee)
	CHES
	(jursh-LEE)
I	(Nova-REE-tah)
52 BIJAN RADEMACHER	(bee-ZHON RAH-de-moch-err)

UNIFORM RECORDS





RECENT TRANSACTIONS

2023 BREAKING ROSTER

Pitchers (15): RHP Max Castillo, LHP Austin Cox, RHP Jonathan Heasley, RHP Jackson Kowar, RHP Brooks Kriske, LHP Marcelo Martinez, RHP Mike Mayers, RHP Andrés Núñez, LHP Drew Parrish, LHP Evan Sisk, RHP Collin Snider, RHP Josh Staumont, LHP Josh Taylor, RHP Ryan Weiss, RHP Nick Wittgren

Catchers (3): Freddy Fermin, Logan Porter, Jakson Reetz

Infielders (6): CJ Alexander, Angelo Castellano, Maikel Garcia, Nick Loftin, Nick Pratto, Samad Taylor

Outfielders (3): Dairon Blanco, Tucker Bradley, Brewer Hicklen

14.	5/2	C Freddy Fermin recalled by KANSAS CITY from Omaha	34. 5/12	RHP Brett de Geus assigned to Omaha and placed on the Development List
15.		LHP <u>Josh Dye</u> released	35. 5/16	INF Nicky Lopez sent on a rehab assignment to Omaha
16.	5/3	RHP Jonah Dipoto transferred to Omaha from NW Arkansas (AA)	36.	INF Johan Camargo activated from the 7-Day Injured List
17.		LHP Walter Pennington transferred to Omaha from NW Arkansas (AA)	37.	RHP Max Castillo optioned to Omaha
18.		LHP Austin Cox selected by Kansas City from Omaha	38.	RHP <u>Jackson Kowar</u> recalled by KANSAS CITY from Omaha
19.		RHP <u>Jose Cuas</u> optioned to Omaha	39. 5/17	RHP Mike Mayers selected by KANSAS CITY from Omaha
20.	5/4	LHP Marcelo Martinez played on the Development List	40. 5/19	LHP Anthony Veneziano transferred to Omaha from NW Arkansas (AA)
21.		OF <u>Franmil Reyes</u> optioned to Omaha	41.	RHP Max Castillo recalled by KANSAS CITY from Omaha
22.		INF Clay Dungan activated from the 7-Day Injured List	42. 5/20	RHP <u>Jackson Kowar</u> optioned to Omaha
23.		LHP <u>Austin Cox</u> optioned to Omaha	43.	RHP Ryan Weiss released
24.	5/5	RHP Jonathan Heasley recalled by KANSAS CITY from Omaha	44. 5/22	INF Nicky Lopez returned to KANSAS CITY from rehab assignment to Omaha
25.		OF Nate Eaton recalled by KANSAS CITY from Omaha	45. 5/23	INF Greyson Jenista activated by Omaha
26.	5/6	RHP Daniel Mengden activated from the Development List	46.	INF CJ Alexander placed on the 7-Day Injured List
27.	5/7	LHP Daniel Lynch 's rehab assignment transferred to Omaha	47.	RHP Nick Wittgren selected by KANSAS CITY from Omaha
28.		RHP Jonathan Heasley optioned to Omaha	48.	RHP Max Castillo optioned to Omaha
29.		RHP Max Castillo recalled by KANSAS CITY from Omaha	49. 5/24	OF Nate Eaton optioned to Omaha
30.	5/8	RHP <u>Jose Cuas</u> recalled by KANSAS CITY from Omaha	50. 5/26	OF <u>Drew Waters</u> returned to KANSAS CITY from rehab assignment
31.		RHP <u>James McArthur</u> optioned to Omaha	51. 5/28	LHP Daniel Lynch returned to KANSAS CITY from rehab assignment
32.		OF Franmil Reyes designated for assignment.	52.	INF CJ Alexander activated from the 7-Day Injured List
33.	5/9	OF Drew Waters sent on a rehab assignment to Omaha	53.	INF Greyson Jenista transferred to NW Arkansas (AA) from Omaha





MANAGER: Mike Jirschele • #23

- Mike Jirschele returns for his 15th season as Omaha's manager, his 18th season managing in Minor League Baseball and 32nd season overall with the Royals organization, named to the position of Storm Chasers manager on January 13, 2023, after previously managing Triple-A Omaha from 1995-97 and 2003-13.
- Jirschele served on the Kansas City Royals coaching staff as the Third Base Coach from 2014-19 and won the World Series in 2015. Jirschele most recently served as the bench coach under manager Chris Widger during the 2022 season with the Double-A Northwest Arkansas Naturals. He spent the 2021 season as Widger's bench coach for the High-A Central champion Quad Cities River Bandits and served as Special Assistant to the General Manager in 2020.
- In his second stint as Omaha's manager, over 11 years from 2003 to 2013, he led the team to four division titles, three consecutive trips to the Pacific Coast League Championship Series (2011-2013), two PCL titles (2011, 2013) and the team's first of two Triple-A National Championships in 2013.
- He earned the 2011 Mike Coolbaugh Award for outstanding baseball work ethic, knowledge of the game and skill in mentoring young players on the field and he is a four-time recipient of the Dick Howser Award (1992, 1994, 2005, 2011), recognizing outstanding work in player development within the Royals organization.
- Prior to his time with Omaha and Kansas City, he served as the Royals Minor League Infield Coordinator for four years, from 1998-2002, and he held managerial positions with Wilmington (1994), Rockford (1993) and the Gulf Coast Royals (1992).
- Frame He appeared 999 games in the Minor Leagues across 13 years, between 1977 and 1990, including 22 games with the Omaha Royals between 1988 and 1989.



PITCHING COACH: DANE JOHNSON • #59

- p Dane Johnson enters his fourth year in the Royals organization and as the Storm Chasers pitching coach, after joining Kansas City ahead of the 2020 season. 2023 marks his 24th season coaching overall.
- Fig. He previously spent one season in the Miami Marlins organization (2019) as a Pitching Consultant and 19 seasons with the Toronto Blue Jays as a Minor League Pitching Coach from 2000-03, Pitching Coordinator from 2004-14 and Major League Bullpen Coach from 2015-18.
- Prior to entering coaching, spent 15 years as a player, including over 280 games in the Minor Leagues and parts of three seasons in the Majors with the Chicago White Sox (1994), Blue Jays (1996) and Oakland Athletics (1997), also playing two seasons (1990-1991) in the Chinese Professional Baseball League.
- Johnson and his wife, Gina, reside in Palm Harbor, Florida. They have two children: a daughter, Madison (31), and son, Cobi (27).



HITTING COACH: BIJAN RADEMACHER • #52

- **Bijan Rademacher** (bi-ZHON RAH-de-moch-err) joins the Royals as the Omaha Storm Chasers Hitting Coach this year after spending the last two years with the Arizona Diamondbacks as their Minor League Hitting Coordinator (2021) and ACL Hitting Coach (2022).
- Prior to coaching, he spent eight years playing professionally (2012-2019), spanning seven seasons in the Chicago Cubs organization (2012-18) and slashed .280/.361/.402 over 702 career MiLB games, reaching as high as Triple-A. He also played one season in independent baseball (2019) with the New Britain Bees in the Atlantic League, in addition to an offseason in the Mexican Pacific Winter League.
- g Over 243 career Triple-A games with the Iowa Cubs, he played 11 games at Werner Park and was a .378 hitter (14-for-37) with one homer and 5 runs batted in while playing in Omaha.
- Rademacher lives in Tempe, Arizona with his wife Melissa.



BENCH COACH: David Noworyta • #33 (3rd Base Coach)

- David Noworyta (Nova-REE-tah) enters his second year in the Royals organization and first as Omaha's Bench Coach, after making his coaching debut in 2022 as the Assistant Hitting Coach for the River Bandits Kansas City's High-A affiliate.
- Prior to coaching, he spent four years playing professionally (2018-21), including three minor league seasons in the Detroit Tigers organization (2018-20), and one with the Independent Pioneer League's Billings Mustangs in 2021. Before signing with Detroit in 2018, Noworyta graduated from the University of Hawaii with a bachelor's degree in communications and journalism, and played in parts of three seasons for their baseball team.
- 🗷 Noworyta attended Holy Cross Academy (N.J.), where he played baseball and basketball, and was selected by the Royals in the 37th round of the 2014 MLB Draft. He resides in Hainesport, N.J. in the offseason.



CERTIFIED ATHLETIC TRAINER: James Stone

- James Stone is entering his fifth season as the Certified Athletic Trainer for the Storm Chasers after serving the previous seven seasons with the Wilmington Blue Rocks (Royals High-A), including the 2015 season, in which he was named Carolina League Athletic Trainer of the Year.
- He joined the Kansas City organization in 2010 as the athletic trainer for the Class-A Burlington Bees. He came to the Royals after spending one season with the Central Valley Coyotes (Fresno, California) in Arena Football 2.
- Stone worked three seasons in the Florida Marlins organization, with stops in Jupiter (2008), Greensboro (2007) and Jamestown (2006), winning New York-Penn League Trainer of the Year honors in 2006.
- He was the Strength and Conditioning Coach for the Baltimore Orioles Class-A affiliate, the Delmarva Shorebirds, in 2005.
- Stone graduated with a bachelor's of science in kinesiology from Cal State-Northridge. He resides in Simi Valley, California with his dog, Ozzie.



STRENGTH & CONDITIONING COACH: YANNICK PLANTE

- Yannick Plante is entering his third season as the Strength & Conditioning Coach for the Storm Chasers, after being slated to serve in that role with Northwest Arkansas in 2020.
- g He began with the Kansas City Organization in 2019 as the athletic trainer for the Burlington Royals (Advanced Rookie, Appalachian League. He was then a staff member of the Surprise Saguaros of the Arizona Fall League in the fall of 2019.
- Plante has a master's degree in kinesiology from the University of Calgary and a bachelor's degree in human kinetics with specialization in biophysics from the University of Ottawa. He currently lives in Ottawa, Ontario.



TONY MEDINA

MINOR LEAGUE/LATIN AMERICA

MEDICAL COORDINATOR

BEN NICHOLAS
LAYER DEVELOPMENT TRAINEE

JEREMY OWENS
PLAYER DEVELOPMENT TRAINER







	Jonathan Heasley - Pitching - Stat Splits - 2023 - Regular Season																									
Split	Team	W	L	ERA	G	GS	CG	SHO	sv	IP	Н	R	ER	HR	HB	BB	IBB	so	WHIP	AVG	AB	WP	BK	GIDP	TBF	NP-S
Home Games	OMA	0	4	7.58	4	4	0	0	0	19.0	27	20	16	5	0	9	0	8	1.89	.338	80	0	0	3	91	334 - 207
Away Games	OMA	0	1	3.38	1	1	0	0	0	5.1	7	2	2	1	0	1	0	1	1.50	.318	22	0	0	0	23	85 - 59
Day Games	OMA	0	2	7.45	2	2	0	0	0	9.2	15	9	8	3	0	4	0	4	1.97	.349	43	0	0	1	48	185 - 115
Night Games	OMA	0	3	6.14	3	3	0	0	0	14.2	19	13	10	3	0	6	0	5	1.70	.322	59	0	0	2	66	234 - 151
On Grass	OMA	0	5	6.66	5	5	0	0	0	24.1	34	22	18	6	0	10	0	9	1.81	.333	102	0	0	3	114	419 - 266
April	OMA	0	4	6.16	4	4	0	0	0	19.0	28	17	13	5	0	7	0	6	1.84	.341	82	0	0	3	90	328 - 211
May	OMA	0	1	8.44	1	1	0	0	0	5.1	6	5	5	1	0	3	0	3	1.69	.300	20	0	0	0	24	91 - 55
On Tuesdays	OMA	0	2	8.38	2	2	0	0	0	9.2	12	9	9	2	0	5	0	5	1.76	.316	38	0	0	1	44	165 - 101
On Wednesdays	OMA	0	1	3.38	1	1	0	0	0	5.1	7	2	2	1	0	1	0	1	1.50	.318	22	0	0	0	23	85 - 59
On Thursdays	OMA	0	1	7.20	1	1	0	0	0	5.0	6	7	4	1	0	3	0	2	1.80	.316	19	0	0	1	23	75 - 46
On Sundays	OMA	0	1	6.23	1	1	0	0	0	4.1	9	4	3	2	0	1	0	1	2.31	.391	23	0	0	1	24	94 - 60
In games following a win	OMA	0	3	7.71	3	3	0	0	0	14.0	21	13	12	4	0	6	0	6	1.93	.344	61	0	0	2	68	259 - 161
In games following a loss	OMA	0	2	5.23	2	2	0	0	0	10.1	13	9	6	2	0	4	0	3	1.65	.317	41	0	0	1	46	160 - 105
Starter	OMA	Λ	5	6 66	5	5	Λ	Λ	Λ	24.1	3/1	22	10	6	٥	10	Λ	۵	1 91	333	102	Λ	Λ	3	11/	410 266

Starter	OIVIA	0 5	0.00	5	5	0 () 0	24.1	34	22	10 0	0	10	U	9	1.01 .3	33 102	. 0	U	3	114 4	419 - 200
	_									litting - St			•									
Split	Team	AVG	G	AB	R	Н	2B	3B	HR	RBI	BB	IBB	so	SB	CS	OBP	SLG	OPS	HBP	SAC	SF	GIDP
vs Left	OMA	.217	5	46		10	2	1	3	12	4	0	4			.275	.500	.775	0	1	1	1
vs Right	OMA	.429	5	56		24	7	0	3	9	6	0	5			.484	.714	1.198	0	0	0	2
Team is ahead	OMA	.545	3	11		6	2	1	1	5	2	0	1			.615	1.182	1.797	0	0	0	0
Team is behind	OMA	.405	5	42		17	3	0	4	12	3	0	1			.435	.762	1.197	0	1	1	1
Score is tied	OMA	.224	5	49		11	4	0	1	4	5	0	7			.296	.367	.663	0	0	0	2
Batting First	OMA	.143	5	14		2	1	0	1	3	0	0	0			.143	.429	.572	0	1	0	0
Batting Second	OMA	.286	5	14		4	2	0	0	1	1	0	3			.333	.429	.762	0	0	0	0
Batting Third	OMA	.500	5	10		5	1	0	1	4	3	0	0			.571	.900	1.471	0	0	1	0
Batting Fourth	OMA	.385	5	13		5	1	0	1	3	1	0	1			.429	.692	1.121	0	0	0	1
Batting Fifth	OMA	.385	5	13		5	1	1	2	6	1	0	2			.429	1.077	1.506	0	0	0	0
Batting Sixth	OMA	.333	5	9		3	1	0	0	1	3	0	0			.500	.444	.944	0	0	0	0
Batting Seventh	OMA	.100	5	10		1	0	0	0	1	0	0	1			.100	.100	.200	0	0	0	1
Batting Eighth	OMA	.333	5	9		3	1	0	1	1	1	0	0			.400	.778	1.178	0	0	0	1
Batting Ninth	OMA	.600	5	10		6	1	0	0	1	0	0	2			.600	.700	1.300	0	0	0	0
Leading Off	OMA	.346	5	26		9	2	0	2	2	1	0	2			.370	.654	1.024	0	0	0	0
First Inning	OMA	.222	5	18	1	4	1	0	0	1	2	0	2	0	1	.300	.278	.578	0	0	0	1
Second Inning	OMA	.211	5	19	0	4	1	0	0	0	0	0	3	0	0	.211	.263	.474	0	0	0	0
Third Inning	OMA	.211	5	19	1	4	3	0	0	1	1	0	2	0	0	.250	.368	.618	0	0	0	0
Fourth Inning	OMA	.409	5	22	8	9	2	1	2	8	5	0	1	1	0	.519	.864	1.383	0	0	0	2
Fifth Inning	OMA	.526	5	19	9	10	1	0	2	9	1	0	1	1	0	.524	.895	1.419	0	1	1	0
	OMA	.600	2	5	3	3	1	0	2	2	1	0	0	0	0	.667	2.000	2.667	0	0	0	0
Sixth Inning	OMA	.322	5	59	3	19	6	0	4	4	5	0	6	U	U	.375	.627	1.002	0	0	0	0
Bases Empty																						
Runner at 1st	OMA	.400	5	15		6	2	0	0	2	3	0	2			.500	.533	1.033	0	0	0	1
Runner at 2nd	OMA	.286	4	14		4	1	0	1	5	1	0	1			.333	.571	.904	0	0	0	0
Runner at 3rd	OMA	.667	1	3		2	0	0	1	3	0	0	0			.667	1.667	2.334	0	0	0	0
Runners at 1st & 2nd	OMA	.000	5	7		0	0	0	0	0	1	0	0			.125	.000	.125	0	1	0	2
Runners at 1st & 3rd	OMA	.000	1	0		0	0	0	0	0	0	0	0			.000	.000	.000	0	0	0	0
Runners at 2nd & 3rd	OMA	.667	3	3		2	0	0	0	4	0	0	0			.500	.667	1.167	0	0	1	0
Bases Loaded	OMA	1.000	1	1		1	0	1	0	3	0	0	0			1.000	3.000	4.000	0	0	0	0
Runners On	OMA	.349	5	43		15	3	1	2	17	5	0	3			.408	.605	1.013	0	1	1	3
Scoring Position	OMA	.321	5	28		9	1	1	2	15	2	0	1			.355	.643	.998	0	1	1	2
No Outs	OMA	.341	5	41		14	3	1	3	8	3	0	4			.386	.683	1.069	0	1	0	0
One Out	OMA	.290	5	31		9	4	0	1	4	3	0	3			.343	.516	.859	0	0	1	3
Two Outs	OMA	.367	5	30		11	2	0	2	9	4	0	2			.441	.633	1.074	0	0	0	0
Ahead in Count	OMA	.333	5	30		10	1	0	2	6	0	0	1			.333	.567	.900	0	0	0	1
Behind in Count	OMA	.286	5	28		8	4	0	1	3	10	0	6			.462	.536	.998	0	0	1	0
0-0 Count	OMA	.400	5	20		8	1	1	1	9	0	0	0			.400	.700	1.100	0	0	0	1
0-1 Count	OMA	.538	5	13		7	0	0	1	5	0	0	0			.538	.769	1.307	0	0	0	1
0-2 Count	OMA	.143	5	7		1	0	0	0	0	0	0	1			.143	.143	.286	0	0	0	0
1-0 Count	OMA	.222	5	9		2	0	0	0	0	0	0	0			.222	.222	.444	0	0	0	0
1-1 Count	OMA	.714	5	7		5	2	0	1	2	0	0	0			.714	1.429	2.143	0	1	0	0
1-2 Count	OMA	.200	5	10		2	1	0	1	1	0	0	0			.200	.600	.800	0	0	0	0
2-0 Count	OMA	.000	5	3		0	0	0	0	0	0	0	0			.000	.000	.000	0	0	0	0
2-1 Count	OMA	.500	5	2		1	1	0	0	1	0	0	0			.333	1.000	1.333	0	0	1	0
2-2 Count	OMA	.176	5	17		3	1	0	1	1	0	0	2			.176	.412	.588	0	0	0	1
3-0 Count	OMA	.000	4	0		0	0	0	0	0	1	0	0			1.000	.000	1.000	0	0	0	0
3-1 Count	OMA	.000	5	0		0	0	0	0	0	4	0	0			1.000	.000	1.000	0	0	0	0
				14		5	3	0	1	2							.786	1.312	0	0	0	0
3-2 Count	OMA	.357	5	14						2	5	0	6			.526	./00					







#50 MAX CASTILLO

RIGHT-HANDED PITCHER

BORN: May 4, 1999 in Caracas, Venezuela (Age 24)

HOMETOWN: Caracas, Venezuela **RESIDES:** Caracas, Venezuela **HEIGHT/WEIGHT:** 6'2" / 285 LBS

TRADED: August 2, 2022 – from Toronto with Samad Taylor to

Kansas City in exchange for Whit Merrifield.

SIGNED: September 25, 2015 – International Free Agent (Toronto)

MLB SERVICE TIME: 56 Days

SEASON WITH STORM CHASERS: 2nd Season

SCOUTING REPORT (4SFB, CH, SL)

FASTBALL: Sits 90-92 mph, averages 91.2. ... Last appearance: Threw it 45% of the time (34/76 pitches), season usage: 55% CHANGEUP: Sits 84-87 mph, averages 95.7 ... Last appearance: Threw it 30% of the time (23/76 pitches), season usage: 25% SLIDER: Sits 81-85 mph, averages 82.8 ... Last appearance: Threw it 25% of the time (19/76 pitches), season usage: 2-%

LAST OUTING: Sunday, May 21 @ CHICAGO (AL

In his second stint with the Royals, made his fourth MLB appearance this year ... was the "bulk" pitcher behind opener Carlos Hernandez ... threw a scoreless 3rd inning. allowed a solo homer to Luis Robert Jr, in the 4th ... allowed 3 runs on 3 hits in the 5th, then a 1-2-3 6th inning, retired six straight between the 5th and 7th innings ... three singles with two outs in the 7th ended his outing ... tied a season-high with five runs allowed.

2023 SEASON (0-5 IN GAMES CASTILLO STARTS)

- Has the lowest swinging strike % (7.4%) of any Omaha pitcher (min. 10.0 IP), also the lowest K/9 (3.33) Appeared in 4 Cactus League games for the Royals and went 2-0 with a 11.12 ERA (7 ER in 5.2 IP) and 7 K. Optioned to Omaha (AAA) on March 22 and opened the season with the Storm Chasers, went 0-5 over five starts.

- Optioned to Omaha (AAA) on March 22 and opened the season with the Storm Chasers, went 0-5 over five starts. Recalled by Kansas City on May 7 and pitched in 4 games out of the bullpen for the Royals across two stints ... was twice the "bulk" pitcher behind an opener ... optioned May 16 recalled May 19 without pitching for Omaha, optioned again May 23. Started twice in home-opening vs. Toledo (4/4 and 4/9) ... allowed 4 runs over 4.1 innings in both starts. Was supposed to start 4/15 @ lowa and then 4/16 @ lowa [61], but neither game was played due to inclement weather, his turn in the rotation was skipped and didn't pitch again until 4/20 vs. Gwinnett. In his last two starts with Omaha before being recalled, pitched into the sixth inning (4/26 @ Nashville, 5/2 vs. Louisville) In his 1st appearance in the Majors this season on May 8 vs. the White Sox, recorded the final 8 outs of the Royals 12-5 win, allowing 1 run on 2 hits and 2 walks ... served as the bulk pitcher behind Josh Taylor May 12 @ Milwaukee, allowed 2 runs in 4.1 innings. Threw 2.1 hitless and scoreless frames Monday May 15 @ San Diego, struck out three and walked just one.

CAREER NOTES

- Began the 2022 season in the Toronto Blue Jays organization and made 20 appearances (11 in the Minor Leagues and 9 in the big leagues) before being acquired by Kansas City in a trade on August 2 with Samad Taylor in exchange for Whit Merrifield ... had three stints with the Royals: August 18-20, September 4-7 and September 25 through the end of the season. Started the year hack in New Hampshire (AAA), where he posted a 3-1 record with a 3.10 ERR (10 ER in 29.0 IP) before earning a promotion on May 15 to Buffalo (AAA), where his success carried over into a 2-0 record and a 0.66 ERA (2 ER in 27.1 IP) over five games (three starts). Made his MLB debut on June 19 vs. the Yankees, pitching in relief and allowing two runs on two hits over 1.0 inning of work. After being traded to Kansas City minutes before the Trade Deadline from Toronto, was assigned to Omaha (AAA) and appeared in two games before being recalled to make his Royals debut on August 18 @ Tampa Bay. Pitched to a 2.97 ERA (10 ER in 30.1 IP) in his first 11 MLB games (4 starts), including two starts with the Royals where he allowed just 3 R in 9.2 IP ... but in his final three outings (two starts) of the year, allowed 16 R on 15 H in 9.0 IP, raising his ERA from 2.97 to 5.95. Across three stints with Omaha, pitched in seven games (six starts) with 22 strikeouts in 21.1 innings.
- Spent the entire season with the New Hampshire Fisher Cats (AA), appearing in 21 games (20 starts) while going 11-4 with a 4.85 ERA (55 ER in 102.0 IP) and 89 strikeouts ... 2021 marked his third consecutive season with double-digit wins and triple-digit innings. Led all Double-A pitchers with 11 wins, while third in the league in innings pitched and tied fourth in starts ... among qualified pitchers in the Double-A Northeast league, was fourth in opponents' average (.265), fifth in ERA and fifth in WHIP (1.38).
- Spent the entire season with the Dunedin Blue Jays (A+) and made 24 starts, while going 11-5 with at areere-best 2.69 ERA (39 ER in 130.1 IP), en route to being named a Florida State League postseason All-Star ... made six scoreless starts, with at least one in each month.

 Ranked as one of the best pitchers in Toronto's system, tied for the organization lead in W, while 4th in IP, tied 4th in GS and 5th in K ... among qualified Blue Jays Minor League pitchers, 2nd in the system in ERA, 2nd in WHIP (1.10) and 3rd in opponents' average (.235).

- \$18.5 Spent his first year of full-season ball with the Lansing Lugnuts (A), making 28 appearances (22 starts) with a 10-5 record and 4.52 ERA (66 ER in 131.1 IP) ... ranked tied third in the Midwest League in wins, seventh in innings pitched and tied ninth in strikeouts ... among Blue Jays farmhands, ranked sixth in strikeouts and tied seventh in wins. Set career highs in innings (131.1) and strikeouts (115) en route to being named a Midwest League Midseason All-Star, pitched 1.0 scoreless inning with two strikeouts in the Midwest League All-Star Game on June 19 at Lansing's home field Cooley Law School Stadium. Made three straight scoreless starts on June 15 vs. South Bend (CHC), June 23 vs. Great Lakes (LAD) and June 28 @ Great Lakes, a span in which he allowed just 10 hits and five walks while striking out 14 ... those three starts represent a large chunk of the longest scoreless streak of his career, 20.1 scoreless innings between June 15 and July 3.
- Spent the entire season with the Bluefield Blue Jays (R) in the Appalachian League, going a perfect 6-0 across 10 starts with a 3.80 ERA (20 ER in 47.1 IP) ... struck out 52 batters while walking only 7, producing the highest SO/9 of his career (9.89). Pitched 5.0 innings in 7 of his 10 starts, including three scoreless outings.

- Fig. 2. Split his first professional season between Toronto's Rookie affiliates in the Dominican Summer League and Gulf Coast League, making 13 combined appearances (12 starts) while pitching to a 4.14 ERA (23 ER in 50.0 IP) and a 1.22 WHIP. Was transferred from the DSL Blue Jays to the GCL Blue Jays less than a month into the season, on June 24, after four outings in the DSL where he never allowed more than one run in a game.

9	Season / Career Hid	GHS	
SEASO	ON	CAREER	
Last: <u>5/2/2023 vs. Louisville</u> 5.1 (2	(2x) INNINGS PITCHED	7.0 (3x) <i>Last:</i> <u>5/20/2022 vs. Syracuse</u>	
<u>4/9/2023 vs. Toledo</u> 9	HITS ALLOWED	10 (2x) Last: 8/7/2021 vs. Hartford	
<u>4/20/2023 vs. Gwinnett</u> 7	RUNS ALLOWED	8 (2x) Last: 6/10/2018 @ Fort Wayne	
Last: <u>5/21/2023 @ CHICAGO (AL)</u> 5 (2:	x) EARNED RUNS ALLOWED	8 (2x) Last: 6/10/2018 @ Fort Wayne	
<u>4/9/2023 vs. Toledo</u> 2	HOME RUNS ALLOWED	2 (11x) Last: <u>10/2/2022 @ CLEVELAND</u>	
Last: 5/12/2023 @ MILWAUKEE 3 (3.	(3x) WALKS ALLOWED	4 (6x) Last: 9/25/2022 vs. SEATTLE	
<u>5/12/2023 @ MILWAUKEE</u> 4	STRIKEOUTS	9 <u>5/30/2018 vs. Lake County</u>	
Last: <u>5/2/2023 vs. Louisville</u> 24 (2	2x) BATTERS FACED	26 (3x) Last: <u>5/20/2022 vs. Syracuse</u>	
<u>4/9/2023 vs. Toledo</u> 94	PITCHES THROWN	97 <u>7/30/2018 @ Dayton</u>	
<u>4/9/2023</u> 3.21	IP SCORELESS STREAK	20.1 IP 6/15/2018 to 7/3/2018	

	2023	Run	SUPI	PORT	(О м	AHA S	Star	ts O	NLY)		
RUNS SCORED	0	1	2	3	4	5	6	7	8	9	10+
GAMES	2	2		1							
PLAYER W-L	0-2	2 0-2		0-1							
Toam W-I	0-1) n_2		0-1							

		20	23 GAME-B	Y -(GA	M	E							
DATE	OPPONENT	RES	LEFT GAME	DEC	IP	Н	R	ER	HR	НВ	BB	S0	BF	NP-S
4/4	vs. Toledo	L, 9-2	Top 5th, losing 4-1	L	4.1	6	4	4	1	0	2	2	20	74 - 46
4/9	vs. Toledo	L, 8-2	Top 5th, losing 4-1	L	4.1	9	4	3	2	0	1	1	24	94 - 60
4/20	vs. Gwinnett	L, 9-3	End 5th, losing 7-3	L	5.0	6	7	4	1	0	3	2	23	75 - 46
4/26	@ Nashville	L, 5-0	Bottom 6th, losing 2-0	L	5.1	7	2	2	1	0	1	1	23	85 - 59
5/2	vs. Louisville	L, 10-4	Top 6th, losing 4-0	L	5.1	6	5	5	1	0	3	3	24	91 - 55
5/8*	CHICAGO (AL)	W, 12-5	END 9TH, WON 12-5	-	2.2	2	1	1	0	1	2	1	13	47 - 30
5/12*	@ MILWAUKEE	L, 5-1	BOTTOM 6TH, LOSING 3-0	-	4.1	6	2	2	1	0	3	4	20	80 - 49
5/15 *	@ SAN DIEGO	L, 4-0	MIDDLE 7TH, LOSING 3-0	-	2.1	0	0	0	0	0	1	3	8	42 - 25
5/21*	@ CHICAGO (AL)	L, 5-2	BOTTOM 7TH, LOSING 5-2	_	4.2	8	5	5	1	0	0	1	22	76 - 52

(Q) Indicates Quality Start

BABIP

.315

*Indicates Relief Appearance

vs. St. Paul in 2023

INDICATES GAME WITH KANSAS CITY

20	23 B	ATTED	BALL!	Statis"	rics (1	RIPLE	-A On	ILY)	
GB/FB	LD%	GB%	FB%	IFFB%	HR/FB	Pull%	Cent%	Орро%	SwStr%
1.06	22 10/	20.60/	27 40/	22 E0/	17 60/	47.40/	27.40/	25 20%	7.40/

25.3% | /.4% 17.6% 47.4%

W L ERA G GS CG SHO GF HLD SV SVO IP H R ER HR HB BB IBB SO WHIP AVG

			VS	i. S	ŌΤ.	P	NUL	. Н	ITTERS IN	ı 2 0	23	3						
PLAYER	AVG AB	Н	2B	3B	HR	RBI	BB	SO	PLAYER	AVG	AB	Н	2B	3B	HR	RBI	BB	SO

										CA	RE	ER I	PIT	CHI	NG												
SEASON	I TEAM	W	L	ERA	G	GS	CG	SHO	SV	SVO	IP	Н	R	ER	HR	HB	BB	IBB	SO	WHIP	AVG	AB	WP	BK	GIDP	TBF	NP-S
2016	DSL Blue Jays (R)	0	0	2.45	4	3	0	0	0	0	11.0	7	3	3	0	1	3	0	11	0.91	.175	40	2	0	0	44	79 - 62
	GCL Blue Jays (R)	2	3	4.62	9	9	0	0	0	0	39.0	38	23	20	2	3	13	0	29	1.31	.257	148	6	0	3	169	286 - 220
2017	Bluefield (R)	6	0	3.80	10	10	0	0	0	0	47.1	54	23	20	4	1	7	0	52	1.29	.284	190	4	1	4	200	730 - 505
2018	Lansing (A)	10	5	4.52	28	22	0	0	1	2	131.1	142	74	66	12	7	42	0	115	1.40	.277	512	13	3	10	568	2033 - 1320
2019	Dunedin (A+)	11	5	2.69	24	24	0	0	0	0	130.1	115	46	39	8	4	28	0	114	1.10	.235	489	3	0	8	523	2004 - 1346
2020																											
2021	New Hampshire (AA)	11	4	4.85	21	20	0	0	0	0	102.0	106	60	55	12	4	35	0	89	1.38	.265	400	9	1	6	441	1669 - 1086
2022	New Hampshire (AA)	3	1	3.10	6	6	0	0	0	0	29.0	21	10	10	3	0	14	0	35	1.21	.198	106	2	0	0	122	465 - 287
	Buffalo (AAA)	2	0	0.66	5	3	0	0	0	0	27.1	10	2	2	2	1	10	0	29	0.73	.112	89	0	0	2	100	384 - 244
	Omaha (AAA)	1	1	8.44	7	6	0	0	0	0	21.1	35	24	20	3	2	9	0	22	2.06	.354	99	0	0	1	113	437 - 289
	TORONTO	0	0	3.05	9	2	0	0	0	0	20.2	15	9	7	4	0	5	0	20	0.97	.197	76	1	0	2	81	334 - 209
	KANSAS CITY	0	2	9.16	5	4	0	0	0	0	18.2	23	19	19	4	2	10	0	17	1.77	.307	75	1	0	1	89	363 - 223
2023	Omaha (AAA)	0	5	6.66	5	5	0	0	0	0	24.1	34	22	18	6	0	10	0	9	1.81	.333	102	0	0	3	114	419 - 266
	KANSAS CITY	0	1	5.14	4	0	0	0	0	0	14.0	16	8	8	2	1	6	1	9	1.57	.296	54	0	0	2	63	245 - 156
MAJOR	LEAGUE TOTALS (2 Seasons)	0	3	5.74	18	6	0	0	0	0	53.1	54	36	34	10	3	21	1	46	1.41	.263	205	2	0	5	233	942 - 588
Mino	r League Totals (7 Seasons)	46	24	4.04	119	108	0	0	1	2	563.0	562	287	253	52	23	171	0	505	1.30	.258	2175	39	5	37	2394	8506 - 5625





BULLPEN BRIEFS

PLAYER

CASTILLO

RHP • R/R • 6'2" • 285 lbs • 5/4/1999 (23) Traded from Toronto — 8/2/2022 Born/Resides: Caracas, Venezuela

COLEMAN

RHP • R/R • 6'5" • 235 lbs • 9/16/1996 (26) Traded from San Diego — 11/5/2020
Born: Potosi, Missouri • Resides: Mineral Point, Missouri

COX

LHP • L/L • 6'4" • 235 lbs • 3/28/1997 (26) 2018 MLB Draft —Round 5 (Mercer) Born: Macon, Georgia • Resides: Kansas City, Missouri

JONAH **DIPOTO**

RHP • R/R • 6'1" • 225 lbs • 9/3/1996 (26) 2019 MLB Draft —Round 35 (UC San Diego) Born: Queens, N.Y.. Resides: San Diego, Calif.

JONATHAN **HEASLEY**

RHP • R/R • 6'3" • 235 lbs • 1/27/1997 (26) 2018 MLB Draft —Round 13 (Oklahoma State) Born: Plano, Texas • Resides: Dallas, Texas

JACKSON **KOWAR**

RHP • R/R • 6'5" • 215 lbs • 10/4/1996 (26) 2018 MLB Draft —Round 1/33rd Overall (Florida) Born: Weddington, N.C. • Resides: Charlotte, N.C.

58 KRISKE

RHP • R/R • 6'3" • 210 lbs • 2/3/1994 (29) Signed 12/14/2022 as a Minor League Free Agent Born/Resides: Scottsdale, Arizona

48 McARTHUR

RHP • R/R • 6'7" • 230 lbs • 12/11/1996 (26) Traded from Philadelphia — 5/8/2023 Born/Resides: New Braunfels, Texas

36 MENGDEN

RHP • R/R • 6'1" • 215 lbs • 2/19/1993 (30) Signed 3/29/2023 as a Minor League Free Agent Born/Resides: Houston, Texas

ANDRÉS NÚÑEZ

RHP • R/R • 6'4" • 265 lbs • 9/20/1995 (27) 2018 MLB Draft - Round 29 (Florida International) Born/Resides: Southwest Ranches, Florida

53 PARRISH

LHP • L/L • 5'11" • 1195 lbs • 2/8/1997 (25) 2019 MLB Draft - Round 8 (Florida State, Born: Cape Canaveral, Fla. • Resides: Tallahassee, Fla.

WALTER PENNINGTON

LHP • L/L • 6'2" • 205 lbs • 4/14/1998 (25) Signed 8/19/2020 as an Undrafted Free Agent (Colo. School of Mines) Born: Englewood, Colo. • Resides: Broomfield, Colo.

SISK

LHP • L/L • 6'2" • 195 lbs • 4/23/1997 (26) *Traded from Minnesota* — 1/24/2023 Born: Pineville, N.C. • Resides: Chester, S.C.

COLLIN SNIDER

RHP • R/R • 6'4" • 205 • 10/10/1995 (27) 2017 MLB Draft –Round 12 (Vanderbilt) Born/Resides: Murfreesboro, Tennessee

56 VENEZIANO

LHP • L/L • 6'6" • 200 • 9/1/1997 (25) 2019 MLB Draft —Round 10 (Coastal Carolina) Born/Resides: Hackettstown, New Jersey

QUICK NOTES

Ranked by Baseball America as the No. 18 Royals prospect

2023: Appeared in 4 Cactus League games for the Royals and went 2-0 with a 11.12 ERA (7 ER in 5.2 IP) and 7 K ... opened the season with 0 maha and went 0-5 with a 6.66 ERA cross 5 starts, was recalled by KC on 5/7 and pitched in 3 games, allowed 3 ER in 9.0 IP (2.89 ERA), optioned to 0MA on 5/16.

2022: Began the 2022 season in the Blue Jays organization and made 20 appearances (11 in Mild) Before being traded to Kansas (from 8/2 with Samad Taylor in exchange for Whit Merrifield ... had three stints with the Royals ... in three stints with 0 maha, pitched in 7 games (6 starts) with 22 strikeouts in 21.1 innings.

2021: Spent the entire season with New Hampshire (AA), appearing in 21 games (20 starts) while going 11-4 with a 4.85 ERA (55 ER in 102.0 IP) and 89 strikeouts.

4SFB (90-92), CH, SL CONSECUTIVE BATTERS RETIRED: 0 SCORELESS STREAK: 0.0 IP

2023: Made his second consecutive Opening Day Roster with the Royals, but allowed 10 ER in 5.0 IP (18.00 ERA) in 5 games with 7 H, 7 BB & 5 K, ... has allowed 2 ER in 8.0 IP (2.25 ERA) with Omaha ... optioned to Omaha on 4/14, appeared in his first game 5/2 vs. LOU ... 20 of 31 outs he's recorded with Omaha this year are strikeouts (9 on 45FB & 17 10 n. Sweeper) 17.4 Z. V/9 (34 kin 10.1 IP) ranks 2nd in the organization among Royals minor league arms (min 10.1 IP).

2022: Spent nearly the entire season in Kansas (1rt, bitching in 68 games for the Royals with a 5-2 record and 2.78 (21 ER) in 680 IP) and 71 strikeouts ... 2nd-most appearances among rookie relievers, 8th in ERA, and 9th in strikeouts ... did not allow a HR over the final 20 in linings of the season ... pitched 1 amer for Omaha on May 24, 2021: Opened the season in NW Arkansas (AA) and assigned to Omaha on 7/8 ... earned his first MLB call-up on 9/20 and pitched in 5 games for Kansas City with 7 K in 6.1 IP.

4SFB (95-97), SW, SL CONSECUTIVE BATTERS RETIRED: 2 (5/26) SCORELESS STREAK: 0.1 IP (5/26)

2023; As a non-roster invitee, appeared in 4 Cactus League games for the Royals and went 0-1 with a 2.08 ERA (1 ER in 4.1 IP) and 8 K... 2 of 4 starts were scoreless (4/1 @ IND and 4/2/ @ NAS) ... contract selected by Kansas City on 5/3, threw 2.0 scoreless innings in MLB Debut vs. BAL 5/4, optioned 5/5, 2022; Spent the entire season with Omaha and made 29 appearances (24 starts) for the Storm Chazers, going 7-7 with Is 1st career save ... maintained a 4.21 ENA (69 ER in 44.7.1 IP) with a career-inigh 105 strikeouts __147.1 IP ranked 15 at young all Royals farmhands, while 24 Starts ranked 4th, 7 W ganked tied 4th and 105 K was 6th.

2021: Joined NW Arkansas (AA) at the end of May, made his 2021 debut 5/26 and remained with the Naturals through the end of the postseason, made 15 Double-A starts.

4SFB (90-92), CH, CB, CUT, SL | CONSECUTIVE BATTERS RETIRED: 1 (5/25) SCORELESS STREAK: 3.1 IP (5/25)

2 023; For the 2nd straight year, made his spring debut with a scoreless Cactus League inning against his dad's Seattle Mariners, on 2/26... opened the regular season with NW Arkanass (AA) and pitched 10.1 scoreless innings with 1 ER and 13 K across 7 relief outings ... assigned to Omaha (AAA) on 5/3, made his Triple A debut 5/4, struck out 2 and allowed 2 unearner runs.
 2 022: Pitched a scoreless Cactus League inning with a strikeout on 3/29 against his dad's Seattle Mariners, ppent the entire season with NW Arkanass (AA) and Jed the Naturals with 42 games pitched ... 11 8 N yel ranked second among Royals minor leagues finin, 60.0 IP 1/20 poponers' shatting average and 28.3 % KPs ranked 3rd.
 MISC: Full name IS Jonah Seaver Dipoto, after Iom Seaver ... father Jerry Dipoto is currently the President of Baseball Operations for the Seattle Mariners, formerly their GM.

SNK (92-94), SL, CB CONSECUTIVE BATTERS RETIRED: 2 (5/24)

SCORELESS STREAK: 2.2 IP (5/17 to 5/24)

2023; Appeared in 4 Cactus League games for the Royals (2 starts) and went 0-1 with a 17.36 ERA (18 ER in 9.1 IP) and 7 K.... 2 of first 4 starts were quality starts, 47 vs. 10L and 47.9 vs. GWN ..., called up 5/5 and threw 2.2 IP on 5/5 vs. DAK with 4 H. & 2 ER, optioned pack Omaha on 5/7.

7022: Spift the season between KC and Omaha, making 21 starts over four is this with the Works with the Chaeser. 2 If MLB starts ranked /1h among Major League rookies... opened the year in lipide-A made six starts before his first call-up to KC on 5/12 ... across all nine outings with Omaha, struck out 45 in 39 1 innings (10.3 K/9).

7021: Named Kansac City 5 Double-A Pitcher of the Year with NW Arkansas (A4) and spent much of the season with the Naturals before making his MLB debut with Kansas (Ity on 9/17 and finishing the year with the Royals ... in 22 appearances (21 starts) with NWA, went 7-3 with a 3.33 ERA (35 ER in 10.3.1 IP) and 120 strikeouts (10.3 K/9).

4SFB (92-94), CB, SL, CH, SNK CONSECUTIVE BATTERS RETIRED: 0

SCORELESS STREAK: 5.0 IP (5/11) 2023: After a scoreless season debut on April 2 @ IND, allowed at least 3 runs in 3 straight outings (1 start) ... first 4 outings were 2.0 IP+... 13 of 14 outings have been in relief. 7 of 14 appearances have been scoreless ... earned his first professional save with 1.2 scoreless innings on 5/5 vs LOU ... recalled by Kansas City 5/16, threw 2.1 scoreless innings on 5/19 @ CWS and optioned back to Omaha 5/20.
 2022: Made his first Opening Day roster with Kansas City, but only pitched in 7 games over three stirts with the Major League dub, also making 20 starts with Omaha (AAA) agoss three stirts, allowed less than two earned runs in 8 of his 20 starts with Omaha, including three scoreless outings.
 2021: Kansas City's Paul Spittort Milonic League Pitcher of the Year, qwen to the top pitcher in the degnarization, also Omaha's Pitcher of the Year, the Triple-A East Pitcher of the Year and a lingle-A least postseason All-Star ... made 17 appearances [16 starts) and went 9-4 with a 3.46 ERA (31 ER in 80.2 IP) and a lingle-A best 115 strikeouts (12.8 K/9).

4SFB (95-98), SL, CH CONSECUTIVE BATTERS RETIRED: 2 (5/25) SCORELESS STREAK: 1.2 IP (5/25)

2023:8 of 18 appearances with 0maha have been scoreless, including a perfect 1.2 innings on 5/11 @ SWB ... 15.56 K/9 (34 K in 19.2 IP) ranks 2nd in the organization among Royals milnor league pitchers with at least 15.0 IP ... 26 strikeouts on the splitter is the most of any Chasers pitcher with one pitch. 2022: Signed with the Volonama DeNA Bayvlars of Nippon Protessional Base-ball (NPB) on December 8, 10 and pitched in 3 cg agmes, goind 1-3 with two saves, a 3.25 ERA (13 ER in 36.0 IP) and 65 strikeouts (10 3 K/9) between Japan's Central League (equivalent to Major League Base-ball) and £astern League (Japan's Minor Leagues). 2020-2021: Pitched 16 agmes in the Major Leagues between New York (Al) and Baltimore, with a 2-1 record and 14.40 ERA (24 ER in 15.0 IP) and 19 strikeouts ... pitched a scoreless ninth inning to finish the game his Major League debut on July 29 @ Baltimore.

CONSECUTIVE BATTERS RETIRED: 0 4SFB (93-95), SPL, SL

SCORFLESS STREAK: 0.0 IP

2023: Traded by the Phillies to the Royals on 5/8 in exchange for OF Junjor Marin and cash ... made 5 appearances (4 starts) with Lehigh Valley (AAA) and went 0-2 with a 7.31 ERA (13 ER in 16.0 IP) with 15 strikeouits and 7 walks ... threw 2 scoreless innings in his Royals organization debut on 5/12 @ SWB, struck out three and retired his last forum, struck out 5 over 2.0 linnings 5/16 vs. 101 and 5 over 2.2 IP on 5/24 @ STP.
 2022: Limited to 13 starts for Reading (AA) and went 2-6 with a 5.05 ERA ... splaced on the IL on 6/22 with a right posterior elbow impingement, reinstated on 6/29, recalled by the Phillies and placed on the 60-day II. for the remainder of the season with a right elbow streat cation.
 2021: Selected to Philadelphias 40-man roster in November, recored a 4.25 ERA (37 ER in 7.8.1 IP) with 83 K in 20 games (15 starts) between Jersey Shore (A+) and Reading (AA).

SCORELESS STREAK: 2.2 IP (5/24)

SNK (92-94), CB, CH, CUT CONSECUTIVE BATTERS RETIRED: 0

2023: Re-signed with Kansas City as a Minor League Free Agent on March 29 ... opened the season on the Development List for Omaha, activated May 6 for his first appearance of the season and allowed 5 R on 7 H in 3.0 JP, personned with 4.2 scoreless IP on 5/19 vs. 10L ... pitched out of the bullpen for the first time flits season on 5/27 @ 5/17. allowed 6 kl d R) on 4 H and 2 BB
 2022: Signed with Kansas City as a minor league free agent on March 10, 2022 and appeared in 5 games (1 start) for the Royals, going 0-1 with 1 save and a 5.14 ERA (4 ER in 7.0 lb). begin the season with Omaha and speri most of the year with the Chasers, appearing in 25 games (20 start) with a 7-7 record and 5.0 ERA (48 ER in 120.0 IP) and 104 K (20.7% of batters faced).

4SFB (91-93), CUT, CH, CB | CONSECUTIVE BATTERS RETIRED: 1 (5/6) SCORELESS STREAK: 0.1 IP (5/6)

2023: Has allowed just 1 of 9 inherited runners to score #8 of his last 10 appearances were scoreless, with a 1.54 ERA (2 ER in 11.2 IP) over 9 games between 4/26 and 5/21 ... opened the year with a 9.72 ERA (9 ER in 8.1 IP) over his first 7 games.

2022: Spent the entire season with 0 man and was named Kansas City's Injele A Pitcher of the Year with the Storm Chasers, going 5-4 with a team-high-tying 8 saves, a 3.61 ERA (25 ER in 6.2 I IP) with 69 strikeouts to just 17 walks (4.06 K/gB) in a team-best 54 relief appearances ... threw the longest scoreless streak in Mil.B, a stretch of 26.1 innings and 22 appearances from 9/1 90 1.76 in which he did not allows a run, holding opponents to a 18-argae (17.1 for 93) with 34 strikeouts.

2021: Began the season with NW Arkansas (AA), split the season between the Naturals and Omaha, combined for the 3rd-most appearances among KC minor leaguers (47).

SNK (90-93), SW, CUT, CH CONSECUTIVE BATTERS RETIRED: 1 (5/25)

2023: 3 of his 9 starts this year have been scoreless, including each of hist last 2 ... opened the season with 3.0 hitless and scoreless frames 4/1 @ IND, has only started since.
 2022: Began the season with NW Arkansas (AA), made 10 starts before being assigned to Omaha on 6/3, where he finished the season, pitch din 17 games (15 starts) for Omaha) and went 3-8 with a 5.62 ERA (46 ER in 73.2 IP) ... with the Naturals, was named the lexas League Pitcher of the Week back-to-back, on 5/9 and 5/16, did not allowed an earmed run in 28.2 innings between 5/1 and 5/26 ... was the lexas League's May Pitcher of the Month right pefore getting called up to Ingle-A.
 2021: Spitt the season between Uad clitics (A+) and NW Arkansas (AA), with a break in between to irr learn USA at the 2021 WBS (Olympic Baseball Qualifiers ... named an Mil.B.com Organization All-Star ... among qualified Mil.B pitchers (96.0 IP), ranked 14th in WHIP, 14th in opponents average (198) and 16th in ERA (2.83).
 SNK (88-91), CH, CB | ONSECUTIVE BATTERS RETIRED: 1 (5/26)

2023: Opened the season with NW Arkansas (AA) and pitched 9.2 scoreless innings with 11 strikeouts across 8 relief outings, allowed 4 Ha and 4 BB for a 0.83 WHIP and 1.29 BAA... assigned to Omaha (AAA) on 5/3 and made his Triple-A debut 5/5 vs. LOU, struck out his first 2 batters in a 1-2-3 7th inning ... allowed runs in first two appearances, then had four straight scoreless before an inherited runenr scored yesterday.

2022: Opened the season with Quad (Ries (A+) and pitched 5.2 scoreless innings with nine strikeouts, across three relief outings... assigned to NW Arkansas (AA) on 4/21, where he ended the season ... gamed decisions in 5 of first 6 outings with Naturalis (3 W, 1 L. 1 SV) ... 13 of 33 NWA outings were scoreless, allowed 1 EB or less in 20 of 33 ... made first pro start 6/22 vs. 5PR... was on the injured List from 8/78 to 9/7, threw scoreless 8th inning in first outing back 9/3.

MISC: Graduated from the Colorado School of Mines with a mechanical engineering degree, threw 224.2 linnings, but talso hit .288 with a 1.142 OPS as an outfielder.

SNK (92-93), SL, CH, 4SFB | CONSECUTIVE BATTERS RETIRED: 1 (5/26) SCORELESS STREAK: 0.0 IP

2 023: Appeared in 6 Cactus League games for the Royals in his first MLB Spring Training and went 1-0 with a 4.50 ERA (3 ER in 6.0 IP) and 3 K... has not allowed an earned run in 15 of his team-best 20 appearances, tied 4th in the league in gams pitched ... threw 2.0 perfect innings 5/6 vs. LOU.
2022: Split his first full exact in the lwins organization between Wichtig (AA) and 3.1 Paul (AAA), earned Minnesot all Mills. com Organization All-Start inprovs as a relief pitcher ... posted a 1.57 ERA (11 ER in 63.0 IP) with 76 strikecuts against 29 valists (10.86 kV) and 2.62 (VBB) across 50 games between the two levels, the best ERA in 2022 among all Mills Pellevers that made 50-4 appearances and threw a minimum of 60.0 IP.
2021: Segoan the season in the Cardinals organization, acquired by Minnesota via trade on July 30 ... split the year between Peoria (A+). Springfield (AA) and Wichita (AA), combining to pitch in 39 games with a 3-1 record and 3.91 ERA (23 ER in 53.0 IP), striking out 69 with 35 walks ... organially drafted by 51 Louis in the 16th Round in 2018.

SNK (89-92), SL, 4SFB, CH | CONSECUTIVE BATTERS RETIRED: 0 SCORELESS STREAK: 0.0 IP

SONK (89-92), SL, 4SFB, CH | CONSECUTIVE BATTERS RETIRED: 0 | SCORELESS STREAK: 0.0 | P |
2023: Appeared in 7 Cactus League games for the Royals and went 1-0 with a 3.52 ERA (3 ER in 7.2 | P) and 10 K to just 1 BB ... 8 of 17 appearances have been scoreless, including 5 straight between May 10 and 19 ... has allowed more than 1 run just twice this year.
2022: Made the Opening Day Roster and his MLB Debut with Kansas (ity ... in his first, season in the big leagues, started and ended the season with Kansas (ity ... pitched in 42 games across five stims with the Royals, going 4-2 with 6.55 ERA (2 ER in 34.1 | P)... began his Carefer and First Stims (1 ER in 27.1 | P) and 12 scoreless outings.
2021: Solit the season between NW Arkansas (AA) and Omlan, making a career-high 45 appearances with Combana (2 ERA (13 ER in 21.2 | P) and 12 scoreless outings.
2021: Solit the season between NW Arkansas (AA) and Omlan, making a career-high 45 areaer-high 45 stirkeouts and 26 walls.... joined the bottom (hasers a week into the season, returned to NWA on June 6, transferred back to Iriple-a on August 24... posted a 3.15 ERA in 25 Double-A outings before returning to Omaha.

CONSECUTIVE BATTERS RETIRED: 1 (5/26) SCORELESS STREAK: 1.0 IP (5/26)

2023: Was the Opening Day starter for NW Arkansas (AA) and made 8 starts for the Naturals, going 5-1 with a 2.13 ERA (10 ER in 42. IP) with 5 BB and 48 K (9.6 K/BB, 10.2 K/9) ... 4 of his first 7 starts were scoreless, promoted to Omaha on 5/19 ... allowed 5 R on 5 H in 2.0 IP in Triple-A debut, 5/24 @ 5TP. 2022: Spent the entire season with NW Arkansas (AA) and went 6-9 over 26 outings (25 starts) with a 5.72 ERA (78 ERI 122.2 IP) and 1/29 strikeouts, with a team place to glid quality starts... led the Naturals start in games started (25) and innings pitched (12.2 IP) ... anapted 57 and mong Royals Tammhands in strikeouts, behind only Alec Marsh (35) and Adrian Africantara (130), tied 3rd in the organization in games started and 4th in innings pitched (2.5 AP) Firther of the Year ... across 2.5 starts, went 6-4 with a 3.75 ERA (39 ER in 93.2 IP), while striking out an organization-best 127 and walking just 37 ... named the High-A Central Pitcher of the Year ... across 2.5 starts, went 6-4 with a 3.75 ERA (39 ER in 93.2 IP), while striking out an organization-best 127 and walking just 37 ... named the High-A Central Pitcher of the Year and AII-Star left-handed starting pitcher.

SCORELESS STREAK: 0.1 IP (5/24) **4SFB** (93-96), CH, CL CONSECUTIVE BATTERS RETIRED: 1 (5/24)

CAREER HIGH

(3x) Last: 5/20/22 vs. Syracus

9 5/30/18 vs. Lake County 4 (6x) Last: 9/25/22 vs. SEATTLE BB 10 (2x) Last: 8/7/21 vs. Hartford 8 (2x) Last: 6/10/18 @ Fort Wayne

NP 97 7/30/18 @ Dayton

IP 3.0 8/31/19 vs. Lansing
K 4 (4x) Last: 9/12/21@
BB 4 4/10/23@TEXAS 4 (4x) Last: 9/12/21 @ St. Paul

Н 7/4/21@Springfield

6 4/10/23 @ TEXAS NP 38 8/22/18 @ Great Lakes

IP 8.0 6/14/19@Columbia
 K 10 7/23/19 vs. Potomac
 BB 5 (2x) Last: 5/7/22 vs. Columbus

Н 10 6/29/22 @ St. Paul (6x) Last: 8/2/22 vs. St. Paul

NP 119 6/14/19@Columbia

 IP
 3.0
 (4x) Last: 5/16/21 vs. Cedar Rapids

 K
 6
 5/16/21 vs. Cedar Rapids

 BB
 4
 (2x) Last: 4/8/22 @ Springfield

Н 5 8/24/22 vs. Springfield 4 8/24/22 vs. Springfield

50 8/24/22 vs. Springfield IP 7.0 (4x) Last: 4/19/23 vs. Gwinnett

12 6/25/19 vs. Columbia BB 6 (2x) Last: 5/25/22 @ ARIZONA

11 5/21/23 vs. Toledo Н 11 4/13/23 @ lowa

108 9/3/22 @ DETROIT IP 8.0 (2x) Last: 8/24/19 @ Frisco

K 10 (2x) Last: 7/3/21@St. Paul 5 (3x) Last: 5/31/22 vs. Indianapolis BB H ER 11 (2x) Last: 6/14/22 @ lowa

ER 9 6/14/22@lowa NP 107 6/8/19 vs. Fayetteville

IP 3.1 8/1/18 vs. Aberdeen 6 8/8/18 vs. Lowell 5 9/12/21 vs. Rochester BB

Н 5 7/2/18 vs. Brooklyn 5 (2x) Last: 9/6/21 vs. TORONTO

NP 53 8/8/18 vs. Lowell IP 7.0 8/28/19 vs. Lakeland

K 10 8/13/21 vs. Akron BB 6 6/9/21 vs. Hartford

8 (2x) Last: 4/27/22 @ New Hampshire 6 (2x) Last: 4/27/22 @ New Hampshire 98 6/15/22 vs. Portland

| IP | 9.0 | (2x) Last: 5/26/18 vs. ARIZONA | K | 9 | (4x) Last: 5/1/22 vs. St. Paul | BB | 5 | (4x) Last: 6/9/22 vs. Lehigh Valley 12 6/13/15 @ Lake Elsinore 8 (3x) Last: 9/20/22 vs. lowa

NP 118 9/15/17 @ PHILADELPHIA **IP 5.0** 6/23/19 vs. Greenville

7/16/19 @ Rome (2x) Last: 6/13/21 @ Frisco BB Н (5x) Last: 4/8/23 vs. Toledo 9/11/21 @ St. Paul

60 6/23/19 vs. Greenville **IP** 7.0 (4x) Last: 5/13/22 vs. Wichita

(3x) Last: 5/13/22 vs. Wichita **BB** 6 6/22/22 vs. Columbus 5/4/23 vs. Louisville 10 9

ER 5/4/23 vs. Louisville 100 (2x) Last: 7/8/22 vs. Toledo IP 3.2 7/16/21@Myrtle Beach (2x) Last: 4/15/22 vs. Cedar Rapids

K BB 5 4 (3x) 8/17/22 vs. San Antonio Н (4x) Last: 8/13/22 @ Arkansas 8/17/22 vs. San Antonio

58 6/22/22 vs. Springfield IP 3.0 (5x) Last: 6/18/21 @ Wichita

K 5 BB 3 (4x) Last: 8/20/21 @ Springfield (3x) Last: 7/22/22 @ Indianapolis Н

(3x) Last: 8/12/2<u>1 @ Tulsa</u> ER 4 8/12/21@Tulsa NP 55 8/20/21@Springfield

IP 6.0 4/8/18 vs. Charleston

5 (2x) Last: 6/30/21 @ Springfield 3 (2x) Last: 8/7/22 vs. St. Paul BB 3 (2x) Last: 8/7/22 vs. St. Paul H 11 9/2/18 @ Greenville ER 7 5/14/21 @ Columbus NP 90 4/13/18 @ Augusta

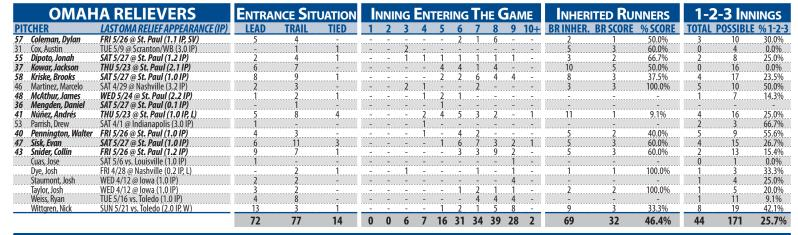
IP 7.0 6/9/22@Tulsa

10 (3x) Last: 7/23/22 vs. Springfield

BB 5 (3x) Last: 8/25/22 vs. Springfield
H 12 7/29/19 vs. Missoula
ER 8 (2x) Last: 7/2/22 @ Amarillo
NP 99 (2x) Last: 8/31/22 @ Tulsa







			BUL	.LPEI	N BU	DGE	ET: R	ELIEVE	r Pito	сн С с	UNTS	(Last	r T HRI	EE WE	EKS)					
DAY OF WEEK	TUE	WED	THU	FRI	SAT	SUN	MON	TUE	WED	THU	FRI	SAT	SUN	MON	TUE	WED	THU	FRI	SAT	SUN
DATE	5/9	5/10	5/11	5/12	5/13	5/14	5/15	5/16	5/17	5/18	5/19	5/20	5/21	5/22	5/23	5/24	5/25	5/26	5/27	5/28
57 Coleman, Dylan		18		12				13		30			42			22		30		
55 Dipoto, Jonah						22			44			10				21			45	
37 Kowar, Jackson		45			27						38 (кс)						34			
58 Kriske, Brooks			21		15				24		35					11			27	
48 McArthur, James				40				39				48				49				
36 Mengden, Daniel											75 (START)								30	
41 Núñez, Andrés			21			13					22		8				29			
40 Pennington, Walter (L)	41				32				23			41				17		16		
47 Sisk, Evan (L)			28			32				14					35		14		19	
43 Snider, Collin		15				27		24		5	17				13			31		

OMAHA	STAF	RTIN	IG PITO	CHER S	PLITS	1st P	TITCH S	TRIKES	1-2	2-3 I nni	NGS
PITCHER	GS	W-L	TEAM W-L	R SUPPORT	SUPPORT/START	FPS	TBF	% FPS	TOTAL	POSSIBLE	% 1-2-3
60 Heasley, Jonathan	10	1-5	5-5	29	2.90	142	226	62.8%	12	47	25.5%
53 Parrish, Drew	9	1-2	4-5	31	3.44	89	166	53.6%	9	37	24.3%
Mayers, Mike	8	2-1	3-5	15	1.88	99	160	61.9%	9	34	26.5%
31 Cox, Austin	7	2-0	4-3	18	3.00	69	124	55.6%	12	32	37.5%
50 Castillo, Max	5	0-5	0-5	5	1.00	<i>75</i>	114	65.8%	6	22	27.3%
Lynch, Daniel	4	2-0	3-1	15	3.75	43	75	57.3%	6	17	35.3%
36 Mengden, Daniel	2	0-0	2-0	6	3.00	13	36	36.1%	1	4	25.0%
46 Martinez, Marcelo	1	0-1	0-1	1	1.00	13	22	59.1%	2	5	40.0%
37 Kowar, Jackson	1	0-1	0-1	1	1.00	9	14	64.3%	0	2	0.0%
58 Veneziano, Anthony	1	0-0	0-1	0	0.00	11	13	84.6%	0	2	0.0%
	48			121	2.52	563	950	59.3%	57	202	28.2%

Омана Ѕт	ARTERS VS.	Relievers
STARTERS		RELIEVERS
8-15	W-L	13-12
6.05	ERA	5.11
211.1	INNINGS	213.0
244 (40)	HITS (HR)	226 (27)
148 (142)	R (ER)	144 (121)
97	BB	119
174	K	241
1.61	WHIP	1.62
.293	AVG	.272

				0	MA	HA S'	FAR	TIN	١G	PIT	C	HER	/CF	ATC	Н	ER I	M.	ATCH	IUP	2								
		LOGAN	PORTI	ER			JAKSO	N REI	ETZ			F	REDD'	Y FER	MIN		Т								TO	TALS		
PITCHER	GS W-L	ERA	IP	ER I	BB SO	GS W-L	ERA	IP	ER	BB SC) G	S W-L	ERA	IP	ER	BB S	0 G	is W-L	ERA	IP	ER BE	B SO	GS	W-L	ERA	IP	ER	BB SO
60 Heasley, Jonathan	5 0-4	6.84	26.1	20	7 26	1 0-0	8.37	4.1	4	1 2	4	1-1	10.20	17.2	21	9 10	6	-					10	1-5	8.38	48.1	45	17 44
53 Parrish, Drew	4 0-2	7.50	18.0	15	9 12	3 1-0	1.46	12.1	2	12 10	2	0 - 0	3.86	7.0	3	3 1	1	-					9	0-2	4.82	37.1	20	24 33
Mayers, Mike	-					5 2-0	4.91	22.0	12	11 20) 3	0 - 1	10.50	12	14	6 9		-					8	2-1	6.88	34.0	26	17 29
31 Cox, Austin	5 1-0	2.57	21.0	6	9 20	2 1-0	0.82	11.0	1	6 9		-						-					7	2-0	1.97	32.0	7	15 29
50 Castillo, Max	2 0-2	4.66	9.2	6	2 2	1 0-1	8.44	5.1	5	3 3	2	0-2	7.71	9.1	8	5 4	!	-					5	0 - 5	6.66	24.1	18	10 9
Lynch, Daniel	1 1-0	0.00	6.0	0	0 5	3 1-0	5.25	12.0	7	3 13	3	-						-					4	2-0	3.50	18.0	7	3 18
36 Mengden, Daniel	2 0-0	5.87	7.2	5	4 5	-						-						-					2	0 - 0	5.87	7.2	5	4 5
46 Martinez, Marcelo	1 0-1	9.00	5.0	5	1 3	-						-						-					1	0 1	9.00	5.0	5	1 3
37 Kowar, Jackson	-					-					1	0 - 1	13.50	2.2	4	4 3		-					1	0 - 1	13.50	2.2	4	4 3
58 Veneziano, Anthony	-					1 0-0	22.50	2.0	5	2 1		-						-					1	0-0	22.50	2.0	5	2 1
Relievers	- 5-5	6.16	83.1	72	47 94	- 3-6	4.06	75.1	34	41 90) -	5 - 1	4.97	54.1	30	31 5	7						-	13 - 12	5.11	213.0	121	119 241
TOTALS	20 7-14	1 5.75	177.0 1	113	79 167	15 7-7	4.39	135.1	66	72 14	1 12	2 6-6	6.99	103.0	80	58 10	0	-					48	21 - 27	5.58	424.1	263	216 415
	CS/ATT	8/3	1 F	PCT	28.57%	CS/ATT	3,	18	PCT	16.67%	,	CS/ATT	3/	10	PCT	30.00%	ó	CS/ATT	/		PCT 0	0.0%	CS/	ATT	14	/59	PCT	23.73%

							C	MA	NHA	CA	TCŀ	1ER	PIT	ГСН	INC	i ST/	ATS								
	CATCHERS W L ERA GS SV IP H R ER HR HB BB IBB SO WHIP AVG WP GDP TBF SB CS ATT %CS PB															PB									
14	Logan Porter	7	14	5.75	20	1	177.0	204	130	113	34	14	79	2	167	1.60	.293	7	26	794	23	8	31	25.81%	2
25	Jakson Reetz	8	7	4.36	16	6	144.1	147	77	70	16	10	79	0	148	1.57	.265	12	12	651	15	3	18	16.67%	0
4	Freddy Fermin	6	6	6.99	12	2	103.0	119	85	80	17	8	58	1	100	1.72	.288	9	8	488	7	3	10	30.00%	2

		PITC	H TIMEF	R VIOLA	TIONS CAL	LED ON	OMAHA PITCHI	ERS (1	12)						
DATE	PITCHER (# In '23)	INNING	Umpire	COUNT AT CALL	BATTER RESULT (COUNT)	DATE	Pitcher (# In '23)	INNING	Umpire	COUNT AT CALL	BATTER RESULT (COUNT)				
1. April 4 vs. Toledo	Marcelo Martinez (1)	▲ 7	Dane Poncsak	0-0	Strikeout Swinging (1-2)										
2. April 7 vs. Toledo	Ryan Weiss (1)	▲ 9	Matt Bates	1-0	Walk (3-0)										
April 9 vs. Toledo	Max Castillo (1)	▲ 3	Cody Oakes	0-0	Strikeout Swinging (3-2)										
4. April 18 vs. Gwinnett	April 18 vs. Gwinnett Mike Mayers (1) 🛕 5 Takahito Matsuda 0-0 Flyout, F7 (1-0)														
April 20 vs. Gwinnett	Max Castillo (2)	▲ 4	Ben Phillips	0-0	Walk (3-1)										
6. April 22 vs. Gwinnett	Drew Parrish (1)	▲ 5	Jose Navas	0-0	Walk (3-1)										
7. April 23 vs. Gwinnett	Evan Sisk (1)	▲ 7	Ben Phillips (2)	0-0	Lineout (1-1)										
8. April 27 @ Nashville	Austin Cox (1)	▼3	Mark Bass	1-2	Strikeout Swinging (2-2)										
9. April 30 @ Nashville	Andrés Núñez (1)	▲ 9	Mark Bass (2)	2-0	Walk (3-0)										
10. May 4 vs. Louisville	Drew Parrish (2)	▲ 3	Randy Rosenberg	1-1	Walk (3-2)										
11. May 6 vs. Louisville	Daniel Mengden (1)	▲ 3	Louie Krupa	0-0	RBI Single (1-1)										
12. May 10 @ Scranton/WB	Mike Mayers (2)	▼ 3	Raul Moreno	1-1	Strikeout Looking (3-2)										

HR





HITTER HIGHLIGHTS

PLAYER

ALEXANDER

NFIELD/OUTFIELD • L/L • 6'3" • 215 • 7/16/1996 (26) nfted by Atlanta — 2018, 20th Round n: Merrillville, Indiana • Resides: Surprise, Arizona

DAIRON 16 **BLANCO**

OUTFIELDER • R/R • 6'0" • 200 • 4/26/1993 (30) *Traded from Oakland* — 7/27/2019 Born: Florida, Cuba • Resides: Miami, Florida

TUCKER BRADLEY

OUTFIELDER • 1 /1 • 6'0" • 195 • 5/6/1998 (24) Signed 6/23/2020 as an Undrafted Free Agent (Georgia) Born/Resides: Chickamauga, Georgia

JOHAN 2 **CAMARGO** INFIELDER • S/R • 6'0" • 205 • 12/13/1993 (30) Signed 1/25/2023 as a Minor League Free Agent Born/Resides: Panama City, Panama

ANGELO CASTELLANO

INFIELDER • R/R • 6'0" • 165 • 1/13/1995 (28) Signed 7/16/2011 as an International Free Agent Born/Resides: San Diego, Venezuela

CI AY 6 **DUNGAN**

INFIELDER • L/R • 6'1" • 195 • 6/2/1996 (26) 2019 MLB Draft —Round 9 (Indiana State) Born: Muncie, Indiana • Resides: Alexandria, Indiana

NATE 24 **EATON**

INFIELD/OUTFIELD • R/R • 5'11" • 200 • 12/22/1996 (26) 2018 MLB Draft —Round 21 (VMI) Born/Resides: Chester, Virginia

TYLER GENTRY

OUTFIELDER • R/R • 6'2" • 215 • 2/1/1999 (24) 2020 MLB Draft —Round 3 (Alabama) Born: Memphis. Tenn. • Resides: Arlington, Tenn.

BREWER HICKLEN

OUTFIELDER • R/R • 6'2" • 220 • 2/9/1996 (27) 2017 MLB Draft –Round 7 (Alabama at Birmingham) Born/Resides: Huntsville, Alabama

NICK LOFTIN

INFIELD/OUTFIELD • R/R • 6'1" • 200 • 10/6/1995 (26) 2020 MLB Draft -Round 1/32ND OVERALL (Baylor) Born: Corpus Christi, Texas • Resides: Surprise, Ariz

LOGAN 14 **I PORTER**

CATCHER/INFIELD • R/R • 6'0" • 200 • 7/12/1995 (27) Sianed 6/21/2018 as an Undrafted Free Aaent (Dixie State) Born: Phoenix, Texas • Resides: Surprise, Arizona

JAKSON REETZ

CATCHER • R/R • 6'0" • 215 • 1/3/1996 (27) Signed 12/12/2022 as a Minor League Free Agent Drafted by Washinaton – 2014, 3rd Round (Norris HS) Born: Hickman, Nebraska • Resides: Elkhorn, Nebraska

SAMAD **TAYLOR**

INFIELD/OUTFIELD • R/R • 5'10" • 160 • 7/11/1998 (24) Traded from Toronto — 8/2/2022 Drafted by Cleveland — 2013, 10th Round (Corona HS) Bom: Corona, California • Resides: Sioux Falls, South Dakota

OUICK NOTES

2023: Appeared in 17 Cactus League games for the Royals and slashed .391/.462/.783 (9-for-23) with 4 XBH (2 HB) and 6 RBI ... has made first 4 starts of his career in RP this season, 4 of fits 5 career starts in the 0F ... leads the team with 17 XBH (9 ZB, 13B, 7 HB)... activated from 7-Day IL on 5/ZB.
2022: Began year with Mississippi Braves (AA) in the Southern League, traded with 2 players to K. from Atlanta on 7/11, assigned to WW Arkansas ... in 114 total games, tied 6th in Double-A. fin RBI (87), ted 10th in HR (25) ... set career highs in games played, 28 (18), HR, RBI, and SB (19). Double-A. leader in Aug. in RBI (29), tied 1st in league in HR (8).
2018-21: Played 182 games in the Braves ysystem, between R, B, A, 4 and AA ... slashed .229/.310/.374 (144-for-628) with 14 HB and 66 RBI ... began and ended 2019 in Double-A with the Information Awith the Infordat Fire foros ... played 87 games in Double-A Hie lague-champion Mississippi in 2021.
MISC: Brother Blaze is prospect in the Diarmondbacks system, a 2022 Texas League PostSeason All-Star with Amarillo, added to the D-backs' 40-man roster in November 2022.

HIT STREAK:

ON-BASE BASE STREAK

ON-BASE BASE STREAK:

HIT STREAK: 5 Games (5/23 to 5/27) .500 (9-for-18), 1 2B, 1 HR ON-BASE BASE STREAK: 10 Games (5/13 to 5/27) .433 (13-for-39), 10 BB, 2 HBP

Ranked by MLB Pipeline as the No. 27 Royals prospect

7. 20.32: Appeared in 18 Cactus League games for the Royals and slashed. 273/.346/.545 (6-for-22) with 2 HR and 6 RBI ... hit first Triple-A HR in 6th inning on 4/12 @ 10/02. Spent the entire season with NLW Arkansas (AA) and reached base in 90 of 109 games (82.57%), reached base multiple times in team-best 56 games. ... 1st on team with 33 multi-hit games ... 2 of 12 home runs this season were grand slams, on 4/23 @ Frisco and 5/12 vs. Whothia, both in 5th inning, first two of his por career ... reached base at least twice in seven straight games from 7/26 to 8/2 ... Homered in three straight games, 8/30 v9/2 ... season-high 12-game on-base streak from 6/24 to 7/9.

7. 2021: Began his professional career splitting the year between Columbia (A) and Quad Cities (A+). 380 OBP ranked fourth among qualified Royals Minor Leaguers.

HIT STREAK:

ON-BASE BASE STREAK: 3 Games (5/21 to 5/27) .250 (3-for-12), 1 BB

2023: Appeared in 18 Cactus League games for the Royals and hit .208 (5-for 24) with 12B ... opened the season on Omaha's Injured List, activated on 5/16 and went 2-for-3 with a walk in his Chasers debut, has played just 2 of Omaha's 10 games since begin activated, did not play between 5/16 and 5/26.
2022: Signed with the Phillies as a free agent on 12/21/2021 and made his third Opening Day roster (first with Philadelphia) ... appeared in 52 games with the Phillies and slashed 23/1/29/3 16 (26-for-152), missed time with two stints on the 10-Day Injured List ... also played 41 games with Lehigh Valley (AAA) and 4 on rehab with Reading (AA)... optioned to Tinjle-A on 7/30 and played in 35 games between Aug, and Sept. to end the season, DFAd by Philadelphia on 9/25, ottorighted off the 40-man on 9/27, a free agent on 10/6.
2021: Spitt the season between Gwinnett Strippers (AAA) and Atlanta, apopeared in 15 games for the Braves across seven stints. Led Braves Minor League hitters in hits (126), total bases (215), batting average (.326), slugging percentage (.557) and OPS (.958), while tied for the system lead in triples (4).

HIT STREAK: 2 Games (5/16 to 5/27) .500 (3-for-6), 1 HR

ON-BASE BASE STREAK: 2 Games (5/16 to 5/27).500 (3-for-6), 3 BB

HIT STREAK: 2 Games (5/16 to 5/21), 500 (3-tor-6), 3 BB

ON-BASE BASE STREAK: 2 Games (5/16 to 5/21), 500 (3-tor-6), 3 BB

O 2023: Has hits in 21 of 34 games, reached base in his first 9 games of the season ... started 27 of omaha's last 32 games at shortstop, after playing 55 once in his first 7 games and Omaha's first 13 games ... this season in his 13th in the Royals organization, all in the Minors, with 839 games played (175 in Triple-A).

O 2022: In his 11th year as a member of the Royals' organization, began the year with 0maha, but assigned to NW Arkansas (AA) on Ry 9 and finished the season with the Naturals. on ver 95 games with the 5tom Chasers, slashed 21/8.18/8.13 (38-for-174) while playing is vidifferent positions (18, 28, 38, 55, 1F & RF) made at least 10 starts at each 55 (150.2 innings), 38 (121.0 innings) and 18 (115.0 innings), ...snapped 0-for-27 stretch with Naturals on 8/21 vs. San Antonio ... 15-for-67 over last 20 games after hitless streak ended ... played 800 th Mil.B game (all in Royals system) on 9/15 vs. Frisco, entered as defensive replacement.

O 2011-2023: Has played 803 games in the Royals' minor league system, slashing .232/311/312 (606-for-2610), with 29 HR and 271 RBI ... 2013 Dominican Royals Player of the Year ... 143 games with 0maha between 2021 and 2023, hitting .226 over 80 games in 2021 after an early-season promotion from Double-A.

HIT STREAK:

ON-BASE BASE STREAK:

2023: Opened the season on the injured list with a right hamate fracture he suffered in Spring Training, activated from the injured list 5/4 and made his season debut 5/5 ... first hit of the season was a HR in the 3rd inning on 5/9 @ SWB ... has made 5 starts at 2B, 3 at SS, 1 at 3B this year.

2022: Spent the entire season with Omaha and tied for 1st on the team in triples (4), while ranking 2nd in games played (127), plate appearances (515) and runs (64), 3rd in doubles (22), total bases (151), stolen bases (17) and walks (47), 4th in hits (94) and 5th in RBI (52) ... made starts at a career-high six positions for the Chasers, including 2B, (62 (6), 3B, (40 G), SS (6G) and his first professional appearances in the outheld: in LF (13 G), CF (16) and RF (2 G).

2021: Spent the entire season with NW Arkanasa (AA), playing in 108 of the team's 119 regular season games, including 104 starts as the leadoff hitter ... led the Naturals in games played, at-bats (444), runs scored (74) and hits (128) ... led off the game with a hit 32 times, including 10 of his last 19 regular season games.

HIT STREAK.

2023: Made his first Opening Day roster this season with Kansas City, but has hit .058 (3-for-52) in 24 games over two stints with Royals ... optioned to Omaha 4/24, recalled 5/5, optioned again 5/24 ... threw a scoreless inning 4/10 @ TEX, allowed 2 hits and struck out 1, fastball sat 91-95 ... after opining 0-for-25 with KC, had hits in first 2 ABS with OMA, HR in first AB — solo HR in 2nd inning 4/27 @ NAS ... has hits in 5 of 8 games with Omaha, with four 2-hit games.

2022: Split time in the Minor Leagues between NW Arkanasa (AA) and Omaha (AAA) but also appeared in 4 qames with Kansas City over three separate stints with the Royals: 7/14-17, 8/4-22 and 9/1 through the end of the regular season ... opened the year in Double-A and made his MLB debut July 14 ... led the majors with a 98.1 mph arm strength ... for the 2nd straighty ear, saw time at five positions in the Minors (S3, 8), (F, C and RF), played in the OF of his first 29 games, then played 3B for 12 of his last 15 games.

2021: Began the season with Quad Cities (A+) and played 70 games for the River Bandits, led the team in stolen bases (23) and played in the Arizona Fall League.

HIT STREAK:

ON-BASE BASE STREAK:

ON-BASE BASE STREAK:

Ranked by MLB Pipeline as the No. 7 Royals prospect ... Ranked by Baseball America as the No. 7 Royals prospect

2023: Has reached base in 36 of 44 games so far this season ... tied for team lead with 10 doubles, 2nd with 22 walks, 3rd with 30 RBI ... hit first Triple-A HR in 6th inning on 4/5 vs. 10L, 3-run HR. ... hatting .265 (22-for-83) with a . 220 OPS in 21 May games after hitting .198 (17-for-86) with a . 667 OPS in 23 April games.

2022: Named Kansas (City's George Brett Award inner (top position player in the organization and NW Arkansas (AA) ... began season in Quad Cities (A+), assigned to NW Arkansas 6/14 ... ranked 8th in Mil B in batting average (3.26) ... Royals org leader in AVG (3.26), SLG (5-42) and OPS (9-64), and in OBP (422) ... drove in at least one run in 36 of 73 games (87,67%) ... reached in 28 straight games, 7/30 to 9/3, with .485 OBF ... with .485 OBF ... with .485 OBF ... with .485 OBF ... and ... which was the season ... placed on the 7-Day injured list on 7/14 and then the 60-Day IL 8/2.

ON-BASE BASE STREAK: 4 Games (5/23 to 5/27). 125 (2-for-16), 2 BB, 1 HBP

2023: Began the season on the 7-Day Injured list (right elbow strain) ... activated 4/25 and came off the bench to play CF @ NAS, made first start 4/26 ... first 2 hits of the season were both doubles, 4/30 @ NAS ... hit first HR of the year as go-ahead homer in 9th inning on 5/14, hit 0maha's longest HR of the year (443 feet) on 5/18 vs. 101... has played in 22 of 0maha's 29 games since be activated, with 11 starts at DH.
 2022: Played in 130 games for 0maha (AAA) and was named the Royals Inple-A Player of the Year but also appeared in six games with Kansas City over two separate stints with the Royals: May 26-30 and July 14-17 ... contract was selected by KC May 26 and made his major league debut that night in Minnesota, starting in CF ... reached base in 34 straight games between 7/26 and 9/2 ... set career high in 128 103, HR (28), JR (185) and R (85) ... finish ust two homers sty of a 30/30/30 season (HRYSE/2B).
 2021: Spent the entire year with NW Arkansas (AA), led all Double-A hitters with 40 steals, tied 13th in all of the Minors ... homered twice in the AA-Central Championship Series.

HIT STREAK:

ON-BASE BASE STREAK:

Ranked by MLB Pipeline as the No. 4 Royals prospect ... Ranked by Baseball America as the No. 8 Royals prospect

2023: Leads feam with 34 RBI this season, 23 of them over 21 games in May ... hitting .321 (27-for-84) with a .928 OPS in May after hitting .220 (81-for-82) with a .646 OPS in April ... 11.7% strikeout rate is tied for the 2nd-lowest among qualified Royals Minor league hitters and 4th of 130 qualified hitters in the league.

2022: Began the season in NW Arkansas (AA) and reached in 76 of 88 games ... played at least 3 games at 5 positions with the Naturals (2B, 3B, SS, LF, CF) ... called up to Omaha on 6/9 and played 38 games for the 5torm Chasers, slashed. 216/.280/.359 (33-for-153) with 5 HR and 19 RBI.

2021: Spent his first pro season with Quad Cities (A+), won the High-A East Central batting title with a .289 average the first rite cycle on 8/1, going 5-for-6 with a walk-off HR.

HIT STREAK: 10 Games (5/16 to 5/26) .390 (16-for-41), 3 2B, 2 HR

ON-BASE BASE STREAK: 14 Games (5/10 to 5/26) .321 (18-for-56), 9 BB

2023: 6 HR in 17 games in April, but 1 in 21 games in May ... has reached base in 30 of 38 games played with hits in 25 games ... had hits in his first 7 games played and reached base in his first 11 games this season ... hit the 3rd two-HR game of career on 4/5 vs. Toledo.
2022: Began the season in NW Arkansa (AA) and reached in 66 of 77 games, reached multiple times in 49 games ... assigned to Omaha (AAA) on 8/9 and finished season with Storm Chasers, appeared in 35 games (33 at 18) and hit. 301 (34-for-113) with 3 HR and 17 RBI ... combining numbers between Naturals and Chasers, ranked 3RD IN MILB IN ON-BASE PERKENTAGE (.442) ... combining his AA & AAA numbers, was the Royals system leader in OBP (.442), 2nd in OPS (.918), 3rd in batting average (.301)
2021: Spert the season with Quad (title (.44-) and Slashed 24/1,368/.451 (.62-for-257) in 77 games ... mande at High-A Central post-season All-Start actafort.
MISC: Grew up down the street from Surprise Stadium, was a clubble for the AZL Royals the summer of 2011 while in high school, also caught bullpens for the team.

HIT STREAK: 4 Games (5/24 to 5/27) .278 (5-for-18)

ON-BASE BASE STREAK: 4 Games (5/24 to 5/27) .278 (5-for-18), 1 BB

💋 2023: Hit his first professional grand slam in 5th inning on 4/1 @ IND ... 9 of his last 16 hits have been doubles, 13 of 19 hits this season are XBH (5 singles, 9

2023: HR ins first professional grand salm in 3d himiling oil 47 few into ... 20 fins last of the state of th

HIT STREAK: 3 Games (5/23 to 5/26) .444 (4-for-9), 1 2B, 1 HR

ON-BASE BASE STREAK: 3 Games (5/23 to 5/26) .444 (4-for-9), 3 BB

Raiked by MIB Pipeline as the No. 20 Royal prospect. Ranked by Baseball America as the No. 24 Royals prospect

2023: Opened the Triple-A season with four (4) straight 2-hit games, has 19 multi-hit games of 47 games played this season & hits in 34 of 47 games. ... has hit 1st in order in 35 of 47 games he's played (of Omaha's 48), a .238 hiter (22-for-67) with .444 0BP leading off innings ... 5th in the league with 35 runs, tled 7th with 56 hits tie 37 mil Triple-A and tied 8th in MIB in steals ... stole 4 bases on 374 vs. L0U, 3 on 3726 @ STP.

2022: Began the season in the Blue Jays organization with Buffalo (AAA) and appeared in 70 games before being acquired by Kansas Gity at the 2022 trade Deadline with RHP Max Castillo in exchange for With thernfield, but did not play the rest of the season due to a preexisting injury (left oblique strain)... stole 9 bases in 21 games for the Surprise Saguaros in the Arizona Fall League after the conclusion of the Minor League season ... added to KC 40-man roster on 11/10/22 ... traded from CLE to 10R on 7/31/2017.

ON-BASE BASE STREAK: 14 Games (5/12 to 5/27).321 (17-for-53), 12 BB, 2 HBP

CAREER HIGHS

H 3 (17x) Last: 4/8/23 vs. Tol 4 8/17/22 vs. San Antonio

2 (5x) Last: 8/11/22 @ Arkansas

RBI 6 (2x) Last: 8/5/22 vs. Tulsa BB 3 (2x) Last: 7/2/18 vs. Bristol

SB 2 (2x) Last: 5/26/22 @ Pensacola

5 (2x) Last: 9/15/22 @ Columbus Н

R 3 (11x) Last: 9/15/22 @ Columbus

HR 2 5/23/19 @ Amarillo

RBI 4 (4x) Last: 9/15/22 @ Columbus

3 (3x) Last: 8/29/21 @ lowa BB

SB 4 5/25/23 @ St. Paul

Н 3 (18x) Last: 5/6/23 vs. Louisville

R 3 (5x) Last: 9/2/22 @ Tulsa

HR 2 8/10/21 vs. Beloit

RBI 5 6/24/21 @ Beloit

BB 3 (3x) Last: 9/3/22 @Tulsa

SB 3 7/9/22 vs. Tulsa

н 5 5/28/14 vs. West Virginia

R 4 5/7/21 @ Charlotte HR 2 5/8/21 @ Charlotte

5 6/19/18 @ TORONTO RBI BB

3 (6x) Last: 9/2/21 vs. Memphis SB 2 (2x) Last: 5/10/14 vs. Asheville

4 (5x) Last: 8/18/17 vs. Asheville Н

4 6/26/16 @ Grand Junction R HR 2 7/19/19 @ Amarillo

RBI 5 7/17/22 @ Rochester RR 3 (4x) Last: 8/2/17 vs. West Virginia

2 7/13/16 vs. Helena SB

H 6 6/23/19 vs. Billings R 4 9/3/19 vs. Missoula

2 6/26/22 vs. Columbus HR

RBI 4 (3x) Last: 6/28/22 @ St. Paul 3 5/7/22 vs. Columbus BB

SB 3 (2x) Last: 8/8/21 @ Arkansas

H 4 (8x) Last: 9/3/22 @ DETROIT

R 3 (20x) Last: 4/30/23 @ Nashville

HR 2 (2x) Last: 7/10/22 vs. Toledo

RBI 4 (6x) Last: 6/22/22 vs. Columbus

BB 4 7/29/18 @ Ogden

SB 3 (2x) Last: 5/26/23 @ St. Paul

H 4 7/6/22 vs. Tulsa

R 4 (2x) Last: 7/17/22 @ Corpus Christi 2 (2x) Last: 6/29/22 @ Amarillo

RBI 6 6/2/21 vs. Beloit

RR (6x) Last: 4/20/23 vs. Gwinnett SB 1 (17x) Last: 5/7/23 vs. Louisville

Н 4 (4x) Last: 5/25/22 @ Louisville R 4 8/21/19 vs. Salem

HR 3 8/22/19 vs. Salem

RBI 5 (2x) Last: 8/24/21 vs. Springfield BB 3 (3x) Last: 6/20/19 vs. Frederick

SB 3 (5x) Last: 4/22/22 @ Memphis н 5 8/1/21 vs. South Bend)

R 4 (2x) Last: 7/15/22 @ Corpus Christi HR 1 (29x) Last: 4/6/23 vs. Toledo

RRI 5 4/22/22 @ Frisco BB

3 (4x) Last: 8/5/22 vs. Tulsa SB 2 (2x) Last: 6/10/22 @ Tulsa

Н 4 8/6/19 @ Johnson City 3 (4x) Last: 8/1/21 vs. South Bend R

2 (3x) Last: 4/5/23 vs. Toledo HR RBI 4 (2x) Last: 8/10/21 vs. Beloit

3 (5x) Last: 4/14/23 @ lowa BB SR 1 8/10/21 vs. Beloit

H 3 (19x) Last: 4/1/23 @ Indianapolis (8x) Last: 5/29/22 vs. Montgomery

(7x) Last: 7/8/22 @ Montgomery

RBI 5 (4x) Last: 4/1/23 @ Indianapolis BB 3 (4x) Last: 5/29/22 vs. Montgomery

SB 1 (24x) Last: 4/27/23 @ Nashville **H** 4 (4x) Last: 6/15/22 @ Lehigh Valley R

4 6/8/21 @ Portland 2 (4x) Last: 6/21/22 vs. St. Paul

RBI 5 (2x) Last: 6/21/22 vs. St. Paul BB 4 4/16/22 @ Rochester

R

HR

HR

SB 4 (2x) Last: 5/4/23 vs. Louisville





HITTER HIGHLIGHTS

So Nice, They Did it	Mu	JLTI-	Нп	GA	MES	Μι	JLTI-	Run	GA	MES	Μι	JLTI-	RBI	GAI	MES	Μι	ULTI-	BB	GAN	MES	N	lult	ı-K (Gan	IES	M	ULTI-	SB	GAN	ИES
Twice (Or More)	2	3	4	5+	T	2	3	4	5+	T	2	3	4	5+	Т	2	3	4	5+	Т	2	3	4	5+	Т	2	3	4	5+	T
19 Alexander, CJ	5	2			7	3	1		-	4	2	-			2		-		-		11	1	-	-	12					
16 Blanco, Dairon	6	4	-	-	10	8	-	-	-	8	2		-	-	2	4	1	-		5	2	2	-	-	4	5	1	1		7
3 Bradley, Tucker	4	2	-	-	6	3	1	-	-	4	2	2	-	-	4	4	-	-	-	4	1	-	1	-	2	2	-	-	-	2
12 Camargo, Johan	1	-	-	-	1	-	-	-	-	-	-	-	-	-	-	1	-	-	-	-	-	-	-	-	-	-	-	-	-	-
17 Castellano, Angelo	5	-	-	-	5	4	-	-	-	4	3	1	-	-	4	2	1	-	-	3	4	1	-	-	5	-	-	-	-	-
6 Dungan, Clay	1	-	-	-	1	-	1	-	-	1	1	-	-	-	1	1	-	-	-	1	2	-	-	-	2	-	-	-	-	-
24 Eaton, Nate	4	-	-	-	4	-	1	-	-	1	2	-	-	-	2	-	-	-	-	-	2	-	-	-	2	1	1	-	-	2
Fermin, Freddy	1	1	1	-	3	3	1	-	-	4	2	1	-	1	4	2	1	-	-	3	2	-	-	-	2	-	-	-	-	-
Garcia, Maikel	4	1	-	-	5	2	-	-	-	2	2	2	-	-	4	3	1	-	-	4	2	1	-	-	3	-	-	-	-	-
28 Gentry, Tyler	10	1	-	-	11	2	1	-	-	3	2	2	-	-	4	2	1	-	-	3	5	4	-	-	9	-	-	-	-	-
18 Hicklen, Brewer	4	-	-	-	4	2	-	-	-	2	1	1	-	-	2	2	-	-	-	2	6	-	-	-	6	-	-	-	-	-
Jenista, Greyson	-	-	-	-	-	-	-	-	-	-	-	-	-	-	-	-	-	-	-	-	-	2	-	-	2	-	-	-	-	-
13 Loftin, Nick	10	2	1	-	13	3	-	-	-	3	2	7	1	-	10	-	-	-	-	-	4	-	-	-	4	-	-		-	-
Lopez, Nicky	1	-	-	-	1	-	-	-	-	-	-	-	-	-	-	1	-	-	-	1	-	-	-	-	-	-	-	-	-	-
14 Porter, Logan	8	2	<u>-</u>	- -	10	4		-	-	4	3	1	-	-	4	3	1	-	-	4	11	5	-	- -	16	.		-	-	-
Pratto, Nick		1	-	-	1	1	-		-	1	2	-	-		2	3	-	-	-	3	2	1	-	-	3	-				-
25 Reetz, Jakson	3	1	-	-	4	-	-	-		-	1	-		1	2	2	-			2	3	2	1	-	6					-
Reyes, Franmil	1	-	-	-	1	1	-		-	1	1	-	-	-	1	-	-	-	-	-	1	1	-	-	2	-	-	-	-	-
0 Taylor, Samad	16	3	-	-	19	7	2			9	7	2			9	5	1			6	11	1	-	-	12	2	2	1		5
Waters, Drew	1	-	3	-	4	2	2	-	-	4	1	1	-	-	2	1	-	-	-	1	1	2	-	-	3	-	-	-	-	-
	84	20	5	0	109	45	10	0	0	55	36	20	1	2	59	34	7	0	0	41	70	22	2	0	94	10	4	2	0	16

			Нітті	NG S	TRE	AKS								Dи-В	ASE	Sti	REAKS					
PLAYER	CURRENT	LONGEST			D	ATES/I	RESUI	LTS				CURRENT	LONGEST			ı	DATES/RE	SULT	S			
TEATER	CORRENT	LONGEST	START	END	A۱	VG	2B	3B	HR	RBI	OPS	COMMENT	LONGLOI	START	END		AVG	2B	HR	BB	HBP	OBP
19 Alexander, CJ	-	5	4/29	5/6	.278	(5 - 18)	1	0	0	3	.611	-	7	5/11	5/19	.250	(7 - 28)	2	3	3	0	.313
16 Blanco, Dairon	5	5 (3x)	5/23	5/27	.500	(9 - 18)	1	0	1	3	1.293	10	10	5/13	5/27	.433	(13 - 30)	1	1	10	2	.595
3 Bradley, Tucker	-	3	4/6	4/8	.500	(4 - 8)	0	1	0	0	1.417	3	5	4/6	4/12	.364	(8 - 22)	3	3	1	0	.391
12 Camargo, Johan	2	2	5/16	5/27	.500	(3 - 6)	0	0	1	1	1.667	2	2	5/13	5/27	.433	(13 - 30)	1	1	10	2	.595
17 Castellano, Angelo	-	3 (3x)	5/16	5/19	.455	(5 - 11)	1	0	1	4	1.356	-	9	4/1	4/19	.320	(8 - 25)	2	2	6	0	.438
6 Dungan, Clay	-	3	5/12	5/17	.444	(4 - 9)	1	0	0	2	1.171	4	6	5/5	5/17	.313	(5 - 16)	1	1	6	1	.522
24 Eaton, Nate	-	3	4/29	5/2	.417	(5 - 12)	2	0	0	1	1.083	-	5	4/27	5/2	.368	(7 - 19)	2	1	3	0	.455
28 Gentry, Tyler	-	5	4/5	4/9	.350	(7 - 20)	1	0	1	6	.967	4	9 (2x)	4/12	4/23	.167	(5 - 30)	1	1	9	2	.390
18 Hicklen, Brewer	-	3	5/13	5/18	.455	(5 - 11)	1	0	2	5	1.591	-	6	4/30	5/7	.190	(4 - 21)	2	0	5	0	.346
13 Loftin, Nick	10		5/16	5/26	.390 (16 - 41)	3	0	2	14	1.068	14	14	5/10	5/26	.321	(18 - 56)	4	2	9	0	.403
14 Porter, Logan	4	7	4/1	4/12	.370 ((10 - 27)	2	0	4	7	1.268	4	11	4/1	4/20	.333	(13 - 39)	4	5	6	0	.413
25 Reetz, Jakson	3	6	4/23	5/7	.350	(7 - 20)	4	0	2	4	1.285	3	6	4/23	5/7	.350	(7 - 20)	4	2	2	1	.435
0 Taylor, Samad	-	7	5/12	5/19	.400 ((12 - 30)	3	0	2	8	1.186	14	14 (2x)	5/12	5/27	.321	(17 - 53)	4	2	12	2	.463

Рітсн	es/PL#	ATE AP	PEAR	ANCE & F	LATE /	АРР	EARANCE C	Р ЕРТН		Pin	існ-Н	ITTING	Log (9))
PLAYER	AVG. P/PA	TOTAL PA	TOTAL P	LONGEST PA (#)	DATE	INN.	PITCHER	RESULT	#	DATE	Inning	PINCH HITTER	HITTING FOR	RESULT
19 Alexander, CJ	4.01	128	513	8 (4x)	5/18 vs. TOL	▼ 1	Brenan Hanifee	Flyout (F9)	1.	4/5 vs. Toledo	▼ 9	CJ Alexander	Angelo Castellano	Fielder's Choice (4
16 Blanco, Dairon	3.66	154	563	10 (2x)	5/13 @ SWB	A 2	Tanner Tully	Walk	2.	4/14 @ lowa	▲ 8	Tucker Bradley	Angelo Castellano	2-RBI Double
3 Bradley, Tucker	3.93	100	393	10	4/29 @ NAS	▲ 3	Robert Stock	Groundout (4-3)	3.	4/18 vs. Gwinnett	▼ 9	Tucker Bradley	Angelo Castellano	Strikeout Lookin
12 Camargo, Johan	4.78	9	43	7	5/16 vs. TOL	▼ 3	Layne Henderson	Single	4.	4/29 @ Nashville	▲ 8	Logan Porter	CJ Alexander	Strikeout Swingir
17 Castellano, Angelo	4.11	136	559	10	4/18 vs. GWN	▼ 3	Michael Soroka	Strikeout Swinging	5.	5/7 vs. Louisville	▼ 9	CJ Alexander	Angelo Castellano	Groundout (4-3)
6 Dungan, Clay	4.38	40	175	9 (2x)	5/17 vs. TOL	▼ 3	Seth Elledge	Walk	6.	5/10 @ Scranton/WB	▲ 8	CJ Alexander	Angelo Castellano	Strikeout Swingir
24 Eaton, Nate	4.14	36	149	10	4/29 @ NAS	A 7	Pedro Fernandez	Flyout (F9)	7.	5/12 @ Scranton/WB	▲ 8	Brewer Hicklen	Tucker Bradley	Flyout (F9)
28 Gentry, Tyler	4.20	207	869	9	5/5 vs. LOU	▼ 7	Hunter Strickland	Flyout (F8)	8.	5/20 vs. Toledo	▼ 9	Tucker Bradley	Angelo Castellano	Strikeout Swingir
18 Hicklen, Brewer	3.81	80	305	7 (5x)	5/25 @ STP	▲ 8	Oliver Ortega	Walk	9.	5/27 @ St. Paul	▲ 7	Clay Dungan	Samad Taylor	Groundout, 6-3
13 Loftin, Nick	4.18	158	660	8 (2x)	4/14 @ IOW	▲ 8	Manuel Rodriguez	Groundout (3-1)	10					
14 Porter, Logan	4.04	78	315	8 (8x)	5/24 @ STP	▲ 3	Brent Headrick	Walk	11					
25 Reetz, Jakson	3.93	228	895	13	4/21 vs. GWN	▼ 2	Allan Winans	Strikeout Swinging	12					
0 Taylor, Samad	3.93	228	895	9	4/25 @ NAS	A 1	Robert Gasser	Strikeout Looking	13					
•	3.93	1,542	6,067							<u>Omo</u> Most-Used I CJ Alexander & Ti	Pinch Hitte	r:	9, 2B, 2 RBI, 4 K Most Frequently P Angelo Castell	inch-Hit For:

PITCH TIMER VIOLATIONS CALLED ON OMAHA HITTERS (1)

DATE	Inning	Umpire	HITTER	COUNT AT CALL	BATTER RESULT (COUNT)
1. April 12 @ lowa	▲ 9	Tom Hanahan	Samad Taylor (1)	0-1	Single (0-2)
2.					
3.					
4.					
5.					
6.					
7.					





	GM # – DATE	OPPONENT	PITCHER	PITCH TYPE	DIKECTION	ON BASE INNING	OUTS	COUNT	SCORE	FINAL	DISTANCE	EXIT VELO	LAUNCH AN
.ogan Porter (1)	2 – April 1	@ Indianapolis	Caleb Smith (L)	4-seam FB	LF	0 🛕 4	1	2-2	3-0	W, 12-1	417 ft	106.6 mph	32°
akson Reetz (1)	2 – April 1	@ Indianapolis	Caleb Smith (L)	Slider	LF	3 ▲5	2	2-1	8-0	W, 12-1	408 ft	103.9 mph	25°
Dairon Blanco (1)	3 – April 2	@ Indianapolis	Mike Burrows	4-seam FB	LCF	0 🛕 5	2	3-2	1-3	W, 8-3	411 ft	105.2 mph	23°
Samad Taylor (1)	3 – April 2	@ Indianapolis	J.C. Flowers	4-seam FB	LF	0 🛕 8	0	2-1	2-3	W, 8-3	334 ft	104.5 mph	22°
lick Loftin (1)	3 – April 2	@ Indianapolis	Daniel Zamora (L)	4-seam FB	LF	2 ▲8	1	1-2	5-3	W, 8-3	362 ft	97.2 mph	29°
Maikel Garcia (1)	4 – April 4	vs. Toledo	Alex Faedo	4-seam FB	RF	0 ▼1	1	2-1	1-0	L, 9-2	349 ft	94.3 mph	35°
yler Gentry (1)	5 – April 5	vs. Toledo	Tyler Holton (L)	Cutter	CF	2 ▼6	0	2-0	3-1	L, 7-6	417 ft	106.5 mph	27°
.ogan Porter (2)	5 – April 5	vs. Toledo	Tyler Holton (L)	Slider	LF	0 ▼6	0	3-1	4-1	L, 7-6	346 ft	103.3 mph	37°
.ogan Porter (3)	5 – April 5	vs. Toledo	Matt Wisler	4-seam FB	RCF	0 ▼8	0	2-2	5-6	L, 7-6	364 ft	94.7 mph	34°
lick Loftin (2)	6 – April 6	vs. Toledo	Brenan Hanifee	Slider	LCF	0 ▼2	0	2-2	1-1	L, 8-5	401 ft	101.8 mph	32°
CJ Alexander (1)	6 – April 6	vs. Toledo	Brenan Hanifee	Sinker	CF.	0 ▼4	1	2-2	3-6	L, 8-5	409 ft	101.1 mph	35°
ogan Porter (4)	7 – April 7	vs. Toledo	Reese Olson	4-seam FB	LF	0 ▼3	0	3-2	5-2	W, 9-4	395 ft	104.3 mph	45°
reddy Fermin (1)	8 – April 8	vs. Toledo	Will Vest	Slider	CF	3 ▼3	2	0-0	6-1	W, 13-8	401 ft	102.1 mph	42°
Angelo Castellano (1)	8 – April 8	vs. Toledo	Will Vest	4-seam FB	LCF	1 ▼4	0	2-0	8-1	W, 13-8	401 ft	102.8 mph	33°
reddy Fermin (2)	8 – April 8	vs. Toledo	Ashton Goudeau	Changeup	CF	1 ▼5	0	1-1	10-1	W, 13-8	428 ft	105.9 mph	28°
CJ Alexander (2)	8 – April 8 9 – April 9	vs. Toledo	Ashton Goudeau	Changeup	LF	0 ▼7	0	1-0	11-8	W, 13-8	351 ft	92.4 mph	43°
Angelo Castellano (2)		vs. Toledo	Alex Faedo Roenis Elías (L)	4-seam FB 4-seam FB	LF CF	0 ▼3 2 ▲5	1	0-0 0-2	1-0 3-9	L, 8-2 L, 9-6	373 ft	98.0 mph	25° 25°
Samad Taylor (2)	10 – April 11	@ lowa		4-seam FB	LF		2	0-2 0-1	6-9	L, 9-6 L, 9-6	405 ft	100.9 mph	33°
Freddy Fermin (3) EJ Alexander (3)	10 – April 11 11 – April 12	@ lowa	Brandon Hughes (L) Riley Thompson	4-seam FB Changeup	RF	1 ▲6 0 ▲2	2 0	1-0	0-9 2-1	L, 9-6 W, 10-6	398 ft 394 ft	100.3 mph 104.3 mph	24°
yler Gentry (2)	11 – April 12 11 – April 12	@ lowa @ lowa	Riley Thompson	Slider	LF	0 🛕3	2	1-0 1-2	2-1 3-1	W, 10-6 W, 10-6	394 IL 393 ft	104.3 mph	24 26°
ucker Bradley (1)	11 – April 12 11 – April 12	@ lowa	Rowan Wick	4-seam FB	RCF	0 ▲ 3	2	1-2 1-1	3-1 7-3	w, 10-6 W, 10-6	393 ft	98.2 mph	20°
lick Loftin (3)	11 – April 12 11 – April 12	@ lowa @ lowa	Anthony Kay (L)	Slider	CF	0 48	0	2-1	7-3 8-6	W, 10-6 W, 10-6	420 ft	104.3 mph	29°
lick Loftin (4)	11 – April 12 12 – April 13	@ lowa	Nick Neidert	4-seam FB	LF	0 4	2	3-2	0-0 1-11	L, 14-1	370 ft	104.3 mph	20 38°
lick Pratto (1)	15 – April 15 15 – April 19	ws. Gwinnett	Beau Burrows	Slider	CF	0 ▲ 4 0 ▼ 2	0	3-2 1-2	1-11	L, 14-1 L, 6-2	399 ft	100.4 mph	26°
ogan Porter (5)	15 – April 19 15 – April 19	vs. Gwinnett	Beau Burrows	Slider	LF	0 ▼4	1	1-2	2-3	L, 6-2	350 ft	94.9 mph	50°
J Alexander (4)	17 – April 19 17 – April 21	vs. Gwinnett	Allan Winans	Changeup	RF	0 ▼4	2	0-0	2-3 1-1	L, 0-2 L, 7-3	395 ft	96.2 mph	37°
ick Pratto (2)	18 – April 22	vs. Gwinnett	Dylan Dodd (L)	Changeup	RF	1 ▼ 1	2	3-1	2-0	L, 5-2	350 ft	88.4 mph	39°
ate Eaton (1)	22 – April 27	@ Nashville	Janson Junk	Sweeper	LF	0 🛕2	2	2-2	1-0	W, 2-1	403 ft	103.0 mph	32°
reddy Fermin (4)	24 – April 29	@ Nashville	Robert Stock	4-seam FB	RCF	2 1	1	3-1	4-0	L, 6-5 (10)	381 ft	104.3 mph	23°
yler Gentry (3)	25 – April 30	@ Nashville	Robert Gasser (L)	4-seam FB	LF	1 🛕3	2	1-0	2-1	W, 10-6	391 ft	100.6 mph	33°
ogan Porter (6)	25 – April 30	@ Nashville	Robert Gasser (L)	Slider	LF	0 🛕4	0	2-1	3-1	W, 10-6	389 ft	102.3 mph	29°
reddy Fermin (5)	25 – April 30	@ Nashville	Robert Gasser (L)	Changeup	LF	0 🛕5	1	2-0	5-1	W, 10-6	368 ft	94.8 mph	35°
lick Loftin (5)	28 – May 4	vs. Louisville	Silvino Bracho	Slider	LF	0 ▼7	0	0-0	8-11	L, 12-10	365 ft	101.1 mph	19°
akson Reetz (2)	29 – May 5	vs. Louisville	Brandon Williamson (L)	4-seam FB	LF	1 ▼2	1	0-0	2-1	W, 6-2	346 ft	100.2 mph	27°
lick Loftin (6)	29 – May 5	vs. Louisville	Brandon Williamson (L)	Slider	CF	0 ▼6	0	0-0	3-1	W, 6-2	395 ft	105.6 mph	24°
ingelo Castellano (3)	30 – May 6	vs. Louisville	Ryan Nutof	Curveball	LF	1 ▼7	2	2-2	8-8	W, 11-9	376 ft	95.2 mph	29°
akson Reetz (3)	31 – May 7	vs. Louisville	Andrew Abbott (L)	Changeup	LF	0 ▼4	1	2-0	1-0	L, 4-3	426 ft	104.4 mph	32°
ranmil Reyes (1)	31 – May 7	vs. Louisville	Andrew Abbott (L)	Curveball	LCF	1 ▼5	2	3-2	3-0	L, 4-3	389 ft	100.8 mph	29°
lay Dungan (1)	32 – May 9	@ Scranton/WB	Mitch Spence	4-seam FB	RCF	0 🛕 3	0	1-00	2-2	L, 14-2	388 ft	104.0 mph	28°
airon Blanco (2)	33 – May 10	@ Scranton/WB	Luis Severino	Changeup	LF	0 🛕 3	0	0-1	1-1	L, 4-3	377 ft	99.6 mph	24°
J Alexander (5)	34 – May 11	@ Scranton/WB	Colten Brewer	Slider	CF	0 ▲9	0	1-1	3-1	W, 4-3 (11) 422 ft	106.4 mph	23°
J Alexander (6)	36 – May 13	@ Scranton/WB	Greg Weissert	Sweeper	RF	0 ▲6	1	0-0	4-3	L, 8-6	377 ft	102.7 mph	39°
J Alexander (7)	37 – May 14	@ Scranton/WB	Mitch Spence	4-seam FB	RCF	0 🛕 2	0	3-2	1-1	W, 6-3	416 ft	109.9 mph	24°
rewer Hicklen (1)	37 – May 14	@ Scranton/WB	D.J. Snelten (L)	Changeup	LF	0 ▲9	0	2-1	4-3	W, 6-3	344 ft	109.5 mph	25°
amad Taylor (3)	37 – May 14	@ Scranton/WB	D.J. Snelten (L)	4-seam FB	RCF	1 ▲9	2	3-1	6-3	W, 6-3	346 ft	95.2 mph	29°
amad Taylor (4)	39 – May 17	vs. Toledo	Zach Logue (L)	4-seam FB	RCF	1 ▼1	0	0-1	2-1	W, 16-8	372 ft	100.0 mph	30°
ogan Porter (7)	39 – May 17	vs. Toledo	Zach Logue (L)	4-seam FB	LF	1 ▼1	0	0-0	4-1	W, 16-8	401 ft	102.3 mph	38°
ngelo Castellano (4)	39 – May 17	vs. Toledo	Miguel Del Pozo (L)	4-seam FB	LF	1 ▼5	2	1-0	10-5	W, 16-8	385 ft	99.2 mph	26°
rewer Hicklen (2)	40 – May 18	vs. Toledo	Miguel Díaz	Sinker	LCF	2 ▼8	0	2-0	9-0	W, 9-0	443 ft	108.4 mph	32°
rew Waters (1)	43 – May 21	vs. Toledo	Ashton Goudeau	4-seam FB	RCF	0 ▼3	0	1-1	1-2	W, 8-4	408 ft	108.7 mph	29°
rew Waters (2)	43 – May 21	vs. Toledo	Ashton Goudeau	Changeup	LCF	1 ▼4	1	2-0	4-3	W, 8-4	366 ft	99.5 mph	32°
ucker Bradley (2)	43 – May 21	vs. Toledo	Seth Elledge	Sinker	LCF	1 ▼6	0	1-1	6-4	W, 8-4	388 ft	100.5 mph	28°
nkson Reetz (4)	43 – May 21	vs. Toledo	Braden Bristo	Sweeper	LF	0 7	0	2-1	8-4	W, 8-4	412 ft	104.1 mph	36°
airon Blanco (3)	44 – May 23	@ St. Paul	Simeon Woods Richardson		CF	0 🛕4	1	1-1	4-0	W, 6-1	455 ft	104.5 mph	28°
ick Loftin (7)	45 – May 24	@ St. Paul	Brent Headrick (L)	Changeup	LF I r	2 🛕 3	1	2-2	3-5	L, 6-5	433 ft	103.7 mph	24°
ick Loftin (8)	46 – May 25 48 – May 27	@ St. Paul @ St. Paul	Cody Laweryson Randy Dobnak	Sweeper Changeup	LF CF	2 ▲7 0 ▲5	0	1-2 1-2	4-4 1-3	L, 8-6 L, 14-1	357 ft 426 ft	97.3 mph 102.2 mph	22° 26°







					Н	0	N	E		Rl	J	N	BR	E	A	V		D	0	N	/N					
PLAYER	2023 TOTAL	НОМЕ	ROAD	RHP	LHP		UTS 1 2	R (UNN 1	ERS 2	ON 3		GO AHEAD	1	DIR LCF					STS MPH	DATE	OPPONENT	LAST PITCHER	KIND	INN	PA SING
Nick Loftin	8	3	5	4	4	5	2	1 5	-	3	-	2	1	5	1	2	-	-	433	105.6	5/25	@ St. Paul	C. Laweryson	3-Run	▲ 7	6
Logan Porter	7	5	2	3	4	5	2 -	- 6	1	-	-	-	-	6	-	-	1	-	417	106.6	5/17	vs. Toledo	Z. Logue	2-Run	▼ 1	23
CJ Alexander	7	3	4	7	-	4	2 .	1 7	_	-	-	2	2	1	-	2	1	3	422	109.9	5/14	@ Scranton/WB	M. Spence	Solo	▲ 2	20
Freddy Fermin	5	2	3	3	2	1	2 2	2 1	2	1	1	-	-	2	-	2	1	-	428	105.9	4/30	@ Nashville	R. Gasser	Solo	▲ 5	2
Jakson Reetz	4	3	1	1	3	1	2 .	1 2	. 1	-	1	-	2	4	-	-	-	-	426	104.4	5/21	vs. Toledo	B. Bristo	Solo	▼ 7	8
Angelo Castellano	4	4	-	3	1	1	1 2	2 1	3	-	-	1	1	3	1	-	-	-	401	102.8	5/17	vs. Toledo	M. Del Pozo	2-Run	▼ 5	34
Samad Taylor	4	1	3	1	3	2	- 7	2 1	2	1	-	-	1	1	-	1	2	-	405	104.5	5/17	vs. Toledo	Z. Logue	2-Run	▼ 1	53
Dairon Blanco	3	-	3	3	-	1	1 .	1 3	-	-	-	-	1	1	1	1	-	-	455	105.2	5/23	@ St. Paul	S. Woods Richardson	Solo	▲ 4	20
Tyler Gentry	3	1	2	1	2	1	- 2	2 1	1	1	-	-	2	2	-	1	-	-	417	106.5	4/30	@ Nashville	R. Gasser	2-Run	▲ 3	18
Tucker Bradley	2	1	1	2	-	1	- '	1 -	2	-	-	-	1	-	1	-	1	-	392	100.5	5/21	vs. Toledo	S. Elledge	2-Run	▼ 6	10
Drew Waters	2	2	-	2	-	1	1 -	- 1	1	-	-	-	1	-	1	-	1	-	408	108.7	5/21	vs. Toledo	A. Goudeau	2-Run	▼ 4	12
Brewer Hicklen	2	1	1	1	1	2		- 1	-	1	-	-	1	1	1	-	-	-	443	109.5	5/18	vs. Toledo	M. Díaz	3-Run	▼ 8	16
Nick Pratto	2	2	-	1	1	1	- '	1 1	1	-	-	1	1	-	-	1	-	1	399	100.2	4/22	@ Scranton/WB	D. Dodd	2-Run	▼ 1	19
Johan Camargo	1	-	1	1	-	1		- 1	-	-	-	-	-	-	-	1	-	-	426	102.2	5/27	@ St. Paul	R. Dobnak	Solo	▲ 5	2
Clay Dungan	1	-	1	1	-	1		- 1	-	-	-	1	-	-	-	-	1	-	388	104.0	5/9	@ Scranton/WB	M. Spence	Solo	▲ 3	36
Franmil Reyes	1	1	-	-	1	-	- '	1 -	1	-	-	-	-	-	1	-	-	-	389	100.8	5/7	vs. Louisville	A. Abbott	2-Run	▼ 5	1
Nate Eaton	1	-	1	1	-	-	- '	1 1	-	-	-	-	1	1	-	-	-	-	403	103.0	4/27	@ Nashville	J. Junk	Solo	A 2	35
Maikel Garcia	1	1	-	1	-	-	1 -	- 1	-	-	-	-	1	-	-	-	-	1	349	94.3	4/4	vs. Toledo	A. Faedo	Solo	▼ 1	94
	58	30	28	36	22	28	14 1	6 3	4 15	7	2	7	16	27	7	11	8	5								

				Innir	IG D ISTRIE	BUTION				
1st Inning	2nd Inning	3rd Inning	4th Inning	5th Inning	6th Inning	7th Inning	8th Inning	9th Inning	10th Inning	11th Inning
5	7	9	9	8	7	5	5	3	-	-

		Notae	BLE STORM C	HASERS HOME	Runs		
BACK-TO-BAC	K HOMERS (1)	2-HOMER G	AMES (3)	3-HOMER GA	AMES (0)	GRAND S	LAMS (2)
PLAYERS	DATE/OPPONENT (INN.)	PLAYER (CAREER NO.)	DATE/OPPONENT	PLAYER (CAREER NO.)	DATE/OPPONENT	PLAYER (CAREER NO.)	DATE/OPPONENT (INN.)
Tyler Gentry & Logan Porter	4/5 vs. Toledo (6th)	Logan Porter (3rd)	4/5 vs. Toledo			Jakson Reetz (1st)	4/1 @ Indianapolis (5th)
		Freddy Fermin (4th)	4/8 vs. Toledo			Freddy Fermin (3rd)	4/8 vs. Toledo (3rd)
		Drew Waters (3rd)	5/21 vs. Toledo				

LEAD	OFF HOMERS (0)	INSIDE-THE PA	RK HOMERS (0)	PINCH-HIT I	HOMERS (0)	WALK-OFI	F HOMERS (0)
PLAYER (CAREER N	D.) DATE/OPPONENT	PLAYER (CAREER NO.)	DATE/OPPONENT (INN.)	PLAYER (CAREER NO.)	DATE/OPPONENT (INN.)	PLAYER	DATE/OPPONENT

HOME RUN SITUATION	# OF	DATE OF LAST	BATTER ('23 HR#)	PITCHER	COUNT	RUNNERS ON	OUTS	INNING	SCORE @ HR	FINAL
GO-AHEAD HOME RUN	16	May 21 vs. Toledo	Tucker Bradley (2)	Seth Elledge	1-1	1	0	▼ 6	6-4	W, 8-4
GAME-TYING HOME RUN	7	May 25 @ St. Paul	Nick Loftin (8)	Cody Laweryson	1-2	2	0	A 7	4-4	L, 8-6

		Not	ABLE OPPO	SING HOME RUN	S		
BACK-TO-BACK	(HOMERS (1)	2-HOMER GA	AMES (1)	3-HOMER GAM	MES (1)	GRAND	SLAMS (2)
PLAYERS	DATE/OPPONENT (INN.)	PLAYER (CAREER NO.)	DATE/OPPONENT	PLAYER (CAREER NO.)	DATE/OPPONENT	PLAYER	DATE/OPPONENT (INN.)
Encarnacion-Strand & Benson	5/4 vs Louisville (1st)	Jermaine Palacios (5)	5/17 vs. Toledo	Christian Encarnacion-Strand (1)	5/4 vs. Louisville	Andy Ibáñez	April 6 vs. Toledo (3rd)
						Andrés Chanarro	May 9 @ Scranton/WR (7th)

LEADOFF H	IOMERS (4)	INSIDE-THE I	PARK HOMERS (0)	PINCH-H	IT HOMERS (0)	WALK-OFF I	HOMERS (2)
PLAYER	DATE/OPPONENT	PLAYER	DATE/OPPONENT (INN.)	PLAYER	DATE/OPPONENT (INN.)	PLAYER	DATE/OPPONENT
Christopher Morel	4/14 @ lowa					Michael Hermosillo	5/10 @ Scranton/WB
Forrest Wall	4/19 vs. Gwinnett					Ben Rortvedt	5/13 @ Scranton/WB
Michael Siani	5/3 vs. Louisville						
Michael Siani	5/5 vs. Louisville						







AFTE	R-INNIN	ig R ecor	RDS
	LEADING	TRAILING	TIED
After 1 Inning	5 - 6	6 - 9	10 - 12
After 2 Innings	11 - 6	8 - 11	2 - 10
AFTER 3 INNINGS	14 - 7	4 - 14	3 - 6
AFTER 4 INNINGS	16 - 5	3 - 18	2 - 4
After 5 Innings	15 - 3	4 - 21	2 - 3
After 6 Innings	16 - 5	4 - 22	1 - 0
After 7 Innings	16 - 5	4 - 20	1 - 2
AFTER 8 INNINGS	18 - 1	2 - 24	1 - 2

	STORM CHASE	rs BIG I n	ININGS
	DATE	INNING	RUNS
1.	May 17 vs. Toledo	1st	7
	April 2 @ Indianapolis	8th	7
3.	May 18 vs Toledo	8th	6
	April 8 vs. Toledo	3rd	6
5.			
6.			
7.			
8.			

			Sco	DRE E	By In	NING	S					
	1	2	3	4	5	6	7	8	9	10	11+	TOTAL
Omaha	34	23	29	23	37	26	27	35	28	0	1	263
Opponents	35	43	30	20	34	44	23	39	23	1	0	292
Difference	-1	-20	-1	3	3	-18	4	-4	5	-1	1	-29
Score by Innings v. St. Paul	1	2	3	4	5	6	7	8	9	10	11+	TOTAL
Omaha	3	4	3	2	3	0	4	2	3	0	0	24
St. Paul	1	8	0	0	9	5	0	7	3	0	0	33
vs. St. Paul Difference	2	-4	3	2	-6	-5	4	-5	0	0	0	-9
												•

		N	lulti-	Run	INNIN	GS				
	2	3	4	5	6	7	8	9	10+	TOTAL
Storm Chasers	32	16	8	2	2	2	-	-	-	62
Opponents	33	21	7	5	4	1	-	-	-	71

		F	RECO	rd B	Y Ru	JNS S	SCOR	RED/	ALLO	WED				
RUNS	0	1	2	3	4	5	6	7	8	9	10	11	12	13+
Scored	0 - 1	0 - 4	1-6	1-6	1 - 2	1 - 3	4 - 4	0 - 0	3 - 0	3 - 0	2 - 1	2 - 0	1 - 0	2 - 0
ALLOWED	1 - 0	2 - 0	3 - 0	4 - 0	2 - 5	0 - 2	3 - 3	0 - 3	3 - 5	1 - 4	0 - 1	0 - 0	0 - 1	0 - 3

		Reco	RD BY	Margin	I OF VIC	TORY/	DEFEAT		
1 Run	2 Runs	3 Runs	4 Runs	5 Runs	6 Runs	7 Runs	8 Runs	9 Runs	10+ Runs
3 - 6	4 - 3	2 - 6	4 - 2	4 - 2	0 - 3	0 - 2	2 - 0	1 - 0	1 - 3

					2	023	ST	ORI	M CI	HAS	ER	S M	ON	TH E	BY N	101	ITH						
										H	HITTI	NG											
MONTH	AVG	G	AB	R	Н	TB	2B	3B	HR	RBI	BB	IBB	SO	SB	CS	OBP	SLG	OPS	SAC	SF	HBP	GIDP	LOB
March	.300	1	40	8	12	16	2	1	0	8	9	0	12	5	0	.429	.400	.829	0	0	0	0	14
APRIL	.250	24	799	124	200	352	49	2	33	118	99	0	204	38	8	.337	.441	.778	1	11	11	24	156
May	.264	23	780	131	206	341	48	6	25	118	114	0	198	53	11	.368	.437	.805	1	6	17	22	180
JUNE																							
JULY																							
August																							
SEPTEMBER																							
TOTAL	.258	48	1619	263	418	709	99	9	58	244	222	0	414	96	19	.354	.438	.792	2	17	28	46	350
										P	ITCH	ING											
MONTH	W	L	ERA	G	GS	CG	SHO	GF	HLD	SV	SV0	IP	Н	R	ER	HR	НВ	BB	SO	WP	BK	WHIP	AVG
March	1	0	6.00	1	1	0	0	1	0	1	1	9.0	11	6	6	1	1	2	7	0	1	1,44	.297
APRII	9	15	5.65	24	24	0	0	24	11	3	7	212.0	238	149	133	30	17	104	198	1/	2	1.61	.284
May	11	12	5.49	23	23	0	1	23	14	5	10	203.1	221	137	124	36	14	110	210	12	1	1.63	.280
JUNE																							
JULY																							
August																							
SEPTEMBER																							
TOTAL	21	27	5.58	48	48	0	1	48	25	9	18	424.1	470	292	263	67	32	216	415	28	4	1.62	.282

			2023 WA	LK-OFF TR	ACKER (0	FOR , 5 AGAI	NST)		
GAME#	DATE	OPPONENT	FINAL (INN.)	PLAYER	WINNING RUN	PITCHER	HOW	OUTS	COUNT
23	April 28	@ Nashville	L, 4-3 (9)	Brian Navarreto	Skye Bolt	Josh Dye	Throwing error by 3B Maikel Garcia	2	1-0
24	April 29	@ Nashville	L, 6-5 (10)	Keston Hiura	Eddy Alvarez	Evan Sisk	Infield single to SS Angelo Castellano	1	2-1
33	May 10	@ Scranton/WB	L, 4-3 (9)	Michael Hermosillo	Michael Hermosillo	Dylan Coleman	Solo home run to LF	0	2-1
36	May 13	@ Scranton/WB	L, 8-6 (9)	Ben Rortvedt	Estevan Florial	Brooks Kriske	3-run home run to RCF	1	2-2
45	May 24	@ Toledo	L, 6-5 (9)	Jose Miranda	Andrew Stevenson	Brooks Kriske	RBI single to LF	0	1-1
	•						· · · · · · · · · · · · · · · · · · ·		

Bold Indicates Omaha Walk-Off Win

	20	023 STORM CHAS	ERS EJECTI	ONS (4)
DATE	INNING	WHO (Position) / # in 2023	WHY	UMPIRE (Position)
1. April 21 vs. Gwinnett	▼ 6	Mike Jirschele (Manager) / 1st	Balls/Strikes	Takahito Matsuda (Home Plate)
2. April 21 vs. Gwinnett	▲ 7	Dane Johnson (Pitching Coach) / 1st	Balk	Takahito Matsuda (Home Plate)
3. April 21 vs. Gwinnett	▼ 8	CJ Alexander (Designated Hitter) / 1st	Balls/Strikes	Takahito Matsuda (Home Plate)
4. May 11 @ Scranton/WB	▼ 9	Mike Jirschele (Manager) / 2nd	Hit By Pitch	Robert Nunez (Home Plate)





			ABS CHAL	LENGE	TRAC	CKER (1	7-FOR-4	2 / 40.5%)		
#	GM#-DATE	OPPONENT	PLAYER CHALLENGING	POSITION	INNING		OVERTURNED?	PLAY RESULT (COUNT)	OPPONENT	UMPIRE
1.	23 – April 28	@ Nashville	Logan Porter	Catcher	▼ 6	Ball (0-0)	No	Lineout, L9 (1-1)	Thomas Pannone (P)	Paul Clemons
2.	23 – April 28	@ Nashville	Maikel Garcia	Batter	▲ 8	Strike (1-0)	No	Groundout, 5-4 (1-1)	Thomas Pannone (P)	Paul Clemons
3.	29 – May 5	vs. Louisville	Jakson Reetz	Catcher	▲ 8	Ball (0-0)	No	Walk (3-0)	Chuckie Robinson (C)	Tyler Jones
4.	29 – May 5	vs. Louisville	Jakson Reetz	Catcher	▲ 9	Ball (1-0)	No	Strikeout Looking (2-2)	T.J. Hopkins (LF)	Tyler Jones
5.	31 – May 7	vs. Louisville	Dairon Blanco	Batter	▼ 2	Strike (3-2)	No	Strikeout Looking (3-2)	Andrew Abbott (P)	Randy Rosenberg
6.	31 – May 7	vs. Louisville	Brewer Hicklen	Batter	▼ 3	Strike (3-2)	YES	Walk (3-2)	Andrew Abbott (P)	Randy Rosenberg
7.	31 – May 7	vs. Louisville	Jakson Reetz	Catcher	▲ 4	Ball (3-2)	No	Walk (3-2)	Nick Martini (RF)	Randy Rosenberg
8.	31 – May 7	vs. Louisville	Logan Porter	Batter	▼ 5	Strike (3-2)	No	Strikeout Looking (3-2)	Andrew Abbott (P)	Randy Rosenberg
9.	35 – May 12	@ Scranton/WB	Jakson Reetz	Catcher	▼ 5	Ball (0-0)	YES	Lineout, L9 (0-2)	Carlos Narvaez (C)	Dillon Wilson
10.	35 - May 12	@ Scranton/WB	Jakson Reetz	Catcher	▼ 7	Ball (2-1)	YES	Strikeout Looking (2-2)	Jamie Westbrook (2B)	Dillon Wilson
11.	35 – May 12	@ Scranton/WB	Jakson Reetz	Batter	▲ 8	Strike (1-1)	No	Strikeout Swinging (1-2)	Matt Bowman (P)	Dillon Wilson
12.	35 – May 12	@ Scranton/WB	Nick Wittgren	Pitcher	▼ 9	Ball (2-1)	No	Walk (3-2)	Jesus Bastidas (SS)	Dillon Wilson
13.	36 – May 13	@ Scranton/WB	Jackson Kowar	Pitcher	▼ 9	Ball (3-2)	No	Walk (3-2)	Billy McKinney (CF)	Raul Moreno
14.	36 – May 13	@ Scranton/WB	Logan Porter	Catcher	▼ 9	Ball (0-0)	No	Home Run (2-2)	Ben Rortvedt (C)	Raul Moreno
15.	37 – May 14	@ Scranton/WB	Jakson Reetz	Catcher	▼ 3	Ball (3-2)	No	Walk (3-2)	Andrés Chaparro (3B)	Robert Nunez
16.	37 – May 14	@ Scranton/WB	Jakson Reetz	Catcher	▼ 5	Ball (3-2)	No	Walk (3-2)	Elijah Dunham (LF)	Robert Nunez
17.		@ Scranton/WB	Jakson Reetz	Catcher	▼ 7	Ball (2-2)	YES	Strikeout Looking (2-2)	Franchy Cordero (RF)	Robert Nunez
18.	37 – May 14	@ Scranton/WB	Jakson Reetz	Catcher	▼ 8	Ball (1-1)	No	Single (2-1)	Estevan Florial (CF)	Robert Nunez
19.	41 – May 19	vs. Toledo	Daniel Mengden	Pitcher	▲ 5	Ball (1-0)	No	Flyout, F8 (2-0)	Corey Joyce (SS)	John Bacon
20.	42 – May 20	vs. Toledo	Jakson Reetz	Catcher	▲ 2	Ball (2-2)	YES	Strikeout Looking (2-2)	Donny Sands (C)	Jhonatan Biarreta
21.	42 – May 20	vs. Toledo	Jakson Reetz	Catcher	▲ 3	Ball (1-1)	YES	Groundout, 5-3 (1-2)	Justyn-Henry Malloy (3B)	
22.	42 – May 20	vs. Toledo	Jakson Reetz	Batter	▼ 3	Strike (2-2)	No	Strikeout Looking (2-2)	Reese Olson (P)	Jhonatan Biarreta
23.	42 – May 20	vs. Toledo	Jakson Reetz	Catcher	▲ 6	Ball (2-0)	No	RBI Walk (3-2)	Justyn-Henry Malloy (3B)	Jhonatan Biarreta
24.	42 – May 20	vs. Toledo	Jakson Reetz	Catcher	▲ 6	Ball (3-0)	YES	RBI Walk (3-2)	Justyn-Henry Malloy (3B)	
25.	42 – May 20	vs. Toledo	Jakson Reetz	Catcher	▲ 7	Ball (0-0)	No	Single (3-1)	Andre Lipcius (LF)	Jhonatan Biarreta
26.	43 – May 21	vs. Toledo	Jakson Reetz	Catcher	▲ 2	Ball (0-1)	YES	Walk (3-2)	Donny Sands (C)	Kelvis Velez
27.	43 – May 21	vs. Toledo	Angelo Castellano	Batter	▼ 4	Strike (0-1)	YES	Flyout, F8 (2-2)	Ashton Goudeau (P)	Kelvis Velez
28.	43 – May 21	vs. Toledo	Jakson Reetz	Catcher	▲ 5	Ball (0-1)	No	Hit By Pitch (2-2)	Donny Sands (C)	Kelvis Velez
29.	43 – May 21	vs. Toledo	Brewer Hicklen	Batter	▼ 5	Strike (1-0)	YES	Lineout, L7 (2-1)	Seth Elledge (P)	Kelvis Velez
30.	43 – May 21	vs. Toledo	Jakson Reetz	Catcher	▲ 6	Ball (1-1)	No	Lineout, L6 (2-2)	Justyn-Henry Malloy (DH)	Kelvis Velez
31.	43 – May 21	vs. Toledo	Dairon Blanco	Batter	▼ 6	Strike (3-2)	YES	Walk (3-2)	Seth Elledge (P)	Kelvis Velez
32.	43 – May 21	vs. Toledo	Drew Waters	Batter	▼ 6	Strike (0-2)	YES	Double (1-2)	Seth Elledge (P)	Kelvis Velez
33.	43 – May 21	vs. Toledo	Logan Porter	Batter	▼ 6	Strike (1-1)	YES	Walk (3-2)	Braden Bristo (P)	Kelvis Velez
34.	43 – May 21	vs. Toledo	Jakson Reetz	Catcher	▲ 9	Ball (1-0)	YES	Double Play, 5-4-3 (2-2)	Donny Sands (C)	Kelvis Velez
35.	47 – May 26	@ St. Paul	Jakson Reetz	Catcher	▼ 4	Ball (0-1)	No	Lineout, L5 (1-1)	Chris Williams (DH)	Derek Thomas
36.	47 – May 26	@ St. Paul	Jakson Reetz	Catcher	▼ 6	Ball (3-1)	YES	Strikeout Swinging (3-2)		Derek Thomas
37.	47 – May 26	@ St. Paul	Jakson Reetz	Catcher	▼ 6	Ball (0-0)	YES	Groundout, 1-3 (0-1)	Andrew Bechtold (3B)	Derek Thomas
38.	47 – May 26	@ St. Paul	Jakson Reetz	Catcher	▼ 8	Ball (2-2)	No	Walk (3-2)	Hernan Perez (LF)	Derek Thomas
39.	47 – May 26	@ St. Paul	Jakson Reetz	Catcher	▼ 9	Ball (0-0)	No	Double (2-0)	Andrew Stevenson (CF)	Derek Thomas
40.	48 – May 27	@ St. Paul	Logan Porter	Catcher	▼ 4	Ball (1-2)	No	Flyout, F6 (2-2)	Andrew Stevenson (CF)	Darius Ghani
41.		@ St. Paul	Jonah Dipoto	Pitcher	▼ 5	Ball (1-0)	YES	Strikeout Swinging (2-2)		Darius Ghani
42.	48 – May 27	@ St. Paul	Logan Porter	Catcher	▼ 8	Ball (0-0)	No	Fielder's Chpoce, 6-4 (1-1)	Andrew Stevenson (CF)	Darius Ghani

ABS CH	ALLENGE	S BY PLAYEI	R
HITTERS – 55 % (6-for-11)	TOTAL CHALLENGES	Successful Challenges	Success Rate (%)
Dairon Blanco	2	1	50%
Angelo Castellano	1	1	100%
Maikel Garcia	1	0	0%
Brewer Hicklen	2	2	100%
Logan Porter	2	1	50%
Jakson Reetz	2	0	0%
Drew Waters	1	1	100%
CATCHEDC 270/ /10 cos 27)	Torre Currences	Cucercerus Cusurences	Cucerce Dare (0/1)
CATCHERS – 37% (10-FOR-27)	TOTAL CHALLENGES	SUCCESSFUL CHALLENGES	Success Rate (%)
Logan Porter	4	0	0%
	Total Challenges 4 23	O 10	
Logan Porter Jakson Reetz	4 23	0 10	0% 43%
Logan Porter	4 23	0	0%
Logan Porter Jakson Reetz PITCHERS — 25% (1-for-4) Jonah Dipoto	4 23	0 10	0% 43%
Logan Porter Jakson Reetz PITCHERS — 25% (1- FOR- 4)	4 23	0 10	0% 43% Success Rate (%)
Logan Porter Jakson Reetz PITCHERS — 25% (1-for-4) Jonah Dipoto	4 23	0 10	0% 43% Success Rate (%) 100%
Logan Porter Jakson Reetz PITCHERS — 25% (1-For-4) Jonah Dipoto Jackson Kowar	4 23	0 10 Successful Challenges 1 0	0% 43% Success Rate (%) 100% 0%

ABS CHALLENGES BY GAME							
DATE	TOTAL	Successful	Success Rate (%)	DATE	TOTAL	Successful	Success Rate (%)
April 28	2	0	0%				
May 5	2	0	0%				
May 6	0	0	-				
May 7	4	1	25%				
May 12	4	2	50%				
May 13	2	0	0%				
May 14	4	1	25%				
May 19	1	0	0%				
May 20	6	3	50%				
May 21	9	7	78%				
May 26	5	2	40%				
May 27	3	1	33%				
May 28							

Al	85 CHALLE	:NGF2 RA CO	JUNI
COUNT	TOTAL CHALLENGES	Successful Challenges	Success Rate (%)
0-0 Count	8	1	13%
0-1 Count	4	2	50%
0-2 Count	1	1	100%
1-0 Count	6	3	50%
1-1 Count	5	3	60%
1-2 Count	1	0	0%
2-0 Count	1	0	0%
2-1 Count	2	1	50%
2-2 Count	4	2	50%
3-0 Count	1	1	100%
3-1 Count	1	1	100%
3-2 Count	8	2	25%

A	BS CHALL	ENGES BY IN	NING
INNING	CHALLENGES	Successful Challenges	Success Rate (%)
1st Inning	0	-	-
2nd Inning	3	2	67%
3rd Inning	4	2	50%
4th Inning	4	1	25%
5th Inning	7	3	43%
6th Inning	9	6	67%
7th Inning	3	2	67%
8th Inning	6	0	0%
9th Inning	6	1	17%
Extras	0	-	-







HIGHS AND LOWS

DITCHING
PITCHING vs. Left-Handed Starter7-9
vs. Right-Handed Starter14-18
WITH Left-Handed Starter10-11 WITH Right-Handed Starter11-16
0-4 strikeouts
0 runs of support 0-10 1-4 runs of support 14-15 5-9 runs of support 7-2 10+ runs of support
SCORING
1-Run Games
3-4-Run Games 6-8 5+ Run Games 8-10
Extra Innings
Scoring 0-2 Runs 1-11 3-5 Runs 3-11 6-9 Runs 10-4 10+ Runs 7-1
Opponent 0-2 Runs7-0
' 3-5 Runs7-7 6-9 Runs7-15
10+ Runs
Scored in 1st Inning 7-8 Opponent scored in 1st 10-12 Scores first 9-10 Opponent scores first 12-17
HITTING Omaha 0-5 hits2-8
6-9 hits
Opponent 0-5 hits. 2-2 6-9 hits. 12-6 10+ hits. 7-19
Out-hit opponent
Hit 0 home runs 6-9 1 home run 6-13 2 home runs 2-4
3+ home runs7-1
Opponent hit 0 home runs
2 home runs
Leave 0-5 runners on base4-10 6-9 on base14-13 10+ on base3-4
Opponent leaves 0-5 runners on base 2-4 6-9 on base12-17
10+ on base
1 base
Opponent steals 0 bases8-13
1 base
FIELDING
Made 0 errors
2 errors
Opponent made 0 errors6-12 1 error7-10
2 errors

	TEAM HIGHS	
LONGEST WIN STREAK	3 Games (2x)	Last: May17 - May 19
LONGEST LOSING STREAK	5 Games	April 18 - April 22
I ONGEST HOME WINNING STREAK	2 Games (2x)	Last: May17 - May 19
LONGEST HOME LOSING STREAK	3 Games	April 4 - April 6
LONGEST ROAD WINNING STREAK	5 Games	
LONGEST ROAD LOSING STREAK	2 Games (2x)	Last: April 28 - April 29
LARGEST MARGIN OF VICTORY	11 Runs	4/1 @ Indianapolis (12-1 Win)
LARGEST MARGIN OF DEFEAT	13 Runs (2x)	Last: 5/27 @ St. Paul (14-1 Loss)
LONGEST GAME, INNINGS	11 Innings	5/11 @ Scranton/Wilkes-Barre (4-3 Win)
LONGEST GAME, TIME	3:16	4/14 @ lowa (11-8 Win)
LONGEST 9-INNING GAME, TIME	3:16	4/14 @ lowa (11-8 Win)
SHORTEST 9-INNING GAME, TIME	2:14 (2x)	Last: 5/5 vs. Louisville (6-2 Win)
SHORTEST GAME, TIME	2:14 (2x)	Last: 5/5 vs. Louisville (6-2 Win)
LARGEST COMEBACK WIN	6 Runs, After 4th	5/6 vs. Louisville (11-9 Win)
LARGEST MARGIN OF LEAD SURRENDERED (LOSS)	4 Runs, Middle 2nd	4/29 @ Nashville (6-5 Loss, 10 Innings)
MOST ERRORS, TEAM	3 (3x)	Last: 4/23 vs. Gwinnett (5-3 Win)
MOST ERRORS, PLAYER LARGEST CROWD, HOME	3, Angelo Castellano	5/27 @ St. Paul (14-1 Loss)
LARGEST CROWD, HOME	6,882	5/20 vs. Toledo (4-1 Loss)
LARGEST CROWD, ROAD		
WARMEST FIRST PITCH		
COLDEST FIRST PITCH	35 Degrees	4/5 vs Toledo (7-6 Loss)

OFFE	ENSIVE HIGHS	
MOST RUNS SCORED, GAME	16	5/17 vs. Toledo (16-8 Win)
MOST RUNS SCORED, INNING	7 (2x)	Last: 1st Inning, 5/17 vs. Toledo (16-8 Win)
MOST CONSECUTIVE INNINGS SCORED	5 (2x)	Last: 4th-8th Innings, 5/17 vs. Toledo (16-8 Win)
FEWEST HITS, GAME	2	5/20 vs. Toledo (4-1 Loss)
MOST HITS, GAME MOST DOUBLES, GAME MOST TRIPLES, GAME MOST HOME RUNS, GAME MOST EXTRA-BASE HITS, GAME	18	5/17 vs. Toledo (16-8 Win)
MOST DOUBLES, GAME	7	5/17 vs. Toledo (16-8 Win)
MOST TRIPLES, GAME	1 (9x)	Last: 5/21 vs. Toledo (8-6 Win)
MOST HOME RUNS, GAME	4 (3x)	Last: 5/21 vs. Toledo (8-6 Win)
MOST EXTRA-BASE HITS, GAME	10	5/17 vs. Toledo (16-8 Win)
MOST RBL GAME	15	5/17 vs Toledo (16-8 Win)
MOST RUNNERS LOB, GAME MOST TOTAL BASES, GAME MOST WALKS, GAME	15	5/16 vs. Toledo (9-2 Loss)
MOST TOTAL BASES, GAME	34	5/17 vs. Toledo (16-8 Win)
MOST WALKS, GAME	11	4/20 vs. Gwinnett (9-3 Loss)
MOST STRIKEOUTS, GAMEFEWEST STRIKEOUTS, GAME	16	5/20 vs. Toledo (4-1 Loss)
FEWEST STRIKEOUTS, GAME	4	4/13 @ Iowa (14-1 Loss)
MOST STOLEN BASES, GAME	7	5/26 @ St. Paul (6-4 Win)
MOST HIT BY PITCHES	4	5/6 vs. Louisville (11-9 Win)
INDIVIDUA	I OEEENSIVE H	ICUS

INDIVIDUAL OFFENSIVE HIGHS							
MOST RUNS, GAME	3 ((8x	x)Last: Taylor and Dungan, 5/17 vs. Toledo (16-8 Win)				
			x)Last: Drew Waters, 5/23 @ St. Paul (6-1 Win)				
MOST DOUBLES, GAME	2 (6х	x)Last: Drew Waters, 5/23 @ St. Paul (6-1 Win)				
			x)Last: Drew Waters, 5/21 vs. Toledo (8-6 Win)				
MOST HOME RUNS, GAME	2 ((3x	x)Last: Drew Waters, 5/21 vs. Toledo (8-6 Win)				
MOST RBI, GAME	6,	Fre	réddy Fermin4/8 vs. Toledo (13-8 Win)				
MOST WALKS, GAME	3 ((7x)	x) Last: Samad Taylor, 5/26 @ St. Paul (6-4 Win)				
MOST STRIKEOUTS, GAME	4 (2x	x)Last: Tucker Bradley, 5/25 @ St. Paul (8-6 Loss)				
MOST STOLEN BASÉS, GAME ^	4	(2x	x)Last: Dairon Blanco, 5/25 @ St. Paul (8-6 Loss)				
MOST HIT BY PITCHES, GAME	2 ((2x)	x)Last: Dairon Blanco, 5/25 @ St. Paul (8-6 Loss)				

	PITCHING HIGHS	
MOST RUNS ALLOWED, GAME		
MOST RUNS ALLOWED, INNING	7, 5th Inning	5/27 @ St. Paul (14-1 Loss)
FEWEST HITS ALLOWED, GAME	3	5/18 vs. Toledò (9-0 Win)
MOST HITS ALLOWED, GAME	18	5/9 @ Scranton/Wilkes-Barre (14-2 Loss)
FEWEST STRIKEOUTS, GAME	3	4/18 vs. Gwinnett (4-1 Loss)
MOST STRIKEOUTS, GAME	5/1	1 @ Scranton/Wilkes-Barre (4-3 Win, 11 Innings)
FEWEST WALKS ALLOWED, GAME		
MOST WALKS ALLOWED, GAME	8 (3x)	Last: 5/20 vs. Toledo (4-1 Loss)
MOST HOME RUNS ALLOWED GAME	6`	5/4 vs. Louisville (12-10 Loss)

INDIVIDUAL PITCHING HIGHS							
MOST RUNS ALLOWED, GAME	11, Jonathan Heasley						
MOST EARNED RUNS ALLOWED, GAME ^	11, Jonathan Heasley4/13 @ lowa (14-1 Loss)						
FEWEST HITS ALLOWED, GAME (STARTER)	1 (4x)Last: Drew Parrish (4.0 IP), 5/20 vs. Toledo (4-1 Loss)						
MOST HITS ALLOWED, GAME	11, Jonathan Heasley 5/21 vs. Toledo (8-6 Win)						
MOST HOME RUNS ALLOWED, GAME ^	5, Drew Parrish5/4 vs. Louisville (12-10 Loss)						
MOST STRIKEOUTS	8 (2x)Last: Jonathan Heasley, 5/27 @ St. Paul (14-1 Loss)						
MOST CONSECUTIVE STRIKEOUTS	3 (9x)Last: Brooks Kriske, 5/11 @ Scranton/Wilkes-Barre (4-3 Win, 11 Innings)						
MOST WALKS ALLOWED, GAME	5, Drew Parrish						
MOST HIT BATTERS, GAME	2 (3x)Last: James McArthur, 5/20 vs. Toledo (4-1 Loss)						
MOST INNINGS PITCHED, STARTER	7.0, Jonathan Heasley4/19 vs. Gwinnett (6-2 Loss)						
MOST PITCHES THROWN, STARTER	104, Jonathan Heasley 4/25 @ Nashville (8-3 Loss)						
MOST INNINGS PITCHED, RELIEVER	3.2, Marcelo Martinez						
MOST PITCHES THROWN, RELIEVER	65, Austin Cox4/6 vs. Toledo (8-5 Loss)						

^ Indicates All-Time Storm Chasers Record Tied

* Indicates All-Time Storm Chasers Record Set

	STATCAST LEADERS										
LONGEST	LONGEST MEASURED HOMER DISTANCE (TOP 5) HIGHEST BATTED BALL EXIT VELOCITY (TOP 5)					HIGHEST PITCH VELOCITY (TOP 5)		P 5)	HIGHEST PITCH SPIN RATE (TOP 5)		
Player	Distance (Pitcher)	Date	Player	Exit Velo (Batted Ball Type)	Date	Player	Pitch Velo (Pitch Result)	Date	Player	Spin Rate (Pitch Type)	Date
Dairon Blanco	455 (Solo off Simeon Woods Richardson)	5/23 @ STP	CJ Alexander	115.3 (Double vs. Reese Olson)	4/7 vs. TOL	Jackson Kowai	r 99.3 (Justin Dean, Ball)	4/18 vs. GWN	Josh Dye	3,329 (81.2мрн Changeup vs. Joe Hudson)	4/21 vs. GWN
Brewer Hicklen	443 (3-Run off Miguel Díaz)	5/18 vs. TOL	Drew Waters	111.8 (Double vs. Sam Clay)	5/19 vs. TOL	Josh Staumon	t 99.1 (Jermaine Palacios, Strikeout)	4/9 vs. TOL	Mike Mayers	3,238 (82.1MPH Slider vs. Yolmer Sánchez)	4/23 vs. GWN
Nick Loftin	433 (3-Run off Brent Headrick)	5/24 @ STP	Brewer Hicklen	110.4 (Double vs. Robert Gasser)	4/30 @ NAS	Jackson Kowai	r 99.0 (Justin Dean, Walk)	4/18 vs. GWN	Jonathan Heasley	3,090 (93.8мгн 45-Fastball vs. Abraham Toro)	4/30 @ NAS
Freddy Fermin	428 (2-Run off Ashton Goudeau)	4/8 vs. TOL	CJ Alexander	109.9 (Home Run vs. Mitch Spence)	5/14 @ SWB	Josh Staumon	t 98.9 (Jermaine Palacios, Foul Ball)	4/9 vs. TOL	Josh Staumont	: 3,058 (81.0vpH Curveball vs. Miguel Andujar)	3/31 @ IND
Johan Camargo	426 (Solo off Randy Dobnak)	5/27 @ STP	Dairon Blanco	109.6 (Double Play vs. Kervin Castro	4/7 vs. TOL	Josh Staumon	t 98.8 (Michael Papierski, Ball)	4/9 vs. TOL	Drew Parrish	3,000 (89.9мрн Sinker vs. Michael Siani)	5/4 vs. LOU





THE LAST TIME IT HAPPENED

THE LAST 1	ГІМЕ ОМАНА	THE LAST TIME AN	OMAHA HITT
THREW A PERFECT GAME THREW A 9-INNING NO-HITTER THREW A 7-INNING NO-HITTER A 6-INNING NO-HITTER		HAD 4 HITS IN ONE GAME	Dairon Bia
THREW A COMBINED 1-HITTER (9 Innings)	8/26/2019 vs. Nashville (5-0 Win) 8/26/2019 vs. Nashville (5-0 Win) Pitchers: Arnaldo Hernandez (8.0 IP), Gabe Speier (1.0 IP) 6/12/2022 vs. Lehigh Valley (10-0 Win) Núñez (1.0 IP), Marcelo Martinez (2.0 IP) & Brad Peacock (1.0 IP) June 7, 2017 vs. Nashville (4-0 Loss) ers: Chris Smith, Sean Doolittle, Tucker Healy and Simon Castro, 6/29/2008 vs. Oklahoma [G1] (Dustin Nippert, 2-0 loss 8/15/2021 vs. Iowa (10-0 Loss) 5/20/2023 vs. Toledo (4-1 Loss)	HIT 3 HOME RUNS IN ONE GAME	
THREW A COMBINED 2-HITTER (9 Innings)		HII 2 I RIPLES IN ONE GAME. HIT 4 DOUBLES IN ONE GAME. HIT 3 DOUBLES IN ONE GAME. HIT 2 DOUBLES IN ONE GAME. HIT 2 SACRIFICE FLIES IN ONE GAME.	Jordan Pa Jordan Pairon Bla Drew
GOT NO-HIT (9 INNINGS)Pitche	June 7, 2017 vs. Nashville (4-0 Loss) ers: Chris Smith, Sean Doolittle, Tucker Healy and Simon Castro, 6/29/2008 vs. Oklahoma [G1] (Dustin Nippert, 2-0 loss)	HIT 2 SACRIFICE FLIES IN ONE GAMEHIT A GRAND SLAM	Rrent
GOT 2-HIT THREW A COMBINED 9-INNING SHUTOUT			Bobb Drew WDrew W.
Pitchers: Austin Cox (5.0 IP), Evan Sisk (1.0 IP), Dyl THREW SHUTOUTS IN 3 STRAIGHT GAMES8/7/20 THREW BACK-TO-BACK SHUTOUTS877/20 GOT SHUT OUT (9 INNINGS)	S/18/2023 vs. Toledo (9-0 Win)	HIT A PINCH-HIT HOME RUN HIT A WALK-OFF HOME RUN HIT A WALK-OFF GRAND SLAM HIT A WALK-OFF HINCH-HIT HOME RUN HIT FOR THE CYCLE	Nate Eato Jimmy Gov Chad Santo
GOT SHUT OUT IN BACK-TO-BACK GAMES GOT SHUT OUT IN 3 STRAIGHT GAMES GOT SHUT OUT (LESS THAN 9 INNINGS)		HAD 11 RBI IN ONE GAME	Mike Moustaka Brett E
WON 10 GAMES IN A ROW WON 9 GAMES IN A ROW WON 8 GAMES IN A ROW	June 5 to June 16, 2012 May 22 to June 1, 2021 May 23 to May 30, 2010 July 21 to July 26, 2015 August 25 to August 31, 2021	HAD 11 RBI IN ONE GAME HAD 9 RBI IN ONE GAME HAD 8 RBI IN ONE GAME HAD 7 RBI IN ONE GAME HAD 6 RBI IN ONE GAME	Jimmy Parede: Brett H. Freddy
		HAD 4 RBI IN ONE GAME SCORED 5 RUNS IN ONE GAME SCORED 4 RUNS IN ONE GAME SCORED 3 RUNS IN ONE GAME	Nick L
	August 6 to August 16, 2006 June 6 to June 14, 2016 April 20 to April 28, 2019 May 4 to May 9, 2018	WALKED 4 TIMES IN ONE GAME	MJ Meler
STRUCK OUT 19+ OPPOSING HITTERS STRUCK OUT 17+ OPPOSING HITTERS STRUCK OUT 15+ OPPOSING HITTERS		WALKED 3 TIMES IN ONE GAME. STOLE 4 BASES IN ONE GAME. STOLE 3 BASES IN ONE GAME. STOLE 2 BASES IN ONE GAME.	Samac
SCORED 20+ RUNS IN ONE GAME			
ALLOWED 10+ RUNS IN ONE GAME		STRUCK OUT 5 TIMES IN ONE GAME STRUCK OUT 4 TIMES IN ONE GAME STRUCK OUT 3 TIMES IN ONE GAME REACHED BASE 6 TIMES IN ONE GAME	
HAD 27+ HITS IN ONE GAME		REACHED BASE 6 TIMES IN ONE GAME	
HAD 15+ HITS IN ONE GAME	7/4/2022 vs. Toledo (27) 7/4/2022 vs. Toledo (27) 5/17/2023 vs. Toledo (18) 5/25/2033 @ St. Paul (10) 8/2/2019 @ Reno (23)	REACHED BASE IN EVERY TRIP TO THE PLATE (6 PA) REACHED BASE IN EVERY TRIP TO THE PLATE (5 PA) REACHED BASE IN EVERY TRIP TO THE PLATE (4 PA)	
		HAD 2 HOME RUNS IN THE SAME INNING	Brett Eibner: 5th inr Clay Dungan: 6th inn Drew Waters: 1st Drew Waters: 1st
WALKED 14+ TIMES IN ONE GAME. WALKED 10+ TIMES IN ONE GAME. WALKED 8+ TIMES IN ONE GAME. ALLOWED 13+ WALKS IN ONE GAME.		SCORED 2 RUNS IN THE SAME INNING	Brewer Hicklen: 6th inning
		HIT HOME RUNS IN 6 STRAIGHT GAMES HIT HOME RUNS IN 5 STRAIGHT GAMES HIT HOME RUNS IN 4 STRAIGHT GAMES HIT HOME RUNS IN 3 STRAIGHT GAMES HIT HOME RUNS IN 3 STRAIGHT GAMES HIT HOME RUNS IN BACK-TO-BACK GAMES HIT HOME RUNS IN BOTH GAMES OF A DOUBLEHEADE HIT HOME RUNS FROM BOTH SIDES OF THE PLATE, GAI HIT HOME RUNS FROM BOTH SIDES OF THE PLATE, GAI HIT HOME RUNS FROM BOTH SIDES OF THE PLATE, GAI	Nick Pratto, A. Brent Rooker, Septemb Nick Loft
	7/3/2022 vs. Toledo (9) 7/3/2022 vs. Toledo (9) 7/3/2022 vs. Toledo (9) 5/21/2023 vs. Toledo (4) 9/5/2021 vs. Toledo (7) 5/4/2023 vs. Louisville (6) 5/17/2023 vs. Toledo (3)	HIT HOME RUNS IN BOTH GAMES OF A DOUBLEHEADE HIT HOME RUNS FROM BOTH SIDES OF THE PLATE, GAI HIT HOME RUN IN FIRST OMAHA AT-BAT	RNick Pra METim Ra Jakson Reetz, 8/2
		HAD 2+ HITS IN 7 STRAIGHT GAMES HAD 2+ HITS IN 6 STRAIGHT GAMES HAD 2+ HITS IN 5 STRAIGHT GAMES	Dairon Blanco, Septemb MJ Melendez, Septemb
HAD 2 PLAYERS HIT 2 HOME RUNS IN A GAME HIT BACK-TO-BACK HOME RUNS HIT 3 STRAIGHT HOME RUNS	Nate Eaton & Roman Quinn, 7/4/2022 vs. Toledo (20-6 win) 4/5/2023 vs. Toledo, 6th inning (7-6 loss) Tyler Gentry (3-run) & Logan Porter (solo) 5/21/2021 @ lowa, 9th inning (9-8 loss) sson Miller (2-run), Sebastian Rivero (solo), Gabriel Cancel (solo)	HAD A 20+ GAME HITTING STREAK	Frank Schwindel, 20 Game Frank Schwindel, 20 Game Frank Schwindel, 20 Game
SCORED 10+ RUNS IN AN INNING	son Miller (2-run), Sebastian Rivero (solo), Gabriel Cancel (solo)	HAD A 40+ GAME REACHED RASE STREAK	Shane Costa 16 Game
SCORED 5+ RUNS IN AN INNINGSCORED 5+ RUNS IN AN EXTRA INNING		HAD A 35+ GAME REACHED BASE STREAK HAD A 30+ GAME REACHED BASE STREAK HAD A 25+ GAME REACHED BASE STREAK HAD A 25+ GAME REACHED BASE STREAK HAD A 20+ GAME REACHED BASE STREAK	Alex Gordon, 39 Ga Freddy Fermin, 33 Games: Aug Freddy Fermin, 33 Games: Aug
ALLOWED 5+ RUNS IN AN INNING ALLOWED 5+ RUNS IN AN INNING WON A GAME BY 15+ RUNS	7 Runs, 5th Inning – 5/27/2023 @ St. Faul (14-1 Loss) 7 Runs, 5th Inning – 5/27/2023 @ St. Faul (14-1 Loss) 6 Runs, 12th Inning – 7/7/2017 vs. Colorado Springs (8-4 loss) 		
WON A GAME BY 10+ RUNS LOST A GAME BY 15+ RUNS LOST A GAME BY 10+ RUNS		THE LAST TIME AN THREW A 1-HITTER (9 Innings). THREW A 1-HITTER (7 Innings). THREW A 2-HITTER (9 Innings). THREW A 2-HITTER (7 Innings).	Luis Men
SCORED 12+ RUNS IN CONSECUTIVE GAMES9/. SCORED 10+ RUNS IN CONSECUTIVE GAMES6/20 SCORED JUST ONE RUN WITHOUT AN RBI	25/2021 and 9/26/2021 vs. Indianapolis (12-3 Win & 17-12 loss) 6/2022 vs. Columbus & 6/28/2022 @ St. Paid (17-4 Win, 11-2 win) 	THREW A 2-HITTER (7 Innings) THREW A 9-INNING COMPLETE GAME SHUTOUT THREW A 7-INNING COMPLETE GAME SHUTOUT THREW A 7-INNING COMPLETE GAME SHUTOUT	Arnaldo Hernandez, 7/
SCORED MORE RUNS THAT RECORDED HITS	4/8/2023 vs. Toledo(13-8 win, 13 R on 12 H)	THREW A 5-INNING COMPLETE GAME SHUTOUT	Anthony Lere Arnaldo Hernandez, 8
TURNED 4 DOUBLE PLAYS IN ONE GAME. TURNED 3+ DOUBLE PLAYS IN ONE GAME. TURNED A TRIPLE PLAY.		THREW A 9-INNING COMPLETE GAME	John Lannan, Austin Cox, 8/2: Matt Wrigi Trevoi
HIT INTO A TRIPLE PLAY	erders: sean Berry to Stu Cole to Jeft Conine Batter: Jim Tatum) 17/2015 vs. New Orleans, Cheslor Cuthbert, 1st Inning (5-3 loss) Istin Bour to Scott Sizemore to Miguel Rojas to Dietrich to Bour	STRUCK OUT 12 IN A GAME STRUCK OUT 11 IN A GAME STRUCK OUT 10 IN A GAME	
COMMITTED 6 ERRORS		WALKED 7 IN A GAME	
EVERY STORM CHASER IN THE STARTING LINEUP H EVERY STORM CHASER IN THE STARTING LINEUP S EVERY STORM CHASED IN THE STARTING LINEUP IN THE STARTING LINEUR S	3/1/2023 @ 3 c Faul (3) IAD A HIT		
LINEUP BAI TED AROUND I WICE IN ONE GAME		ALLOWED 6 HOME RUNS IN A GAME ALLOWED 5 HOME RUNS IN A GAME ALLOWED 4 HOME RUNS IN A GAME ALLOWED 3 HOME RUNS IN A GAME ALLOWED 2 HOME RUNS IN A GAME	Jake Kalisi Marcelo Mar Jonathan F
LOST ON THE LAST AT-BAT OF THE GAME (WALK-O) PLAYED BACK-TO-BACK EXTRA-INNING GAMES	FF WIN)	THREW 120+ PITCHES IN A GAMETHREW 115+ PITCHES IN A GAME	Brett Tomko, 5

....Christian Encarnacion-Strand, 5/4/2023 vs. LouisvilleMatt McClain, 5/4/2023 vs. Louisville

OPPOSING HITTER HAD A 3-HOMER GAME ...
OPPOSING HITTER HIT FOR THE A CYCLE......

THE LAST TIME AN	OMAHA HITTER
HAD 6 HITS IN ONE GAME HAD 5 HITS IN ONE GAME HAD 4 HITS IN ONE GAME HAD 3 HITS IN ONE GAME	Drew Waters, 5/23/2023 @ St. PaulDairon Blanco, 5/25/2023 @ St. Paul
HIT 3 HOME RUNS IN ONE GAME HIT 2 HOME RUNS IN ONE GAME HIT 2 TRIPLES IN ONE GAME HIT 4 DOUBLES IN ONE GAME HIT 3 DOUBLES IN ONE GAME HIT 2 DOUBLES IN ONE GAME HIT 2 SACRIFICE FLIES IN ONE GAME	Drow Waters E/21/2022 vs Tolodo
HIT A GRAND SLAM. HIT AN INSIDE-THE PARK HOME RUN LED OFF A HOME GAME WITH A HOME RUN LED OFF A ROAD GAME WITH A HOME RUN. HIT A PINCH-HIT HOME RUN. HIT A WALK-OFF HOME RUN. HIT A WALK-OFF GRAND SLAM. HIT A WALK-OFF HOME HIT HOME RUN. HIT FOR THE CYCLE	Brent Rooker, 9/26/2022 @ St. Paul Bobby Witt Jr., 9/8/2021 @ St. Paul Drew Waters, 8/16/2022 @ Louisville Elier Hemández, 5/22/2019 vs. lowa Nate Eaton, 5/31/2022 vs. Indianapolis Jimmy Govern, 5/7/2022 Vs. Columbus Chad Santos, 8/23/2005 vs. New Orleans Jimmy Paredes, 5/12/2014 vs. New Orleans
HAD 11 RBI IN ONE GAME HAD 9 RBI IN ONE GAME HAD 8 RBI IN ONE GAME HAD 7 RBI IN ONE GAME HAD 6 RBI IN ONE GAME HAD 6 RBI IN ONE GAME HAD 5 RBI IN ONE GAME HAD 6 RBI IN ONE GAME HAD 6 RBI IN ONE GAME	Mike Moustakas, 8/30/2010 vs. Round Rock Brett Eibner, 4/9/2014 vs. Nemphis Jimmy Paredes, 5/12/2014 vs. New Orleans Brett Hayes, 4/14/2013 vs. Nashville Freddy Fermin, 4/8/2023 vs. Toledo Jakson Reetz, 4/1/2023 @ Indianapolis Nick Loftin, 5/5/2023 vs. Louisville
SCORED 5 RUNS IN ONE GAME SCORED 4 RUNS IN ONE GAME SCORED 3 RUNS IN ONE GAME	
WALKED 4 TIMES IN ONE GAMEWALKED 3 TIMES IN ONE GAME	
STOLE 4 BASES IN ONE GAMESTOLE 3 BASES IN ONE GAMESTOLE 2 BASES IN ONE GAME	
STRUCK OUT 5 TIMES IN ONE GAME STRUCK OUT 4 TIMES IN ONE GAME STRUCK OUT 3 TIMES IN ONE GAME	Drew Waters, 8/10/2022 @ Toledo Tucker Bradley, 5/25/2023 @ St. Paul Greyson Jenista, 5/27/2023 @ St. Paul
REACHED BASE 6 TIMES IN ONE GAME REACHED BASE 5 TIMES IN ONE GAME REACHED BASE 4 TIMES IN ONE GAME	Nicky Lopez, 7/27/2018 @ Fresno Dairon Blanco, 5/25/2023 @ St. Paul Drew Waters, 5/21/2023 vs. Toledo
REACHED BASE IN EVERY TRIP TO THE PLATE (6 PA) REACHED BASE IN EVERY TRIP TO THE PLATE (5 PA) REACHED BASE IN EVERY TRIP TO THE PLATE (4 PA)	Brett Eibner, 4/9/2014 vs. Memphis Dairon Blanco, 5/25/2023 @ St. Paul Dairon Blanco, 5/13/2023 @ Scranton/Wilkes-Barre
HAD 2 HOME RUNS IN THE SAME INNING	Brett Eibner: 5th inning, 5/12/2015 vs. Memphis
HIT HOME RUNS IN 6 STRAIGHT GAMES	Steve Sisco, June 13 to June 21, 1998 Cory Aldridge, July 27 to August 8, 2009 Mick Pratto, August 19 to August 22, 2021 Brent Rooker, September 23 to September 26, 2022 Nick Loftin, May 24 and May 25, 2023 Nick Pratto, 4/7/2022 @ Indianapolis L. Nick Pratto, 4/7/2022 @ Indianapolis Jakson Reetz, 8/28/2022 vs. Scranton/WB [G1]
HAD 2+ HITS IN 7 STRAIGHT GAMES HAD 2+ HITS IN 6 STRAIGHT GAMES HAD 2+ HITS IN 5 STRAIGHT GAMES	Johnny Giavotella, August 3 to August 14, 2014 Dairon Blanco, September 10 to September 17, 2022 MJ Melendez, September 25 to October 2, 2021
HAD A 20+ GAME HITTING STREAK HAD A 18+ GAME HITTING STREAK HAD A 16+ GAME HITTING STREAK HAD A 14+ GAME HITTING STREAK HAD A 12+ GAME HITTING STREAK	Frank Schwindel, 20 Games: July 22 to August 13, 2018 Frank Schwindel, 20 Games: July 22 to August 13, 2018 Frank Schwindel, 20 Games: July 22 to August 13, 2018 Dairon Blanco, 15 Games: May 15 to July 10, 2022 Dairon Blanco, 15 Games: May 15 to July 10, 2022
HAD A 40+ GAME REACHED BASE STREAK. HAD A 35+ GAME REACHED BASE STREAK. HAD A 30+ GAME REACHED BASE STREAK. FHAD A 25+ GAME REACHED BASE STREAK. FHAD A 20+ GAME REACHED BASE STREAK. FINAL PROPERTY OF THE PROPERTY OF T	Shane Costa, 46 Games: April 14 to August 8, 2007
THE LAST TIME AN	OMAHA PITCHER
THREW A 1-HITTER (9 Innings) THREW A 1-HITTER (7 Innings) THREW A 2-HITTER (9 Innings) THREW A 2-HITTER (7 Innings)	Jeff Suppan, 6/21/2011 @ Nashville
THREW A 9-INNING COMPLETE GAME SHUTOUTTHREW A 7-INNING COMPLETE GAME SHUTOUTTHREW A 5-INNING COMPLETE GAME SHUTOUT	
THREW A 9-INNING COMPLETE GAME. THREW AN 8-INNING COMPLETE GAME. THREW A 7-INNING COMPLETE GAME.	Arnaldo Hernandez, 8/15/2018 vs. Oklahoma City John Lannan, 6/16/2016 @ Oklahoma City Austin Cox, 8/28/2022 vs. Scranton/WB [G1]

HKEW A 9-INNING COMPLETE GAME SHUTOUT	Luis Mendoza, // 18/2011 @ Memphis
HREW A 7-INNING COMPLETE GAME SHUTOUT	Jake Kalish, 7/2/2018 vs. Nashville G11
HREW A 5-INNING COMPLETE GAME SHUTOUT	Anthony Lerew, 8/31/2010 vs. Round Rock
HREW A 9-INNING COMPLETE GAME	Arnaldo Hernandez, 8/15/2018 vs. Oklahoma City
HREW AN 8-INNING COMPLETE GAME	
HDEW A 7 INNING COMPLETE GAME	Austin Cox 9/29/2022 vs Scranton M/R [G1]

THREW AN 8-INNING COMPLETE GAME	
THREW A 7-INNING COMPLETE GAME	
THREW A 6-INNING COMPLETE GAME	
THREW A 5-INNING COMPLETE GAME	Trevor Oaks, 8/6/2018 vs. Salt Lake
STRUCK OUT 12 IN A GAME	Jakob Junis, 5/26/2017 @ Nashville
STRUCK OUT 11 IN A GAME	John Lamb. 7/9/2014 vs. Jowa

	Jackson Kowar, 7/3/2021 @ St. Paul
VALKED 6 IN A GAME	

LIKED 5 IN A GAME	Drew Parrish, 5/20/2023 vs. Toledo
LOWED 6 HOME RUNS IN A GAMELOWED 5 HOME RUNS IN A GAME	Matt Wright, 8/18/2007 vs. Albuquerque Drew Parrish, 5/4/2023 vs. Louisville

ALLOWED E HOME RONS IN A GAME	
THREW 120+ PITCHES IN A GAME	Brett Tomko 5/8/2014 @ Round Rock (127)
THREW 115+ PITCHES IN A GAME	Luke Farrell, 6/8/2017 vs. Nashville (116)
THREW 110+ PITCHES IN A GAME	Christian Binford, 9/3/2017 vs. Iowa (110)
THREW 100+ PITCHES IN A GAME	Jonathan Heasley, 4/25/2023 @ Nashville (104)
THREW 95+ PITCHES IN A GAME	Austin Cox. 4/27/2023 @ Nashville (99)
THREW 90+ PITCHES IN A GAME	
	, , , , , , , , , , , , , , , , , , , ,

.....Alec Marsh, 9/23/2022 vs. Iowa . Anthony Swarzak, 6/3/2021 vs. Iowa WON HIS OMAHA DEBUTTHREW A AN IMMACULATE INNING..







March March Charles															ST	FORM (CHASER	s		OPP0	NENT
Column														Номе Атт.							
. 4. 1	GM#	APRIL	OPPONENT	Score	Record	STANDINGS	Win	Loss	Save	TEMP.	1ст Рітсн	TIME	Атт.	HOME ATT.				_	_		
No	2.	4/1	@ Indianapolis	W, 12-1	2-0	[™] 1st +1.0	D. Parrish (1-0)	C. Smith (0-1)		42°	1:37 PM	2:26	4,012		12	16	0	11	1	5	2 3
Second Property									-					3 200							
7. 4 1																					
1. 1. 1. 1. 1. 1. 1. 1.									M. Del Pozo (1)										-		
1							• • • •		-												
1. 1. 1. 1. 1. 1. 1. 1.									-												
14			-				, ,	, , ,	M. Rodríguez (1)										-		
18							, ,	•													
14									N. Wittgren (1)												
15						April 16)															
1. 1. 1. 1. 1. 1. 1. 1.																					
1. 1. 1. 1. 1. 1. 1. 1.						[™] 5th -3.0	T. Tice (2-0)	J. Kowar (2-2)	Y. Ríos (1)	70°	6:39 PM	2:24	1,703	14,072	1		1	8	4	6	0 8
17.							. ,	*	-										-		
18. 42.0 Commert 18.2 2.7 17 18 18.0 Dodd 18.1 Dod									-												
20. 20. 20. 20. 20. 20. 20. 20. 20. 20. 20. 20. 20. 20. 20. 20. 20. 20. 20. 20. 20. 20. 20. 20. 20. 20. 20. 20. 20. 20. 20. 20. 20. 20. 20. 20. 20. 20. 20. 20. 20. 20. 20. 20. 20. 20. 20. 20. 20. 20. 20. 20. 20. 20. 20. 20. 20. 20. 20. 20. 20. 20. 20. 20. 20. 20. 20. 20. 20. 20. 20. 20. 20. 20. 20. 20. 20. 20. 20. 20. 20. 20. 20. 20. 20. 20. 20. 20. 20. 20. 20. 20. 20. 20. 20. 20. 20. 20. 20. 20. 20. 20. 20. 20. 20. 20. 20. 20. 20. 20. 20. 20. 20. 20. 20. 20. 20. 20. 20. 20. 20. 20. 20. 20. 20. 20. 20. 20. 20. 20. 20. 20. 20. 20. 20. 20. 20. 20. 20. 20. 20. 20. 20. 20. 20. 20. 20. 20. 20. 20. 20. 20. 20. 20. 20. 20. 20. 20. 20. 20. 20. 20. 20. 20. 20. 20. 20. 20. 20. 20. 20. 20. 20. 20. 20. 20. 20. 20. 20. 20. 20. 20. 20. 20. 20. 20. 20. 20. 20. 20. 20. 20. 20. 20. 20. 20. 20. 20. 20. 20. 20. 20. 20. 20. 20. 20. 20. 20. 20. 20. 20. 20. 20. 20. 20. 20. 20. 20. 20. 20. 20. 20. 20. 20. 20. 20. 20. 20. 20. 20. 20. 20. 20. 20. 20. 20. 20. 20. 20. 20. 20. 20. 20. 20. 20. 20. 20. 20. 20. 20. 20. 20. 20. 20. 20. 20. 20. 20. 20. 20. 20. 20. 20. 20. 20. 20. 20. 20. 20. 20. 20. 20. 20. 20. 20. 20. 20. 20. 20. 20. 20. 20. 20. 20. 20. 20. 20. 20. 20. 20. 20. 20. 20. 20. 20. 20. 20. 20. 20. 20. 20. 20. 20. 20. 20. 20. 20. 20. 20. 20. 20. 20. 20. 20. 20. 20. 20. 20. 20. 20. 20. 20. 20. 20. 20. 20. 20. 20. 20. 20. 20. 20. 20. 20. 20. 20. 20. 20. 20. 20. 20.								. ,	Y. Ríos (2)												
22									N. Wittgren (2)					29,851				_			
22			~																		
1								, ,	N. Wittgren (3)				,		-		-				
1									-												
MARIA MARY Operator Section									-												
Section Sect	231	1/50							ing Results: 9-15, 5.					R, 104 BB, 198	K, 1.6	61 WHIF	, .284 A	VG			
26. 92. UDUSVILLE 1,164 0,1-10 88h s.0 A. Abbert 1,40 M. Admert (-1) 57° (206 PM) 257 2,004 31,075 4 6 0 10 0 10 14 2 8 R. Abbert 1,50 M. Abbert 1,50	CM #	MAV	0	Cons	Dressa	Carrantes	W	la	C	Terre	1 cm Duncou	Tour	Δ	Hour Are				_	D		
22. 54 1000 1000 1000 1000 1000 1000 1000 1000 1000 1000 1000 1000 1000 1000 1000 1000 1000 1000 1000 1000 1000 1000 1000 1000 1000 1000 1000 1000 1000 1000 1000 1000 1000 1000 1000 1000 1000 1000 1000 1000 1000 1000 1000 1000 1000 1000 1000 1000 1000 1000 1000 1000 1000 1000 1000 1000 1000 1000 1000 1000 1000 1000 1000 1000 1000 1000 1000 1000 1000 1000 1000 1000 1000 1000 1000 1000 1000 1000 1000 1000 1000 1000 1000 1000 1000 1000 1000 1000 1000 1000 1000 1000 1000 1000 1000 1000 1000 1000 1000 1000 1000 1000 1000 1000 1000 1000 1000 1000 1000 1000 1000 1000 1000 1000 1000 1000 1000 1000 1000 1000 1000 1000 1000 1000 1000 1000 1000 1000 1000 1000 1000 1000 1000 1000 1000 1000 1000 1000 1000 1000 1000 1000 1000 1000 1000 1000 1000 1000 1000 1000 1000 1000 1000 1000 1000 1000 1000 1000 1000 1000 1000 1000 1000 1000 1000 1000 1000 1000 1000 1000 1000 1000 1000 1000 1000 1000 1000 1000 1000 1000 1000 1000 1000 1000 1000 1000 1000 1000 1000 1000 1000 1000 1000 1000 1000 1000 1000 1000 1000 1000 1000 1000 1000 1000 1000 1000 1000 1000 1000 1000 1000 1000 1000 1000 1000 1000 1000 1000 1000 1000 1000 1000 1000 1000 1000 1000 1000 1000 1000 1000 1000 1000 1000 1000 1000 1000 1000 1000 1000 1000 1000 1000 1000 1000 1000 1000 1000 1000 1000 1000 1000 1000 1000 1000 1																		_			
25, 25, 25, 25, 25, 25, 25, 25, 25, 25, 25, 25, 25, 25, 25, 25, 25, 25, 25, 25, 25, 25, 25, 25, 25, 25, 25, 25, 25, 25, 25, 25, 25, 25, 25, 25, 25, 25, 25, 25, 25, 25, 25, 25, 25, 25, 25, 25, 25, 25, 25, 25, 25, 25, 25, 25, 25, 25, 25, 25, 25, 25, 25, 25, 25, 25, 25, 25, 25, 25, 25, 25, 25, 25, 25, 25, 25, 25, 25, 25, 25, 25, 25, 25, 25, 25, 25, 25, 25, 25, 25, 25, 25, 25, 25, 25, 25, 25, 25, 25, 25, 25, 25, 25, 25, 25, 25, 25, 25, 25, 25, 25, 25, 25, 25, 25, 25, 25, 25, 25, 25, 25, 25, 25, 25, 25, 25, 25, 25, 25, 25, 25, 25, 25, 25, 25, 25, 25, 25, 25, 25, 25, 25, 25, 25, 25, 25, 25, 25, 25, 25, 25, 25, 25, 25, 25, 25, 25, 25, 25, 25, 25, 25, 25, 25, 25, 25, 25, 25, 25, 25, 25, 25, 25, 25, 25, 25, 25, 25, 25, 25, 25, 25, 25, 25, 25, 25, 25, 25, 25, 25, 25, 25, 25, 25, 25, 25, 25, 25, 25, 25, 25, 25, 25, 25, 25, 25, 25, 25, 25, 25, 25, 25, 25, 25, 25, 25, 25, 25, 25, 25, 25, 25, 25, 25, 25, 25, 25, 25, 25, 25, 25, 25, 25, 25, 25, 25, 25, 25, 25, 25, 25, 25, 25, 25, 25, 25, 25, 25, 25, 25, 25, 25, 25, 25, 25, 25, 25, 25, 25, 25, 25, 25, 25, 25, 25, 25, 25, 25, 25, 25, 25, 25, 25, 25, 25, 25, 25, 25, 25, 25, 25, 25, 25, 25, 25, 25, 25, 25, 25, 25, 25, 25, 25, 25, 25, 25, 25, 25, 25, 25, 25, 25, 25, 25, 25, 25, 25, 25, 25, 25, 25, 25, 25, 25, 25, 25, 25, 25, 25, 25, 25, 25, 25, 25, 25, 25, 25, 25, 25, 25, 25, 25, 25, 25, 25, 25, 25, 25, 25, 25,	27.	5/3	LOUISVILLE	L, 7-4	10 - 17	10th -9.0		M. Martinez (1-1)	-	60°	11:07 AM	2:20	3,364	35,239		10	1	5	7	11	0 7
10 10 10 10 10 10 11 12 12								, ,	- 1 // (1)												
31. 57																					
3.5 10	31.	5/7	LOUISVILLE	L, 4-3	12 - 19	9th -7.0	Z. Brown (1-1)	B. Kriske (0-1)		82°	2:07 PM	2:46	2,469		3	8	0	7	•	6	0 8
34. 511									-												
Section Sect			-					, ,	-										-		
37. 37. 37. 37. 37. 37. 37. 37. 37. 37. 37. 37. 37. 37. 37. 37. 37. 37. 37. 37. 37. 37. 37. 37. 37. 37. 37. 37. 37. 37. 37. 37. 37. 37. 37. 37. 37. 37. 37. 37. 37. 37. 37. 37. 37. 37. 37. 37. 37. 37. 37. 37. 37. 37. 37. 37. 37. 37. 37. 37. 37. 37. 37. 37. 37. 37. 37. 37. 37. 37. 37. 37. 37. 37. 37. 37. 37. 37. 37. 37. 37. 37. 37. 37. 37. 37. 37. 37. 37. 37. 37. 37. 37. 37. 37. 37. 37. 37. 37. 37. 37. 37. 37. 37. 37. 37. 37. 37. 37. 37. 37. 37. 37. 37. 37. 37. 37. 37. 37. 37. 37. 37. 37. 37. 37. 37. 37. 37. 37. 37. 37. 37. 37. 37. 37. 37. 37. 37. 37. 37. 37. 37. 37. 37. 37. 37. 37. 37. 37. 37. 37. 37. 37. 37. 37. 37. 37. 37. 37. 37. 37. 37. 37. 37. 37. 37. 37. 37. 37. 37. 37. 37. 37. 37. 37. 37. 37. 37. 37. 37. 37. 37. 37. 37. 37. 37. 37. 37. 37. 37. 37. 37. 37. 37. 37. 37. 37. 37. 37. 37. 37. 37. 37. 37. 37. 37. 37. 37. 37. 37. 37. 37. 37. 37. 37. 37. 37. 37. 37. 37. 37. 37. 37. 37. 37. 37. 37. 37. 37. 37. 37. 37. 37. 37. 37. 37. 37. 37. 37. 37. 37. 37. 37. 37. 37. 37. 37. 37. 37. 37. 37. 37. 37. 37. 37. 37. 37. 37. 37. 37. 37. 37. 37. 37. 37. 37. 37. 37. 37. 37. 37. 37. 37. 37. 37. 37. 37. 37. 37. 37. 37. 37. 37. 37. 37. 37. 37. 37. 37. 37. 37. 37. 37. 37. 37. 37. 37. 37. 37. 37. 37. 37. 37. 37. 37. 37. 37. 37. 37. 37. 37. 37. 37. 37. 37. 37. 37. 37. 37. 37. 37. 37. 37. 37. 37. 37. 37. 37. 37. 37. 37. 37. 37. 37. 37. 37. 37. 37. 37. 37. 37.	35.	5/12	@ Scranton/WB		14 - 21	9th -8.5	D. Lynch (1-0)	R. Vásquez (0-5)	N. Wittgren (4)	79°	6:35 PM	2:22	4,142		3	8	0	5		4	1 6
38. 5/16 TOLEDO L9-2 S-23 Idn -8.0 H. Hembre (-1) J. Heosley (1-4) 77 8-636/M 2-58 2-00 5.249 2-9 1 15 9 12 0 6.0 40. 5/18 TOLEDO W. 9-0 17-23 10th -5.5 A. Cox (2-0) B. Hanifee (9-3) 78 6-37PM 2-31 3.529 5.8396 9 14 0 8 8 14 2 3 40. 5/18 TOLEDO W. 9-1 18-23 10th -6.0 A. Cox (2-0) B. Hanifee (9-3) 78 6-37PM 2-31 3.529 5.8396 9 14 0 8 8 10 3 0 6 40. 5/10 TOLEDO W. 9-1 18-23 10th -6.0 A. Cox (2-0) B. Hanifee (9-3) 78 6-37PM 2-31 3.529 5.8396 9 14 0 8 8 10 3 0 6 40. 5/10 TOLEDO W. 9-1 18-23 10th -6.0 A. Cox (2-0) B. Hanifee (9-3) 78 6-37PM 2-31 3.529 5.8396 9 14 0 8 8 8 10 3 0 40. 5/10 TOLEDO W. 9-1 18-23 10th -6.0 A. Cox (2-0) B. Hanifee (9-3) 78 6-38PM 2-7 6-882 7.0336 1 2 0 8 8 1 9 1 6 40. 5/10 TOLEDO W. 9-1 18-23 10th -6.0 A. Cox (2-0) B. Hanifee (9-3) 78 6-38PM 2-7 6-882 7.0336 1 2 0 9 4 5 0 0 40. 5/10 TOLEDO W. 9-1 18-23 10th -6.5 B. Doleno (1-5) B. Macieratino (1									- N Witterson (F)										-		
39. 5/77 TOLEDO W, 1-8 16-23 10th -5.5 W, Pennington -9. 2. 1. 2. 1. 2. 2. 2. 2									N. Wittgreii (5)					52,649							
41. 5/79 TOLEDO W.,941 18-28 1014 50,00 M. Námárca (1911 M. Dec (19				W, 16-8	16 - 23			*	-	83°	6:37 PM						0		8		2 3
									-												
43. \$721 \$701.00 \$70.00 \$8.4 \$9.24 \$9.4 \$9.24 \$91.6 \$0.0 \$0.0 \$0.0 \$0.0 \$0.0 \$0.0 \$0.0 \$0.0 \$0.0 \$0.0 \$0.0 \$0.0 \$0.0 \$0.0 \$0.0 \$0.0 \$0.0 \$0.0 \$0.0 \$0.0 \$0.0 \$0.0 \$0.0 \$0.0 \$0.0 \$0.0 \$0.0 \$0.0 \$0.0 \$0.0 \$0.0 \$0.0 \$0.0 \$0.0 \$0.0 \$0.0 \$0.0 \$0.0 \$0.0 \$0.0 \$0.0 \$0.0 \$0.0 \$0.0 \$0.0 \$0.0 \$0.0 \$0.0 \$0.0 \$0.0 \$0.0 \$0.0 \$0.0 \$0.0 \$0.0 \$0.0 \$0.0 \$0.0 \$0.0 \$0.0 \$0.0 \$0.0 \$0.0 \$0.0 \$0.0 \$0.0 \$0.0 \$0.0 \$0.0 \$0.0 \$0.0 \$0.0 \$0.0 \$0.0 \$0.0 \$0.0 \$0.0 \$0.0 \$0.0 \$0.0 \$0.0 \$0.0 \$0.0 \$0.0 \$0.0 \$0.0 \$0.0 \$0.0 \$0.0 \$0.0 \$0.0 \$0.0 \$0.0 \$0.0 \$0.0 \$0.0 \$0.0 \$0.0 \$0.0 \$0.0 \$0.0 \$0.0 \$0.0 \$0.0 \$0.0 \$0.0 \$0.0 \$0.0 \$0.0 \$0.0 \$0.0 \$0.0 \$0.0 \$0.0 \$0.0 \$0.0 \$0.0 \$0.0 \$0.0 \$0.0 \$0.0 \$0.0 \$0.0 \$0.0 \$0.0 \$0.0 \$0.0 \$0.0 \$0.0 \$0.0 \$0.0 \$0.0 \$0.0 \$0.0 \$0.0 \$0.0 \$0.0 \$0.0 \$0.0 \$0.0 \$0.0 \$0.0 \$0.0 \$0.0 \$0.0 \$0.0 \$0.0 \$0.0 \$0.0 \$0.0 \$0.0 \$0.0 \$0.0 \$0.0 \$0.0 \$0.0 \$0.0 \$0.0 \$0.0 \$0.0 \$0.0 \$0.0 \$0.0 \$0.0 \$0.0 \$0.0 \$0.0 \$0.0 \$0.0 \$0.0 \$0.0 \$0.0 \$0.0 \$0.0 \$0.0 \$0.0 \$0.0 \$0.0 \$0.0 \$0.0 \$0.0 \$0.0 \$0.0 \$0.0 \$0.0 \$0.0 \$0.0 \$0.0 \$0.0 \$0.0 \$0.0 \$0.0 \$0.0 \$0.0 \$0.0 \$0.0 \$0.0 \$0.0 \$0.0 \$0.0 \$0.0 \$0.0 \$0.0 \$0.0 \$0.0 \$0.0 \$0.0 \$0.0 \$0.0 \$0.0 \$0.0 \$0.0 \$0.0 \$0.0 \$0.0 \$0.0 \$0.0 \$0.0 \$0.0 \$0.0 \$0.0 \$0.0 \$0.0 \$0.0 \$0.0 \$0.0 \$0.0 \$0.0 \$0.0 \$0.0 \$0.0 \$0.0 \$0.0 \$0.0 \$0.0 \$0.0 \$0.0 \$0.0 \$0.0 \$0.0 \$0.0 \$0.0 \$0.0 \$0.0 \$0.0 \$0.0 \$0.0 \$0.0 \$0.0 \$0.0 \$0.0 \$0.0 \$0.0 \$0.0 \$0.0 \$0.0 \$0.0 \$0.0 \$0.0 \$0.0 \$0.0 \$0.0 \$0.0 \$0.0 \$0.0 \$0.0 \$0.0 \$0.0 \$0.0 \$0.0 \$0.0 \$0.0 \$0.0 \$0.0 \$0.0 \$0.0 \$0.0 \$0.0 \$0.0 \$0.0 \$0.0 \$0.0 \$0.0									- M. Díaz (7)						i						
45. 5/24 @5.12 al	43.	5/21	TOLEDO	W, 8-4	19 - 24	10th -6.5	N. Wittgren (1-0)	S. Elledge (0-1)	-	81°	5:07 PM	2:50	3,995			12		9		15	2 11
46. 5.75 9.51 2.1 2.0 2.0 2.0 1.0 1.0 2.0 2.0 2.0 1.0 2.0 2.0 2.0 2.0 2.0 2.0 2.0 2.0 2.0 2.0 2.0 2.0 2.0 2.0 2.0 2.0 2.0 2.0 2.0 2.0 2.0 2.0 2.0 2.0 2.0 2.0 2.0 2.0 2.0 2.0 2.0 2.0 2.0 2.0 2.0 2.0 2.0 2.0 2.0 2.0 2.0 2.0 2.0 2.0 2.0 2.0 2.0 2.0 2.0 2.0 2.0 2.0 2.0 2.0 2.0 2.0 2.0 2.0 2.0 2.0 2.0 2.0 2.0 2.0 2.0 2.0 2.0 2.0 2.0 2.0 2.0 2.0 2.0 2.0 2.0 2.0 2.0 2.0 2.0 2.0 2.0 2.0 2.0 2.0 2.0 2.0 2.0 2.0 2.0 2.0 2.0 2.0 2.0 2.0 2.0 2.0 2.0 2.0 2.0 2.0 2.0 2.0 2.0 2.0 2.0 2.0 2.0 2.0 2.0 2.0 2.0 2.0 2.0 2.0 2.0 2.0 2.0 2.0 2.0 2.0 2.0 2.0 2.0 2.0 2.0 2.0 2.0 2.0 2.0 2.0 2.0 2.0 2.0 2.0 2.0 2.0 2.0 2.0 2.0 2.0 2.0 2.0 2.0 2.0 2.0 2.0 2.0 2.0 2.0 2.0 2.0 2.0 2.0 2.0 2.0 2.0 2.0 2.0 2.0 2.0 2.0 2.0 2.0 2.0 2.0 2.0 2.0 2.0 2.0 2.0 2.0 2.0 2.0 2.0 2.0 2.0 2.0 2.0 2.0 2.0 2.0 2.0 2.0 2.0 2.0 2.0 2.0 2.0 2.0 2.0 2.0 2.0 2.0 2.0 2.0 2.0 2.0 2.0 2.0 2.0 2.0 2.0 2.0 2.0 2.0 2.0 2.0 2.0 2.0 2.0 2.0 2.0 2.0 2.0 2.0 2.0 2.0 2.0 2.0 2.0 2.0 2.0 2.0 2.0 2.0 2.0 2.0 2.0 2.0 2.0 2.0 2.0 2.0 2.0 2.0 2.0 2.0 2.0 2.0 2.0 2.0 2.0 2.0 2.0 2.0 2.0 2.0 2.0 2.0 2.0 2.0 2.0 2.0 2.0 2.0 2.0 2.0 2.0 2.0 2.0 2.0 2.0 2.0 2.0 2.0 2.0 2.0 2.0 2.0 2.0 2.0 2.0 2.0 2.0 2.0 2.0 2.0 2.0 2.0 2.0 2.0 2.0 2.0 2.0 2.0 2.0 2.0 2.0 2.0 2.0 2.0 2.0 2.0 2.0 2.0 2.0 2.0 2.0 2.0 2.0 2.0 2.0 2.0 2.0 2.0 2.0 2.0 2.0 2.0 2.0 2.0 2.0 2.0 2.0 2.0 2.0 2.0 2.0 2.0 2.0 2.0 2.0 2.0 2.0 2.0 2.0 2.0 2.			-						-												
## S726							2 ' '	, ,	P. Murphy (2)						i						
S. S. S. S. P. S. S. S.	47.	5/26	@ St. Paul	W, 6-4	21 - 26	9th -6.5	D. Parrish (2-2)	C. Sadzeck (1-3)		77°	7:08 PM	2:59	6,080		i	8	1	8		8	1 9
50. \$\frac{5}{3}\$1 MEMPHIS 5. \$\frac{6}{3}\$1 MEMPHIS 5. \$\frac{6}{1}\$1				L, 14-1	21 - 27	9th -7.5	R. Dobnak (2-1)	J. Heasley (1-5)	-	80°	7:10 PM	2:51	6,386		1	6	3	8	14	16	1 10
STORM CHASERS STORM CHASERS STANDINGS Wink Loss Save Temp. 1st Price Time Art. Home Art. R E LO R E L																					
STORM CHASERS STANDWICK SCARE RECORD STANDWICK SAVE TEMP. STORM CHASERS STANDWICK SAVE STANDWICK SAVE STANDWICK SAVE STANDWICK SAVE STANDWICK SAVE STANDWICK SAVE STANDWICK STANDW	51.	5/31	MEMPHIS					MAY II'm Danie //I	MAY D'A L' D Is												
Some Standamonia Standam								MAY Hitting Results: // I	way Pitching Result	is:					ST	TORM (CHASER	S		OPPO	NENT
53. 6/2 MEMPHIS 54. 6/3 MEMPHIS 55. 6/4 MEMPHIS 56. 6/6 @ Indianapolis 57. 6/7 @ Indianapolis 58. 6/8 @ Indianapolis 69. 6/9 @ Indianapolis 61. 6/11 @ Indianapolis 62. 6/13 COLUMBUS 63. 6/14 COLUMBUS 64. 6/15 COLUMBUS 65. 6/16 COLUMBUS 66. 6/17 COLUMBUS 67. 6/18 COLUMBUS 68. 6/20 @ Rochester 70. 6/22 @ Rochester 71. 6/23 @ Rochester 72. 6/24 @ Rochester 73. 6/25 @ Rochester	GM#			Score	RECORD	Standings	Win	Loss	Save	TEMP.	1sт Р ітсн	Тіме	Атт.	Номе Атт.				_			
54. 6/3 MEMPHIS 55. 6/4 MEMPHIS 57. 6/6 Me Indianapolis 58. 6/8 Indianapolis 59. 6/9 Me Indianapolis 60. 6/10 Indianapolis 61. 6/11 Indianapolis 62. 6/13 COLUMBUS 63. 6/14 COLUMBUS 64. 6/15 COLUMBUS 65. 6/16 COLUMBUS 66. 6/17 COLUMBUS 67. 6/18 COLUMBUS 68. 6/20 Rochester 70. 6/22 Rochester 71. 6/22 Rochester 72. 6/24 Rochester 73. 6/25 Rochester																					
55. 6/4 MEMPHIS 56. 6/6 Indianapolis 57. 6/7 Indianapolis 58. 6/8 Indianapolis 60. 6/10 Indianapolis 61. 6/11 Indianapolis 62. 6/13 COLUMBUS 63. 6/14 COLUMBUS 64. 6/15 COLUMBUS 65. 6/16 COLUMBUS 66. 6/17 COLUMBUS 67. 6/18 COLUMBUS 68. 6/20 @ Rochester 70. 6/22 @ Rochester 71. 6/23 @ Rochester 72. 6/24 @ Rochester 73. 6/25 @ Rochester																					
57. 6/7 @ Indianapolis 58. 6/8 @ Indianapolis 59. 6/9 @ Indianapolis 60. 6/10 @ Indianapolis 61. 6/11 @ Indianapolis 62. 6/13 COLUMBUS 63. 6/14 COLUMBUS 64. 6/15 COLUMBUS 66. 6/17 COLUMBUS 67. 6/18 COLUMBUS 68. 6/20 @ Rochester 70. 6/22 @ Rochester 71. 6/23 @ Rochester 72. 6/24 @ Rochester 73. 6/25 @ Rochester	55.	6/4	MEMPHIS																		
58. 6/8 @ Indianapolis 59. 6/9 @ Indianapolis 60. 6/10 @ Indianapolis 61. 6/11 @ Indianapolis 62. 6/13 COLUMBUS 63. 6/14 COLUMBUS 64. 6/15 COLUMBUS 65. 6/16 COLUMBUS 66. 6/17 COLUMBUS 67. 6/18 COLUMBUS 68. 6/20 @ Rochester 70. 6/21 @ Rochester 71. 6/22 @ Rochester 72. 6/24 @ Rochester 73. 6/25 @ Rochester			- '																		
59. 6/9 @ Indianapolis 60. 6/10 @ Indianapolis 61. 6/11 @ Indianapolis 62. 6/13 COLUMBUS 63. 6/14 COLUMBUS 64. 6/15 COLUMBUS 65. 6/16 COLUMBUS 66. 6/17 COLUMBUS 67. 6/18 COLUMBUS 68. 6/20 @ Rochester 70. 6/21 @ Rochester 71. 6/23 @ Rochester 72. 6/24 @ Rochester 73. 6/25 @ Rochester																					
61. 6/11 @ Indianapolis 62. 6/13 COLUMBUS 63. 6/14 COLUMBUS 64. 6/15 COLUMBUS 65. 6/16 COLUMBUS 66. 6/17 COLUMBUS 67. 6/18 COLUMBUS 68. 6/20 @ Rochester 69. 6/21 @ Rochester 70. 6/22 @ Rochester 71. 6/23 @ Rochester 72. 6/24 @ Rochester 73. 6/25 @ Rochester	59.	6/9	@ Indianapolis																		
62. 6/13 COLUMBUS 63. 6/14 COLUMBUS 64. 6/15 COLUMBUS 65. 6/16 COLUMBUS 66. 6/17 COLUMBUS 67. 6/18 COLUMBUS 68. 6/20 @ Rochester 69. 6/21 @ Rochester 70. 6/22 @ Rochester 71. 6/23 @ Rochester 72. 6/24 @ Rochester 73. 6/25 @ Rochester																					
63. 6/14 COLUMBUS 64. 6/15 COLUMBUS 65. 6/16 COLUMBUS 66. 6/17 COLUMBUS 67. 6/18 COLUMBUS 68. 6/20 @ Rochester 69. 6/21 @ Rochester 70. 6/22 @ Rochester 71. 6/23 @ Rochester 72. 6/24 @ Rochester 73. 6/25 @ Rochester																					
65. 6/16 COLUMBUS 66. 6/17 COLUMBUS 67. 6/18 COLUMBUS 68. 6/20 @ Rochester 69. 6/21 @ Rochester 71. 6/23 @ Rochester 72. 6/24 @ Rochester 73. 6/25 @ Rochester	63.	6/14	COLUMBUS																		
66. 6/17 COLUMBUS 67. 6/18 COLUMBUS 68. 6/20 @ Rochester 69. 6/21 @ Rochester 71. 6/23 @ Rochester 72. 6/24 @ Rochester 73. 6/25 @ Rochester																					
67. 6/18 COLUMBUS 68. 6/20 @ Rochester 69. 6/21 @ Rochester 70. 6/22 @ Rochester 71. 6/23 @ Rochester 72. 6/24 @ Rochester 73. 6/25 @ Rochester																					
69. 6/21 @ Rochester 70. 6/22 @ Rochester 71. 6/23 @ Rochester 72. 6/24 @ Rochester 73. 6/25 @ Rochester	67.	6/18	COLUMBUS																		
70. 6/22 @ Rochester 71. 6/23 @ Rochester 72. 6/24 @ Rochester 73. 6/25 @ Rochester																					
71. 6/23 @ Rochester 72. 6/24 @ Rochester 73. 6/25 @ Rochester																					
73. 6/25 @ Rochester	71.	6/23	@ Rochester																		
	73.	0/25	@ Nochester				15	THALF Hitting Results: .//	1ST HALF Pitching F	Results:											







														STORM CHASERS	OPPONENT
GM#	JUNE	O PPONENT	Score	RECORD	STANDINGS	Win	Loss	Save	TEMP.	1ѕт Рітсн	TIME	Атт.	Номе Атт.	R H E LO	
75 76	6/28 6/29	IOWA IOWA													
77	6/30	IOWA													
						JUNE	Hitting Results: TBD// J	UNE Pitching Resu	lts: TBD					STORM CHASERS	OPPONENT
GM#	JULY	O PPONENT	Score	RECORD	STANDINGS	Win	Loss	Save	TEMP.	1ѕт Рітсн	Тіме	Атт.	Номе Атт.	R H E LO	
78 79	7/1 7/2	IOWA IOWA													
80	7/3	IOWA													
81	7/4	@ Gwinnett													
82	7/5	@ Gwinnett													
83 84	7/6 7/7	@ Gwinnett @ Gwinnett													
85	7/8	@ Gwinnett													
86	7/9	@ Gwinnett													
87 88	7/14 7/15	INDIANAPOLIS INDIANAPOLIS													
89	7/15	INDIANAPOLIS													
90	7/18	ST. PAUL													
91	7/19	ST. PAUL													
92 93	7/20 7/21	ST. PAUL ST. PAUL													
94	7/22	ST. PAUL													
95	7/23	ST. PAUL													
96 97	7/25 7/26	@ Columbus @ Columbus													
98	7/20	@ Columbus													
99	7/28	@ Columbus													
100	7/29	@ Columbus													
102	7/30	@ Columbus				JULY	Hitting Results: TBD // J	ULY Pitching Resu	ts: TBD						
ess ::	Mene	•								1.5	_			STORM CHASERS	OPPONENT
GM # 1	AUGUST 8/1	OPPONENT @ Louisville	Score	Record	Standings	Win	Loss	Save	Темр.	1ѕт Рітсн	Тіме	Атт.	HOME ATT.	R H E LO	R H E
102	8/2	@ Louisville													
103	8/3	@ Louisville													
104	8/4	@ Louisville													
105 106	8/5 8/6	@ Louisville @ Louisville													
107	8/8	IOWA													
108	8/9	IOWA													
109	8/10 8/11	IOWA IOWA													
110 111	8/11	IOWA													
112	8/13	IOWA													
113	8/15	@ Toledo													
114 115	8/16 8/17	@ Toledo @ Toledo													
116	8/18	@ Toledo													
117	8/19	@ Toledo													
118 119	8/20 8/22	@ Toledo ST. PAUL													
120	8/23	ST. PAUL													
121	8/24	ST. PAUL													
122	8/25	ST. PAUL													
123 124	8/26 8/27	ST. PAUL ST. PAUL													
125	8/29	LOUISVILLE													
126	8/30	LOUISVILLE													
127	8/31	LOUISVILLE				AUGUST	Hitting Results: TBD // I	AUGUST Pitchina R	esults: TRD						
CN :: -	DEFINE									1.0				STORM CHASERS	OPPONENT
GM # SE 128	PTEMBER 9/1	OPPONENT LOUISVILLE	Score	Record	Standings	Win	Loss	Save	Темр.	1ѕт Рітсн	Тіме	Атт.	Номе Атт.	R H E LO	R H E
129	9/2	LOUISVILLE													
130	9/3	LOUISVILLE													
131 132	9/5 9/6	@ lowa @ lowa													
133	9/6 9/7	@ lowa @ lowa													
134	9/8	@ lowa													
135	9/9	@ lowa													
136 137	9/10 9/12	@ lowa INDIANAPOLIS													
138	9/13	INDIANAPOLIS													
139	9/14	INDIANAPOLIS													
140	9/15	INDIANAPOLIS													
141	9/16 9/17	INDIANAPOLIS INDIANAPOLIS													
142	9/19	@ Columbus													
		@ Columbus													
142 143 144	9/20														
143 144 145	9/20 9/21	@ Columbus													
143 144 145 146	9/20 9/21 9/22	@ Columbus @ Columbus													
143 144 145	9/20 9/21	@ Columbus					Hitting Results: TBD // \$								





STARTER SUMMARY

LF

Tucker Bradley, 22 (10-12) Dairon Blanco, 9 (4-5) Samad Taylor, 6 (4-2)

Brewer Hicklen, 5 (1-4)

Nick Pratto, 3 (1-2)

Franmil Reyes, 1 (1-0)

Tyler Gentry, 1 (0-1)

CF

Dairon Blanco, 19 (9-10) Drew Waters, 12 (7-5) Samad Taylor, 10 (2-8)

Nate Eaton, 5 (2-3)

Brewer Hicklen, 1 (0-1)

RF

Tyler Gentry, 39 (16-23)

Dairon Blanco, 4 (4-0) CJ Alexander, 4 (1-3)

Nate Eaton, 1 (0-1)

SS

Angelo Castellano, 30 (10-20) Maikel Garcia, 14 (8-6) Clay Dungan, 3 (2-1) Nicky Lopez, 1 (1-0)

2B

Samad Taylor, 28 (14-14) Nick Loftin, 9 (1-8) Clay Dungan, 6 (4-2) Angelo Castellano, 4 (2-2)

Nicky Lopez, 1 (0-1)

3B

Nick Loftin, 30 (17-13) Maikel Garcia, 10 (2-8) Angelo Castellano, 2 (1-1) Samad Taylor, 2 (0-2) Clay Dungan, 1 (1-0) Johan Camargo, 1 (0-1)

Nate Eaton, 1 (0-1)

Nicky Lopez, 1 (0-1)

SP

Jonathan Heasley, 10 (5-5) Drew Parrish, 9 (4-5)

Mike Mayers, 8 (3-5)

Austin Cox, 7 (4-3)

Max Castillo, 5 (0-5)

Daniel Lynch, 4 (3-1)

Daniel Mengden, 2 (2-0)

Jackson Kowar, 1 (0-1)

Marcelo Martinez, 1 (0-1)

Anthony Veneziano, 1 (0-1)

1B

CJ Alexander, 18 (8-10) Nick Pratto, 16 (6-10) Logan Porter, 11 (6-5) Greyson Jenista, 3 (1-2)

C

Logan Porter, 20 (7-13) Jakson Reetz, 16 (8-8) Freddy Fermin, 12 (6-6)

DH

Brewer Hicklen, 11 (6-5)

CJ Alexander, 8 (5-3)

Dairon Blanco, 5 (3-2)

Tyler Gentry, 4 (2-2)

Logan Porter, 4 (1-3)

Tucker Bradley, 3 (2-1)

Jakson Reetz, 3 (1-2)

Franmil Reyes, 3 (1-2)

Nick Loftin, 3 (0-3)

Freddy Fermin, 2 (0-2)

Johan Camargo, 1 (0-1)

Samad Taylor, 1 (0-1)

1	2	3	4	5	6	7	8	9
Samad Taylor, 35 (13-22) Drew Waters, 12 (7-5) Dairon Blanco, 1 (1-0)	Maikel Garcia, 24 (10-14) Samad Taylor, 9 (6-3) Nick Loftin, 7 (3-4) Nate Eaton, 4 (1-3) Nicky Lopez, 3 (1-2) CJ Alexander, 1 (0-1)	Tyler Gentry, 35 (13-22) Nick Loftin, 5 (3-2) Nick Pratto, 4 (3-1) Samad Taylor, 3 (1-2) Nate Eaton, 1 (0-1)	Logan Porter, 15 (5-10) Nick Pratto, 14 (5-9) Tyler Gentry, 9 (5-4) CJ Alexander, 4 (3-1) Frammil Reyes, 4 (2-2) Freddy Fermin, 1 (1-0) Nick Loftin, 1 (0-1)	Nick Loftin, 25 (9-16) CJ Alexander, 6 (5-1) Logan Porter, 6 (3-3) Brewer Hicklen, 3 (2-1) Jakson Reetz, 2 (2-0) Dairon Blanco, 1 (0-1) Johan Camargo, 1 (0-1) Nate Eaton, 1 (0-1) Freddy Fermin, 1 (0-1) Greyson Jenista, 1 (0-1) Nick Pratto, 1 (0-1)	CJ Alexander, 14 (5-9) Logan Porter, 10 (3-7) Jakson Reetz, 7 (2-5) Brewer Hicklen, 5 (3-2) Nick Loftin, 4 (2-2) Freddy Fermin, 2 (2-0) Dairon Blanco, 2 (1-1) Tucker Bradley, 1 (1-0) Nate Eaton, 1 (1-0) Greyson Jenista, 1 (1-0) Johan Camargo, 1 (0-1)	Dairon Blanco, 16 (9-7) Freddy Fermin, 10 (3-7) Jakson Reetz, 7 (4-3) Brewer Hicklen, 6 (0-6) Logan Porter, 4 (2-2) CJ Alexander, 2 (1-1) Tucker Bradley, 1 (1-0) Nate Eaton, 1 (1-0) Greyson Jenista, 1 (0-1)	Dairon Blanco, 16 (8-8) Tucker Bradley, 11 (5-6) Clay Dungan, 7 (5-2) Brewer Hicklen, 4 (2-2) Angelo Castellano, 4 (0-4) Jakson Reetz, 3 (1-2) CJ Alexander, 3 (0-3)	Angelo Castellano, 32 (13-19) Tucker Bradley, 11 (4-7) Clay Dungan, 3 (2-1) Dairon Blanco, 2 (2-0)





STARTER SUMMARY

					P	OSI	TIC	N		BATTING ORDER										
PLAYER	GS	С	1B	2B	3B	SS	LF	CF	RF	OF	DH	1 st	2 ND	3RD	4 тн	5 тн	6 тн	7 тн	8 тн	9 тн
Samad Taylor	47			28	2		6	10		16	1	35	9	3						
Tyler Gentry	44						1		39	40	4			35	9					
Nick Loftin	42			9	30						3		7	5	1	25	4			
Dairon Blanco	37						9	19	4	32	5	1				1	2	16	15	2
Logan Porter	36	20	12								4				16	6	10	4		
Angelo Castellano	36			4	2	30													4	32
CJ Alexander	30		18						4	4	8		1		4	6	14	2	3	
Tucker Bradley	25						22			22	3						1	1	12	11
Maikel Garcia	24				10	14							24							
Jakson Reetz	19	16									3					2	7	7	3	
Nick Pratto	18		15				3			3				4	13	1				
Brewer Hicklen	18						6	1		7	11					3	5	6	4	
Freddy Fermin	14	12									2				1	1	2	10		
Drew Waters	12							12		12		12								
Clay Dungan	10			6	1	3													7	3
Nate Eaton	8				1			6	1	7			4	1		1	1	1		
Franmil Reyes	4						1			1	3				4					
Nicky Lopez	3			1	1	1							3							
Greyson Jenista	3		3													1	1	1		
Johan Camargo	2				1						1					1	1			

OF LINEUP COMBOS

48 Games

47 Unique Lineup Combinations Used

N	OST USED LINEUP (2x)
	PLAYER	Pos.
1.	Samad Taylor	2B
2.	Maikel Garcia	SS
3.	Nick Pratto	1B
4.	Tyler Gentry	RF
5.	Nick Loftin	3B
6.	CJ Alexander	DH
7.	Freddy Fermin	C
8.	Dairon Blanco	CF
9.	Tucker Bradley	LF

		S	ΓΟΙ	RM	Сн	IAS	ERS	P	OSI	TIO	иP	RO	DU	CTIC	NC		
	AVG	AB	Н	TB	2B	3B	HR	RBI	BB	SO	OBP	SLG	OPS	SAC	SF	HBP	GIDP
C	.278	176	49	89	13	0	9	27	23	52	.368	.506	.874	0	0	2	5
1B	.201	189	38	80	8	2	10	23	17	62	.265	.423	.688	0	4	1	4
2B	.238	185	44	70	7	2	5	32	24	39	.330	.378	.708	0	3	3	3
3B	.310	187	58	94	12	0	8	39	25	28	.389	.503	.892	0	3	1	9
SS	.250	168	42	68	11	0	5	31	26	41	.347	.405	.752	0	2	0	1
LF	.214	159	34	56	8	1	4	21	33	48	.367	.352	.719	0	1	6	6
CF	.330	182	60	96	15	3	5	18	25	41	.425	.527	.952	1	1	6	10
RF	.230	187	43	65	11	1	3	21	25	47	.335	.348	.683	0	3	6	4
DH	.277	177	49	89	13	0	9	30	24	52	.373	.503	.876	1	0	3	4

	St	OR	М	Сн	ASE	RS	B	ATT I	NG	0	RDE	R F	RO	DU	CT	ION	
	AVG	AB	Н	TB	2B	3B	HR	RBI	BB	SO	OBP	SLG	OPS	SAC	SF	HBP	GIDP
1st	.313	195	61	98	14	4	5	29	30	40	.402	.503	.905	0	3	1	5
2nd	.242	194	47	73	14	0	4	35	28	46	.341	.376	.717	0	2	2	6
3rd	.247	186	46	72	10	2	4	30	28	44	.363	.387	.750	0	4	8	6
4th	.232	190	44	81	8	1	9	23	21	56	.304	.426	.730	0	5	1	7
5th	.247	194	48	84	9	0	9	28	13	48	.303	.433	.736	0	1	3	8
6th	.298	181	54	110	17	0	13	28	17	48	.368	.608	.976	0	0	3	4
7th	.229	166	38	64	9	1	5	25	25	45	.344	.386	.730	1	0	4	4
8th	.281	146	41	60	10	0	3	17	40	43	.451	.411	.862	1	1	6	2
9th	.234	167	39	67	8	1	6	29	20	44	.314	.401	.715	0	1	0	4

				C)l	JTF	FIELD A	SSIST L	OG (13)	
#	OUTFIELDER	Pos.	G AME	INN	NG	BASE	PITCHER	BATTER	RUNNER OUT	PLAY
1.	Tucker Bradley	LF	4/4 vs. Toledo		6	3rd	Brooks Kriske	Akil Baddoo	Akil Baddoo	Baddoo 3-RBI double, out at 3rd (7-6-5)
2.	Tyler Gentry	RF	4/14 @ lowa	V	5	Home	Andrés Núñez	Matt Mervis	Christopher Morel	Mervis double, Morel out at home (9-4-2)
3.	Dairon Blanco	CF	4/19 vs. Gwinnett	A	3	2nd	Jonathan Heasley	Hendrik Clementina	Hendrik Clementina	Clementina RBI single, out at 2nd (8-4)
4.	Samad Taylor	CF	4/26 @ Nashville	▼	5	2nd	Max Castillo	Andruw Monasterio	Andruw Monasterio	Monasterio single, out at 2nd (8-5-3-5)
5.	Nate Eaton	CF	4/27 @ Nashville	V	1	Home	Austin Cox	Keston Hiura	Andruw Monasterio	Hiura single, Monasterio out at home (8-2)
6.	Dairon Blanco	LF	4/28 @ Nashville	▼	8	2nd	Jackson Kowar	Keston Hiura	Keston Hiura	Hiura 2-RBI single, out at 2nd (7-2-4)
7.	Brewer Hicklen	LF	5/2 vs. Louisville	A	5	2nd	Max Castillo	Matt McLain	Matt McLain	McLain 2-RBI single, out at 2nd (7-5-4-3-5)
8.	Dairon Blanco	CF	5/5 vs. Louisville		4	Home	Mike Mayers	Nick Martini	Will Benson	Martini flies out to CF, Benson out at home (8-2)
9.	Franmil Reyes	RF	5/6 vs. Louisville		6	2nd	Collin Snider	Matt McLain	Matt McLain	McLain RBI double, out at 2nd (7-6-4-5)
10.	Tyler Gentry	RF	5/11 @ Scranton/WB	•	9	Home	Nick Wittgren	Billy McKinney	Michael Hermosillo	McKinney RBI single, Hermosillo out at home (9-5-2)
11.	Drew Waters	CF	5/20 vs. Toledo		6	3rd	Walter Pennington	Parker Meadows	Jermaine Palacios	Meadows sacrifice fly DP, Palacios out at 3rd (8-6)
12.	Tucker Bradley	LF	5/25 @ St. Paul	▼	5	2nd	Jackson Kowar	Chris Williams	Chris Williams	Williams RBI single, out at 2nd (7-5-3-4-3)
13.	Dairon Blanco	RF	5/26 @ St. Paul	V	3	2nd	Drew Parrish	Andrew Stevenson	Tony Wolters	Stevenson flies into a double play, Wolters out at 2nd (9-6)
14.	Tyler Gentry	RF	5/27 @ St. Paul	▼	1	3rd	Jonathan Heasley	Jose Miranda	Andrew Stevenson	Miranda flies into a double play, Stevenson out at 3rd (9-1-5)

BY PLAYER											
	LF	1									
DAIRON BLANCO (4)	CF	2									
	RF	1									
TUCKER BRADLEY (2)	LF	2									
NATE EATON (1)	CF	1									
TYLER GENTRY (3)	RF	3									
BREWER HICKLEN (1)	LF	1									
FRANMIL REYES (1)	LF	1									
SAMAD TAYLOR (1)	CF	1									
DREW WATERS (1)	CF	1									



MEMPHIS

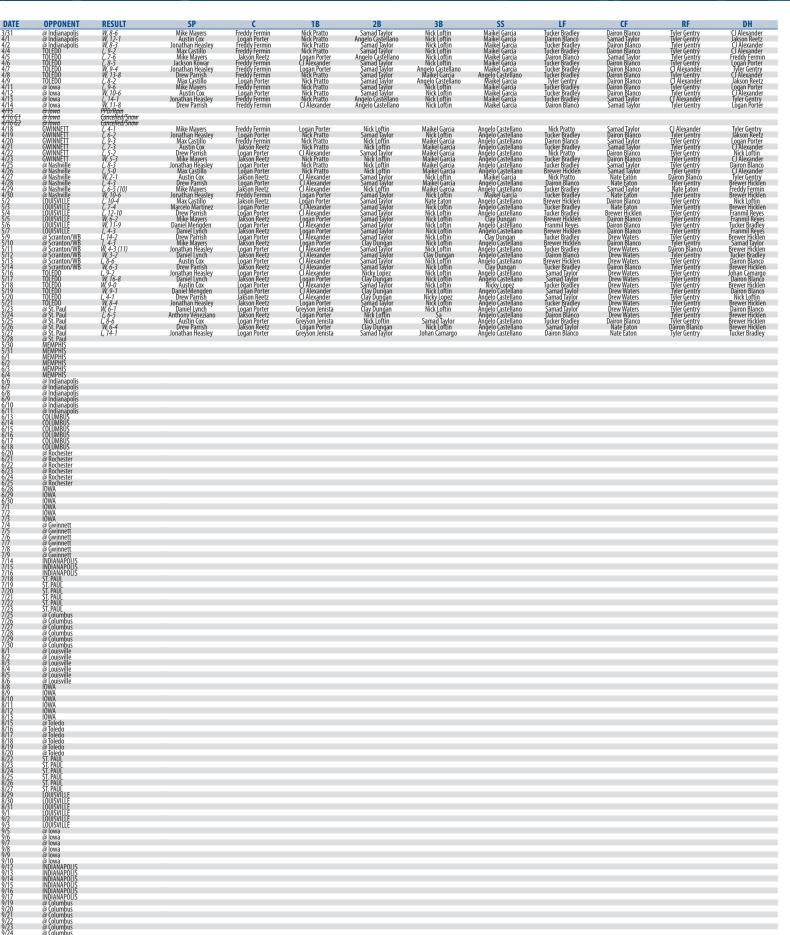
Indianapolis
Indianapo

Gwinnett
Gwi

@ lowa @ lowa @ lowa

@ lowa
i lowa
i





GAME-BY-GAME STARTERS





3/31 4/1 4/2 4/4 4/5 4/6 4/7 4/8 4/9 4/11	OPPONENT @ Indianapolis @ Indianapolis @ Indianapolis TOLEDO TOLEDO TOLEDO TOLEDO TOLEDO TOLEDO @ Iowa @ Iowa @ iowa	RESULT W. 8-6 W. 12-1 W. 8-3 L. 9-2 L. 7-6 L. 8-5 W. 9-4 W. 13-8 L. 9-6 W. 10-6	Samad Taylor Samad Taylor	Maikel Garcia Maikel Garcia	3 Nick Pratto Nick Pratto Nick Pratto Nick Pratto Nick Pratto Tyler Gentry	4 Tyler Gentry Tyler	J Alexander Nick Loftin Nick Loftin Nick Loftin Nick Loftin Nick Loftin High Jaconder J Alexander J Alexander J Alexander J Alexander J Alexander Nick Loftin Nick Loftin Nick Loftin Nick Loftin Nick Loftin	6 Nick Loftin Logan Porter C Alexander G Alexander Alson Reeder Alson Reeder Freddy Fermin Freddy Fermin Logan Porter Logan Porter C Alexander G Alexander G Alexander	Freddy Fermin Jakson Reetz Freddy Fermin Freddy Fermin Freddy Fermin Freddy Fermin Dairon Blanco Dairon Blanco Dairon Blanco Freddy Fermin Logan Porter Freddy Fermin Freddy Fermin Freddy Fermin Freddy Fermin	Baron Blanco Dairon Blanco Dairon Blanco Dairon Blanco Dairon Blanco Dairon Blanco Tucker Bradley Tucker Bradley Jakson Reetz Dairon Blanco Dairon Blanco Dairon Blanco Dairon Blanco Dairon Blanco	Tucker Bradley Angelo Castellano Tucker Bradley Angelo Castellano Tucker Bradley Angelo Castellano Angelo Castellano Angelo Castellano Lucker Bradley Tucker Bradley Tucker Bradley Angelo Castellano Angelo Castellano
4/13 4/14 4/14 4/16 4/15 4/16 4/16 4/16 4/16 4/16 4/16 4/16 4/16 4/16 4/16 4/16 4/16 4/16 4/16 4/16 4/16 4/16 4/16 4/16 4/16 4/16 4/16 4/16 4/16 4/16 4/16 4/16 4/16 4/16 4/16 4/16 4/16 4/16 4/16 4/16 4/16 4/16 4/16 4/16 4/16 4/16 4/16 4/16 4/16 4/16 4/16 4/16 4/16 4/16 4/16 4/16 4/16 4/16 4/16 4/16 4/16 4/16 4/16 4/16 4/16 4/16 4/16 4/16 4/16 5/16 5/16 5/16 5/16 5/16 5/16 5/16 5/16 5/16 5/16 5/16 5/16 5/16 5/16 5/16 5/16 5/16 5/16 5/16 5/16 5/16 5/16 5/16 5/16 5/16 5/16 5/16 5/16 5/16 5/16 5/16 5/16 5/16 5/16 5/16 5/16 5/16 5/16 5/16 5/16 5/16 5/16 5/16 5/16 5/16 5/16 5/16 5/16 5/16 5/16 5/16 5/16 5/16 5/16 5/16 5/16 5/16 5/16 5/16 5/16 5/16 5/16 5/16 5/16 5/16 5/16 5/16 5/16 5/16 5/16 5/16 5/16 5/16 5/16 5/16 5/16 5/16 5/16 5/16 5/16 5/16 5/16 5/16 5/16 5/16 5/16 5/16 5/16 5/16 5/16 5/16 5/16 5/16 5/16 5/16 5/16 5/16 5/16 5/16 5/16 5/16 5/16 5/16 5/16 5/16 5/16 5/16 5/16 5/16 5/16 5/16 5/16 5/16 5/16 5/16 5/16 5/16 5/16 5/16 5/16 5/16 5/16 5/16 5/16 5/16 5/16 5/16 5/16 5/16 5/16 5/16 5/16 5/16 5/16 5/16 5/16 5/16 5/16 5/16 5/16 5/16 5/16 5/16 5/16 5/16 5/16 5/16 5/16 5/16 5/16 5/16 5/16 5/16 5/16 5/16 5/16 5/16 5/16 5/16 5/16 5/16 5/16 5/16 5/16 5/16 5/16 5/16 5/16 5/16 5/16 5/16 5/16 5/16 5/16 5/16 5/16 5/16 5/16 5/16 5/16 5/16 5/16 5/16 5/16 5/16 5/16 5/16 5/16 5/16 5/16 5/16 5/16 5/16 5/16 5/16 5/16 5/16 5/16 5/16 5/16 5/16 5/16 5/16 5/16 5/16 5/16 5/16 5/16 5/16 5/16 5/16 5/16 5/16 5/16 5/16 5/16 5/16 5/16 5/16 5/16 5/16 5/16 5/16 5/16 5/	© lowa ©	1, 9.3 1, 9.6 1, 14-1 1, 14	Samad Taylor Drew Waters Samad Taylor Samad Taylor Samad Taylor Samad Taylor Samad Taylor	Maikel Garcia Nick Loftin Malkel Garcia Malkel Garcia Malkel Garcia Malkel Garcia Malkel Garcia Maikel Garcia Malkel Garcia Malk	Tyler Gentry Tyler	Nick Pratto Logan Porter Frammil Reyes Logan Porter Logan Porter Logan Porter Logan Porter Logan Porter Logan Porter J Alexander Vyler Gentry Logan Porter J Alexander Vyler Gentry Logan Porter J Alexander Vyler Gentry Logan Porter Logan Porter J Alexander Vyler Gentry Logan Porter Vyler Gentry	Nick Loftin Nick Loftin Nick Loftin Nick Loftin Logan Porter Nick Loftin Logan Porter Logan Porter Logan Porter Logan Porter Logan Porter Logan Porter Logan Nick Loftin G Alexander Jakson Reetz Jak	Logan Porter Jakson Reetz Logan Porter C Alexander C Alexander C Alexander C Alexander C Alexander Logan Porter Logan Loga	Freddy Fermin Freddy Fermin Freddy Fermin Freddy Fermin Patrop Blanco Freddy Fermin Patrop Blanco Freddy Fermin Freddy Fermin Freddy Fermin Freddy Fermin Freddy Freddy Jakson Reetz Dairon Blanco C Alexander O Alexander O Alexander C Alexander Dairon Blanco Brewer Hicklen Brewer Hicklen Brewer Hicklen Jakson Reetz Dairon Blanco Brewer Hicklen Dairon Blanco Brewer Blanco Dairon Blanco Brewer Blanco Dairon Blanco Brewer Blanco Dairon Blanco Bl	Angelo Castellano Dairon Blanco C Alexander Angelo Castellano Dairon Blanco Cuter Bradley Dairon Blanco Dairon Blanco Cuter Bradley Dairon Blanco Cuter Bradley Dairon Blanco Cuter Bradley Dairon Blanco Cuter Dairon Dairon Blanco Cuter Dairon Dairon Blanco Cuter Dairon Dairon Blanco Cuter Dairon Dairon Blanco Cuter Dungan Dairon Blan	Tucker Bradley Angelo Castellano Lucker Bradley Angelo Castellano Lucker Bradley
4/21 4/22 4/22 4/23 4/23 4/24 4/25 4/26 4/26 4/26 4/26 4/26 4/26 4/26 4/26 4/26 4/26 5/25 5/25 5/25 5/25 5/26 5/26 5/26 5/26 5/26 5/26 5/26 5/26 5/26 5/26 5/26 5/26 5/26 5/26 5/26 5/26 5/26 5/26 5/26 5/26 5/26 5/26 5/26 5/26 5/26 5/26 5/26 5/26 5/26 5/26 5/26 5/26 5/26 5/26 5/26 5/26 6/26 6/26 6/27 7/26 6/27 7/26 6/27 7/26 6/27 7/26 6/27 7/26 6/27 7/26 6/27 7/26 6/27 7/27 7/26 6/27 7/26 6/27 7/26 6/27 7/26 6/27 7/26 6/27 7/26 6/27 7/26 6/27 7/26 6/27 7/26 6/27 7/26 6/27 7/26 6/27 7/26 6/27 7/26 6/27 7/26 6/27 7/26 6/27 7/26 6/27 7/26 6/27 7/26 6/27 7/26 6/27 7/26 6/27 7/26 6/27 7/26 6/27 7/26 6/27 7/26 6/27 7/26 6/27 7/26 6/27 7/26 6/27 7/26 6/27 7/26 6/27 7/26 6/27 7/26 6/27 7/26 6/27 7/26 6/27 7/26 6/27 7/26 6/27 7/26 6/27 7/26 6/27 7/26 6/27 7/26 6/27 7/26 6/27 7/26 6/27 7/26 6/27 7/26 6/27 7/26 7/26 7/26 7/26 7/26 7/26 7/26 7/26 7/26 7/26 7/26 7/26 7/26 7/26 7/26 7/26 7/26 7/26 7/26 7/26 7/26 7/26 7/26 7/26 7/26 7/26 7/26 7/26 7/26 7/26 7/26 7/26 7/26 7/26 7/26 7/26 7/26 7/26 7/26 7/26 7/26 7/26 7/26 7/26 7/26 7/26 7/26 7/26 7/26 7/26 7/26 7/26 7/26 7/26 7/26 7/26 7/26 7/26 7/26 7/26 7/26 7/26 7/26 7/26 7/26 7/26 7/26 7/26 7/26 7/26 7/26 7/26 7/26 7/26 7/26 7/26 7/26 7/26 7/26 7/26 7/26 7/26 7/26 7/26 7/26 7/26 7/26 7/26 7/26 7/26 7/26 7/26 7/26 7/26 7/26 7/26 7/26 7/26 7/26 7/26 7/26 7/26 7/26 7/26 7/26 7/26 7/26 7/26 7/26 7/26 7/26 7/26 7/26 7/26 7/26 7/26 7/26 7/26 7/26 7/26 7/26 7/26 7/26 7/26 7/26 7/26 7/26 7/26 7/26 7/26 7/26 7/26 7/26 7/26 7/26 7/26 7/26 7/26 7/26 7/26 7/26 7/26 7/26 7/26 7/26 7/26 7/26 7/26 7/26 7/26 7/26 7/26 7/26 7/26 7/26 7/26 7/26 7/26 7/26 7/26 7/26 7/26 7/26 7/26 7/26 7/26 7/26 7/26 7/26 7/26 7/26 7/26 7/26 7/26 7/26 7/26 7/26 7/26 7/26 7/26	ULEND St. Paul MEMPHIS MEMPH	W, 6-1 L, 6-5 L, 8-5 W, 6-4 L, 14-1	Drew Waters Drew Waters Samad Jaylor Samad Jaylor Samad Jaylor	Samad Iaylor Samad Iaylor Nick Loffin Nate Zaton Nate Eaton	Nick Loftin Nick Jothin Vilet Gentry Nick Loftin Tyler Gentry	Pifer Gentry Vyler Gentry Logan Porter Logan Porter Logan Porter Logan Porter	Logan Porter Logan Porter Grey'son Jentst Brewer Hicklen Dairon Blanco	Greyson Jenista Brewer Hicklen Dayron Blanco Dayron Blanco Johan Camargo	Dairon Blanco Dairon Blanco Brewer Hicklen Jakson Reetz Greyson Jenista	(lay Dungan Jakson Reliato Angelo Castellato Quantingan Angelo Castellano	Angelo Castellano Angelo Castellano Tucker Bradley Angelo Castellano Tucker Bradley
	© Gwinnett © Gwinnett © Gwinnett © Gwinnett © Gwinnett © Gwinnett USI DIANAPOLIS INDIANAPOLIS INDIANAPOLIS ST. PAUL ST.										
7/71 7/72 7/72 7/72 7/72 7/72 8/1 7/72 8/1 8/1 8/2 8/2 8/3 8/3 8/1 8/1 8/1 8/1 8/1 8/1 8/1 8/1 8/1 8/1	© Louisville IOWA IOWA IOWA IOWA IOWA IOWA IOWA IOWA										



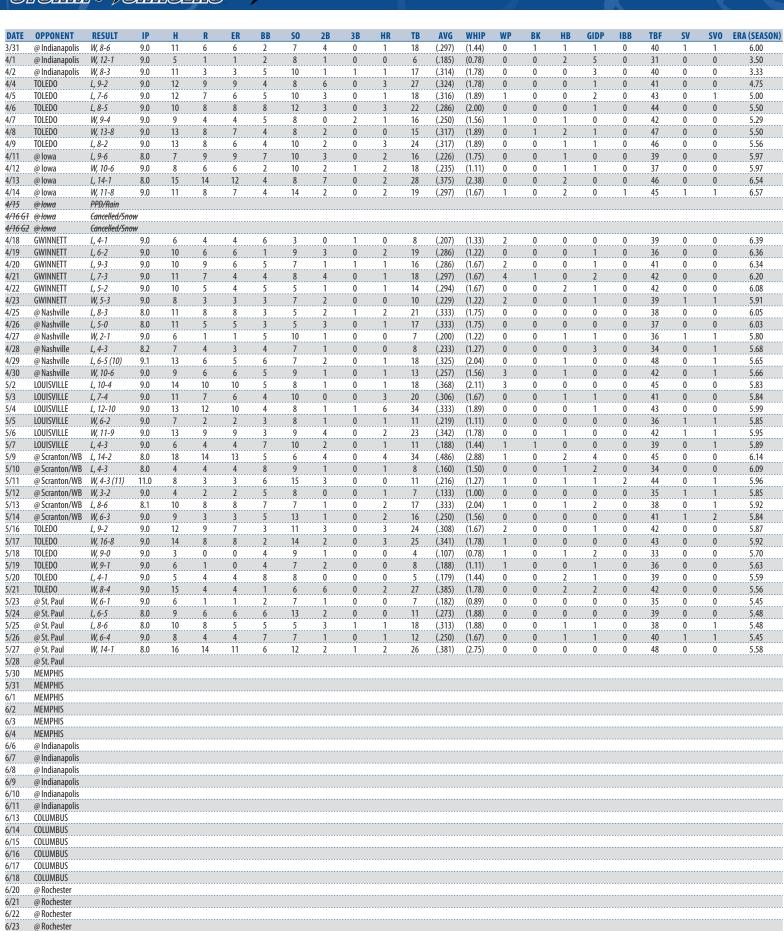


6/24

6/25

@ Rochester

@ Rochester







DATE	OPPONENT	RESULT	AB	R	Н	ТВ	2B :	3B HR	XBH	RBI	BB	IBB	SO	SB	CS	НВР	SAC	SF	GIDP	LOB	AVG (SEASON)
3/31	@ Indianapolis	W, 8-6	40	8	12	16		1 0	3	8	9	0	12	5	0	0	0	0	0	14	.300
4/1	@ Indianapolis	W, 12-1	42	12	16	24		0 2	4	12	6	0	10	3	0	0	0	2	0	11	.341
4/2	@ Indianapolis	W, 8-3	39	8	12	22	1	0 3	4	8	4	0	5	2	0	1	0	0	0	9	.331
4/4	TOLEDO	L, 9-2	29	2	6	12	1	1 1	3	2	6	0	7	2	0	0	0	0	4	6	.307
4/5	TOLEDO	L, 7-6	34	6	8	18		0 3	4	6	4	0	10	1	1	1	0	0	1	6	.293
4/6	TOLEDO	L, 8-5	32	5	7	15	0	1 2	3	3	3	0	12	2	1	0	0	1	1	4	.282
4/7 4/8	TOLEDO TOLEDO	W, 9-4 W, 13-8	34	9 13	12 12	18 26		0 1 0 4	4	8 13	4 5	0	11 9	0	0	0	0	0	0	6 4	.292 .297
4/9	TOLEDO	L, 8-2	36 33	2	6	11		0 4	6 3	2	6	0	12	0	0	2	0	0	0	12	.285
4/11	@ lowa	L, 9-6	38	6	10	20		0 2	6	6	1	0	6	0	0	0	0	0	0	6	.283
4/12	@ lowa	W, 10-6	38	10	12	29		0 4	9	10	3	0	9	1	1	1	0	0	0	5	.286
4/13	@ lowa	L, 14-1	31	1	6	12	3	0 1	4	1	1	0	4	0	0	0	0	0	1	4	.279
4/14	@ lowa	W, 11-8	38	11	11	14	3	0 0	3	10	7	0	7	5	1	2	0	1	0	10	.280
4/15	@ lowa	PPD/Rain																			
4/16 G1 4/16 G2		Cancelled/Snot																			
4/18	<i>@ lowa</i> GWINNETT	L, 4-1	31	1	7	10	3	0 0	3	1	3	0	10	0	1	1	0	1	1	8	.277
4/19	GWINNETT	L, 6-2	31	2	6	14		0 2	4	2	3	0	7	2	0	0	0	0	1	5	.272
4/20	GWINNETT	L, 9-3	27	3	3	4		0 0	1	3	11	0	10	2	0	0	0	2	1	10	.264
4/21	GWINNETT	L, 7-3	35	3	9	13	1	0 1	2	3	4	0	8	1	0	0	0	0	1	9	.264
4/22	GWINNETT	L, 5-2	27	2	4	8		0 1	2	2	4	0	8	0	1	0	0	0	3	2	.259
4/23	GWINNETT	W, 5-3	31	5	12	15		0 0	3	5	4	0	7	6	1	0	0	0	0	6	.265
4/25	@ Nashville	L, 8-3 L, 5-0	29	3 0	5 4	6 5		0 0	1	0	2	0	12 7	3	0	1	0	0	2	3 5	.261
4/26 4/27	@ Nashville @ Nashville	L, 3-0 W, 2-1	30 33	2	8	3 13		0 0	3	2	2	0	11	2	0	0 1	0	0	1	7	.255 .255
4/28	@ Nashville	L, 4-3	30	3	5	5		0 0	0	2	3	0	9	3	1	0	0	0	1	3	.251
4/29	@ Nashville	L, 6-5 (10)	37	5	8	15		0 1	5	4	3	0	6	0	0	0	0	0	2	6	.250
4/30	@ Nashville	W, 10-6	34	10	11	23	3	0 3	6	10	7	0	7	3	0	1	1	3	1	9	.253
5/2	LOUISVILLE	L, 10-4	33	4	6	9		1 0	2	4	7	0	10	0	1	1	0	0	1	10	.250
5/3	LOUISVILLE	L, 7-4	34	4	10	13		0 0	3	4	2	0	6	0	0	0	0	0	3	5	.252
5/4	LOUISVILLE	L, 12-10	40	10	11	17		0 1	4	8	4	0	6	6	0	1	0	1	0	9	.253
5/5 5/6	LOUISVILLE LOUISVILLE	W, 6-2 W, 11-9	30 31	6 11	5 12	12 16		0 2	3 2	6 10	3 6	0	10 6	3 2	0 1	0 4	0 1	0 1	0	3 8	.250 .254
5/7	LOUISVILLE	L, 4-3	35	3	8	17		1 2	4	3	2	0	10	2	0	0	0	0	0	7	.253
5/9		L, 14-2	31	2	4	8	1	0 1	2	1	0	0	5	0	0	0	0	0	1	2	.250
5/10		Ĺ, 4-3	30	3	5	11	1	1 1	3	3	7	0	8	3	1	1	0	1	0	9	.248
5/11	@ Scranton/WB	W, 4-3 (11)	36	4	4	8	1	0 1	2	2	4	0	9	3	0	1	0	0	2	6	.243
5/12	@ Scranton/WB	W, 3-2	32	3	8	10		0 0	2	3	2	0	7	1	1	0	0	1	0	5	.243
5/13	@ Scranton/WB	L, 8-6	37	6	14	21 20		0 1	5	6 5	1	0	8	3	1	1	0	0	0	6	.248
5/14 5/16	@ Scranton/WB TOLEDO	W, 6-3 L, 9-2	33 36	6 2	7 9	10	2	1 3 0 0	6 1	2	6 8	0	13 12	2	0	0	0	0	0	6 15	.247 .247
5/17	TOLEDO	W, 16-8	41	16	18	34		0 3	10	15	5	0	9	3	0	2	0	0	1	8	.253
5/18	TOLEDO	W, 9-0	36	9	14	20		0 1	4	9	4	0	6	0	0	1	0	0	2	8	.256
5/19	TOLEDO	W, 9-1	32	9	12	18	4	1 0	5	8	8	0	7	5	1	1	0	1	1	9	.259
5/20	TOLEDO	L, 4-1	29	1	2	2		0 0	0	11	7	0	16	2	0	0	0	0	0	8	.255
5/21	TOLEDO	W, 8-4	35	8	12	28		1 4	7	7	6	0	6	2	0	0	0	0	1	9	.257
5/23	@ St. Paul @ St. Paul	W, 6-1 L, 6-5	35	6 5	10	18		0 1	6 2	6 5	4	0	11	0 1	0 1	0	0	1 0	<u>2</u> 1	7 12	.258
5/24 5/25	@ St. Paul	L, 8-6	38 36	6	11 10	15 16		0 1	4	6	6 7	0	12 6	6	0	2	0	0	1	12	.259 .259
5/26	@ St. Paul	W, 6-4	32	6	8	9		0 0	1	3	8	0	7	7	1	1	0	0	2	8	.259
5/27	@ St. Paul	L, 14-1	28	1	6	9		0 1	1	1	7	0	8	0	2	1	0	0	4	8	.258
5/28	@ St. Paul																				
5/30	MEMPHIS																				
5/31	MEMPHIS																				
6/1 6/2	MEMPHIS MEMPHIS																				
6/3	MEMPHIS																				
6/4	MEMPHIS																				
6/6	@ Indianapolis																				
6/7	@ Indianapolis																				
6/8	@ Indianapolis																				
6/9 6/10	@ Indianapolis @ Indianapolis																				
6/11	@ Indianapolis																				
6/13	COLUMBUS																				
6/14	COLUMBUS																				
6/15	COLUMBUS																				
6/16	COLUMBUS																				
6/17	COLUMBUS																				
6/18 6/20	@ Rochester																				
6/21	@ Rochester																				
6/22	@ Rochester																				
	@ Rochester																				
6/23																					
6/24 6/25	@ Rochester @ Rochester																				





SERIES-BY-SERIES STATS





SERIES	OPPONENT	DATES	AVG	G	AB	R	Н	TB	2B	3B	HR	RBI	BB	IBB	SO	SB	CS	OBP	SLG	OPS	PA	SAC	SF	HBP	GIDP
Series 1	@ Indianapolis	3/31 - 4/2	.331	3	121	28	40	62	5	1	5	28	19	0	27	10	0	.420	.512	.932	143	0	2	1	0
Series 2	TOLEDO	4/4 - 4/9	.258	6	198	37	51	100	9	2	12	34	28	0	61	5	2	.355	.505	.860	231	0	2	3	7
Series 3	@ lowa	4/11 - 4/16	.269	4	145	28	39	75	15	0	7	27	12	0	26	6	2	.335	.517	.852	161	0	1	3	1
Series 4	GWINNETT	4/18 - 4/23	.225	6	182	16	41	64	11	0	4	16	29	0	50	11	3	.330	.352	.682	215	0	3	1	7
Series 5	@ Nashville	4/25 - 4/30	.212	6	193	23	41	67	11	0	5	21	20	0	52	11	1	.292	.347	.639	220	1	3	3	9
Series 6	LOUISVILLE	5/2 - 5/7	.256	6	203	38	52	84	10	2	6	35	24	0	48	13	2	.349	.414	.763	236	1	2	6	4
Series 7	@ Scranton/WB	5/9 - 5/14	.211	6	199	24	42	78	11	2	7	20	20	0	50	12	4	.290	.392	.682	224	0	2	3	3
Series 8	TOLEDO	5/16 - 5/21	.321	6	209	45	67	112	17	2	8	42	38	0	56	14	1	.433	.536	.969	252	0	1	4	5
Series 9	@ St. Paul	5/23 - 5/28																							
Series 10	MEMPHIS	5/30 - 6/4																							
Series 11	@ Indianapolis	6/6 - 6/11																							
Series 12	COLUMBUS	6/13 - 6/18																							
Series 13	@ Rochester	6/20 - 6/25																							
Series 14	IOWA	6/28 - 7/3																							
Series 15	@ Gwinnett	7/4 - 7/9																							
Series 16	INDIANAPOLIS	7/14 - 7/16																							
Series 17	ST. PAUL	7/18 - 7/23																							
Series 18	@ Columbus	7/25 - 7/30																							
Series 19	@ Louisville	8/1 - 8/6																							
Series 20	IOWA	8/8 - 8/13																							
Series 21	@ Toledo	8/15 - 8/20																							
Series 22	ST. PAUL	8/22 - 8/27																							
Series 23	LOUISVILLE	8/29 - 9/3																							
Series 24	@ lowa	9/5 - 9/10																							
Series 25	INDIANAPOLIS	9/12 - 9/17																							
Series 26	@ Columbus	9/19 - 9/24																							

PITCHING

	FITCHING																									
SERIES	OPPONENT	DATES	W	L	ERA	G	GS	CG	SHO	GF	HLD	SV	SVO	IP	Н	R	ER	HR	НВ	BB	IBB	SO	AVG	WP	BK	GIDP
Series 1	@ Indianapolis	3/31 - 4/2	3	0	3.33	3	3	0	0	3	0	1	1	27.0	27	10	10	2	3	9	0	25	.273	0	1	9
Series 2	TOLEDO	4/4 - 4/9	2	4	6.67	6	6	0	0	6	0	0	1	54.0	69	44	40	11	4	30	0	56	.303	2	1	6
Series 3	@ lowa	4/11 - 4/16	2	2	9.00	4	4	0	0	4	2	1	1	34.0	41	37	34	8	6	17	1	42	.289	1	0	1
Series 4	GWINNETT	4/18 - 4/23	1	5	4.50	6	6	0	0	6	3	1	1	54.0	55	34	27	5	2	24	0	39	.268	10	1	6
Series 5	@ Nashville	4/25 - 4/30	2	4	4.85	6	6	0	0	6	6	1	4	52.0	57	30	28	5	3	26	0	43	.284	3	0	4
Series 6	LOUISVILLE	5/2 - 5/7	2	4	6.83	6	6	0	0	6	3	2	3	54.0	64	44	41	14	2	26	0	53	.298	4	1	2
Series 7	@ Scranton/WB	5/9 - 5/14	3	3	5.57	6	6	0	0	6	7	2	5	53.1	53	34	33	10	5	36	2	58	.272	3	0	9
Series 8	TOLEDO	5/16 - 5/21	4	2	3.83	6	6	0	1	6	3	0	0	54.0	55	26	23	8	5	22	0	55	.266	5	0	7
Series 9	@ St. Paul	5/23 - 5/28																								
Series 10	MEMPHIS	5/30 - 6/4																								
Series 11	@ Indianapolis	6/6 - 6/11																								
Series 12	COLUMBUS	6/13 - 6/18																								
Series 13	@ Rochester	6/20 - 6/25																								
Series 14	IOWA	6/28 - 7/3																								
Series 15	@ Gwinnett	7/4 - 7/9																								
Series 16	INDIANAPOLIS	7/14 - 7/16																								
Series 17	ST. PAUL	7/18 - 7/23																								
Series 18	@ Columbus	7/25 - 7/30																								
Series 19	@ Louisville	8/1 - 8/6																								
Series 20	IOWA	8/8 - 8/13																								
Series 21	@ Toledo	8/15 - 8/20																								
Series 22	ST. PAUL	8/22 - 8/27																								
Series 23	LOUISVILLE	8/29 - 9/3																								
Series 24	@ lowa	9/5 - 9/10																								
Series 25	INDIANAPOLIS	9/12 - 9/17																								
Series 26	@ Columbus	9/19 - 9/24																								