
A

(O)



BOWIE BAYSOX (31-40) VS. SOMERSET PATRIOTS (44-26)

RHP CHAYCE MCDERMOTT (4-5, 2.90 ERA) VS. RHP MATT SAUER (0-0, 2.08 ERA)

JUNE 30, 2023 • 7:05 P.M. • PRINCE GEORGE'S STADIUM • BOWIE, MD GAME #72 • HOME GAME #39 • WNAV 1430AM • BAYSOX.COM/LISTEN • BALLY LIVE • MILB.TV

STANDINGS

Souti	HWEST					Splits	
Rk	Tm	W-L	GB	Stk	%		W-L
11	HBG	2-0	-	W2		Home	14-24
2	RIC	2-0	-	W2		Road	17-16
3	ERI	1-0	0.5	W1		Vs. LH SP	7-11
4	AKR	0-1	1.5	L1	.000	Vs. RH SP	24-29
5	ALT	0-2	2.0	L2	.000	L10	4-6
6 E	30W	0-2	2.0	L2	.000	Extras	4-3
Nort	HEAST					One Run	12-12
Rk	Tm	W-L	GB	Stk	%	vs. W Rec	13-13
_			GD		70	Day	5-9
	SOM	2-0	-	W2		Night	26-31
	POR	1-0	0.5	W1		-	
3 E	BNG	1-1	1.0	L1	.500		
4 1	HFD	1-1	1.0	W1	.500		
5	NH	0-1	1.5	L1	.000		
6	REA	0-2	2.0	L2	.000		

UPCOMING SCHEDULE AND PROBABLE STARTERS

7/1	v SOM 6:35 PM	RHP Carlos Tavera 2-4, 5.86 ERA) vs. RHP Chase Hampton (0-0, 2.31 ERA)
7/2	v SOM 6:35 PM	RHP Alex Pham (0-0, 0.00 ERA) vs. RHP Blane Abeyta (5-3, 6.29 ERA)
7/3	v SOM 6:05 PM	LHP Cade Povich (5-7, 5.22 ERA) vs. RHP Yoendrys Gomez (0-0, 1.62 ERA)

LAST GAME

The Baysox dropped their second-consecutive contest to the Somerset Patriots by an 11-3 final on Thursday. Bowie matched a season-high by allowing five home runs to Somerset. Both Aaron Palensky and Trey Sweeney hit solo home runs, while T.J. Rumfield, Everson Pereira, and Jeisson Rosario each mashed a two-run bomb. All three of the runs scored by the Baysox were also via the long ball, as Anthony Servideo and Ramon Rodriguez hit back-to-back home runs to lead off the bottom of the third inning, before Donta' Williams added a solo shot in the fourth. However, Bowie struggled to capitalize on other chances throughout the night, as the Baysox left the bases loaded twice and stranded 11 runners altogether in the defeat. Right-hander Peter Van Loon went four frames and took the loss for Bowie, while Somerset's right-handed starter Richard Fits picked up the win after 5.1 frames.

TODAY'S OPPONENT

The Somerset Patriots enter tonight's game with a 44-26 record - the best across the Eastern League and good enough to clinch the first half title in the Northeast division. The Double-A affiliate of the New York Yankees, Somerset has been powered by its pitching staff this season, which holds a league-leading 3.70 ERA, while allowing the fewest home runs (53) across the league and accumulating the most strikeouts (701). Offensively, the Patriots have hit the most home runs (108) and stolen the second-most bases (132) - both notable weaknesses of this Baysox team. Somerset's roster is highlighted by six of the Yankees' top 10 prospects, per MLB Pipeline - OF Jasson Dominguez (No. 1 NYY/ No. overall), C. Austin Wells (No. 2 NYY/ No. overall), OF Everson Pereria (No. 4 NYY), INF Trey Sweeney (No. 5 NYY), RHP Richard Fitts (No. 8 NYY), and RHP Yoendrys Gomez (No. 9 NYY).

TODAY'S OPPOSING STARTER

Right-hander Matt Sauer is set to take the ball for the Patriots tonight. It will be just the second start with Somerset in 2023 for Sauer tonight, as the right-hander opened the first two months of the season on the injured list. In his season debut with the Patriots this past Friday against New Hampshire, Sauer went 4.1 innings, allowing just one run on two hits with no walks and five strikeouts while thorwing 52 pitches. Last season, Sauer started 18 games with High-A Hudson Valley, pitching to a 3.77 ERA before promotion to Somerset in August. There, Sauer pitched to a 7.84 ERA in four starts, being placed on the injured list just before the Patriots' championship run in early September. The No. 20 prospect in the Yankees' system, per MLB Pipeline, and a second round pick of New York in 2017 out of Righetti High School in Santa Maria, California, Sauer features a low-90s fastball, mid-80s slider, high-70s curveball, and a mid-80s changeup.

THE A-MAYO-ZING COBY

INF Coby Mayo has been a balanced mix of power, patience, and run production at the plate for the Baysox. At the midway point, Mayo leads Minor League Baseball with his 42 extra-base hits, while his 26 doubles pace the Double-A level. The No. 8 Orioles'/ No. 80 overall prospect, per MLB Pipeline, is coming off back-to-back Eastern League Player of the Week awards, hitting .440 across those two weeks with six home runs, seven doubles, and 13 RBI. Mayo also leads the Eastern League in both slugging (.594) and OPS (1.020), while sitting second in on-base percentage (.426).

TANDEM TROUBLES

The abundance of starting pitching experience on the Bowie roster has led to a reliance on tandems at times this season. Despite a collective starters' ERA of 3.79 - the best in the Eastern League and third-best at the Double-A level, when Baysox starters enter the game as relievers, they sport a collective 5.61 ERA. Bowie has utilized a tandem in 38 games thus far in 2023, going 19-19 in those contests. The back end of tandems have blown six leads for the Baysox this season, while failing to go two innings on nine ocasions, and allowing four runs or more in 13 different contests.

HOME RUN HOBBLES

The Baysox pitching staff has struggled this season when its come to the home run ball, particularly within the confines of Prince George's Stadium. Bowie arms have allowed 87 home runs overall this season - third-most in the Eastern League. Of those 87 home runs, 61 have come at home - the second-most allowed by a team at home in the league (Reading - 64). Meanwhile, Somerset leads the Double-A level with its 108 home runs. The Patriots have launched 22 more long balls than the second-highest total in the Eastern League (Erie - 86).

STAY HOT, SERVIDEO!

Anthony Servideo is 8 for his last 18 at the plate, with a pair of multi-hit games, and an extra-base hit in three-consecutive contests for the first time in his professional career. Last night, Servideo mashed his first career Double-A home run and just the third long ball of his career overall. Servideo has six multi-hit games in the month of June, after having just six in his entire three-year career entering the month. Servideo's June has seen his batting average jump 48 points and his on-base percentage climb 46 points.

Quick	Сом	P,	LEAG	JE	BATTING LEAD	DERS
Stats	BOW	SOM	Stat	Rk	Player	#
G	71	70	AVG	1	Prieto	.364
AVG	.253	.235	OPS	1	Mayo	1.020
OPS	.751	.777	OPS	3	Kjerstad	.959
R	319	376	Н	2	Prieto	84
HR	74	108	2B	1	Mayo	26
2B	129	98				
3B	14	11				
SO	629	616				
BB	264	352				
SB	55	132				
LOB	502	482				
ERA	4.22	3.70				
WHIP	1.36	1.31				
IP	616.1	614.2	LEAG	JE	PITCHING LEA	DERS
K	683	701	Stat	Rk	Player	#
BB	315	306	ERA	2	Armbruester	2.47
K/BB	2.17	2.29	L	1	Povich	7
HR	87	53	K	1	Povich	91
SV	16	16	BB	3	McDermott	37
Opp	22	22	HR	3	Roth	12

HEAD-TO-HEAD RESULTS

Date	Time	Орр	Final	H2H Rec
6/28	6:35PM	SOM	L/3-2	0-1
6/29	6:35PM	SOM	L / 11-3	0-2
6/30	7:05PM	SOM		
7/1	6:35PM	SOM		
7/2	6:35PM	SOM		
7/3	6:05PM	SOM		
7/25	12:05PM	@ SOM		
7/26	7:05PM	@ SOM		
7/27	7:05PM	@ SOM		
7/28	7:05PM	@ SOM		
7/29	7:05PM	@ SOM		
7/30	5:05PM	@ SOM		

TODAY'S STARTING PITCHER

CHAYCE MCDERMOTT

L/R | 6'3" | 197 LBS | 8/22/1998 TRADE - 2022 (HOU)

GAME LOGS	*Relief Appearance	L/R 6'3" 197 LBS 8/22/1998 TRADE - 2022 (HOU)
Game Dec IP H R ER BB K HR WP Pit/Stk BF 4/6 0 F Sv 4.0 0 0 0 2 6 0 0 62/41 15 4/12 VARR W 5.0 3 0 2 6 0 76/44 19 4/18 @ALT L 4.1 2 2 1 3 5 0 76/44 19 4/15 v RIC* 3.0 5 2 2 3 0 0 66/10 16 5/2 v ERI L 4.0 3 3 3 2 7 2 1 80/42 17 5/13 @ HBG 4.0 4 2 2 4 4 1 0 79/43 19 5/19 v ALT W 5.0 0 0 4 4 0 88/44 18	ERA Res 0.00 W 0.68 L 1.65 L 2.66 L 2.84 W 3.07 L 2.62 W 2.70 L 2.68 L 2.70 L 2.59 W 2.56 L 2.47 W 2.90 W	Quick Hirs 9 Started the 12th No-Hitter in franchise history (5th Nine-Inning) on 5/19 when firing five innings against Altoona Opened the season with 13 consecutive scoreless innings. 10 Started the 12th No-Hitter in franchise history (5th Nine-Inning) on 5/19 when firing five innings against Altoona Opened the season with 13 consecutive scoreless innings. 11 Started the 12th No-Hitter in franchise history (5th Nine-Inning) on 5/19 when firing five innings against Altoona Opened the season with 13 consecutive scoreless innings. 12 Started the 12th No-Hitter in franchise history (5th Nine-Inning) on 5/19 when firing five innings against Altoona Opened the season with 13 consecutive scoreless innings. 13 Started the 12th No-Hitter in franchise history (5th Nine-Inning) on 5/19 when firing five innings against Altoona Opened the season with 13 consecutive scoreless innings. 14 Ranked as the 19th overall prospect in the Orioles' system, per MLB Pipeline, entering the 2023 season. 15 Mancini trade. Final start as an Astros farmhand was against Aberdeen, the team he would join four days later. 10 Other brother Sean played in the NBA for the Memphis Grizzlies during the 2020-21 season
Yr Tm G/S W-L Sv/O ERA IP H R ER K 2021 TOTAL 7/4 0-0 0/0 2.95 21.1 12 8 7 40	BB HR WHIP 11 3 1.08	4 SEAM CURVEBALL SLIDER CHANGEUP
2021 AST 1/0 0-0 0/0 0.00 3.0 1 0 0 7 2021 FAY 6/4 0-0 0/0 3.44 18.1 11 8 7 33 2022 TOTAL 27/18 7-3 0/1 5.56 103.2 77 68 64 160	1 0 0.67 10 3 1.15 64 17 1.36	Active Scoreless Streak Longest Scoreless Streak
2022 ASH 19/10 6-1 0/1 5.50 72.0 57 48 44 114 2022 ABD 2/2 0-1 0/0 3.60 5.0 3 2 2 10 2022 BOW 6/6 1-1 0/0 6.08 26.2 17 18 18 36 2023 BOW 14/12 4-5 1/1 2.90 59.0 35 21 19 77	43 9 1.39 1 1 0.80 20 7 1.39 37 5 1.22 112 25 1.28	13.0 4/6-4/18 4H, 7BB, 17K
CAREER VS. THIS ORGANIZATION		 Pitched to a 6.08 ERA in Bowie across 6 starts and 26.2 innings last season. Held opponents to a .179 average but struggled with 20 walks and 7 home runs given up in a Baysox uniform.
Date Gm W-L IP H R ER K 8/10/2022 ABD @ HV L 4.0 3 2 2 7 8/17/2022 BOW vs. SOM 3.2 4 8 8 4 CAREER vs. THIS TEAM [*] Player H AB 2B 3B HR RBI K Everson Pereira 2 2 1 0 1 4 0 Jeisson Rosario 0 1 0 0 0 1 Eric Wagaman 1 2 0 0 1 2 0 Austin Wells 0 2 0 0 0 0 0	BB HR 1 1 6 3 BB GIDP 1 0 1 0 0 0 0 0	 Made his Double-A debut for Bowie on 8/17 after making two brief appearances with High-A - his first two in the Orioles system. Surrendered 14 earned runs in his first two starts (8 IP) for Bowie, before finishing the season by allowing 4 ER in his final 4 starts (18.2 IP). Played two-plus seasons at Ball State. Originally drafted by the Houston Astros in the 4th round of the 2021 draft. Struck out 199 batters for Ball State in two seasons, across 139 innings. Redshirted his first season at Ball State in two seasons, across 149 innings. Redshirted his first season at Ball State in two seasons, across 149 innings. Redshirted his first season at Ball State in two seasons, across 149 innings. Redshirted his first season at Ball State in two seasons, across 149 innings. Redshirted his first season at Ball State in two seasons, across 149 innings. Redshirted his first season at Ball State in two seasons, across 149 innings. Redshirted his first season at Ball State in two seasons, across 149 innings. Redshirted his first season at Ball State in two seasons, across 149 innings. Redshirted his first season at Ball State in 2016 by the Houston Astros in the NBA for the Memphis Grizziles during the 2020-21 season, and collegizately at Butler. Mother, Kim, played at Indiana State. Grandfather, Alan Darner, was a high school basketball coach who won two Indiana state titles, also in the Indiana Basketball Hall of Fame. Uncles, Linc and Tige, played at Purdue and Appalachian State, respectively. Uncle Linc was head men's basketball coach at D2 Florida Southern and won a national championship in 2015 - also coached Wisconshin-Green Bay and reached the March Madness tournament in 2016. Linc was Associate Head Coach at Ball State in 2022.
Split Statistics [^]		4/12 Allowed a leadoff single in the first inning, but worked a double play. Allowed two doubles, but did not
Home Games 7/6 3-2 2.59 31.1 43 18 3 1.12 Scoring Position 220 Away Games 7/6 1-3 3.25 27.2 34 19 2 1.34 Bases Loaded .200 Day Games 4/3 1-2 4.50 16.0 24 6 3 .31 Leading Off .106	0.75 2 0 0 1.36 21 14 0 1.35 38 20 1	allow any runners to third base. After an efficient opening, 25 pitches in the fifth inning kept him from going further. 4/18 Labored over 21 pitches and two baserunners in the first inning, but retired eight consecutive batters into the fourth. Struck out five over four innings, but an error helped cut his fifth inning short, and a reliever allowed two inherited runners to score. 4/25 Relieved Houston Roth in tandem, allowed a triple to the first batter he faced, and a double to the same batter later (Tyler Fitzgerald) Both runs came from the same batter. 5/2 Walked first batter and allowed a home run to the second. Allowed a second home run later in the inning. 28 pitch first inning followed by six strikeouts over the next three scoreless innings. 5/7 Struck out the first four batters, then allowed a single and two-run home run. Did not allow any more hits while Bowie used two two-out singles in the first inning. Allowed a two-run home run in the second, and had
Split 1 2 3 4 5 6 7	8 9	5/19 12th No-Hitter in Franchise History (Fifth Nine-Inning) Walked two of the first three batters faced, and
ERA 5.40 4.09 0.82 0.84 2.45 5.40 4.50 WHIP 1.54 1.09 1.18 1.22 1.09 0.90 2.00 HR 2 2 0 0 1 0		then the first two batters of the fourth inning. Did not allow a hit. Nolan Hofman and Easton Lucas each added two perfect innings of relief. 5/26 For the second-consecutive start, fired five hitless innings, but walked six more batters. Collected two outs to start the sixth, but allowed a single and two-run home run. Bowie only scored one run. 5/31 Once again started with three hitless innings, but walked three batters. Walked a fourth batter in the fourth before allowing a single and sacrifice fly. 6/8 Allowed an early run through two early hits and a ground out. Only allowed one more hit over the next four innings.
	<u>Str% Pitches/IP</u> .1% 19.4	6/11 Allowed runs in the second and third innings, both with two outs. Retired the side in the fourth.
SEASON HIGHS CAREER HIGHS		6/17 Struck out seven batters over his first three innings. Allowed only run in the third inning, but stranded two runners in scoring position in the frame.
Stat Stat Game Dec/Res Stat Game IP 5.2 6/17 v RIC ND / W 6.0 6/7/22 @ GVL H 5 6/11 @ ERI L / L 7 4/26/22 WS R 3 6/23 @ ALT ND / W 8 8/17/22 v SOM ER 3 6/23 @ ALT ND / W 8 8/17/22 v SOM HR 2 5/2 v ERI L / L 3 8/17/22 v SOM K 10 6/17 NIC ND / W 8 8/17/22 v SOM BB 6 5/25 @ AKR L / L 6 5/25/23 @ AKR Pitches 94 6/6 @ ERI W / W 94 6/6/23 @ ERI Strikes 56 6/17 v RIC ND / W 58 6/7/22 @ GVL	ND / L ND / L ND / W & L / L W / W	6/23 Used 22 pitches against the first four batters for two walks and two strikeouts. Needed 11 more pitches while allowing back-to-back singles, and had to be lifted in the first inning. RELIEVER MISCELLANEOUS [*] Pitcher 1st Batter Faced/Retired (HR/K/BB) Sv SVO Sv% IR IRS % Tyler Burch 17/11 (1 / 2 / 3) 0 0 11 3 27% Ignacio Feliz 11 1 (0 / 0 / 0) 0 0 1 0 0% Keagan Gillies 2/1 (0 / 0 / 1) 0 0 0 0 0 0 Connor Gillispie 14/8 (1 / 2 / 2) 3 3 100% 4 2 50% Offraity Gomez 3 3 100% 4 2 0% 5 0 0%
Pitcher W L ERA WHIP G GS IP ER R K BB HR BAAGID Chayce McDermott 4 5 2.90 1.22 14 12 59.0 19 21 77 37 5 .169 4	PHBPWPPO	Offreidy Gomez 6/4 (0 / 2 / 2) 3 3 100% 5 0 0% Nolan Hoffman 16/8 (0 / 3 / 0) 2 2 100% 9 5 56% Conner Loeprich 17/13 (0 / 4 / 4) 0 2 0% 9 3 33%
Chayce McDermott 4 5 2.90 1.22 14 12 59.0 19 21 77 37 5 .169 4 Alex Pham 0 0.000 0.60 1 1 5.0 0 0 3 1 0 1.18 0 Cade Povich 5 7 5.22 1.43 14 460.1 35 37 91 30 8 .243 3 Carlos Tavera 2 4 5.76 1.63 13 8 43.0 28 35 49 32 10 .219 1 Peter Van Loon 2 4 5.71 1.53 12 7 34.2 22 34 7 9 8 .260 2	$ \begin{array}{cccccccccccccccccccccccccccccccccccc$	Contret Coepticit 17/13 (074/4) 0 2 0% 9 3 33% Xavier Moore 14/8 (0/5/3) 0 1 0% 6 4 67% Jean Pinto 2/1 (0/0/0) 0 1 0% 0 0 Houston Roth 13/5 (1/2/3) 2 2 100% 0 0 Kade Strowd 17/11 (2/3/2) 1 1 100% 7 3 43%
Qualified Pitching Leaders		SPLITS
Player W Player L Player Cade Povich 5 Cade Povich 7 Wandisson C	harles 3	Player ERA Player IP Starters - Relievers Justin Armbruester 2.47 Justin Armbruester 62.0 16-25 W-L 15-15 Chavce McDermott 2.90 Cade Povich 60.1 3.79 ERA 4.79
Chayce McDermott 4 Chayce McDermott 5 Ofreidy Go Justin Armbruester 3 Carlos Tavera 4 Connor Gilli Garrett Stallings 3 Peter Van Loon 4 Nolan Hoff	mez 3 ispie 2	Chayce McDermott 2.90 Cade Povich 60.1 3.79 ERA 4.79 Cade Povich 5.22 Chayce McDermott 59.0 304.1 IP 312.0 Connor Gillispie 53.2 Kp 351

BOWIE BAYSOX GAME NOTES

PAGE 2

PITCHING INFORMATION

TYLER BURCH

	La	st Five G	Splits (With BOW)								
Date	Dec	IP(Pit)	R/ER	` H/HF	R ΄ Κ/∣	BB IF	R/S	Split	BAÀ		K/BB
6-9 @ ERI	Н	1.2(45)	1/1	3/1	3	2 0	0/0	Hom	e .203	3	1.7
6-14 v RIC	ND*	2.0(28)	1/1	1/0	3	/1 (0/0	Awa		1	2
6-18 v RIC	ND	2.1(36)	1/1	2/0	1.	2 2	2/1	VLH	.244	4	3
6-21 @ ALT	ND*	3.1(35)	0/0	1/0	0.	0 2	2/0	VRH	P.173	0	1.3
6-28 v SOM	ND	2.1(49)	0/0	2/0	5	/1 3	3/0	RISF	P .097	0	2.7
					Career S	Stats					
Yr	W-L	Sv/O/H	ERA	GP/S			/BB	R/EF			HBP/WP
2019	4-1	1/1/1	1.51	12/4/			4/6	8/6	29/2		1/1
2021	5-3	7/9/7	4.12	35/0/2			1/14	26/20		1.17	2/6
2022	0-5	2/4/1	5.40	33/0/1			5/17	33/2			3/4
2023	0-1	0/0/3	2.45	17/0/			5/14	7/7	20/4	1.32	2/0
Career	9-10	10/14/12	3.60	97/4/4	3 15	0.0 16	8/51	74/60) 131/24	4 1.21	8/11
					High						
	IP	Н		R	ER	HR		K	BB	Pit	Stk
Season	3.1(1			2(2x)	2(2x)	2(1x)		(1x)	2(3x)	49(1x)	31(1x)
Season	6-2			4-25	4-25	4-25		-28	6-18	6-28	6-28
Career	5.0(1			1(2x)	4(1x)	2(2x)		(2x)	2(9x)	65(1x)	43(1x)
Career	8-24-			-2-22	6-2-22	4-25-2	3 8-2	29-19	6-18-23	7-31-19	7-31-19
		Scorele							Adv.		
Active	5.2		6/21-			BB, 5K		/Str%	GB/FB	LD%	HR/FB
Longest	12.	0 4	1/20-6/	3	8H, 8E	<u>3B, 11K</u>	8	.9%	1.0	24.2%	0.2
					Quick I	Hit:					

R/R | 6'2" | 190 LBS | 9/2/1997

TRADE - 2021 (PHI)

Quick Hit: Opponents hit .388 aginst him with RISP in 2022. Finished final two months of the season with a 2.75 ERA in 16.11P but missed the last series of the 2022 season due to injury. Walked off in his first series against the Phillies' organization after being traded - Allowed a one-out two-RBI single in the 11th inning on 5/13, and a leadoff solo home run by Logan O'Hoppe in the seventh inning on 5/15 @Reading. // In 2021, appearances with Aberdeen, eight appearances with Jersey Shore, (High-A, PHI) and 15 appearances with Clearwater (Low-A, PHI) // Traded to Baltimore on July 30, 2021, in exchange for SS Freddy Galvis. // In 2019, was the final pitcher for a combined no-hitter with the GCL Phillies West, throwing a perfect ninth inning to complete the 5-0 win against the GCL Phillies East, his own teammates. // Initially signed by the Phillies as a Non-Drafted Free Agent in 2019 out of Lewis-Clark State College in his home state of Idaho.

IGNAC	:10	FEL	Ζ									10/23/1999 - 2020 (SD)
	La	st Five G	ames (^GS / 3	GF)					Splits (With BO	N)
Date	Dec	IP(Pit)	R/ER	H/H	R ′K/	BB	IR/S	S	Split	BAA	HR	K/BB
6-7 v ASH	L	2.0(45)	3/3	4/1	1	/1	0/0		Away	.200	0	2
6-11 v ASH	ND	1.0(9)	0/0	0/0	2	2/0	0/0)	vLHÉ	.500	0	00
6-14 v BRK	ND	1.0(7)	0/0	0/0) 1	/0	0/0		VRH	DO0. C	0	1
6-18 v BRK	L	1.0(37)	3/3	1/0	2	/3	0/0)	RISF	P .000	0	00
6-25 @ ALT	ND	1.1(24)	0/0	1/0	2	/1	1/0					
					Career	Stats	3					
Yr	W-L	Sv/O/H	ERA	GP/S		P	K/B	В	R/EF	R H/HF	R WHIP	HBP/WP
2017	2-4	0/0/0	4.39	13/13	3/0 5	5.1	42/4	11	36/27	7 47/4	1.59	4/5
2018	5-3	0/0/0	3.00	10/10		5.0	54/1	14	22/15	5 34/0	1.07	5/6
2019	2-4	0/0/0	4.40	13/12	2/0 5	7.1	55/2	27	38/28	3 57/7	1.47	4/4
2021	4-3	2/4/2	3.52	21/8		1.1	68/3		30/24			6/7
2022	5-2	1/1/2	4.18	26/11		2.2	135/		47/43			11/8
2023	1-5	0/1/1	8.74	16/0		2.2	32/1		23/22			4/5
Career	19-21	3/6/5	4.28	99/54		4.1				59 270/2		34/35
					High							
	IP	Н		R	ER		HR		К	BB	Pit	Stk
	2.1(1	x) 4(2	x) {	5(1x)	4(2x)		(3x)		1x)	3(1x)	45(1x)	29(1x)
Season	4-2		7	5-24	5-24		6-7	4	-19	6-18	6-7	6-7
	6.0(3			B(1x)	8(1x)		(2x)		(3x)	6(1x)	86(1x)	57(1x)
Career	7-14-			14-22	4-14-22		14-22			7-16-19	6-27-19	
		Scorele						<u> </u>			Stats	
Active								Sw	Str%	GB/FB	LD%	HR/FB
Longest									.6%	1.2	30.9%	0.2
					Quick	Hit:						

Began 2023 with High-A Aberdeen, where he only walked 10 batters compared to 30 strikeouts across 21.1 innings but held a staff-high 9.28 ERA. // Eighth-highest inning total across the Orioles' system in 2022. Pitched to a 3.10 ERA and held opponents to a 156 BA at home versus as 6.40 ERA and 228 BAA on the road. Bounced back from a tough month of April where he posted a 9.28 ERA, to manage an ERA under 3.00 three out of the final five months of the season. // Began the 2021 season in Single-A Delmara, where he pitched to a 1.05 ERA and held opponents to a 152 average across 43 innings, before being called up to High-A Aberdeen on July 20, where he struggled, allowing 19 earned runs in 14.1 innings to close the season. // Added by the Orioles via the Rule 5 draft on December 10, 2020, from the Padres organization. Joined San Diego organization in November 2018 after two seasons with the Cleveland organization, where he was originally signed as an international free agent from the Dominican Republic in 2016.

KEAG/	4N	GILI		S							1/27/1998 21 (TULANE)
	La	st Five G	ames	s (^GS / 3	*GF)				Splits (With BOV	V)
Date	Dec	IP(Pit)	R/EF	₹` H/H	R′K/E	3B IR	/S	Spli			K/BB
6-11 v ASH	ND	1.0(14)	0/0					Hom		0	1.5
6-14 v BRK	ND*	1.0(13)	0/0					Awa		0	2
6-17 v BRK	ND	1.0(20)	2/0					VLH		0	2
6-22 @ ALT	н	1.1(18)	0/0					vRH		0	1.5
6-28 v SOM	ND*	1.0(29)	0/0	0/0			0	RIS	P .000	0	00
					Career S						
Yr	W-L	Sv/O/H	ER/					R/EI			HBP/WP
2021	0-0	0/0/0	0.00					0/0		0.00	0/0
2022	1-2	0/0/1	4.87					12/1		1.43	0/0
2023	3-0	2/2/1	0.47					3/1		0.47	0/1
Career	4-2	2/2/2	2.68	3 27/6/			14	15/1	2 24/4	0.94	0/1
					Highs						
	IP	Н		R	ER	HR		K	BB	Pit	Stk
Season	2.0(2			2(1x)	1(1x)	1(1x)		(1x)	2(1x)	29(1x)	17(1x)
Couson	4-10			6-17	5-31	5-31		-16	6-28	6-28	4-16
Career	3.0(2			4(1x)	3(3x)	2(1x)		(1x)	2(3x)	46(1x)	28(3x)
	9-10-			9-10-22	9-10-22	9-10-22	9-1	0-22	6-28-23	5-10-22	9-10-22
	0.4	Scorele			011.07			01.0/	Adv.		
Active	2.1		6/22	2-	0H, 3t	3B, 5K		Str%	GB/FB	LD%	HR/FB
Longest							21	.2%	0.5	4.0%	0.1
Arsen	am	Change			Curve Slider			ider			

Pegan 2023 with High-A Aberdeen, only allowing two hits and a single earned run across 16.2 innings, striking out 27 and walking four. // Began 2022 with Single-A Delmarva. Threw just four innings before being put on the 60-day injured list until 8/5, where he completed a rehab stint with the FCL Orloies, before rejoining the Shorebirds on 8/16. Limited to just 15.1 innings for the Shorebirds, allowing opponents to hit. 303 against him, including 20 bits and three home runs. // Pitched just a single inning for the FCL Orloies rule are tamantes with former Baysox OF Hudson Haskin (2019, 2020). Posted 3.36 ERA through 80.1 innings as a starter in 2018. Broke out as a relief pitcher, with a 0.96 ERA with 5 saves in 28.1. 5 saves in 28 innings in 2021

CONNOR GILLISPIE

R/R | 5'11" | 185 LBS | 11/10/1997 DRAFT - 9TH ROUND 2019 (VCU)

	La	st Five G			Splits (With BOW)								
Date	Dec	IP(Pit)	R/ER	` H/H	RÍ	K/B	В	IR/S	S	Split	BAÁ	HR	΄ Κ/BB
6-2 v HBG	ND	4.0(57)	0/0	2/0)	7/2	2	0/0		Hom	e .233	6	2.5
6-8 @ ERI	ND	3.0(44)	2/2	3/0		3/1		0/0		Awa	/ .191	1	2.4
6-14 v RIC	ND	3.2(68)	3/3	2/2		5/3	3	1/0)	VLH	.191	3	3.5
6-21 @ ALT	L^	6.0(70)	1/1	1/1		5/0		0/0		vRHI	D.233	4	1.9
6-29 v SOM	ND	4.1(84)	6/5	5/2	2	5/1	1	0/0)	RISF	.240	3	4.6
					Care								
Yr	W-L	Sv/O/H	ERA	GP/S		IP		K/B		R/EF			HBP/WP
2019	0-0	4/5/0	1.77	14/0/		20.		21/		4/4	13/0	0.89	1/0
2021	4-8	2/3/1	4.97	21/1		79.		78/2		46/44			2/4
2022	8-5	0/1/0	3.79	25/1	4/4	97.	1	113/	48	47/4	1 72/18	1.23	8/6
2023	2-2	2/2/0	3.35	14/3	6/6	53.		50/2	20	25/20		1.16	4/3
Career	14-15	8/11/1	3.91	74/29	/22	251	.0	262/1	02	122/10	09 197/4	1 1.19	15/13
					H	ighs							
	IP	Н		R	EF			R		K	BB	Pit	Stk
Season	6.0(1	x) 7(1)		6(2x)	5(1)	()	2(2	2x)	7(1x)	3(1x)	84(1x)	58(1x)
Jeason	6-21			6-29	6-2			29		-2	6-14	6-29	6-29
Career	6.0(6			7(2x)	7(1)			2x)		2x)	6(1x)	91(1x)	58(2x)
Career	6-21-			20-21	6-20-	21	6-29	<u>9-22</u>	5-1	9-22	<u>5-31-22</u>	7-4-22	6-29-23
		Scorele	ss Stre	eaks							Adv.		
Active										Str%	GB/FB	LD%	HR/FB
Longest	11.0) <u>5/23-</u>	6/2	61	<u>I, 4BE</u>	, 12	K		11	.0%	0.9	16.8%	0.1
					Qui	ck H	lit:						

Culck Hit: Uuck Hit: Third start of the season was in the back of a doubleheader against ALT on 6/20. Allowed a leadoff home run, but then retired every batter for the remainder, but Bowie lost 1-0. It was the first Complete Game One-Hitter for Bowie since 2009. If Sitch-most stirkeouts and innings across the Oriole's system in 2022, along with the third-most wins. Held opponents to a .183 average with runners in scoring position. // Threw four, one-hit, shutuon innings and picked up a save for Aberdeen in the South Atlantic League Division Series vs Brooklyn. (// Named South Atlantic League pitcher of the Week on May 15, after twirling six shutout innings with eight strikeouts against Hudson Valley. Part of a month where he pitched to a 1.64 EFA and held opponents to a .116 average. (Y Spent all three seasons in Aberdeen, but due to the reclassification of minor league baseball, advanced to High-A from Single-A short season in between 2019 and 2021. (Y Spent three seasons starting games for VCU. Was first-Leam all-conference as a senior, posting a 2.50 ERA through 20 starts and 86.1 innings. His 118 strikeouts in 2019 are fourth-most in program history.

OFRIEDY GOMEZ

R/R | 6'3 | 240 LBS | 7/6/1995

UFRIE	ν	901	VIE								MıL	B FA - 2022
	La	st Five G	ames	(^GS / '	GF)					Splits ()	Nith BO	N)
Date	Dec	IP(Pit)	R/ER	` H/H	RÍ	K/BB	IR/	S	Split	' BAÀ	HR	΄K/BΒ
6-9 @ ERI	Sv*	1.1(18)	0/0	0/0		1/0	2/0		Home	e .500	0	1
6-17 v RIC	ND	1.0(23)	0/0	2/0		1/1	0/0		Away	.148	1	3
6-20 @ ALT	Sv*	2.0(28)	0/0	2/0		2/1	0/0)	vLHĚ	.231	0	3 3 2
6-23 @ ALT	ND	2.2(46)	1/1	1/1		4/1	2/0		VRHF		1	2
6-25 @ ALT	ND*	0.1(7)	0/0	0/0)	1/1	1/0		RISP	.222	0	00
_						er Stat						
Yr	W-L	Sv/O/H	ERA	GP/S		IP	K/B		R/ER			HBP/WP
2013	3-0	0/0/1	2.35	10/0		23.0	17/1		13/6		1.26	6/6
2014	0-4	1/1/0	6.17	12/4		35.0	35/2		33/24		1.57	6/15
2015	0-4	2/2/0	3.04	14/11		50.1	42/1		22/17		1.21	11/9
2016	5-4	0/0/0	5.20	12/12		55.1	44/2		35/32		1.32	8/9
2017	7-12	1/4/0	5.18	28/22		137.1	108/		92/79			13/19
2018	6-10	1/1/0	3.40	27/22		135.0	104/		65/51			11/13
2019	7-11	0/1/0	4.33	28/22		129.0	119/		72/62			16/11
2021	5-3	2/3/2	5.01	31/5		50.1	59/3		28/28		1.31	8/11
2022	1-3	2/5/4	5.19	38/3		43.1	55/3		30/25		1.75	4/17
2023	0-0	3/3/1	3.60	11/0		15.0	14/1		8/6	11/2	1.73	2/1
Career	34-51	12/20/8	4.41	211/10		673.2	597/3	323	<u>398/33</u>	80 655/5	3 1.45	85/111
						lighs						
	IP			R	EF		HR		K	BB	Pit	Stk
Season	2.2(1	x) 2(3	x) -	4(1x)	4(1		(2x)		1x)	5(1x)	56(1x)	29(1x)
ocuson	6-2			6-2	6-2		5-23		23	6-2	6-2	6-23
Career	8.0(1			8(2x)	8(2	X) 2	2(6x)		(1x)	6(1x)	102(1x)	
Garcer	8-2-			3-8-17	8-8-	<u>17 7</u> -	-7-22	9-1	-16	<u>4-12-18</u>	8-2-19	6-9-19
		Scorele	ss Stre	eaks						Adv.		
Active									Str%	GB/FB	LD%	HR/FB
Longest	7.0)	6/7-6/2	23	5H	I, 2BB,	6K	10	.0%	1.5	17.9%	0.2
Arsen	al [.]											

Arsenal: Began season in Triple-A Norfolk. Did not make first appearance of the season until 5/20, due to an injured list stint that began on 3/31. Walked 5 batters on 6/2 against Gwinnett – the second-highest total of his 11-year professional career. // Signed by Baltimore as a minor league free agent in December of 2022. Elected free agency in November of 2022 after spending season in the Phillies organization. // Began 2022 with Double-A Reading, making his Philles' system debut on 5/10 against the Baysox. In total, pitched five innings across three appearances against Bowie that week, picking up the win on 5/15. Pitched to a 1.35 EFA across 20 innings (14 appearances) for Reading, before being promoted to Triple-A Lehigh Valley on 6/25. Posted an 8.49 EFR in 23.1 innings with Lehigh Valley to close the season. Returned to Tigres del Licey for a fourth campaign with the team in the Dominican Winter League (2021, 2019, 2018), tossing a scoreless 3.2 innings. Orginally signed with Philadelphia in April of 2022 as a minor league free agent after electing free agency from the White Sox organization in November of 2021. // Split 2021 season between Triple-A Charlotte (8.20 EFA in 18.2 innings) and Double-A Birmingham (3.13 EFA) in 3.1 innings 2019 between Triple-A Charlotte (8.40 EFA in 18.2 inning) signed built with the fare in the agent in Collowing his release from the Kanasa City Royals organization. // Spent serven seasons as a Royals farm hand, splitting 2019 between Double-A Northwest Arkanasa 2.40 EFA in 115.11P) and Tiple-A Omaha (6.75 EFA) in 3.11 innings infer promotion to Triple-A an 8/10. Threw 135 innings for Advanced-A Wilmington (3.40 EFA) in 2018, after 137.1 inning of Full-A Lexington (5.18 EFA) in 2017. Spent 2013-2016 in rookie-level Bul-with the first three seasons spent in the Dominican Summer League, before pitching for rookie-level Burlington in 2016. // Signed by the Royals as an international free agent out of the Dominican Republic in November of 2022.

PITCHING INFORMATION

NOLAN HOFFMAN

											LOLI (OLA)	
	La	ast Five G								Splits	(With BO	W)
Date	Dec	IP(Pit)	R/ER			/BB	IR/S		Split			K/BB
6-11 @ ERI	ND	0.2(12)	1/1	3/0		0/0	2/2		Hom			4.6
6-15 v RIC	ND	1.0(17)	2/1	3/0		0/0	0/0		Awa			5 9
6-18 v RIC	ND*	2.0(36)	1/1	2/0		2/0	0/0		VLH			9
6-23 @ ALT	ND	2.1(31)	1/1	3/0		1/0	1/0		vRHI			3.3
6-28 v SOM	ND	2.0(31)	0/0	1/0		3/1	0/0)	RISF	.39	1 1	4
					Career							
Yr	W-L	Sv/O/H	ERA	GP/S		IP	K/B		R/EF			
2018	2-3	4/5/3	2.16	21/0/1		25.0	23/		10/6			4/5
2019	0-1	4/4/0	1.08	9/0/7		8.1	7/4		2/1	4/0		0/0
2021	1-2	6/7/2	3.53	37/2/2		51.0	55/1		21/20			2/2
2022	2-2	0/2/1	3.62	20/0/		27.1	25/		15/1			3/1
2023	0-1	2/2/2	5.23	16/0/		20.2	19/-		14/12			2/3
Career	5-9	16/20/8	3.40	103/2/		32.1	129/	39	62/50) 120/	4 1.20	11/11
					High	hs						
	IP			R	ER		IR		<	BB	Pit	Stk
Season	2.1(1	1x) 4(1	x) ;	3(1x)	3(1x)		1x)		1x)	1(4x)	36(1x)	
0643011	6-2			4-21	4-21		-16		19	6-28	6-18	6-23
Career	3.0(1		x) (6(1x)	5(1x)		4x)	_5(2	2x)	2(7x)	41(1x)	29(1x)
Caroon	9-15-			9-7-22	9-8-21	4-1	<u>6-23</u>	5-1	9-23	9-16-22		8-17-21
		Scorele									Stats	
Active	2.0		6/28-		1H, 1	1BB, 3	3K		Str%	GB/FB	LD%	HR/FB
Longest 4.0 5/19-5/31									9.4% 2.1 20.6% 0.1			
Arsena	al:	4 S	4 Seam/88-90 Chan				-88 Slider/75-77 C				Cutte	er/83-85

Arsertain: 4 Seatrific6-90 Criangeroo-86 Sinter/13-77 Cutter/03-65 Assisted in the fifth inte-inning no-hitter inteam history on 5/19. Fired a perfect 6th and 7th innings, while striking out five batters. // Has missed 191 games between two seasons of injury. // Pitched for Scottadel in the 2022 Arizona Fall League. Allowed 5 ER in 12.1 IP. with 17 strikeouts compared to just 2 walks. // Missed 71 games on the Injured List stint that began on May 31st. Activated on 8/23, finishing the season with scoreless performances in 5 of his final 6 outings, despite allowing 6 runs (4 ER) in an inning to Rkitomod on 9/7. Did not throw more than 10 innings in a month (May) all season. 'I Selected as the first overall pick in the Minor League portion of the Rule 5 draft in December 2021. // In 2021, appeared in 13 games for High-A Everett, and 24 games for Low-A Modesto. // His 37 appearances were the sixth-most in the Seattle organization, while his 25 games finished were the most in the system. // Only made nine appearances in 2019 before being shut down at the end of April and requiring Tommy John surgery. // Initially drafted by Seattle in the 5th round of the 2018 draft out of Texas A&M. University. // Played two seasons at Hutchison Valley CC prior to transferring to Texas A&M.

CONNER LOEPRICH

R/R | 6'3" | 215 LBS | 9/13/1997 TRADE - 2020 (PIT)

R/R | 6'4" | 190 LBS | 8/9/1997

MILB RULE 5 DRAFT - 1ST ROUND 2021 (SEA)

CONT	IRADE - 2020 (P11)													
	La	st Five G	ames	(^GS /	*GF)				;	Splits (V	Vith BOV	N)		
Date	Dec	IP(Pit)	R/ER	` H/H	IR ´	K/BB	IR/S	S	Split	' BAÀ	HR	K/BB		
6-11 @ ERI	ND	1.1(36)	2/2	2/0)	1/1	0/0)	Home	.250	2	2.6		
6-17 v RIC	ND	1.2(30)	0/0	0/0)	2/2	0/0)	Away	.214	0	1.6		
6-20 @ ALT	W	2.2(20)	0/0	2/0)	0/0	2/0)	vLHÞ	.161	1	1.5		
6-23 @ ALT	W*	2.0(24)	0/0	1/0)	2/0	0/0)	vRHP	.271	1	3		
6-29 v SOM	ND*	0.2(19)	1/1	2/0)	1/0	0/0		RISP	.207	1	3		
					Caree		ts							
Yr	W-L	Sv/O/H	ERA	GP/S	S/F	IP	K/B	В	R/ER	H/HR	WHIP	HBP/WP		
2018	1-4	7/7/1	2.83	22/0	/16	28.2	31/1	14	12/9	18/1	1.12	1/2		
2019	5-4	1/2/6	3.94	33/8	3/7	96.0	95/2	25	51/42	112/6	1.43	5/10		
2021	2-5	0/0/0	5.63	14/1	2/1	56.0	57/1	16	35/35	61/11	1.38	1/9		
2022	3-1	6/6/4	4.50	32/3	/13	72.0	77/2	27	36/36	73/10	1.39	0/10		
2023	2-1	0/2/0	3.86	17/0		23.1	26/1		15/10	21/2	1.41	3/4		
Career	13-15	14/17/11	4.30	118/2	3/45	276.0	286/	94 1	49/132	285/30	1.37	10/35		
					Hi	ghs								
	IP			R	ER		HR	k		BB	Pit	Stk		
Season	2.2(1			4(1x)	4(1x		1(2x)	3(2	2x) 2	2(3x)	43(1x)	30(1x)		
Jeason	6-2			6-3	6-3		6-3	5-2		6-17	6-3	6-3		
Career	6.0(3			7(1x)	7(1x		3(1x)	10(4(1x)	91(1x)	62(1x)		
Career	8-27-			16-21	7-16-	<u>21 4</u>	-12-22	7-5	<u>-19 8</u> -		9-15-21	8-27-19		
		Scorele	ss Stre	eaks						Adv. S				
Active	6.1							SwS		B/FB	LD%	HR/FB		
Longest	23	3H, 2BB, 4K 1			10.	2%	0.8	20.0%	0.1					
4 Seam/s	92-95	Ch	ange/8	5-87	C	urve/	80	S	lider/80	-83	Cutte	r/87-90		
Lod the Review		a last soos	on while	ropking	Eth in t	ha Ori	aloo' avat	tom A	loo bod i	the 4th m	oot otrikor	outo and		

4 Seam/92-95 Change/85-87 Curve/80 Slider/80-83 Cutter/87-90 Left the Bayox in saves last season while ranking 5th in the Orioles' system. Also had the 4th-most strikeouts and innings in Bowle. // Second pitch thrown in his Double-A career was a sole HR. Leeprich would go on to allow a career-high three home runs to the Rumble Ponies in a 9-4 Bowle boses on 4/12. Pitched four: one-hit, shutout innings to text high three home runs to the Rumble Ponies in a 9-4 Bowle boses on 4/12. Pitched four: one-hit, shutout innings to text horough the save against harrisbourg on 6/7. After pitching to a 10.61 ERA in April and May, rebornded with in 171 ERA through the month of August. Pitched to 0.090 ERA in 201P during day games, as opposed to 85.88 ERA in 52.1P during night games. // In 2021, made 11 appearances for High-A Aberdeen, and three for FCL Orioles. // Made six appearances (four starts) with the Mesa Solar Sox in the Arizona Fall Leegue in 2021. 2-11.9.38 ERA/15. K / 18 B/ 19.11P.11P. Traded to Batilimore on September 20.200 from Pittsburgh in exchange for cash and International borus pool capacity. // Torn meniscus in his left knee kept him from making his start in 2021 until late June // Return to High-A after recovering from his torn meniscus was tough, allowed 17 earned runs over eight linnings, including five home runs. Allowed only 18 earned runs over his following 38 innigs to complete the season. // After initially being drafted as a relever, began the transition into more starting roles in May 2019. Made 33 appearances out of the bullpen before california // Part-time starter at Saint May's. made 11 starts in 38 career appearances. Played with 2021 NL Cy Young Award Winner Corbin Burnes during his frast in 38 care appearances. Played with 2021 NL Cy Young Award Winner Corbin Burnes during his frast mas ason a Saint Marys. **K**/R [6'z''] 175 LBS [1/7/r999

XAVIER MOORE

R/R | 6'2" | 175 LBS | 1/7/1999 TRADE - 2019 (TEX)

												2019(12)0
	La	st Five G	ames (^GS /	'GF)					Splits (\	Nith BOV	N)
Date	Dec	IP(Pit)	R/ER	H/H	R ′K/	BB	IR/S	3	Split		HR	K/BB
6-3 v HBG	ND*	2.0(42)	3/3	2/0) 3	/2	0/0		Home	e .256	1	2
6-6 @ ERI	ND	1.1(15)	0/0	0/0		/0	1/0		Away		1	1
6-11 @ ERI	ND	1.0(30)	0/0	0/0		/3	0/0		vLHĚ	.161 °	0	2.3
6-17 v RIC	ND	0.2(18)	2/2	1/1		/1	0/0		VRHF	.308	2	1.1
6-23 @ ALT	ND	2.1(57)	1/0	0/0		/6	0/0		RISF	.300	1	0.8
					Career S							
Yr	W-L	Sv/O/H	ERA	GP/S		Р	K/BE	3	R/EF	R H/HR	WHIP	HBP/WP
2017	0-0	2/2/0	3.60	12/0		5.0	17/8	3	8/6	15/0	1.53	2/3
2018	0-1	0/1/0	5.30	13/0			21/1	0	12/11	20/2	1.61	1/4
2019	2-1	0/0/0	5.59	9/4/	0 19	9.1	16/1	1	13/12	2 18/1	1.50	1/4
2021	2-4	0/0/3	5.97	21/3			50/2		29/25		1.38	4/5
2022	2-4	10/10/1	1.36	30/0/	26 33	3.0	58/1	5	11/5	18/1	1.00	2/8
2023	0-0	0/1/0	6.23	14/0			29/2		13/12		2.02	1/4
Career	6-10	12/14/4	4.53	99/7/			191/9	91	86/71	111/13	3 1.43	11/28
					High	s						
	IP			R	ER	HF		k		BB	Pit	Stk
Season	2.1(1			l(1x)	4(1x)	1(2		4(1		6(1x)	57(1x)	26(1x)
Ocason	6-2			4-18	4-18	6-1		6-2		6-23	6-23	4-11
Career	4.0(4			5(3x)	5(2x)	3(1		7(1		6(1x)	66(1x)	39(2x)
Carcer	5-20-			20-21	7-20-21	7-20	-21	5-14	1-21	6-23-23	5-26-21	5-26-21
		Scorele	ss Stre	aks						Adv.		
Active								SwS		GB/FB	LD%	HR/FB
Longest	5.1		5/2-			BB, 7ł			6%	1.1	15.6%	0.2
Arsen	al:	4 S	eam/9	3-95	Chang	e/80-8	33	S	lider/8	30-83		

 Ausernar:
 4 Seam/93-95
 Change/80-83
 Slider/80-83

 ERA and BAA was lowest, and 15.82 K/9 was highest through Orioles' system. among players with at least 30 innings in 2022, Had the second-most saves across the Orioles' system. // Was a part of a combined no-hitter with Daniel Lloyd and Peter Van Loon on 6/18/2022 where he contributed a scoreless inith inning. Did not allow an earned run in 6 of final 17 appearances (18.1 innings) in 2022, Alar Correct State Cor

HOUS	ТО	N RC)Tł	1				Di			•	3/9/1998 Aississippi)
	-	st Five G			*GF)						With BO	
Date	Dec	IP(Pit)	R/ER	H/H		(/BB	IR/	S	Spli			K/BB
6-1 v HBG	ND [^]	4.0(81)	2/2	4/0		4/2	0/0		Hom			1.7
6-7 @ ERI	W	3.0(63)	4/4	5/3		3/1	0/0		Awa			1.8
6-13 v RIC	W	3.0(66)	1/1	3/0		3/4	0/0		VLH			1.3
6-18 v RIC	ND	4.0(80)	4/4	6/0		4/2	0/0		vRH			2.2
6-24 @ ALT	Sv*	4.0(77)	0/0	3/0		4/2	0/0		RIS		3	2
					Career							
Yr	W-L	Sv/O/H	ERA	GP/S	S/F	IP	K/B	В	R/EF	R H/HF	WHIP	HBP/WP
2019	4-0	0/0/1	1.42	10/4	/0 3	31.2	39/1	3	5/5	19/1	1.01	0/0
2021	8-4	2/2/0	4.54	23/10	0/5 8	31.1	77/3	31	48/4	1 69/8	1.23	4/7
2022	10-5	0/0/0	4.49	26/1	6/1 1	00.1	108/	42	53/5	0 93/10	1.35	4/5
2023	2-2	2/2/1	5.85	13/4	/2 4	17.2	49/2	27	31/3	1 47/12	2 1.55	3/4
Career	24-11	4/4/2	4.38	72/34	4/8 2	61.0	273/1	113	137/1	27 228/3	1 1.31	11/16
					Hig	hs						
	IP	Н		R	ER		HR		K	BB	Pit	Stk
Season	4.0(9	x) 6(1	x) 4	4(4x)	4(4x)	3	(1x)	7	(1x)	4(1x)	81(1x)	47(1x)
Season	6-24	4´ 6 - 1	8	6-18	6-18	(ŝ-7	5	-26	6-13	6-1	6-1
Career	5.2(1	x) 7(2	x) (6(4x)	6(4x)	3	(1x)	8	(1x)	4(3x)	86(1x)	54(1x)
Career	5-11-	22 5-22	-22 6-	21-22	6-21-2	2 6-	7-2'3	6-1	5-22	6-13-23	5-17-22	5-17-22
		Scorele	ss Stre	eaks						Adv.		
Active									Str%	GB/FB	LD%	HR/FB
Longest								13	3.3%	1.0	13.2%	0.2
4 Seam/	90-93	Ch	ange/7	8-81	Curv	/e/70-	73	;	Slider/	80-82	Cutte	r/83-86

Control Top C

KADE STROWD

R/R | 6'2" | 200 LBS | 9/17/1997

NAVE	5 11							URAFT -	12TH KD 2	2019 (WES	T VIRGINIA)
	Las	t Five G	iames (^GS / *	GF)				Splits (With BOV	V)
Date	Dec	IP(Pit)	R/ER	H/HF	R ′K∕E	3B IF	s/s	Spli	t BAÀ	HR	K/BB
6-4 v HBG		1.1(27)	3/3	2/0	1/	1 0	/0	Hom	e .319	2	1.2
6-9 @ ERI	W	2.0(30)	0/0	2/0	2/	1 0	/0	Awa	y .188	1	1.2
6-13 v RIC		2.0(39)	0/0	1/0	4/	2 0	/0	VLH	Р289	2	0.9
6-17 v RIC		1.0(10)	0/0	0/0	0/	0 0	/0	VRH			1.8
6-22 @ ALT	Sv*	2.0(32)	2/0	2/0	3/	0 0	/0	RISI	P .220	1	1.8
					Career S	Stats					
Yr	W-L	Sv/O/H	ERA	GP/S			BB	R/E	R H/HF	WHIP	HBP/WP
2019	2-0	3/3/1	0.00	13/1/	11 17	.0 19	9/7	1/0	11/0	1.06	0/3
2021	0-3	1/3/4	8.05	21/1/	4 38	.0 45	/15	34/3	4 47/6	1.63	2/6
2022	2-1	1/1/2	1.06	13/1/	7 17	.0 24	1/6	6/2	10/2	0.94	1/1
2023	3-1	1/1/2	6.38	16/0/	5 24	.0 23	/19	25/1	7 24/3	1.79	1/1
Career	7-5	6/8/9	4.97	63/3/2	27 96	.0 11'	/47	66/5	3 92/11	1.45	4/11
					Highs	5					
	IP	H		R	ER	HR		K	BB	Pit	Stk
Season	3.0(1)	() 5(1)	x) 5	5(2x)	5(2x)	1(3x)	4	(2x)	2(5x)	42(1x)	25(1x)
Season	4-18			5-18	5-18	5-25		5-13	6-13	5-6	5-25
Career	3.0(3)	k) 8(1)	x) 6	6(1x)	6(1x)	2(1x)	5	(1x)	3(3x)	57(1x)	41(1x)
Career	4-18-2	23 7-16	-21 7-	16-21	7-16-21	5-18-2	7-1	16-21	4-15-22	7-16-21	7-16-21
		Scorele	ss Stre	aks						Stats	
Active								vStr%	GB/FB	LD%	HR/FB
Longest	5.0		6/9-6/1	7	3H, 3E	3B, 6K	9	.2%	2.2	15.6%	0.2
Arsena	al:		4 Sear	n	Cha	ange		Cu	ve	SI	ider

Arsenal: 4 Seam Change Curve Slider 2023 Spring Training NRI – Allowed an earmed run with four walks and two strikeouts in two-thirds of an inning against Detroit on 2/26. // Limited to 17 regular season innings in 2022 due to injury. Placed on the IL on 5/21 after eight innings and just one earmed run allowed to start the season for High-A Aberdeen. Sent on a rehab assignment on 8/12 to the FCL Oncides, before being sent back to Aberdeen four days later. Pitched 11 innings to close out the season for the IronBirds, including four innings of postseason action, which ended with him allowing three earmed runs in the seventh inning of game three in the South Atlantic League Championship Series – a game the IronBirds would lose 4-0. // Saw 2021 season end in late August, also due to injury in Aberdeen. His ERA and BAA were both a team worst for any pitcher with at least 20 innings. // Pitched for the IronBirds in 2019 as the A-SS affiliate for the Oricles in 2019. // Played three seasons for West Virginia – two as a full-time starter. His 36 career starts are eighth in school history.

BATTING INFORMATION

QUALIFIED BATTING LEADERS

Player	AVG	Player	HR	Player	RBI	Player	SB	Player	OPS
Cesar Prieto	.364	Coby Mayo	14	Coby Mayo	39 32	Billy Čook	13	Coby Mayo	1.020
Heston Kjerstad	.310	Heston Kjerstad	11	Billy Cook	32	Donta' Williams	10	Heston Kjerstad	.959
Coby Mayo	.307	Billy Cook	8	John Rhodes	30	John Rhodes	6	Cesar Prieto	.882
Billy Cook	.257	Zach Watson	8	Cesar Prieto	29	Zach Watson	6	John Rhodes	.778
John Rhodes	.256	TT Bowens	5	Zach Watson	29	Cesar Prieto	5	Billy Cook	.749
Player	2B	Player	3B	Player	XBH	Player	K	Player	BB
Coby Mayo	26	Heston Kjerstad	3	Coby Mayo	42	Coby Mayo	74	Coby Mayo	45
John Rhodes	14	John Rhodes	3	Heston Kjerstad	24	John Rhodes	66	Donta' Williams	28
Billy Cook	12	Coby Mayo	2	Billy Cook	21	Billy Cook	60	John Rhodes	27
Cesar Prieto	12	Billy Cook	1	John Rhodes	21	Anthony Servideo	60	Billy Cook	21
Heston Kjerstad	10	Cesar Prieto	1	Cesar Prieto	17	Donta ^r Williams	58	TT Bowens	18

BATTERS THIS SE	RIE	s				Last	Series if (Opener
Player	GP	H-AB	HR	RBI	R	K/BB	SB-CS	LOB
TT Bowens	2	0-7	0	0	0	4/1	0-0	7
Billy Cook	2	1-8	0	0	0	0/1	0-0	7
Greg Cullen	2	4-8	0	0	1	1/1	0-0	3
Jud Fabian	2	2-9	0	0	0	6/1	0-0	6
Coby Mayo	2	1-8	0	0	0	2/1	1-0	3
Ramon Rodriguez	1	1-3	1	1	1	0/1	0-0	0
Joseph Rosa	2	0-7	0	0	0	2/1	0-0	5
Anthony Servideo	2	3-7	1	2	2	3/1	0-0	2
Tim Śusnara	1	2-4	0	1	0	0/0	0-0	1
Zach Watson	1	0-0	0	0	0	0/0	0-0	0

GAMES BY LINEUP POSITION (OPS)

MULTI-HIT G MULTI-RBI G HOME RUN TRACKER

Player	1st	2nd	3rd	4th	5th	6th	7th	8th	9th	2	3	4+ Tot	2	3	4+	Tot	Solo	2R	3R	GS	Tot	GA Ti	e Last
Isaac Bellony						2 (.661)	1 (1.000)			2		2				0					0		
TT Bowens				4 (.535)	7 (.579)	9 (.606)	12 (1.028)	2 (.900)	1 (.000)	5	2	7	2	2		4	3	1	1		5	1	6/22 @ ALT
Billy Cook	6 (.507)			9 (.899)	9 (.725)	13 (.879)	15 (.704)	6 (.890)	4 (.321)	12	2	14	5	4		9	1	6	1		8	3 1	6/22 @ ALT
Greg Cullen			1 (1.000)		1 (1.417)					2		2				0					0		
Jud Fabian	4 (.852)	1 (.650)	3 (.773)								1	1	1			1	3				3		6/24 @ ALT
Randy Florentino					1 (.000)	1 (1.000)	2 (.167)	6 (.581)	14 (.205)		1	1				0					0		
Shayne Fontana			2 (.500)	5 (1.017)	11 (.714)		2 (.873)	2 (1.167)		7		7		3		3	1	1			2	1	6/10 @ ER
Maverick Handley						2 (.425)	1 (1.666)		1 (1.250)	1		1	1			1		1			1	1	6/6 @ ERI
Hudson Haskin			3 (.398)	2 (1.223)						1	1	2	1			1					0		
Heston Kjerstad	22 (.853)	17 (1.116)	7 (.922)							12	4	16	3	1		4	11				11	4 1	6/2 v HBG
Mark Kolozsvary			1 (.750)	1 (.500)	3 (.705)							0	1			1		1			1	1	5/16 v ALT
Gilbert Lara					1 (1.750)	1 (.000)	4 (.867)	2 (.250)	8 (.452)	4	1	5	2	1		3			1		1	1	5/7 v ERI
Coby Mayo	2 (.543)	52 (1.072)	14 (.952)	1 (.200)						16	8	24	6	3	1	10	9	5			14	8	6/24 @ ALT
Connor Pavolony								4 (.250)	1 (.000)			0				0					0		
Erison Placencia								1 (.500)	1 (.333)			0				0					0		
Cesar Prieto	16 (.781)	2 (.429)	28 (.952)	11 (.899)				1 (1.000)		12	9	2 23	2	2	2	6	2	1		1	4	2	5/18 v ALT
John Rhodes			9 (.832)	23 (.872)	18 (.606)	3 (.899)				11	3	14	6	1		7	1	3			4	2 1	6/8 @ ERI
Ramon Rodriguez			1 (2.083)	1 (2.333)	3 (.091)		4 (.393)	7 (.850)	5 (.930)	2	1	3		1		1	1		1		2	1	6/29 v SON
Noelberth Romero				1 (.000)			3 (.350)	2 (.286)	14 (.439)	1		1				0	1				1		5/13 @ HBC
Joseph Rosa	15 (.602)		1 (.250)	1 (.200)	2 (1.700)				1 (2.000)	2	1	3	1	1		2	2	1			3	1	6/23 @ ALT
Anthony Servideo						1 (.000)	4 (.364)	16 (.950)	16 (.283)	6	2	8	2		1	3	1				1		6/29 v SON
Tim Susnara							1 (.000)	10 (.656)	10 (.654)	3		3	1			1	1				1		6/3 v HBG
Jacob Teter				1 (1.000)		3 (.666)	9 (.268)	9 (.531)	1 (.500)	3		3				0					0		
Zach Watson	5 (.768)		1 (.250)	10 (.696)	6 (.969)	11 (.536)	6 (.754)	3 (.250)	1 (1.250)	8		8	3	3	2	8	3	4		1	8	2	6/25 @ ALT
Donta' Williams	1 (.000)			3 (1.042)	10 (.647)	26 (.638)	8 (.856)	3 (.523)		4	2	6	2	3	1	6	2	1	1		4	1 1	6/29 v SON
Team Totals										114	38	2 154	39	25	7	71	42	25	5	2	74	27 6	

-DING STATICT

I	F						CF							RF			
Name John Rhodes Donta' Williams Zach Watson Billy Cook Shayne Fontana Heston Kjerstad Jud Fabian Isaac Bellony Noelberth Romero TT Bowens Hudson Haskin	G GS / 26 26 26 4 13 12 0 10 9 0 8 7 7 3 3 0 2 2 2 1 1 0 1 1 0	1 0 0 0 0 0 0 1 0 1 0 0 0 0 0 0 0 0 0 0 0 0 0	Fid% 976 1.000 1.000 1.000 933 .857 1.000 1.000 1.000 1.000		Donta Zach Bill Jud Shayr	Name a' Williams a Watson ly Cook I Fabian le Fontana on Haskin	G GS 31 30 22 21 12 12 5 5 2 2 1 1	0 2 1 1 1 0 1 0 0 0	Fld% .971 .983 1.000 1.000 1.000 1.000			J He Z Hu Do Sh	Name Billy Cook ohn Rhodes ston Kjerstad ach Watson Idson Haskin onta' Williams ayne Fontana TT Bowens	G 26 19 17 5 2 1 1 1	26 18 17 5	4 : 0 0 0 0 0 0 0 0	E Fld% 3 .939 0 1.000 0 1.000 0 1.000 0 .000 0 1.000 0 1.000 0 1.000
			Name Anthony Serv Cesar Prie Gilbert Lar Joseph Ros Noelberth Ror	o 18 18 a 16 16 a 10 10	10 5 3 3 9 4	Fld% .937 .950 .938 1.000 .000		Ces Noelbe Bil Antho Jose	Name sar Prieto erth Romen ly Cook ny Servideo eph Rosa	23 5 18 14	10 7 7 4	3 .973 5 .909 3 .948 1 .972 2 .920					
3	зB							Gre	g Cullen	1	1 0	0 1.000		1B			
Name Coby Mayo Cesar Prieto Greg Cullen Joseph Rosa Noelberth Romero	13 12 1 1 1 1	P E 7 12 1 0 0 0 1 0 0 0	Fld% .906 1.000 1.000 1.000 1.000				C					He	Name IT Bowens Jacob Teter ston Kjerstad ayne Fontana Coby Mayo		19 15 6	7 2 13 ⁻ 12 4 5 (E Fld% 2 .987 1 .993 4 .965 0 1.000 0 1.000
				Name Randy Floren Tim Susnar Ramon Rodrig Connor Pavol Mark Kolozsv Maverick Han	a 2 [.] Juez 20 ony 5 ary 4	3 20 32 1 20 20 0 19 22 5 3 4 4	CS SB% 3 .914 0 1.000 3 .880 3 .500 1 .800 2 .000	PB E 3 4 3 1 1 1 1 0 0 0 0 0	Fld% .982 .995 .995 1.000 1.000 1.000	ERA 5.68 3.67 4.38 2.51 2.78 3.60	CI 0 0 0 0 0						

BATTING INFORMATION

TT BO	WEI	NS				NDFA -	R/R 6' 2020 (Cent	4" 235 L RAL CONN		
		Last Five (Games				Sp	lits (With	BOW	0
Date	H-A	B RBI	HR	Κ	BB	SB	Split	AÙG	HR	K/BB
6-23 @ AL	T 1-4	4 0	0	2	1	0	Home	.242	2	3
6-24 @ AL	T 1-{		0	0	0	0	Away	.217	3	1.7
6-25 @ AL	T 2-{	5 2	0	0	0	0	VLHÝ	.139	1	3
6-28 v SOM	/ 0-3	3 0	0	3	1	0	VRHP	.267	4	1.9
6-29 v SOM	Λ 0-4	4 0	0	1	0	0	RISP	.146	1	5
			(Caree	r Stats					
Yr	G	AVG	HR	RBI	OPS	5 2B	R	K	BB	SB
2021	93	.244	18	55	.781	1 17	61	114	34	4
2022	10	6 .248	7	45	.768	3 20	51	126	66	3
2023	40	.225	6	16	.731	18	22	46	18	0
Career	23	9.243	31	116	.768	3 45	134	286	118	7
			Highs					Ad	v. Sta	ts
	н	RBI	HR		K	BB	SB	Pull%	4	2.7%
Season	3(2x)	3(3x)	1(6x)	3((3x)	2(2x)	0(40x)	Oppo%	5 2	29.2%
Season	5-23	6-22	6-22		-28	6-6	6-29	SwStr%		7.2%
Career	4(2x)	4(1x)	1(31x)	4((3x)	3(3x)	2(1x)	GB/FB		1
Career	4-8-22	6-25-21	6-22-23	5-1	9-22	7-24-22	8-à-21	Pit/PA		3.8
Streaks		Hitt	ing					-Base		
Active	-2	6/28-	Ŭ ()-7		-1	6/29-		0-4	
Longoot	+6	5/16-5/23	11	1-21		+8	5/16-5/25		12-28	
Longest	-3	6/20-6/22	()-9		-2	6/20-6/21		0-7	
				Quic	k Hit:					

Began the season on the Bowie Injured List, and made his season debut with High-A Aberdeen on a rehab assignment, going 3-for-16 at the plate with a home run and three RBI. // Entered 2023 with a career .325 average against left-handed pitching, // Had the third-most triples and fourth-most strikeouts across the Orioles system in 2022. // Went 4-for-8 with a home run and four runs batted in last postseason after winning the first-half tille with High-A Aberdeen. // Began 2021 season in Single-A Delmarva, where he slashed 237/ .320. 466 in 64 games, with 13 home runs and 46 runs batted in. Made debut for Aberdeen on August 7, before returning to Delmarva for a week, then joining Aberdeen for the remainder of the season on August 7, before returning to Delmarva for a week, then joining Aberdeen for the remainder of the season on August 7. Signed for Orioles as an undrafted free agent after the shortened draft in 2020. // Worked out with current Orioles hitting coach rays rUler in months leading up to his draft selection. //Played collegiately at Central Connecticut State, where he was part of two conference championship teams, coming back from ACL tears in both legs / Namet dop por prospect in the New England Collegiate Basebal League in 2019, where he set a league record with 53 runs batted in, and led the league with 16 home runs.

BILLY	COO	K								1/7/1999
DILLI	LUU	'n					DRAFT - 10	TH RD 20.	21 (PEP	PERDINE)
		Last Five (Sp	lits (With	n BOW	/)
Date	H-A		HR	K	BB		Split	AVG	HR	K/BB
6-22 @ AL			1	0	1	0	Home	.250	6	2.5
6-23 @ AL			0	1	1	1	Away	.263	2	3.2
6-25 @ AL	T 3-	5 0	0	1	0	0	VLHP	.224	2	2.4
6-28 v SOM			0	0	0	0	VRHP	.268	6	3.0
6-29 v SOM	-0 N	4 0	0	0	1	0	RISP	.282	5	2.7
				Caree	r Stats	\$				
Yr	G		HR	RBI	OP		R	K	BB	SB
2021	29		6	29	.81		20	41	9	10
2022	11		15	65	.72		49	139	34	25
2023	63	.257	8	32	.749	9 12	32	60	21	13
Career	20	4 .239	29	126	.74	4 41	101	240	64	48
			Highs					Ac	dv. Sta	ts
	Н	RBI	HR		K	BB	SB	Pull%	3	38.0%
Season	3(2x)	3(3x)	1(8x)	30	(4x)	2(1x)	2(1x)	Oppo%	6 3	30.7%
Season	6-25	Ś-7´	6-22	6	-11	5-17	6-15	SwStr		2.1%
Career	4(1x)	9(1x)	3(1x)	4((6x)	2(7x)	2(6x)	GB/FE	3	0.6
Career	9-4-21	9-4-21	9-4-21	5-2	21-22	5-17-23	6-15-23	Pit/PA	1	3.8
Streaks		Hitt	ing				On	-Base		
Active	-1	6/29-		0-4		+10	6/17-		15-41	
Longoot	+9	6/17-6/28	1	5-37		+10	6/17-		15-41	
Longest	-5	4/15-4/20	()-16		-3	4/23-4/25		0-12	
				Quic	k Hit:					

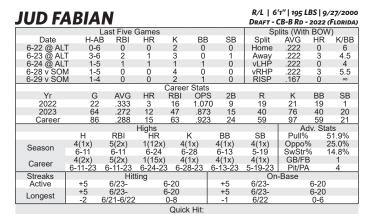
UIICK HII: Finished with the second-most triples, fourth-most stolen bases, and sixth most strikeouts across the Orioles' system in 2022. Also finished with the seventh-most extra-base hits, eighth-most home runs and RBI, and ninth-most doubles, all with the seventh-most games played across the system. // Had best month of the season in August, where he hit. 305 with five home runs, 21 RBI, seven stolen bases, and a .977 OPS. // Hit.263 (5-for-19) with a double, four RBI and three stolen bases in postseason action with High-A Aberdeen. // Began 2021 season with seven games in the Florida Complex League before being promoted to Single-A Delmarva on August 17. Batted .258 for the Shorebirds across 22 games with six home runs, 25 RBI and seven steals. Had a historic three home run, nine RBI performance, which included two grand slams, for the Shorebirds on September 4, 2021, against the Carolina Mudcats. // Regular starter all four years at Pepperdine, where he finished ninth in program history with 26 home runs, including a conference-leading 17 as a senior in 2021. Had a three-home run performance on May 22 against BYU.

L/R | 5'10" | 100 LBS | 11/12/1006

CDEC	сіні	EN					L/K 5 1			
GREG	LULL	EN						Tr/	ADE - 20	20 (ATL)
		ast Five					Sp	lits (Witl	h BOW	
Date	H-AE		HR	K	BB	SB	Split	AVG	HR	K/BB
6-23 v AUC		0	0	1	0	0	Home	.500	0	1
6-24 v AUC		0	0	0	2	0	VLHP	.500	0	0
6-25 v AUC		1	0	0	1	0	VRHP	.500	0	00
6-28 v SON		0	0	1	1	0	RISP	.000	0	0
6-29 v SON	/ 2-5	0	0	0	0	0				
	-				r Stats		_			
Yr	G	AVG	HR	RBI	OPS		R	K	BB	SB
2018	55	.280	2	33	.769		30	29	29	0
2019	130	.270	9	58	.794		80	100	71	2
2021	38	.259	3	10	.827		19	30	31	0
2022	74	.272	7	25	.824		37	52	42	1
2023	21	.283	1	5	.817		.7	10	14	2
Career	318	.272	22	131	.800	51	173	221	187	5
			Highs						dv. Sta	
	Н	RBI	HR		K	BB	SB	Pull%		2.2%
Season	2(4x)	2(1x)	1(1x)		(2x)	2(4x)	1(2x)	Oppo		6.7%
0000011	6-29	4-15	4-9		-16	6-24	4-22	SwStr		6.5%
Career	4(4x)	_4(1x)	_2(1x)		(1x)	3(4x)	1(5x)	GB/FI		2.7
-	8-23-19	7-14-18	7-31-2	2 6-	2-19	5-4-22	4-22-23	Pit/P/	<u>۲</u>	3.7
Streaks		Hit	ting	1.0		. 0		-Base	4.0	
Active	+2	6/28-		4-8		+2	6/28-		4-8	
Longest										

Quick Hit:

Quick Hit: Began season with Triple-A Norfolk, going 6-for-29 with a home run and two stolen bases in 10 games before hitting the injured list on 4/24. Rehabbed four games with the FCL Orioles and five games with Single-A Delmarva prior to joining Bowie. // Began 2022 season on injured list, seeing his first action of the season on 4/19 with Single-A Delmarva. Bounced between Bowie and Norfolk for most of 2022 season on hitting. 236 with five home runs and 15 RBI in 36 Double-A contests, while hitting. 317 with two home runs and seven RBI in 28 Triple-A contests. // Missed significant time in 2021 due to injury, including all of May and, later, all of August. // Played 15 games in the Arizona Fall League with the Mesa Solar Sox, hitting. 279 with three home runs and 14 RBI, as well as a. 335 OPS. // In Ital, played just 24 games with Bowie, 10 with Delmarva, and four games on a rehab trip to the Complex League. // Was named one of the two PTBNL from the Atlanta Braves in November of 2020 in exchange for LHP Tommy Milone. Full trade: Atlanta eraves Organization All-Star by MiLB.com, in 2018 and 2019. // Initially drafted by Atlanta in the 15th round of the 2018 draft out of Niagara, where he led the nation in hitting and on-base percentage as a junior in 2018.



Quick Hit: Quick Hit: No. 15 Orioles prospect at the time of his promotion, per MLB Pipeline. // 19 stolen bases are second-most in Orioles' system, but six caught attempts are third-most in the system. South Atlantic League Player of the Week (0/6-0/11) when he went 11-10-19 (.579) with three home nums and 11 RBI in a series against Asheville. 43 RBI with Aberdeen were fourth-most in the South Atlantic League. // Progressed through system quickly in 2022, beginning with four games for Hc2 Lorioles, before being called up to Single-A Definarva lust wo weeks later on 8/16. Featured in 10 games for the SLOPENICA, before promotion to High-A Aberdeen on 8/30. Finished season featuring in 14 games for the IronBirds', including six postseasor contests, where he went 7-10-21 with two home runs and a double. // Played four seasons for the University of Florida, where he finished his career with the third-most home runs (65) and fifth-most walks (143) in school history. Onginally was drafted 40th overall by the Boston Red Sox in 2021 but returned to Florida for his final season after failing to agree with the clude and sing bound. Only All-American in 2021. // Was a switch-hitter until his sophomore year of high school.

R/R | 6'5" | 215 LBS | 12/10/2001 **COBY MAYO** DRAFT - 4TH RD 2020 (MARJORY STONEMAN DOUGLAS HS) Last Five Games Splits (With BOW) Split Home H-AR RBI HR 0 BB SB AVG .293 K/BB Date ĸ HR Date 6-23 @ ALT 6-24 @ ALT 6-25 @ ALT 6-28 v SOM 6-29 v SOM 0 2-5 2.1 1.2 10 3-4 Away vLHP .322 2.4 1.4 1.3 1-3 0 0 0 222 3 2 0-4 Õ VRHP 34 0 340 1-4 0 Career Stats G 53 104 AVG .319 .247 BB 29 40 RBI 41 2B 14 Vr HR OPS R K SB 9 19 40 11 202[,] .98 20 2022 69 .782 72 42 114 52 26 2023 69 307 14 39 1 0 2 0 74 45 .281 42 149 60 160 11/ 18 Career 226 .900 228 Highs Adv. Stats Pull% 47.7% н RB HR BB SB 3(4x) 6-24 3(12x) 6-24-23 4(1x) 5-24 6(1x) 9-15-22 1(14x) 6-24 3(5x) 6-8 4(2x) 9-8-22 2(10x) 6-25 1(2x) 6-29 2(2x) 8-6-21 Oppo% 27.0% 10.2% 0.9 4.2 Season SwStr% GB/FB 2(3x) 5-19-22 3(2x) 9-11-22 Career Pit/PA Streaks On Hitting 1-4 40-123 9,<u>2K</u> +1 6/29-+33 5/13-6/20 -2 4/11-4/12 6/29-6/11-6/20 Active +1 +9 13-31 Longest 4/11-4/13 0-14. 3K Quick Hit:

Quick Hit: S for 18 with 3 doubles for the Orioles in 2023 Spring Training, including multiple balls with an exit velo above 109 mph — one of only two Orioles to do so on record this spring, // Enters 2023 season as the f ofth overall Orioles. The one of only two Orioles to do so on record this spring, // Enters 2023 season as the foll overall Orioles. The one of only two Orioles to do so on record this spring, // Enters 2023 season as the foll overall Orioles. The one of the orioles of the orioles of the original original of the original of the original of the original of the original origina

RAMON RODRIGUEZ

R/R | 6'0" | 210 LBS | 10/30/1998 MILR FA - 2021

NAIIO			001						MILB	FA - 2021
	L	ast Five	Games				Sp	lits (With	n BOW	/)
Date	H-AE		HR	K	BB	SB	Split	AVG	HR	′ K/BB
6-18 v RIC		3	1	0	1	0	Home	.273	2	0.5
6-22 @ NA		0	0	0	0	0	Away	.176	0	0
6-24 @ NA	S 2-5	0	0	0	0	0	VLHP	.381	0	0.2
6-25 @ NA		0	0	0	0	0	VRHP	.175	2	0.7
6-29 v SON	/ 1-3	1	1	0	1	0	RISP	.154	1	0.2
					r Stats					
Yr	G	AVG	HR	RBI	OPS		R	K	BB	SB
2016	1	.000	0	0	.000		0	0	0	0
2017	32	.315	2	24	.837		17	17	10	0
2018	70	.230	1	26	.582	2 9	22	30	22	0
2019	36	.283	3	16	.791		11	25	12	0
2021	54	.253	5	29	.688	8 10	20	39	13	0
2022	63	.272	3	27	.676		26	27	15	7
2023	29	.272	2	8	.758		11	8	12	1
Career	285	.264	16	130	.696	6 47	107	146	84	8
			Highs					A	dv. Sta	
	Н	RBI	HR		K	BB	SB	Pull%		31.7%
Season	3(2x)	3(1x)	1(2x)		(1x)	2(2x)	1(1x)	Oppo		11.5%
Season	6-25	6-18	6-29		-14	4-16	4-25	SwStr		6.5%
Career	4(1x)	4(3x)	2(1x)		(2x)	3(2x)	2(1x)	GB/FI		1.4
-	7-2-18	7-9-22	7-24-21	<u> 9-</u>	3-21	7-26-18	5-10-22	Pit/P/	<u>۸</u>	3.5
Streaks			ting					-Base		
Active	+2	6/18-		2-7		+2	6/18-		2-7	
Longest	+2	6/18-		2-7		+4	4/25-5/3		4-10	
Longest	-3	4/14-4/16		0-7		-2	6/14-6/16		0-5	
				Quic	k Hit:					

Curick Hit: Stats overall for the Baysox: 5-for-24, 3 doubles, RBI // 2023 Spring Training NRI – 1-for-3 at the plate in Grapefruit League action. // Participated in the Puerto Rican Winter League for the second straight season in 2022-23. Hit J48 in 26 games en route to a league championship with Indios de Mayaguez. // Had a brief stint in Triple-A Norfolk in the beginning of September, going 10-for-17 with a home run and 6 RBI in five games, but ended 2022 with a two-game came on Bowie, where he hit a pair of doubles in seven at-bats. Began the season with High-A Aberdeen, slashing .257/.320/.361 in 31 games, hitting one home run and collegate the season with Jugh-Aberdeen, slashing .257/.320/.361 in 31 games, hitting one home run and collegate the season with Jugh-Aberdeen, slashing .257/.320/.361 in 31 games, hitting one home run and collegate the season with Angeles Dodgers in the 30th round of the 2016 draft from the Mether Rice Baseball Academy, the same academy as Carlos Correa. // Has not played in more than 70 games in a single season in his career.

BATTING INFORMATION

JOSEPH ROSA

		Last Five 0						lits (Witl		()				
Date	H-AE		HR	K	BB		Split	AVG	HR	K/BB				
6-23 @ AL	Г 2-3		1	0	2	0	Home	.077	0	3.6				
6-24 @ ALT	Г 1-3		0	1	2	0	Away	.292	3	2				
6-25 @ ALT			0	3	0	0	VLHP	.111	0	5				
6-28 v SON			0	2	0	0	VRHP	.277	3	1.8				
6-29 v SON	Λ 0-4	0	0	0	1	0	RISP	.182	0	0.6				
					r Stats									
Yr	G	AVG	HR	RBI	OPS		R	K	BB	SB				
2015	69	.310	0	20	.789		63	36	29	21				
2016	47	.305	2	24	.789		19	31	9	12				
2017	54	.276	6	28	.835		35	49	27	7				
2018	114		6	22	.584		61	117	46	20				
2019	118		4	47	.752		60	98	50	7				
2021	90	.253	9	43	.770		51	86	38	22				
2023	32	.269	3	13	.753		18	39	13	1				
Career	524	.265	30	197	.735	5 93	307	456	212	90				
			Highs						dv. Sta					
	Н	RBI	HR		K	BB	SB	Pull%		5.7%				
Season	3(2x)	3(1x)	2(1x)	3(3x)	2(3x)	1(1x)	Oppo		7.7%				
Jeason	6-8	6-8	6-8		-25	6-24	6-1	SwStr		0.6%				
Career	4(1x)	4(1x)	2(1x)		1x)	3(5x)	4(1x)	GB/FI		1				
Caleel	7-15-16	8-13-16	6-8-23	6-1	5-18	7-11-21	7-4-15	Pit/P/	4	4.2				
Streaks		Hitt	ing					-Base						
Active	-2	6/28-		0-7		+5	6/23-		4-16					
Longest	+6	6/6-6/11		-27		+7	6/6-6/13		9-31					
Longest	-4	6/13-6/16	0)-14		-3	6/14-6/16		0-10					
				<u> </u>										

Quick Hit:

S/R | 5'10" | 165 LBS | 3/6/1997

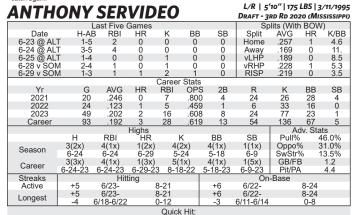
MILB FREE AGENT - 2023

 Quick Hit:

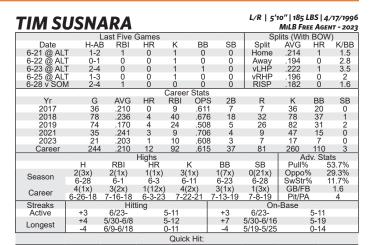
 Began 2023 season in Triple-A Norfolk, where he had six multi-hit games in his first 12 contests, including six doubles. If Signed by the Drioles on 5/24, after playing for two separate sides in the independent Mexican League (Olmecas de Tabasco and Mariachis de Guadalara) htrough April and Mary, Hit a combined 269 with a pair of home runs in 23 Mexican League contests. // Played for Leones del Escogido in 2022-23 Dominican Winter League, atongside current Delmarva Shorebirds skipper Felipe Rojas, // who was on the coaching staff. Hit. 1771 in this 30k in 123 Mexican 2021 Seasons and Seasons 21 home truns and 02 RBI. If Spent 2015-2021 seasons as a member of the Seattle Mariners organization. Spent majority of 2021 with High-A Everett, htting .254 in 88 games with 20 doubles and 22 stolen bases, before Inishing final five games of the season with Tiple-A Tacoma and electing free agency. // Spit 2019 seasons between Full-A West Virginia (.268 average in 80 games with 15 doubles) and Advanced-A Modesto (.277 average in 38 games). Whore Holes Links, and Tiple-A Everett (.269 average in 44 games, but also appeared at the Full-A. Double-A, and Triple-A Hevels. // Hit. 306 in 43 games for the A2L Mariners in 2016 with 12 Stolen bases. // Hit 310 in 69 games for the Dominican Summer League Mariners in 2015. // Initially signed by Seattle in July of 2014 as an international free agen out of the Dominican Republic at age 16. // Was born in New York City but grew up in the Dominican Republic at the fair 1. // Sould -A. // Sould -A.

0			gron up		5 011111100	annitopuon		0" 200 L	DCIO	
JOHN	DHN	DEC						•		
JUIN	NIIU	DLJ						3RD RD 20		
		Last Five C	Games				Sp	lits (With	BOW)
Date	H-A	B RBI	HR	K	BB	SB	Split	AVG	HR	K/BB
6-20 @ AL	Г 0-4	0	0	0	1	0	Home	.278	1	2.6
6-21 @ ALT		0	0	1	1	0	Away	.235	3	2.2
6-22 @ ALT	Г 2-5	1	0	1	0	0	VLHP	.273	2	2.3
6-23 @ ALT			0	2	0	0	VRHP	.250	2	2.5
6-25 @ ALT	Г 2-3	0	0	1	1	0	RISP	.281	0	1.0
			(Caree	r Stats					
Yr	G	AVG	HR	RBI	OPS	S 2B	R	K	BB	SB
2021	29	.259	2	23	.702	2 4	23	19	12	6
2022	83		5	44	.737	' 18	55	72	47	16
2023	53		4	30	.778		33	66	27	6
Career	165	5 .247	11	97	.744	36	111	157	86	28
			Highs					Ad	v. Sta	ts
	н	RBI	ЪНR		K	BB	SB	Pull%	4	7.7%
Season	3(3x)	3(1x)	1(4x)	4	(1x)	2(2x)	2(1x)	Oppo%	5 2	8.9%
Jeason	6-10	4-14	6-8		-21	5-26	6-11	SwStr%		3.2%
Career	4(1x)	5(1x)	1(11x)		(1x)	3(1x)	2(6x)	GB/FB		1
Career	7-31-22	8-19-21	6-8-23	4-2	21-23	5-13-22	6-11-23	Pit/PA		4
Streaks		Hitt	ing					-Base		
Active	+3	6/22-	5	i-14		+9	6/16-		10-35	
Longest	+6	5/18-5/24		-23		+29	4/27-6/13		0-105	
Longest	-4	4/19-4/23	C)-15		-3	4/20-		0-12	
				Quic	k Hit:					

Quick Hit: Hit the Injured List over the first half of May after falling a ball off of his thigh. // Ranked as the No. 21 overall prospect in the Orioles' system entering the 2023 season, per MLB Pipeline. // Went 17-for-90 (189) with 9 RBI tor the Baysox in 25 games to close last season. First Double-A hit was an RBI triple. // Promoted from High-A Aberdeen haed of August after slashing. 259/389/428 in 58 games, hitting five homer uns, 35 RBI, and going 16-for-16 in stolen base attempts. // Roommates with Colton Cowser at High-A Aberdeen, nevealed to Orioles reporters that Cowser was taking up the entire kitchen table while constructing a Lego Millenium Flacton from Star Wars. // Spent two seasons at the University of Kentucky, and slashed. 294/4177.548 in 69 games with 12 home runs and 55 RBI. // Was eligible for the draft after just two collegiate seasons when MLB moved the 2021 Draft from June to July, allowing his birthday to come before the 8/27 cutoff point. // National Co-Freshman of the Yeagain.



Began season in Single-A Delmarva. // Last season, was promoted to Delmarva on 6/21/22 but was placed on injured list after just nine Single-A games on 7/16 with a groin strain. Activated on 8/9 but spent remainder of season with FCL Croices. // Spent all of 2021 with Single-A Delmarva but was limited to 20 games after being placed on the 7-day injured list on 6/5 and transferred to the 60-day injured list on 7/28 after being placed on the 7-day injured list on 6/5 and transferred to the 60-day injured list on 7/28 after aving sports hernia surgery - ending his season. // Drafted by the Orioles out of 00e Miss, where he was two-year collegiate teammates with Baysox pitcher Houston Roth. 2020 Second Team AlI-American after ranking top-10 nationally with 24 walks (2nd) and a. 575 on-base percentage (9th). 2018 SEC AlI-Freshman Team selection. // Played on 2019 Hyannis Harbor Hawks in the Cape Cod Collegiate Summer League with fellow Orioles prospect Jordan Westburg. // Grandfather, Curt Blefary, had 8-year NLB career that included a 1965 AL Rookie of the Year award and 1966 World Series championship with the Baltimore Orioles.



First game caught in Orioles organization (and first game caught since 2021) was Bowie's 12th no-hitter. // Had not played in MiLB since a stint with the Cubs organization, when he was signed in June of 2021 as a minor league free agent and finished out the season at Double-A Tennessee. Committed three errors and allowed five passed balls in 30 games, while catching 11 of 42 attempted steals against him. // Prior to signing with Chicago, spent three seasons with the Diamondbacks organization from 2017-2019. // Split time between Advanced-A Visalia and Full-A Kane County in 2019, hitting. 172 with four home runs and 20 RBI in 61 Advanced-A contests. // Spent all of 2018 with Full-A Kane County and 2017 with Short-A Hillsborr. // Originally drafted by Arzona in th 8th round of the 2017 draft out of Oregon. // Started the majority of his three seasons for the Ducks with a .248 career average with 25 doubles, seven home runs, and a .346 on-base percentage. // Was drafted in the 34th round of the 2014 draft by the San Francisco Giants, but elected to attend Oregon.

ZACH WATSON

R/R | 6'0" | 160 LBS | 6/25/1997 DRAFT - 3RD RD 2019 (LSU)

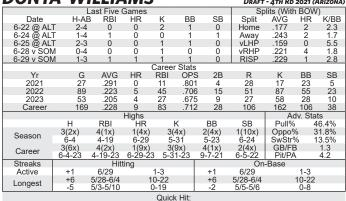
		Last Five C	Games				Sp	lits (With	BOW	/)			
Date	H-AI	B RBI	HR	K	BB		Split	AVG	HR	K/BB			
6-18 v RIC			0	3	0	0	Home	.192	3	3.2			
6-21 @ AL			0	0	0	0	Away	.238	5	5.2			
6-23 @ AL			0	1	0	0	VLHP	.122	1	5.6			
6-24 @ AL	T 1-4		1	3	1	0	VRHP	.257	7	3.3			
6-25 @ AL	T 1-4	1	1	0	0	0	RISP	.180	2	5.5			
				Caree									
Yr	G	AVG	HR	RBI	OP		R	K	BB	SB			
2019	36	.224	5	17	.72		26	30	10	5			
2021	105		21	66	.76		63	122	22	24			
2022	95	.199	8	32	.57		40	123	20	5			
2023	43	.215	8	29	.69		21	44	11	6			
Career	279		42	144	.68	7 46	150	319	63	40			
			lighs						v. Sta				
	Н	RBI	HR		K	BB	SB	Pull%		57.5%			
Season	2(8x)	5(1x)	2(1x)		4x)	1(11x)	1(6x)	Oppo%		20.4%			
ocason	6-9	6-24	6-9		-24	6-24	6-13	SwStr%		15.4%			
Career	3(9x)	6(1x)	2(3x)		20x)	2(2x)	3(1x)	GB/FB		0.9			
	9-15-22	8-31-22	6-9-23	6-2	4-23	5-21-22	7-7-21	Pit/PA		3.5			
Streaks		Hitti	ng					-Base					
Active	+2	6/24-		2-8		+2		6/24- 2-8					
Longest		4/18-4/26		23, HR		+7	4/18-4/26		9-27				
goot	-4	5/13-5-17		<u>)-11</u>		-3	6/18-6/23		0-12				

Quick Hit: 34% K Rate in 2022, 25% so far in 2023

Quick Hit: 34% K Rate in 2022, 25% so far in 2023 Second-most strikeouts on the Baysox and the eighth-most across the Orioles' system in 2022. // Hit a season-high. 290 in the month of September to close the season and hit. 269 with a .333 OBP against left-handed pitching, versus a .186 average and .235 OBP vs right-handers. // Had a brief IL stirt In late Maylearly June and a brief developmental list stirt from 8/17-8/30. Went on an 0-for-21 skid from 5/3 to 5/13, broke out of it on 5/13 when he began a stretch of five at bats where he hit for the cycle. Went 3-for-5 on 5/13 with the first three legs, including an RBI tripie in the tenh thorides view loss, and hit a solo home run of his first abt of the following game on 5/15. // Listed as the best defensive outling view loss, and hit as solo home runs in a 2021 ranked fourth in the Orioles system. behind only Kyle Stowers, Adley Rutschman, and Patrick Dorrian. Despite the high home run number, his .768 OPS was only good for 38th in the organization. //When one first since DJ Stewart 10217. // First selected to Bohorn in e 40th roum of the 2016 sent liceted not to sign. // Played 40 games in Bowie, 56 in Aberdeen. In 2019, played 16 games in Delmara, 20 in Aberdeen. // Two-time ABCA Gold Glove Team and SEC ALI-Defensive Team (2018, 2019) at LSU. Also was named to 2017 College World Series AII-Tournament Team, as he went 9-for-26 (.346) with LSU losing in the Finals to Florida. // Played infield before arriving at LSU and was heralded as the fastest player in the state of Louisiana in high school.

DONTA' WILLIAMS

L/L | 5'10" | 185 LBS | 6/30/1999 DRAFT - 4TH RD 2021 (ARIZONA)



Fifth-most steals across the Orioles' system in 2022. // Promoted to Bowie on September 16 from High-A Aberdeen. Homered to right-center field on the very first pitch he saw in Double-A and drew a season-high three walks in the same game. Also doubled the final game of the regular season. Spent his first 86 games with High-A Aberdeen, slashing. 222/.349/.342 with four home runs and 42 RBI. Also stole 23 bases in 28 attempts. // Appeared in 21 games with Single-A Deimarva in his draft year, slashing. 286/.434.364 // Three-year starter at the University of Arizona, named an ABCA First Team All-American in his final season after hitting. 342 in 62 games with eight home runs and 49 RBI, while also drawing 50 walks and striking out only 40 times. Two-time Pac-12 All-Defensive Team (2019, 2021).

SCELLANEOUS STATISTICS

SPLIT RECORDS

SINGLE-GAME HIGHS - TEAM

		Ovr	Home	Away					Bowie	Э						0	ppone	nt				Tea	ams C	ombir	ned		
	<3R Scored	2-22	2-10	0-12				at PC	GS		Away			at	PGS	;		A	way		at	PGS			Aw	ay	
	3-9R Scored	25-16	11-12	14-4		Runs	12 (1x 5-0	4 vERI)	15 (1x 6-24 v	ALT) 14	4 (1x 6	5-04 v	/HBG	5)	8 (5x 6	-25 vA	.LT) :	24 (2x 6	5-04 vH	BG)	18	(1x 6-	08 vE	ERI)
	>9R Scored	4-2	1-2	3-0		Hits	17 (*	x 6-04	4 vHBG)	15 (*	1x 5-11 v	HBG	i) 1	6 (1x	5-18	vALT) '	11 (4x (5-20 vA	ALT)	30 (1x 6	6-04 vH	BG)	24	(2x 6-	08 vE	ERI)
	<10 Hits	17-33	9-18	8-15		Fewest Hits	3 (*	x 6-14	4 vRIC)	2 (1	x 5-14 vł	HBG)) () (1x 5	5-19 v	ALT)		1 (1x 6	-21 vA	LT)	6 (2x 6	6-16 vR	C)	4 (1x 6-2	1 vA	LT)
	≥10 Hits	14-7	5-6	9-1		Doubles	5 (2	x 6-04	vHBG)	5 (2	2x 6-22 v	ALT)	5	(3x 6	-29 v	SOM)	4 (1x 6	-08 vE	RI)	9 (1x 6	-04 vHE	3G)	8 (1x 6-0)7 vE	RI)
OFFENSE	W/o a HR	4-20	3-11	1-9		Triples	2 (*	x 6-15	5 vRIC)	4 (1	x 5-11 vł	HBG)) 1	(5x 5	-31 v	HBG)	1 (2x 4	-21 vA	LT)	2 (1x 6	6-15 vR	C)	4 (1x 5-1	1 vHE	BG)
S	With a HR	27-20	11-13	16-7		Home Runs	3 (1	x 6-29	vSOM)	4 (1	1x 6-08 v	ERI)	5	(2x 6	-29 v	SOM)	4 (1x 6	-07 vE	RI)	8 (1x 6	-29 vSC	DM)	5 (2x 6-0	9 vE	RI)
E E	<10 Strikeouts	14-25	9-14	5-11		GIDP	3 (*	x 5-05	5 vERI)	2 (5	5x 6-06 v	ERI)	:	3 (1x 5	5-07 v	(ERI)	;	3 (1x 5	-13 vH	BG)	3 (2x 5	5-07 vEl	RI)	4 (1x 5-1	3 vHI	BG)
	≥10 Strikeouts	17-15	5-10	12-5		K, Batters	14 (2x 4-2			2x 6-11 v			6 (3x 6				13 (3x i	5-23 v/	ALT) 2	29 (1x 6	6-28 vS0	OM)	28	1x 5-2	24 vA	KR)
BOWIE	<5 Walks	17-32		7-15	F	Fewest K, Batters				3 (2	x 5-25 v/	٩KR)		3 (2x 6		/		4 (1x 6		/	10 (2x)	6-14 vR	lC)		2x 6-2		
Š	≥5 Walks	14-8		10-1		BB, Batters	7 (5	x 6-29	vSOM)	10 (1x 4-19 v	ALT) 1	0 (1x	6-13	vRIC)	9 (2x 6	-23 vA	LT)	16 (1x (6-13 vR	IC)	16	(1x 4-	19 vA	ALT)
8	W/o a SB	12-27	5-17	7-10	F	ewest BB, Batters	0 (2	2x 6-16	6 vRIC)	0 (1	lx 6-21 v	ALT)) (1x 6	δ-15 v	(RIC)		0 (1x 6	-21 vA	LT)	1 (1x 6	6-14 vR	C)	2 (1x 6-2	1 vA	LT)
	With a SB	19-13		10-6		HBP	1 (2'	x 6-28	3 vSOM)	3 (1	x 4-06 vł	HFD)) 3	6 (1x 6	-03 v	HBG)	2 (3x 6	-10 vE	RI)	3 (2x 6	-28 vSC	DM)	3 (4x 6-2	5 vA	LT)
	W/o an E	13-14	6-8	7-6		Stolen Bases	5 (*	x 6-15	5 vRIC)	4 (1	1x 6-10 v	ERI)	4	(2x 6	-29 v	SOM)	5 (2x 6	-23 vA	LT)	5 (2x 6	-29 vSC	DM)	7 (1x 6-2	3 vA	LT)
	With an E	18-26		10-10		Caught Stealing			,	· ·	2x 6-25 v		/ I	1 (2x 5				2 (1x 4		,	· ·	6-17 vR	/	(4x 5-0		/
	<3R Scored	18-3		9-2		Errors	5 (*	x 4-27	7 vRIC)	4 (1	1x 6-22 v	ALT)		3 (3x 6	6-18 v	(RIC)		2 (7x 6	-24 vA	LT)	5 (2x 4	1-29 vR	C)	6 (1x 6-2	2 vA	LT)
	3-9R Scored																										
	>9R Scored	0-8		0-0		SEST HIT STREAKS				_																	
OFFENSE	<10 Hits	26-24			G	PLAYER	DATES		STATS		RUNS B	y In	NING														
E	≥10 Hits		0-12		12	Heston Kjerstad	5/11-5/25	19-4	49/2 HR/7 RB				-													_	
Ľ	W/o a HR	14-9		8-6	11	Cesar Prieto	4/7-4/20	20-4	45/1 HR/7 RB		Inning	1		2nd		rd	4th		th	6th	7th	8th	91		10th		Total
	With a HR				10	Cesar Prieto	5/2-5/12	20-4	40/2 HR/5 RB		Opp Bowie		9 0	30 32		0	40 42	4	7	61 48	36 33	29 33	1		4 5		339 314
Z	<10 Strikeouts				9	Coby Mayo	6/11-6/20	13-3	1/4 HR/10 RE	31	Diff	4	1	2		8	42		10	-13	-3	4	(1		-25
DPPONENT	≥10 Strikeouts				7	Cesar Prieto	5/16-5/24	9-1	9/1 HR/5 RBI					2		0	~ ~	-	10	-10	-0			,		_	-25
ō		23-19																									
6	≥5 Walks		4-11								c																
0	W/o a SB	15-16		10-5	LONG	GEST SCORELESS S	REAKS				Statist	ics	BYINC	DNTH													
	With a SB	16-24			IP	PLAYER	DATE	S	STATS	[G	AVG	OPS	R	HR	К	BB S	BR	ec Sv/O	ERA	WHIP	К	BB	HR	SB	BAA
	W/a an E	12-26			14.0	Garrett Stallings	5/18-	5/4	6H, 2BB, 18K	-1	Overall	71	.253							40 16/22		1.36	683	315	87	81	.227
-	With an E	19-14				0			, ,		APR	19	.213	.637		14	162		9 6-1		3.43	1.25	171	73		18	.216
INED		25-17		14-8	13.0	,			4H, 7BB, 17K		MAY	26	.255	.751	115	25			9 11-		4.28	1.40		122	29	25	.229
N	Outhit by Opp	3-21		3-7	12.0	Tyler Burch	4/20-0	6/9 8	8H, 8BB, 11K		JUN	26	.277		137		244		7 14-		4.74	1.42	264		38	38	.233

3R Games 2R Games	2-4	1-2 1-8	1-2 4-0	11.0	Connor Gillispie	4/20-0/9 5/13-6/2	6H, 4BB, 12K	JUL/22 AUG/22	27	.247 .265		111 178			83 110	12	17-10	9/14	3.21 4.16	1.13 1.27				22 .2	220 226
1R Games	12-12	8-3	4-9	9.0 Ju	ustin Armbrueste	r 5/10-5/16	4H, 1BB, 6K	SEP/22	16	.218	.692	76	18	171	72	5	6-10	3/6	4.48	1.27	155	45	21	12 .2	242
Comeback Wins	IN LAST	Two	Inning	5		Sнитоитs							S	INGLI	-GA	ME F	ligнs	- Indi	IVIDUA	ALS					
Comeback Wins		-	Inning	s HOW		Shutouts DATE OPP W	//L FINAL	PITCHER	S (WF	BOLD))		S	INGLI	-GA	ME F		- Indi	I VIDUA Playe			Da	ate	Орр)
	N FINAL	-						PITCHER: Armbruest	- (-	/		S	Hits 2B			t ()	C		er Prieto		6	ate /8	Opp ERI ALT	1

6/8 ERI 8-4/T8 10-8	Rhodes GT HR in 9th, 2R in 10th	4/29 RIG W/2 I-0	,	vens, cinou		3B	1 (14x)	Anthony Servideo	6/15
6/23 ALT 6-3/T8 7-6 I	Down 5-0, 3R 8th, 1st Lead in 10th	5/14 HBG L/1 8-0) Rutledg	ge , Pena		HR	2 (2x)	Zach Watson	6/9
		5/19 ALT W/3 4-0	McDermott, H	loffman, Luc	as	BB	4 (1x)	Anthony Servideo	5/18
		5/24 AKR W/4 9-0) Stallings	Van Loon		K	4 (5x)	Jud Fabian	6/28
		6/14 RIC L/2 2-0	(7) T ong	, Cruz		SB	2 (2x)	Billy Cook	6/15
			., j	,		R	3 (8x)	Coby Mayo	6/24
		6/21 ALT L/3 1-0	(7) Dombkowski	, Cruz , Garci	a	RBI	5 (2x)	Zach Watson	6/24
BLOWN GAMES IN LAST TWO	INNINGS	WALK-OFF PLAYS				TB	9 (2x)	Joseph Rosa	6/8
DATE OPP LED FINAL	HOW	DATE OPP W/L FI	NAL Batter/Run	Pitcher	Play		Stat	Player	Date
						IP	7.0 (2x)	Cade Povich	6/15
4/8 HFD 5-3/M8 6-5/10 2	2 UER in 8th, Walk-Off Loss in 10	4/8 HFD L/1 6-	5/10 Palma/Goodman	Elliott	1B	BB	6 (2x)	Xavier Moore	6/23
		4/23 ALT L/2 5	5-4 Sanchez/Macias	Strowd	SF8	K	13 (1x)	Cade Povich	6/15
		5/13 HBG L/3 3	3-2 Antuna/Cluff	Charles	E5	HR	3 (4x)	Peter Van Loon	6/29
		5/16 ALT W/1 4	-3 Rhodes/Prieto	Minaya	WP	Pitches	94 (1x)	Chayce McDermott	6/6
			3-2 Romero/Cook	Sinclair	1B	Strikes	64 (1x)	Cade Povich	6/15
							Stat	Opp Date	
		6/16 RIC W/3 3	3-2 Mayo	Rivera	HR	Largest C			
		6/17 RIC W/4 4	I-3 Rosa/Cook	Cruz	PH1B	Longest G			

THE LAST TIME IT HAPPENED

Baysox Complete Game (9 innings)	Michael Baumann vs. RIC, 8/14/19	Opponent's Three Home Run Game	Dylan Cozens (REA), 8/3/16
Opponent's Complete Game (9 innings)	Sean Brady (ALT), 8/23/19	Baysox Back-to-Back Home Runs	Anthony Servideo (Solo) and Ramon Rodiguez vs. SOM 6/29/23
Baysox CG Shutout	Michael Baumann vs. RIC, 8/14/19	Opponent's Back-to-Back Home Runs	Elehuris Montero and Coco Montes vs. HFD, 7/25/21
Opponent's CG Shutout	Chance Kirby (ERI), 5/27/22 (5 Innings)	Baysox Back-to-Back-to-Back Home Runs	Hudson Haskin (GS), Shayne Fontana, and Dylan Harris vs. AKR, 4/19/22
Both teams score 10+, Game	6/4/23 vs HBG (L, 14-10)	Baysox Walk-Off Home Run	Coby Mayo vs. RIC, 6/16/23
Baysox No-Hitter	Michael Baumann vs. Harrisburg, 7/16/19	Opponent's Walk-Off Home Run	Logan O'Hoppe @ REA, 5/15/22
Opponent's No-Hitter	Jimmy Journell (New Haven), 9/2/01 - G1	Baysox Leadoff Home Run	Joseph Rosa @ ERI, 6/8/23
Baysox No-Hitter, Combined	Chayce McDermott, Nolan Hoffman, Easton Lucas vs. ALT 5/19/23	Opponent's Leadoff Home Run	Liover Peguero, ALT, 6/21/23
Opponent's No-Hitter, Combined	L. Severino, S. Semple, R. Marinaccio @ SOM, 8/8/21	Baysox Pinch Hit Home Run	Malquin Canelo @ RIC, 7/30/21
Baysox CG One-Hitter	Connor Gillispie @ ALT, 6/20/23 G1	Opponent's Pinch Hit Home Run	Kevin Mahar (REA), 6/24/10
Opponent's CG One-Hitter	Mitch Keller (ALT), 9/7/17	Baysox Five-Hit Game	Cedric Mullins @ HBG, 9/7/19 (WDCS Game 4)
Baysox CG Two-Hitter	Terry Doyle @ AKR, 7/3/15	Opponent's Five-Hit Game	Joey Terdoslavich (BNG), 7/25/18
Opponent's CG Two-Hitter	Chance Kirby (ERI), 5/27/22 (5 Innings)	Baysox Triple Play	vs. HBG, 6/29/00 (7th)
Baysox Hit for the Cycle	Cedric Mullins @ HBG, 9/7/19 (WDCS Game 4)	Opponent's Triple Play	AKR, 7/3/09 (4th)
Opponent's Hit for the Cycle	Josh Satin (BNG), 6/24/11	Six-Game Sweep, Home	vs. REA, 5/11 - 5/16/21
Baysox Two Home Run Game	Zach Watson @ ERI, 6/9/23	Six-Game Sweep, Road	@ HBG 8/2 - 8/7/22
Opponent's Two Home Run Game	Tyler Hardman, SOM, 6/28/23	Opponent Six-Game Sweep, Home	None
Baysox Three Home Run Game	Hudson Haskin vs. RIC 4/10/22	Opponent Six-Game Sweep, Road	None

RIC

ERI

ALT

SOM

RIC

ALT

ALT

ERI

Орр

RIC

ALT

RIC

SOM ERI

RIC

TEAM INFORMATION

Date	First Half Transactions	#	Date	Second Half Transact	ions
4/14	Add RHP Kyle Bradish (Major League Rehab Assignment)	74 75 76	6/28	+ INF Greg Cullen from Triple-A Norfolk	
4/16	S Add C Randy Florentino from Single-A Delmarva	75	6/28	 OF Shayne Fontana (Triple-A Norfolk) 	
4/16		76	6/29	+ C Ramón Rodriguez from Triple-A Nórfolk	
4/18	Add INF Noelberth Romero from High-A Aberdeen	77	6/29	 C Randy Florentino (Single-A Delmarva) 	
4/18	Remove OF Shayne Fontana to Triple-A Norfolk				
4/19					
4/24	Remove INF Gilbert Lara to Triple-A Norfolk				
4/24 4/25					
4/25	5 Add RHP Wandisson Charles from the Development List				
4/20	Add RHP Wahlasson Chaines norm be bevelopment List Add RHP Mychal Givens (Major League Rehab Assignment)				
4/27	Add RHP Dillon Tate (Major League Rehab Assignment)				
5/4	Add INF Gilbert Lara from Triple-A Norfolk				
5/4	Remove OF John Rhodes (Injured List)				
5/9	Remove INF Noelberth Romero to Single-A Delmarva				
5/9	Add INF Erison Placencia from High-A Aberdeen				
5/10					
5/10	Remove INF Gilbert Lara to Triple-A Norfolk				
5/10					
5/11					
5/11 5/13					
5/13	Add OF John Rhodes from the Injured List				
5/16					
5/16	Remove INF Jacob Teter (High-A Aberdeen)				
5/16	Add INF TT Bowens from the Injured List				
5/18	3 Add C Tim Susnara (Signed MiLB FA Contract)				
5/18	3 Remove C Mark Kolozsvary (Triple-A Norfolk) 9 Remove RHP Jensen Elliott (Injured List)				
5/19	Remove RHP Jensen Elliott (Injured List)				
5/19	Add LHP Antonio Velez from the Development List				
5/20	Remove OF Zach Watson (Injured List)				
5/23	Add OF Isaac Bellony from Triple-A Norfolk				
5/26					
5/26 5/30	Add INF Erinson Placencia from High-A Aberdeen				
5/30					
5/30					
5/30	Remove INF Erinson Placencia (Single-A Delmarva)				
5/30	Remove OF Isaac Bellony (Single-A Delmarva)				
5/30	Remove LHP Antonio Velez (High-A Aberdeen)				
6/2	Remove RHP Nick Richmond (Injured List)				
6/6	Add C Maverick Handley from Triple-A Norfolk				
6/6					
6/6	Add OF Shayne Fontana from Triple-A Norfolk				
6/6					
6/6					
6/6	Add RHP Jensen Elliott from Injured List				
6/6 6/6	Remove OF Heston Kjerstad (Triple-A Norfolk)				
6/6					
6/6	Remove RHP Nolan Hoffman (High-A Aberdeen)				
6/6	Remove INF Noelherth Romero (Single-A Delmanya)				
6/10					
6/10	Add RHP Nolan Hoffman from High-A Aberdeen				
6/13	3 Add RHP Connor Gillispie from High-A Aberdeen				
6/13	Add C Ramon Rodriguez from Injured List				
6/13	Remove C Mavenick Handley (Triple-A Norfolk) Remove C Randy Florentino (Single-A Delmanva) Add RHP Wychal Givens (Major League Rehab Assignment) Remove RHP Mychal Givens (Rehab transferred to Triple-A Norfolk)				
6/13	3 Remove C Randy Florentino (Single-A Delmarva)				
6/14	Add RHP Mycahl Givens (Major League Rehab Assignment)				
6/16	6 Remove RHP Mychal Givens (Rehab transferred to Triple-A Norfolk)				
6/17	7 Remove RHP Jensen Elliott (Injured List)				
6/20					
6/20	Add RHP Alex Pham from High-A Aberdeen (#45)				
6/20	Add RHP Jean Pinto from High-A Aberdeen (#49)				
6/20 6/20					
6/20) Remove RHP Justin Armhruester (Triple-A Norfolk)				
6/20					
6/20) Remvoe INF Cesar Prieto (Triple-A Norfolk)				
6/20	Remove C. Ramon Rodriguez (Triple-A Norfolk)				
6/20	Remove OF Toby Welk (Reinstated from the Injured List and Released from Contract)				
6/24	Remove RHP Garrett Stallings (Triple-A Norfolk)				
6/24	Add RHP Ignacio Feliz from High-A Aberdeen				
	······································				

14/

AWARD WINNERS				EJECTION	IS		
PLAYER	AWARD	DATE	STATS	DATE	PERSONNEL	UMPIRE	REASON
Cade Povich	EL Pitcher OTW	4/24	5.0 IP / 1 H / 0 R / 2 BB / 10 K	4/21	Zach Watson	Willie Traynor	Arguing Called Strike Three
Heston Kjerstad	BAL MiLB Player OTM	April	.284/.392/.612	4/21	Zacii Walson	Wille Haynoi	Arguing Called Strike Three
Cade Povich	EL Pitcher OTW	5/8	5.0 IP / 3 H / 0 R / 1 BB / 10 K	4/21	Kyle Moore	Willie Traynor	Arguing Watson Ejection
Carlos Tavera	EL Pitcher OTW	5/22	5.0 IP / 0 H / 0 R / 2 BB / 5 K	4/23	Kyle Moore	Willie Traynor	Arguing Out Call at First Base
Cade Povich	EL Pitcher OTW	6/12	7.0 IP / 1 H / 0 R / 0 BB / 13 K	5/7	Caby Maya	luction lucko	0 0
Coby Mayo	EL Player OTW	6/12	10-24 / 3 HR / 8 RBI	5/7	Coby Mayo	Justin Juska	Arguing Balls and Strikes
Coby Mayo	EL Player OTW	6/19	12-26 / 3 HR / 5 RBI				
COACHING STAFF	-						

Manager - Kyle Moore

2023 will be Kyle Moore's second season as the manager of the Baysox, and his 14th within the Orioles' organization. After leading Bowie to a division-best 14-28 through the back half of last season, Moore continues to display consistency at the heim of recent successful teams throughout the Orioles sys-tem. Moore led Class-A Delmarva to a minor league-best 90 wins as manager in 2019. The Shorebirds were named MiLB.com's Team of the Year and Moore won South Atlanic Manager of the Year honors. Moore's career managerial record sits at 254-216 (.540) entering the 2023 season. Prior to his managerial career, Moore also spent three seasons as a player/coach in the Orioles managerial career, Moore also spent three seasons as a player/coach in the Orioles system (2013 Frederick Keys, 2014 Bowie Baysox, 2015 Delmarva Shorebirds). He then took a position as the Shorebirds hitting coach in 2016, before joining the Keys in the same role in 2017. Moore played collegiately at Alabama, before signing with Battimore as an undrafted free agent in 2010. He currently resides in Sarasota alongside his wife Whitney, and his two daughters, Madilyn and Cameron. Hitting Coach - Sherman Johnson

Sherman Johnson makes his coaching debut, as he joins the Baysox staff as the hitting coach in 2023. Johnson had a brief stint in the major leagues with the Los Angeles Angels back in 2018 and spent parts of nine minor league seasons across the Angels, Reds and Minnesota Twins organizations. Johnson's Japking career most recently landed him in independent ball this past season with the Kane County Cougars. Johnson as Japked two seasons collegiately at Florida State.

Pitching Coach - Forrest Herrmann

Priching Coach - Forrest Herrmann Forrest Hermann joins the Bowie Baysox coaching staff in his second season with the Orioles organization. He served as the pitch-ing coach of the Aberdeen IronBirds during the 2022 season, helping Aberdeen clinch a first-half division title and make it all the way to game three of the South Atlantic League Championship Series. Hermann guided one of the best staffs in the SAL last season, which led the league in strikeouts. Prior to joining the Orioles organization, Hermann spent two seasons as a pltching coach within the Cincinnati Reds organization. Hermann also served as a pltching strategist in 2019 for the Seattle Mariners organization at their facility in Peoria. Hermann also worked with current Orioles left-hander John Means at P3 Premier Pltching Performance center in Missouri. He pltched for three seasons at the University of Evansville prior to his coaching career.

Fundamentals Coach - Tim DeJohn

Tim DeJohn returns to the Baysox in 2023 for a second season as Fundamentals coach. However, DeJohn also received a promotion this season and will also serve as the Minor League Infield Coordinator at all levels. DeJohn has been a part of the Orioles' staff since November 2019. Prior to joining the organization, DeJohn had an extensive background in the college ranks. He served as an assistant coach at the University of Memphis between 2017 and 2019 and was an assistant at the University of Hartford the two seasons prior. DeJohn played at Western Connecticut State from 2003-2008.

Development Coach - Ryan Goll

Ryan Goll, much like pitching coach Forrest Hermann, is making a jump from High-A in 2023. Goll serves as the Baysox develo-other filling the same role for Aberdean last season. Goll has also been promoted to Offseason Camp Coordinator entering 2023. Goll first served as a Player Development Intern for the Orioles organization in 2020, before joining the minor league staff full-time n 2021. Goll attended the University of Minnesota, where he began as a bullpen catcher and Head Student Manager from 2015-2018, before moving on to be a Student Undergraduate Assistant Coach in September of 2018.

GAME-BY-GAME

	Date	Time	Opp	Final	WP	LP	SV	Rec	TOG	Att S	tk.	500 PI	c GB	Note	Date	Time	Орр	Final	WP	LP	SV	Rec TOG Att Stk .500 Plc GB Note
	4/6	7:10			Armbruester	Williams	McDermott	1-0	2:37	5625 +	·1 ·	+1 T	1 +0.5	5	6/28	6:35	SOM	L/3-2	Barclay	Povich	Mauricio	31-39 2:57 2016 -2 -8 T4 1.0
			-				Hoffman											L/11-3	Fitts	Van Loon		31-40 2:58 2683 -3 -9 T5 2.0
							Smith								1							
															1							
								3-3							1							
	4/14	7:05	AKR	L/7-5	Hanner	Bradish	Smith	3-4	2:36	3885 -	2	-1 T	4 1.0									
	4/15	6:35	AKR	W/6-2	Povich	Stanley		4-4	2:33	4271 +	1	0 T:	2 1.0		7/5	6:35						
	4/16						Smith								7/6	6:35	@RIC					
															7/7	6:35	@RIC					
							Toribio								7/8	6:05	@RIC					
					-		TOTIDIO								7/9	1:35	@RIC					
															7/14	7:05	AKR					
	4/23	1:00	@ALT	L/5-4	Thomas	Strowd		5-9	2:21	3432 -	3	-4 6	3.5	^								
	4/25	11:05a	RIC	L/4-2	Sanchez	Burch	Burgos	5-10	2:20	3573 -	4	-5 6	4.5									
10 10<	4/26	6:35	RIC	L/9-3	Frisbee	Gillispie		5-11	2:54	1309 -	5	-6 6	5.5									
vare vare <	4/27			L/7 - 2	Rodriguez	Tate		5-12	2:28	1574 -	6	-7 6	6.5		7/00							
						-																
and and <td></td> <td></td> <td></td> <td></td> <td></td> <td>-</td> <td></td>						-																
	4/29			L/U-4	Garioriez	o tanni ys	wind	0-10	2.00	5112 -		, 0	0.0									
				L/6-2	Hurter	McDermott		6-14	2:21	5840 -	2	-8 6	7.5									
96 96 97 96 97<	5/4	6:35	ERI	W/12-4	Gillispie	Higginbotham		7-15	2:30	1306 +	1	-8 6	6.5		7/27	7:05	@SOM					
	5/5	7:05	ERI	L/7-4	Gipson-Long	Povich	De Jesus	7-16	2:42	5089 -	1	-9 6	7.5		7/28	7:05	@SOM					
9 9 <	5/6					Stallings									7/29	7:05	@SOM					
10 1000 1000 1000 1000 1000 1000 1000 1000 1000 1000 1000 1000															7/30							
N11 Deep Deep Teep Deep Deep<			-		-		-								8/1	6:35	POR					
12 100 6400 112 120 120 120 12 <			-												1							
N N																						
1 1 0 0 0 0 0 0 0 0 0 0 0 0 0 0 0 0 0 0 0 0 0 0 0 0 0 0 0 0 0 0 0 0 0 0 0 0 0 0 0 0 0 0 0 0 0 0 0 0 0 0 0 0 0 0 0 0 0 0 0 0 0 0 0 0 0 0 0 0 0 0 0 0 0 0 0 0 0 0 0 0 0 0 0 0 0 0 0 0 0 0 0 0 0 0 0 0 0 0 0 0 0 0 0 0 0 0 0 0 0 0 0 0 0 0 0 0 0 0 0 0 0 0 0 0 0 <td>5/13</td> <td></td> <td></td> <td></td> <td></td> <td></td> <td>0</td> <td></td>	5/13						0															
10 <	5/14	1:00	@HBG	L/8-0	Rutledge	Tavera	Pena	9-22	2:26	3256 -	3 -	13 6	7.5									
10 8 A U 11.2 Solution Point Field Point	5/16	6:35	ALT	W/4-3	Charles	Minaya		10-22	2:28	1390 +	1 -	12 6	7.0	1								
No. No. No. Gara No. Gara No. No. </td <td>5/17</td> <td>6:35</td> <td>ALT</td> <td>L/11-2</td> <td>Sullivan</td> <td>Povich</td> <td></td> <td>10-23</td> <td>2:31</td> <td>1254 -</td> <td>1 -</td> <td>13 6</td> <td>8.0</td> <td></td> <td></td> <td></td> <td></td> <td></td> <td></td> <td></td> <td></td> <td></td>	5/17	6:35	ALT	L/11-2	Sullivan	Povich		10-23	2:31	1254 -	1 -	13 6	8.0									
1 1	5/18				-		Garcia															
11 3.47 Wi-2 Ambuse Man																						
New New <td></td> <td></td> <td></td> <td></td> <td></td> <td></td> <td>Charles</td> <td></td> <td></td> <td></td> <td></td> <td></td> <td></td> <td>6</td> <td>8/12</td> <td>6:05</td> <td>@RIC</td> <td></td> <td></td> <td></td> <td></td> <td></td>							Charles							6	8/12	6:05	@RIC					
1 1															8/13	1:35	@RIC					
1 1			-												8/15	6:35	ALT					
value value <th< td=""><td></td><td></td><td></td><td></td><td>-</td><td>-</td><td></td><td>14-26</td><td>2:05</td><td>2202 -</td><td>1 -</td><td>12 6</td><td>7.5</td><td></td><td>8/16</td><td>6:35</td><td>ALT</td><td></td><td></td><td></td><td></td><td></td></th<>					-	-		14-26	2:05	2202 -	1 -	12 6	7.5		8/16	6:35	ALT					
i a gent i a gent i a definit i a definit <th< td=""><td>5/26</td><td>7:05</td><td>@AKR</td><td>W/3-2</td><td>Tavera</td><td>Arias</td><td>Roth</td><td>15-26</td><td>2:34</td><td>4137 +</td><td>1 -</td><td>11 6</td><td>7.0</td><td></td><td></td><td></td><td>ALT</td><td></td><td></td><td></td><td></td><td></td></th<>	5/26	7:05	@AKR	W/3-2	Tavera	Arias	Roth	15-26	2:34	4137 +	1 -	11 6	7.0				ALT					
N30 N30 N302 N301 Outward Paradaz Name Name <	5/27	7:05	@AKR	W/3-1	Armbruester	Burns		16-26	2:31	5433 +	2 -	10 6	7.0									
Sind Lind Human Mathematic Mathematic Paper 17.2 2.2 14.4 2 1 0							Smith															
rh rh< rh rh< rh rh< rh< <td></td> <td></td> <td></td> <td></td> <td>-</td> <td></td> <td>-</td> <td></td>					-		-															
62 7.05 HBG WJ-2 Strow Sindair 11.29 3.14 31.4 1 1 6 0.0 0.22 6.25 0.82 0.22 0.20 0.22 0.20 0.22 0.20 0.22 0.20 0.22 0.20 0.22 0.20 0.22 0.20 0.22 0.20 0.22 0.20 0.22 0.20 <td></td>																						
63 83 83 113 710 Porch Javie 18-0 18-1 1 <th1< th=""> 1 1 1</th1<>							reguero							101								
Ale I.I.I. Ale Var Loo I.I.I. Var Loo I.I.I.I. Var Loo I.I.I.I. Var Loo I.I.I.I. Var Loo I.I.I.I. Var Loo I.I.I.I.I. Var Loo Var Loo I.I.I.I.I. Var Loo Var L							Javier															
66 67.6 68.7 80.47 McDermet Hurter 13.1 24.2 13.2 11.4 2 13.6 02.7 67.6 60.5 60.87 80.47 Roh Montero Genez 21.3 30.1 21.4 2 16 80.7 13.6 02.7 13.6 02.7 13.6 02.7 13.6 02.7 13.6 02.7 03.7 66 60.5 02.81 W1.75 Roh Montero Genez 23.1 23.7 25.8 25.7 25.8 25.4 45.7 2 </td <td></td>																						
617 6.08 618 Wi-7 Roh Monteo Gene 21-1 21-1 2 1 6 8.29 8.29 8.28 8.28 8.28 68 608 608 Wi-8 Kates Chentes Chentes 21-3 20-3 21-3 20-3 6 7.0 7.0 8.28 <td>6/6</td> <td>6:05</td> <td></td> <td></td> <td>McDermott</td> <td>Hurter</td> <td></td> <td>19-31</td> <td>2:42</td> <td>1532 +</td> <td>1 -</td> <td>12 6</td> <td>9.0</td> <td></td> <td>i i</td> <td></td> <td></td> <td></td> <td></td> <td></td> <td></td> <td></td>	6/6	6:05			McDermott	Hurter		19-31	2:42	1532 +	1 -	12 6	9.0		i i							
68 608 08 PR W108 Charles Charl	6/7	6:05			Roth	Montero	Gomez	20-31	3:01	2114 +	2 -	11 6	8.0									
610 0.005 0.0000 0.000000 0.000000 0.000000 0.000000 0.000000 0.000000 0.000000 0.000000 0.0000000 0.0000000 0.0000000 0.0000000 0.0000000 0.0000000 0.0000000 0.0000000 0.0000000 0.0000000 0.00000000 0.000000000 0.00000000 0.0000000000 0.00000000000 0.00000000000000 0.0000000000000000 0.0000000000000000000000 0.00000000000000000000000000000000000															8/30	6:35						
611 1.52 Petr McDermott Magno 23-32 24-2 2012 1 9 6 7.05 @AKR 6/13 6.35 RIC W/75 Roth Zwack Charles 24-32 2.54 1479 1 8 6 7.0 7 6 6 9/3 6/3 6/3 6/3 6/3 6/3 6 9/3 6/3							Gomez								8/31	6:35	@AKR					
613 R.S R.C W.7-5 Roth Zwack Charles 24-3 1.46 0 2.15 4.70 6.10 6.00 6.01 6.00 <							Magna								9/1	7:05	@AKR					
6/14 5.35 RIC L/5.1 Jensen Givens Carse Arab Res I 9 6 70 7 6 6.05 @AKR 6/14 5.40 RIC L/2.0 Teng Armbruester Cruz 24.3 1.26 1.0 6 7.5 7.7 7 6.05 MI 6/16 7.05 RIC W/2.2 Van Loon Rivera 2.5.3 2.10 1.06 7.6 <td></td> <td></td> <td></td> <td></td> <td></td> <td></td> <td>-</td> <td></td> <td></td> <td></td> <td></td> <td></td> <td></td> <td></td> <td>9/2</td> <td></td> <td></td> <td></td> <td></td> <td></td> <td></td> <td></td>							-								9/2							
6/14 5.40 R.C L/2.0 Teng Armbruester Cruz 24.34 2.5 10 2 10 6 7.5 7.1 66/25 8.13 NH 6/15 6.35 R.C W/62 Povich Murphy 2.53 2.10 6 7.5 7.1 6.35 NH 6/16 7.05 R.C W/32 Van Loon Rivera 2.53 2.01 5.0 7.6 7.5 NH 6/17 6.35 R.C W/33 Strowd Cruz 2.53 3.04 2.1 3.0 5.5 1.0 NH 6/18 N.S Strowd Cruz Cruz 2.73 3.04 2.1 3.0 6.6 5.5 1.0 NH 6/10 Milt Looprid Strowd Cruz Strowd Stro							Chanco															
615 6.35 RIC Wi62 Povich Murphy 25-34 219 963 4 -9 6 6.5 97 6.35 NH 616 70.5 RIC Wi32 Van Loon Rivera 26-34 1:58 306 +2 +8 6 6.5 1 9/7 6:35 NH 6167 6:35 RIC Wi43 Strowd Cruz 27-3 3:04 +2 +8 6 6.5 1 9/7 6:35 NH 6168 10:5 RIC Wi43 Strowd Cruz 27-3 3:04 +1 -7 6 5.5 10 9/7 6:35 NH 6120 6:0 Qualt Wi41 Loeprich Shotridge Gomez 28.3 1:32 0 1 8 6 5.5 7 9/10 1:05 NH 6121 4:30 Qualt L/1-0 Cruz Gillispie Garcia 28.7 1:37 71 5 5 7 9/14 6:30 QHBG <	6/14						Cruz															
6/16 7.05 RIC W/3-2 Van Loon Rivera 26-34 1:58 3:06 +2 -8 6 6.5 ! 6/17 6:35 RIC W/4-3 Strowd Cruz 27:34 3:09 637 +3 -5 5.5 101 9/0 6:35 NH 9/18 1:05 RIC L/10-6 Zwack Tavera 27:35 3:04 2:14 -1 -8 6 6.5 101 9/0 6:35 NH 9/20 6:00 @ALT W/4-1 Loeprich Shotridge Gomez 28:3 2:35 3:04 +1 -7 6 6.5 101 9/0 6:35 NH 9/21 4:30 @ALT L/3-2 Meis Povich Samaniego 28:3 1:37 1:3 2 6 6 5.7 7 9/10 1:05 NH 9/21 4:30 @ALT L/1-0 Cruz Gillispie Garcia 28:37 1:37 2:5 6 6 7 9/14 6:30 <td>6/15</td> <td>6:35</td> <td>RIC</td> <td>W/6-2</td> <td>Povich</td> <td>Murphy</td> <td></td> <td>25-34</td> <td>2:19</td> <td>1963 +</td> <td>1</td> <td>-9 6</td> <td>6.5</td> <td></td> <td></td> <td></td> <td></td> <td></td> <td></td> <td></td> <td></td> <td></td>	6/15	6:35	RIC	W/6-2	Povich	Murphy		25-34	2:19	1963 +	1	-9 6	6.5									
617 6:35 Ric W43 Strowd Cruz 27.34 3:04 621 4:3 7 5 5.5 101 6/18 1:05 Ric L/10-6 Zwack Tavera 27.35 3:04 52.14 -1 -8 6 6.5 9/9 6:35 NH 6/20 6:00 @ALT W/4-1 Loeprich Shortridge Gomez 28.3 2:35 4:30 +1 -7 6 6.5 9/10 1:05 NH 6/21 4:30 @ALT L/3-2 Meis Povich Samaniego 28.35 1:37 1:3 -7 6 6.5 9/10 1:05 NH 6/21 4:30 @ALT L/1-0 Cruz Gillispie Garcia 28.37 1:37 1:3 -2 -9 6 8.0 7 9/10 1:05 NH 6/22 6:00 @ALT W/9-8 Van Loon Sullivan Strowd 29.37 2:5 50.4 11 -7 6 7.0 10 9/16 <	6/16	7:05	RIC	W/3-2	Van Loon	Rivera		26-34	1:58	3306 +	2	-8 6	6.5	!								
No. Nice Difes Zwack Tavera Zives Store S	6/17																					
0.100 @AL1 Wi4-1 LOppich Sindifuge Solid 28-35 2.33 43.68 +1 -7 6 0.33 6/21 4:30 @ALT L/3-2 Meis Povich Samaniego 28-35 1:42 0 -1 -8 6 7.5 7 9/12 6:30 @HBG 6/21 4:35 @ALT L/1-0 Cruz Gillispie Garcia 28-37 1:37 4113 -2 -9 6 8.0 7 9/13 6:30 @HBG 6/22 6:00 @ALT W/9-8 Van Loon Sullivan Strowd 29-37 2:51 5040 +1 -8 6 7.0 9/14 6:30 @HBG 6/23 6:00 @ALT W/7-6 Loeprich Thomas 30-37 3:26 4171 +2 -7 6 7.0 10 9/15 7:00 @HBG 6/24 6:00 @ALT W/15-1 Tavera Case Roth 31-37 2:35 4349 +3 -6 6.0. <t< td=""><td></td><td></td><td></td><td></td><td></td><td></td><td></td><td></td><td></td><td></td><td></td><td></td><td></td><td></td><td></td><td></td><td></td><td></td><td></td><td></td><td></td><td></td></t<>																						
6/21 4:35 @ALT L/1-0 Cruz Gillispie Garcia 28-37 1:37 4113 -2 -9 6 8.0 7 9/13 6:30 @HBG 6/22 6:00 @ALT W/9-8 Van Loon Sullivan Strowd 29-37 2:51 5040 +1 -8 6 7.0 9/14 6:30 @HBG 6/23 6:00 @ALT W/7-6 Looprich Thomas 30-37 3:26 4171 +2 -7 6 7.0 10 9/15 7:00 @HBG 6/24 6:00 @ALT W/15-1 Tavera Case Roth 31-37 2:35 4349 +3 -6 6 6.0 9/16 1:00 @HBG 6/25 6:00 @ALT L/8-4 Junker Pinto 31-38 2:46 6260 -1 -7 6 6.5 9/17 1:00 @HBG 6/25 6:00 @ALT L/8-4 Junker Pinto 31-38 2:46 6260 -1 -7 6 <td></td> <td></td> <td>-</td> <td></td> <td></td> <td>-</td> <td></td>			-			-																
6/22 6:00 @ALT W/9-8 Van Loon Sullivan Strowd 29-37 2:51 5040 +1 -8 6 7.0 9/14 6:30 @HBG 6/23 6:00 @ALT W/7-6 Loeprich Thomas 30-37 3:26 4171 +2 -7 6 7.0 10 9/15 7:00 @HBG 6/24 6:00 @ALT W/15-1 Tavera Case Roth 31-37 2:35 4349 +3 -6 6 6.0 9/16 1:00 @HBG 6/25 6:00 @ALT L/8-4 Junker Pinto 31-38 2:46 6260 -1 -7 6 6.5 9/17 1:00 @HBG																						
6/23 6:00 @ALT W/7-6 Loeprich Thomas 30-37 3:26 4171 +2 -7 6 7:00 @HBG 6/24 6:00 @ALT W/15-1 Tavera Case Roth 31-37 2:35 4349 +3 -6 6 6.0 9/16 1:00 @HBG 6/25 6:00 @ALT L/8-4 Junker Pinto 31-38 2:46 6260 -1 -7 6 6.5 9/17 1:00 @HBG																						
6/24 6:00 @ALT W/15-1 Tavera Case Roth 31-37 2:35 4349 +3 -6 6 6.0 9/16 1:00 @HBG 6/25 6:00 @ALT L/8-4 Junker Pinto 31-38 2:46 6260 -1 -7 6 6.5 9/17 1:00 @HBG							200.00															
6/25 6:00 @ALT L/8-4 Junker Pinto 31-38 2:46 6260 -1 -7 6 6.5 9/17 1:00 @HBG							Roth															
# - Innings Played Other Than 9 PPD - Postponed CLD - Canceled * - Game Completed Early ! - Walk-Off Win ^ - Walk-Off Loss	6/25	6:00			Junker	Pinto		31-38	2:46	6260 -	1	-7 6	6.5		9/17	1:00	@HBG					
	# - In	nings	Played (Other TI	nan 9 PPE) - Postponed	d CLD - C	Cancele	ed	* - Gam	e C	ompl	eted	Early	!-	Walk-	Off Win	^ - Wa	alk-Off Loss			