
A

V

(O)



BOWIE BAYSOX (5-7) VS. ALTOONA CURVE (5-7) LHP CADE POVICH (1-0, 2.25 ERA) VS. RHP SEAN SULLIVAN (0-0, 0.00 ERA)

APRIL 21, 2023 • 6:00 P.M. • PEOPLES NATURAL GAS FIELD • ALTOONA, PA GAME #13 • ROAD GAME #7 • WNAV 1430AM • BAYSOX.COM/LISTEN • BALLY LIVE • MILB.TV

STANDINGS

Sou	THWEST					Splits	
Rk	Tm	W-L	GB	Stk	%		W-L
1	AKR	8-4	-	W4	.667	Home	2-4
2	RIC	8-4	-	W3	.667	Road	3-3
3	ALT	5-7	3.0	W1	.417	Vs. LH SP	0-2
4	BOW	5-7	3.0	L1	.417	Vs. RH SP	5-5
5	ERI	5-7	3.0	L3	.417	L10	3-7
6	HBG	5-7	3.0	L3	.417	Extras	0-2
Nor	THEAST					One Run	1-3
Rk	Tm	W-L	GB	Stk	%	Day	4-5
1			GD	_		Night	1-2
<u> </u>	POR	9-3	-		.750	Ū.	
2	NH	7-5	2.0		.583		
3	HFD	6-6	3.0	W1	.500		
4	SOM	6-6	3.0	L2	.500		
5	BNG	5-7	4.0	L1	.417		
6	REA	3-9	6.0	L2	.250		

QUICK COMP. LEAGUE BATTING LEADERS Stats BOW ALT Stat Rk Player 12 AVG Prieto .400 AVG .225 .222 HR 1 Kjerstad 5 OPS .683 .687 HR 3 Mayo 3 R Rhodes RBI 3 10 50 64 HR 12 Kjerstad 12 13 2B 18 16 Н Prieto 20 1 3B 0 112 SO 108 BB 45 60 SB 12 10 LOB 84 97 2.59 4.00 ERA WHIP 1.41 1.15 IP 107.2 108.0 ĸ 104 106 LEAGUE PITCHING LEADERS BB 48 56 2.17 K/BB Stat Rk Player 1.89 # HR 12 10 ERA 3 McDermott 0.68 sv WHIP 2 Stallings 0.60 6 5 Opp HR 1 Roth

HEAD-TO-HEAD RESULTS

Date	Time	Орр	Final	H2H Rec
4/18	6:00PM	@ ALT	L / 6-1	0-1
4/19	11:00AM	@ ALT	W / 9-3	1-1
4/20	6:00PM	@ ALT	L / 2-1	1-2
4/21	6:00PM	@ ALT		
4/22	4:00PM	@ ALT		
4/23	1:00PM	@ ALT		
5/16	6:35PM	ALT		
5/17	6:35PM	ALT		
5/18	6:35PM	ALT		
5/19	7:05PM	ALT		
5/20	6:35PM	ALT		
5/21	1:05PM	ALT		
6/20	6:00PM	@ ALT		
6/21	6:00PM	@ ALT		
6/22	6:00PM	@ ALT		
6/23	6:00PM	@ ALT		
6/24	6:00PM	@ ALT		
6/25	6:00PM	@ ALT		
8/15	6:35PM	ALT		
8/16	6:35PM	ALT		
8/17	6:35PM	ALT		
8/18	7:05PM	ALT		
8/19	6:35PM	ALT		
8/20	1:05PM	ALT		

UPCOMING SCHEDULE AND PROBABLE STARTERS

1	4/22	@ ALT	4:00 PM	RHP Garrett Stallings (0-0, 1.80 ERA) vs. RHP Aaron Shortridge (1-1, 8.00 ERA)
	4/23	@ ALT	1:00 PM	RHP Chayce McDermott (1-1, 0.68 ERA) vs. RHP Kyle Nicolas (1-1, 5.97 ERA)
l	4/25	vs. RIC	11:05 AM	TBA vs. TBA

LAST GAME

The Baysox dropped a tight affair with the Altoona Curve by a 2-1 final Thursday night. Bowie starter Justin Armbruester and Altoona's Jared Jones matched each other with four scoreless innings to open. The Baysox broke the deadlock in the fifth with three-consecutive hits from the top of their order, as Cesar Prieto singled home Heston Kjerstad to give Bowie a 1-0 lead. Armbruester went on to pitch 5-1 scoreless innings, with southpaw Easton Lucas helping him out of a jam in the sixth. However, in the seventh, the wheels fell off for Bowie. The Baysox committed two errors in the frame via pitcher Conner Loeprich and catcher Ramon Rodriguez, which led to a pair of unearned runs for the Curve, and a 2-1 Altoona lead. Despite totaling nine hits on the evening, the Baysox could not generate much offensively and went down quietly for the remainder of the evening.

TODAY'S OPPONENT

The Altoona Curve are off to a 3-6 start and currently bottom of the Southwest division, albeit only two games out of first place. The Double-A affiliate of the Pittsburgh Pirates, Altoona currently roster six of the organization's top-30 prospects, via MLB Pipeline. Headlining the roster is C Henry Davis (No. 3 PIT/ No. 57 overall), who is hitting .226 entering the series with a pair of home runs, six runs batted in and an OBP of .385. Other top prospects include INF Liover Peguero (No. 6 PIT), RHPs Jared Jones (No. 11 PIT) and Kyle Nicolas (No. 20 PIT), along with OF Matt Gorski (No. 17 PIT) and Matt Frazier (No. 23 PIT). Notable standouts through the first nine games include Frazier, who's hitting a team-high .313 and slugging a team-best. 594. His 10 hits and five extra-base hits are both fourth-most in the Eastern League. As a team, the Curve enter the series tied atop the Eastern League with 12 home runs and second with a .730 OPS. However, Altoona also enters tied for the most errors in the league with 13, along with the second-worst team fielding percentage at .960. The Curve are led by first-year manager Callix Crabbe, who managed in the Pirates' system in High-A Greensboro last season.

TODAY'S OPPOSING STARTER

The Curve look to start right-hander Sean Sullivan for tonight's contest. Sullivan's Double-A career is a short one thus far, as he made his debut at the level in Erie this past Saturday, firing 2.1 shutout innings for Altoona in the start. Sullivan only allowed two hits and one walk with three strikeouts, but threw just 54 pitches. A 8th round draft pick of the Pirates in 2021 from the University of California, Berkeley, Sullivan pitched well in his debut pro-season for High-A Greensboro in 2022. Working primarily as a starter, Sullivan pitched to a 4.68 ERA through 75 innings, allowing 75 hits and 27 walks while striking out 84 batters. Sullivan held left-handed batters to a .234 average, versus a .274 average for right-handers. He did deal with multiple stints on the injured list towards the back-half of last season, including 7/9-7/27, being placed back on 8/21 through the end of the season. The right-hander features a low-90s tailing fastball, alongside a mid-80s changeup and slider.

HAIL CÉSAR

INF César Prieto has had a phenomenal start at the plate to begin the 2023 season. Prieto leads the Eastern League with 17 hits. Yesterday's two-hit performance was his the fifth multi-hit game of his Dobule-A career-best 10-game hitting streak. That streak is also the longest across the Eastern League thus far in 2023. Prieto's previous Double-A best was an 8-game hitting streak for Bowie last season that spanned from 5/28-6/7, including a 8-for-22 (.364) series in Altoona. Prieto's longest hit-streak in Minor League Baseball is 12 games, with 10 of those contests coming at the High-A level with Aberdeen before he was initially called up to Bowie on 5/24/22 for the final two games of that streak. Prieto is batting .415 during his current hot stretch.

MOUND REBOUND

The pitching staff as a whole has bounced back nicely for Bowie so far in 2023. After posting a 4.42 staff ERA last season, Bowie has the second-best team ERA in the Eastern League, and the third-best in all of Double-A, through 11 games at 2.80. Bowie arms have limited the free passes, with the second fewest number of HBP (3) and walks (44) in the league. The Baysox have also held the opposition to a .216 average with runners in scoring positon.

GETTING STARTED ON THE RIGHT FOOT

The Baysox have gotten off to stellar starts throughout the early phase of the 2023 season. Bowie has scored first in 10 of its first 11 games - the only Eastern League team to have done so. Out of those nine opening scores, seven of them have crossed the plate in the first two innings. The Baysox 14 runs across the first two innings are second-most in the Eastern League. Only Altoona has scored more often in the first two frames, with 17 runs. Bowie starting pitching has also done it's part. Baysox starters have a collective 2.22 ERA on the season, along with four outings of at least five shutout innings. Bowie's +12 run differential in the first two frames is by far its best two-inning window in 2023. The second best window of consecutive innings for the Baysox is the sixth and seventh innings, with a +6 run differential.

'ODAY'S STARTING PITCHER

F POV

LONGEST SCORELESS STREAK

GAME	Logs									*Ri	LIEF AP	PEARANCE	L/L 6'3" 185 LBS 4/12/2000 TRADE - 2022 (MIN	
Ga 4/8 @	HFD	IP H 3.0 4	R EF	BB 3	K HF 3 0	R WP	Pit/s	39	BF	6.		Res L		_
4/15	AKR W	5.0 2	0 0	2	7 0	0	79/	50	20	2.	25	W	No. 13 overall prospect in the Orioles' system, per MLB Pipeline Also rated as the No. 54 overall prospect in all of baseball per ESPN's Kiley McDaniel.	١.
CAREE	R STATISTICS	5											Made his Double-A debut for Bowie on 8/19 after being traded to 2 Baltimore just over two weeks prior from Minnesota in the Jorge	
Yr 2021 2021	Tm TOTAL	G/S 4/3 1/1	0-0		0.90	IP 10.0 2.0	H 7	R 2	ER 1 1	<u>K BB</u> 9 2	HR 0	0.90	Ballson Criginally drafted by the Twins in the third round of the 2021	
2021 2021 2022	TWI FTM TOTAL	3/2 24/23	0-0 0-0 10-1	0/0 0/0 0 0/0	0.00 1.13 4.50	8.0	6 96	0 2 65		5 0 6 2 48 39	0 14	0.50 1.00 1.18	3 Originally drafted by the Twins in the third round of the 2021 draft out of Nebraska	
2022 2022	CR ABD	16/16 2/2	6-8 2-0	0/0 0/0	4.46 0.00	78.2 12.0	71 4	47 0	39 1 0 1	07 26 5 2	9 0	1.23 0.50		
2022 2022 2023	TOTAL BOW BOW	18/18 6/5 2/2	8-8 2-2 1-0	0/0 0/0 0/0	3.87 6.94 2.25	90.2 23.1 8.0	75 21	47 18 2		22 28 26 11	9 5	1.14 1.37 1.38		
2023	CAREER				4.09		109	69	60 1	77 46	14	1.17		

-

ACTIVE SCORELESS STREAK

6.0

4/8-Pres

CAREER VS. THIS ORGANIZATION

Ì	Date	Gm	W-L	IP	Н	R	ER	К	BB	HR
	8/25/2022	BOW vs. ALT	W	5.0	4	5	5	7	2	2

CAREER VS. THIS TEAM[^]

Plaver	н	AB	2B	3B	HR	RBI	K	BB	GIDP
Andres Alvarez	0	2	0	0	0	0	1	0	0
Matt Fraizer	0	2	0	0	0	0	0	0	0
Connor Scott	0	2	0	0	0	0	2	0	0

SPLIT STATISTICS[^]

Split	GP/S	Rec	ERA	IP	K	BB	HR	WHIP							•
Home Games	1/1	1-0	0.00	5.0	7	2	0	0.80	Scoring Position	.100	0.67	5	1	0	
Away Games									Bases Loaded						
Day Games	1/1	0-0	6.00	3.0	3	3	0	2.33	Leading Off	.000	2.25	1	3	0	
Night Games			0.00						vs Right	.263	1.85	7	3	0	
April	2/2	1-0	2.25	8.0	10	5	0	1.38	vs Left	.091	0.90	3	2	0	

STATISTICS BY INNING

Split	1	2	3	4	5	6	7	8	9
R/ER	0/0	2/2	0/0	0/0	0/0				
ERA	0.00	9.00	0.00	0.00	0.00				
WHIP	1.00	2.00	1.50	1.00	1.00				
HR	0	0	0	0	0				

-	ADVANCE	D STATIST	TICS (PER I	ANGRAPH	IS)		
ī	BABIP	GB/FB	HR/FB	LD%	Pull%	Cent%	Oppo%
	.203	1.03	0.12	13.8%	50.6%	21.7%	27.7%

	Season	I Н IGHS	CAREER HIGHS								
Stat	Stat	Game	Dec/Res	Stat	Game	Dec/Res					
IP	5.0	4/15 v AKR	W/W	6.0	8/31/22 @ ERI	W/W					
Н	4	4/8 @ HFD	ND/L	8	6/24/22 v WM	ND/L					
R	2	4/8 @ HFD	ND/L	8	7/23/22 v PEO	L/L					
ER	2	4/8 @ HFD	ND/L	8	7/23/22 v PEO	L/L					
HR	0	4/15 v AKR	W / W	2	8/25/22 v ALT	W / W					
K	7	4/15 v AKR	W/W	11	7/6/22 v QC	L/L					
BB	3	4/8 @ HFD	ND/L	4	7/23/22 v PEO	L/L					
Pitches	79	4/15 v AKR	W/W	94	6/30/22 @ WIS	L/L					
Strikes	50	4/15 v AKR	W/W	70	7/6/22 v QC	L/L					

ACTIVE ROTATION[^]

Pitcher	W	L	ERA	WHIP	G	GS	IP	ER	R	Κ	BB	HR	BAA	GIDP	HBP	WP	PO
Justin Armbruester	1	1	1.26	1.26	3	3	14.1	2	2	11	6	0	.231	2	0	1	0
Chayce McDermott	1	1	0.68	0.90	3	2	13.1	1	2	17	7	0	.109	1	0	0	0
Cade Povich	1	0	2.25	1.38	2	2	8.0	2	2	10	5	0	.200	0	0	0	1
Garrett Stallings	0	0	1.80	0.60	2	2	10.0	2	2	7	0	1	.171	0	0	1	0
Carlos Tavera	0	0	3.68	1.23	2	1	7.1	3	3	8	5	1	.160	0	0	1	0

OUALIEED DITCHING LEADEDS

QUALIFIED PITCHING	LEADER	5								SPLITS		
Player	W	Player	L	Player	SV	Player	ERA	Player	IP	Starters	-	Relievers
Justin Armbruester	1	Justin Armbruester	1	Nolan Hoffman	2	Chayce McDermott	0.68	Justin Armbruester	14.1	3-3	W-L	2-4
Connor Gillispie	1	Kyle Bradish	1	Chayce McDermott	1	Justin Armbruester	1.26	Chayce McDermott	13.1	2.00	ERA	3.86
Easton Lucas	1	Jensen Elliott	1	-		Connor Gillispie	1.64	Connor Gillispie	11.0	54.0	IP	53.2
Chayce McDermott	1	Nolan Hoffman	1			Garrett Stallings	1.80	Garrett Stallings	10.0	53	BB	51
Cade Povich	1	Conner Loeprich	1			0		Cade Povich	8.0	22	HR	26
Player	WHIP	Player	K	Player	BB	Player	HR	Player	Н	.189	BAA	.200
Garrett Stallings	0.60	Chayce McDermott	17	Chayce McDermott	7	Houston Roth	3	Justin Armbruester	12	1.09	WHIP	1.21
Chayce McDermott	0.90	Justin Armbruester	11	Justin Armbruester	6	Antonio Velez	2	Xavier Moore	8	.620	Strk%	.620
Connor Gillispie	1.09	Connor Gillispie	11	Connor Gillispie	5	Kyle Bradish	1	Houston Roth	8	0.95	GO/AO	1.41
Justin Armbruester	1.26	Cade Povich	10	Cade Povich	5	Tyler Burch	1	Connor Gillispie	7	2.41	K/BB	1.96
		Carlos Tavera	8	Houston Roth	5	Connor Gillispie	1	Cade Povich	6	6.17	H/9	6.54

^STATISTICS WITH BOWIE ONLY

CAREER NOTES Went 2-2 with a 6.94 ERA in 6 appearances (5 starts) for the Baysox last season. Had a sensational start to his time in the Orioles' system, winning the

2H, 3BB, 7K

organization's Pitcher of the Month honors after 4-0 with a 2.57 ERA with 34 strikeouts to just 7 walks across 28 innings, between Aberdeen and Bowie Struggled in September, as he allowed 10 ER in 7.1 IP in the month, including allowing 4 in 1.2 innings against Akron in the season's final game on 9/18, in what would be4 a loss to eliminate the Baysox from postseason contention. Had a 4.08 ERA in 20 appearances (19 starts) for the Twins' organization across two seasons.

Spent parts of two seasons with the Nebraska Cornhuskers, only full season was 2021, where he finished 6-1 with a 3.11 ERA in 81 innings.

NOTES BY OUTING[^]

4/8

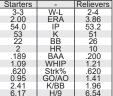
SwStr% Pitches/IP

Allowed two early baserunners in the first with none out, but stranded both. Got two quick ground outs in the second inning, but allowed the next four batters to reach, including three hits, needing 28 pitches in the inning. Faced the minimum in the third. Struck out five of the first eight batters faced. Allowed two baserunners in the third, only inning to allow multiple runners.

Reliever Miscellaneous

RELIEVER MISCELLANI	:003						
Pitcher	1st Batter Faced/Retired (HR/K/BB)	Sv	SVO	Sv%	IR	IRS	%
Tyler Burch	3/2 (0/0/1)	0	0		0	0	
Jensen Elliott	3/2 (0 / 0 / 1)	0	0		3	0	0
Connor Gillispie	3/3 (0 / 2 / 0)	0	0		0	0	
Nolan Hoffman	3/1 (0 / 1 / 0)	2	2	100.0%	0	0	
Conner Loeprich	3/1 (0 / 1 / 2)	0	2	0.0%	2	1	50.0%
Easton Lucas	3/2 (0 / 1 / 1)	0	0		2	0	0
Xavier Moore	2/1 (0 / 1 / 0)	0	0		2	2	100.0%
Houston Roth	2/1 (0/0/0)	0	0		0	0	
Kade Strowd	3/3 (0 / 0 / 0)	0	0		2	1	0.5
Peter Van Loon	1/0 (0 / 0 / 0)	0	0		0	0	
Antonio Velez	2/1 (1/0/0)	0	1	0	0	0	

SOUTE



PITCHING INFORMATION

TYLER BURCH

	La	st Five G	ames	(^GS / *	GF)			1			Nith BOV	N)
Date	Dec	IP(Pit)	R/ER			BB	IR/S		Split		HR	΄ Κ/BB
4-8 @ HFD	н	1.0(23)	0/0	1/0		/0	0/0		Home		1	1
4-15 v AKR	ND	1.0(27)	2/2	1/1		/1	0/0		Away		0	00
4-20 @ ALT	ND*	1.0(17)	0/0	0/0	0	/0	0/0		VLHÊ		1	00
-									VRHF		0	2
									RISF	.000	0	00
					Career \$							
Yr	W-L	Sv/O/H	ERA	GP/S		P	K/BI		R/EF			HBP/WP
2019	4-1	1/1/1	1.51	12/4/		5.2	34/6		8/6	29/2	0.98	1/1
2021	5-3	7/9/7	4.12	35/0/2			64/1		26/20		1.17	2/6
2022	0-5	2/4/1	5.40	33/0/			45/1		33/27			3/4
2023	0-0	0/0/1	6.00	3/0/		.0	3/1		2/2	2/1	1.00	1/0
Career	9-9	10/14/10	3.89	83/4/3	38 12	7.1 [·]	146/3	38	69/55	5 113/2	1 1.19	7/11
					High							
	IP			R	ER	HF			<	BB	Pit	Stk
Season	1.0(3			2(1x)	2(1x)	1(1			1x)	1(1x)	27(1x)	15(1x)
Season	4-2			4-15	4-15	4-1			-8	4-15	4-15	4-15
Career	5.0(1			4(2x)	4(1x)	2(1			2x)	2(6x)	65(1x)	43(1x)
Career	8-24-			-2-22	6-2-22	5-26	-22	8-2	9-19	6-18-22	7-31-19	7-31-19
		Scorele								Adv.		
Active	1.0				I, 0BB, (Str%	GB/FB	LD%	HR/FB
Longest	1.0) 4/20)-	OF	1, 0BB, 0)K		14.	.0%	1.5	0.0%	0.5
					Quick	Hit:						

R/R | 6'2" | 190 LBS | 9/2/1997

TRADE - 2021 (PHI)

Quick Hit: Opponents hit .388 against him with RISP in 2022. Finished final two months of the season with a 2.75 ERA in 16.1 IP but missed the last series of the 2022 season due to injury. Walked off in his first series against the Phillies' organization after being traded - Allowed a one-out two-RBI single in the 11th inning on 5/13, and a leadoff sole home tun by Logan O'Hoppe in the seventh inning on 5/15 @ Reading. I/I no 201, appeared for four different Minor League teams between two organizations. He made nine appearances with Bowie, three appearances with Aberdeen, eight appearances with Jersey Shore, (High-A, PHI) and 15 appearances with Clearwater (Low-A, PHI) // Traded to Baltimore on July 30, 2021, in exchange for SS Freddy Galvis. I/I no 2019, was the final pitcher for a combined no-hitter with the GCL Phillies West, throwing a perfect ninth inning to complete the 5-0 win against the GCL Phillies East, his own teammates. // Initially signed by the Phillies as a Non-Drafted Free Agent in 2019 out of Lewis-Clark State College in his home state of Idaho.

JENSE	N E	ELLIC)T]	Γ			Drai				4/8/1997 анома St.)
		st Five G			GE)				Splits (V		
Date	Dec	IP(Pit)	R/ER			BB IF	R/S	Split	BAA	HR	K/BB
4-8 @ HFD	L*	1.2(21)	1/0	1/0			0/0	Home		0	00
4-14 v AKR	ND*	1.1(20)	0/0	0/0	1	/0 2	2/0	Away	.200	0	1
4-19 @ ALT	ND	0.2(13)	0/0	1/0	0	/1 1	/0	VLH P		0	1
Ŭ		, ,						VRHP	.200	0	~~~~~~~~~~~~~~~~~~~~~~~~~~~~~~~~~~~~~~~
								RISP	.333	0	0
				(Career S	Stats					
Yr	W-L	Sv/O/H	ERA	GP/S/			/BB	R/ER		WHIP	HBP/WP
2019	0-0	0/0/2	1.40	10/7/			5/10	4/4	16/0	1.01	0/3
2021	4-2	0/1/0	4.65	22/6/			9/13	35/26		1.55	4/5
2022	7-3	2/7/6	4.26	36/0/1			3/15	35/30		1.50	3/3
2023	0-1	0/0/0	0.00	3/0/2			2/2	1/0	2/0	1.09	0/0
Career	11-6	2/8/8	3.78	71/13/	17 14	3.0 11	4/40	75/60	163/13	3 1.42	7/11
					High	s					
	IP	H		R	ER	HR		K	BB	Pit	Stk
Season	1.2(1			1(1x)	0(3x)	0(3x)		(2x)	1(2x)	21(1x)	13(1x)
Ocason	4-8			4-8	4-19	4-19		-14	4-19	4-8	4-8
Career	5.0(1			5(1x)	4(3x)	2(1x)		(3x)	3(2x)	69(1x)	42(1x)
Carcer	9-14-			-4-22	5-4-22	9-18-2	<u>2 4-1</u>	15-22 7		9-14-21	9-14-21
		Scorele							Adv. S		
Active	2.0				, 1BB, 1				GB/FB	LD%	HR/FB
Longest	2.0	$\frac{4/1}{2}$, 1BB, 1			1.6%	0.7	28.6%	0.0

Longest 2:0 4/15- 1H, 18B, IK 14.0% 0.7 28.0% 0.0 Quick Hit: Dealt a walk-off L in HFD for BOW's first L of the yr (on his 26th B-Day) Third-most appearances across Onoles' system in 2022. // Joined Bowie on 5/4 after starting the season with High-A Aberdeen. // Made four appearances with the IronBirds, going 1-0 while allowing four earned runs in 12 Innings of work, while three earned runs were limited to just one outing Also struck out 12 batters and walked one. // In 2021, made most of his appearances with Low-A Delmarva, but missed most of June with highury before a short rehab stint in the Florida Complex League. // With Delmarva in 2021, he went 4-1 with a 4.37 ERA, striking out 34 and only walking nine in 45.1 innings. // Spent four seasons pitching at Okhanom State University but missed the majority of two seasons due to Tommy John Surgery. // Brother Jake was drafted by the Chicago White Sox, and most recently played in the Toronto organization, appeared with New Hampshire in 2022. Had signed to play with Atlanta in 2023, but elected retirement.

CONN	ND	GII	110	DIF							11/10/1997
CONN		-	-					D	-		2019 (VCU)
	La	st Five G							Splits (V		
Date	Dec	IP(Pit)	R/ER					Split		HR	K/BB
4-7 @ HFD	ND^	3.0(61)	0/0	3/0		2 0/	0	Home		1	5
4-13 v AKR	ND*	4.0(56)	1/1	1/1				Away		0	2 5 2
4-19 @ ALT	W*	4.0(57)	1/1	3/0	2	2 0/	0	vLH₽́	.200	1	5
Ŭ		、						VRHF	.100	0	2
								RISP	.000	0	00
					Career S	Stats		·			
Yr	W-L	Sv/O/H	ERA	GP/S	F II	⊃ K/E	3B	R/ER	H/HR	WHIP	HBP/WP
2019	0-0	4/5/0	1.77	14/0/	10 20	.1 21	/5	4/4	13/0	0.89	1/0
2021	4-8	2/3/1	4.97	21/12	2/2 79	.2 78/	29	46/44	70/16	1.24	2/4
2022	8-5	0/1/0	3.79	25/14	1/4 97	.1 113	/48	47/41	72/18	1.23	8/6
2023	1-0	0/0/0	1.64	3/1/	2 11	.0 11	/5	2/2	7/1	1.09	1/0
Career	13-13	6/9/1	3.93	63/27	/18 20	3.1 223	/87	99/91	162/35	1.20	12/10
					High	S					
	IP	Н		R	ER	HR		К	BB	Pit	Stk
0	4.0(2	x) 3(2	x) ′	1(2x)	1(2x)	1(1x)	5	(1x)	2(2x)	61(1x)	37(1x)
Season	4-19			4 ` -19́	4-19	4-13		-13	4-19	4-7	4-7
0	6.0(5			7(2x)	7(1x)	4(2x)		(2x)	6(1x)	91(1x)	58(1x)
Career	7-4-2		21 6-	20-21	6-20-21	6-29-22	5-1	19-22	5-31-22	7-4-22	6-29-22
		Scorele					T		Adv. S		
Active		2 2 51 610					Sw	/Str%	GB/FB	LD%	HR/FB
Longest								3.8%	3.0	25.0%	0.3
					Quick I	-lit:					

Sixth-most strikeouts and innings across the Orioles' system in 2022, along with the third-most wins. Held opponents to a. 183 average with runners in scoring position. // Threw four, one-hit, shutout innings and picked up a save for Aberdeen in the South Atlantic League Division Series vs Brocklyn. // Named South Atlantic League pitcher of the Week on May 15, after twirling six shutout innings with eight strikeouts against Hudson Valley. Part of a month where he pitched to a 1.64 ERA and held opponents to a. 116 average. // Spent all three seasons in Aberdeen, but due to the reclassification of minor league baseball, advanced to High-A from Single-A short season in between 2019 and 2021. // Spent three seasons starting games for VCU. Was first-leam all-conference as a senior, posting a 2.50 ERA through 20 starts and 86.1 innings. His 118 strikeouts in 2019 are fourth-most in program history.

NOLAN HOFFMAN

R/R | 6'4" | 190 LBS | 8/9/1997 MILB RULE 5 DRAFT - 1ST ROUND 2021 (SEA)

Last Five Games (^GS / *GF)	Splits (With BOW)
Date Dec IP(Pit) R/ER H/HR K/BB IR/S	
4-7 @ HFD Sv* 1.0(12) 1/1 2/0 0/0 0/0	Home .200 1 ∞
4-12 v AKR Sv* 1.0(7) 0/0 0/0 1/0 0/0	Away .400 0 0
4-16 v AKR L* 2.0(20) 2/1 2/1 2/0 0/0	vLHP .375 1 ∞
	vRHP .143 0 ∞
	RISP .333 1 ∞
Career Stats	
Yr W-L Sv/O/H ERA GP/S/F IP K/BE	B R/ER H/HR WHIP HBP/WP
2018 2-3 4/5/3 2.16 21/0/12 25.0 23/8	
2019 0-1 4/4/0 1.08 9/0/7 8.1 7/4	2/1 4/0 0.96 0/0
2021 1-2 6/7/2 3.53 37/2/25 51.0 55/14	
2022 2-2 0/2/1 3.62 20/0/6 27.1 25/9	9 15/11 28/1 1.35 3/1
2023 0-1 2/2/0 4.50 3/0/3 4.0 3/0	
Career 5-9 16/20/6 3.11 90/2/53 115.2 113/3	35 51/40 96/4 1.13 9/8
Highs	
IP H R ER HR	K BB Pit Stk
Season 2.0(1x) 2(2x) 2(1x) 1(2x) 1(1x)	2(1x) 0(3x) 20(1x) 17(1x)
4-10 4-10 4-10 4-10 4-10	4-16 4-16 4-16 4-16
Career 3.0(1x) 6(1x) 6(1x) 5(1x) 1(4x)	5(1x) 2(7x) 41(1x) 29(1x)
9-15-21 9-7-22 9-7-22 9-8-21 4-16-23	<u>9-15-21 9-16-22 8-17-21 8-17-21</u>
Scoreless Streaks	Adv. Stats
	SwStr% GB/FB LD% HR/FB
Longest 2.0 4/12- 0H, 0BB, 3K	7.7% 1.5 16.7% 0.3
Quick Hit:	

Has missed 191 games between two seasons of injury. // Pitched for Scottsdale in the 2022 Arizona Fall League. Allowed 5 ER in 12. 1IP, with 17 strikeouts compared to just 2 walks. // Missed 71 games on the Injured List stint that began on May 31st. Activated on 8/23, finishing the season with scoreless performances in 5 of his final 6 outings, despite allowing 6 runs (4 ER) in an inning to Richmond on 9/7. Did not throw more than 10 innings in a month (May) all season. // Selected as the first overall pick in the Minor League portion of the Rule 5 draft in December 2021. // In 2021, appeared in 13 games for High-A Everett, and 24 games for Low-A Modesto. // His 37 appearances were the sixth-most in the Seattle organization, while his 25 games finished were the most in the system. // Only made nine appearances in 2019 before being shut down at the end of April and requiring Tommy John surgery. // Initially drafted by Seattle in the 5th round of the 2018 draft out of Texas A&M University. // Played two seasons at Hutchison Valley CC prior to transferring to Texas A&M.

CONNER LOEPRICH

R/R | 6'3" | 215 LBS | 9/13/1997

COMM	LN	LUL	r ni	СП	1					TRADE -	2020 (PIT)
	La	st Five G	ames	(^GS /	*GF)				Splits (\	Nith BO	V)
Date	Dec	IP(Pit)	R/ER	` H/H	R ′K/	BB	IR/S	Split	BAÀ	HR	΄ K/BΒ
4-8 @ HFD	ND	0.2(15)	0/0	0/0) 2	/1	2/1	Hom		0	1
4-15 v AKR	ND*	1.0(13)	0/0	0/0		/1	0/0	Awa		0	1.5
4-20 @ ALT	L	1.0(30)	2/0	2/0) 1	/1	0/0	VLHF		0	3
_								VRH		0	0.5
								RISE	<u>.143</u>	0	3
					Career \$						
Yr	W-L	Sv/O/H	ERA	GP/S			K/BB	R/EF			HBP/WP
2018	1-4	7/7/1	2.83	22/0			31/14	12/9		1.12	1/2
2019	5-4	1/2/6	3.94	33/8			95/25	51/42			5/10
2021	2-5	0/0/0	5.63	14/1			57/16	35/3			1/9
2022	3-1	6/6/4	4.50	32/3			77/27	36/36			0/10
2023	0-1	0/2/0	0.00	3/0		.2	4/3	2/0	2/0	1.88	1/1
Career	11-15	14/17/11	4.30	104/2			64/85	136/12	22 266/28	3 1.37	8/32
					High						
	IP			R	ER	HR		K	BB	Pit	Stk
Season	1.0(2			2(1x)	0(3x)	0(3)		2(1x)	1(3x)	30(1x)	18(1x)
Jeason	4-2			4-20	4-20	4-20		4-8	4-20	4-20	4-20
Career	6.0(3			7(1x)	7(1x)	3(1)		I0(1x)	4(1x)	91(1x)	62(1x)
Career	8-27-			-16-21	7-16-21	4-12-	<u>22 7</u>	<u>7-5-19</u>	8-28-21	9-15-21	8-27-19
		Scorele	ss Stre	eaks					Adv.		
Active								wStr%	GB/FB	LD%	HR/FB
Longest	1.2	2 4/8	3	0	<u>H, 2BB, 3</u>	3K	1	10.7%	1.0	0.0%	0.0
	Qu	ick Hit: A	lowed	2 IR to	score in	seaso	n debi	ut, blow	ing a sav	е	

Quick Hit: Allowed 2 IR to score in season debut, blowing a save Led the Baysox in saves last season while ranking 5th in the Orioles' system. Also had the 4th-most strikeouts and innings in Bowie. // Second pitch thrown in his Double-A career was a solo HR. Leoprich would go on to allow a career-high three home runs to the Rumble Ponies in a 9-4 Bowie loss on 4/1.2. Pitched four, one-hit, shutout innings to pick up the save against Harrisburg on 67. After pitching to a 10.61 ERA in April and May, rebounded with a 1.71 ERA through the month of August. Pitched to a 0.90 ERA in 201P during day games, as opposed to a 5.88 ERA in 52.1P during night games. (J in 2021, made 11 appearances for High-A bedreden, and three for FCL Orioles. // Made six appearances (four starts) with the Mesa Solar Sox in the Arzona Fall League in 2021. 2-1 H 33 ERA / 15 K / 18 Bb / 19.11P / Traded to Baitimore on September 20, 2020 from Pitsburgh in exchange for cash and International bonus pool capacity. // Tom meniscus in his left knee kept him from making his start in 2021 funding list, including five home runs. Allowed only 18 earned runs over his following 38 innings to complete the season. // After initially being drafted as a reliever, began the transition into more starting roles in May 2019. Made 33 appearances out of the bullpen before do California // Only a part-time starter at Saint Mary's. made 11 starts in 38 career appearances. Played with 2021 NL Cy Young Award Winner Corbin Burnes during his freshman season at Saint Mary's.

EASTON LUCAS

L/L | 6'4" | 180 LBS | 9/23/1996

LUZIC		LUC								IRADE -	2019 (MIA)
	La	st Five G	ames	(^GS /	*GF)				Splits (V	/ith BO\	N)
Date	Dec	IP(Pit)	R/EF	₹`H/H	R ′ K/	BB IR	/S	Split	BAÀ	HR	K/BB
4-7 @ HFD	W	1.0(20)	0/0	0/0) 2	/0 0/	0	Home	e .000.	0	00
4-15 v AKR	ND	2.0(28)	0/0	0/0) 4	/0 0/	0	Away	.000	0	2
4-20 @ ALT	н	0.2(10)	0/0	0/0) 0.	/1 2/	0	vLHÞ	.000	0	2
-		. ,						VRHF		0	00
								RISP	.000	0	0
					Career S						
Yr	W-L	Sv/O/H	ERA	GP/S	S/F II	P K/E	3B	R/ER	H/HR	WHIP	HBP/WP
2019	1-2	0/0/1	3.63	13/9		.2 41	/9	14/14	29/3	1.10	2/1
2021	3-1	1/2/1	3.96	27/0	/8 38	3.2 50/	13	19/17	35/5	1.24	3/2
2022	3-1	1/3/5	4.76	32/0	/9 56	6.2 65/	25	32/30	50/6	1.32	3/4
2023	1-0	0/0/1	0.00	3/0/	0 3	.2 6/	1	0/0	0/0	0.27	0/0
Career	8-4	2/5/8	4.11	75/9/	17 13	3.2 162	/48	65/61	114/14	1.21	8/7
					High	s					
	IP	H		R	ER	HR		K	BB	Pit	Stk
Season	2.0(1			0(3x)	0(3x)	0(3x)		1x)	1(1x)	28(1x)	18(1x)
Season	4-1			4-20	4-20	4-20		15	4-20	4-15	4-15
Career	4.0(1			6(1x)	6(1x)	2(1x)			2(12x)	55(1x)	39(1x)
Career	8-2-1			3-18-19	8-18-19	8-18-19	8-7	7-19 8	3-23-22	8-7-19	8-7-19
		Scorele							Adv. S		
Active	3.2				H, 1BB, 6				GB/FB	LD%	HR/FB
Longest	3.2	4/7-F	res	0	<u>H, 1BB, 6</u>	<u>SK</u>	16	.7%	3.0	0.0%	0.0
					Quick I	Hit:					

Conceded 4 ER in 11 IP for Scottsdale in the 2022 Arizona Fall League – striking out 14 and walking 7. // Tied for the second-most appearances for the Baysox and the seventh-most through the Orioles' system in 2022. Held left-handed hitters to a .203 average. // Allowed 20 ER over 20 IP in May and June, before not allowing a run in 10 IP during the month of July. Ended an up-and-down 2022 season on a sour note, allowing 7 ER across his final 8.2. IP through the month of September. // 27 appearances for Aberdeen in 2021 was one shy of tyng the team high. // Second season in the Orioles organization after being traded from Miami in exchange for 28 Jonathan Villar in December of 2019, who has now been a part of eight organizations, and is currently a FA. // Initially drafted in the 14th round of the 2019 draft by Miami out of Pepperdine. Threw a complete game on 3/23/19 against Gonzaga. // Oldest of seven children.

PITCHING INFORMATION

XAVIER MOORE

XAVIE	DЛ	AOO	DE					~	/ 102		1/// 1999
VUAL											2019 (TEX)
	La	st Five G								Vith BO	
Date	Dec	IP(Pit)	R/ER	H/HF			r/S	Split		HR	K/BB
4-11 v AKR	ND*	2.0(36)	2/2	5/0	3/		/0	Home		0	00
4-18 @ ALT	ND	0.2(28)	4/4	3/1	2/	1 2	/2	Away		1	2
-								VLHP		0	2
								VRHF		1	00
								RISP	.625	1	2
					Career S						
Yr	W-L	Sv/O/H	ERA	GP/S/			BB	R/ER			HBP/WP
2017	0-0	2/2/0	3.60	12/0/6			7/8	8/6	15/0	1.53	2/3
2018	0-1	0/1/0	5.30	13/0/6			/10	12/11		1.61	1/4
2019	2-1	0/0/0	5.59	9/4/0			/11	13/12		1.50	1/4
2021	2-4	0/0/3	5.97	21/3/			/25	29/25		1.38	4/5
2022	2-4	10/10/1	1.36	30/0/2			/15	11/5	18/1	1.00	2/8
2023	0-0	0/0/0	20.25	2/0/1			/1	6/6	8/1	3.38	0/0
Career	6-10	12/13/4	4.63	87/7/4			7/70	79/65	5 106/12	2 1.39	10/24
					Highs						
	IP			R	ER	HR		K	BB	Pit	Stk
Season	2.0(1			(1x)	4(1x)	1(1x)		(1x)	1(1x)	36(1x)	26(1x)
Season	4-1			1-18	4-18	4-18		1-11	4-18	4-11	4-11
Career	4.0(4	lx) 6(1	x) 5	5(3x)	5(2x)	3(1x)	7	(1x)	5(1x)	66(1x)	39(2x)
Carcer	5-20-				<u>7-20-21</u>	7-20-21	1 5-1	14-21	<u>7-25-21</u>	5-26-21	5-26-21
		Scorele	ss Stre	aks					Adv. S		
Active									GB/FB	LD%	HR/FB
Longest							19	9.4%	2.0	62.5%	0.0
Quick	< Hit [.] A	llowed a	grand s	slam afte	er allowi	na two ii	nheri	ted runi	ners horr	e on 4/1	8

GUICK FIIT: Allowed a grand slam after allowing two inherited runners home on 4/18 ERA and BAA was lowest, and 15.82 K/9 was highest through Orioles' system among players with at least 30 innings 1022: Had the second-most saves across the Orioles' system. If Was a part of a combined no-fitter with Daniel Lloyd and Peter Van Loon on 6/18/2022 where he contributed a scoreless inith inning. Did not allow an earned run in 6 of final 17 appearances (18.1 innings) in 2022; Alfer recording two shutout innings and a save in postseason action for first-half champion High-Aberdeen. Named SAL 2022 Postseason All-Star. // Began 2021 with Single-A Delmarva, posting a 2.89 ERA through 18.2 innings, before promotion to Aberdeen on 6/25/2021. Allowed 19 earned runs in as many innings for the IronBirds. // Pitched to a 5.59 ERA through 19.1 innings in 2019 for the GCL Orioles. Never appeared for Twins organization but pitched in 25 games in the Texas Rangers organization across the Arizona Complex League and Single-A short season Spokane after being selected by Texas in the 16th round in the 2017 draft.

				-				R/F	8 6'2"	220 LBS	3/9/1998
HOUS	τοι	N RC)Tł	1			D				Aississippi)
	Las	st Five G	ames	(^GS / *	GF)		-	<u> </u>	Splits (V	Vith BOV	N)
Date	Dec	IP(Pit)	R/ER	H/H	R K/	BB IR	₹/S	Split	BAA	HR	K/BB
4-7 @ HFD		4.0(64)	2/2	4/1			/0	Home		2	1
4-14 v AKR	ND	2.2(74)	3/3	4/2	2 3/	/3 0	/0	Away		1	1
								VLHÝ		2	0.7
								VRHP		1	2
								RISP	.167	1	1
			_		Career S						
Yr		Sv/O/H	ERA	GP/S			BB	R/ER			
2019	4-0	0/0/1	1.42	10/4			/13	5/5	19/1	1.01	0/0
2021	8-4	2/2/0	4.54	23/10			/31	48/41	69/8	1.23	4/7
2022	10-5	0/0/0	4.49	26/16			8/42	53/50			4/5
2023	0-0	0/0/1	6.75	2/0/			/5	5/5	8/3	1.95	1/1
Career	22-9	2/2/2	4.13	61/30			9/91	111/10	1 189/22	2 1.27	9/13
					High						
	IP	Н		R	ER	HR		K	BB	Pit	Stk
Season	4.0(1			3(1x)	3(1x)	2(1x)		B(1x)	3(1x)	74(1x)	41(1x)
000001	4-7			4-14	4-14	4-14		4-14	4-14	4-14	4-14
Career	5.2(1			6(4x)	6(4x)	2(4x)		B(1x)	4(2x)	86(1x)	54(1x)
Oaroor	5-11-2			-21-22	6-21-22	4-14-23	<u>3 6-</u>	15-22 8		5-17-22	5-17-22
		Scorele						7. 6/	Adv. S		
Active	3.0	4/7-P	res	11	H, 1BB, 2	2K			GB/FB	LD%	HR/FB
Longest							1:	3.0%	1.1	15.0%	0.4
					Quick I	dit:					

Quick Hit: One of five Orioles' minor league arms to throw over 80 innings each of the past two seasons. // Fifth most innings, eighth most strikeouts and second most wins across the Orioles' system in 2022. // Struck out a career-high eight in four shubut, one-hit innings against Jersey Shore on June 15. Allowed only one earned run across his last 29.2 innings of the season, including four scoreless innings across two postseason outings. // Also spent 2019 in Aberdeen when it was the Single-A short season affiliate of the Orioles, before spending 2020 in Single-A Delmarva. // Pitched in both a starting and relief role for three seasons at Iole Miss after growing up and attending high school in Oxford. Named a Freshman All-American in 2017, with a staff low 1.57 ERA. // Had a 20-strikeout complete game for Elmira in the Perfect Game Collegiate Baseball League in the summer of 2017.

KADE	ST	ROV	VD				L				9/17/1997 T Virginia)
	La	st Five G	ames	(^GS / 3	*GF)			1	Splits ()	With BO	N)
Date	Dec	IP(Pit)	R/ER	H/H	R K/	BB IR	/S	Split			K/BB
4-8 @ HFD	н	1.1(35)	2/0	0/0) 2	/2 0	0	Hom		0	0
4-13 v AKR	ND	1.0(16)	0/0	0/0			/1	Awa		Õ	1
4-18 @ ALT	ND*	3.0(37)	0/0	0/0			/0	VLH		Õ	0.2
							-	VRH		Õ	00
								RISE		Õ	0
					Career S	Stats					
Yr	W-L	Sv/O/H	ERA	GP/S			BB	R/EF	R H/HR	WHIP	HBP/WP
2019	2-0	3/3/1	0.00	13/1/		7.0 19	9/7	1/0	11/0	1.06	0/3
2021	0-3	1/3/4	8.05	21/1			/15	34/34		1.63	2/6
2022	2-1	1/1/2	1.06	13/1			/6	6/2	10/2	0.94	1/1
2023	0-0	0/0/1	0.00	3/0/			/4	2/0	0/0	0.75	0/1
Career	4-4	5/7/8	4.19	50/3/			/32	43/30	68/8	1.29	3/11
					High						
	IP	Н		R	ER	HR		К	BB	Pit	Stk
Season	3.0(1	x) 0(3	x) 2	2(1x)	0(3x)	0(3x)	2	(1x)	2(1x)	37(1x)	21(1x)
Season	4-1			<i>à-8</i> ′	4-18	4-18		à-8´	<u>4-8</u>	4-18	4-18
0	3.0(3	3x) 8(1	x) (6(1x)	6(1x)	2(1x)	5	(1x)	3(3x)	57(1x)	41(1x)
Career	4-18-			16-21	7-16-21				4-15-22	7-16-21	7-16-21
		Scorele		aks					Adv.		
Active	4.0				H, 2BB, 1	1K	Sw	/Str%	GB/FB	LD%	HR/FB
Longest	4.0) 4/1	3-		H, 2BB, 1		7	.8%	1.5	0.0%	0.0
					Quick	Hit:					

2023 Spring Training NRI – Allowed an earned run with four walks and two strikeouts in two-thirds of an inning against Detroit on 226. // Limited to 17 regular season innings in 2022 due to injury. Placed on the IL on 5/21 after eight innings and just one earned run allowed to start the season for High-AAberdeen. Sent on a rehab assignment on 8/12 to the FCL Orioles, before being sent back to Aberdeen four days later. Plitched 11 innings to close out the season for the IronBirds, including four innings of postseason action, which ended with him allowing three earned runs in the seventh inning of game three in the South Atlantic League Championship Series – a game the IronBirds would lose 4-0. // Saw 2021 season end in late August, also due to injury in Aberdeen. His EFA and BAA were both a team worst for any picher with at least 20 innings. // Piched for the IronBirds in 2019 as the A-SS affiliate for the Orioles in 2019. // Played three seasons for West Virginia – two as a full-time starter. His 36 career starts are eighth in school history. in school history

PETER VAN LOON

R/R | 6'2" | 175 LBS | 1/7/1999

R/R | 6'5" | 210 LBS | 2/18/1999 DRAFT - 16TH ROUND 2021 (UC IRVINE)

								PRATT	10111110	DIAD FOFI	(oc invince)
	La	st Five G	ames	(^GS /						With BO	
Date	Dec	IP(Pit)	R/ER			BB	IR/S	Spli			K/BB
4-8 @ HFD	ND	2.0(26)	1/1	2/0) 1	/0	0/0	Awa		0	00
_								VLH			~~~~~~~~~~~~~~~~~~~~~~~~~~~~~~~~~~~~~~~
								VRH		0	0
								RISI	D .333	0	0
					Career						
Yr	W-L	Sv/O/H	ERA	GP/S		P	K/BB				HBP/WP
2021	0-1	0/1/1	3.46	6/2/		3.0	16/0			0.85	0/1
2022	11-4	0/0/0	3.25	24/14		3.2	97/32			1.26	7/2
2023	0-0	0/0/0	4.50	1/0/		.0	1/0	1/1	2/0	1.00	0/0
Career	11-5	0/1/1	3.30	31/1	6/3 10	3.2	114/3	2 43/3	8 93/8	1.21	7/3
					High						
	IP	Н		R	ER		R	K	BB	Pit	Stk
Season	2.0(1			1(1x)	1(1x)	0(1		1(1x)	0(1x)	26(1x)	21(1x)
Jeason	4-8			4-8	4-8	4-		4-8	4-8	4-8	4-8
Career	6.0(1			5(1x)	4(1x)	2(2		8(1x)	4(1x)	87(1x)	55(1x)
Carcer	6-30-			-13-22	7-13-22	7-24	1-22 {	<u>5-19-22</u>	9-1-22	9-1-22	6-30-22
		Scorele								Stats	
Active	1.0				H, 0BB,		5	SwStr%	GB/FB	LD%	HR/FB
Longest	1.0) <u>4/8-</u> F	res	0	H, 0BB,			11.5%	0.5	50.0%	0.0
					Quick	Hit:					

Most wins and tenth most innings across Orioles' system in 2022. // Pitched to a 0.96 ERA in the month of June, allowing just three runs across 28 innings, while striking out 32 compared to just 10 walks. Also held opponents to .188 average in the month of June. Was a part of a combined no-hitter with Daniel Loyd and Xavier Moore on June 18, where he started and contributed five scoreless frames. Went four or more scoreless innings seven times on the season. Started two postseason contests for the IronBirds, allowing a single run over nine innings, including going four scoreless frames in the South Atlantic League Championship Series. // Pitched two seasons at UC Irvine, where he posted a 4.03 career ERA in 19 appearances (18 starts) across 96 innings. // Transferred to UC Irvine in 2020 after spending two seasons at Ohne College, pitching 26 games (22 starts) with an ERA of 2.19, striking out 133 batters and walking just 33 in 119 innings. // Pitched two leason and entered college with a mid-80s fastball before truly developing his game at Ohlone. // Oldest of six siblings.

<u>ANTO</u>										TRADE - 2	3/31/1997 2022 (MIA)
		ist Five G		(^GS / `	*GF)					Vith BOV	
Date	Dec	IP(Pit)	R/ER				/S	Split	BAÀ	HR	K/BB
4-11 v AKR	L	3.0(40)	3/2	3/1				Hom		2	1.5
4-16 v AKR	ND	2.0(36)	2/2	2/1	l 1/	1 0	/0	VLHF		0	1
								VRH		2	2
								RISF	.333	1	00
					Career S						
Yr	W-L	Sv/O/H	ERA	GP/S	S/F II	P K/I	BB	R/EF		WHIP	HBP/WP
2021	7-2	0/0/1	2.55	23/14	4/3 99	.0 93	/11	34/2	3 74/10	0.86	4/4
2022	2-9	0/0/0	5.60	16/13	3/0 64	.1 68	/16	47/4) 72/13	1.37	3/3
2023	0-1	0/1/0	7.20	2/0/			/2	5/4	5/2	1.40	0/0
Career	9-12	0/1/1	3.85	41/2	7/3 16	3.1 164	/29	86/7	2 151/25	5 1.07	7/7
					High	5					
	IP	н		R	ER	HR		Κ	BB	Pit	Stk
Season	3.0(1	Ix) 3(1	x) :	3(1x)	2(2x)	1(2x)	2	(2x)	1(2x)	40(1x)	26(1x)
Season	4-1	1´ 4`-1	1	4-11	4 ` 16	4-16	4	Ì-11	4-16	4-11	4-11
Career	8.0(1		x) 1	7(1x)	7(1x)	5(1x)	10	D(1x)	3(2x)	100(1x)	72(1x)
Galeel	7-29-	·21 5-24	-22 5-	24-22	5-24-22	5-24-22	8-	4-21	4-17-22	7-23-21	7-23-21
		Scorele	ss Stre	eaks					Adv. S	Stats	
Active								vStr%	GB/FB	LD%	HR/FB
Longest							11	1.8%	3.7	17.6%	0.7

ULICK TIII: Suffered IL stints on three separate occasions with Bowie last season – in May, June, and July. Did not appear in another game for the Baysox after 7/8 but did have six appearances between the FCL Orioles and High-A Aberdeen, including a relief spell in the postseason for the IronBirds. Allowed 5 home runs across 5 innings in an outing against Erie on 5/24 – a team high for the season. // Acquired by Baltimore on 4/4/22 in a trade with the Miami Marins. Reported to Bowie on 4/6, pitched on 4/10. // Originally ranked as the Marlins No. 34 prospect by Baseball America. Also listed as the Best Changeup and Best Control in the Marins ystem. // Originally signed as a minor league free agent by Miami in July of 2020, after being born in the city. // Played two seasons at Florida State with a 6-2 record and a 3.16 ERA in 62.2 innings, with 71 strikeouts to just 14 walks. Pitched at Hillsboro Community College prior to joining Florida State.

TING INFORMATION

QUALIFIED BATTING LEADERS

Player	AVG	Player	HR	Player	RBI	Player	SB	Player	OPS
Cesar Prieto	.400	Heston Kjerstad	5	John Rhodes	10	Heston Kjerstad	3	Heston Kjerstad	1.074
Heston Kjerstad	.295	Coby Mayo	3	Heston Kjerstad	7	Billy Cook	2	Cesar Prieto	.984
Coby Mayo	.261	Zach Watson	2	Cesar Prieto	7	Cesar Prieto	2	Coby Mayo	.892 .770
Donta' Williams	.259	Cesar Prieto	1	Donta' Williams	7	Zach Watson	2	Donta' Williams	.770
John Rhodes	.222	John Rhodes	1	Coby Mayo	6	Donta' Williams	2	John Rhodes	.722
Player	2B	Player	3B	Player	XBH	Player	K	Player	BB
Cesar Prieto	4			Heston Kjerstad	7	Billy Čook	14	Heston Kjerstad	5
Coby Mayo	3			Coby Mayo	6	Donta' Williams	14	Coby Mayo	5
John Rhodes	3			Cesar Prieto	5	Heston Kjerstad	12	John Rhodes	5
Donta' Williams	3			John Rhodes	4	John Rhodes	12	Ramon Rodriguez	5
Heston Kjerstad	2			Donta' Williams	3	Jacob Teter	12	Donta' Williams	5

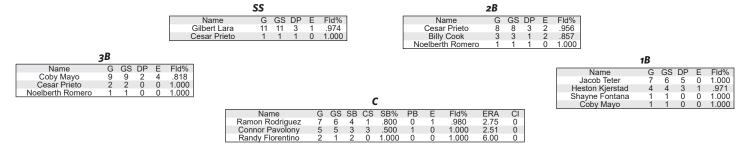
GAMES BY LINEUP POSITION (OPS)

MULTI-HIT G MULTI-RBI G Home Run Tracker

Player	1st	2nd	3rd	4th	5th	6th	7th	8th	9th	2	3	4+	Tot	2	3	4+	Tot	Solo	2R	3R	GS	Tot	GA Tie	Last
Billy Cook	6 (.507)			2 (.111)	1 (.250)	1 (.000)			1 (.000)				0				0					0		
Randy Florentino									1 (.333)				0				0					0		
Shayne Fontana				1 (.000)	3 (.717)		2 (.873)	1 (1.000)		2			2				0					0		
Heston Kjerstad	3 (.607)	8 (1.249)								3	1		4	2			2	5				5	3	4/15 v AKR
Gilbert Lara						1 (.000)	2 (.000)	1 (.000)	7 (.504)	2			2	1			1					0		
Coby Mayo		4 (1.122)	8 (.780)							3			3	1			1	3				3	1	4/19 @ ALT
Connor Pavolony								4 (.250)	1 (.000)				0				0					0		
Cesar Prieto	3 (.955)		3 (1.000)	6 (.984)						3	3		6		1		1	1				1	1	4/11 v AKR
John Rhodes			1 (.400)	1 (.000)	5 (.818)	3 (.899)				2			2	3	1		4		1			1	1	4/9 @ HFD
Ramon Rodriguez							2 (.250)	4 (.793)	1 (.000)				0				0					0		
Noelberth Romero									2 (.143)				0				0					0		
Jacob Teter				1 (1.000)			3 (.167)	3 (.311)					0				0					0		
Zach Watson					2 (1.194)	4 (.462)	1 (.500)		1 (1.250)	2			2		1		1	1	1			2		4/19 @ ALT
Donta' Williams				2 (1.389)	1 (.250)	4 (.650)	2 (.619)			1			1		1	1	2					0		
Team Totals										18	4	0	22	7	4	1	12	10	2	0	0	12	6 0	

FIELDING STATISTICS

	LF				
Name	G	GS	Α	Е	Fld%
John Rhodes	6	6	0	0	1.000
Shayne Fontana	3	3	1	0	1.000
Zach Watson	2	2	0	0	1.000
Donta' Williams	1	1	0	0	1.000



BILLY	COO	K					R/R 0 Draft - 10			1/7/1999 PERDINE)
		ast Five	Games				Sp	lits (With	1 BOW	/)
Date	H-AE	B RBI	HR	Κ	BB	SB	Split	AÙG	HR	K/BB
4-15 v AKF	R 0-3	0	0	1	1	0	Home	.150	0	2.6
4-16 v AKF	R 0-4	0	0	2	1	0	Away	.091	0	6
4-18 @ AL	T 0-4	0	0	1	0	0	VLHÝ	.000	0	4
4-19 @ AL	T 0-4	0	0	1	0	0	VRHP	.143	0	3.3
4-20 @ AL	T 0-1	0	0	0	0	0	RISP	.000	0	3
					r Stats					
Yr	G	AVG	HR	RBI	OPS		R	K	BB	SB
2021	29	.263	6	29	.819		20	41	9	10
2022	112	.221	15	65	.720) 21	49	139	34	25
2023	11	.119	0	0	.356		6	14	4	2
Career	152	.222	21	94	.713	3 30	75	194	47	37
			Highs						dv. Sta	its
	н	RBI	HR		K	BB	SB	Pull%	. 3	33.3%
Season	1(5x)	0(11x)	0(11x)	3((1x)	1(4x)	1(2x)	Oppo?		37.0%
Season	4-13	4-20	4-20	4	1-8	4-16	4-7	SwStr		11.6%
Career	4(1x)	9(1x)	3(1x)		(6x)	2(6x)	2(5x)	GB/FE	3	0.8
-	9-4-21	9-4-21	9-4-21	5-2	21-22	8-27-22	8-31-22	Pit/PA	۱	3.9
Streaks			ting					-Base		
Active	-5	4/15-)-16		-3	4/18-		0-9	
Longest	+4	4/8-4/13		I-18		+8	4/6-4/16		5-33	
Longest	-4	4/15-)-15						

Quick Hit:

Quick Hit: Finished with the second-most triples, fourth-most stolen bases, and sixth most strikeouts across the Orioles' system in 2022. Also finished with the seventh-most extra-base hits, eighth-most home runs and RBI, and ninth-most doubles, all with the seventh-most games played across the system. // Had best month of the season in August, where he hit. 305 with five home runs, 21 RBI, seven stolen bases, and a. 977 OPS. // Hit. 253 (5-for-19) with a double, four RBI and three stolen bases in postseason action with High-AAberdeen. // Began 2021 Batted .258 for the Shorebirds across 22 games with six home runs, 25 RBI and seven steals. Had a historic three home run, nine RBI performance, which included two grand stams, for the Shorebirds on September 4, 2021, against the Carolina Mudcats. // Regular starter all four years at Pepperdine, where he finished ninth in program history with 26 home runs, including a conference-leading 17 as a senior in 2021. Had a three-home run performance on May 22 against BYU.

DANDY ELODENTINO

L/R | 5'11" | 182 LBS | 7/5/2000

DANII	~	IVE								
KAND	IFLU	/KEI		U				MILB FRI	EE AGEI	IT - 2023
		ast Five						lits (With		
Date	H-AB		HR	Κ	BB		Split	AVG	HR	′ K/BB
4-14 v KAI		2	0	0	0	0	Home	.000	0	0
4-16 v AKI		0	0	0	0	0	Away	.000	0	0
4-18 @ AL	T 0-2	0	0	0	0	0	VLHP	.000	0	0
							VRHP	.000	0	0
	-				er Stats		_			
Yr	G	AVG	HR	RBI	OP		R	K	BB	SB
2018	60	.309	6	35	1.00		48	51	53	8
2019	40	.243	2	21	.67		18	41	25	0
2021	52	.148	3	12	.49		19	54	20	2
2022	51	.242	4	25	.68		24	44	21	2
2023	3	.500	0	2	1.23		0	0	0	0
Career	206	.243	15	95	.74	2 31	109	190	119	12
			Highs						dv. Sta	
	Н	RBI	THR		K	BB	SB	Pull%		25.0%
Season	3(1x)	2(1x)	0(3x)		(3x)	0(3x)	0(3x)	Oppo%		50.0%
000000	4-14	4-14	4-18		-18	4-18	4-18	SwStr		0.0%
Career	3(9x)	4(1x)	2(1x)	4	(2x)	3(6x)	1(12x)	GB/FE		3
_	4-14-23	6-9-18	6-9-18	9-	3-22	8-20-22	8-20-22	Pit/PA	١	2.2
Streaks		Hit	tting					-Base		
Active	-1	4/18-		0-2		+1	4/18-		0-2	
Longest										
Longoor										
				Quic	k Hit:					

Quick Hit: Began 2023 in Single-A Delmarva, where he went 3-for-4 at the plate with a double and 2 RBI in a single game of action on 4/14. // Claimed by the Orioles' organization off waivers from the Texas Rangers' system on 12/722. // Spent all of 2022 at High-A Hickory, where he hit 242 in 51 games with four home runs and 25 runs batted in. // The majority of his 2019 season was played with the ALT Rangers, where he hit .243 in 39 games, and was promoted to Short-A Spokane at the end of the season, where he only featured in one contest. // Was a DSL All-Star in 2018, when he hit .309 in 60 games, with 29 of his 59 hits joing for extra bases. (I) Signed by the Rangers as an international free agent in July of 2017 out of San Juan De La Manguana in the Dominican Republic.

BATTING INFORMATION

HESTON KJERSTAD

4-14 v AKR 1-4 1 1 1 0 0 Home .348 4 3	(/BB 3.5 1.6
4-14 v AKR 1-4 1 1 0 0 Home .348 4 3 4-15 v AKR 2-4 1 1 2 0 0 Away .238 1 1	3.5
4-15 v AKR 2-4 1 1 2 0 0 Away .238 1 1	
	1.6
	1
	2.7
	0
Career Stats	
	SB
2022 65 .309 5 37 .851 17 45 64 29	1
	3
Career 76 .307 10 44 .885 19 57 76 34	4
Highs Adv. Stats	
H RBI HR K BB SB Pull% 34.5	
Season 3(1x) 2(2x) 1(5x) 2(3x) 2(1x) 1(3x) Oppo% 20.7	
4-13 4-13 4-15 4-20 4-7 4-16 SwStr% 16.6	
Career 3(6x) 3(2x) 1(10x) 4(1x) 2(6x) 1(4x) GB/FB 0.9	
4-13-23 7-6-22 4-15-23 7-28-22 4-7-23 4-16-23 PIT/PA 3.8	8
Streaks Hitting On-Base	
Active +1 4/20- 2-5 +1 4/20- 2-5	
Longest +4 4/13-4/16 7-13, 3HR +9 4/6-4/16 11-35, 5HR	
Longest -1 4/18 0-4 -1 4/18 0-4	

L/R | 6'3" | 205 LBS | 2/12/1999

DRAFT - 1ST RD 2020, #2 OVR (ARKANSAS)

Quick Hit: Quick Hit: Enters 2023 as the No. 6 overall prospect in the Orioles' system, and the 80th overall prospect in baseball, per MLB.com // Went 12-for-27 (.444 BA) for the Orioles in Spring Training, including hitting two home runs in his spring training debut, finishing with a team-high three. // 2022 Arizona Fall League MVP, where he slashed .357/.385/.622 with five home runs, nine doubles and 17 RBI through 22 games for Scottsdale. // Was named an Organization All-Star for the Orioles after a successful 2022 campaign between Single-A Delmarva and High-A Aberdeen. Missed the first two months of 2022 with a hamstring rinury sustained in Spring Training. Upon activation on 6/10, hit. 463 with a 1.201 OPS and 17 RBI for Delmarva in 22 games, before being promoted to Aberdeen on 7/13. Struggled to maintain tordi offensive pace with the IroBrids but finished the regular season going 9-for-31 with four extra base hits before going 6-for-23 with six RBI in six postseason contests. // Did not participate in game action each of his first two seasons with the organization, due to myocarditis. Did not make professional debut until two years and one day after his draft selection. // Selected second overall by the Orioles in 2020 out of Arkanass. Was a three-year starter for the Razonback, finishing with a career .343 BA, 421 OBP, 129 RBI and 37 HR (7th in school history). Honors in college include 2x All-SEC Second Team (2018, 2019), 2x Golden Spikes Watch List (2019, 2020), Presesson First Team All-American (2020), Freshman All-American and SEC Freshman of the Year (2018). Made College World Series twice with Razonbacks, including the Finals in 2018. // Selected in the 36th round of the 2017 MLB Draft by Seattle prior to deciding to play at Arkansas.

GILBE	RT LA	ARA					R/R 6'4			/30/1997 NT - 2023
	L	ast Five	Games				Sp	olits (with	n BOW)
Date	H-AE	B RBI	HR	Κ	BB	SB	Split	AÙG	HR	K/BB
4-14 v AKF	R 0-4	0	0	1	0	0	Home	.227	0	6
4-15 v AKF	R 0-4	0	0	2	0	0	Away	.000	0	1
4-16 v AKF	R 2-3	0	0	1	1	0	VLHÝ	.125	0	00
4-18 @ AL	T 0-3	0	0	0	0	0	VRHP	.129	0	1.6
4-20 @ AL	T 0-4	0	0	1	0	0	RISP	.091	0	3
				Career						
Yr	G	AVG	HR	RBI	OPS		R	K	BB	SB
2015	63	.240	1	30	.606		31	53	14	3
2016	59	.250	2	28	.613	10	30	59	12	2
2017	68	.198	3	23	.504	6	18	80	9	0
2018	115	.249	5	46	.634	26	45	94	18	1
2019	133	.242	13	68	.655		60	123	25	3
2021	109	.233	6	45	.617	22	29	102	16	1
2022	88	.217	7	31	.593		21	90	16	0
2023	11	.128	0	3	.318	0	1	8	3	0
Career	646	.233	37	274	.608	100	235	609	113	10
			Highs						dv. Sta	
	н	RBI	ЪНR	ŀ		BB	SB	Pull%		6.4%
Season	2(2x)	2(1x)	0(11x)	2(1	lx)	2(1x)	0(11x)	Oppo?		5.7%
Jeason	4-16	4-11	4-20	4-		4-7	4-20	SwStr		8.9%
Career	4(4x)	5(1x)	1(37x)	4(3		2(8x)	1(10x)	GB/FI		1.1
	4-27-18	7-16-16	8-28-22	8-23	<u>3-19</u>	4-7-23	9-7-21	Pit/PA	۹	3.2
Streaks		Hit	ting					-Base		
Active	-2	4/18-)-7		-2	4/18-		0-7	
Longest	+1	4/16		2-3		+1	4/16		2-3	
Longest	-3	4/6-4/8	0	-10		-2	4/18-		0-7	
				Quick	Hit:					

Quick Hit: Signed by the Orioles in February as a minor league free agent after he elected to enter free agency from the Nationals' organization in November. // In total across two seasons for Double-A Harrisburg: 151 GP, 232 BA, 11 home runs, 24 doubles, 63 runs batted in, 140 strikeouts, 25 walks, one stolen base. //258 BA lifetime vs Bowie // Had a season-high 3-game on-base streak between 6/19/22 and 7/2/22 for Double-A Harrisburg: 151 GP, 232 BA, 11 home runs, 24 doubles, 63 runs and a career task between 6/19/22 and 7/2/22 for Double-A Harrisburg. // Started 2021 in High-A Wilmington. Hit. 220 in 39 games before initial promotion to Double-A, where he hit. 252 in 63 games with four home runs and a career-high 17 doubles. Promoted on 9/21/21 to Triple-A Rochester for seven games, where he went 3-for-23 with his first career Triple-A home run. // Split 2019 with 83 games in Single-A full season Hagerstown, hitting, 248 with a career-best nine home runs and 49 RBI in 52 games. // Acquired by the Nationals from the Brewers' organization on 8/31/18 as a part of the Gio Gonzalez trade. // Spent all of 2018 and the majority of 2017 in Single-A full season Wisconsin, playing only one game in 2017 for Rokie-level Helena. // Spent aftrety of 2016 in Helena at the same level, hitting. 250 in 65 games. // Originally promoted to Helena on 8/27/15 from the AZL Brewers after 12 games with them, going 9-for-44. Hit .246 for Helena in 51 games that season. Jiggined by Nilwakee on 77/214 as an international free agent for a \$3.2 million signing bonus, which remains a record for Brewers international spending.

R/R | 6'5" | 215 LBS | 12/10/2001 **COBY MAYO** DRAFT - 4TH RD 2020 (MARJORY STONEMAN DOUGLAS HS) Last Five Games Splits (With BOW) Date H-AB RBI HR BB SE Split AÙG K/BB 4-15 v AKR 4-16 v AKR 4-18 @ ALT 4-19 @ ALT 4-20 @ ALT 6 1.2 2 2.2 2 1-3 0 0 0 Home .208 0 0 0 0 0-5 1-4 .318 0 Away vLHP 0 0 VRHF 316 2-3 ñ ň RISP 167 Caree RBI Stats OPS G AVG HR 2B R BB SB 2021 2022 2023 53 104 .319 .247 9 41 98 14 20 46 40 29 40 11 114 11 19 69 782 72 50 261 .892 12 3 31 Career 169 .269 116 850 37 125 165 16 Adv. Pull% Oppo% SwStr% Highs Stats 47.1% 17.6% RB RB SP 2(3x) 4-19 1(3x) 2(3x) 0(14x) 2(1x) 4-7 2(2x) 4-19 Season 4-19 4-20**4-20** 10.4% 3(8x) 8-31-22 4(2x) 9-8-22 3(2x) 9-11-2 GB/FB Pit/PA 6(1x) 2(3x)2(2x) 0.9 Career 5-19-22 8-6-2 <u>9-15-2</u> Streaks Hitting On-Base 4/18 4-10.2HR 4/18-Active +3 +3 4-10, 2HR 5-15, HR 5-15, HR 0-14, 3K 4/6-4/10 5 4/6-4-10 Longest 4/11-4/13 4/11-4/12 0-9, 2K -3 Quick Hit:

Quick Hit: Got 18 with 3 doubles for the Orioles in 2023 Spring Training, including multiple balls with an exit vale above 109 moh – one of only two Orioles to do so on record this spring, // Enters 2023 season as the 10th overall Orioles prospect and the No. 9 third base prospect in baseball, per MLB Projene, // Finished 2022 tied for the third-most home runs across the Orioles' system, along with the sixth-most RBI and the eighth-most XBH despite missing 36 games. Also had the system's eighth-best slugging percentage last season. 17 errors were fifth-most in the Orioles' system. His 7 errors for Bowie were third-most on the Baysox. // Promoted to Bowie on 6/28, but only featured in three games before being put on the IL on 7/11 through 8/9 due to back spasms. Had a career-high 6 RBI against Akron on 9/15 – had two hits on the night, including a grand siam. // Began the season with High-A Aberdeen, Isashing. 250/280/479 in 63 games with 13 home runs and 42 RBI. Haif of his hits (32 of 64) were for extra bases. // Split time in 2021 between the FCL Orioles and Single-A Delmarva. Eamed promotion to the Shorebirds on 8/17 after hitting. 329 in 26 games between the FCL Orioles and Single A Delmarva. Ended promotion to Douglas HS in Florida, the same school that three-time All-Star Anthony Rizco attended, in addiory Stoneman Douglas HS in Florida, the same school that three-time All-Star Anthony Rizco attended, in addiory Stoneman Douglas HS in Florida, before baing up and Blay at the University of Florida before signing.

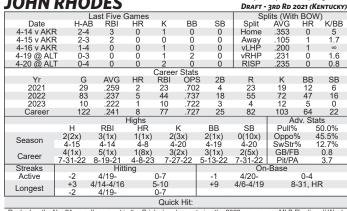
CESAR	R PRI	ΕΤΟ					INTERNAT		E AGEI	IT - 2022
		Last Five	Games				Sp	lits (With	BOW)
Date	H-A	B RBI	HR	Κ	BB	SB	Split	AÙG	HR	K/BB
4-15 v AKF	R 1-4	0	0	1	0	0	Home	.320	1	00
4-16 v AKF	R 2-5	1	0	1	0	1	Away	.480	0	0.6
4-18 @ AL	T 1-4	0	0	0	0	0	VLHÝ	.200	0	2
4-19 @ AL	T 2-3	1	0	0	2	0	VRHP	.450	1	1
4-20 @ AL	T 3-4	· 1	0	0	0	Ó	RISP	.364	0	00
			C	areer	Stats	5				
Yr	G	AVG	HR	RBI	OPS	S 2B	R	K	BB	SB
2022	115	.273	11	57	.718	3 28	57	74	20	5
2023	12	.400	1	7	.984	4 4	6	4	3	2
Career	127	.285	12	64	.744	4 32	63	78	23	7
			Highs					Ac	lv. Sta	ts
	н	RBI	HR	ŀ	<	BB	SB	Pull%	3	8.1%
Casaan	3(3x)	3(1x)	1(1x)	1(4	4x)	2(1x)	1(2x)	Oppo%	64	2.9%
Season	4-20	4-7´	4-11	4-	16	4-19́	4-16	SwStr%	6	6.1%
Caraar	4(2x)	5(1x)	2(1x)	2(1	5x)	2(2x)	1(7x)	GB/FE	3	1.5
Career	6-30-22	6-29-22	4-22-22	9-15	5-2´2	4-19-23	4-16-23	Pit/PA		3.3
Streaks			ting		I			-Base		
Active	+11	4/7-Pres	20-4	5, HR		+11	4/7-Pres	20	-45, H	R
Langaat										
Longest	-1	4/6	0-	5, K		-1	4/6	(0-5, K	
	0.111				<u> </u>	101	6.01			

Quick Hit: Had B2B 3H games in 2nd and 3rd game of the season

Quick Hit: Had B2B 3H games in 2nd and 3rd game of the season Enters the 2023 season as the No. 18 overall prospect in the Orioles' system, per MLB Pipeline. // 2023 NRI – 3-for-14 in game action. // Hit :189 in 10 games for Scottsale in the 2022 Arizona Fail League, with five of his ten hits being for extra bases. // Tenth in Orioles' system in overall average and fifth in doubles. // 22 doubles for Bowle was third-highest total on Baysos in 2022. // Hamstring Sprain. // 2022 was his professional season in America. Opened the year with High-A Aberdeen, and slashed. 340/.381/.619 with seven home runs and 20 RBI in 25 games. Finished his stint in High-A with a 10-game hit streak. Upon promotion, saw his average drop each of his four months in Bowle starting in June, going from. 281 to hitting. 163 in September, but maintained steady power numbers, despite being heralded as more of a contact hitter prior to signing with the Orioles. // Played for parts of four seasons in the Cuban National Series, the primary professional league in the country. He played most of his career with Elefantes de Clenfuegos in his hometown. In his complete foreign career, he slashed. 370/.433/.520 with 11 home runs and 39 runs driven in over 157 games. He was amid a league-corod 44-game hitting streak when his career in Cuba ended upon defecting. // Played with the Cuban National Team for four seasons, before defecting on May 27th, 2021, when the Cuban National Team arrived in Miami to complete the 2021 Olympic Baseball Qualifiers. // Upon arriving in the United States, trained with 10-year MLB vet Andres Blanco as a fielding coach.

JOHN RHODES

R/R | 6'0" | 200 LBS | 8/15/2000



Quick Hit: Quick Hit: Ranked as the No. 21 overall prospect in the Orioles' system entering the 2023 season, per MLB Pipeline. // Went 17-for-90 (.189) with 9 RBI for the Baysox in 25 games to close last season. First Double-A hit was an RBI triple. // Promoted from High-A Aberdeen ahead of August after slashing .259/.389/.428 in 58 games, hitting five home runs, 35 RBI, and going 16-for-16 in stolen base attempts. // Roommates with Colon Cowser at High-A Aberdeen, revealed to Orioles reporters that Cowser was taking up the entire kitchen table while constructing a Lego Milenium Falcon from Star Wars. // Spent two seasons at the University of Kentucky, and siashed .294/.417/.548 in 69 games with 12 home runs and 55 RBI. // Was eligible for the darf after just two collegiate seasons when MLB moved the 2021 Draft from June to July, allowing his birthday to come before the 8/27 cutoff point. // National Co-Freshman of the Year in 2020, where he was second in the nation with 10 doubles, in addition to hitling. 426 with 19 RBI in just 17 games. // Was a catcher until he broke his back his freshman year of high school and was told he could never catch again. with 19 RBI in just 17 games. // told he could never catch again.

BATTING INFORMATION

RAMON RODRIGUEZ

Date			Games					lits (With		
	H-AB	RBI	HR	K	BB	SB	Split	AVG	HR	′ K/BB
4-14 v AKR	0-4	0	0	2	0	0	Home	.000	0	0.7
4-15 v AKR		0	0	0	0	0	Away	.300	0	0
4-16 v AKR	0-2	0	0	1	2	0	VLHP	.250	0	0.5
4-19 @ ALT		0	0	0	0	0	VRHP	.143	0	0.6
4-20 @ ALT	1-3	0	0	0	1	0	RISP	.000	0	0
					r Stats					
Yr	G	AVG	HR	RBI	OPS		R	K	BB	SB
2016	1	.000	0	0	.000		0	0	0	0
2017	32	.315	2	24	.837	' 8	17	17	10	0
2018	70	.230	1	26	.582		22	30	22	0
2019	36	.283	3	16	.791		11	25	12	0
2021	54	.253	5	29	.688	3 10	20	39	13	0
2022	63	.272	3	27	.676		26	27	15	7
2023	7	.167	0	1	.570		0	3	5	0
Career	263	.261	14	123	.687	7 42	96	141	77	7
			Highs						dv. Sta	
	Н	RBI	HR		K	BB	SB	Pull%		15.4%
Season	1(3x)	1(1x)	0(7x)		1x)	2(2x)	0(7x)	Oppo?		38.5%
ocason	4-20	4-8	4-20		-14	4-16	4-20	SwStr		11.0%
Career	4(1x)	4(3x)	2(1x)	3(2x)	3(2x)	2(1x)	GB/FE		1.2
	7-2-18	7-9-22	7-24-2	<u>1 9-3</u>	3-21	7-26-18	5-10-22	Pit/PA	<u>۱</u>	4.1
Streaks		Hit	ting					-Base		
Active	+2	4/19-		2-7		+3	4/16-		2-11	
Longest	+2	4/19-		2-7		+3	4/16-		2-11	
Longoot	-3 4	1/14-4/16		0-7						

R/R | 6'0" | 210 LBS | 10/30/1998

MILB FA - 2021

Quick Hit:

Curick Hit: Stats overall for the Baysox: 5-for-24, 3 doubles, RBI // 2023 Spring Training NRI – 1-for-3 at the plate in Grapefruit League action. // Participated in the Puerto Rican Winter League for the second straight season in 2022-23. Hit 148 in 26 games en route to a league championship with Indios de Mayaguez. // Had a brief stint in Triple-A Norfolk in the beginning of September, going 10-for-17 with a home run and 6 RBI in five games, but ended 2022 with a two-game came on Bowie, where he hit a pair of doubles in seven at-bats. Began the season with High-A Aberdeen, slashing. 257/320/361 in 31 games, hitting one home run and colleng 13 RBI. // Spent 2021 mostly split between Low-A Delmava and High-A Aberdeen but made three separate two-game stints with Bowie in July, August, and September, going a combined 3-for-17 with a double and an RBI. // Originally drafted by the Los Angeles Dodgers in the 30th round of the 2016 draft from the Puerto Rico Basebal/Academy, the same academy as Carlos Correa. // Has not played in more than 70 games in a single season in his career.


NOELE	BERT	H RC)ME	RC)		R/R 6	'0" 183 L Trai		2/5/2001 19 (BOS)
		ast Five	Games				Sr.	lits (With	BOW	0
Date	H-AE		HR	Κ	BB	SB	Split	AVG	HR	K/BB
4-14 @ HV		0	0	0	0	1	Away	.000	0	1
4-15 @ H\		Ó	0	2	0	0	VRHP	.000	0	1
4-16 @ HV		0	0	1	1	0	RISP	.000	0	0
4-19 @ AL		0	0	1	1	0				
4-20 @ AL	T 0-3	0	0	0	0	0				
					er Stats		^			
Yr	G	AVG	HR	RBI	OPS	2B	R	K	BB	SB
2019	58	.273	2	31	.681	7	29	32	18	4
2021	40	.229	3	15	.670	8	22	28	13	3
2022	104		9	48	.634	16	50	81	30	17
2023	8	.207	0	0	.568		2	7	2	1
Career	210	.241	14	94	.652	34	103	148	63	25
			Highs						v. Sta	
	Н	RBI	HR		K	BB	SB	Pull%		5.0%
Season	2(2x)	0(8x)	0(8x)		(2x)	1(2x)	1(1x)	Oppo%		10.0%
Season	4-14	4-20	4-20		-15	4-19	4-14	SwStr%		6.3%
Career	3(4x)	4(2x)	2(1x)	3	(2x)	3(1x)	2(1x)	GB/FB		1.7
-	9-1-22	8-27-22	7-29-21	6-	<u>9-22</u>	6-4-19	6-4-22	Pit/PA		3.7
Streaks			ting					-Base		
Active	-2	4/19-	()-6		-2	4/19-		0-6	
Longest										
				Quic	k Hit:					

Began 2023 season with High-A Aberdeen. Went 6-for-23 (261) with three doubles and a stolen base through six games. // Spent all of 2022 at Single-A Delmarva. Hit 309 against left-handed pitching in 2022 (17-for-55). Played across the infield with five starts at first base, 29 starts at second base, 14 starts at shortstop, and 43 starts at third base. However, his 12 errors were second-most on Shorebirds. // Injured at the end of the 2021 season playing for the FCL Orioles, ending his season on 97. // Was acquired by Baltimore in July of 2019 alongside OF Eli Prado when the Orioles sent RHP Andrew Cashner to the Boston Red Sox. Split time in 2019 between the Dominican Summer League teams for both the Orioles and Red Sox organizations. // Signed by the Red Sox in July of 2018 as an international free agent out of Caracas, Venezuela

JACOB	S TET	ER				Draft	L/L 6′			/26/1999)UTHERN)
	1	_ast Five	Games				Sp	lits (With	n BOW	/)
Date	H-AE	3 RBI	HR	Κ	BB	SB	Split	AÙG	HR	K/BB
4-14 v AKF	R 0-3	0	0	3	0	0	Home	.091	0	6
4-15 v AKF	R 0-0	0	0	0	1	0	Away	.000	0	2
4-16 v AKF	R 1-4	0	0	0	0	0	VLHÝ	.000	0	~~~~~~~~~~~~~~~~~~~~~~~~~~~~~~~~~~~~~~~
4-18 @ AL	T 0-2	0	0	1	1	0	VRHP	.083	0	3
4-19 @ AL	T 0-3	0	0	2	1	0	RISP	.000	0	1
					Stats		^			
Yr	G	AVG	HR	RBI	OPS		R	K	BB	SB
2021	31	.305	3	22	.893	11	18	31	18	0
2022	37	.285	4	26	.810	10	16	43	15	1
2023	7	.053	0	0	.270	0	1	12	4	0
Career	75	.277	7	48	.808	21	35	86	37	1
			Highs					A	dv. Sta	ts
	Н	RBI	ЪНR	ŀ	<	BB	SB	Pull%	3	33.3%
Season	1(1x)	0(7x)	0(7x)	3(3	3x)	1(4x)	0(7x)	Oppo ⁹	6 5	50.0%
Season	4-16	4-19́	4-19	4-	14́	4-19	4-19́	SwStr	% 1	2.6%
Career	2(22x)	4(1x)	1(7x)	4(1	1x)	3(3x)	1(1x)	GB/FE	3	0.5
Galeel	6-16-22	8-31-21	5-27-22	4-26	5-22	5-14-22	5-19-22	Pit/PA	۱.	5
Streaks			ting					-Base		
Active	-2	4/18-		-5		+4	4/15-		1-8	
Longest	+1	4/16		-3		+4	4/15-		1-8	
Longest	-3	4/7-4/15	0.	-10		-2	4/11-4/14		0-7	

Quick Hit:

Dealt with injuries in the second half of 2022 that halted his production. Hit .308 in the month of May with three home runs, six doubles, and 17 runs batted in, but only registered 12 at-bats the remainder of the season. Placed on the injured list June 21, before being briefly removed, then reinstated on July 3 for the remainder of the season. // Begag 1021 playing seven games for the FCL Orioles before promotion to Single-A Delmarva, where he slashed .316/.420/.516 across 24 games, with three home runs and 20 runs batted in. // Started all four years at Division II Forida Southerm, where he finished third in program history with 33 home runs, despite having two seasons shortened due to the COVID-19 pandemic (146 GP).



Quick Hit: Second-most strikeouts on the Baysox and the eighth-most across the Orioles' system in 2022. // Hit a season-high .290 in the month of September to close the season and hit .269 with a .333 OBP against left-handed pitching, versus a .186 average and .235 OBP vaght-handers. // Had a brief IL stirnt in late Maylearly June and a brief developmental list stirnt from &/17-8/30. Went on an O-for-21 skird from \$571 to \$173, broke out of it on \$/13 when he began a stretch of live at bats where he hit for the cycle. Went 3-for-5 on \$/13 with the first three legs, including an R51 they list be that hinning of a Bowie utilist, and the solid hear un on usins first at 102.2. // 21 forme runs in .2021 raik. // list list is the second stress system, behind only Kyle Stowers, Adley Rutschman, and Patrick Dorrian. Despite the height home run number, his .786 DFS was only good for 38th in the organization. // When combined with his 24 stolen bases, Watson was the only player in the system with a 20-20 list dard but elected not to be face QL Stewart in 2021. // First selected by Boston in the 40th round of the 2018 draft but elected not to big. // Played 49 games in Bowie, 56 in Aberdeen. In 2019, played 16 games in Delmarx, 20 in Aberdeen. // Two-time ABCA Gold Glove Team and SEC ALI-Defensive Team (2018, 2019) at LSU. Also was named to 2017 College World Series All-Tournament Team, as he went 9-for-26 (.346) with LSU losing in the Finals to Florida. // Played the for arriving at LSU and was heralded as the fastest player in the state of Louisiana in high school.

DONT	A' W	ILLIA	MS				L/L 5'1 Draft	0″ 185 L - 4тн Rd		
	1	_ast Five	Games				Sp	lits (With	n BOW	()
Date	H-AE	3 RBI	HR	K	BB	SB	Split	AVG	HR	K/BB
4-15 v AKF	र 1-3	3	0	2	1	0	Home	.231	0	3
4-16 v AKF			0	0	0	0	Away	.286	0	2.6
4-18 @ AL			0	2	1	0	VLHĎ	.400	0	00
4-19 @ AL			0	0	1	0	VRHP	.227	0	2.6
4-20 @ AL	T 0-3	0	0	3	1	0	RISP	.500	0	2
_					^r Stats					
Yr	G	AVG	HR	RBI	OPS	3 2B	R	K	BB	SB
2021	27	.291	0	11	.801	4	28	17	23	5
2022	89	.223	5	45	.706	15	51	87	55	23
2023	10	.259	0	7	.770		7	14	5	2
Career	126	.240	5	63	.732	22	86	118	83	30
			Highs					A	dv. Sta	ts
	Н	RBI	HR		K	BB	SB	Pull%	5	57.1%
Season	2(1x)	4(1x)	0(10x)	3(1x)	1(5x)	1(2x)	Oppo	6 2	28.6%
Season	4-19	4-19́	<u>4</u> -20´	4-	·20	4-20	4-11	SwStr		7.0%
Career	3(4x)	4(2x)	1(5x)	3(6x)	4(1x)	2(4x)	GB/FE		1.2
Career	8-17-22	4-19-23	9-16-22	4-2	0-23	9-7-21	6-5-22	Pit/PA	۱	4.4
Streaks		Hit	ting				On	-Base		
Active	-1	4/20-)-3		+5	4/14-		4-14	
Longest	+3	4/6-4/10		-10		+5	4/14-		4-14	
Longest	-1	4/18)-2		-1	4/11		<u>0-3, K</u>	
				Quic	K Hit:					

Fifth-most steals across the Orioles' system in 2022. // Promoted to Bowie on September 16 from High-A Aberdeen. Homered to right-center field on the very first pitch he saw in Double-A and drew a season-high three walks in the same game. Also doubled the final game of the regular season. Spent his first 86 games with High-A Aberdeen, slashing. 222/.349/.342 with four home runs and 42 RBI. Also stole 23 bases in 28 attempts. // Appeared in 21 games with Single-A Delmarva in his draft year, slashing. 286/.434/.364 // Three-year starter at the University of Arizona, named an ABCA First Team All-American in his final season after hitting. 342 in 62 games with eight home runs and 49 RBI, while also drawing 50 walks and striking out only 40 times. Two-time Pac-12 All-Defensive Team (2019, 2021).

MISCELLANEOUS STATISTICS

	SPLIT RECORDS				SING	GLE-GAME HIGHS	· IEAM																			
		Ovr	Home	Away			Bowie				Opponent						Teams Combined									
	<3R Scored	1-4	1-2	0-2				at PGS		Away			at	PGS		•	Awa	ay		at	PGS			Aw	ay	
	3-9R Scored	4-3	1-2	3-1		Runs	6 (1x	4-15 vAKR)	9	(1x 4-19 v	ALT)	-	7 (2x 4	-14 vA	AKR)	6 (2x 4-1	B vALT)	1	2 (1x 4	-14 vAł	(R)	12	(1x 4-	19 vAL	.T)
	>9R Scored	0-0	0-0	0-0		Hits		10 (1x 4-11 vAKR)		9 (4x 4-20 vALT)		1	12 (1x 4-11 vAKR)) 9(9 (1x 4-07 vHFD)) 2	22 (1x 4-11 vAKR)		(R)	17 (1x 4-08 vHFD)		D)		
	<10 Hits	5-6	2-3	3-3		Fewest Hits	5 (1x	4-12 vAKR)	3	(1x 4-18 v	ALT)		3 (1x 4-	-15 v/	AKR)	5 (3x 4-2	0 vALT)	1	0 (2x 4	-15 vAł	(R)	8 ((1x 4-1	8 vALT	Τ)
	≥10 Hits	0-1	0-1	0-0		Doubles		4-15 vAKR)		(3x 4-19 v			2 (2x 4					VHFD		3 (4x 4-	-15 vAK	R)			8 vHFC	
SE	W/o a HR	1-2	1-1	0-1		Triples	0 (6x	4-16 vAKR)	0	(6x 4-20 v	ALT)		1 (2x 4-	-14 vA	AKR)	1 (1x 4-07	VHFD) '	1 (2x 4-	-14 vAK	R)	1 (1x 4-0	7 vHFC	D)
OFFENSE	With a HR	4-5	1-3	3-2		Home Runs	2 (2x	4-14 vAKR)	2	(1x 4-19 v	ALT)		3 (1x 4	-14 vA	AKR)	1 (2x 4-1	8 vALT)		5 (1x 4-	-14 vAK	R)	2 ((3x 4-1	9 vALT	Τ)
E	<10 Strikeouts		1-1	3-1		GIDP		4-16 vAKR)		(2x 4-20 v		_	1 (4x 4-					0 vALT)		,	-16 vAK	/		`	20 vALT	/
	≥10 Strikeouts	1-5	1-3	0-2		K, Batters		x 4-11 vAKR)		(2x 4-20 v		_	3 (1x 4			*		8 vHFD	/	· ·	-15 vAł	'		· ·	08 vHF	'
BOWIE	<5 Walks	3-6	2-3	1-3	F	Fewest K, Batters	,	4-12 vAKR)		(2x 4-19 v			6 (1x 4					0 vALT)		,	-13 vAł				19 vAL	,
N S	≥5 Walks	2-1	0-1	2-0		BB, Batters		4-16 vAKR)) (1x 4-19 v		_	5 (1x 4					3 vHFD)		· ·	-15 vAK	/		·	19 vAL	
B	W/o a SB		1-2	0-2	F	ewest BB, Batters		4-11 vAKR)		(1x 4-08 v			1 (2x 4-			,		S vHFD)		,	-11 vAK	'			20 vALT	
	With a SB	4-3	1-2	3-1		HBP	`	4-16 vAKR)		(1x 4-06 v		_	1 (1x 4					0 vALT)	_		-14 vAK	'			8 vHFC	
	W/o an E	1-2		1-0		Stolen Bases		4-16 vAKR)		(1x 4-07 v		_	1 (2x 4-					B vALT)		,	-12 vAK	/	,		6 vHF	/
	With an E	4-5	2-2	2-3		Caught Stealing		4-16 vAKR)		(3x 4-19 v		_	0 (6x 4					VHFD			-16 vAK			`	9 vALT	'
	<3R Scored	3-1	2-0	1-1		Errors	2 (2x	4-14 vAKR)	3	(1x 4-20 v	ALT)		3 (1x 4	-13 v/	AKR)	1 (3x 4-1	9 vALT)		3 (2x 4-	-14 vAK	R)	3 ((1x 4-2	20 vALT	Г)
ш	3-9R Scored	2-6	0-4	2-2	Low	SEST HIT STREAKS																				
	>9R Scored	0-0	0-0	0-0			ATEO	07170		RUNS B	y Ini	NING														
N	<10 Hits ≥10 Hits	5-6 0-1	2-3 0-1	3-3 0-0	G	PLAYER D	ATES	STATS					a 1													
OFFENSE	210 Hits W/o a HR	2-2	0-1	2-2						Inning	15		2nd 2	3r		4th 6	5th 12	6t		7th 6	8th 7	9t 4		10th 3	Tot	
E	With a HR	3-5	2-4	1-1						Opp Bowie	9		2	2		10	12	2		5	8	3		0	4	
	<10 Strikeouts		2-4 0-4	2-2						Diff	9		3	- 2		4	-11	5		-1	1			-3	9	
N	≥10 Strikeouts		2-0	1-1																						
OPPONENT	<5 Walks	4-4	2-3	2-1						Statist																
2	≥5 Walks	1-3	0-1	1-2						STATIST	ICS E	SY /VI														
P	W/o a SB	1-5	0-4	1-1	LON	SEST SCORELESS STR	AKS					AVG		R	HR	K BE	3 SB	Rec	Sv/O	ERA	WHIP	К	BB	HR	SB E	BAA
0	With a SB	4-2	2-0	2-2	IP				.0	- Overall		.225	.683			108 45		5-7	3/6	2.59			48	12		194
	W/a an E	1-3	0-1	1-2		PLAYER	DATES		-	APR		.225	.683 .749			108 45			3/6 2/7	2.59 5.46	1.15 1.47		48	12 44		194
	With an E	4-4	2-3	2-1	13.0	Chayce McDermott	4/6-4/1	8 4H, 7BB	, 17K	MAY/22 JUN/22		.246 .253				217 10 231 95		8-17	8/13	4.74		230 248	77 76			278 262
9	Outhit Opp	3-5	1-3	2-2						JUL/22		.233				213 83		15-15	8/10	3.21	1.13		60			220
N	Outhit by Opp	1-2	0-1	1-1						AUG/22		.265				267 11		17-10	9/14	4.16	1.27		105			226
BI	3R Games	0-1	0-1	0-0						SEP/22	16	.218	.692	76	18	171 72	2 5	6-10	3/6	4.48	1.27	155	45	21	12 .2	242
COMBINED	2R Games	1-2	0-2	1-0																						
S	1R Games	1-3	1-1	0-2											S	INGLE-	GAME	Нідня	- IND	IVIDU	ALS					

COMEBACK WINS IN LAST TWO II	NNINGS	Shutouts					Stat	Player	Date	Орр
DATE OPP DOWN FINAL	HOW	DATE OPP W/L FINAL	PITCHERS (V	VP BOLD)		Hits	3 (4x)	Cesar Prieto	4/20	ALT
	11011	4/6 HFD W 8-0	Armbruester.	McDermott		2B	2 (1x)	John Rhodes	4/14	AKR
			, and a cotor,	mobormott		3B	2 (1x)	Hudson Haskin	8/2/2022	HBG
						HR	1 (12x)	Coby Mayo	4/19	ALT
						BB	2 (8x)	Coby Mayo	4/19	ALT
						K	4 (1x)	4/11	AKR	
						SB	SB 1 (12x) Zach Watson			ALT
					R	3 (2x)	Cesar Prieto	4/19	ALT	
						RBI	4 (1x)	Donta' Williams	4/19	ALT
						TB	7 (1x)	Heston Kjerstad	4/13	AKR
BLOWN GAMES IN LAST TWO INN	INGS	WALK-OFF PLAYS					Stat	Player	Date	Орр
DATE OPP LED FINAL	HOW	DATE OPP W/L FINAL	Batter/Run	Pitcher	Play	IP	6.0 (1x)	Garrett Stallings	4/16	AKR
	-					BB	3 (5x)	Carlos Tavera	4/19	ALT
4/8 HFD 5-3/M8 6-5/10 2 UEF	R in 8th, Walk-Off Loss in 10	4/8 HFD L 6-5/10	Palma/Goodman	Elliott	1B	K	7 (1x)	Cade Povich	4/15	AKR
						HR	2 (1x)	Houston Roth	4/14	AKR
						Pitches	82 (1x)	Kyle Bradish	4/14	AKR
						Strikes	52 (1x)	Justin Armbruester	4/20	ALT

StatOppDateLargest Crowd5706@ HFD4/8Longest Game2:50@ HFD4/7

THE LAST TIME IT HAPPENED

Baysox Complete Game (9 innings)	Michael Baumann vs. RIC, 8/14/19	Opponent's Three Home Run Game	Dylan Cozens (REA), 8/3/16
Opponent's Complete Game (9 innings)	Sean Brady (ALT), 8/23/19	Baysox Back-to-Back Home Runs	Maverick Handley (Solo) and Chris Givin vs. RIC 9/9/22
Baysox CG Shutout	Michael Baumann vs. RIC, 8/14/19	Opponent's Back-to-Back Home Runs	Elehuris Montero and Coco Montes vs. HFD, 7/25/21
Opponent's CG Shutout	Chance Kirby (ERI), 5/27/22 (5 Innings)	Baysox Back-to-Back-to-Back Home Runs	Hudson Haskin (GS), Shayne Fontana, and Dylan Harris vs. AKR, 4/19/22
Both teams score 10+, Game	6/2/22 @ ALT (L, 13-12)	Baysox Walk-Off Home Run	Colton Cowser vs. Altoona, 8/28/22
Baysox No-Hitter	Michael Baumann vs. Harrisburg, 7/16/19	Opponent's Walk-Off Home Run	Logan O'Hoppe @ REA, 5/15/22
Opponent's No-Hitter	Jimmy Journell (New Haven), 9/2/01 - G1	Baysox Leadoff Home Run	Connor Norby @ AKR, 9/14/22
Baysox No-Hitter, Combined	Garrett Stallings, Morgan McSweeney, 5/8/22 G1 vs. HBG	Opponent's Leadoff Home Run	Jose Tena (AKR) 9/14/22
Opponent's No-Hitter, Combined	L. Severino, S. Semple, R. Marinaccio @ SOM, 8/8/21	Baysox Pinch Hit Home Run	Malquin Canelo @ RIC, 7/30/21
Baysox CG One-Hitter	Brandon Erbe vs. HBG, 9/5/09 - G1	Opponent's Pinch Hit Home Run	Kevin Mahar (REA), 6/24/10
Opponent's CG One-Hitter	Mitch Keller (ALT), 9/7/17	Baysox Five-Hit Game	Cedric Mullins @ HBG, 9/7/19 (WDCS Game 4)
Baysox CG Two-Hitter	Terry Doyle @ AKR, 7/3/15	Opponent's Five-Hit Game	Joey Terdoslavich (BNG), 7/25/18
Opponent's CG Two-Hitter	Chance Kirby (ERI), 5/27/22 (5 Innings)	Baysox Triple Play	vs. HBG, 6/29/00 (7th)
Baysox Hit for the Cycle	Cedric Mullins @ HBG, 9/7/19 (WDCS Game 4)	Opponent's Triple Play	AKR, 7/3/09 (4th)
Opponent's Hit for the Cycle	Josh Satin (BNG), 6/24/11	Doubleheader Sweep, Home	vs. AKR, 7/15/22
Baysox Grand Slam	Cesar Prieto vs. RIC 6/29/22	Doubleheader Sweep, Road	@ HBG, 9/8/21
Opponent's Grand Slam	Jordan Groshans vs. New Hampshire, 6/25/21	Six-Game Sweep, Home	vs. REA, 5/11 - 5/16/21
Baysox Two Home Run Game	Connor Norby at ERI 8/30/22	Six-Game Sweep, Road	@ HBG 8/2 - 8/7/22
Opponent's Two Home Run Game	Dane Myers (ERI), 6/22/22	Opponent Six-Game Sweep, Home	None
Baysox Three Home Run Game	Hudson Haskin vs. RIC 4/10/22	Opponent Six-Game Sweep, Road	None

TEAM INFORMATION

#	Date First Half Transactions	#	Date	Second Half Transactions
# 1 2 3 4 5 6	Date First Half Transactions 4114 Add C RPH Kyle Bradish (Major League Rehab Assignment) 4116 Add C Randy Hopentin from Single-A Delmarva 4116 Renove C Connor Pavolony (Injured List) 4118 Add INF Neatberth Romeor from High-A Aberdeen 4118 Renove OF Sharye Fortunata Io Trijke-A Mordik 4119 Remove RHP Kyle Bradish (Rehab Returned to Baltimore Orioles)	#	Date	Second Half Transactions

Award Winners

PLAYER

AWARD

STATS

EJECTIONS

DATE PERSONNEL

UMPIRE

REASON

161 IN 2022

COACHING STAFF

Manager - Kyle Moore

2023 will be Kyle Moore's second season as the manager of the Baysox, and his 14th within the Orioles' organization. After leading Bowie to a division-best 14-28 through the back half of last season, Moore continues to display consistency at the helm of recent successful teams throughout the Orioles sys-tem. Moore led Class-A Delmarva to a minor league-best 90 wins as manager in 2019. The Shorebirds were named MiLB.com's Team of the Year and Moore won South Atlanic Manager of the Year honors. Moore's career managerial record sits at 254-216 (540) entering the 2023 season. Prior to his managerial career, Moore also spent three seasons as a player/coach in the Orioles managerial career, Moore also spent three seasons as a player/coach in the Orioles system (2013 Frederick Keys, 2014 Bowie Baysox, 2015 Delmarva Shorebirds). He then took a position as the Shorebirds hitting coach in 2016, before joining the Keys in the same role in 2017. Moore played collegiately at Alabama, before signing with Battimore as an undrafted free agent in 2010. He currently resides in Sarasota alongside his wife Whitney, and his two daughters, Madilyn and Cameron. Hitting Coach - Sherman Johnson

DATE

Sherman Johnson makes his coaching debut, as he joins the Baysox staff as the hitting coach in 2023. Johnson had a brief stint in the major leagues with the Los Angeles Angels back in 2018 and spent parts of nine minor league seasons across the Angels, Reds and Minnesota Twins organizations. Johnson's Japking career most recently landed him in independent ball this past season with the Kane County Cougars. Johnson as Japked two seasons collegiately at Florida State.

Pitching Coach - Forrest Herrmann

Priching Coach - Forrest Herrmann Forrest Hermann joins the Bowie Baysox coaching staff in his second season with the Orioles organization. He served as the pitch-ing coach of the Aberdeen IronBirds during the 2022 season, helping Aberdeen clinch a first-half division title and make it all the way to game three of the South Atlantic League Championship Series. Hermann guided one of the best staffs in the SAL last season, which led the league in strikeouts. Prior to joining the Orioles organization, Hermann spent two seasons as a pitching coach within the Cincinnati Reds organization, Hermann also served as a pitching strategist in 2019 for the Seattle Mariners organization at their facility in Peoria. Hermann also worked with current Orioles left-hander John Means at P3 Premier Pitching Performance center in Missouri. He pitched for three seasons at the University of Evansville prior to his coaching career.

Fundamentals Coach - Tim DeJohn

Tim DeJohn returns to the Baysox in 2023 for a second season as Fundamentals coach. However, DeJohn also received a promotion this season and will also serve as the Minor League Infield Coordinator at all levels. DeJohn has been a part of the Onoles' staff since November 2019. Prior to joining the organization, DeJohn had an extensive background in the college ranks. He served as an assistant coach at the University of Memphis between 2017 and 2019 and was an assistant at the University of Hartford the two seasons prior. DeJohn played at Western Connecticut State from 2003-2008.

Development Coach - Ryan Goll

Ryan Goll, much like pitching coach Forrest Hermann, is making a jump from High-A in 2023. Goll serves as the Baysox develo-other filling the same role for Aberdean last season. Goll has also been promoted to Offseason Camp Coordinator entering 2023. Goll first served as a Player Development Intern for the Orioles organization in 2020, before joining the minor league staff full-time n 2021. Goll attended the University of Minnesota, where he began as a bullpen catcher and Head Student Manager from 2015-2018, before moving on to be a Student Undergraduate Assistant Coach in September of 2018.

GAME-BY-GAME

Date Time Opp Final WP LP SV Rec TOG Att Stk.500Plc GB NoteDate Time Opp Final WP LP S'	V Rec TOG Att Stk.500 Plc GB Note
4/6 7:10 @HFD W/8-0 Armbruester Williams McDermott 1-0 2:37 5625 +1 +1 T1+0.5 6/28 6:35 SOM	
4/7 7:10 @HFD W/5-3 Lucas Quezada Hoffman 2-0 2:50 4413 +2 +2 1 +1.0 6/29 6:35 SOM	
4/8 1:10 @HFD L/6-5 Kitchen Elliott 2-1 2:49 5706 -1 +1 T2 1.0 0^6/30 7:05 SOM 4/11 6:35 AKR L/7-4 Daniels Velez Smith 2-2 2:31 3504 -2 0 T2 2.0 7/1 6:35 SOM	
4/12 6:35 AKR W/2-1 McDermott Leftwich Hoffman 3-2 2:04 1144 +1 +1 2 1.0 7/2 6:35 SOM	
4/13 6:35 AKR L/3-2 Williams Armbruester Sharpe 3-3 2:36 1322 -1 0 T2 1.0 7/3 6:05 SOM	
4/14 7:05 AKR L/7-5 Hanner Bradish Smith 3-4 2:36 3885 -2 -1 T4 1.0 7/4 6:35 @RIC	
4/15 6:35 AKR W/6-2 Povich Stanley 4-4 2:33 4271 +1 0 T2 1.0 7/5 6:35 @RIC	
4/16 1:05 AKR L/4-2 Hanner Hoffman Smith 4-5 2:27 3198 -1 -1 5 1.0 10 7/6 6:35 @RIC 4/18 6:00 @ALT L/6-1 Nicolas McDermott 4-6 2:06 2474 -2 -2 T5 2.0 7/7 6:35 @RIC	
4/1911:00a @ALT W/9-3 Gillispie Meis 5-6 2:35 2637 +1 -1 T3 2.0 7/8 6:05 @RIC	
4/20 6:00 @ALT L/2-1 MacGregor Loeprich Toribio 5-7 2:19 3183 -1 -2 T3 3.0 7/9 1:35 @RIC	
4/21 6:00 @ALT 7/14 7:05 AKR	
4/22 4:00 @ALT 7/15 6:35 AKR	
4/23 1:00 @ALT 7/16 1:05 AKR 4/25 11:05a RIC 7/18 6:35 HBG	
4/26 6:35 RIC 7/19 6:35 HBG	
4/27 6:35 RIC 7/20 6:35 HBG	
4/28 7:05 RIC 7/21 7:05 HBG	
4/29 6:35 RIC 7/22 6:35 HBG	
4/30 1:05 RIC 7/23 1:05 HBG 5/2 11:05a ERI 7/25 12:05 @SOM	
5/3 6:35 ERI 7/26 7:05 @SOM	
5/4 6:35 ERI 7/27 7:05 @SOM	
5/5 7:05 ERI 7/28 7:05 @SOM	
5/6 6:35 ERI 7/29 7:05 @SOM	
5/7 1:05 ERI 7/30 5:05 @SOM 5/9 6:30 @HBG 8/1 6:35 POR	
5/10 6:05 @HBG 8/2 12:05 POR	
5/11 11:00a@HBG 8/3 6:35 POR	
5/12 7:00 @HBG 8/4 7:05 POR	
5/13 6:00 @HBG 8/5 6:35 POR 5/14 1:00 @HBG 8/6 1:05 POR	
5/14 1:00 @HBG 5/16 6:35 ALT 8/8 6:35 @RIC	
5/17 6:35 ALT 8/9 6:35 @RIC	
5/18 6:35 ALT 8/10 6:35 @RIC	
5/19 7:05 ALT 8/11 6:35 @RIC	
5/20 6:35 ALT 8/12 6:05 @RIC 5/21 1:05 ALT 8/13 1:35 @RIC	
5/23 11:05a @AKR 8/15 6:35 ALT	
5/24 6:35 @AKR 8/16 6:35 ALT	
5/25 6:35 @AKR 8/17 6:35 ALT	
5/26 7:05 @AKR 8/18 7:05 ALT	
5/27 7:05 @AKR 8/19 6:35 ALT 5/28 6:35 @AKR 8/20 1:05 ALT	
5/30 6:35 HBG 8/22 6:05 @ERI	
5/31 6:35 HBG 8/23 6:05 @ERI	
6/1 6:35 HBG 8/24 6:05 @ERI	
6/2 7:05 HBG 8/25 6:35 @ERI 6/3 6:35 HBG 8/26 6:05 @ERI	
6/4 1:05 HBG 8/27 1:35 @ERI	
6/6 6:05 @ERI 8/29 6:35 @AKR	
6/7 6:05 @ERI 8/30 6:35 @AKR	
6/8 6:05 @ERI 8/31 6:35 @AKR	
6/9 6:35 @ERI 9/1 7:05 @AKR 6/10 6:05 @ERI 9/2 7:05 @AKR	
6/11 1:35 @ERI 9/3 6:05 @AKR	
6/13 6:35 RIC 9/5 6:35 NH	
6/14 6:35 RIC 9/6 6:35 NH	
6/15 6:35 RIC 9/7 6:35 NH	
6/16 7:05 RIC 9/8 7:05 NH 6/17 6:35 RIC 9/9 6:35 NH	
6/18 1:05 RIC 9/10 1:05 NH	
6/20 6:00 @ALT 9/12 6:30 @HBG	
6/21 6:00 @ALT 9/13 6:30 @HBG	
6/22 6:00 @ALT 9/14 6:30 @HBG 6/23 6:00 @ALT 9/15 7:00 @HBG	
6/24 6:00 @ALT 9/16 1:00 @HBG	
6/25 6:00 @ALT 9/17 1:00 @HBG	
# - Innings Played Other Than 9 PPD - Postponed CLD - Canceled * - Game Completed Early ! - Walk-Off Win ^ - Walk-Off Loss	