
A

(O)



BOWIE BAYSOX (44-51) VS. SOMERSET PATRIOTS (57-36)

RHP CARLOS TAVERA (2-6, 4.82 ERA) VS. RHP MATT SAUER (2-2, 4.79 ERA)

JULY 30, 2023 • 5:05 P.M. • TD BANK BALLPARK • BRIDGEWATER, NJ GAME #96 • ROAD GAME #45 • WNAV 1430AM • BAYSOX.COM/LISTEN • BALLY LIVE • MILB.TV

STANDINGS

Sou	THWEST					Splits	
Rk	Tm	W-L	GB	Stk	%		W-L
1	RIC	16-10	-	W1	.615	Home	9-6
2	ERI	14-11	1.5	L3	.560	Road	4-7
3	AKR	14-12	2.0	W3	.538	Vs. LH SP	6-1
4	BOW	13-13	3.0	L3	.500	Vs. RH SP	7-12
5	ALT	10-13	4.5	L2	.435	L10	5-5
6	HBG	11-15	5.0	W2	.423	Extras	1-2
Nor	THEAST					One Run	7-2
DI	Time	W-L	GB	CHI	%	vs. W Rec	8-12
Rk			GD	Stk		Day	3-1
1		16-10	-	L1	.615	Night	10-12
2		15-10	0.5	W3	.600	0	
3	HFD	11-13	4.0	W1	.458		
4	BNG	11-14	4.5	W3	.440		
5	REA	11-14	4.5	L3	.440		
6	NH	8-15	6.5	L1	.348		

QUICK COMP. LEAGUE BATTING LEADERS Stats BOW SOM Stat Rk Player # 95 94 AVG Mavo .307 Mayo AVG .241 .241 OPS 1 1.027 OPS .732 .782 HR 5 Mayo 17 R 414 H 4 Mayo 519 88 HR 101 143 Mayo 2B 30 2B 163 139 3B 13 SO 870 843 BB 364 461 SB 86 172 LOB 666 662 ERA 4.39 1.36 3.67 WHIP 1.29 LEAGUE PITCHING LEADERS IP 823.2 827.0 Stat Rk Player 905 970 # ĸ BB WHIP 411 393 Gillispie 1.14 L 5 K 1 K/BB 2 20 2 47 Povich Povich 118 HR 115 81 19 BB 3 Tavera SV 46 Opp 33 34 BB 5 McDermott 44

HEAD-TO-HEAD RESULTS

Date	Time	Орр	Final	H2H Rec
6/28	6:35PM	SOM	L/3-2	0-1
6/29	6:35PM	SOM	L/11-3	0-2
6/30	7:05PM	SOM	W / 7-6	1-2
7/1	6:35PM	SOM	L/9-5	1-3
7/2	6:35PM	SOM	L/6-4	1-4
7/3	6:05PM	SOM	W / 5-4	2-4
7/25	12:05PM	@ SOM	L/6-0	2-5
7/26	7:05PM	@ SOM	W / 6-5	3-5
7/27	7:05PM	@ SOM	L/4-3	3-6
7/28	7:05PM	@ SOM	L/10-0	3-7
7/29	7:05PM	@ SOM	L/10-3	3-8
7/30	5:05PM	@ SOM		



UPCOMING SCHEDULE AND PROBABLE STARTERS

8/1	v POR	6:35 PM	TBA vs. TBA
8/2	v POR	12:05 PM	TBA vs. TBA
8/3	v POR	6:35 PM	TBA vs. TBA
	8/1 8/2 8/3	8/1 v POR8/2 v POR8/3 v POR	8/1 v POR 6:35 PM 8/2 v POR 12:05 PM 8/3 v POR 6:35 PM

LAST GAME

The Bowie Baysox dropped their third-straight game to the Somerset Patriots on Saturday night, by a 10-3 final. Somerset jumped out to an early 3-0 lead on a pair of first inning home runs from Ben Rice (two-run shot) and Elijah Dunham (solo shot). Bowie would battle back to tie the game with two home runs of its own - a two-run shot from Donta' Williams in the second, before a game-tying solo blast from Billy Cook in the third. From there, it was all Patriots, as Somerset took the lead in the fourth on an Aaron Palensky sacrifice fly. The Patriots then tacked on four runs in the sixth with a bases-clearing double from Jeisson Rosario, who was plated on a Jasson Dominguez double later in the frame. Dominguez tacked on another RBI double in the eighth, prior to scoring himself on a Tyler Hardman single.

TODAY'S OPPONENT

The Somerset Patriots enter today with a record of 57-36 - the second-best mark in the Eastern League. The Double-A affiliate of the New York Yankees, Somerset has already clinched a postseason berth as first half champions in the Northeast division, but have a current record of 15-10 in the second half. The Patriots took four of six from the Baysox at Prince George's Stadium to open the second half a little under a month ago. Somerset continues to hold the best ERA (3.67) in the league, with the most strikeouts (970) as well. Offensively, they lead the league in home runs (143) and walks (461). The Patriots' roster includes eight of the Yankees' top 30 prospects, per MLB Pipeline, highlighted by OF Jasson Dominguez (No. 1 NYY / No. 41 overall), INF Trey Sweeney (No. 5 NYY), OF Elijah Dunham (No. 16 NYY), and IF Tyler Hardman (No. 18 NYY)

TODAY'S OPPOSING STARTER

Right-hander Matt Sauer is scheduled to take the ball for Somerset in the series finale. The Yankees' No. 20 prospect, per MLB Pipeline, Sauer missed the majority of the first half of the season with the Patriots after hitting the injured list due to a right-forearm strain. The right-hander has settled in with Somerset after struggling out of the gate to the tune of nine earned runs across 12.1 innings through his first three starts with the Patriots, including a season-high five runs on six hits through three frames against the Baysox back on 6/30. Sauer has allowed just one earned run in each of his last two outings, tossing five innings his last time out this past Sunday against Hartford, following a rehab outing from Nestor Cortes. A second round pick of New York in 2017 out of Righetti High School in Santa Maria, California, Sauer features a low-90s fastball, mid-80s slider, high-70s curveball, and a mid-80s changeup.

AVOIDING THE TRAFFIC

While the Baysox sit with the fourth-most home runs in the Eastern League at 101, Bowie has struggled with the timeliness of its long balls. The Baysox have hit the third-most solo shots in the league at 61 total. However, in terms of portions, 60,4% of Bowie's home runs have been solo blasts. That is the highest portion of any team in the Eastern League.

ONE RUN REBOUND

Despite falling on Thursday, the Baysox have still turned a corner in one-run games this season. Thursday night was Bowie's first one-run loss in its last eight such contests. Dating back to June 2, the Baysox have faired incredibly well in one-run games, going 13-4. Bowie is 19-13 overall in games decided by one run in 2023, after going just 21-29 last season, giving them the most one-run losses in Minor League Baseball in 2022, along with the second-lowest winning percentage in the Eastern League in such games.

CONQUERING THE SUNDAY SCARIES??

The Baysox have struggled in total this season on Sundays, going just 5-9. Bowie has the second-fewest Sunday wins in the Eastern League, along with the second-lowest winning percentage (.357). However, Bowie has righted the ship as of late. The Baysox have won their last four series finales entering today's clash with the Patriots, including three on Sunday (along with Monday, 7/3 vs Somerset)

HOME RUN HOBBLES

Baysox pitching has struggled to contain a Somerset staff that leads the Eastern League with 143 home runs as a team this season. As a staff, Bowie has allowed 115 home runs - third-most in the league. Specifically against the Patriots, Baysox arms have surrendered 22 long balls - tied for the most the Patriots have hit against any opponent, despite Bowie playing fewer games against the Patriots than five of Somerset's additional eight opponents on the season. Eastern League home run leader Tyler Hardman has hit seven of his 26 home runs against the Baysox - more than against any other opponent.

TODAY'S STARTING PITCHER

CARLOS TAVERA

IODAI SSIAKIINGI IIC		
GAME LOGS	*Relief Appearance	R/R 6'1" 195 LBS 10/6/1998 Draft - 5th Round 2021 (Univ of Texas-Arlington)
Game Dec IP H R ER BB K HR WP Pit/Stk BF	ERA Res	Quick Hits
4/12 v AKR* 3.0 2 1 1 2 3 1 0 58/35 13 4/19 @ ALT 4.1 2 2 3 5 0 1 75/44 18 4/26 v RIC* 2.2 5 5 3 3 0 2 70/40 17 5/3 v ERI L 3.2 3 4 4 3 2 0 73/45 16 5/9 @ HBG* 2.0 4 3 2 3 0 0 58/30 11 5/14 @ HBG* L 3.0 4 3 2 0 0 16/30 11 5/21 v ALT* 2.2 2 1 0 2 4/4/2 14	3.00 W/2-1 3.68 W/9-3 5.40 L/9-3 6.59 L/2-7 6.89 L/5-1 7.23 L/8-0 6.33 W/5-2	1 Ninth most starts in the Orioles' system in 2022.
5/26 @ AKR W 5.0 0 0 2 5 0 0 6/1/43 17 6/1 v HBG* L 4.0 5 4 2 0 10 3 0 85/59 19 6/7 @ ERI 4.0 4 3 2 4 2 1 1 83/46 21 6/13 v RIC 3.0 4 4 4 5 2 0 7/1/37 16 6/18 v RIC 0.2 1 4 4 4 1 1 35/16 7	5.13 W/3-2 5.04 L/6-5 4.98 W/8-7 5.54 W/7-5 6.39 L/10-6	Pitched two seasons Texas-Arlington, where he set a single- season program record for strikeouts as a junior in 2021 with 117.
6/24 @ ALT W 5.0 2 1 0 2 5 0 1 73/44 20 7/1 v SOM 5.0 4 3 3 3 4 1 0 76/41 22 7/6 @ RIC L 5.0 2 1 1 5 4 0 2 8/4/3 21 7/19 v HBG 5.0 1 0 0 2 8 0 0 78/53 17 7/25 @ SOM L 3.2 5 2 2 4 5 1 0 81/47 18	5.65 W/15-1 5.63 L/9-5 5.26 L/4-0 4.81 W/4-3 4.82 L/6-0	3 Pitched nine no-hit innings as part of an 11-inning combined no-hitter against Little Rock on 5/1/22 with UTA
Yr Tm G/S W-L Sv/O ERA IP H R ER K 2021 DEL 6/3 0-0 0/0 2.25 12.0 4 3 3 13	BB HR WHIP 12 0 1.33	4 SEAM (93-95) CHANGEUP (82-86) CURVEBALL (78-80) SLIDER (84-88) Active Scoreless Streak Longest Scoreless Streak
2022 ABD 16/16 3-3 0/0 4.40 57.1 43 28 28 81 2023 BOW 17/12 2-6 0/0 4.82 61.2 50 41 33 70 CAREER 39/31 5-9 0/0 4.40 131.0 97 72 64 164	34 8 1.34 46 12 1.56	8.0 7/6-7/19 2H, 5BB, 10K Career Notes
CAREER VS. THIS ORGANIZATION		• 2022: Had a stellar month of May, where he pitched to a 0.49 ERA and held opponents to a
Date Gm W-L IP H R ER K 5/14/2022 ABD @ HV 5.0 1 0 0 6 6/1/2022 ABD Ws. HV L 2.1 6 7 7 1 7/1/2023 BOW vs. SOM 5.0 4 3 3 4 7/25/2023 BOW @ SOM L 3.2 5 2 2 5	BB HR 1 0 5 2 3 1 4 1	 .098 average - was named South Atlantic League Pitcher of the Month. Struggled in the two months afterward, moving on-and-off the 7-day injured list while posting a 6.57 ERA through June and July, before being placed on the injured list for the remainder of the season on August 4. Control issues also resurfaced in June in July with twice as many walks in each month as he had in April or May. College: Transferred to UT-Arlington from Weatherford College in 2020, after pitching at Weatherford for two seasons.
	BB GIDP 0 0	Notes by Outing [^]
Max Burt 0 2 0 0 0 1 Max Burt 0 1 0 0 0 0 1 Jasson Dominguez 1 5 0 0 0 0 2 Elijah Dunham 2 2 0 0 0 0 0 Mickey Gasper 0 1 0 0 0 0 0 Tyler Hardman 1 3 0 0 1 1 0	$ \begin{array}{cccccccccccccccccccccccccccccccccccc$	 4/12 Pitched in relief of Chayce McDermott, allowed a solo home run in his third inning of work after striking out two batters to start the frame. 4/19 First start. Struck out the first four batters faced, and retired the first nine. Did not allow a hit until the fifth inning, where he allowed two runs. 4/26 Pithed in relief of Connor Gillispie. Retired the first two batters faced, but still allowed a run in the same inning. Third inning of work struggled, allowing a walk and two doubles with one out.
Split Statistics		5/3 Second start, allowed a leadoff home run in the second inning, and five runs in the fourth on four-straight baserunners and another homer
	A WHIP K BBHR	5/9 Relieved Houston Roth. Single and two walks to open his second inning of work
Day Games 5/4 0-3 6.91 14.1 15 15 2 2.02 Leading Off .14 Night Games 12/8 2-3 4.18 47.1 55 31 10 1.42 vs Right .22	0 0.00 2 0 0	 eventually led to two runs 5/14 Third start. Gave up two extra-base hits and had no strikeouts 5/21 Relieved Justin Armbruester. Walked two batters in first inning of work, and allowed an unearned run on a passed ball, but still struck out three in the frame, 5/26 Fourth start. Earned first win behind five no-hit innings. Was the second-night that the Bowie starter had thrown five hitless innings to begin the game (McDermott) First reliever gave up a base hit to the first batter faced. 6/1 Relieved Houston Roth. Allowed go-ahead two-run home run in the sixth, and another run in the sixth, and another run in the sixth.
Statistics by Inning [^]		solo later in the frame, and one more in the seventh. Career high three home runs.6/7 Struck out two batters in the first inning, but allowed four straight batters to reach with
Split 1 2 3 4 5 6 7 R/ER 9/9 5/5 3/3 8/6 3/3 7/3 5/3 ERA 6.94 4.09 2.45 6.48 3.24 5.40 7.36 WHIP 1.71 1.45 0.82 2.04 1.56 2.00 1.64	8 9 1 / 1 3.38 1.88	 two outs in the second, including a two-run home run. Bowie lead 7-0, but only won 8-7 6/13 Second pitch thrown was hit for a home run, allowed two more runs to score on two walks and two hits in the first 6/18 After static acheed 0.2 on the first batter, expend with back to back welke, and ellowed
HR 3 2 1 2 0 2 1	1	6/18 After starting ahead 0-2 on the first batter, opened with back-to-back walks, and allowed a three-run home run. Walked two more batters after the home run.
Advanced Statistics (per Fangraphs)	01.0/ 511 //5	6/24 Struck out the first four batters faced, but only one more in the fourth inning. Only allowed baserunners in two innings, while stranding a runner at third in both frames.
	<u>vStr%</u> <u>Pitches/IP</u> 5.6% 17.4	7/1 Walked three batters in the first inning, but reset to retire seven straight before allowing a leadoff home run and two runs in the fourth inning.
SEASON HIGHS CAREER HIGHS		7/6 Only run scored following a single, balk, wild pitch, and groundout.
Stat Stat Game Dec/Res Stat Game IP 5.0 7/19 v HBG ND / W 6.0 6/8/22 @ BK H 5 7/25 @ SOM L / L 6 6/1/22 @ LS R 5 4/26 v RIC ND / L 7 6/1/22 W ER 4 6/18 v RIC L / L 7 6/1/22 v HV HR 3 6/1 v HBG L / L 3 6/1/23 v HBG K 10 6/1 v HBG L / L 10 6/1/23 v HBG	ND/W L/L L/L L/L L/L	 7/19 Struck out at least one batter in every inning. Did not allow a runner to reach second base 7/25 Third pitch was hit for a solo home run. Allowed three-consecutive baserunners in the fourth inning for a second run. RELIEVER MISCELLANEOUS [^]
BB 5 7/6 @ RIC L / L 6 9/3/21 @ CAF Pitches 85 6/1 v HBG L / L 87 6/8/22 @ BR	R ND/W K W/W	Pitcher 1st Batter Faced/Retired (HR/K/BB) Sv SVQ Sv% IR IRS %
Strikes 59 6/1 v HBG L / L 59 6/1/23 v HBG Active Rotation	i L/L	Tyler Burch 23/15 (1/4/4) 1 1 100% 11 3 27% Ignacio Feliz 6/5 (1/1/0) 0 0 1 0 0% Keagan Gillies 8/5 (0/1/2) 0 1 0% 0% 0%
Kyle Brnovich 0 1 9.00 1.25 1 1 4.0 4 4 6 2 2 .214	IDP HBP WP PO 0 1 0 0 5 6 3 0 1 0 0 0 3 0 0 0 1 2 11 2	Nolagari Olisio 00/3 (0/5/0) 3 4 75% 11 7 64% Conner Loeprich 22/17 (0/4/4) 2 4 50% 11 3 27% Xavier Moore 22/17 (0/4/4) 2 4 50% 11 3 27% Jean Pinto 6/4 (0/3/0) 0 1 0% 0 0% Nick Richmond 6/4 (0/2/0) 1 1 100% 5 0% Houston Roth 17/8 1/4/3 2 2 100% 0 0 Kade Strowd 24/16 (3/5/2) 2 3 67% 14 8 57%
Qualified Pitching Leaders		Splits
Player W Player L Player Cade Povich 6 Cade Povich 7 Ofreidy Gr Connor Gillispie 5 Chayce McDermott 6 Wandisson 0 Chayce McDermott 5 Chayce McDermott 6 Nolan Hof Kade Strowd 4 Connor Gillispie 4 Connor Gillispie Justin Armbruester 3 Peter Van Loon 4 Conner Conner Co Player WHIP Player K Player Player Connor Gillispie 1.14 Cade Povich 118 Carlos Ta Cade Povich 1.36 Chayce McDermott 8 Chayce McDermott Carlos Tavera 70 Cade Po Connor Gillispie 6 Houston Roth 61 Xavier Mutrick Houston Mutrick K	omez 4 Charles 3 fman 3 llispie 2 <u>eprich 2</u> r BB vera 46 Dermott 44 vich 37 Roth 32	Player ERA Player IP Connor Gillispie 4.13 Cade Povich 81.1 Cade Povich 4.87 Connor Gillispie 76.1 Chayce McCbermott 68.1 3.97 ERA 4.93 Chayce McCbermott 68.1 414.2 IP 409.0 Carlos Tavera 61.2 187 BB 224 Player HR Player 14 Cade Povich 74 Houston Roth 14 Cade Povich 74 1.23 WHIP 1.49 Carlos Tavera 12 Houston Roth 56 0.69 GO/AO 0.99 Connor Gillispie 10 Justin Armbruester 52 2.36 K/BB 2.07 Preter Van Loon 9 Carlos Tavera 50 7.01 H/9 8.52
STATISTICS WITH BOWIE ONLY		

PITCHING INFORMATION

R/R | 6'2" | 190 LBS | 9/2/1997 TYLER BURCH TRADE - 2021 (PHI) Last Five Games (Dec IP(Pit) R/ER ND* 2.0(35) 0/0 L 2.0(46) 3/3 W* 2.0(14) 0/0 ^GS / *GF Splits (With BOW) K/BB K/BB IR/S Split Date H/HR BAA HR 7-5 @ RIC 7-14 v AKR 1/0 5/1 0/0 0/0 Home 258 1.9 1.3 1/1 2/1 4 Away vLHP 7-19 v HBG 0/0 .242 2.1 0/0 1/0 7-22 v HBG Sv* 10(17)0/0 1/0 1/00/0VRHP 243 14 7-27 @ SOM H 0/0 2/0 RISP 191 2.0(37) 1/2 0/0 2.1 Career Stats GP/S/F IP W-L Sv/O/H ERA H/HR WHIP HBP/WF K/BB R/ER 1.51 4.12 5.40 8/6 26/20 29/2 37/8 0.98 2019 4-1 1/1/1 12/4/2 35.2 34/6 1/1 43.2 45.0 2021 5-3 7/9/7 35/0/23 64/14 2/6 0-5 2/4/1 45/17 1.38 3/4 2022 33/0/12 33/27 45/10 1-3 3.03 2023 1/1/4 23/0/10 35.2 31/18 13/12 33/5 143 212 10-12 11/15/13 3.66 103/4/47 160.0 174/55 144/25 1.24 8/13 Career 80/65 Highs Stk IP HR BB F FR Pit 3.1(1x) 5(1x) 3(2x) 6-21 7-14 7-14 5.0(1x) 5(2x) 4(2x) 8-24-19 7-14-23 6-2-22 2(1x) 4-25 2(2x) 2(4x) 7-27 2(10x) 31(1x) 6-28 43(1x) 3(1x) 7-14 5(1x) 6-28 49(1x) Season 6-28 4(1x) 6(2x) 65(1x) Career 8-29-19 6-2-4-25-23 7-27-2 7-31-19 <u>7-31-19</u> Scoreless Stro 7/19reaks Adv Stats LD% 5.0 12.0 SwStr% Active 3H, 2BB, 3K GB/FB HR/FB 4/20-6/3 Longest 8H. 8BB. 11K 9.8% 11 20.8% 0.1 Quick Hit:

Quick Hit: Opponents hit 388 against him with RISP in 2022. Finished final two months of the season with a 2.75 ERA in 16.11P but missed the last series of the 2022 season due to injury. Walked off in his first series against the Phillies' organization after being traded - Allowed a one-out two-RBI single in the 11th inning on 513, and a leadoff solo home turbly Logan O Hoope Intractions and the again of a 15 generating. The 2022 season due to injury. Walked off in his first series against the Phillies' organization after being traded - Allowed a one-out two-RBI single in the 11th inning on 513, and a leadoff solo home turbly Logan O Hoope Intractions of the major of a 15 generating. If the 2021 the 2021 of the 11 the 2022 eight appearances with lersey Shore, (High-A, PHI) and 15 appearances with Clearwater (Low-A, PHI) // Traded to Baltimore on July 30, 2021, in exchange for SS Freddy Gaivs. // In 2019, was the final pitcher for a combined no-hitter with the GCL Phillies West, throwing a perfect ninth inning to complete the 5-0 win against the GCL Phillies East, his own tearmnates. // Initially signed by the Phillies as a Non-Drafted Free Agent in 2019 out of Lewis-Clark State College in his home state of Idaho.

IGNAC	n	EEL	17									10/23/1999
IGNAC	.10	FEL								AILB RULE	5 DRAFT	- 2020 (SD)
	Las	st Five G	ames	(^GS / 1	*GF)						With BOV	
Date	Dec	IP(Pit)	R/ER	` H/H		K/BB	IR/		Spli			K/BB
7-1 v SOM		2.0(32)	5/4	5/2		2/1	0/0		Hom		2	2.2
7-14 v AKR		2.0(36)	0/0	0/0		4/2	0/0		Awa			2
7-19 v HBG		2.0(27)	0/0	0/0		3/0	0/0		vLHI		0	1.7
7-22 v HBG	Н	1.0(23)	2/2	3/0		0/1	0/0		vRH			3
7-29 @ SOM	ND	1.2(41)	4/4	4/0		2/1	0/0)	RIS	<u> </u>	0	3
						er Stat						
Yr		Sv/O/H	ERA	GP/S		IP	K/B		R/EF			HBP/WP
2017	2-4	0/0/0	4.39	13/1:		55.1	42/4		36/2		1.59	4/5
2018	5-3	0/0/0	3.00	10/10		45.0	54/		22/1		1.07	5/6
2019	2-4	0/0/0	4.40	13/12		57.1	55/2		38/2		1.47	4/4
2021	4-3	2/4/2	3.52	21/8		61.1	68/3		30/2		1.37	6/7
2022	5-2	1/1/2	4.18	26/1		92.2	135/		47/4		1.27	11/8
2023	1-6	0/1/2	9.19	21/0		31.1	43/		34/3			7/5
Career	19-22	3/6/6	4.43	104/5		343.0	397/	191	207/1	<u>69 282/3</u>	0 1.38	37/35
					н	ighs						
	IP	Н		R	EF		HR		K	BB	Pit	Stk
Season	2.1(1)			5(2x)	4(4		2(1x)		1x)	3(1x)	45(1x)	29(1x)
Ocason	4-29			7-1	7-2		7-1		-19	6-18	6-7	6-7
Career	6.0(3)			3(1x)	8(1		2(3x)		(3x)	6(1x)	86(1x)	57(1x)
Ouroor	7-14-2			14-22	4-14	-22 7	-1-23	<u>8-1</u>	6-22	7-16-19	6-27-19	8-16-22
		Scorele	ss Stre	eaks						Adv.		
Active		_							Str%	GB/FB	LD%	HR/FB
Longest	4.0	7	/14-7/	19		I, 2BB,	7K	18	.9%	1.0	32.1%	0.2
					Qui	ck Hit:						

Began 2023 with High-A Aberdeen, where he only walked 10 batters compared to 30 strikeouts across 21.1 innings but held a staff-high 9.28 ERA. // Eighth-highest inning total across the Orioles' system in 2022. Pitched to a 3.10 ERA and held opponents to a .156 BA at home versus a 5.40 ERA and .228 BAA on the road. Bounced back from a tough month of April where he posted a 9.28 ERA, to manage an ERA under 3.00 three out of the final five months of the season. // Began the 2021 season in Single-A Delmarva, where he pitched to a .150 ERA and held opponents to a .152 average across 43 innings, before being called up to High-A Aberdeen on July 20, where he struggled, allowing 19 earned runs in 18.1 innings to close the season. // Added by the Orioles via the Rule 5 draft on December 10, 2020, from the Padres organization. Joined San Diego organization in November 2018 after two seasons with the Cleveland organization, where he was originally signed as an international free agent from the Dominican Republic in 2016. Dominican Republic in 2016.

OFRIE	nv	COL	ME	7					R,	/R 6'3		7/6/1995
UFRIE	Γ	901		4							MiLl	8 FA - 2022
	La	st Five G								Splits (V	Vith BOV	V)
Date	Dec	IP(Pit)	R/ER			K/BB	IR/		Split	BAA	HR	K/BB
6-17 v RIC	ND	1.0(23)	0/0	2/0		1/1	0/0		Home	.500	0	1
6-20 @ ALT	Sv*	2.0(28)	0/0	2/0		2/1	0/0		Away	.148	1	3 3
6-23 @ ALT	ND	2.2(46)	1/1	1/1		4/1	2/0		vLHP	.267	0	3
6-25 @ ALT	ND*	0.1(7)	0/0	0/0		1/1	1/0		vRHP	.200	1	2
6-30 v SOM	Sv*	1.0(15)	2/2	2/0		0/0	0/0)	RISP	.222	0	00
						er Stats						
Yr	W-L	Sv/O/H	ERA	GP/S		IP	K/B		R/ER	H/HR	WHIP	HBP/WP
2013	3-0	0/0/1	2.35	10/0		23.0	17/		13/6	15/0	1.26	6/6
2014	0-4	1/1/0	6.17	12/4		35.0	35/2		33/24	35/1	1.57	6/15
2015	0-4	2/2/0	3.04	14/11	1/2	50.1	42/	17	22/17	44/1	1.21	11/9
2016	5-4	0/0/0	5.20	12/12		55.1	44/2		35/32	46/4	1.32	8/9
2017	7-12	1/4/0	5.18	28/22	2/4	137.1	108/	46	92/79	162/12	1.51	13/19
2018	6-10	1/1/0	3.40	27/22	2/2	135.0	104/	61	65/51	134/13	1.44	11/13
2019	7-11	0/1/0	4.33	28/22		129.0	119/		72/62	131/14		16/11
2021	5-3	2/3/2	5.01	31/5		50.1	59/3		28/28	34/3	1.31	8/11
2022	1-3	2/5/4	5.19	38/3	/8	43.1	55/3		30/25	43/3	1.75	4/17
2023	0-0	4/4/1	4.50	12/0	/6	16.0	14/*		10/8	13/2	1.75	2/1
Career	34-51	13/21/8	4.43	212/10	1/34	674.2	597/3	323 4	100/332	2 657/53	1.45	85/111
					H	lighs						
	IP	Н		R	EF		HR		<	BB	Pit	Stk
Season	2.2(1			4(1x)	4(1)	x) 1	(2x)	4(1x) :	5(1x)	56(1x)	29(1x)
Season	6-23			6-2	6-2	2 6	5-23		23	6-2	6-2	6-23
Career	8.0(1			8(2x)	8(2		(6x)				102(1x)	
Galeel	8-2-1			8-8-17	8-8-	17 7-	7-22	9-1	-16 4		8-2-19	6-9-19
Scoreless Streaks										Adv. S		
Active										B/FB	LD%	HR/FB
Longest	7.0) (<u>6/7-6/2</u>	23	5⊢	<u>I, 2BB,</u>	6K	10.	4%	1.5	17.9%	0.2

Arsenal:

Arsenal: Began season in Triple-A Norfolk. Did not make first appearance of the season until 5/20, due to an injured list stint that began on 3/31. Walked 5 batters on 6/2 against Gwinnett – the second-highest total of his 11-year professional career. // Signed by Baltimore as a minor league free agent in December of 2022. Elected free agency in November of 2022 after spending season in the Phillies organization. // Began 2022 with Double-A Reading, making his Phillies' system debut on 5/10 against the Baysox. In total, pitched five innings across three appearances jor Reading, before being promoted to Triple-A Lehigh Valley on 6/25. Posted an 8.49 ERA in 23.1 innings with Deligh Valley to close the season. Returned to Tirgles del Licey for a fourth campaign with the team in the Dominican Winter League (2021, 2019, 2018), tossing a scoreless 3.2 innings. Originally signed with Philadelphia in April of 2022 as a minor league free agent after electing free agency from the White Sox organization in November of 2021. // Split 2021 season between Triple-A Charlotte (8.20 ERA in 18.2 innings) and Double-A Birmingham (3.13 ERA in 3.1 : Innings) after promotion to Triple-A on 8/10. Threw 135 innings for Advanced-A Wilmington (3.40 ERA) in 2018, after 137.1 innings for Full-A Lengue, before pitching for rockie-level Burlington (3.40 ERA) in 2018, after 137.1 innings for Full-A Charlotte (B.20 ERA in 18.2 innings) for Advanced-A Wilmington (3.40 ERA) in 2018, after 137.1 innings for Full-A Charlotte, before pitching for rockie-level Burlington (3.40 ERA) in 2018, after 137.1 innings for Full-A Charlotte, before pitching for rockie-level Burlington (3.40 ERA) in 2018, after 137.1 innings for Full-A Charlotte, before pitching for rockie-level Burlington (3.40 ERA) in 2018, after 137.1 innings for Full-A Charlotte, before pitching for rockie-level Burlington (3.40 ERA) in 2018, after 137.1 innings for Full-A Charlotte, before pitching for rockie-level Burlington (3.40 ERA) in 2018, after 137.1 innings int

R/R | 6'8" | 255 LBS | 1/27/1998

P/PI6/21240 IPSIT/6/1

$ \begin{array}{ c c c c c c c c c c c c c c c c c c c$	KEAG/	4N (GILI	LIE	S							21 (TULANE)
$ \begin{array}{ c c c c c c c c c c c c c c c c c c c$		Las	st Five G	ames	(^GS /	*GF)				Splits (\	Nith BO	V)
$ \begin{array}{c ccccccccccccccccccccccccccccccccccc$	Date	Dec				R K/E	3B IR	/S	Spli	t BAÀ		
$ \begin{array}{ c c c c c c c c c c c c c c c c c c c$	7-6 @ RIC		1.0(9)	0/0	0/0) 1/	0 0/	0	Hom	e .167	0	
$ \begin{array}{c ccccccccccccccccccccccccccccccccccc$	7-14 v AKR	ND*	1.0(18)		1/0) 0/	0 0/	0				
7-27 @ SOM L* 1.1(31) 1/0 1/0 3/1 1/0 RISP .143 0 3.5 Yr W-L Sv/O/H ERA GP/S/F IP K/BB R/ER H/HR WHIP HBP/WF 2021 0-0 0/0/0 0.00 1/1/0 1.0 1/0 0/0 0.00 0/0 2022 1-2 0/0/1 4.87 9/5/1 20.1 22/7 12/11 22/3 1.43 0/0 2023 3-1 2/3/2 1.78 23/0/14 25.1 39/10 8/5 6/1 0.63 0/3 Career 4-3 2/3/3 3.09 33/6/15 46.2 62/17 20/16 28/4 0.96 0/3 IP H R ER HR K BB Pit Stk Season 2.0(2x) 2(1x) 3(1x) 1(1x) 1(1x) 2(2x) 31(1x) 18(1x) Season 2.0(2x) <	7-19 v HBG	ND	1.0(26)	3/3	2/0) 1/	2 0/	0	VLH	P.267	0	1.6
Career Stats Yr W-L Sv/O/H ERA GP/S/F IP K/BB R/ER H/HR WHIP HBP/WF 2021 0-0 0/0/0 0.00 1/10 1.0 1/0 0/0 0/0 0.00 0/0 2022 1-2 0/0/1 4.87 9/5/1 20.1 22/7 12/11 22/3 1.43 0/0 2023 3-1 2/3/2 1.78 23/0/14 25.1 39/10 8/5 6/1 0.63 0/3 Career 4-3 2/3/3 3.09 33/6/15 46.2 62/17 20/16 28/4 0.96 0/3 Highs Highs Highs 1/1x) 3(1x) 3(1x) 1(1x) 4(1x) 2(2x) 31(1x) 18(1x) Season 2.0(2x) 5(1x) 4(1x) 3(4x) 2(1x) 5(1x) 2(4x) 46(1x) 28(3x) -0.0-22 8-10-22 8-10-22 9-10-22 8-10-22 9	7-23 v HBG		1.0(11)	0/0	0/0) 0/	0 0/	0	VRH	P .000		2.3
$\begin{tabular}{ c c c c c c c c c c c c c c c c c c c$	7-27 @ SOM	L*	1.1(31)	1/0	1/0) 3/	1 1/	0	RISI	P .143	0	3.5
$ \begin{array}{ c c c c c c c c c c c c c c c c c c c$												
$ \begin{array}{c ccccccccccccccccccccccccccccccccccc$												HBP/WP
2023 3-1 2/3/2 1.78 23/0/14 25.1 39/10 8/5 6/1 0.63 0/3 Career 4-3 2/3/3 3.09 33/6/15 46.2 62/17 20/16 28/4 0.96 0/3 Highs IP H R ER HR K BB Pit Status Season 2.0(2x) 2(1x) 3(1x) 3(1x) 1(1x) 4(1x) 2(2x) 31(1x) 18(1x) Career 3.0(2x) 5(1x) 4(1x) 3(4x) 2(1x) 5(1x) 2(4x) 46(1x) 28(3x) Scoreless Streaks Adv. Stats												
Career 4-3 2/3/3 3.09 33/6/15 46.2 62/17 20/16 28/4 0.96 0/3 IP H R ER HR K BB Pit Stk Season 2.0(2x) 2(1x) 3(1x) 3(1x) 1(1x) 4(1x) 2(2x) 31(1x) 18(1x) Gareer 3.0(2x) 5(1x) 4(1x) 3(4x) 2(1x) 5(1x) 2(4x) 46(1x) 28(3x) 9-10-22 2-24-22 9-10-22 7-19-23 9-10-22 7-19-23 5-10-22 9-10-22	2022	1-2	0/0/1	4.87	9/5/	1 20	.1 22	/7	12/1	1 22/3	1.43	0/0
Highs IP H R ER HR K BB Pit Stk Season 2.0(2x) 2(1x) 3(1x) 3(1x) 1(1x) 4(1x) 2(2x) 31(1x) 18(1x) 4.16 7.19 7.19 7.19 5.31 4.16 7.19 7.27 7.27 Career 3.0(2x) 5(1x) 4(1x) 3(4x) 2(1x) 5(1x) 2(4x) 46(1x) 28(3x) 0-10-22 8-24-22 9-10-22	2023			1.78	23/0/			10	8/5	6/1	0.63	0/3
IP H R ER HR K BB Pit Stk Season 2.0(2x) 2(1x) 3(1x) 3(1x) 1(1x) 4(1x) 2(2x) 3(1x) 18(1x) 4.16 7.19 7.19 7.19 5.31 4.16 7.19 7.27 7.27 Career 3.0(2x) 5(1x) 4(1x) 3(4x) 2(1x) 5(1x) 4(4x) 28(3x) -9.10-22 8-24-22 9-10-22 7-19-23 9-10-22 7-19-23 5-10-22 9-10-22 Scoreless Streaks Adv. Stats Adv. Stats	Career	4-3	2/3/3	3.09	33/6/	15 46	.2 62	17	20/1	6 28/4	0.96	0/3
Season 2.0(2x) 2(1x) 3(1x) 1(1x) 4(1x) 2(2x) 31(1x) 18(1x) Gareer 3.0(2x) 5(1x) 4(1x) 7.19 5.31 4.16 7.19 7.27 7.27 Gareer 3.0(2x) 5(1x) 4(1x) 3(4x) 2(1x) 5(1x) 2(4x) 46(1x) 28(3x) Scoreless Streaks 9.10-22 8-24-22 9.10-22												
Season 4.16 7.19 7.19 5.31 4.16 7.19 7.27 Career 3.0(2x) 5(1x) 4(1x) 3(4x) 2(1x) 5(1x) 2(4x) 46(1x) 28(3x) 9.10-22 7-19-23 5-10-22 9-10-22 7-19-23 5-10-22 9-10-22												
Career 3.0(2x) 5(1x) 4(1x) 3(4x) 2(1x) 5(1x) 24(4x) 46(1x) 28(3x) 9-10-22 7-19-23 9-10-22 9-10-22 9-10-22 9-10-22	Season											
Gardeer 9-10-22 8-24-22 9-10-22 7-19-23 9-10-22 9-10-22 7-19-23 5-10-22 9-10-22 9-10-22 9-10-22 7-19-23 5-10-22 9-10-22 <t< td=""><td>Jeason</td><td></td><td></td><td></td><td>7-19</td><td></td><td></td><td></td><td></td><td></td><td></td><td></td></t<>	Jeason				7-19							
9-10-22 8-24-22 9-10-22 7-19-23 9-10-22 9-10-2	Caroor											
	Career	9-10-2				7-19-23	9-10-22	9-1	0-22			9-10-22
		eaks										
	Active									GB/FB	LD%	HR/FB
Longest 4.1 6/22-7/6 0H, 3BB, 8K 18.9% 0.4 12.8% 0.0	Longest	4.1		<u>6/22-7</u>	7/6	<u>OH, 38</u>	<u>3B, 8K</u>	18	3.9%	0.4	12.8%	0.0
Arsenal: 4 Seam Change Curve Slider		Arsenal: 4 S			ım		ange					der

Began 2023 with High-A Aberdeen, only allowing two hits and a single earned run across 16.2 innings, striking out 27 and walking four. // Began 2022 with Single-A Delmarva. Threw just four innings before being put on the 60-day injured list until 8/5, where he completed a rehab stint with the FCL Orioles, before rejoining the Shorebirds on 8/16. Limited to just 15.1 innings for the Shorebirds, allowing opponents to hit. 303 against him, including 20 hits and three homer runs. // Pitched just a single inning for the FCL Orioles in 2021 – his inaugural professional season. // Pitched five seasons at Tulane University, where he was two-year tearmates with former Baycso CP Hudson Haskin (2019, 2020). Posted 3.3 6 ERA through 80.1 innings as a starter in 2018. Broke out as a relief pitcher, with a 0.96 ERA with 5 saves in 28 innings in 2021.

ΝΟΙ ΔΝ ΗΟΓΓΜΔΝ

R/R | 6'4" | 190 LBS | 8/9/1997

7-3 v SOM ND 1.2(41) 0/0 1/0 1/3 0/0 Home .211 1 7-8 @ RIC ND 1.0(11) 0/0 0/0 1/0 0/0 Away .385 0 7-18 v HBG H 2.0(41) 0/0 0/0 3/1 0/0 vLHP .308 1 7-22 v HBG W 2.0(31) 0/0 1/0 1/1 2/2 VRHP .241 0	K/BB 2.3 6 2.5 3 3
7.3 v SOM ND 1.2(41) 0/0 1/0 1/3 0/0 Home .211 1 7-8 @ RIC ND 1.0(11) 0/0 0/0 1/0 0/0 Away .385 0 7-18 v HBG H 2.0(41) 0/0 0/0 3/1 0/0 vLHP .308 1 7-22 v HBG W 2.0(31) 0/0 1/0 1/1 2/2 VRHP .241 0	2.3 6 2.5
7-8 @ RIC ND 1.0(11) 0/0 0/0 1/0 0/0 Away .385 0 7-18 v HBG H 2.0(41) 0/0 0/0 3/1 0/0 vLHP .308 1 7-22 v HBG W 2.0(31) 0/0 1/0 1/1 2/2 vRHP .241 0	6 2.5
7-18 v HBG H 2.0(41) 0/0 0/0 3/1 0/0 vLHP .308 1 7-22 v HBG W 2.0(31) 0/0 1/0 1/1 2/2 vRHP .241 0	2.5
7-18 v HBG H 2.0(41) 0/0 0/0 3/1 0/0 vLHP .308 1 7-22 v HBG W 2.0(31) 0/0 1/0 1/1 2/2 vRHP .241 0	2.5 3 3
	3 3
	3
7-26 @ SOM Sv* 1.0(9) 0/0 0/0 0/0 0/0 RISP .365 1	
Career Stats	
Yr W-L Sv/O/H ERA GP/S/F IP K/BB R/ER H/HR WHIP H	BP/WP
2018 2-3 4/5/3 2.16 21/0/12 25.0 23/8 10/6 20/0 1.12	4/5
2019 0-1 4/4/0 1.08 9/0/7 8.1 7/4 2/1 4/0 0.96	0/0
2021 1-2 6/7/2 3.53 37/2/25 51.0 55/14 21/20 40/2 1.06	2/2
2022 2-2 0/2/1 3.62 20/0/6 27.1 25/9 15/11 28/1 1.35	3/1
2023 1-1 3/4/3 3.81 21/0/6 28.1 25/9 14/12 30/1 1.38	3/3
Career 6-9 17/22/9 3.21 108/2/56 140.0 135/44 62/50 122/4 1.19	12/11
Highs	
IP H R ER HR K BB Pit	Stk
Season 2.1(1x) 4(1x) 3(1x) 3(1x) 1(1x) 5(1x) 3(1x) 41(2x) 2	27(1x)
6-23 4-21 4-21 4-21 4-16 5-19 7-3 7-18	7-18
	29(1x)
9-15-21 9-7-22 9-7-22 9-8-21 4-16-23 5-19-23 7-3-23 7-18-23 8	-17-21
Scoreless Streaks Adv. Stats	
	IR/FB
Longest 9.2 6/28- 3H, 6BB, 9K 9.1% 1.8 16.5%	0.0
Arsenal: 4 Seam/88-90 Change/86-88 Slider/75-77 Cutter/8	3-85

Arsertain. 4 Setatri/do-90 Crianger30-86 Sitter/13-71 Cutter/35-85 Assisted in the fifth inite-initing no-hitter inteam history on 5/19. Fired a perfect 6th and 7th innings, while striking out five batters. // Has missed 191 games between two seasons of injury. // Pitched for Scottadale in the 2022 Arizona Fall League. Allowed 5 ER in 12.11 P. with 17 strikeouts compared to just 2 walks. // Missed 71 games on the Injured List stint that began on May 31st. Activated on 8/23, finishing the season with scoreless performances in 5 of his final 6 outlings, despite allowing 6 runs (4 ER) in an inning to Ritchmond on 9/7. Did not throw more than 10 innings in a month (May) all season. // Selected as the first overall pick in the Minor League portion of the Rule 5 draft in December 2021. // In 2021, appearence in 13 games for High-A Everett, and 24 games for Low-A Modesto. // His 37 appearances were the sixth-most in the Seattle organization, while his 25 games finished were the most in the system. // Only made nine appearances in 2019 before being shut down at the end of April and requiring Tommy John surgery. // Initially drafted by Seattle in the Sth round of the 2018 draft out of Texas A&M University. // Played two seasons at Hutchison Valley CC prior to transferring to Texas A&M.

ITCHING INFORMATION R/R | 6'3" | 215 LBS | 9/13/1997

LUNN	EK	LUI	:PK	ICH							TRADE -	2020 (PIT)
	La	st Five	Games	(^GS / '	GF)					Splits (V	Vith BO	V)
Date	Dec	IP(Pit)				K/BB	IR/S	S	Split	BAÀ	HR	K/BB
7-2 v SOM	ND	2.0(27) 0/0	1/0)	2/0	0/0		Home		2	3.2
7-6 @ RIC	ND	2.0(44) 3/3	4/0)	1/2	0/0)	Away	.255	0	1.7
7-15 v AKR	Sv*	1.0(12) 0/0	0/0)	1/0	0/0)	vLHP	.204	1	2
7-21 v HBG	Sv*	2.0(33) 0/0	0/0)	4/1	0/0)	VRHF	.243	1	3
7-26 @ SOM	ND	1.2(25) 0/0	1/0)	3/0	2/0		RISP	.244	1	3.6
						er Sta						
Yr	W-L	Sv/O/H		GP/S		IP	K/B		R/ER			HBP/WP
2018	1-4	7/7/1	2.83	22/0/		28.2	31/1		12/9		1.12	1/2
2019	5-4	1/2/6	3.94	33/8		96.0	95/2		51/42			5/10
2021	2-5	0/0/0	5.63	14/12	2/1	56.0	57/1	16	35/35	61/11	1.38	1/9
2022	3-1	6/6/4	4.50	32/3/	13	72.0	77/2	27	36/36	73/10	1.39	0/10
2023	2-1	2/4/0	3.66	22/0/		32.0	37/1		18/13		1.31	3/4
Career	13-15	16/19/1	1 4.27	123/23	3/47	284.2	297/	97	152/13	5 291/30) 1.36	10/35
						ighs						
	IP		Н	R	EF		HR		K	BB	Pit	Stk
Season	2.2(1	lx) 4(4(1x)	4(1)		1(2x)		1x)	2(4x)	44(1x)	30(1x)
Season	6-2		7- 6	6-3	6-3		6-3		-21	7-6	7-6	6-3
Career	6.0(3			7(1x)	7(1)		3(1x)		(1x)	4(1x)	91(1x)	62(1x)
Garcer	8-27-			-16-21	7-16-	<u>21 4</u>	<u>-12-22</u>	7-	5 <u>-19</u>	<u>8-28-21</u>	<u>9-15-21</u>	8-27-19
Scoreless Streaks										Adv. S		
Active	4.2		7/15			, 1BB				GB/FB	LD%	HR/FB
Longest	6.1		6/18-6/		3H	, 2BB	, 4K	11	.7%	0.9	20.7%	0.1
4 Seam/9	92-95	С	hange/8	35-87	C	Curve/	80		Slider/8	0-83	Cutte	r/87-90

 4 Seam/92-95
 Change/85-87
 Curve/80
 Silder/80-83
 Cutter/87-90

 Led the Baysox in saves last season while ranking 5th in the Orioles' system. Also had the 4th-most strikeouts and innings in Bowie. // Second pitch thrown in his Double-A career was a solo HR. Leoprich would go on to allow a career-high three home runs to the Rumble Ponies in a 9-4 Bowie loss on 4/12. Pitched four, one-hit, shutout innings to pick up the save against hor the Rumble Ponies in a 9-4 Bowie loss on 4/12. Pitched Tour, one-hit, shutout innings to pick up the save against Pitched to a 0.90 ERA in 90 ERA in Aberdeen, and three for FCL Droibes. // Made 51 Pouring inght games. J' in 2021, made 11 appearances for High-A bedreen, and three for FCL Droibes. // Made Six Appearances (four starts) with the Mesa Solar Sox in the Arizona Fail League in 2021. 2-11 8.33 ERA/ 15 K / 18 BF /19.11P/17 Taded to Baltimore on September 20, 2020 from Pitsiourg for cash and International bonus pool capacity. // Tord meniscus in his left knee kept him from making this start in 2021 runli late June // Return to High-A after recovering from his torm meniscus was tough, allowed in 17 earned runs over eight innings, including five home runs. Allowed only 18 earned runs over his following 38 innings to complete the season. // After initially being drafted as a reliever, began the transition into more starting roles in May 2019. Made 33 appearances out of saint Mary S Collego 61 cultiomai // Part-Imte starter a Saint Mary's...made 11 starts in 38 career appearances.

 Played with 2021 NL Cy Young Award Winner Corbin Burnes during his first runs assorn d15 arise rappearances.
 Played with 2021 NL Cy Young Bard Mary 10 out of Saint Mary 50.

	XAVI	ER	MO	0	RE
--	------	----	----	---	----

R/R | 6'2" | 175 LBS | 1/7/1999 TRADE - 2019 (TEX)

		st Five G									With BO	
Date	Dec	IP(Pit)	R/ER	H/H	RK	(/BB	IR/		Split	BAÀ		K/BB
7-4 @ RIC	ND*	0.1(14)	1/0	1/0)	1/1	2/2		Hom	e .291	2	1.9
7-16 v AKR	W*	1.0(27)	0/0	2/0)	2/1	0/0) C	Awa	v .184	1	0.8
7-20 v HBG	ND*	1.0(35)	4/3	4/1	1	1/1	0/0) C	VLH	5 .240		1.3
7-25 @ SOM	ND*	1.0(27)	0/0	1/0)	0/2	0/0) C	vRH	256	3	1.2
7-29 @ SOM		2.1(52)	2/2	2/0		4/2			RISF	278	2	1
						State						
Yr	W-L	Sv/O/H	ERA	GP/S	S/F	IP	K/B	BB	R/EF	R H/HR	WHIP	HBP/WP
2017	0-0	2/2/0	3.60	12/0	/6 1	15.0	17/	8	8/6	15/0	1.53	2/3
2018	0-1	0/1/0	5.30	13/0	/6 1	18.2	21/	10	12/1	1 20/2	1.61	1/4
2019	2-1	0/0/0	5.59	9/4/	0 1	19.1	16/	11	13/12	2 18/1	1.50	1/4
2021	2-4	0/0/3	5.97	21/3	/7 3	37.2	50/2	25	29/2	5 27/7	1.38	4/5
2022	2-4	10/10/1	1.36	30/0/	26 3	33.0	58/	15	11/5	18/1	1.00	2/8
2023	1-0	0/1/1	6.38	20/0/	/11 2	24.0	39/3	30	20/1	7 23/3	2.21	1/4
Career	7-10	12/14/5	4.63	105/7	/56 1	47.2	201/	99	93/70	6 121/1	4 1.49	11/28
					Hig	hs						
	IP	Н		R	ER		HR		K	BB	Pit	Stk
Season	2.1(2	2x) 5(1)	x) 4	4(2x)	4(1x)	1	(3x)	4(2x)	6(1x)	57(1x)	27(1x)
Season	7-2		1´ `	7 ` -20́	4-18		'-20́	7-	·29	6-23	6-23	7-29
Career	4.0(4		x) 5	5(3x)	5(2x)	3	(1x)	7(1x)	6(1x)	66(1x)	39(2x)
Gareer	5-2Ò-	21 7-15	-19 7-	20-21	7-20-2	1 7-2	20-21	5-1 ⁻	4-21	6-23-23	5-26-21	5-26-21
	aks						Adv.	Stats				
Active					S				Str%	GB/FB	LD%	HR/FB
Longest 5.1 5/2-5/10								15	.6%	0.7	18.0%	0.1
Arsenal: 4 Seam/93-95									Slider/	80-83		

 Arsenal:
 4 Seam/93-95
 Change/80-83
 Slider/80-83

 ERA and BAA was lowest, and 15.82 K/9 was highest through Orioles' system among players with at least 30 innings in 2022. Had the second-most saves across the Orioles' system. Was a part of a combined no-hitter with Daniel Lloyd and Peter Van Loon on 6/18/2022 where he contributed a scoreless ninth inning. Did not allow an earned run in 6 of final 17 appearances (18.1 innings) in 2022, a fater recording two shutout innings and a save in postseason action for first-half champion High-A Aberdeen. Named SAL 2022 Postseason All-Star. // Began 2021 with Single-A Delmarva, posting a 2.89 ERA through 18.2 linnings, before promotion to Aberdeen on 6/25/2021. Allowed 19 earned runs in as many innings for the IronBirds. // Pitched to a 5.59 ERA through 19.1 innings in 2019 for the GCL Orioles. Never appeared for Twins organization but pitched in 25 games in the Texas Rangers organization across the Arizona Complex League and Single-A short season Spokane after being selected by Texas in the 16th round in the 2017 draft.

2017 dratt.												
JEAN I	DIN	ΤΟ							R/	R 5'11"		1/9/2001
		-										2020 (LAA)
		st Five G									Nith BO	
Date	Dec	IP(Pit)	R/ER	H/H		BB	IR/		Split	BAA	HR	K/BB
6-25 @ ALT	L	0.2(34)	5/1	2/0)/2	0/0		Home		1	4.5
7-2 v SOM	ND	3.0(61)	1/1	5/0		1/0	0/0		Away		1	1.8
7-7 @ RIC	W^	6.0(60)	1/1	3/1	15	5/0	0/0)	vLHĎ	.271	1	3 2 2
7-14 v AKR	ND^	4.0(72)	4/4	5/1		5/2	0/0		vRHP		1	2
7-26 @ SOM	W	3.0(55)	1/1	2/0		1/2	0/0)	RISP	.300	1	2
					Career		3					
Yr	W-L	Sv/O/H	ERA	GP/S	S/F	IP	K/B	В	R/ER	H/HR	WHIP	HBP/WP
2019	0-1	0/0/0	2.25	3/3/	0 1	2.0	19/	3	6/3	12/0	1.25	1/2
2021	2-2	0/0/0	2.30	14/1	1/0 6	6.2	84/1	17	23/17	40/3	0.86	2/5
2022	4-6	2/2/0	3.83	24/19	9/3 9	1.2	103/	46	48/39	79/11	1.36	2/8
2023	3-2	0/1/0	3.15	18/1	5/0 7	1.1	93/2	27	30/25	63/6	1.26	5/7
Career	9-11	2/3/0	3.13	59/48	3/3 24	1.2	299/	93	107/84	194/20	0 1.19	10/22
					High							
	IP	Н		R	ER		HR		K	BB	Pit	Stk
0	6.0(1	x) 9(1	x) 5	5(1x)	4(2x)	2	(1x)	8	(3x)	3(3x)	83(1x)	51(1x)
Season	7-7			6 - 25	7-14		ò-13		-26	6-20	6-20	6-20
	6.0(5			9(1x)	7(1x)		(1x)		(2x)	5(1x)	92(1x)	60(1x)
Career	7-7-2			29-22	7-29-22		29-22			9-7-22	9-12-21	9-12-21
		Scorele								Adv.		
Active	2.0		7/26-		1H, 1	BB.	2K	Sw	Str%	GB/FB	LD%	HR/FB
Longest					,	-,			.2%	1.6	20.7%	0.1
					Quick	Hit.						

Quick Hit

Quick Hit: Began season in High-A Aberdeen, 206 opposing average was fith lowest in the South Atlantic League at promotion. // Won Orioles Minor League Pitcher of the Month honors in April, posting a 2.50 ERA with 27 strikeouts across 18 innings, sith-most starts and tenth-most strikeouts among the Orioles' system in 2022. Had a very up-and-down season. Began by surrendering 20 ER in 29 innings through April and May, before bouncing back with a 1.35 ERA in June. Allowed 13 ER across 18.2. innings in July, followed up by allowing just 3 ER in his final 24 innings of the season, including a 0.90 ERA in August. Struck out 11 in five, one run innings on August 18 vs Asheville – one of four outings with 8+ strikeouts last season. // Made two starts for Aberdeen in the 2022 postseason, where he allowed four runs across 9.2 innings. // Spent the first half of 2021 with the then-GCL Orioles. Accumulated a 1.80 ERA in 20 innings with 8+ strikeouts to just soare. // Made two starts for Aberdeen in the 2022 postseason, where he allowed four runs across 9.2 innings. // Acquired by the Orioles in 2020 from the Angels in exchange for Jose Iglesias, alongside current Baysox arm Garrett Stallings. // Began his professional career in 2019, starting three games for the DSL Angels, where he allowed three earmed runs in 12 innings. // Originally signed by the Angels out of Venezuela in 2019.

NICK RICHMOND

R/R | 6'4" | 195 LBS | 4/2/1998 MILB FREE AGENT - 2022

Last Five Games (^GS / *GF) Date Dec IP(Pit) R/ER H/HR K/BB IR/3										Splits (V	Vith BO	N)
Date	Dec	IP(Pit)	R/ER	` H/H	IR ′K/	BB	IR/S	S	Split		HR	K/BB
7-1 v SOM	ND	1.0(18)	1/1	3/0) 3	/0	0/0)	Home	.412	0	4
7-8 @ RIC	ND*	1.0(27)	0/0	1/0) 1	/2	0/0)	Away	.375	2	0.3
7-18 v HBG	Sv*	1.0(13)	0/0	1/0) 2	/1	0/0		VLHÉ	.381	1	2
7-25 @ SOM	ND	1.1(29)	4/4	3/*	1 C	/1	3/0)	VRHF	.417	1	1.6
7-28 @ SOM	ND*	1.1(20)	2/2	2/*	1 C	/0	1/0		RISP	.267	1	2
					Career	Stats						
Yr W-L Sv/O/H ERA GP/S/F IP K/BB R/ER H/HR WHIP HBP/M												
2019	0-0	1/2/1	2.70	5/0	/1 6	.2	8/1		3/2	8/1	1.35	0/0
2021	2-1	0/0/1	8.86	16/0)/2 2	1.1	15/1	9	30/21	26/4	2.11	6/10
2022	0-1	2/2/2	3.60	19/0	/10 2	5.0	26/1	11	12/10	17/0	1.12	4/2
2023	1-0	2/2/1	4.58	17/0)/7 1	9.2	20/1	0	10/10	21/2	1.58	0/0
Career	3-2	5/6/5	5.33	57/0	/20 7	2.2	69/4	1	55/43	72/7	1.56	10/12
					High	IS						
	IP	Н		R	ER		R	ŀ	<	BB	Pit	Stk
Season	2.1(1	x) 3(4	x) .	4(1x)	4(1x)	1(2	2x)	4(1x)	2(2x)	39(1x)	26(1x)
Season	5-9	Ý 7-2	5	7-25	7`-25	7-	28	Ś.	-9΄	7- 8′	5-31	5-31
Correct	2.2(1	x) 4(4	x)	6(2x)	5(1x)	1(7	7x)	4(1x)	3(1x)	53(1x)	34(1x)
Career	7-19-	21 7-29·	-22 g	9-3-21	8-31-21	7-28	3-23	5-9	-23	8-6-21	9-3-21	9-3-21
		Scorele	ss Stre	eaks						Adv. S	Stats	
Active								SwS	Str%	GB/FB	LD%	HR/FB
Longest	2.0		7/8- <u>7</u> /′	18	2H, 3	BB, 3	K	13.	4%	2.1	15.3%	0.1
					Quick	Hit:						

Quick Hit: Began 2023 season with High-A Aberdeen, where he only surrendered a single earned run in 11 appearances, while also picking up a save and a hold. // Acquired by the Orioles as a free agent on 5/25/2022 after being released by the Tigers in December. // Assigned to Single-A Delmarva on 6/6, where he allowed two earned runs in three appearances across 4.2 innings, before promotion to High-A Aberdeen on 6/21. Pitched in 16 games the remainder of the season for the IronBirts, posting 4.3 EFRA across 20.1 innings, picking up a pair of saves. Threw 2.1 scoreless innings across the postseason for Aberdeen. Only allowed two earned runs through his last 11 appearances (13.2 IP) of the season. // Pitched exclusively for the GCL Tigers while with Detroit from 2019-2021, registering a collective 7.39 ERA. // Was originally signed as an undrafted free agent by Detroit on 7/1/2019 out of Pfeitfer University, where he had a 1.82 ERA in his final season as a junior.

				_				R	(R 6'2"	220 I RS	3/9/1998
HOUS	ТО	N RC	ЭTł	4			D				Aississippi)
	La	st Five G	ames	(^GS / *	GF)				Splits ()	Nith BO	N)
Date	Dec	IP(Pit)	R/ER	H/H	R K/E	3B	IR/S	Spli			K/BB
6-24 @ ALT	Sv*	4.0(77)	0/0	3/0	4/	2	0/0	Hom	e .269	6	1.7
7-8 @ RIC	ND	2.0(34)	0/0	0/0	4/	1	0/0	Awa	y .238		2.2
7-16 v AKR	ND	1.1(43)	3/3	2/0	4/	3	0/0	VLHI		7	1.6
7-21 v HBG	W	4.0(47)	1/1	3/1			0/0	VRH	P .238	7	2.1
7-28 @ SOM	ND	2.2(56)	2/2	4/1	2/	0	0/0	RISE	P.145	4	1.7
_					Career S						
Yr	W-L	Sv/O/H	ERA	GP/S			K/BB	R/EF			HBP/WP
2019	4-0	0/0/1	1.42	10/4			39/13	5/5		1.01	0/0
2021	8-4	2/2/0	4.54	23/10			77/31	48/4		1.23	4/7
2022	10-5	0/0/0	4.49	26/16			108/42	53/5			4/5
2023	3-2	2/2/1	5.77	17/4			61/32	37/3			3/6
Career	25-11	4/4/2	4.42	76/34			85/118	143/1	<u>33 237/3</u>	3 1.31	11/18
					Highs						
	IP			R	ER	HF		K	BB	Pit	Stk
Season	4.0(1			4(4x)	4(4x)	3(1)		7(1x)	4(1x)	81(1x)	47(1x)
Jeason	7-2			6-18	6-18	6-7		5-26	6-13	6-1	6-1
Career	5.2(1			6(4x)	6(4x)	3(1)		3(1x)	4(3x)	86(1x)	54(1x)
Carcer	5-11-			<u>-21-22</u>	6-21-22	6-7-2	<u>23 6-</u>	15-22	<u>6-13-23</u>	5-17-22	5-17-22
		Scorele	ss Stre	eaks					Adv.		
Active								vStr%	GB/FB	LD%	HR/FB
Longest							1	3.0%	1.0	14.6%	0.2
4 Seam/9	90-93	Cha	ange/7	'8-81	Curve	urve/70-73 Slie			80-82	r/83-86	

4 Seam/90-93 Changle//8-81 CUIVe//0-73 Silder/80-82 CUITE//3-86 One of tive Croles' mion regue arms to throw over 80 innings each of the past two seasons. // Fifth most innings, eighth most strikeouts and second most wins across the Orioles' system in 2022. // Struck out a career-high eight in four shubut, one-hit innings against Jerresy Shore on June 15. Allowed only one earned run across his last 29.2 innings of the season, including four scoreless innings across two postseason outings. // Also spent 2019 in Aberdeen when it was the Single-A short season affiliate of the Orioles, before spending 2020 in Single-A Delmarva. // Pitched in both a starting and relief role for three seasons at IOe Miss after growing up and attending high school in Oxford. Name a Freshman All-American in 2017, with a staff low 157 ERA. // Had a 20-strikeout complete game for Elmira in the Perfect Game Collegiate Baseball League in the summer of 2017.

									D (1-11)		
KADE	ST	ROV	VD								9/17/1997 T Virginia)
	Last Five Games (^GS / *GF)										N)
Date	Dec	IP(Pit)	R/ER	H/H		3B IR/	S	Split		HR	K/BB
7-5 @ RIC	ND	2.0(40)	2/2	2/				Home		2	2.1
7-16 v AKR	ND	1.2(34)	0/0	2/0) 5/	0 2/	2	Away		4	1.1
7-20 v HBG	ND	3.0(36)	1/1	2/0) 2	1 0/	0	VLHÉ		4	1.2
7-23 v HBG	Sv*	1.0(20)	0/0	2/0) 2	0 0/	0	VRH	240	2	2.2
7-27 @ SOM	ND	1.0(34)	2/2	2/	1 1/	3 0/	0	RISF	.267	2	2.3
					Career S	Stats					
Yr	W-L	Sv/O/H	ERA	GP/S	S/F II	⊃ K/E	BB	R/EF	R H/HR	WHIP	HBP/WP
2019	2-0	3/3/1	0.00	13/1	/11 17	.0 19	17	1/0	11/0	1.06	0/3
2021	0-3	1/3/4	8.05	21/1	/4 38	.0 45/	15	34/34	47/6	1.63	2/6
2022	2-1	1/1/2	1.06	13/1	/7 17	.0 24	/6	6/2	10/2	0.94	1/1
2023	4-1	2/3/3	6.44	24/0	/7 36	.1 42/	26	34/26	39/6	1.79	3/3
Career	8-5	7/10/10	5.15	71/3	29 10	3.1 130	/54	75/62	2 107/14	4 1.49	6/13
					High	3					
	IP	Н		R	ER	HR		K	BB	Pit	Stk
Season	3.0(2		x) (5(2x)	5(2x)	1(6x)	5	(1x)	3(1x)	42(1x)	25(2x)
Jeason	7-2			5-18	5-18	7-27		-16	7`-27	5-6	7-20
Career	3.0(4			6(1x)	6(1x)	2(1x)		(2x)	3(4x)	57(1x)	41(1x)
Career	7-20-	23 7-16	-21 7-	16-21	7-16-21	5-18-21	7-1	6-23	7-27-23	7-16-21	7-16-21
		Scorele	ss Stre	aks					Adv.		
Active								Str%	GB/FB	LD%	HR/FB
Longest 5.0 6/9-6/17					3H, 3BB, 6K			.2%	2.0	20.6%	0.2
Arsena	n	ange	Curve Slider			ider					

Arserial. Also and the search of the search in school history

BATTING INFORMATION

Player	AVG	Player	HR	Player	RBI	Player	SB	Player	OPS
Coby Mayo	.307	Coby Mayo	17	Billy Ćook	50	Billy Čook	20	Coby Mayo	1.027
Billy Cook	.261	Billy Cook	13	Coby Mayo	44	Donta' Williams	12	Billy Cook	.782
John Rhodes	.233	Heston Kjerstad	11	John Rhodes	41	Zach Watson	11	John Rhodes	.738
Donta' Williams	.179	John Rhodes	9	Donta' Williams	32	Shayne Fontana	6	Donta' Williams	.618
		Zach Watson	8	Zach Watson	31	John Rhodes	6		
Player	2B	Player	3B	Player	XBH	Player	K	Player	BB
Coby Mayo	30	Heston Kjerstad	3	Coby Mayo	49	John Rhodes	90	Coby Mayo	51
John Rhodes	18	John Rhodes	3	Billy Cook	31	Coby Mayo	86	Donta' Williams	37
Billy Cook	16	Billy Cook	2	John Rhodes	30	Billy Cook	81	John Rhodes	33
Cesar Prieto	12	Coby Mayo	2	Heston Kjerstad	24	Anthony Servideo	81	Billy Cook	29
Heston Kjerstad	10	Joseph Rosa	2	Zach Watson	18	Donta' Williams	81	Joseph Rosa	23

BATTERS THIS SE	Last	LAST SERIES IF OPENER						
Player	GP	H-AB	HR	RBI	R	K/BB	SB-CS	LOB
Billy Ćook	5	3-20	1	2	2	5/1	2-0	8
Greg Cullen	4	3-10	1	2	2	3/5	1-0	5
Jud Fabian	5	3-19	1	2	1	11/2	0-1	5
Shayne Fontana	5	4-17	0	1	2	2/3	1-0	6
Jackson Holliday	1	2-5	0	0	0	1/0	0-0	3
Connor Pavolony	1	0-2	0	0	0	1/0	0-0	2
John Rhodes	5	2-19	0	0	0	7/2	0-0	6
Ramon Rodriguez	2	1-8	0	1	0	1/0	0-0	7
Joseph Rosa	4	0-10	0	0	1	5/3	1-0	5
Anthony Servideo	3	1-9	0	0	1	5/1	0-0	5
Tim Śusnara	2	2-6	1	2	1	4/1	0-0	1
Jacob Teter	3	0-9	0	0	0	2/0	0-0	4
Donta' Williams	5	2-15	1	2	2	7/3	0-0	8

GAMES BY LINEUP POSITION (OPS)

MULTI-HIT G MULTI-RBI G HOME RUN TRACKER

Player	1st	2nd	3rd	4th	5th	6th	7th	8th	9th	2	3	4+ Tot	2	3	4+	Tot	Solo	2R	3R	GS	Tot	GA [·]	Tie Las	st
Isaac Bellony						2 (.661)	1 (1.000)			2		2				0					0			
TT Bowens			1 (.000)	5 (.583)	8 (.502)	10 (.577)	15 (1.064)	2 (.900)	1 (.000)	7	2	9	2	2		4	4	1	1		6	1	7/5 @	RIC
Billy Cook	19 (.861)	2 (.347)		10 (.824)	10 (.743)	16 (.860)	15 (.704)	6 (.890)	4 (.321)	18	2	20	7	5	1	13	5	6	1	1	13	6	2 7/29 @	SOM
Greg Cullen			1 (1.000)	3 (.273)	9 (.565)	2 (1.100)	3 (.917)	2 (1.071)		2	1	3	2			2		1			1		1 7/26 @	SOM
Jud Fabian	12 (.713)	2 (.833)	15 (.617)							2	1	3	2			2	6	1			7	2	7/26 @	SOM
Randy Florentino					1 (.000)	1 (1.000)	2 (.167)	6 (.581)	14 (.205)		1	1				0					0			
Shayne Fontana	1 (1.100)	1 (.000)	2 (.500)	10 (.885)	16 (.718)	2 (.393)	2 (.873)	2 (1.167)		9		9		3		3	2	1			3	1	7/21 v	HBG
Maverick Handley						2 (.425)	1 (1.666)		1 (1.250)	1		1	1			1		1			1	1	6/6 @	ERI
Hudson Haskin			3 (.398)	2 (1.223)						1	1	2	1			1					0			
Jackson Holliday		10 (.924)								5	1	6	1			1	1				1		1 7/22 v	HBG
Heston Kjerstad	22 (.853)	17 (1.116)	7 (.922)							12	4	16	3	1		4	11				11	4	1 6/2 v H	lBG
Mark Kolozsvary			1 (.750)	1 (.500)	3 (.705)							0	1			1		1			1		1 5/16 v	ALT
Gilbert Lara					1 (1.750)	1 (.000)	4 (.867)	2 (.250)	8 (.452)	4	1	5	2	1		3			1		1	1	5/7 v l	ERI
Michael Mantecon									1 (.000)			0				0					0			
Coby Mayo	2 (.543)	61 (1.072)	14 (.952)	1 (.200)						19	9	28	9	3	1	13	11	6			17	8	1 7/2 v S	SOM
James McCann			2 (.000)									0				0					0			
Connor Pavolony							1 (.500)	7 (.195)	3 (.000)			0				0					0			
Erison Placencia								1 (.500)	1 (.333)			0				0					0			
Cesar Prieto	16 (.781)	2 (.429)	28 (.952)	11 (.899)				1 (1.000)		12	9	2 23	2	2	2	6	2	1		1	4	2	5/18 v	ALT
John Rhodes		1 (.000)	17 (.691)	32 (.878)	19 (.574)	5 (.713)				12	6	18	8	3		11	6	3			9	4	1 7/22 v	HBG
Ramon Rodriguez			1 (2.083)	2 (1.238)	6 (.380)	1 (.333)	7 (.625)	8 (.784)	5 (.930)	3	1	4	1	1		2	3		1		4		2 7/20 v \$	SOM
Noelberth Romero				1 (.000)			3 (.350)	2 (.286)	14 (.439)	1		1				0	1				1		5/13 @	HBG
Joseph Rosa	15 (.602)		2 (.700)	3 (.297)	4 (1.163)	6 (.540)	7 (1.192)	3 (.619)	1 (2.000)	7	2	9	2	1		3	2	1			3	1	6/23 @	ALT
Anthony Servideo						2 (.125)	7 (.345)	19 (.910)	24 (.437)	9	2	11	2		1	3	1				1		6/29 v \$	SOM
Tim Susnara			1 (.000)		1 (.250)		1 (.000)	14 (.889)	14 (.717)	5		5	2	1		3	2	2			4	2	1 7/27 @	SOM
Jacob Teter				1 (1.000)		3 (.666)	9 (.268)	12 (.529)	7 (.299)	3		3	1			1					0			
Zach Watson	6 (.676)		1 (.250)	13 (.750)	8 (.764)	12 (.486)	6 (.754)	3 (.250)	2 (.875)	8	1	9	3	3	2	8	3	4		1	8	2	6/25 @	ALT
Donta' Williams	2 (.125)		1 (.000)	3 (1.042)	10 (.647)	31 (.647)	12 (.685)	8 (.531)	2 (.125)	4	2	6	3	3	1	7	2	2	1		5	1	1 7/29 @	SOM
Team Totals										146	46	2 194	55	29	8	92	62	31	5	3	101	36	12	

FIELDING STATISTICS

	LF				
Name	G	GS	Α	Е	Fld%
John Rhodes	38	38	4	2	.973
Donta' Williams	18	17	0	1	.969
Billy Cook	11	10	1	0	1.000
Zach Watson	10	9	0	0	1.000
Shayne Fontana	10	10	2	1	.958
Heston Kjerstad	3	3	0	1	.857
Jud Fabian	3	3	0	0	1.000
Isaac Bellony	2	2	1	0	1.000
Hudson Haskin	1	1	0	0	1.000
TT Bowens	1	1	0	0	1.000

	CF				
Name	G	GS	Α	Е	Fld%
Donta' Williams	40	39	0	2	.979
Zach Watson	23	22	1	1	.984
Jud Fabian	19	19	2	0	1.000
Billy Cook	12	12	1	0	1.000
Shayne Fontana	2	2	0	0	1.000
Hudson Haskin	1	1	0	0	1.000
•					

Fld% .949

.961

.950 .938

.960

SS

Name Anthony Servideo Joseph Rosa

Cesar Prieto Gilbert Lara

Jackson Holliday

 G
 GS
 DP
 E

 33
 33
 15
 5

 19
 19
 6
 2

 18
 18
 3
 3

 16
 16
 9
 4

 9
 9
 3
 1

2B
 28

 G
 GS
 DP
 E

 23
 23
 10
 3

 20
 19
 7
 4

 19
 19
 12
 2

 18
 17
 8
 6

 14
 14
 7
 3

 2
 2
 0
 0

 1
 1
 0
 0
 Fld% .973 .952 .970 .909 .945 1.000 1.000 Name Cesar Prieto Billy Cook Anthony Servideo Noelberth Romero

	RF				
Name	G	GS	Α	Е	Fld%
Billy Cook	33	33	5	3	.955
John Rhodes	25	24	0	0	1.000
Heston Kjerstad	17	17	0	0	1.000
Zach Watson	11	11	0	0	1.000
Jud Fabian	3	3	0	0	1.000
Shayne Fontana	3	3	0	1	.889
Hudson Haskin	2	2	0	0	1.000
TT Bowens	1	1	0	0	1.000

	зB				
Name	G	GS	DP	Е	Fld%
Coby Mayo	63	62	9	12	.914
Greg Cullen	14	14	2	0	1.000
Cesar Prieto	13	12	1	0	1.000
Joseph Rosa	6	6	1	0	1.000
Noelberth Romero	1	1	0	0	1.000

					_								
C													
Name	G	GS	SB	CS	SB%	PB	Е	Fld%	ERA	CI			
Tim Susnara	32	29	30	1	.968	4	1	.997	4.38	0			
Ramon Rodriguez	27	26	32	5	.865	2	3	.989	4.55	0			
Randy Florentino	23	20	32	3	.914	3	4	.982	5.68	0			
Connor Pavolony	10	10	8	7	.533	1	2	.981	2.54	0			
Mark Kolozsvary	4	4	4	1	.800	0	0	1.000	2.78	0			
Maverick Handley	3	3	0	2	.000	0	0	1.000	3.60	0			
James McCann	2	2	4	1	.800	0	1	.955	5.21	0			
Michael Mantecon	1	1	2	0	1.000	0	0	1.000	5.40	0			

Joseph Rosa Greg Cullen Jackson Holliday

	1B				
Name	G	GS	DP	Е	Fld%
TT Bowens	31	30	14	2	.989
Jacob Teter	28	27	15	1	.995
Heston Kjerstad	16	15	12	4	.965
Shayne Fontana	13	12	7	0	1.000
Coby Mayo	9	9	3	0	1.000
Greg Cullen	2	2	0	0	1.000

BATTING INFORMATION

BILLY COOK

							DRAFT * 10	IH KD 202		PERDINE,
			lits (With	BOW	/)					
Date	H-A		HR	K	BB	SB	Split	AVG	HR	K/BB
7-25 @ SOI			0	0	0	0	Home	.272	9	2.5
7-26 @ SOI			0	2	0	2	Away	.250	4	3.0
7-27 @ SOI	-27 @ SOM 1-5 0 0 1		0	0	VLHP	.232	4	2.0		
7-28 @ SOI	7-28 @ SOM 0-3 0 0 1		1	0	vRHP	.271	9	3.2		
7-29 @ SOI	M 1-4	1	1	1	0	0	RISP	.281	6	2.9
					r Stats					
Yr	G	AVG	HR	RBI	OPS		R	K	BB	SB
2021	29		6	29	.819		20	41	9	10
2022	112		15	65	.720		49	139	34	25
2023	83		13	50	.782		43	81	29	20
Career	224		34	144	.757	45	112	261	72	55
			Highs						v. Sta	
	Н	RBI	HR		K	BB	SB	Pull%		39.8%
Season	3(2x)	4(1x)	1(13x)		(4x)	2(2x)	2(3x)	Oppo%		29.9%
Couson	6-25	7-9	7-29		-11	7-2	7-26	SwStr%		12.3%
Career	4(1x)	9(1x)	3(1x)		(6x)	2(8x)	2(8x)	GB/FB		0.7
	9-4-21	9-4-21	9-4-21	5-2	1-22	7-2-23	7-26-23	Pit/PA		3.8
Streaks			ting					-Base		
Active	+1	7/29-		1-4		+4	7/26-		3-17	
Longest	+9	6/17-6/28		5-37		+14	6/17-7/4		18-54	
Longest	-5	4/15-4/20)-16		-3	4/23-4/25		0-12	

R/R | 6'1" | 200 LBS | 1/7/1999

DRAFT - 10TH RD 2021 (PEPPE

Finished with the second-most triples, fourth-most stolen bases, and sixth most strikeouts across the Orioles' system in 2022. Also finished with the seventh-most stolen bases, and sixth most strikeouts across the Orioles' system in 2022. Also finished with the seventh-most extra-base hits, eighth-most thome runs and RBI, and ninth-most doubles, all with the seventh-most games played across the system. *J* Had best month of the season in August, where he hit. 305 with five home runs, 21 RBI, seven stolen bases, and a 977 OPS. *J* [Hit 233 (5-for-19) with a double, four RBI and three stolen bases in postseason action with High-A Aberdeen. *J* Began 2021 season with seven games in the Florida Complex League before being promoted to Single-A Delmarva on August 17. Batted .258 for the Shorebirds across 22 games with six home runs, 12 RBI and seven steals. Had a historic three home run, nine RBI performance, which included two grand slams, for the Shorebirds on September 4, 2021, against the Carolina Mudcats. *J* Regular starter all four years at Pepperdine, where he finished ninth in program history with 26 home runs, including a conference-leading 17 as a senior in 2021. Had a three-home run performance on May 22 against BYU.


GREG	CULL	EN					L/R 5'1			′13/1996 20 (ATL)
	L	ast Five	Games				Sp	lits (With	n BOW)
Date	H-AE	B RBI	HR	K	BB	SB	Split	AÙG	HR	K/BB
7-23 v HBC	G 0-3	0	0	1	0	0	Home	.225	0	2
7-25 @ SO	M 1-1	0	0	0	1	0	Awav	.200	1	0.5
7-26 @ SO		2	1	1	2	0	VLHÝ	.176	0	1.6
7-27 @ SO	M 0-3	0	0	1	1	0	VRHP	.233	1	0.8
7-29 @ SO		0	0	1	1	1	RISP	.176	0	0.8
			(Caree	r Stats					
Yr	G	AVG	HR	RBI	OPS	2B	R	K	BB	SB
2018	55	.280	2	33	.769	12	30	29	29	0
2019	130	.270	9	58	.794	23	80	100	71	2
2021	38	.259	3	10	.827		19	30	31	0
2022	74	.272	7	25	.824	7	37	52	42	1
2023	39	.232	2	11	.730	5	11	25	29	3
Career	336	.267	23	137	.792	53	177	236	202	6
			Highs					Ac	dv. Sta	ts
	Н	RBI	HR		K	BB	SB	Pull%	5	0.6%
Season	3(1x)	2(3x)	1(2x)	3	(1x)	3(1x)	1(3x)	Oppo%	6 2	5.3%
Season	7-22	7-26	7-26	7	7- 2′	7-6´	7-29	SwStr	6 8	8.3%
Corres	4(4x)	4(1x)	2(1x)	4	(1x)	3(5x)	1(6x)	GB/FE	3	2.8
Career	8-23-19	7-14-18	7-31-22	6-	2-19	7-6-23	7-29-23	Pit/PA	۱.	4.1
Streaks		Hit	ting					-Base		
Active	+1	7/29-	- 1-3		+3	7/25-		2-7		
Longoot	+2	7/14-		2-8		+8	7/6-7/22		5-21	
Longest	-5	7/1-7/9	C)-12		-2	7/1-7/3		0-6	

Began season with Triple-A Norfolk, going 6-for-29 with a home run and two stolen bases in 10 games before hitting the injured list on 4/24. Rehabbed four games with the FCL Orioles and five games with Single-A Delmarva prior to joining Bowie // Began 2022 season on injured list, seeing his first action of the season on 4/19 with Single-A Delmarva. Bounced between Bowie and Norfolk for most of 2022 season on seeing his first action of the season on 4/19 with Single-A Delmarva. Bounced between Bowie and Norfolk for most of 2022 season seeing his first action of the season on 4/19 with Single-A Delmarva. Bounced between Bowie and Norfolk for most of 2022 season, hitting, 235 with five home runs and 15 RBI in 36 Double-A contests. // Missed significant time in 2021 due to injury, including all of May and, later, all of August. // Played 15 games in the Arizona Fail League with the Mesa Solar Sox, hitting, 279 with three home runs and 14 RBI, as well as a .935 OFS. // In total, played just 24 games with Bowie, 10 with Delmarva, and four games on a rehab trip to the Complex League. // Was named one of the two PTBNL from the Atlanta Braves in November of 2020 in exchange for LHP Tommy Milone, Baltimore receives two PTBNL (Cullen and SS AJ Graffanino.) // Was twice named a Braves Organization All-Star by MiLB.com, in 2018 and 2019. // Initially draffaed by Atlanta in the 15th round of the 2018 draft out of Niagara, where he led the nation in hitting and on-base percentage as a junior in 2018.

JUD F	ABIA	N					R/L 6' Draft - ((27/2000 FLORIDA)
		Last Five (lits (With		
Date	H-AI		HR	Κ	BB		Split	AÝG	HR	K/BB
7-25 @ SO			0	1	0	0	Home	.173	3	3.2
7-26 @ SO			1	2	1	0	Away	.169	4	4.5
7-27 @ SO			0	2	1	0	VLHP	.194	2	4.3
7-28 @ SO			0	3	0	0	VRHP	.163	5	3.6
7-29 @ SO	M 0-4	0	0	3	0	0	RISP	.125	1	7
					r Stats					
Yr	G	AVG	HR	RBI	OP		R	K	BB	SB
2022	22	.333	3	16	1.07		19	21	19	1
2023	85	.239	16	54	.80		49	114	51	24
Career	107	.258	19	70	.86	1 27	68	135	70	25
			Highs						dv. Sta	
	н	RBI	HR		K	BB	SB	Pull%		52.5%
Season	4(1x)	5(2x)	1(16x)		(3x)	4(1x)	4(1x)	Oppo?		23.5%
Season	6-11	6-11	7-26		-22	6-13	5-19	SwStr		5.5%
Career	4(2x)	5(2x)	1(19x)		(3x)	4(1x)	4(1x)	GB/FE		0.9
Career	6-11-23	6-11-23	7-26-23	7-2	2-23	6-13-23	5-19-23	Pit/PA	۱	4.1
Streaks		Hitt	ing				On	-Base		
Active	-3	7/27-		-12		-2	7/28-		0-8	
Longest	+6	7/18-7/26		-23		+13	6/23-7/8		11-51	
Longest	-3	7/9-7/16	0	-11		-3	7/9-7/16		0-11	

 Longest
 -3
 7/9-7/16
 0-11
 -3
 7/9-7/16
 0-11

 No. 15 Orioles prospect at the time of his promotion, per MLB Pipeline // 19 stolen bases are second-most in Orioles' system, but six caught attempts are third-most in the system. South Attantic League Player of the Week (6/6-6/11) when he went 11-for-19 (5/79) with three home runs and 11 RBI in a series against Asheville. 43 RBI with Aberdeen were fourth-most in the South Attantic League. // Progressed through system quickly in 2022, beginning with four games for the Storebirds, hitting 366, where 12 of his 17 hitts went for extra bases (seven doubles, two triples, three home runs), before promotion to High-A Aberdeen on 8/30. Finished season featuring in 14 games for the IronBirds', including six postseasor contests, where he went 7-for-21 with two home runs and a double. // Played four seasons for the University of Florida, where he finished his career with the Boston Red Sox in 2021 but returned to Florida for his final season after failing to agree with the club on a signing bonus. Only All-American in 2021. // Was a switch-hitter until his sophomore year of high school.



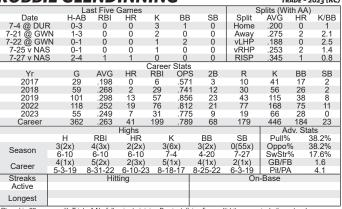
 Longest
 +5
 6/7-6/13
 8-22
 +6
 7/16-7/23
 4-17

 Made 2023 season debut on 4/1 for Triple-A Norfok before joining Bowie. // Played for RA12 in the 2022-23
 0-9
 -2
 6/14 0-6

 Bowie for He first two months of the season, where he hit. 294 with four home runs, before missing 45 games on the latter trans. July between the CL Oncoles and High-A Aberdeen, then rejoined Bowie for 14 games before being promoted to Norfok at the beginning of August. Returned to the injured list on 8/30 through the remainder of the season for the Tides. // 6 triples in 2021 were tied for the most in the most in the orloides organization. Began 2021 with 76 games in Aberdeen before before born 8/10. Hit just. 156 in 20 games for the Baysox, but three of his nine his were home runs. // Sported an 8/37 OPS in home games, but just a. 582 mark in road games. // Played 17 games for Low-A Delmarva in 2019, as well as 19 games for Short-Season Aberdeen, and 15 games for the GCL Orioles. // Began collegiate career at Kean University as a freshman, before joining County College of Morris his sophomore year, and spending his final two years at Lynn University.

ROBBIE GLENDINNING

R/R | 6'0" | 196 LBS | 10/6/1995 TRADE - 2023 (KC)



Played in 29 games with Triple-A Norfolk prior to joining Bowie, tallying five multi-hit games, including a two-home run game on 6/10 against Scraton Wilkes-Bare. Acquired by the Orioles from the Kansas City Royals organization for cash considerations on 5/18. Played for Double-A Northwest Arkansas prior to the trade in 2023, hitting .424 in 26 games. // Played for Team Australia in 2023 World Basedall Classic, where he had a go-ahead three-run home run in team's victory over South Korea. // Has spent parts of five seasons in the Australian Basebail League, playing for both the Melbourne Aces (2022-23) and the PertH Heat (2017-21). // Signed as a minor league free agent with the Royals organization in February of 2022, spending all season with Double-A Northwest Arkansas. // Played parts of the perior three seasons with the Prirates organization, including part of the 2019 season in the Eastern League with Double-A Altoona. Limited to just 58 games with the Curve due to the COVID-19 pandemic and multiple injured list stints that caused him to ultimately miss the 2021 season, leading to his release from the Prirates' organization on 22/12/2. // Originally drafted by the Pirates in the 17th round of the 2021 MLB Draft out of the University of Missouri. // Played two seasons at Missouri following a season at Northern Iowa Community College in 2015, where he set numerous school records. // Originally born in Perth, Australia.

RAMON RODRIGUEZ

R/R | 6'0" | 210 LBS | 10/30/1998 MiLB FA - 2021

ками	N KU	JUKI	GUI	-2				1	NıLB	FA - 2021
	1	_ast Five C	Sames				Sp	lits (With	BOW	/)
Date	H-AE	3 RBI	HR	Κ	BB	SB	Split	AÙG	HR	΄ Κ/BB
7-21 v HBG			0	0	0	0	Home	.277	3	0.6
7-22 v HBG			0	0 0		0	Away	.160	0	1
7-23 v HBG			0	1	0	0	VLHP	.286	0	0.5
7-26 @ SOI			0	1	0	0	VRHP	.218	3	0.8
7-28 @ SOI	VI 0-4	0	0	0	0	0	RISP	.111	1	0.7
_					r Stats					
Yr	G	AVG	HR	RBI	OPS		R	K	BB	SB
2016	1	.000	0	0	.000		0	0	0	0
2017	32	.315	2	24	.837		17	17	10	0
2018	70	.230	1	26	.582	9	22	30	22	0
2019	36	.283	3	16	.791		11	25	12	0
2021	54	.253	5	29	.688		20	39	13	0
2022	63	.272	3	27	.676		26	27	15	7
2023	40	.269	3	13	.725		15	13	14	1
Career	296		17	135	.694	48	111	151	86	8
			Highs						v. Sta	
	Н	RBI	HR		K	BB	SB	Pull%		33.9%
Season	3(2x)	3(1x)	1(3x)		1x)	2(2x)	1(1x)	Oppo%	4	12.1%
0000000	6-25	6-18	7-19		-14	4-16	4-25	SwStr%		8.1%
Career	4(1x)	4(3x)	2(1x)	3(2x)	3(2x) 7-26-18	2(1x)	GB/FB		1.4
	7-2-18	7-9-22	7-24-21	9-3	3-21	7-26-18	5-10-22	Pit/PA		3.5
Streaks		Hitt						-Base		
Active	-1	7/29-		0-4		-1	7/28-		0-4	
Longest		7/16-7/22		3-9		+7	6/18-7/22		7-22	
Has ping-ponge		4/14-4/16		0-7		-2	6/14-6/16		0-5	

Has ping-porged between Bowie, Norfolk, and the Baltimore Taxi Squad so far in 2023 aster opening the year on the Bowie roster, // 2023 Spring Training NRI – 1-for-3 at the plate in Graperiul League action. // Participated in the Puerto Rican Winter League for the second straight season in 2022-23. Hit 148 in 26 games en route to a league championship with indics de Mayaguez. // Had a brief stint in Triple-A Norfolk in the beginning of September, going 10-for-17 with a home run and 6 RBI in five games, but ended 2022 with a two-game cameo in Bowie, where he hit a pair of doubles in seven at-bats. Began the season with High-A Aberdeen, slashing 257/.320/.361 in 31 games, hitting one home run and collecting 13 RBI. // Spent 2021 mostly split between Low-A Delimarva and High-A Aberdeen but made three separate two-game stints with Bowie in July, August, and September, going a combined 3-for-17 with a doube and an RBI. // Orginally drafted by the Los Angeles Dodgers in the 30th round of the 2016 draft from the Puerto Rico Baseball Academy, the same academy as Carlos Correa. // Has not played in more than 70 games in a single season in his career.

BATTING INFORMATION

JOSEPH ROSA

MILB FREE AGENT - 2023 Last Five Games B RBI HR Splits (With BOW) н-ав K/BB Date BB SB Split AÙG HR 7-23 v HBG 7-25 @ SOM 7-26 @ SOM 7-28 @ SOM .259 .231 .217 001 1.6 2.5 1.8 2.1 0 0 Home 0 3-3 0 0 2 0-2 0-3 0 0 0 Away vLHP 0 2 0-2 ٢ VRHP 256 0 7-29 @ SOM 0-3 0 0 0 Ō RISP 0 1.2 Career RBI Stats OPS G AVG HR 2B SB R BB 69 47 54 114 789 789 835 10 7 17 63 19 35 61 36 29 9 27 46 2015 .310 0 2 6 20 24 28 22 47 21 12 2016 2017 .305 31 49 117 20 7 .584 .752 .770 .761 2018 .217 6 7 2019 118 26 20 60 98 50 .253 2021 90 53 9 43 51 86 38 22 10 60 3 30 Caree 545 .265 204 737 97 316 477 224 96 Highs HR Adv. Stat 54.4% н RBI BB SB Pull% 3(3x) 3(1x) 2(1x)3(4x) 2(5x) 1(7x) Oppo% SwStr% 20.0% Season 7-23 6-8 6-8 **7**-4 7-26 7`-26 9.0% 4(1x) 7-4-15 On-4(1x) 6-15-18 4(1x) 4(1x) 2(1x) 3(5x) GB/FB 0.9 Career 8-13-16 6-Hitting 7-15-16 6-8-23 7-11-2 Pit/PA 4.3 Streaks -Base Active _1 7/25 0-10 7/29 0-3 +6 6/6-6/11 9-27 6/23-7/5 10-36 +10

 Longest
 +6
 6/6-6/11
 9-27
 +10
 6/23-7/5
 10-36

 Began 2023 season in Triple-A Norfok, where he had six multi-hit games in his first 12 contests, including six dollables. // Signed by the Oroles on 5/4° and playing for two separate sites in the independent Merica an grue of home runs in 23 Merican League contests. // Played for Leones del Escogido in 2022-23 Dominican Winter League, alongside current Delmarva Shorebirds skipper Felipe Rojas, Jr, who was on the coaching staff. Hit. 177 in 21 games. // Played for the Gastonia Honey Hunters of the independent Allantic League in 2022-23 Dominican Winter League, alongside current Delmarva Shorebirds skipper Felipe Rojas, Jr, who was on the coaching staff. Hit. 177 in 21 games. // Played for the Gastonia Honey Hunters of the independent Allantic League in 2022-20 Dominican Winter and electing free agency. // Split 2019 esason between Tul-A West Vignita (.268 average in 80 games with 20 doubles and 22 stolen bases, before finishing final five games of the season with Triple-A Facoma and electing free agency. // Split 2019 esason between Ful-A West Vignita (.268 average in 80 games with 12 doubles and 22 stolen bases, before finishing final five games of the season with Sport-A Evert II, 1268 average in .44 games), but also oppeared at the Ful-A. Double-A, and Triple-A Horels. // Hit. 206 in 43 games for the AZL Mariners in 2016 with 12 stolen bases. // Hit. 310 in 69 games for the Dominican Summer League Mariners in 2016 with 25 stolen bases. If eague and international free agency. // Spatte 11, Double-A, and Triple-A Horels. // Hit. 305 in 43 games for the AZL Mariners in 2016 with 12 stolen bases. // Hit. 310 in 69 games for the Dominican Summer League Mariners in 2016 with 12 stolen bases. // Hit. 310 in 69 games for the Dominican Republic at age 16. // Was born in New York City but grew up in the Dominican Repu

JOHN	RHO	DES						0" 200 LL 3RD RD 20		
		Last Five	Games				Sp	lits (With	BOW	()
Date	H-AI	B RBI	HR	Κ	BB	SB	Split	AÙG	HR	K/BB
7-25 @ SO	M 0-3	0	0	0 0		0	Home	.260	6	3.1
7-26 @ SO	M 1-4	0	0	0	1	0	Away	.203	3	2.4
7-27 @ SO		0	0	4	1	0	VLHÝ	.222	2	3
7-28 @ SO		Ó	0	2	0	0	VRHP	.237	7	2.6
7-29 @ SO			Õ	1	Õ	Ō	RISP	.244	0	1.3
			0	areer	Stats		·			
Yr	G	AVG		RBI	OPS		R	K	BB	SB
2021	29	.259	2	23	.702	. 4	23	19	12	6
2022	83	.237	5	44	.737	' 18	55	72	47	16
2023	74	.233	9	41	.738	18	42	90	33	6
Career	186	.239	16	108	.732	40	120	181	92	28
-			Highs					Ad	v. Sta	ts
	Н	RBI	HR		К	BB	SB	Pull%		9.2%
0	3(6x)	3(3x)	3(1x)	40	2x)	2(2x)	2(1x)	Oppo%		7.8%
Season	7-22	7-14	7-14		27	5-26	6-11	SwStr%		3.4%
	4(1x)	5(1x)	3(1x)		2x)	3(1x)	2(6x)	GB/FB		1
Career	7-31-22	8-19-21	7-14-23			5-13-22	6-11-23	Pit/PA		4
Streaks			ting		Ť			-Base		
Active	+1	7/29-		-4		+1	7/29-		1-4	
	+6	5/18-5/24	8	-23		+29	4/27-6/13	3	0-105	
Longest	-4	4/19-4/23		15		-3	4/20-		1-12	

 Longest
 +o
 5/18-5/24
 8-23
 +29
 4/27-6/13
 30-105

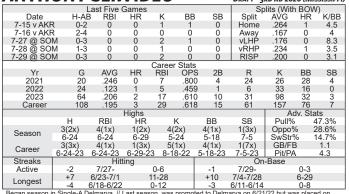
 -4
 4/19-4/23
 0-15
 -3
 4/20 0-12

 Hit the Injured List over the first half of May after failing a ball off of his thigh. // Ranked as the No. 21 overall prospect in the Orioles' system entering the 2023 season, per MLB Pipeline. // Went 17-for-90 (189) with 9 RBI for the Bayson in 25 games to close last season. First Double-A hive as a RBI triple. // Promoted from High-A Aberdeen ahead of August after slashing 259/389/428 in 58 games, hitting five home runs 35 RBI, and going 16-for-16 in stolen base attempts. // Roommates with Colton Cowser at High-A Aberdeen, revealed to Orioles reporters that Cowser was taking up the entire klichen table while constructing a Lego Milenium Falcon from Star Wars. // Spent 2021 in the FCL as well as with Low-A Delmarva, but only appeared in 29 total games following pis draft. // Spent two seasons at the University of Kentucky, and slashed 294/417/548 in 69 games with 12 home runs and 55 RBI. // Was eligible for the aft after just two collegite seasons when MLB moved the 2021 Draft from June Lo July, allowing his birthday to come before the 8/27 cutoff point. // National Co-Freshman of the Year in 2020, where he was second in the nation with 10 doubles, in addition to hitting .426 with 19 RBI in Just 17 games. // Was a catcher until he broke his back his freshman year of high school and was told he could never catch again.

ANTHONY SERVIDEO

L/R | 5'10" | 175 LBS | 3/11/1995 DRAFT - 3RD RD 2020 (MISSISSIPPI)

S/R | 5'10" | 165 LBS | 3/6/1997



 Longest
 +7
 6/23-7/1
 11-28
 +10
 7/4-7/28
 6-29

 Began season in Single-A Delmarva. // Last season, was promoted to Delmarva on 6/21/22 but was placed on injured list after just nine Single-A games on 7/16 with a groin strain. Activated on 8/9 but spent remainder of season with FCC Uroise. // Spent all of 2021 with Single-A Delmarva but was limited to 20 games after being placed on the 7-day injured list on 6/5 and transferred to the 60-day injured list on 7/28 after having sports hernia surgery - ending his season. // Die Miss, where he was two-year collegiate teammates with Baysox pitcher Houston Roth. 2020 Second Team All-American after ranking top-10 nationally with 24 walks (2nd) and a. 575 on-base percentage (9th). 2018 SEC All-Freshman Team selection. // Played on 2019 Hyannis Harbor Hawks in the Cape Cod Collegiate Summer League with fellow Onoises prospect Jordan Westburg. // Grandfather, Curt Blefay, Nad S-year MLB career that included a 1965 AL Rookie of the Year award and 1966 World Series championship with the Baltimore Orioles.



L/R | 5'10" | 185 LBS | 4/17/1996 MILB FREE AGENT - 2023

		ast Five	Games			Sr	olits (With	n BOW)	
Date	H-AE		HR	K	BB	SB	Split	AVG	HR	′ K/BB
7-7 @ RIC			0			0	Home	.216	1	1.5
7-9 @ RIC			0	0	0	0	Away	.218	3	3.4
7-20 v HBC		0	0	1	0	0	VLHP	.231	1	5.5
7-27 @ SO			1	2	0	0	VRHP	.212	3	2.1
7-29 @ SO	M 0-2	0	0	2	1	0	RISP	.154	0	2.2
					r Stats					
Yr	G	AVG	HR	RBI	OP		R	K	BB	SB
2017	36	.210	0	9	.61		7	36	20	0
2018	78	.236	4	40	.67		32	78	37	1
2019	74	.170	4	24	.50		26	82	31	2
2021	35	.241	3	9	.70		9	47	15	0
2023	32	.217	4	17	.74		13	30	11	0
Career	255	.212	15	99	.63	0 40	87	273	114	3
			Highs						dv. Sta	
	Н	RBI	HR		K	BB	SB	Pull%		9.2%
Season	2(5x)	3(1x)	2(1x)	3	(1x)	1(11x)	0(32x)	Oppo		8.6%
Couson	7-27	7-4	7-4		-11	7-29	7-29	SwStr		3.2%
Career	4(1x)	3(3x)	2(1x)		(2x)	_3(1x)	1(3x)	GB/FE		1
-	6-26-18	7-4-23	7-4-23	7-2	2-21	7-13-19	7-8-19	Pit/PA	1	4
Streaks			ting	0.0				-Base	4.40	
Active	-1	7/29-		0-2		+4	7/9-		4-12	
Longest		6/23-6/30		6-13		+7	5/30-6/16		5-19	
9	-4	6/9-6/18		0-11		-4	5/19-5/25		0-14	

 Longest
 -4
 6/9-6/18
 0-11
 -4
 5/19-5/25
 0-14

 First game caught in Orioles organization (and first game caught since 2021) was Bowie's 12th no-hitter. // Had not played in MiLB since a stim with the Cubs organization, when he was signed in June of 2021 as a minor league free agent and finished out the season at Double-A Tennessee. Committed three errors and allowed five passed balls in 30 games, while each timp 1 of 42 attempted stead segainst him. // Finor to signing while Oricago, shill be achieved in 2012 at a minor league free agent and finished out the season at Double-A Tennessee. Committed three errors and allowed five passed balls in 30 games, while each timp 1 of 42 attempted stead segainst him. // Finor to signing while Chicago, shill be achieved free passed balls and Full-A Kane County in 2019, hitting 172 with four home runs and 20 RBI in Bit Advanced-A condits. // Spent all of 2018 with Full-A Kane County and 2017 with Short-A Hillshoro. // Originally drafted by Arizona in the 8th round of the 2017 draft out of Oregon. // Started the majority of his three seasons for the Ducks with a 248 career average with 25 doubles, seven home runs, and a 346 on-base percentage. // Was drafted in the 34th round of the 2014 draft by the San Francisco Giants, but elected to attend Oregon.

ЈАСОВ	R TET	FR				Dear	L/L 6'			/26/1999
		Last Five	Games			DRAF	-	lits (With		
Date	H-A		HR	К	BB	SB	Split	AVG	HR	K/BB
7-21 v HBC			0	1	0	0	Home	.185	0	4
7-23 v HBC			Õ	2	Õ	Õ	Away	.128	Õ	1.5
7-25 @ SO	M 0-2	2 0	0	0	0	0	VLHÝ	.108	0	3.3
7-27 @ SOI			0	2	0	0	VRHP	.194	0	2.1
7-28 @ SOI	M 0-3	8 0	0	0	0	0	RISP	.083	0	1.6
_					r Stats					
Yr	G	AVG	HR	RBI	OPS		R	K	BB	SB
2021	31	.305	3	22	.893		18	31	18	0
2022	37		4	26	.810		16	43	15	1
2023	68		3	25	.608		21	58	29	2
Career	136	.259	10	73	.736	31	55	132	62	3
			Highs						dv. Sta	
	Н	RBI	HR		K	BB	SB	Pull%		39.5%
Season	3(3x)	3(1x)	1(3x)	4(1x)	3(1x)	1(2x)	Oppo ⁹		34.1%
Jeason	6-22	6-22	6-30		-7	7-2	6-25	SwStr		9.6%
Career	3(3x)	4(1x)	1(10x)	4(2x)	3(4x)	1(3x)	GB/FE		1.1
	6-22-23	8-31-21	6-30-23	6-7	7-2'3	7-2-23	6-25-23	Pit/PA	۱	4.2
Streaks			ting					-Base		
Active	-4	7/23-		-12		-4	7/23-		0-12	
Longest	+4	7/16-7/22		-13		+8	4/15-4/29		4-20	
Began the seas	-4	7/23-		-12		-4	7/23-		0-12	

Began the season with Bowie, but transferred to High-Abberdeen after hitting. 171 in 23 games. // Dealt with injuries in the second half of 2022 that halted his production. Hit. 308 in the month of May with three home runs, six doubles, and 17 runs batted in, but only registered 12 at-bats the remainder of the season. Placed on the injured list June 21, before being briefly removed, then reinstated on July 3 for the remainder of the season. Placed on the Began 2021 playing seven games for the FCL Oricles before promotion to Single-A Delmarva, where he slashed .316/420/516 across 24 games, with three home runs and 20 runs batted in. // Started all four years at Division Il Florids Southerm, where he finished third in program history with 33 home runs, despite having two seasons shortened due to the COVID-19 pandemic (146 GP).

DONTA' WILLIAMS

L/L | 5'10" | 185 LBS | 6/30/1999 DRAFT - 4TH RD 2021 (ARIZONA)

		ast Five					lits (With			
Date	H-AE		HR	K	BB	SB	Split	AVG	HR	K/BB
7-25 @ SO		0	0	0	1	0	Home	.160	3	2.2
7-26 @ SO	M 0-3		0	1	1	0	Away	.204	3	2.1
7-27 @ SO			0	2	0	0	VLHP	.159	0	3.3
7-28 @ SO			0	2	1	0	VRHP	.188	6	1.9
7-29 @ SO	M 1-4	2	1	2	0	0	RISP	.197	1	2.4
_				Career						
Yr	G	AVG		RBI	OPS		R	K	BB	SB
2021	27	.291	0	11	.801		28	17	23	5
2022	89	.223	5	45	.706		51	87	55	23
2023	71	.179	6	32	.618		34	81	37	12
Career	187		11	88	.688	28	113	185	115	40
			Highs						v. Sta	
	н	RBI	HR	ŀ		BB	SB	Pull%		4.4%
Season	3(2x)	4(1x)	1(6x)		ōx)	2(4x)	2(1x)	Oppo%		32.6%
Jeason	6-4	4-19	7-29		-5	5-23	7-14	SwStr%		3.4%
Career	3(6x)	4(2x)	1(11x)	3(1	0x)	4(1x)	2(5x)	GB/FB		1.1
-	6-4-23	4-19-23	7-29-23	7-5	-23	<u>9-7-21</u>	7-14-23	Pit/PA		4.2
Streaks			ting					-Base		
Active	+1	7/29-		1-4		+6	7/24-		3-18	
Longest	+6	5/28-6/4)-22		+6	5/28-6/4		10-22	
Longest	-5	5/3-5/10	0	-19		-2	5/5-5/6		0-8	

Fifth-most steals across the Orioles' system in 2022. // Promoted to Bowie on September 16 from High A Aberdeen. Homered to right-center field on the very first pitch he saw in Double-A and drew a season-high three walks in the same game. Also doubled the final game of the regular season. Spent his first 86 games with High-A Aberdeen, slashing. 222./349/.342 with four home runs and 42 RBI. Also stole 23 bases in 28 attempts. // Appeared in 21 games with Single-A Delmarva in his draft year, slashing 286/.434/.364 // Three-year stafter at the University of Arizona, named an ABCA First Team All-American in his final season after hitting. 342 in 62 games with eight home runs and 49 RBI, while also drawing 50 walks and striking out only 40 times. Two-time Pac-12 All-Defensive Team (2019, 2021).

CELLANEOUS STAT

SPLIT RECORDS

COMBINED

SHUTOUTS

SINGLE-GAME HIGHS - TEAM

																						_
		Ovr Home Away				Bowi	e					ppone	ent				Tea	ims C	ombir	ned		
	<3R Scored	3-26 3-10 0-16			á	at PGS		Away			t PGS		Aw	ay		at	PGS			Awa	ay	
	3-9R Scored	37-23 19-16 18-7		Runs	12 (1)	< 5-04 vERI)	15	(1x 6-24 vAl	LT)	14 (1x	6-04 vHBC	3)	11 (1x 7-0	04 vRIC) 2	4 (2x 6	-04 vHE	3G)	18	(1x 6-0)8 vER	1)
	>9R Scored	4-2 1-2 3-0		Hits	17 (1x	6-04 vHBG)	15 (1x 5-11 vHE	3G)	16 (1x	5-18 vALT	.) .	12 (1x 7-2	8 vSON	/) 3	0 (1x 6	-04 vHE	3G)	24	(2x 6-0)8 vER	1)
	<10 Hits	28-43 17-21 11-22		Fewest Hits	3 (1x	6-14 vRIC)	2 (3	3x 7-25 vSO	0M)	0 (1x :	5-19 vALT))	1 (1x 6-2	1 vALT)) :	5 (1x 7-	15 vAK	R)	4 (1x 6-2	1 vALT)
	≥10 Hits	16-8 6-7 10-1		Doubles	5 (2x	6-04 vHBG)	5 (2x 6-22 vAL	.T)	5 (3x 6	-29 vSOM)	4 (2x 7-26	6 vSOM) 9	9 (1x 6-	04 vHB	G)	8 (1x 6-0	7 vER)
SE	W/o a HR	8-23 5-11 3-12		Triples	2 (2x	7-22 vHBG)	4 (*	1x 5-11 vHB	(G)	1 (6x 7	'-20 vHBG)	1 (3x 7-0	6 vRIC)) 1	2 (2x 7-	22 vHB	G)	4 (1x 5-11	VHBC	i)
OFFEN	With a HR	36-28 18-17 18-11		Home Runs	4 (1x	7-14 vAKR)	4 (1x 6-08 vEF	RI)	5 (2x 6	-29 vSOM)	4 (2x 7-0	4 vRIC)) [8	3 (1x 6-:	29 vSO	M)	6 (1x 7-0	4 vRIC)
E	<10 Strikeouts	21-28 15-16 6-12		GIDP	3 (1x	5-05 vERI)	2 (5x 6-06 vEF	RI)	3 (1x	5-07 vERI))	3 (1x 5-13	3 vHBG)	3 (2x 5-	-07 vEF	RI)	4 (1x 5-13	3 vHBC	;)
0	≥10 Strikeouts	23-23 8-12 15-11		K, Batters	15 (1x	7-02 vSOM)	16 (2x 7-27 vSC	DM)	18 (1x	7-16 vAKF	?)	15 (1x 7-0	08 vRIC	;) 2	9 (1x 6-	-28 vSC	OM)	28	(1x 5-2	4 vAK	२)
E	<5 Walks	24-40 15-20 9-20		Fewest K, Batters	3 (1x	5-20 vALT)	3 (3	3x 7-25 vSO	M)	3 (2x)	6-14 vRIC))	2 (1x 7-0	9 vRIC)) '	10 (2x 6	6-14 vR	IC)	8 (*	1x 7-25	5 vSON	1)
BOWIE	≥5 Walks	20-11 8-8 12-3		BB, Batters	9 (1x	7-20 vHBG)	10	(1x 4-19 vAl	LT)	10 (1x	6-13 vRIC)	9 (2x 6-2	3 vALT)) '	16 (1x 6	6-13 vR	IC)	16	(1x 4-1	9 vAL	J)
8	W/o a SB	16-31 9-18 7-13	F	ewest BB, Batters	0 (3x	7-23 vHBG)	0 (1x 6-21 vAL	.T)	0 (2x 7	23 vHBG)	0 (1x 6-2	1 vALT)) () (1x 7-	23 vHB	G)	2 (1x 6-2	1 vALT)
	With a SB	28-20 14-10 14-10		HBP	2 (1x	7-14 vAKR)	3 (1x 4-06 vHF	D)	3 (1x 6	6-03 vHBG)	3 (1x 7-29	9 vSOM) :	3 (4x 7-	18 vHB	G)	3 (5	5x 7-29	vSON	1)
	W/o an E	21-20 11-8 10-12		Stolen Bases	5 (1x	6-15 vRIC)	4 (3	3x 7-26 vSO	(M0	4 (2x 6	-29 vSOM)	5 (2x 6-2	3 vALT)) (6 (1x 7-	14 vAK	R)	7 (1x 6-2	3 vALT)
	With an E	23-31 12-20 11-11		Caught Stealing	2 (6x	7-15 vAKR)	1 (1	3x 7-27 vSC	DM)	1 (6x 7	7-22 vHBG)	3 (1x 7-25	5 vSOM) :	2 (6x 7-	15 vAK	R)	3 (*	1x 7-25	5 vSON	1)
	<3R Scored	24-3 12-1 12-2]	Errors	5 (1x	4-27 vRIC)	4 (1x 6-22 vAL	.T)	3 (3x)	6-18 vRIC))	3 (1x 7-0	8 vRIC))	5 (2x 4·	-29 vRI	C)	6 (1x 6-2	2 vALT)
	3-9R Scored	20-36 11-18 9-18						D		-												
	>9R Scored	0-12 0-9 0-3	LON	gest Hit Streaks				RUNS BY	INNIN	G												
OFFENSE	<10 Hits	37-30 21-12 16-18	G	PLAYER	DATES	STATS		Inning	1st	2nd	3rd	4th	5th	6th	7th	8th	n 9t	h	10th	11th	I To	al
S	≥10 Hits	7-21 2-16 5-5	12	Heston Kierstad	5/11-5/25	19-49/2 HR/7 RE	31	Opp	55	38	52	52	59	80	49	42			5	3	45	4
H	W/o a HR	20-10 10-3 10-7	11	Cesar Prieto	4/7-4/20	20-45/1 HR/7 RE	31	Bowie	49	46	42	51	48	62	46	45			6	1	40	
Ö		24-41 13-25 11-16		Cesar Prieto	5/2-5/12	20-40/2 HR/5 RE	31	Diff	-6	8	-10	-1	-11	-18	-3	3	-6	9	1	-2	-4	7
5	<10 Strikeouts	17-32 8-14 9-18	9	Coby Mayo	6/11-6/20	13-31/4 HR/10 R	BI															
	≥10 Strikeouts	27-19 15-14 12-5	7	Cesar Prieto	5/16-5/24	9-19/1 HR/5 RB																
6	<5 Walks	31-24 16-16 15-8																				
OPPONENT	≥5 Walks	13-27 7-12 6-15						_	_	_												
ō	W/o a SB	22-17 9-12 13-5	LON	GEST SCORELESS ST	REAKS			STATISTIC	S BY	Лонтн												
	With a SB	22-34 14-16 8-18	IP	PLAYER	DATES	STATS		0	G AV	G OPS	R HR	К	BB SB	Rec	Sv/O	ERA	WHIP	К	BB	HR	SB B	AA
	W/a an E	16-34 8-16 8-18	14.0		-		/	Overall 9					364 86		24/33	4.39	1.36					30
	With an E	28-17 15-12 13-5	14.0	0	5/18-6/4	- , , -			9 .21	3 .637	67 14	162	68 19	6-13	4/7	3.38	1.25	171	73	20	18 .2	16
ED		34-18 17-10 17-8		Chayce McDermot	t 4/6-4/18	8 4H, 7BB, 17H	<		.25			223	88 9	11-15	6/7	4.28	1.40					29
	Outhit hu Omm	7 20 2 47 4 42	1					ILINI 2	7 27	7 834	1// 27	256	112 20	15 12	7/0	4 70	1 / 1	276	125	30	30 1	121

SEP/22 16

4/8 HFD 5-3/M8 6-5/10 2 UER in 8th, Walk-Off Loss in 10

.218

HOW

Gillispie allows 3HR in 8th

Strowd Allows 2R HR in B9

.692 76 18

 JUN
 27
 .834
 144
 37
 256
 113
 28
 15-12
 7/9
 4.79

 JUL
 23
 .202
 .662
 88
 25
 229
 95
 30
 12-11
 7/10
 4.90

 AUG/22
 27
 .265
 .790
 178
 32
 267
 110
 12
 17-10
 9/14
 4.16

171 72

Hits

2B

3B

HR

BB

Κ

SB

R

RBI

TB

IP

BB

Κ HR

Pitches

Strikes

5 6-10 3/6 4.48 1.27 155 45 21 12 .242

Stat

4 (2x)

2 (11x)

1 (17x)

3 (1x)

4 (1x)

4 (8x)

2 (5x)

3 (9x)

5 (2x)

12 (<u>1x</u>)

Stat

7.0 (2x)

6 (2x)

13 (1x)

3 (5x)

94 (1x)

64 (1x)

Largest Crowd 9810 @ RIC 7/4 Longest Game 3:26 @ ALT 6/23

SINGLE-GAME HIGHS - INDIVIDUALS

Player

Cesar Prieto

Coby Mayo

Billy Cook

John Rhodes

Anthony Servideo

John Rhodes

Billy Cook

John Rhodes

Zach Watson

John Rhodes

Player

Cade Povich

Xavier Moore

Cade Povich

Connor Gillispie

Chavce McDermott

Cade Povich

Stat Opp Date

With a SB		14-16		IP	PLAYER
W/a an E	16-34	8-16	8-18		
With an E	28-17	15-12	13-5	14.0	Garrett Stallings
Outhit Opp	34-18	17-10	17-8	13.0	Chayce McDermott
Outhit by Opp	7-30	3-17	4-13	13.0	Connor Gillispie
3R Games	6-4	4-2	2-2	12.0	
2R Games	5-10	1-10	4-0	12.0	Tyler Burch
1R Games	19-13	14-3	5-10	11.0	Connor Gillispie

COMEBACK WINS IN LAST TWO INNINGS												
DATE	OPP	DOWN	FINAL	HOW								
6/2	HBG	2-1/M8	3-2	Kjerstad GT HR in 8th								
6/8	ERI	8-4/T8	10-8	Rhodes GT HR in 9th, 2R in 1								
6/02		6 2/TO	76	Down E.O. 2D 9th 1 at Load in .								

6/8	ERI	8-4/T8	10-8	Rhodes GT HR in 9th, 2R in 10th
6/23	ALT	6-3/T8	7-6	Down 5-0, 3R 8th, 1st Lead in 10th
7/3	SOM	3-0/M8	5-4	5 UER in 8th on E6, HBP, 1B, WP, PB
7/26	SOM	5-4/T8	6-5	Jud Fabian Go-Ahead 2R HR

В	10-8	Rhodes GT HR in 9th, 2R in 10th	7/4	RIC 5-4/M8	11-5
8	7-6	Down 5-0, 3R 8th, 1st Lead in 10th	7/27	SOM 3-1/M9 4	-3/10
8	5-4	5 UER in 8th on E6, HBP, 1B, WP, PB			
В	6-5	Jud Fabian Go-Ahead 2R HR			

WALK-OFF PLAYS PITCHERS (WP BOLD) DATE OPP W/L FINAL

7/9-7/23

4/20-6/9

3H, 2BB, 10K

8H, 8BB, 11K

BLOWN GAMES IN LAST TWO INNINGS

5/13-6/2 6H, 4BB, 12K

DATE OPP LED FINAL

DATE OPP W/L FINAL	PITCHERS (WP BOLD)	DATE	OPP	W/L	FINAL	Batter/Run	Pitcher	Play
4/6 HFD W/1 8-0	Armbruester, McDermott	4/8	HFD	L/1	6-5/10	Palma/Goodman	Elliott	1B
4/29 RIC W/2 1-0/7	Povich, Givens, Elliott	4/23	ALT	L/2	5-4	Sanchez/Macias	Strowd	SF8
5/14 HBG L/1 8-0	Rutledge, Pena	5/13	HBG	1/3	3-2	Antuna/Cluff	Charles	E5
5/19 ALT W/3 4-0	McDermott, Hoffman, Lucas	5/16	ALT			Rhodes/Prieto	Minaya	WP
5/24 AKR W/4 9-0	Stallings, Van Loon		= .				,	
6/14 RIC L/2 2-0/7	Teng, Cruz	6/2			3-2	Romero/Cook	Sinclair	1B
6/21 ALT L/3 1-0/7	Dombkowski, Cruz, Garcia	6/16	RIC	W/3	3-2	Mayo	Rivera	HR
7/6 RIC L/4 4-0	Bivens, Burgos, Myrick, Rivera	6/17	RIC	W/4	4-3/10	Rosa/Cook	Cruz	PH1B
7/9 RIC W/5 5-0/6	Gillispie	7/16	AKR	W/5	6-5	Rhodes/Servideo	Benton	1B
7/15 AKR W/6 1-0	Pham, Perez, Long, Loeprich	7/19	HBG	W/6	4-3/10	Cook/Teter	Schoff	1B
7/18 HBG W/7 3-0	Gillispie, Hoffman, Richmond	7/27	SOM	1/4	4-3/10	Gasper/Hardman	Gillies	1B
7/25 SOM L/5 6-0/6	Abevta	.,	00	_, .	1 0/10	odopointiaraman	000	

7/28 SOM L/6 10-0 Cortes, Anderson, Santos, Dees, Castano

THE LAST TIME IT HAPPENED

Baysox Complete Game (9 innings)	Michael Baumann vs. RIC, 8/14/19	Opponent's Three Home Run Game	Tyler Hardman, SOM, 7/1/23
Opponent's Complete Game (9 innings)	Sean Brady (ALT), 8/23/19	Baysox Back-to-Back Home Runs	Anthony Servideo (Solo) and Ramon Rodiguez vs. SOM 6/29/23
Baysox CG Shutout	Connor Gillispie @ RIC, 7/9/23 (5 Innings)	Opponent's Back-to-Back Home Runs	Ben Rice (2R) and Elijah Dunham, SOM, 7/30/23
Opponent's CG Shutout	Chance Kirby (ERI), 5/27/22 (5 Innings)	Baysox Back-to-Back-to-Back Home Runs	Hudson Haskin (GS), Shayne Fontana, and Dylan Harris vs. AKR, 4/19/22
Both teams score 10+, Game	6/4/23 vs HBG (L, 14-10)	Baysox Walk-Off Home Run	Coby Mayo vs. RIC, 6/16/23
Baysox No-Hitter	Michael Baumann vs. Harrisburg, 7/16/19	Opponent's Walk-Off Home Run	Logan O'Hoppe @ REA, 5/15/22
Opponent's No-Hitter	Jimmy Journell (New Haven), 9/2/01 - G1	Baysox Leadoff Home Run	Jud Fabian vs. HBG 7/20/23
Baysox No-Hitter, Combined	Chayce McDermott, Nolan Hoffman, Easton Lucas vs. ALT 5/19/23	Opponent's Leadoff Home Run	Robert Hassell III, HBG, 7/23/23
Opponent's No-Hitter, Combined	L. Severino, S. Semple, R. Marinaccio @ SOM, 8/8/21	Baysox Pinch Hit Home Run	Malquin Canelo @ RIC, 7/30/21
Baysox CG One-Hitter	Connor Gillispie @ ALT, 6/20/23 G1	Opponent's Pinch Hit Home Run	Kevin Mahar (REA), 6/24/10
Opponent's CG One-Hitter	Mitch Keller (ALT), 9/7/17	Baysox Five-Hit Game	Cedric Mullins @ HBG, 9/7/19 (WDCS Game 4)
Baysox CG Two-Hitter	Connor Gillispie @ RIC, 7/9/23 (5 Innings)	Opponent's Five-Hit Game	Joey Terdoslavich (BNG), 7/25/18
Opponent's CG Two-Hitter	Chance Kirby (ERI), 5/27/22 (5 Innings)	Baysox Triple Play	vs. HBG, 6/29/00 (7th)
Baysox Hit for the Cycle	Cedric Mullins @ HBG, 9/7/19 (WDCS Game 4)	Opponent's Triple Play	AKR, 7/3/09 (4th)
Opponent's Hit for the Cycle	Josh Satin (BNG), 6/24/11	Six-Game Sweep, Home	vs. REA, 5/11 - 5/16/21
Baysox Two Home Run Game	Tim Susnara @ RIC, 7/5/23	Six-Game Sweep, Road	@ HBG 8/2 - 8/7/22
Opponent's Two Home Run Game	Tyler Hardman, SOM, 7/28/23	Opponent Six-Game Sweep, Home	None
Baysox Three Home Run Game	John Rhodes v AKR, 7/14/23	Opponent Six-Game Sweep, Road	None

BOWIE BAYSOX GAME NOTES

.231

.242

.226

Opp

ERI

ALT

HBG

AKR

ALT

SOM

SOM

AKR

ALT

AKR

Opp

RIC

ALT

RIC

RIC

ERI

RIC

 1.40
 240
 122
 23
 23

 1.41
 276
 125
 39
 38

 1.36
 210
 91
 27
 31

 1.27
 251
 105
 32
 22

Date

6/8

6/22

7/22

7/14

5/18

7/27

7/26

7/14

6/24

7/14

Date

6/15

6/23

6/15

7/4

6/6

6/15

TEAM INFORMATION

	ONS				161 IN
Date	First Half Transactions	#	Date	Second Half Transactions	
4/14 4/16	Add RHP Kyle Bradish (Major League Rehab Assignment)	74 75	6/28 6/28	Add INF Greg Cullen from Triple-A Norfolk Remove OF Shayne Fontana (Triple-A Norfolk)	
4/16 /	Add C Randy Florentino from Single A Delmarva Remove C Connor Pavolony (Injured List)	76	6/20	Add C Ramon Rodriguez from Triple-A Norfolk	
4/18	Add INF Noelberth Romero from High-A Aberdeen	77	6/29	Remove C Randy Florentino (Single-A Delmarva)	
4/18	Remove OF Shayne Fontana to Triple-A Norfolk	77 78	6/30	Remove RHP Houston Roth (Injured List)	
4/19	Remove RHP Kyle Bradish (Rehab Returned to Baltimore Orioles)	79	6/30	Remove C Ramon Rodriguez (Baltimore Taxi Squad)	
4/24	Remove INF Gilbert Lara to Triple-A Norfolk	80	6/30	Add C Michael Mantecon from Single-A Delmarva	
4/24	Add INF Anthony Servideo from Single-A Delmarva	80 81 82	7/1	Add RHP Nick Richmond from Injured List	
4/25	Remove LHP Antonio Velez (Development List)	82	7/1	Add C James McCann on a Major League Rehab Assignment	
4/25	Add RHP Wandisson Charles from the Development List	83	7/3	Add C Ramon Rodriguez (Returned from Baltimore Taxi Squad)	
4/27	Add RHP Mychal Givens (Major League Rehab Assignment)	83 84 85 86 87 88	7/3 7/3	Remove C Ramon Rodriguez (Triple-A Norfolk)	
4/27	Add RHP Dillon Tate (Major League Rehab Assignment)	85	7/4	Add INF Collin Burns from Injured List	
5/4	Add INF Gilbert Lara from Triple-A Norfolk	86	7/4	Remove INF Collin Burns (High-A Aberdeen)	
5/4	Remove OF John Rhodes (Injured List)	87	7/4	Remove C James McCann (Rehab Returned to Baltimore)	
	Remove INF Noelberth Romero to Single-A Delmarva	88	7/4 7/5	Remove RHP Ofreidy Gomez (Triple-A Norfolk)	
	Add INF Erison Placencia from High-A Aberdeen	89	7/7	Add RHP Houston Roth (Injured List)	
5/10	Add INF Noelberth Romero from Single-A Delmarva	an	7/7	Add C Connor Pavolony (Injured List)	
5/10	Remove INF Gilbert Lara to Triple-A Norfolk	91	7/7	Remove C Michael Mantecon (Injured List)	
5/10	Remove RHP Dillon Tate Rehab transferred to Triple-A Norfolk	02	7/14	Add INE Jakson Holliday from High A Abardeen	
5/11	Add C Mark Kolozsvary from Triple-A Norfolk	03	7/14	Add INF Jackson Holliday from High-A Aberdeen Add RHP Ryan Long from High-A Aberdeen	
5/11	Remove C Ramon Rodriguez (Injured List)	9.4	7/14	Add INF Jacob Teter from High-A Aberdeen	
	Remove INF Erison Placencia (Triple-A Norfolk)	95	7/14	Add OF Shayne Fontana from Triple-A Norfolk	
5/13	Add OF John Rhodes from the Injured List	89 90 91 92 93 94 95 96 97 98 99	7/14	Add C Ramon Rodriguez from Triple-A Norfolk	
5/16	Remove RHP Mychal Givens (Rehab transferred to Triple-A Norfolk)	97	7/14	Remove INF Coby Mayo (Triple-A Norfolk)	
5/16	Remove INF Jacob Teter (High-A Aberdeen)	08	7/14	Remove RHP Chayce McDermott (Triple-A Norfolk)	
5/16	Add INF TT Bowens from the Injured List	00	7/14	Remove RHP Peter Van Loon (Injured List)	
5/18	Add C Tim Susnara (Signed MiLB FA Contract)	100	7/15	Add LHP Cionel Perez on Major League Rehab Assignment	
5/18	Remove C Mark Kolozsvary (Triple-A Norfolk)	101	7/16	Remove RHP Jean Pinto (Injured List)	
5/19	Remove RHP Jensen Elliott (Injured List)	102	7/18	Remove LHP Cionel Perez (Rehab Returned to Baltimore)	
5/19	Add LHP Antonio Velez from the Development List	102	7/18	Remove INF Anthony Servideo (Injured List)	
	Remove OF Zach Watson (Injured List)	103	7/23	Add RHP Austin Voth on Major League Rehab Assignment	
5/23	Add OF Isaac Bellony from Triple-A Norfolk	104	7/23 7/25	Add RHP Kyle Brovich from Triple-A Norfolk	
5/26	Remove INF Anthony Servideo (Temporary Inactive List)	105	7/25	Add C Michael Mantecon from Injured List	
	Add INF Erinson Placencia from High-A Aberdeen	100	7/25	Remove C Michael Mantecon (FCL Orioles)	
5/30	Add RHP Nick Richmond from High-A Aberdeen	108	7/26	Add RHP Jean Pinto from Injured List	
5/30	Add OF Hudson Haskin from Triple-A Norfolk	100	7/27	Remove RHP Austin Voth (Rehab Transferred to Triple-A Norfolk)	
5/30	Add INF Anthony Sonida (Paintated from Tamparan Inactive)	110	7/27	Remove C Connor Pavolony (Development List)	
5/30	Add INF Anthony Servideo (Reinstated from Temporary Inactive) Remove INF Erinson Placencia (Single-A Delmarva)	111	7/27	Add INF Anthony Servideo from Injured List	
5/30	Remove OF Isaac Bellony (Single-A Delmarva)	112	7/28	Remove LHP Cade Povich (Triple-A Norfolk)	
	Remove LHP Antonio Velez (High-A Aberdeen)	113	7/28	Remove INF Jackson Holliday (Injured List)	
6/2	Remove RHP Nick Richmond (Injured List)	110	1120	Keniove na backson holiday (injured Est)	
6/6	Add C Maverick Handley from Triple-A Norfolk				
	Add INF Joseph Rosa from Triple-A Norfolk				
6/6	Add OF Shayne Fontana from Triple-A Norfolk				
6/6	Add RHP Ofreidy Gomez from High-A Aberdeen				
6/6	Add OF Zach Watson from Injured List				
6/6	Add RHP Jensen Elliott from Injured List				
6/6	Remove OF Heston Kjerstad (Triple-A Norfolk)				
	Remove LHP Easton Lucas (Triple-A Norfolk)				
6/6	Remove OF Hudson Haskin (Triple-A Norfolk)				
6/6	Remove RHP Nolan Hoffman (High-A Aberdeen)				
6/6	Remove INF Noelberth Romero (Single A Delman/a)				
6/10	Remove RHP Connor Gillisnie (Hinh-A Aberdeen)				
6/10	Remove RHP Connor Gillispie (High-A Aberdeen) Add RHP Nolan Hoffman from High-A Aberdeen Add RHP Connor Gillispis from High-A Aberdeen				
6/13	Add PHP Conner Gillispie from High A Aberdeen				
6/13	Add C Ramon Rodiniusz from Iniura Australia				
6/13	Add C Ramon Rodriguez from Injured List Remove C Maverick Handley (Triple-A Norfolk)				
6/13	Remove C Randy Florentino (Single-A Delmarya)				
6/14	Remove C Randy Florentino (Single-A Delmarva) Add RHP Mycahl Givens (Major League Rehab Assignment)				
6/16	Remove RHP Mychal Givens (Rehab transferred to Triple-A Norfolk)				
	Remove RHP Jensen Elliott (Injured List)				
6/20	Add RHP Keagan Gillies from High-A Aberdeen (#24)				
6/20	Add RHP Alex Pham from High-A Aberdeen (#45)				
6/20	Add RHP lean Pinto from High-A Aberdeen (#40)				
6/20	Add OF Jud Fahian from High-A Aberdeen (#12)				
6/20	Add RHP Jean Pinto from High-A Aberdeen (#49) Add OF Jud Fabian from High-A Aberdeen (#12) Add C Randy Florentino Single-A Delmarva				
6/20	Remove RHP Justin Armbruester (Triple-A Norfolk)				
6/20	Remove RnF Jusun Ambrudster (Tilple-A NOTOIK)				
6/20	Remove RHP Wandisson Charles (Triple-A Norfolk)				
6/20	Remvoe INF Cesar Prieto (Triple-A Norfolk)				
6/20	Remove C Ramon Rodriguez (Triple-A Norfolk) Remove OF Toby Welk (Reinstated from the Injured List and Released from Contract)				
6/20 6/24	Remove OF Toby Welk (Reinstated from the Injured List and Released from Contract) Remove RHP Garrett Stallings (Triple-A Norfolk)				
	Demove Date Gauett Statings (110)e-A NOTOK)				

Award Winners

Award Winners				EJECTION	S		
PLAYER	AWARD	DATE	STATS	DATE	PERSONNEL	UMPIRE	REASON
Cade Povich	EL Pitcher OTW	4/24	5.0 IP / 1 H / 0 R / 2 BB / 10 K	4/21	Zach Watson	Willie Traynor	Arguing Called Strike Three
Heston Kjerstad	BAL MiLB Player OTM	April	.284/.392/.612	4/21	Kyle Moore	Willie Traynor	Arguing Watson Ejection
Cade Povich	EL Pitcher OTW	5/8	5.0 IP / 3 H / 0 R / 1 BB / 10 K		3	,	,
Carlos Tavera	EL Pitcher OTW	5/22	5.0 IP / 0 H / 0 R / 2 BB / 5 K	4/23	Kyle Moore	Willie Traynor	Arguing Out Call at First Base
Cade Povich	EL Pitcher OTW	6/12	7.0 IP / 1 H / 0 R / 0 BB / 13 K	5/7	Coby Mayo	Justin Juska	Arguing Balls and Strikes
Coby Mayo	EL Player OTW	6/12	10-24 / 3 HR / 8 RBI	7/27	Kyle Moore	Mitch Treziack	Arguing Balk Ruling
Coby Mayo	EL Player OTW	6/19	12-26 / 3 HR / 5 RBI				0 0 0
Coby Mayo	EL Player OTM	June	.340 AVG / 1.178 OPS / 8 HR / 18 RBI				
Coby Mayo	BAL MiLB Player OTM	June	.340 AVG / 1.178 OPS / 8 HR / 18 RBI				

COACHING STAFF

Manager - Kyle Moore

2023 will be Kyle Moore's second sea-son as the manager of the Baysox, and his 14th within the Orioles' organization. After leading Bowie to a division-best 41-28 through the back half of last season, Moore continues to display consistency at the helm of recent successful teams throughout the Orioles system. Moore led Class-A Delmarva to a minor leaguebest 90 wins as manager in 2019. The Shorebirds were named MiLB.com's Team of the Year and Moore won South Atlantic Manager of the Year honors. Moore's career managerial record sits at 254-216 (.540) entering the 2023 season. Prior to his managerial career Moore also spent three seasons as a player/coach in the Orioles system (2013 Frederick Keys, 2014 Bowie Baysox, 2015 Delmarva Shorebirds). He then took a position as the Shorebirds hitting coach in 2016, before joining the Keys in the same role in 2017. Moore played collegiately at Alabama, before signing with Baltimore as an undrafted free agent in 2010. He currently resides in Sarasota alongside his wife Whitney, and his two daughters, Madilyn and Cameron.

Hitting Coach - Sherman Johnson

Sherman Johnson makes his coaching debut, as he joins the Baysox staff as the hitting coach in 2023. Johnson had a brief stint in the major leagues with the Los Angeles Angels back in 2018 and spent parts of nine minor league seasons across the Angels, Reds and Minnesota Twins organizations Johnson's playing career most recently landed him in independent ball this past season with the Kane County Cougars. Johnson also played two seasons collegiately at Florida State. Pitching Coach - Forrest Herrmann

Forrest Hermann joins the Bowie Baysox coaching staff in his second season with the Orioles organization. He served as the pitching coach of the Aberdeen Iron-Birds during the 2022 season, helping Aberdeen clinch a first-half division title Aberteen clinich al inst-nail of/sision tuie and make it all the way to game three of the South Atlantic League Championship Series. Hermann guided one of the best staffs in the SAL last season, which led the league in strikeouts. Prior to joining the Orioles organization, Hermann neart two screames are a clicking acach spent two seasons as a pitching coach within the Cincinnati Reds organization. Hermann also served as a pitching strat-egist in 2019 for the Seattle Mariners organization at their facility in Peoria. Hermann also worked with current Orioles' left-hander John Means at P3 Premier Pitching Performance center in Missouri. He pitched for three seasons at the University of Evansville prior to his coaching career.

Fundamentals Coach - Tim DeJohn

Tim DeJohn returns to the Baysox in 2023 for a second season as Funda-2023 for a second season as Hunda-mentals coach. However, DeJohn also received a promotion this season and will also serve as the Minor League Infield Coordinator at all levels. DeJohn has been a part of the Orioles' staff since November 2019. Prior to joining the organization, DeJohn had an extensive backrorumd in the college ranks. He background in the college ranks. He served as an assistant coach at the University of Memphis between 2017 and 2019 and was an assistant at the University of Hartford the two seasons prior. DeJohn played at Western Con-necticut State from 2003-2008.

Development Coach - Ryan Goll

Ryan Goll, much like pitching coach Forrest Hermann, is making a jump from High-A in 2023. Goll serves as the Baysox development coach for his first season in Bowie, after filling the same role for Aberdeen last season. Goll role for Aberdeen last season. Goll has also been promoted to Offseason Camp Coordinator entering 2023. Goll first served as a Player Development Intern for the Orioles organization in 2020, before joining the minor league staff full-time in 2021. Goll attended the University of Minnesota, where he began as a bullpen catcher and Head Student Manager from 2015-2018, before moving on to be a Student Undergraduate Assis-tant Coach in September of 2018. tant Coach in September of 2018.

GAME-BY-GAME

Image Image Image Image	1 1																													
10 10 100	10 10	Date	Time	Opp	Final	WP	LP	SV	Rec	TOG	Att	Stk .	500	Plc	GB N	Note	Date	Time	Opp	Final	WP	LP	SV	Rec	Ovr TO	G Att	Stk .5	00 Plo	GB	Note
10 10 100 <td>10 10 100<td>4/6</td><td>7:10</td><td>@HFD</td><td>W/8-0</td><td>Armbruester</td><td>Williams</td><td>McDermott</td><td>1-0</td><td>2:37</td><td>5625</td><td>+1</td><td>+1</td><td>T1 +</td><td>+0.5</td><td></td><td>6/28</td><td>6:35</td><td>SOM</td><td>L/3-2</td><td>Barclay</td><td>Povich</td><td>Mauricio</td><td>0-1</td><td>31-39 2:5</td><td>7 2016</td><td>-2 -</td><td>8 T4</td><td>1.0</td><td></td></td>	10 10 100 <td>4/6</td> <td>7:10</td> <td>@HFD</td> <td>W/8-0</td> <td>Armbruester</td> <td>Williams</td> <td>McDermott</td> <td>1-0</td> <td>2:37</td> <td>5625</td> <td>+1</td> <td>+1</td> <td>T1 +</td> <td>+0.5</td> <td></td> <td>6/28</td> <td>6:35</td> <td>SOM</td> <td>L/3-2</td> <td>Barclay</td> <td>Povich</td> <td>Mauricio</td> <td>0-1</td> <td>31-39 2:5</td> <td>7 2016</td> <td>-2 -</td> <td>8 T4</td> <td>1.0</td> <td></td>	4/6	7:10	@HFD	W/8-0	Armbruester	Williams	McDermott	1-0	2:37	5625	+1	+1	T1 +	+0.5		6/28	6:35	SOM	L/3-2	Barclay	Povich	Mauricio	0-1	31-39 2:5	7 2016	-2 -	8 T4	1.0	
11 10 <td< td=""><td>1 1</td><td>4/7</td><td>7:10</td><td>@HFD</td><td>W/5-3</td><td>Lucas</td><td>Quezada</td><td>Hoffman</td><td>2-0</td><td>2:50</td><td>4413</td><td>+2</td><td>+2</td><td>1 +</td><td>+1.0</td><td></td><td>6/29</td><td>6:35</td><td>SOM</td><td>L/11-3</td><td>Fitts</td><td>Van Loon</td><td></td><td>0-2</td><td>31-40 2:5</td><td>8 2683</td><td>-3 -4</td><td>9 T5</td><td>2.0</td><td></td></td<>	1 1	4/7	7:10	@HFD	W/5-3	Lucas	Quezada	Hoffman	2-0	2:50	4413	+2	+2	1 +	+1.0		6/29	6:35	SOM	L/11-3	Fitts	Van Loon		0-2	31-40 2:5	8 2683	-3 -4	9 T5	2.0	
100 100 100 100 100 100 100 100 100 100 100 100 100 100 100 100 100 100 100 100 100 <	100 100 100 100 100 100 100 100 100 100 100 100 100 100 100 100 100 100 100 100 100 <	4/8	1:10	@HFD	L/6-5	Kitchen	Elliott		2-1	2:49	5706	-1	+1	T2	1.0	10^	6/30	7:05	SOM	W/7-6	McDermott	Sauer	Gomez	1-2	32-40 2:4	ô 1498	+1 -	8 T4	2.0	
10 10 0	10 10 10 10 10 10 10 10 10 10 10 10 10 <	4/11	6:35	AKR	L/7-4	Daniels	Velez	Smith	2-2	2:31	3504	-2	0	T2	2.0		7/1	6:35	SOM	L/9-5	Watson	Feliz		1-3	32-41 2:5	1 3314	-1 -4	9 T4	2.0	
	11 5<	4/12	6:35	AKR		McDermott	Leftwich	Hoffman	3-2	2:04	1144	+1	+1	2	1.0		7/2	6:35	SOM	L/6-4	Castano	Burch		1-4	32-42 3:0	1 3643	-2 -1	0 T5	3.0	11
10 10 <td< td=""><td>10 1 1 1 1 1 1</td><td></td><td></td><td></td><td></td><td></td><td></td><td>Sharpe</td><td></td><td></td><td></td><td></td><td></td><td></td><td></td><td></td><td>7/3</td><td>6:05</td><td>SOM</td><td>W/5-4</td><td>Strowd</td><td>Santos</td><td></td><td>2-4</td><td>33-42 2:4</td><td>5 5470</td><td>+1 -4</td><td>9 T4</td><td>3.0</td><td></td></td<>	10 1 1 1 1 1 1							Sharpe									7/3	6:05	SOM	W/5-4	Strowd	Santos		2-4	33-42 2:4	5 5470	+1 -4	9 T4	3.0	
A A A A A A A A A A A A A A A A A A A	Pictry Pictry Pictry Pictry Pictry Pictry Pictry Pictry Pictry Pictry Pictry Pictry Pictry Pictry Pictry							Smith									7/4	6:35	@RIC	L/11-5	Gates	Gillispie		2-5	33-43 2:4	2 9810	-1 -1	0 T5	4.0	
	10 10 No. No. <td></td> <td></td> <td></td> <td></td> <td></td> <td>-</td> <td></td> <td></td> <td></td> <td></td> <td></td> <td></td> <td></td> <td></td> <td></td> <td>7/5</td> <td>6:35</td> <td>@RIC</td> <td>L/6-2</td> <td>Zwack</td> <td>McDermott</td> <td></td> <td>2-6</td> <td>33-44 2:3</td> <td>2 3297</td> <td>-2 -1</td> <td>1 6</td> <td>5.0</td> <td></td>						-										7/5	6:35	@RIC	L/6-2	Zwack	McDermott		2-6	33-44 2:3	2 3297	-2 -1	1 6	5.0	
	11 12 12 <							Smith								10	7/6	6:35	@RIC	L/4-0	Burgos	Tavera		2-7	33-45 2:2	7 5273	-3 -1	2 6	6.0	
D D D D D D D D D D D D D D <th< td=""><td></td><td></td><td></td><td>-</td><td></td><td></td><td></td><td></td><td></td><td></td><td></td><td></td><td></td><td></td><td></td><td></td><td>7/7</td><td>6:35</td><td>@RIC</td><td>W/4-1</td><td>Pinto</td><td>Black</td><td>Pham</td><td>3-7</td><td>34-45 2:2</td><td>ô 4925</td><td>+1 -1</td><td>1 6</td><td>5.0</td><td></td></th<>				-													7/7	6:35	@RIC	W/4-1	Pinto	Black	Pham	3-7	34-45 2:2	ô 4925	+1 -1	1 6	5.0	
				-				T . 11 1									7/8	6:05	@RIC	W/6-1	Povich	Murphy		4-7	35-45 2:4	4 6872	+2 -1	0 6	4.0	
						, v		IORIDIO									7/9	1:35	@RIC	W/5-0	Gillispie	Seymour		5-7	36-45 1:1	9 3821	+3 -4	9 T5	3.0	6
1000 1000 1000 10000 1000 1000 1000	100 100 100 100 100 100 100 100 100 100 100 100 100 100 100 100 100<				L/0-1	Junker	Povich		0-C	2:25	4091	-2	-3	0		חסכ	7/14	7:05	AKR	L/8-6	Burns	Burch	Hanner	5-8	36-46 2:5	6 3593	-1 -1	0 6	3.0	
100 100 </td <td>100 100 100 100 100 100 100 100 100 100 100 100 100 100 100 100 100 100</td> <td></td> <td></td> <td></td> <td>1/5-4</td> <td>Thomas</td> <td>Strowd</td> <td></td> <td>5-9</td> <td>2.21</td> <td>3432</td> <td>-3</td> <td>-4</td> <td>6</td> <td></td> <td></td> <td>7/15</td> <td>6:35</td> <td>AKR</td> <td>W/1-0</td> <td>Long</td> <td>Nikhazy</td> <td>Loeprich</td> <td>6-8</td> <td>37-46 2:2</td> <td>1 5823</td> <td>+1 -4</td> <td>9 T4</td> <td>3.0</td> <td></td>	100 100 100 100 100 100 100 100 100 100 100 100 100 100 100 100 100 100				1/5-4	Thomas	Strowd		5-9	2.21	3432	-3	-4	6			7/15	6:35	AKR	W/1-0	Long	Nikhazy	Loeprich	6-8	37-46 2:2	1 5823	+1 -4	9 T4	3.0	
1 1 1 1 1 <td>1 1 1 1 1 1 1 1 1 1 1</td> <td></td> <td></td> <td></td> <td></td> <td></td> <td></td> <td>Buraos</td> <td></td> <td></td> <td></td> <td></td> <td></td> <td></td> <td></td> <td></td> <td>7/16</td> <td>1:05</td> <td>AKR</td> <td>W/6-5</td> <td>Moore</td> <td>Benton</td> <td></td> <td>7-8</td> <td>38-46 3:0</td> <td>9 2535</td> <td>+2 -</td> <td>8 T4</td> <td>2.5</td> <td>1</td>	1 1 1 1 1 1 1 1 1 1 1							Buraos									7/16	1:05	AKR	W/6-5	Moore	Benton		7-8	38-46 3:0	9 2535	+2 -	8 T4	2.5	1
N N N N N N N N N <t< td=""><td>1 1 1 1 1 1 1 1 1 1 1 1 1 1 1 1 1 1</td><td></td><td></td><td></td><td></td><td></td><td></td><td></td><td></td><td></td><td></td><td></td><td></td><td></td><td></td><td>ŀ</td><td>7/18</td><td>6:35</td><td>HBG</td><td>W/3-0</td><td>Gillispie</td><td>Hernandez</td><td>Richmond</td><td>8-8</td><td>39-46 2:2</td><td>J 2041</td><td>+3 -</td><td>7 ТЗ</td><td>2.5</td><td></td></t<>	1 1 1 1 1 1 1 1 1 1 1 1 1 1 1 1 1 1															ŀ	7/18	6:35	HBG	W/3-0	Gillispie	Hernandez	Richmond	8-8	39-46 2:2	J 2041	+3 -	7 ТЗ	2.5	
A A B	N N N N N N <																7/19	6:35	HBG	W/4-3	Burch	Schoff		9-8	40-46 2:3	2 2173	+4 -4	6 T3	1.5	10!
matrix matrix matrix </td <td>No No No No No No No</td> <td></td> <td></td> <td></td> <td></td> <td>0</td> <td></td> <td></td> <td></td> <td></td> <td></td> <td></td> <td></td> <td></td> <td></td> <td>PPD</td> <td>7/20</td> <td>6:35</td> <td>HBG</td> <td>L/10-3</td> <td>Knowles</td> <td>Long</td> <td></td> <td>9-9</td> <td>40-47 2:5</td> <td>3 2284</td> <td>-1 -</td> <td>7 ТЗ</td> <td>2.0</td> <td></td>	No No No No No No					0										PPD	7/20	6:35	HBG	L/10-3	Knowles	Long		9-9	40-47 2:5	3 2284	-1 -	7 ТЗ	2.0	
No. No. No. No. No.	No No No No No <td>4/29</td> <td>5:35</td> <td>RIC</td> <td>W/1-0</td> <td>Povich</td> <td>Teng</td> <td>Elliott</td> <td>6-12</td> <td>1:33</td> <td>0</td> <td>+1</td> <td>-6</td> <td>6</td> <td>5.5</td> <td>7</td> <td>7/21</td> <td>7:05</td> <td>HBG</td> <td>W/5-2</td> <td>Roth</td> <td>Javier</td> <td>Loeprich</td> <td>10-9</td> <td>41-47 2:0</td> <td>ô 3953</td> <td>+1 -4</td> <td>6 T3</td> <td>1.5</td> <td></td>	4/29	5:35	RIC	W/1-0	Povich	Teng	Elliott	6-12	1:33	0	+1	-6	6	5.5	7	7/21	7:05	HBG	W/5-2	Roth	Javier	Loeprich	10-9	41-47 2:0	ô 3953	+1 -4	6 T3	1.5	
11 10 <t< td=""><td>1 1</td><td>4/29</td><td>5:40</td><td>RIC</td><td>L/6-4</td><td>Sanchez</td><td>Stallings</td><td>Miller</td><td>6-13</td><td>2:08</td><td>9172</td><td>-1</td><td>-7</td><td>6</td><td>6.5</td><td>7</td><td>7/22</td><td>6:35</td><td>HBG</td><td>W/8-5</td><td>Hoffman</td><td>Sinclair</td><td>Burch</td><td>11-9</td><td>42-47 2:5</td><td>5 8122</td><td>+2 -</td><td>53</td><td>1.5</td><td></td></t<>	1 1	4/29	5:40	RIC	L/6-4	Sanchez	Stallings	Miller	6-13	2:08	9172	-1	-7	6	6.5	7	7/22	6:35	HBG	W/8-5	Hoffman	Sinclair	Burch	11-9	42-47 2:5	5 8122	+2 -	53	1.5	
10 100 100 100 100	100 100 100 100 100 100 100 200 200 200 200	4/30	1:05	RIC											F	PPD	7/23	1:05	HBG	W/4-3	Gillispie	Hernandez	Strowd	12-9	43-47 2:1	J 2481	+3 -	4 T2	0.5	
1 1	1 1 1 1 1 1 1 1 1 1 1 1 1 1 1 <t< td=""><td>5/2</td><td>11:05a</td><td>ERI</td><td>L/6-2</td><td>Hurter</td><td>McDermott</td><td></td><td>6-14</td><td>2:21</td><td>5840</td><td>-2</td><td>-8</td><td>6</td><td>7.5</td><td>ŀ</td><td>7/25</td><td>12:05</td><td>@SOM</td><td>L/6-0</td><td>Abeyta</td><td>Tavera</td><td></td><td>12-10</td><td>43-48 1:5</td><td>7 5815</td><td>-1 -</td><td>53</td><td>1.5</td><td>6</td></t<>	5/2	11:05a	ERI	L/6-2	Hurter	McDermott		6-14	2:21	5840	-2	-8	6	7.5	ŀ	7/25	12:05	@SOM	L/6-0	Abeyta	Tavera		12-10	43-48 1:5	7 5815	-1 -	53	1.5	6
bit bit <td>16 8 10 10 10 10 10<td>5/3</td><td>6:35</td><td>ERI</td><td>L/12-7</td><td>Lescher</td><td>Tavera</td><td></td><td>6-15</td><td>2:42</td><td>1177</td><td>-3</td><td>-9</td><td>6</td><td>7.5</td><td>ŀ</td><td>7/26</td><td>7:05</td><td>@SOM</td><td>W/6-5</td><td>Pinto</td><td>Maciejewski</td><td>Hoffman</td><td>13-10</td><td>0 44-48 3:0</td><td>1 7216</td><td>+1 -</td><td>4 3</td><td>1.5</td><td></td></td>	16 8 10 10 10 10 10 <td>5/3</td> <td>6:35</td> <td>ERI</td> <td>L/12-7</td> <td>Lescher</td> <td>Tavera</td> <td></td> <td>6-15</td> <td>2:42</td> <td>1177</td> <td>-3</td> <td>-9</td> <td>6</td> <td>7.5</td> <td>ŀ</td> <td>7/26</td> <td>7:05</td> <td>@SOM</td> <td>W/6-5</td> <td>Pinto</td> <td>Maciejewski</td> <td>Hoffman</td> <td>13-10</td> <td>0 44-48 3:0</td> <td>1 7216</td> <td>+1 -</td> <td>4 3</td> <td>1.5</td> <td></td>	5/3	6:35	ERI	L/12-7	Lescher	Tavera		6-15	2:42	1177	-3	-9	6	7.5	ŀ	7/26	7:05	@SOM	W/6-5	Pinto	Maciejewski	Hoffman	13-10	0 44-48 3:0	1 7216	+1 -	4 3	1.5	
b c	91 91 <td< td=""><td>5/4</td><td>6:35</td><td>ERI</td><td>W/12-4</td><td>Gillispie</td><td>Higginbotham</td><td></td><td>7-15</td><td>2:30</td><td>1306</td><td>+1</td><td>-8</td><td>6</td><td>6.5</td><td>ŀ</td><td>7/27</td><td>7:05</td><td>@SOM</td><td>L/4-3</td><td>Liranzo</td><td>Gillies</td><td></td><td>13-11</td><td>44-49 3:0</td><td>8 4475</td><td>-1 -</td><td>53</td><td>2.0</td><td>10^</td></td<>	5/4	6:35	ERI	W/12-4	Gillispie	Higginbotham		7-15	2:30	1306	+1	-8	6	6.5	ŀ	7/27	7:05	@SOM	L/4-3	Liranzo	Gillies		13-11	44-49 3:0	8 4475	-1 -	53	2.0	10^
11 12 13 14 14 14 1 </td <td>10 10<</td> <td>5/5</td> <td>7:05</td> <td>ERI</td> <td>L/7-4</td> <td>Gipson-Long</td> <td>Povich</td> <td>De Jesus</td> <td>7-16</td> <td>2:42</td> <td>5089</td> <td>-1</td> <td>-9</td> <td>6</td> <td>7.5</td> <td>ŀ</td> <td>7/28</td> <td>7:05</td> <td>@SOM</td> <td>L/10-0</td> <td>Anderson</td> <td>Gillispie</td> <td></td> <td>13-12</td> <td>2 44-50 2:3</td> <td>1 7163</td> <td>-2 -</td> <td>6 ТЗ</td> <td>2.0</td> <td></td>	10 10<	5/5	7:05	ERI	L/7-4	Gipson-Long	Povich	De Jesus	7-16	2:42	5089	-1	-9	6	7.5	ŀ	7/28	7:05	@SOM	L/10-0	Anderson	Gillispie		13-12	2 44-50 2:3	1 7163	-2 -	6 ТЗ	2.0	
Bit Bit <td>Best Best <th< td=""><td>5/6</td><td>6:35</td><td>ERI</td><td>L/10-4</td><td>Flores</td><td>Stallings</td><td></td><td>7-17</td><td>2:49</td><td>9469</td><td>-2</td><td>-10</td><td>6</td><td>7.5</td><td></td><td>7/29</td><td>7:05</td><td>@SOM</td><td>L/10-3</td><td>Fitts</td><td>Brnovich</td><td></td><td>13-13</td><td>3 44-51 2:2</td><td>2 6948</td><td>-3 -</td><td>74</td><td>3.0</td><td></td></th<></td>	Best Best <th< td=""><td>5/6</td><td>6:35</td><td>ERI</td><td>L/10-4</td><td>Flores</td><td>Stallings</td><td></td><td>7-17</td><td>2:49</td><td>9469</td><td>-2</td><td>-10</td><td>6</td><td>7.5</td><td></td><td>7/29</td><td>7:05</td><td>@SOM</td><td>L/10-3</td><td>Fitts</td><td>Brnovich</td><td></td><td>13-13</td><td>3 44-51 2:2</td><td>2 6948</td><td>-3 -</td><td>74</td><td>3.0</td><td></td></th<>	5/6	6:35	ERI	L/10-4	Flores	Stallings		7-17	2:49	9469	-2	-10	6	7.5		7/29	7:05	@SOM	L/10-3	Fitts	Brnovich		13-13	3 44-51 2:2	2 6948	-3 -	74	3.0	
101 102 103 104	100 100 <td>5/7</td> <td>1:05</td> <td>ERI</td> <td>W/7-6</td> <td>McDermott</td> <td>Hurter</td> <td>Charles</td> <td>8-17</td> <td>2:11</td> <td>2884</td> <td>+1</td> <td>-9</td> <td>6</td> <td>7.5</td> <td></td> <td>7/30</td> <td>5:05</td> <td>@SOM</td> <td></td>	5/7	1:05	ERI	W/7-6	McDermott	Hurter	Charles	8-17	2:11	2884	+1	-9	6	7.5		7/30	5:05	@SOM											
111 122 1	The sector	5/9	6:30	@HBG	L/5-1	Rutledge	Roth	Willingham	8-18	2:34	1875	-1	-10	6	7.5		8/1	6:35	POR											
911 200 9100 202 0.000<	917 200 91802 1292 6104 9104 910 910 910			-		Parker	Givens	Ribalta	8-19	2:39	3858	-2	-11	6	7.5		8/2	12:05	POR											
Bit Bit <td>Bit Bit Bit<td></td><td></td><td></td><td></td><td></td><td></td><td></td><td></td><td></td><td></td><td></td><td></td><td></td><td></td><td></td><td>8/3</td><td>6:35</td><td>POR</td><td></td><td></td><td></td><td></td><td></td><td></td><td></td><td></td><td></td><td></td><td></td></td>	Bit Bit <td></td> <td>8/3</td> <td>6:35</td> <td>POR</td> <td></td>																8/3	6:35	POR											
Inst Constraint Constraint <td>Inst Res Res<td></td><td></td><td>-</td><td></td><td></td><td></td><td>Willingham</td><td></td><td></td><td></td><td></td><td></td><td></td><td></td><td></td><td>8/4</td><td>7:05</td><td>POR</td><td></td><td></td><td></td><td></td><td></td><td></td><td></td><td></td><td></td><td></td><td></td></td>	Inst Res Res <td></td> <td></td> <td>-</td> <td></td> <td></td> <td></td> <td>Willingham</td> <td></td> <td></td> <td></td> <td></td> <td></td> <td></td> <td></td> <td></td> <td>8/4</td> <td>7:05</td> <td>POR</td> <td></td>			-				Willingham									8/4	7:05	POR											
16 2 VI-14 Unders Memory 1 2 2 1 2 1 2 1 2 1 2 1 2 1 2 1 2 1 2 1 2 1 2 1 2 1 2 1 2 1 2 1 2	Fine Aut Wats Order Muma Perce Fine Aut Wats Deck Muma Perce Muma Perce Muma Perce Vir Aut Wats Number			-				_								10^	8/5	6:35	POR											
11 2 11 1	917 8.1 111-12 90000 90000 9000 90000 90000 90000 90000 900000 900000 900000 900000 900000 900000 900000 900000 900000 900000 900000 9000000 9000000 9000000 9000000 9000000 90000000 900000000					-		Pena									8/6	1:05	POR											
19 2 A V 14 Service Normal Norm	18 18 17 18<															!	8/8	6:35	@RIC											
11 1	91 8.1 91.0 91							Carria									8/9	6:35	@RIC											
No <td>1 1</td> <td></td> <td></td> <td></td> <td></td> <td>-</td> <td></td> <td>Garcia</td> <td></td> <td></td> <td></td> <td></td> <td></td> <td></td> <td></td> <td></td> <td>8/10</td> <td>6:35</td> <td>@RIC</td> <td></td>	1 1					-		Garcia									8/10	6:35	@RIC											
101 1105 VI-V VI-Dec Othere 123 124 124 124 125 126 <th< td=""><td>11 1.1 V</td><td></td><td></td><td></td><td></td><td></td><td></td><td></td><td></td><td></td><td></td><td></td><td></td><td></td><td></td><td>6*</td><td>8/11</td><td>6:35</td><td>@RIC</td><td></td><td></td><td></td><td></td><td></td><td></td><td></td><td></td><td></td><td></td><td></td></th<>	11 1.1 V															6*	8/11	6:35	@RIC											
11115 0047 Vi-7 90vich 0480 Vi-7 0470 15 0470 <t< td=""><td>Sec Wire Binks Minks Mi</td><td></td><td></td><td></td><td></td><td></td><td></td><td>Charles</td><td></td><td></td><td></td><td></td><td></td><td></td><td></td><td></td><td>8/12</td><td>6:05</td><td>@RIC</td><td></td><td></td><td></td><td></td><td></td><td></td><td></td><td></td><td></td><td></td><td></td></t<>	Sec Wire Binks Minks Mi							Charles									8/12	6:05	@RIC											
bit bit </td <td>98.1 98.4 Vi-10 Staling Nikhar Vian 14.2 20 1.2 <t< td=""><td></td><td></td><td></td><td></td><td></td><td></td><td></td><td></td><td></td><td></td><td></td><td></td><td></td><td></td><td></td><td>8/13</td><td>1:35</td><td>@RIC</td><td></td><td></td><td></td><td></td><td></td><td></td><td></td><td></td><td></td><td></td><td></td></t<></td>	98.1 98.4 Vi-10 Staling Nikhar Vian 14.2 20 1.2 2 <t< td=""><td></td><td></td><td></td><td></td><td></td><td></td><td></td><td></td><td></td><td></td><td></td><td></td><td></td><td></td><td></td><td>8/13</td><td>1:35</td><td>@RIC</td><td></td><td></td><td></td><td></td><td></td><td></td><td></td><td></td><td></td><td></td><td></td></t<>																8/13	1:35	@RIC											
918 9.48 1.49 9.49 1.49 9.49 1.49 9.7	bit 0																8/15	6:35	ALT											
11 12 <	14.9 14.1 <t< td=""><td></td><td></td><td></td><td></td><td>-</td><td>-</td><td></td><td></td><td></td><td></td><td></td><td></td><td></td><td></td><td></td><td>8/16</td><td>6:35</td><td>ALT</td><td></td><td></td><td></td><td></td><td></td><td></td><td></td><td></td><td></td><td></td><td></td></t<>					-	-										8/16	6:35	ALT											
1 1	1 1	5/26				Tavera	Arias	Roth	15-26	2:34	4137	+1	-11	6	7.0		8/17	6:35	ALT											
530 680 692 680 692 680 727 1 69 7 7 8 9 7 7 8 9 7 7 8 9 7 <	No. No. No. No. No. No. No. No. No. No. No. No. No. No. No. No. No. No. No. No. No. No. No. No. No. No. No. No. No. No. No. No. No. No. No. No. No. No. No. No. No. No. No. No. No. No. No. No. No. No. No. No. No. No. No. No. No. No. No. No. No. No. No. No. No. No. No. No. No. No. No. No. No. No. No. No. No. No. No. No. No. No. No. No. No. No. No. No. No. No. No. No. No. No. No. No. No. No. No. No. No.	5/27	7:05	@AKR	W/3-1	Armbruester	Burns		16-26	2:31	5433	+2	-10	6	7.0		8/18	7:05	ALT											
53 H8 U.31 Herma MoDermot Peguero 17.28 2.8 167 1 1 6 8.28 625 6ER 641 53 H86 U.45 Studege Tavera Peguero 17.28 2.28 24.6 2 1.6 8.23 605 GERI 642 705 H86 U.44 Studege Studege Tavera 12.29 3.14 316.4 1.1 1 6 8.04 823 605 GERI 646 6.05 GERI WA1 Maton Van Loon 18.31 3.07 28.8 2 1.6 1.0 226 605 GERI 646 650 GERI WA1 Maton Van Loon 1.31 3.07 21.3 3.07 21.4 1 6 0.0 227 258 260 GERI 640 650 GERI WA1 Maton Generot 23.31 3.07 21.4 1.6 0 7.0 606 GARR 641 550 GERI WA2 Nath Maton 23.31 2.47 1.4 8 8	Sind Hig Lis Human MoDernoit Peguen 17.28 2.8 167 1 1 6 8.28	5/28	6:35	@AKR	L/5-4	Leftwich	Povich	Smith	16-27	2:32	4588	-1	-11	6	7.0		8/19	6:35	ALT											
64.8 14.8 14.8 14.8 14.8 14.8 14.9 <th< td=""><td>61 81<</td><td>5/30</td><td>6:35</td><td>HBG</td><td>W/3-2</td><td>Stallings</td><td>Cuevas</td><td></td><td>17-27</td><td>2:11</td><td>1462</td><td>+1</td><td>-10</td><td>6</td><td>7.0</td><td></td><td>8/20</td><td>1:05</td><td>ALT</td><td></td><td></td><td></td><td></td><td></td><td></td><td></td><td></td><td></td><td></td><td></td></th<>	61 81<	5/30	6:35	HBG	W/3-2	Stallings	Cuevas		17-27	2:11	1462	+1	-10	6	7.0		8/20	1:05	ALT											
612 7.05 HBG W3-2 Strout Strout 18-9 3.1 3.1 4 1 1 6 8.0 10 2/2 6.05 @ERI 63 166 L'14-10 Toop Povich Javier 18-3 3.0 2.1	648 733 848 734 743 74 </td <td>5/31</td> <td>6:35</td> <td>HBG</td> <td>L/3-1</td> <td>Hernandez</td> <td>McDermott</td> <td>Peguero</td> <td>17-28</td> <td>2:28</td> <td>1657</td> <td>-1</td> <td>-11</td> <td>6</td> <td>8.0</td> <td></td> <td>8/22</td> <td>6:05</td> <td>@ERI</td> <td></td>	5/31	6:35	HBG	L/3-1	Hernandez	McDermott	Peguero	17-28	2:28	1657	-1	-11	6	8.0		8/22	6:05	@ERI											
63 848 U134 Troop Povich Javier 18-30 21-1 8 9 82-5 82-5 9E-7 64 10-5 WE-F Mather Valuer 13-31 24-8 2 1 6 92-7 82-5 92-7 82-7 92-7 92-7 646 60-7 WE-F Mather Huter 13-11 24-1 24-1 6 90-7 82-7 92-7 92-7 92-7 646 60-7 ME-F Mether Geree 23-31 31-7 4 0 6 70-7 92-7 9	648 1498 1474 1700 Povich Javier 18-30 21-1 6 90-1 82.5 6.3.9 9E.R 647 650 9E.R Word Math Huter 13-31 24.8 2 1 6 90-7 82.6 90-7 82.7 13-3 92.7 13-3 92.7 13-3 92.7 13-3 92.7 13-3 92.7 13-3 92.7 13-3 92.7 13-3 92.7 13-3 92.7 13-3 92.7 13-3 92.7 13-3 92.7 13-3 92.7 13-3 92.7 13-3 92.7 13-3 92.7 13-3 92.7 93.7	6/1	6:35	HBG	L/6-5	Rutledge	Tavera	Peguero	17-29	2:54	2446	-2	-12	6	9.0		8/23	6:05	@ERI											
104 HSC L'14-10 Alaton Van Loon Harla 13 07 428 2 10 Alaton Van Loon Hurler Hurler <th< td=""><td>64 1.05 HBG L'14-10 Alson Van Loon HB-1 HB-1</td><td>6/2</td><td>7:05</td><td>HBG</td><td>W/3-2</td><td>Strowd</td><td>Sinclair</td><td></td><td>18-29</td><td>3:14</td><td>3184</td><td>+1</td><td>-11</td><td>6</td><td>8.0</td><td>10!</td><td>8/24</td><td>6:05</td><td>@ERI</td><td></td><td></td><td></td><td></td><td></td><td></td><td></td><td></td><td></td><td></td><td></td></th<>	64 1.05 HBG L'14-10 Alson Van Loon HB-1	6/2	7:05	HBG	W/3-2	Strowd	Sinclair		18-29	3:14	3184	+1	-11	6	8.0	10!	8/24	6:05	@ERI											
616 6.05 62FR W1-9 McDermott Hurter 19.31 2.42 15.32 1 61 610 62FR 677 6.05 62FR W1-8 Reth Montero Gomez 21.31 30 11 4 2 11 6 8.0 62 62FR M1-8 Charles Chentod Comez 21.31 30 31 2.41 4 0 6 70 63 62FR M1-8 64RR 630 64RR 630 64RR 630 64RR 630 64RR 630 64RR 630 630	66 60.6 60.FR WH4 Muchermit Hutter 19.31 2.42 15.32 4 1.0 61.0 60.8 60.7 70.7	6/3	6:35	HBG	L/13-4	Troop	Povich	Javier	18-30	2:51	7143	-1	-12	6	9.0		8/25	6:35	@ERI											
677 6.05 @ER1 WiA-7 Roh Montero Gomez 2-31 211 4 <	67 6.05 62FR W.8-7 Roh Montero Gomez 2-31 211 9 6 7.0 10 6.35 6.3K 6.36 6.4K 669 6.35 GER W.7-5 Strowd Gipson-Long Gomez 2-31	6/4	1:05	HBG	L/14-10	Alston	Van Loon		18-31	3:07	4288	-2	-13	6 1	10.0		8/26	6:05	@ERI											
6/6 ØERI W10-8 Charles Chentouf 21-31 30 31.7 43 10 61 61/3	Bits Gers With-3 Chanies Chentouf 21-31 30 21-31 30 21-31 30 21-31 30 21-31 30 21-31 30 21-31 30 21-31 30 21-31 30 31-7 43 40 6 70 6 70																8/27	1:35	@ERI											
6 15 6 17 6 17 6 17 6 17 6 17 7 17 8 13 8 14 9 1 7 10 8 13 8 14 6 10 6 10 6 17 6 17 7 10 7 10 7 10 7 10 7 10 8 13 8 1	6 / 6 6 / 7 6 / 7 7 6 / 7 7 6 / 7 7 8 / 7 9 / 7 8 / 7 9 / 7						Montero	Gomez									8/29	6:35	@AKR											
610 000000000000000000000000000000000000	610 00:50 00:ER W.6-2 Stallings Flores 23:31 <			-												10	8/30	6:35	@AKR											
6/11 133 @ERI L5-2 Petit McDermott Magno 23-2 242 2012 -1 -0 6 7.0 90 7.05 @ARR 6/13 6.35 RIC W7-5 Roth Zwack Chates 24-32 25.1 1470 -1 -0 6 7.0 7.05 @ARR 6/14 5.35 RIC U5-1 Jenson Givens -2-33 1.46 0 -1 -0 6 7.0 7.05 @ARR 6/15 6.35 RIC U2-2 Teng Armbruester Cruz 24-34 12.5 1504 -2 0 6 5.5 -1 6 6.55 NH -1 -0 6 5.5 NH -1 -0 6 5.5 NH -0 -1 -1 6 6.55 NH -1 -0 1.0 -2 -2 -2 -5 5 NH -0 -2 -2 -2 -5 5 NH -0 -2 -2 -5 5 <td< td=""><td>6/11 1.38 @ER L/5-2 Petito McDermotio Magno 23-3 24-2 21-1 4- 6 7-0 6/14 7-0 @ARR 6/13 Rice Wirts Roth Zwack Charles 24-32 24-1 4- 6 6- 9/2 7-0 @ARR 6/14 Size Rice L/5-1 Jenson Givens 24-33 14-9 6 6- 7-0 6/16 9/3 6/0 9/3 6/0 9/3 6/0 9/3 6/0 9/3 6/0 9/3 6/0 9/3 6/0 9/3 6/0 9/3 6/0 9/3 6/0 6/3 6/0 9/3 6/0 6/3 6/0 9/3 6/0 6/3 6/0 9/3 6/0 6/3 6/16 9/3 6/16 6/3 8/16 9/3 8/16 9/3 8/16 9/3 8/16 9/3 8/16 9/3 8/16 9/3 8/16 9/3 8/16 9/3 8/16 9/3 8/16 9/3 8/16 9/16 9/3</td><td></td><td></td><td></td><td></td><td></td><td></td><td>Gomez</td><td></td><td></td><td></td><td></td><td></td><td></td><td></td><td></td><td>8/31</td><td>6:35</td><td>@AKR</td><td></td><td></td><td></td><td></td><td></td><td></td><td></td><td></td><td></td><td></td><td></td></td<>	6/11 1.38 @ER L/5-2 Petito McDermotio Magno 23-3 24-2 21-1 4- 6 7-0 6/14 7-0 @ARR 6/13 Rice Wirts Roth Zwack Charles 24-32 24-1 4- 6 6- 9/2 7-0 @ARR 6/14 Size Rice L/5-1 Jenson Givens 24-33 14-9 6 6- 7-0 6/16 9/3 6/0 9/3 6/0 9/3 6/0 9/3 6/0 9/3 6/0 9/3 6/0 9/3 6/0 9/3 6/0 9/3 6/0 9/3 6/0 6/3 6/0 9/3 6/0 6/3 6/0 9/3 6/0 6/3 6/0 9/3 6/0 6/3 6/16 9/3 6/16 6/3 8/16 9/3 8/16 9/3 8/16 9/3 8/16 9/3 8/16 9/3 8/16 9/3 8/16 9/3 8/16 9/3 8/16 9/3 8/16 9/3 8/16 9/16 9/3							Gomez									8/31	6:35	@AKR											
6:13 6:35 R.C W.7-5 Roth Zwack Charles 24-32 1:4 9 6 6.0 9/2 7.05 @ARR 6/14 5:35 R.C L/5-1 Jensen Givens 24-33 1:46 0 -1 -9 6 6.0 9/3 6:0 0 9/3 6:0<	6/13 6.35 RIC W/7-5 Roth Zwack Charles 24-32 1.479 1 -8 6 -0 -9/2 ////////////////////////////////////					-																								
6/13 6/35 R C W7-5 R oth Zwack Charles 24-32 25 1479 +1 -8 6 -0 -7	6/13 6/35 Ric Wir-5 Roth Zwack Charles 24-32 1479 1 8 6 0 7 6 6 0 7 7 6 6 0 7 7 6 6 0 7 7 6 7																9/2	7:05	@AKR											
614 540 RC L20 Teng Ambruester Cruz 24.3 1.2 100 2 100 6.35 NH 615 6.35 RC Wid2 Porich Murphy 25.3 21.9 196 1 9 6 7.5 NH 617 6.35 RC Wid2 Porich Murphy 25.3 19 10 5 5 10 6 7.5 NH 617 635 RC Wid3 Strowd Rivera 26.34 1.58 306 2 5 5 10 6 6.55 NH 617 635 RC Wid3 Strowd Cruz 27.35 30 52.1 5 5 10 6 6.55 NH 610 Matrix Lion Cruz Strond Gruz 27.35 30 52.1 40 5.5 NH 610 Matrix Lion Strond Strond Gruz 27.3 30.2 27.3 40 50 7.7 50	614 540 RC L20 Teng Ambrester Cruz 24.3 1.2 100 2 100 6.35 NH 615 6.35 RC Wide Porteh Murphy 25.3 21.9 100 101 25.3 100 6.35 NH 616 7.05 RC Wide Wide L20.3 100 100 21.3 100 100 21.3 100 <t< td=""><td></td><td></td><td></td><td></td><td></td><td></td><td>Charles</td><td></td><td></td><td></td><td></td><td></td><td></td><td></td><td></td><td></td><td></td><td></td><td></td><td></td><td></td><td></td><td></td><td></td><td></td><td></td><td></td><td></td><td></td></t<>							Charles																						
6135 6135 R.C W.62 Povin Murphy 25-34 21 196 1 9 6 6.35 NH 616 7.05 R.C W.32 Value Rivera 26-34 1.63 300 2 2 8 6 5.5 10 6.35 NH 617 635 R.C W.43 Strowd Cruz 27-34 30 637 43 5 5.5 10 10 8.3 NH 617 635 R.C W.43 Strowd Cruz 27-35 30 637 43 5 5.5 10 9 6.35 NH 610 M.41 Loeprich Storid Gamaine 27-35 30 51 40 5 55 10 55 NH 610 M.41 Loeprich Storid Storid 27-35 30 51 40 50 50 10 50 105 NH 612 M.43 M.41 Loeprich Storid Storid 110	615 6.35 R.C W.62 Pover Murphy 25-34 19 9 6 6.35 NH 616 7.05 R.C W.32 Van Loon Rivera 26-34 1.58 300 42 8 6 6.55 NH 617 6.35 R.C W.43 Strowd Cruz 27-34 30 6.21 5 5.5 10 5 5.6 NH 618 1.05 R.C W.43 Strowd Cruz 27-35 30 6.21 4.0 6.25 NH 610 0.01 Lioto Javack Tavara 27-35 30 6.21 4.0 6.0 NH 612 0.01 R.M. Lioto Strowd Garaa 28-35 4.0 1.0 6 5.0 NH 612 0.01 R.M. Strowd Strowd Strowd 28-35 4.0 1.0 6 5.0 NH 612 0.01 R.M. Strowd Strowd 28-37 1.0 1.0 <t< td=""><td></td><td></td><td></td><td></td><td></td><td></td><td>0</td><td></td><td></td><td></td><td></td><td></td><td></td><td></td><td></td><td></td><td></td><td></td><td></td><td></td><td></td><td></td><td></td><td></td><td></td><td></td><td></td><td></td><td></td></t<>							0																						
616 7.05 R.C W.2 Van Loon R.Vera 26-34 1.58 3306 +2 -8 6 5.5 10 9/2 6.35 NH 617 6.35 R.C W.43 Strowd Cruz 27-34 300 631 +3 7 5 5.5 10 9/2 6.35 NH 617 6.35 R.C W.43 Strowd Cruz 27-35 306 621 4 6 6.5 1 9/2 6.35 NH 610 R.Vera Lorench Stordd Cruz Cruz Cruz Cruz Cruz Cruz Stordd NH 6/2 Gru M.41 Looprich Stordd Goma 28.3 Stordd	616 7.05 R C W.3-2 Van Loon Rivera 26-34 1.58 300 +2 -8 6 -6 -9 -1 -0							Cruz									9/6	6:35	NH											
6/16 7.05 RC W/3-2 Van Loon Rivera 26-34 1:83 306 2 2 8 6 5 1 6/17 6:35 RC W/4-3 Strowd Cruz 27-34 309 671 4 7 5 5 10 9/9 6.35 NH 6/18 105 RC L/10-6 Zwack Tavera Compatibility 27-35 30.8 71 4 7 6 6.5 9/9 6.35 NH 6/20 @ ALT W/4-1 Looprich Shortridge Gomez 28-35 25.3 40.9 7.5 7 9/10 1.05 NH 6/21 4.33 @ ALT L/1-2 Meis Povich Samaileo 28-35 13.9 41.9 7 6 6.5 9/10 1.05 NH 6/21 4.33 @ ALT L/1-0 Cruz Gillispic Garai 28-37 13.9 41.9 7 6 7.0 7 9/16 6.30 @HBG 6/22 <td>6/16 7.05 R/C W/3-2 Van Loon R/Wera 26-34 1:83 3306 12 3 6 6 9 7.05 NH 6/17 6:35 R/C W/4-3 Strowd Cruz 27-34 300 671 +3 7 5 5 5 10 9 6.35 NH 6/18 1:05 R/C L/10-6 Zwack Tavera 27-35 3:05 +1 -7 6 6.5 9 9 6.35 NH 6/20 @ALT W/4-1 Loeprich Shortridge Gomez 28-35 25.3 4308 +1 -7 6 6.5 9 9/10 1.05 NH 6/21 4:30 @ALT L/3-2 Meis Povich Samaniego 28-36 1:43 40 1 8 6 7.0 9/10 1:05 NH 6/22 6:00 @ALT L/1-0 Cruz Gillispic Garcia 28-37 1:3 411 2 9 6 7.0 9/10<td></td><td></td><td></td><td></td><td></td><td></td><td></td><td></td><td></td><td></td><td></td><td></td><td></td><td></td><td></td><td></td><td></td><td></td><td></td><td></td><td></td><td></td><td></td><td></td><td></td><td></td><td></td><td></td><td></td></td>	6/16 7.05 R/C W/3-2 Van Loon R/Wera 26-34 1:83 3306 12 3 6 6 9 7.05 NH 6/17 6:35 R/C W/4-3 Strowd Cruz 27-34 300 671 +3 7 5 5 5 10 9 6.35 NH 6/18 1:05 R/C L/10-6 Zwack Tavera 27-35 3:05 +1 -7 6 6.5 9 9 6.35 NH 6/20 @ALT W/4-1 Loeprich Shortridge Gomez 28-35 25.3 4308 +1 -7 6 6.5 9 9/10 1.05 NH 6/21 4:30 @ALT L/3-2 Meis Povich Samaniego 28-36 1:43 40 1 8 6 7.0 9/10 1:05 NH 6/22 6:00 @ALT L/1-0 Cruz Gillispic Garcia 28-37 1:3 411 2 9 6 7.0 9/10 <td></td>																													
b/17 6.35 Ric Wi43 Strowd Cruz 27-34 30 637 43 7 5 5.5 101 99 6.35 NH 6/18 1.05 Ric L/10-6 Zwack Tavera 27-35 30.4 52.1 4 1 8 6 6.5 91 6.35 NH 6/20 @ALT Wi41 Loeprich Shortridge Gomez 28-35 23.5 430 8 1 7 6 6.5 91 5.35 NH 6/21 4.30 @ALT L/12-2 Meis Povich Samaniego 28-35 23.5 430 8 6 7.5 7 91/2 6.30 @HBG 6/21 4.35 @ALT L/1-0 Cruz Gillispic Garcia 28-37 13.7 411 2 9 6 8.0 7 91/2 6.30 @HBG 6/22 6.00 @ALT Wi9-8 Van Loon Sullivan Strowd 29-37 25.5 417 9 6	bit1 6:35 Ric Wi4-3 Strowd Cruz 27-34 3:09 6:31 4:3 7 5 5 10 99 6:35 NH 6/18 1:05 Ric Wi4-1 Loeprich Shortridge Gomez 28-35 2:14 -1 -8 6 6.5 99 6:35 NH 6/20 6:00 @ALT Wi4-1 Loeprich Shortridge Gomez 28-35 2:35 430 8:1 -7 6 6.5 910 5:35 NH 6/21 4:30 @ALT L/3-2 Meis Povich Samaniego 28-36 1:43 -7 6 6.5 910 1:05 NH 6/21 4:30 @ALT L/1-0 Cruz Gillispie Garcia 28-37 1:37 4'13 -2 9 6'20 7.0 910 1:30 @HBG 6/22 6:00 @ALT Wi7-6 Loeprich Thomas Strowd 29-37 5'17 4'17 -7 6'7 7 1'8'6'7 7<															101			NH											
b) 10 r R/C D/10 s Zwack Iaveral Z/-S 5 3/4 S2/4 -1 -8 6 0.5 6/20 0.00 QALT W/4-1 Loeprich Shortridge Gomez 28-35 2.5 4308 +1 -7 6 6.5 9/10 1.05 NH 6/20 0.01 L/12-2 Meis Povich Samaniego 28-36 1.42 0 -1 8 6 7.5 7 9/12 6.30 0HBG 6/21 4:35 QALT L/1-0 Cruz Gillispie Garcia 28-37 113 -2 9 6 8.0 7 9/13 6.30 @HBG 6/22 6:00 QALT W/9-8 Van Loon Sulivan Strowd 29-37 2:5 140 1 8 6 7.0 9/14 6.30 @HBG 6/23 6:00 QALT W/7-6 Loeprich Thomas 30-37 3:6 417 +2 7 6 6.0 9/16 1:00 @HBG 6/24 </td <td>Bills Flos Rice Diffe Zwack Tayera Zir-SS S.V.4 S2/4 -1 -5 6 6.3 9/10 1.05 NH 6/20 6:00 @ALT W/4-1 Loeprich Shortridge Gomez 28-35 2.53 4008 +1 -7 6 6.5 9/10 1.05 NH 6/21 4:30 @ALT L/3-2 Meis Povich Samaniego 28-36 1:42 0 -1 -8 6 7.5 7 9/12 6:30 @HBG 6/21 4:35 @ALT L/1-0 Cruz Gillispie Garcia 28-37 1:37 4113 -2 -9 6 7.0 9/14 6:30 @HBG 6/22 6:00 @ALT W/9-8 Van Loon Sulivan Strowd 29-37 2:5 150 1 -8 6 7.0 9/14 6:30 @HBG 6/23 6:00 @ALT W/7-6 Loeprich Thomas 30-37 3:4 1417 +2 -7</td> <td></td> <td>10!</td> <td></td>	Bills Flos Rice Diffe Zwack Tayera Zir-SS S.V.4 S2/4 -1 -5 6 6.3 9/10 1.05 NH 6/20 6:00 @ALT W/4-1 Loeprich Shortridge Gomez 28-35 2.53 4008 +1 -7 6 6.5 9/10 1.05 NH 6/21 4:30 @ALT L/3-2 Meis Povich Samaniego 28-36 1:42 0 -1 -8 6 7.5 7 9/12 6:30 @HBG 6/21 4:35 @ALT L/1-0 Cruz Gillispie Garcia 28-37 1:37 4113 -2 -9 6 7.0 9/14 6:30 @HBG 6/22 6:00 @ALT W/9-8 Van Loon Sulivan Strowd 29-37 2:5 150 1 -8 6 7.0 9/14 6:30 @HBG 6/23 6:00 @ALT W/7-6 Loeprich Thomas 30-37 3:4 1417 +2 -7															10!														
6/21 6/30 @ALT L/3-2 Meis Povich Samaniego 28-36 1:42 0 -1 -8 6 7.5 7 9/12 6:30 @HBG 6/21 4:30 @ALT L/3-2 Meis Povich Samaniego 28-36 1:42 0 -1 -8 6 7.5 7 9/12 6:30 @HBG 6/21 4:35 @ALT L/1-0 Cruz Gillispie Garcia 28-37 1:37 4113 -2 -9 6 8.0 7 9/14 6:30 @HBG 6/22 6:00 @ALT W/9-8 Van Loon Sullivan Strowd 29-37 2:51 5040 +1 -8 6 7.0 9/14 6:30 @HBG 6/23 6:00 @ALT W/7-6 Loeprich Thomas 30-37 3:26 4171 +2 -7 6 7.0 10 9/15 7:00 @HBG 6/24 6:00 @ALT W/15-1 Tavera Case Roth 31-37 2:54<	6121 6103 @ALT L/3-2 Meis Povich Samaniego 28-36 1:42 0 -1 -8 6 7.5 7 9/12 6:30 @HBG 6/21 4:30 @ALT L/3-2 Meis Povich Samaniego 28-36 1:42 0 -1 -8 6 7.5 7 9/12 6:30 @HBG 6/21 4:35 @ALT L/1-0 Cruz Gillispie Garcia 28-37 1:37 4113 -2 -9 6 8.0 7 9/13 6:30 @HBG 6/22 6:00 @ALT W/9-8 Van Loon Sullivan Strowd 29-37 2:51 5040 +1 -8 6 7.0 9/14 6:30 @HBG 6/23 6:00 @ALT W/7-6 Loeprich Thomas 30-37 3:26 4171 +2 -7 6 7.0 10 9/14 6:30 @HBG 6/24 6:00 @ALT W/15-1 Tavera Case Roth 31-37 2:54<							Come																						
6/21 4:35 @ALT L/1-0 Cruz Gillispie Garcia 28-37 1:37 4113 -2 -9 6 8.0 7 9/13 6:30 @HBG 6/22 6:00 @ALT W/9-8 Van Loon Sullivan Strowd 29-37 2:51 5040 +1 -8 6 7.0 9/14 6:30 @HBG 6/23 6:00 @ALT W/7-6 Looprich Thomas 30-37 3:26 4171 +2 -7 6 7.0 19/15 7:00 @HBG 6/24 6:00 @ALT W/15-1 Tavera Case Roth 31-37 2:53 4349 +3 -6 6 0 9/15 7:00 @HBG 6/24 6:00 @ALT L/8-4 Junker Pinto 31-38 2:4 6260 -1 -7 6 6.0 9/15 7:00 @HBG 6/25 6:00 @ALT L/8-4 Junker Pinto 31-38 2:4 6260 -1 -7 6 6.5	6/21 4:35 @ALT L/1-0 Cruz Gillispie Garcia 28-37 1:37 4113 -2 -9 6 8.0 7 9/13 6:30 @HBG 6/22 6:00 @ALT W/9-8 Van Loon Sullivan Strowd 29-37 2:51 5040 +1 -8 6 7.0 9/14 6:30 @HBG 6/22 6:00 @ALT W/9-8 Van Loon Sullivan Strowd 29-37 2:51 5040 +1 -8 6 7.0 9/14 6:30 @HBG 6/23 6:00 @ALT W/7-6 Loeprich Thomas 30-37 3:26 4171 +2 -7 6 7.0 10 9/15 7:00 @HBG 6/24 6:00 @ALT W/15-1 Tavera Case Roth 31-37 2:54 349 +3 -6 6 6.0 9/16 1:00 @HBG 6/25 6:00 @ALT L/8-4 Junker Pinto 31-38 2:46 6260 -1 <						-																							
6/22 6:00 @ALT W/9-8 Van Loon Sullivan Strowd 29-37 2:51 5040 +1 -8 6 7.0 9/14 6:30 @HBG 6/23 6:00 @ALT W/7-6 Loeprich Thomas 30-37 3:26 4171 +2 -7 6 7.0 10 9/15 7:00 @HBG 6/24 6:00 @ALT W/15-1 Tavera Case Roth 31-37 2:35 4349 +3 -6 6 6.0 9/16 1:00 @HBG 6/25 6:00 @ALT L/8-4 Junker Pinto 31-38 2:46 6260 -1 -7 6 6.5 9/17 1:00 @HBG	6/22 6:00 @ALT W/9-8 Van Loon Sullivan Strowd 29-37 2:51 5040 +1 +8 6 7.0 9/14 6:30 @HBG 6/23 6:00 @ALT W/7-6 Loeprich Thomas 30-37 3:26 4171 +2 -7 6 7.0 9/15 7:00 @HBG 6/24 6:00 @ALT W/15-1 Tavera Case Roth 31-37 2:53 4349 +3 -6 6 0.0 9/15 7:00 @HBG 6/25 6:00 @ALT L/8-4 Junker Pinto 31-38 2:46 6260 -1 -7 6 6.5 9/17 1:00 @HBG															í L														
6/23 6:00 @ALT W/7-6 Loeprich Thomas 30-37 3:26 4171 +2 -7 6 7.0 10 9/15 7:00 @HBG 6/24 6:00 @ALT W/15-1 Tavera Case Roth 31-37 2:35 4349 +3 -6 6 6.0 9/16 1:00 @HBG 6/25 6:00 @ALT L/8-4 Junker Pinto 31-38 2:46 6260 -1 -7 6 6.5 9/17 1:00 @HBG	6/23 6:00 @ALT W/7-6 Loeprich Thomas 30-37 3:26 4171 +2 -7 6 7.0 10 9/15 7:00 @HBG 6/23 6:00 @ALT W/15-1 Tavera Case Roth 31-37 2:35 4349 +3 -6 6 6.0 9/15 7:00 @HBG 6/25 6:00 @ALT L/8-4 Junker Pinto 31-38 2:46 6260 -1 -7 6 6.5 9/17 1:00 @HBG															·														
6/24 6:00 @ALT W/15-1 Tavera Case Roth 31-37 2:35 4349 +3 -6 6 6.0 9/16 1:00 @HBG 6/25 6:00 @ALT L/8-4 Junker Pinto 31-38 2:46 6260 -1 -7 6 6.5 9/17 1:00 @HBG	6/24 6:00 @ALT W/15-1 Tavera Case Roth 31-37 2:35 4349 +3 -6 6 6.0 9/16 1:00 @HBG 6/25 6:00 @ALT L/8-4 Junker Pinto 31-38 2:46 6260 -1 -7 6 6.5 9/17 1:00 @HBG							Strowd																						
6/25 6:00 @ALT L/8-4 Junker Pinto 31-38 2:46 6260 -1 -7 6 6.5 9/17 1:00 @HBG	6/25 6:00 @ALT L/8-4 Junker Pinto 31-38 2:46 6260 -1 -7 6 6.5 9/17 1:00 @HBG							Poth																						
								NUU																						
	# - Innings Played Uther Than 9 PPD - Postponed CLD - Canceled * - Game Completed Early ! - Walk-Off Win ^ - Walk-Off Loss																													