
A

(O)



BOWIE BAYSOX (18-30) VS. HARRISBURG SENATORS (25-24)

RHP GARRET STALLINGS (2-2, 4.42 ERA) VS. RHP MICHAEL CUEVAS (2-1, 4.65 ERA)

JUNE 4, 2023 • 1:05 P.M. • PRINCE GEORGE'S STADIUM • BOWIE, MD GAME #49 • HOME GAME #29 • WNAV 1430AM • BAYSOX.COM/LISTEN • BALLY LIVE • MILB.TV

STANDINGS

Sou	THWEST					Splits	
Rk	W-L						
1	ERI	28-22	-	W1	.560	Home	10-18
2	ALT	26-22	1.0	W4	.542	Road	8-12
3	HBG	25-24	2.5	W1	.510	Vs. LH SP	4-9
4	AKR	24-25	3.5	W2	.490	Vs. RH SP	14-21
5	RIC	22-27	5.5	L1	.449	L10	5-5
6	BOW	18-30	9.0	L1	.375	Extras	1-3
Nor	THEAST					One Run	7-9
DL	Tur	14/1		041	0/	vs. W Rec	9-19
Rk		W-L	GB	Stk	%	Day	5-6
1		32-18	-	W1	.640	Night	13-24
2	SOM	28-21	3.5	L1	.571		
3	NH	26-23	5.5	W2	.531		
4	BNG	23-26	8.5	L4	.469		
5	HFD	23-26	8.5	L2	.469		
6	REA	19-30	12.5	L2	.388		

QUICK COMP. LEAGUE BATTING LEADERS BOW HBG Stats Stat Rk Player G 48 49 AVG Prieto .346 AVG .241 .232 OPS 4 Kjerstad .942 .711 OPS .695 HR 3 Kierstad 11 R 194 Prieto 214 H 1 62 Kjerstad Mayo HR 42 37 54 2B 85 65 2B 1 17 3B 9 6 LEAGUE PITCHING LEADERS SO 415 452 Player 169 Stat Rk BB 243 SB 63 29 ERA 1 Armbruester 1.62 ERA 4 McDermott 2.68 LOB 329 381 ERA 4.04 4.30 WHIP 4 Armbruester 1.06 WHIP 1.34 1.42 WHIP 5 Stallings 1.11 IP 418.1 416.2 L Povich 5 4 4 McDermott ĸ 455 400 3 Armbruester 50.0 BB 206 206 K 1 K/BB 1.94 Povich 2.21 64 McDermott HR 55 43 BB 3 31 19 sv 10 HR 4 Roth 27 Opp 14

HEAD-TO-HEAD RESULTS

Date	Time	Орр	Final	H2H Rec
5/9	6:30PM	@ HBG	L / 5-1	0-1
5/10	6:05PM	@ HBG	L/3-2	0-2
5/11	11:00AM	@ HBG	W / 11-2	1-2
5/12	7:00PM	@ HBG	L/3-2	1-3
5/13	6:00PM	@ HBG	L/3-2	1-4
5/14	1:00PM	@ HBG	L / 8-0	1-5
5/30	6:35PM	HBG	W / 3-2	2-5
5/31	6:35PM	HBG	L / 3-1	2-6
6/1	6:35PM	HBG	L/6-5	2-7
6/2	7:05PM	HBG	W / 3-2	3-7
6/3	6:35PM	HBG	L/13-4	3-8
6/4	1:05PM	HBG		
7/18	6:35PM	HBG		
7/19	6:35PM	HBG		
7/20	6:35PM	HBG		
7/21	7:05PM	HBG		
7/22	6:35PM	HBG		
7/23	1:05PM	HBG		
9/12	6:30PM	@ HBG		
9/13	6:30PM	@ HBG		
9/14	6:30PM	@ HBG		
9/15	7:00PM	@ HBG		
9/16	1:00PM	@ HBG		
9/17	1:00PM	@ HBG		

UPCOMING SCHEDULE AND PROBABLE STARTERS

6/6	@ ERI	6:05 PM	TBA vs. TBA TBA vs. TBA TBA vs. TBA
6/7	@ ERI	6:05 PM	TBA vs. TBA
6/8	@ ERI	6:05 PM	TBA vs. TBA

LAST GAME

The Baysox fell to the Senators by a 13-4 final on Saturday night. Left-handed starter Cade Povich allowed six run, five of which were earned. through just over three innings. The damage included three runs in the top of the first, as JT Arruda launched a two-run home run just two batters into the game, before Blake Rutherford came home to score on an error. Harrisburg would manage an additional pair of two-run homers, as Jack Dunn hit one over the wall in the fourth against Povich, before Rutherford did the same in the fifth against right-hander Conner Loeprich, Rutherford's home run was part of a four-run fifth inning for the Senators, who would tack on three more in the ninth against right-hander Xavier Moore, with Arruda adding his third RBI of the night on a bases loaded walk. Offensively, the Baysox had some early success against left-handed starter Alex Troop, with a Donta' Williams RBI single in the second and a Cesar Prieto RBI double in the third, but ultimately, the bats grew silent after a first-career Baysox home run for Tim Susnara on a solo shot in the fifth. Troop was able to go six innings and pick up the win for Harrisburg, while Odalvi Javier went the back three frames and picked up the save.

TODAY'S OPPONENT

The Senators enter tonight with a record of 25-24 - good for third place in the Southwest division and two-and-a-half games out of first. The Double-A affiliate of the Washington Nationals, Harrisburg split a six-game series in Reading last week, losing each of the last three contests. The Senators won five of six in Harrisburg against the Baysox back in the second week of May. After six home runs this week, Harrisburg has the second-fewest home runs (37) and third-fewest road home runs (20) hit in the Eastern League, while the Bowie staff has allowed the most home runs at home (41) in the league. The Senators' roster is highlighted by the Nationals' top two prospects, according to MLB Pipeline - James Wood (No. 1 WSH/No. 7 overall) and Robert Hassell III (No. 2 WSH/No. 44 overall) patrolling the outfield. RHPs Jackson Rutledge (No. 11 WSH) and Gerrardo Carrillo (No. 27 WSH) alongside LHP Mitchell Parker (No. 23 WSH) feature on the Harrisburg pitching staff.

TODAY'S OPPOSING STARTER

Right-hander Michael Cuevas gets the ball for Harrisburg for this afternoon's finale. It's the second start for Cuevas this week against Bowie, and the third time he's faced the Baysox this season. Cuevas fired five frames in a losing effort on Tuesday, as he allowed three runs (two earned) on six hits. On the season, Cuevas has allowed 4 ER to the Baysox in 10 IP, good for a 3.60 ERA. Still 21 years old, Cuevas was a 23rd round pick of the Nationals back in 2019 out of Brennan High School in San Antonio, Texas. Baysox hitters have plenty of familiarity with Cuevas, who will be making his 15th appearance against an Orioles' affiliate in his career this afternoon

DOUBLE THE MAYO!

Coby Mayo has been a balanced mix of power, patience, and run production at the plate for the Baysox. Mayo leads the Double-A level with 17 doubles and is second with 25 extra-base hits. The No. 8 Orioles prospect, per MLB Pipeline, already has three doubles in this series and five in his last seven games. Mayo also leads the Baysox with 24 RBI on the season. In addition to his power and production, Mayo paces the Baysox with a .397 on-base percentage and 28 walks.

SLIPPING UP

After committing six errors in the past two games, the Baysox continue to lead Double-A with 53 errors this season. Last year, Bowie had a lauded infield defense, and committed only 100 errors in a full 138-game season, and an average number in the Eastern League. At this point in the season, Bowie is on pace for 152 total errors in 2023.

STALLING THE SENS

Right-hander Garrett Stallings has had remarkable success when facing the Senators in his career. Stallings has tossed 10 shutout innings against Harrisburg through his two appearances this season, including grabbing the win on Tuesday night with five scoreless innings of relief, where he retired 15 of 16 batters faced. Stallings owns a career 2.96 ERA (8 ER in 24.1 IP) in his career against the Senators. Stallings has logged three outings of at least five shutout innings against Harrisburg in his career, including six hitless frames back on 5/8/22. As a starter this season, the right-hander also sports a 1.44 ERA - the second lowest in all of Double-A (min. 25 IP).

DONTA' DAZZLES

OF Donta' Williams has hits in five straight, and seven of his past eight games for the first time in his Double-A career. After a 4-for-51 stretch (.078) in the beginning of May, Williams is 10 for his last 22 (.454) with a pair of home runs and four doubles. Williams has also shown improved plate discipline, with seven walks in his last eight games, helping his on-base percentage jump 66 points during the stretch

TODAY'S STARTING PITCHER

GAME LOGS *Relief Appearance Game 4/11 v AKR 4/16 v AKR 4/23 @ ALT 4/29 v RIC* 5/6 v ERI* 5/12 @ HBG 5/18 v ALT* 5/24 @ AKB IP Pit/Stk 69/47 72/47 82/50 70/38 34/21 74/44 91/58 71/48 59/40 ERA 4.50 Res Н R ER BB K HR WP Dec BF 16 4.0 6.0 5.0 3.0 0.2 5.0 5.0 5.0 5.0 2 0 2 5 6 0 4 0000 2 ō Ő 3 0 19 19 17 9 18 23 21 16 1.80 2.40 4.50 7.23 5.70 5.97 5.08 4.42 ĩ 2 2 0 1 Ĺ L 6 7 5 1 1 6 0 4 Ē 26 587 0 0 L 0 W W 5/24 @ AKR 5/30 v HBG* 5 0 0 7 4 0 0 1 Õ 0

CAREER STATISTICS

Yr	Tm	G/S	W-L	Sv/O	ERA	IP	Н	R	ER	Κ	BB	HR	WHIP
2021	TOTAL	23/19	10-6	0/1	4.67	106.0	111	59	55	96	20	19	1.24
2021	ABD	17/16	8-3	0/0	4.39	80.0	84	42	39	74	12	13	1.20
2021	BOW	6/3	2-3	0/1	5.54	26.0	27	17	16	22	8	6	1.35
2022	BOW	26/22	6-10	0/0	6.28	119.0	140	90	83	124	29	27	1.42
2023	BOW	9/5	2-2	0/0	4.42	38.2	36	19	19	37	7	6	1.11
	CAREER	58/46	18-18	0/1	5.36	263.2	287	168	157	257	56	52	1.30

CAREER VS. THIS ORGANIZATION

Date	Gm	W-L	IP	Н	R	ER	K	BB	HR	
5/5/2021	ABD @ WIL	W	5.0	6	1	1	4	0	0	
5/22/2021	ABD vs. WIL		5.0	6	3	3	3	0	2	
9/10/2021	BOW @ HBG*	W	4.0	4	3	3	6	1	1	
5/8/2022	BOW vs. HBG	W	6.0	0	0	0	5	2	0	
6/8/2022	BOW vs. HBG	L	2.2	6	6	6	5	2	1	C
8/4/2022	BOW @ HBG	W	5.2	9	2	2	6	1	0	
5/12/2023	BOW @ HBG		5.0	2	0	0	5	1	0	
5/30/2023	BOW vs. HBG*	W	5.0	1	0	0	4	0	0	

CAREER VS. THIS TEAM

Player	Н	AB	2B	3B	HR	RBI	K	BB	GIDP	
J.T. Arruda	0	3	0	0	0	0	1	0	0	•
Donovan Casey	0	2	0	0	0	0	1	0	0	
Jackson Cluff	1	5	0	0	0	0	2	1	0	
Jack Dunn	2	6	0	0	0	0	3	0	0	
Terone Harris III	2	5	0	0	0	0	1	0	0	
Robert Hassell III	1	3	0	0	0	0	2	0	0	•
Brady Lindsly	2	4	0	0	0	0	2	0	0	
Blake Rutherford	0	2	0	0	0	0	0	0	0	•
Jose Sanchez	0	4	0	0	0	0	1	0	0	
Frankie Tostado	0	4	0	0	0	0	1	0	0	
Leonel Valera	1	4	1	0	0	0	1	0	0	•
James Wood	0	2	0	0	0	0	0	0	0	

SPLIT STATISTICS

															NOTE
Split	GP/S	Rec	ERA	IP	Κ	BB	HR	WHIP	Split	BAA	WHIP	Κ	BB	HR	
Home Games	6/2	1-2	6.46	23.2	21	3	4	1.23	Scoring Position	.320	1.50	7	3	1	4/11
Away Games	3/3	1-0	1.20	15.0	16	4	2	0.93	Bases Loaded	.000	0.00	0	0	0	
Day Games	2/2	0-0	1.64	11.0	7	2	2	0.64		.205	0.80	6	0	0	
Night Games	7/3	2-2	5.53	27.2	30	5	4	1.30	vs Right	.257	1.25	21	4	5	
April	4/3	0-1	4.50	18.0	12	4	4	1.06	vs Left	.225	1.02	16	3	1	4/16
May	5/2	2-1	4.35	20.2	25	3	2	1.16							.,
Starter	5/5	1-0	1.44	25.0	23	4	3	0.80							

STATISTICS BY INNING²

Split	1	2	3	4	5	6	7	8	9	- 4
R / ER	1/1	0/0	13 / 13	1/1	1/1	3/3	0/0	0/0	0/0	_
ERA	1.80	0.00	17.55	1.50	1.29	9.00	0.00	0.00	0.00	
WHIP	0.40	0.80	3.15	0.67	1.00	1.33	0.00	0.50	0.00	
HR	1	0	4	0	0	1	0	0	0	5

ADVANCED STATISTICS (PER FANGRAPHS)

BABIP	GB/FB	HR/FB	LD%	Pull%	Cent%	Oppo%	SwStr%	Pitches/IP	
.328	1.15	0.22	26.3%	41.8%	28.3%	29.9%	12.3%	16.6	5

	SEASON	і Ніднз		CAREER	Ніднз		
Stat	Stat	Game	Dec/Res	Stat	Game	Dec/Res	
IP	6.0	4/16 v AKR	ND / L	7.0	9/16/22 @ AKR	W/W	- !
Н	7	5/6 v ERI	L/L	11	6/26/22 @ ERI	L/L	1
R	6	5/6 v ERI	L/L	10	6/26/22 @ ERI	L/L	
ER	6	5/6 v ERI	L/L	10	6/26/22 @ ERI	L/L	
HR	2	4/23 @ ALT	ND / L	3	6/26/22 @ ERI	L/L	
K	8	5/18 v ALT	ND / L	10	7/2/22 v RIC	ND / L	
BB	2	4/29 v RIC	L/L	4	8/21/22 v SOM	L/L	
Pitches	91	5/18 v ALT	ND / L	98	9/16/22 @ AKR	W/W	LН
Strikes	58	5/18 v ALT	ND / L	66	9/16/22 @ AKR	W / W	

ACTIVE ROTATION

Pitcher	W	L	ERA	WHIP	G	GS	IP	ER	R	Κ	BB	HR	BAA	GIDP	HBP	WP	PO
Justin Armbruester	3	1	1.62	1.06	10	10	50.0	9	13	38	16	4	.203	5	2	2	1
Chayce McDermott	3	4	2.68	1.21	10	8	43.2	13	14	53	31	5	.148	4	0	2	1
Cade Povich	4	5	5.23	1.42	10	10	43.0	25	27	64	19	4	.253	2	2	1	2
Houston Roth	0	2	5.88	1.43	9	4	33.2	22	22	35	18	9	.244	3	2	2	0
Peter Van Loon	0	2	5.71	1.79	7	4	17.1	11	11	23	13	2	.277	1	0	0	0

QUALIFIED PITCHING LEADERS

Player	W	Player	L	Player	SV	Player	ERA	Player	IP	Starters	-	Relievers
Cade Povich	4	Cade Povich	5	Wandisson Charles	2	Justin Armbruester	1.62	Justin Armbruester	50.0	12-17	W-L	6-13
Justin Armbruester	3	Chayce McDermott	4	Connor Gillispie	2	Chayce McDermott	2.68	Chayce McDermott	43.2	3.45	ÉRA	4.81
Chayce McDermott	3	Carlos Tavera	3	Nolan Hoffman	2	Garrett Stallings	4.42	Cade Povich	43.0	208.2	I IP	209.2
Connor Gillispie	2	Houston Roth	2	Jensen Elliott	1	Cade Povich	5.23	Garrett Stallings	38.2	224 92	BB	231
Garrett Stallings	2	Garrett Stallings	2	Chayce McDermott	1			Connor Gillispie	36.2	24	HR	31
Player	WHIP	Player	K	Player	BB	Player	HR	Player	Н	.208	BAA	.243
Justin Armbruester	1.06	Cade Povich	64	Chayce McDermott	31	Houston Roth	9	Cade Povich	42	1.19	WHIP	1.48
Garrett Stallings	1.11	Chayce McDermott	53	Čade Povich	19	Garrett Stallings	6	Justin Armbruester	37	620	Strk%	620
Chayce McDermott	1.21	Justin Armbruester	38	Houston Roth	18	Carlos Tavera	6	Garrett Stallings	36	.620 0.80	GO/AO	.620
Čade Povich	1.42	Garrett Stallings	37	Carlos Tavera	18	Chayce McDermott	5	Connor Gillispie	31	2.43	K/BB	2.03
		Carlos Tavera	36	Justin Armbruester	16	Justin Armbruester	4	Houston Roth	30	6.77	H/9	8.46

STATISTICS WITH BOWIE ONLY

GARRETT STALLINGS

R/R | 6'2" | 200 LBS | 8/8/1997 TRADE - 2020 (LAA)



-

- Set a franchise record in 2022 for most home runs allowed 1 (27) Currently tied for third-most home runs allowed in Baysox history (38)
- Record the fifth-most strikeouts and the second-most starts in 2 the Orioles' system in 2022, all while throwing the second-most innings and giving up the most hits.
- Was a part of the 11th no-hitter in Baysox history on 5/8 against 3 Harrisburg, alongside Morgan McSweeney – pitched six of the seven innings in what was the front end of a doubleheader, allowing just two walks.

-

-

1.35 1.42 1.11														
1.30	Active Sco	ORELESS STR	4 SEAM SLIDER C EAK^	HANGEUP CUR		ss Stri	AK^							
HR 0 2 1	13.0	5/18-	6H, 2BB, 16K	7.0	4/11	-4/16	2H, 0E	3B, 4K						
0	CAREER NO	DTES												
0		-	highest batting avera	ge and slugging	percenta	ge amon	gst Bayso	x arms						
0	• Shifte 6/26. in 5 a	t least 30 innin d to the bullper Proceed to win ppearances (1		ion after allowing Pitcher of the M	g 43 runs Ionth in J	in 17 inn July, pitch	ings from ing to a 1	5/27- .46 ERA						
GIDP 0		nond on 7/2. right-handed hi	tters to a .236 average	e, as opposed to	a .345 a	verage fo	or right-ha	nders.						
0	Held	opponents to a	.176 average in 19 in	nings as a relieve	er.	•	•							
0			in High-A Aberdeen w	rith a 4.39 ERA ir	n 80 innir	ngs befor	e being pr	omoted						
0		wie on 8/17. d to the Orioles	es in December of 2020 in the Jose Iglesias deal alongside fellow Orioles											
0		and Jean Pinto		, in the boose igit	0140 4041	alongola		110100						
0			earance for the Angels	organization af	ter being	drafted b	y them in	the fifth						
0		of the 2020 dr	aft. e Elias had targeted \$	Stallings in the 20	020 draft	butwast	akon oarl	ior by						
0	the Ar		e Lilas nau targeteu t	stannigs in the 20	20 uran	but was	laken ean	lei by						
Ū														
	 Threw two complete game shutouts in his junior season at Tennessee. He earned two SEC Pitcher of the Week awards, and was also named to the 2019 SEC All-Defensive team Notes by Outling^ 													
BBHR														
BBHR 3 1	4/11		ree of the first sev		'		0							
0 0 0 0			the first two batter		nning. L	ater allo	wed a tr	iple,						
145	4/40		play at home prev		-	44		L L 4-						
5 5 1	4/16		double play, faced and neither reach			5 14 bati	ers. Bot	n nits						
	4/23	0	hits allowed were			ono to t	ha saca	nd						
	4/23	batter of the		nome runs, in	ciuulity		ne seco	lu						
	4/29		ter Van Loon in se	cond dame of	a DH. A	fter retir	ina the f	irst						
9			up four-straight hit				0							
0.00		Allowed first	three batters to re	ach in the follo	wing in	ning as	well.							
0.00	5/6	Relieved Va	n Loon again, allov	ved seven hits	to the f	irst eigh	t batters	he						
		saw, includir	ng another home ru	ın.										
	5/12		irst seven batters,	and only allow	ed one	hit throu	ugh four							
ches/IP		innings.												
16.6	5/18		n Loon. Allowed for	ur runs in first	two inni	ngs, bu	t none in	i final						
	E/04		striking out five.	ed but a be		mintal		hina						
	5/24		base hits in the thi	iu, put a base	unning	mistake	saved I	nim						
/Res /W	5/30	from allowin	g a run. n Loon. Only allow	ed one basoru	nner o	two-out	sinale ir	n hie						
/ L	5/50	second innir	,		inici, a	.wo-out	single ll	1113						
/ L / L			.a.											
/ L	RELIEVER A	MISCELLANEO	ous^											
)/L /L	-		1st Batter Faced/Ret	ired (UD/K/PD)	Sv SVC) Sv%	IR IRS	%						
/ W / W	Tylei	tcher Burch	12/8 (1 / 12/8)		0 0		4 2	50%						
/ VV	Wandiss	on Charles	8/7 (0/5	/ 1)	2 2	100%	6 0	0%						
	Conno	en Elliott r Gillispie	8/6 (0 / 2 10/7 (0 / 2	(∠) 2/2)	1 1 2 2	100% 100%	5 0 3 2	0% 67%						
P PO	Nolan	Hoffman	11/6 (0/3 11/8 (0/3	3 / 0)	2 2 2 2 0 2	100% 0%	6 3 7 3	50% 43%						
1	Easto	· Loeprich n Lucas	10/7 (1/2	2 / 1)	0 0	0%	7 0	0%						
1	Xavie	r Moore Stallings	10/5 (0/4	1/2)	0 0		5 4 0 0	80%						
0	Kade	Stallings	9/8 (0 / 2 11/6 (2 / 1	/ 0) I / 2)	0 0 0		7 3	43%						
0	Carlos	s Tavera	9/7 (0/5		0 0		0 0							

SPLITS

PITCHING INFORMATION

TYLER BURCH

	La	st Five G			Splits (V	Vith BOV	V)				
Date	Dec	IP(Pit)	R/ER	` H/HF	κ΄ Κ/	BB IR	/S	Split	' BAÀ	HR	K/BB
5-16 v ALT	ND	1.2(30)	0/0	2/0	0.			Home		3	1.3
5-21 v ALT	Н	0.1(11)	0/0	0/0	1.		/0	Away		0	3
5-28 @ AKR	ND	0.2(5)	0/0	2/0	0.	0 2/	2	VLHP	.318	3	1.3
6-1 v HBG	ND*	1.0(21)	0/0	1/0	1.	0 0/	/0	VRHF	.160	0	1.7
6-3 v HBG	ND	2.0(36)	0/0	0/0	2	1 0/	/0	RISP	.118	0	3.5
					Career 8						
Yr	W-L	Sv/O/H	ERA	GP/S/			BB	R/ER			HBP/WP
2019	4-1	1/1/1	1.51	12/4/			1/6	8/6	29/2	0.98	1/1
2021	5-3	7/9/7	4.12	35/0/2				26/20		1.17	2/6
2022	0-5	2/4/1	5.40	33/0/1				33/27			3/4
2023	0-1	0/0/2	2.57	12/0/-	4 14	.0 13	8/8	4/4	11/3	1.36	1/0
Career	9-10	10/14/11	3.71	92/4/4	1 13	8.1 156	6/45	71/57	122/23	3 1.21	7/11
					High	S					
	IP	н		R	ER	HR		K	BB	Pit	Stk
Season	2.0(2		<) :	2(2x)	2(2x)	2(1x)		1x)	2(1x)	38(1x)	24(1x)
Jeason	6-3			4-25	4-25	4-25		-29	5-5	5-5	5-5
Career	5.0(1			4(2x)	4(1x)	2(2x)		2x)	2(7x)	65(1x)	43(1x)
Career	8-24-			5-2-22	6-2-22	4-25-23	8-2	9-19	5-5-23	7-31-19	7-31-19
		Scorele								Stats	
Active						BB, 9K			GB/FB	LD%	HR/FB
Longest	11.	0	4/20-		7H, 7	BB, 9K	9.	4%	1.3	32.4%	0.3
					Quick I	Hit:					

R/R | 6'2" | 190 LBS | 9/2/1997

R/R 6'4 250 LBS 0/7/1006

D -D | -/-/// -0- (DC | -----

TRADE - 2021 (PHI)

Quick Hit: Opponents hit. 388 against him with RISP in 2022. Finished final two months of the season with a 2.75 ERA in 16.11P but missed the last series of the 2022 season due to injury. Walked off in his first series against the Phillies' organization after being traded - Allowed a one-out two-RBI single in the 11th inning on 513, and a leadoff solo home run by Logan O'Hoope in the seventh inning on 5/15 @ Reading, // In 2021, appeared for four different Minor League teams between two organizations. He made nine appearances with Neoretaences with Aberdeen, eight appearances with Jersey Shore, (High-A, PHI) and 15 appearances with Clearwater (Low-A, PHI) // Traded to Baltimore on July 30, 2021, in exchange for SS Freddy Galvis, // In 2019, was the final pitcher for a combined no-hitter with the GCL Phillies West, throwing a perfect ninth inning to complete the 5-0 win against the GCL Phillies East, his own tearmmates. // Initially signed by the Phillies as a Non-Drafted Free Agent in 2019 out of Lewis-Clark State College in his home state of Idaho.

WAND	DIS.	SON	Ch	IAR	<u>L</u> E	S			~	/ 104		B FA - 2022
	La	st Five G	ames ((^GS / '	GF)					Splits (V	Vith BO	
Date	Dec	IP(Pit)	R/ER			K/BE	B IR/	S	Split	BAÀ	HR	΄ Κ/BB
5-10 @ HBG	ND*	1.0(17)	0/0	1/0		3/1	0/0		Home	.118	0	3.5
5-13 @ HBG	L*	1.2(16)	1/0	0/0		2/0	0/0		Away		0	2.5
5-16 v ALT	W*	1.1(22)	0/0	1/0		1/0	2/0		vLHÞ	.083	0	2.3
5-21 v ALT	Sv*	1.0(11)	0/0	0/0		1/0	0/0		VRHP	.167	0	5
5-27 @ AKR	Sv*	0.2(10)	1/1	1/0)	0/1	0/0	0	RISP	.000	0	00
					Care	er Sta	ats					
Yr	W-L	Sv/O/H	ERA	GP/S	5/F	IP	K/B	BB	R/ER	H/HR	WHIP	HBP/WP
2015	1-5	0/0/0	4.12	12/12	2/0	39.1		38	23/18	31/0	1.75	3/11
2016	5-1	2/4/1 7.12 14/0		/3	36.2	48/3	33	31/29	39/0	1.96	1/19	
2017	2-0	5/6/0	3.43 15/0		/9	21.0	29/*	18	10/8	15/1	1.57	1/8
2018	0-0	0/1/2	4.91	12/1			19/*	19	7/6	6/1	2.27	1/4
2019	4-0	2/4/5	2.89	40/0	/9	62.1	93/4	43	28/20	35/3	1.25	4/15
2022	2-0	0/1/4	11.43	30/0/	10	37.0	34/3	38	51/47	57/6	2.57	1/5
2023	1-1	3/3/0	1.08	8/0/	7	8.1	12/	4	2/1	4/0	0.96	0/1
Career	15-7	12/19/12	5.38	131/13	3/44	215.2	2 272/	193	152/12	9 187/11	1.76	11/63
					Н	ighs						
	IP			R	EF	रॅ	HR		K	BB	Pit	Stk
Season	1.2(1		<) ^	1(2x)	1(1	x)	0(8x)	3	(2x)	1(4x)	22(1x)	15(1x)
Season	5-1			5-27	5-2	7	5-27		-10	5-27	5-16	5-16
Coroor	5.0(3			6(1x)	6(1		1(11x)	6	(4x)	6(1x)	50(1x)	31(1x)
Career	7-22-	15 6-23-	·16 4-	21-22	4-21·	-22 E	3-26-22	8-2	28-16 7	′-1¥-16	5-9-19	6-23-16
		Scorele	ss Stre	eaks						Adv. S	Stats	
Active										GB/FB	LD%	HR/FB
Longest	4.2	2 4	/26-5/	13	2H	I, 3BE	3, 8K	17	7.0%	1.8	21.4%	0.0

 Arsenal:
 4 Seam
 Splitter
 Sinker
 Slider

 Signed by the Orioles as an MiLB free agent on 12/19/22 after electing free agency from the Oakland Athletics organization on 11/10/22. If Highest ERA in the As system with at least 30 inings last season. Opposing average was also second highest in the As organization (min. 30 IP). Allowed a. 403 average with runners in scoring position last season. Walked 18.8% of batters faced. // Had not pitched in MILB in previous two seasons due to injury (2021) and the COVID cancelled season (2020). Threw 2.1 innings combined in the Dominican Winter League across those two seasons for Toros del Este. // Split time eveny ju 2019 between Advanced-A Stockton and Single-A Beloit. before being called up to Double-A Midland on 7/27/19, allowing just three eared runs in 14.1 innings. // Pitched 11 innings in Single-A Beloit in 2018 after being promoted on 6/21 and suffering an IL stint on 8/4 for the remainder of the 2018 season. If gined by the As as an intermational free agent on 4/24/15, pitching his first professional season in the Dominican Summer League. Worked primarily as a starter in the DSL before transitioning to a relief role beginning in 2016.

CONN	OR	GIL	LIS	PIE								11/10/1997 2019 (VCU)
	La	st Five G	ames	(^GS /	*GF)					Splits (With BO	N)
Date	Dec	IP(Pit)	R/ER	` H/H	R K	BΒ	IR/S	5	Spli			K/BB
5-11 @ HBG	Sv*	3.2(67)	0/0	4/0) 3	3/2	3/2		Hom	e .250	2	2.2
5-17 v ALT	ND	3.0(63)	6/3	6/0		2/2	0/0		Awa			1.7
5-23 @ AKR	Sv*	4.0(56)	0/0	2/0		3/1	0/0		vLHI			3
5-28 @ AKR	ND*	3.0(41)	0/0	2/0		2/1	0/0		vRH			1.4
6-2 v HBG	ND	4.0(57)	0/0	2/0		/2	0/0		RISI	.222	1	8
					Career							
Yr	W-L	Sv/O/H	ERA	GP/S		P	K/BI		R/EF			HBP/WP
2019	0-0	4/5/0	1.77	14/0/		0.1	21/5		4/4			1/0
2021	4-8	2/3/1	4.97	21/1:	12/2 79.2		78/2		46/4			2/4
2022	8-5	0/1/0	3.79	25/14		7.1	113/4		47/4			8/6
2023	2-1	2/2/0	2.21	10/2		6.2	32/1		13/9			3/0
Career	14-14	8/11/1	3.77	70/28	/22 23	84.0	244/9	97	110/9	8 186/3	6 1.21	14/10
					High	IS						
	IP	Н		R	ER		HR		K	BB	Pit	Stk
Season	4.0(6			6(1x)	4(1x)		(2x)		(1x)	2(6x)	67(1x)	42(1x)
Season	6-2			5-17	4-26		-26		5-2	6-2	5-11	5-17
Career	6.0(5			7(2x)	7(1x)		(2x)		(2x)	6(1x)	91(1x)	58(1x)
Oarcor	7-4-2			20-21	6-20-21	6-2	29-22	5-1	9-22	5-31-22	7-4-22	6-29-22
		Scorele								Adv.		
Active	11.0				I, 4BB, 1				Str%	GB/FB	LD%	HR/FB
Longest	11.0) 5/2	3-	61	I, 4BB, 1	2K		10	.3%	1.1	18.8%	0.1
	Quick Hit:											

Sixth-most strikeouts and innings across the Orioles' system in 2022, along with the third-most wins. Held opponents to a .183 average with runners in scoring position. // Threw four, one-hit, shutout innings and picked up a save for Aberdeen in the South Atlantic League pitvision Series vs Brocklyn. // Named South Atlantic League pitcher of the Week on May 15, after twirling six shutout innings with eight strikeouts against Hudson Valley. Part of a month where he pitched to a 1.64 ERA and held opponents to a .116 everage. // Spent all three seasons in Aberdeen, but due to the reclassification of minor league baseball, advanced to High-A from Single-A short season in between 2019 and 2021. // Spent three seasons starting games for VCU. Was first-learn all-conference as a senior, posting a 2.50 ERA through 20 starts and 86.1 innings. His 118 strikeouts in 2019 are fourth-most in program history.

NOLAN HOFFMAN

R/R | 6'4" | 190 LBS | 8/9/1997 MILB RULE 5 DRAFT - 1ST ROUND 2021 (SEA)

, , , , , , , , , , , , , , , , , , , ,												
	La	st Five G	ames	^GS / *					Splits (With BO	V)	
Date	Dec	IP(Pit)	R/ER	h/HF	RΊΚ	/BB	IR/	S	Spli	t BAÀ	. HR	K/BB
5-7 v ERI	Н	1.0(30)	2/2	2/0		1/1	0/0		Hom	e .219	1	4.5
5-14 @ HBG	ND	1.0(31)	1/1	3/0	2	2/1	0/0		Awa	y .450	0	4
5-19 v ALT	ND	2.0(25)	0/0	0/0	Ę	5/0	0/0		VLHI	Р		7
5-27 @ AKR	Н	0.2(8)	0/0	0/0		1/0	1/0)	vRH	P .259		3
5-31 v HBG	ND	1.1(29)	0/0	1/0	(D/1	0/0)	RISE	.435	1	4
					Career							
Yr	W-L	Sv/O/H	ERA	GP/S		IP	K/B	В	R/EF	R H/HF	R WHIP	HBP/WP
2018	2-3	4/5/3	2.16	21/0/		5.0	23/		10/6	3 20/0	1.12	4/5
2019	0-1	4/4/0	1.08	9/0/7	7 8	3.1	7/4		2/1		0.96	0/0
2021	1-2	6/7/2	3.53	37/2/2	25 5	1.0	55/1	4	21/2	0 40/2	1.06	2/2
2022	2-2	0/2/1	3.62	20/0/	62	7.1	25/	9	15/1	1 28/1	1.35	3/1
2023	0-1	2/2/2	5.68	11/0/		2.2	13/	3	9/8	16/1		1/2
Career	5-9	16/20/8	3.33	98/2/5	98/2/54 124.1 123/			38	57/4	6 108/4	1.17	10/10
					High	าร						
	IP			R	ER		IR		K	BB	Pit	Stk
Season	2.0(2	2x) 4(1	x) (3(1x)	3(1x)	1(1x)	5(1x)	1(3x)	31(1x)	20(1x)
Season	5-1			4-21	4-21	4	-16		-19	5-31	5-14	5-14
Career	3.0(1			6(1x)	5(1x)		4x)		2x)	2(7x)	41(1x)	29(1x)
Caleer	9-15-			-7-22	9-8-21	4-1	<u>6-23</u>	5-1	9-23	9-16-22	8-17-21	8-17-21
Scoreless Streaks											Stats	
Active	4.0		5/19-			1BB, 6			Str%	GB/FB	LD%	HR/FB
Longest	4.0)	5/19-		1H, 1	1BB, 6	δK –	10	.4%	1.7	29.4%	0.1
Arsena	al:	4 S	eam/8	8-90	Chan	ge/86	-88	5	Slider/	75-77	Cutte	r/83-85

Assisted in the fifth nine-inning no-hitter in team history on 5/19. Fired a perfect 6th and 7th innings, while striking out five batters. // Has missed 191 games between two seasons of injury. // Pitched for Scottsdale in the 2022 Arizona Fall League. Allowed 5 EK in 12, 11P, with 17 strikecuts compared to just 2 walks. // Missed 71 games on the injured List stint that began on May 31st. Activated on 8/23, finishing the season with scotteres performances in 50 his final 6 outings, despite allowing 6 runs (4 EK) in an inning to Pichemond on 97. Did not throw more than 5 draft in December 2021. // In 2021, appeared in 13 games for High-A Eventt, and 24 games for Low-A Modesto. // His 37 appearances were the sixth-most in the Seatter lerganization, while his 25 games finished were the most in the trajection. // Intally drafted by Seatter in the Strike draft draft draft out of April and requiring Tommy John surgery. // Initially drafted by Captie in the 5th for a draft draft draft out of Texas A&M University. // Played two seasons at Hutchison Valley CC prior to transferring to Texas A&M.

CONNER LOEPRICH

R/R | 6'3" | 215 LBS | 9/13/1997

							IRADE -	2020 (P11)				
	La	ist Five G	ames	(^GS /	*GF)			1		Splits (With BO	N)
Date	Dec	IP(Pit)	R/ER	` H/H	IR ∕ ŀ	<td>IR/S</td> <td>S </td> <td>Split</td> <td></td> <td></td> <td>K/BB</td>	IR/S	S	Split			K/BB
5-9 @ HBG	ND*	2.0(33)	0/0	1/0)	2/1	0/0		Home	e .233	1	3
5-17 v ALT	ND*	2.0(32)	2/0	4/(3/0	0/0)	Away			1.6
5-20 v ALT	ND*	1.1(30)	2/1	2/*	1	3/1	0/0)	VLHĖ	.071	0	2
5-30 v HBG	ND	0.2(8)	0/0	0/0)	0/0	1/0)	VRHF			2.7
6-3 v HBG	ND	2.0(43)	4/4	3/*	1	1/0	2/0)	RISF	.200	0	2
					Career	r Stats						
Yr	W-L	Sv/O/H	ERA	GP/S	S/F	IP	K/B	В	R/EF	H/HF	WHIP	HBP/WP
2018	1-4	7/7/1	2.83	22/0		28.2	31/1		12/9			1/2
2019	5-4	1/2/6	3.94	33/8/7		96.0	95/25		51/42			5/10
2021	2-5	0/0/0	5.63	14/1	2/1	56.0	57/1	16	35/35	61/11	1.38	1/9
2022	3-1	6/6/4	4.50	32/3	/13	72.0	77/2	27	36/36	5 73/10) 1.39	0/10
2023	0-1	0/2/0	3.38	11/0		13.1	18/		10/5			2/3
Career	11-15	14/17/11	4.30	112/2	3/43 2	266.0	278/	89	144/12	27 277/3	0 1.38	9/34
					Hig	lhs						
	IP			R	ER		IR		K	BB	Pit	Stk
Season	2.0(3			4(1x)	4(1x)		2x)		2x)	2(1x)	43(1x)	30(1x)
Jeason	6-3			6-3	6-3		-3		-20	5-5	6-3	6-3
Career	6.0(3			7(1x)	7(1x)		1x)		(1x)	4(1x)	91(1x)	62(1x)
Career	8-27-			16-21	7-16-2	1 4-1	2-22		5-19	8-28-21	9-15-21	8-27-19
	eaks							Stats				
Active									Str%	GB/FB	LD%	HR/FB
Longest 4.2 4/27-5/9			2H, 3BB, 7K 10			10	.4%	0.8	22.2%	0.1		
4 Seam/	92-95	Ch	ange/8	5-87	Cu	urve/80)	5	Slider/8	30-83	Cutte	r/87-90

4 Seam/92-95 Change/85-87 Curve/80 Slider/80-83 Cutter/87-90 Led the Baysox in saves last season while ranking 5th in the Orioles' system. Also had the 4th-most strikeouts and innings in Bowie. // Second pitch thrown in his Double-A career was a solo HR. Loeprich would go on to allow a career-high three home runs to the Rumble Ponies in a 9-4 Bowie loss on 4/12. Pitched four, one-hit, shutout innings to pick up the save against Harrisburg on 67. After pitching to a 10.01 ERA in April and May, rebounded with a 1.71 ERA through the month of August. Pitched to a 0.90 ERA in 20 IP during day games, as opposed to a 5.88 ERA in 52 IP during night games. // In 2021, made 11 appearances for High-A Aberdeen, and three for FCL Orioles. // Made six appearances (four starts) with the Mesa Solar Sox in the Arizona Fall League in 2021, 2-1 / 8.38 ERA / 15 K / 18 BB / 19.1 IP // Traded to Baltimore on September 20, 2020 from Pittsburgh in exchange for cash and International bonus pool capacity. // from menicscus in his left knee kept him from making his start in 2021 until late June // Return to High-A after recovering from menicscus in his left knee kept him from making his start in 2021 until late June // Return to High-A after recovering from this torn menicscus was tough, allowed 17 earned runs over eight innings, including the houle pool before making his is traceres start. // Initially darted in the 2010 rund the 2018 draft by Pittsburgh out of Saint Mary's College of California // Only a part-time starter at Saint Mary's. made 11 starts in 38 career appearances. Piayed with 2021 NL Cy Young Award Winner Corbin Burnes during his freshman season at Saint Mary's.

EASTON LUCAS

L/L | 6'4" | 180 LBS | 9/23/1996 Trade - 2019 (MIA)

,,,,,,,,,,,,,,,,,,,,,,,,,,,,,,,,,,,,,,,												
								Spli			K/BB	
					2/1			Hom	e .176		6.5	
		0/0	1/0)	4/1	3	3/0	Awa	y .143	0	4	
ND*	2.0(26)	0/0	0/0)	3/0	C	0/0	VLHI	⁵ .174	0	3.5	
н	2.2(38)	0/0	2/0)	2/0			VRH	P .156	2	7	
ND	1.1(16)	0/0	0/0)	0/0	2	2/0	RISE	P .077	0	2.3	
				Care	er St	ats						
W-L	Sv/O/H	ERA	GP/S	S/F	IP	K	/BB	R/EF	R H/HR	WHIP	HBP/WP	
1-2	0/0/1	3.63	13/9	/0	34.2	2 4	1/9	14/1	4 29/3	1.10	2/1	
3-1	1/2/1	3.96	27/0	/8	38.2	2 50)/13	19/1	7 35/5	1.24	3/2	
3-1	1/3/5	4.76	32/0	/9	56.2	2 65	5/25	32/3	0 50/6	1.32	3/4	
1-0	0/0/2	1.69	10/0	/3	16.0) 2	1/4	3/3	9/2	0.81	0/0	
8-4	2/5/9	3.95	82/9/	20	146.	0 17	7/51	68/6	4 123/16	5 1.19	8/7	
				H	ighs							
IP			R	EF	۲	HR		K	BB	Pit	Stk	
2.2(2	x) 4(1)	x) 2	2(1x)			2(1x)	4	(2x)	1(4x)	43(1x)	28(1x)	
5-27	7 5-7	7	Ś-7	5-7	7				5-12	5-7	5-27	
4.0(1	x) 9(1)	x) 6	i(1x)	6(1)	K)	2(2x)	8	(1x)	2(12x)	55(1x)	39(1x)	
8-2-1	9 8-18-	·19 8-	18-19	8-18-	·19	5-7-23	8-	7-19	8-23-22	8-7-19	8-7-19	
	Scorele	ss Stre	aks						Adv. S	Stats		
7.1		5/12-		3H	l, 1Bl	3, 9K	Sw	/Str%	GB/FB	LD%	HR/FB	
Longest 7.1 5/12-						16	5.7%	2.0	20.0%	0.3		
Arsenal:		4 Seam/92-96		Cha	ange	83-87		Slider/	80-82	Cutte	r/89-92	
	Dec ND ND* H ND* H 1-2 3-1 3-1 3-1 1-0 8-4 IP 2.2(2 5-2) 4.0(1 8-2-1 7.1 7.1	Dec IP(Pit) ND 2.2(43) ND* 1.2(30) ND* 1.2(30) ND 4.2.0(26) H 2.2(238) ND 1.1(16) W-L Sv/O/H 1-2 0/0/1 3-1 1/2/1 3-1 1/2/1 3-1 1/2/1 3-1 1/2/1 3-1 1/2/1 8-4 2/5/9 IP H 1.2(2x) 4(1) 5-27 5-1 4.0(1x) 9(1) 8-2-19 8-18 Scorele 7.1 7.1	Dec IP(Pit) R/ER ND 2.2(43) 2/2 ND* 1.2(30) 0/0 ND* 2.0(26) 0/0 H 2.2(38) 0/0 ND 1.1(16) 0/0 W-L SV/O/H ERA 1-2 0/0/1 3.63 3-1 1/2/1 3.96 3-1 1/3/5 4.76 1-0 0/0/2 1.69 8-4 2/5/9 3.95 IP H 2.2(2x) 4(1x) 2 5-27 5-7 4.0(1x) 9(1x) 6 8-2-119 8-18-19 8 Scoreless Stre 7.1 5/12- 7.1 5/12-	$\begin{array}{cccccccccccccccccccccccccccccccccccc$	$\begin{array}{c ccccc} \text{ND} & 2.2(43) & 2/2 & 4/2 \\ \text{ND}^* & 1.2(30) & 0/0 & 1/0 \\ \text{ND}^* & 2.0/26) & 0/0 & 0/0 \\ \text{H} & 2.2(38) & 0/0 & 2/0 \\ \text{ND} & 1.1(16) & 0/0 & 0/0 \\ \hline \\ \text{W-L} & \text{Sv/O/H} & \text{ERA} & \text{GP/S/F} \\ 1-2 & 0/0/1 & 3.63 & 13/9/0 \\ 3-1 & 1/3/5 & 4.76 & 32/0/9 \\ 3-1 & 1/3/5 & 4.76 & 32/0/9 \\ 3-1 & 0/0/2 & 1.69 & 10/0/3 \\ 8-4 & 2/5/9 & 3.95 & 82/9/20 \\ \hline \\ \text{HP} & \text{H} & \text{R} & \text{EF} \\ 2.2(2x) & 4(1x) & 2(1x) & 2(1x) \\ 2.2(2x) & 4(1x) & 2(1x) & 2(1x) \\ 5-27 & 5-7 & 5-7 & 5-7 \\ 4.0(1x) & 9(1x) & 6(1x) & 6(13) \\ \text{Scoreless Streaks} \\ \hline \\ 7.1 & 5/12- & 3\text{H} \\ \hline \end{array}$	Dec IP(Pit) RER H/HR K/BI ND 2.2(3) 2/2 4/2 2/1 ND* 1.2(30) 0/0 1/0 4/1 ND* 1.2(30) 0/0 1/0 4/1 ND* 2.0(26) 0/0 0/0 3/0 H 2.2(38) 0/0 0/0 0/0 0/0 H 2.2(38) 0/0 0/0 0/0 0/0 0/0 H 2.2(38) 0/0 0/0 0/0 0/0 0/0 0/0 Start 11/16) 0/0 0/0 0/0 3/9/0 3/4.2 3-1 11/2/1 3.96 27/10/8 38.2 3-1 3-1 11/2/1 3.96 27/10/8 38.2 3-1 1-0 0/0/2 1.69 10/0/3 16.0 3.4 5-27 5-7 5-7 5-7 5-7 4.0 5/7 5-7 2.2(2x) 4(1x) 2(1x) </td <td>$\begin{array}{c c c c c c c c c c c c c c c c c c c$</td> <td>Dec IP(Pit) RER H/HR K/BB IR/S ND 2.2(3) 2/2 4/2 2/1 0/0 ND* 1.2(30) 0/0 1/0 4/1 3/0 ND* 1.2(30) 0/0 1/0 4/1 3/0 ND* 2.0(26) 0/0 0/0 3/0 0/0 H 2.2(38) 0/0 0/0 0/0 0/0 0/0 ND 1.1(16) 0/0 0/0 0/0 0/0 2/0 0/0 ND 1.1(16) 0/0 0/0 0/0 3/4.2 4/1/9 3-1 1/2/1 3.96 27/0/8 38.2 50/13 3-1 1/3/5 4.76 32/0/9 56.2 65/25 1-0 0/0/2 1.60 21/4 8/4 5-27 5-7 5 4/2(3) 9(1x) 2(1x) 2(1x) 2(1x) 4 5/27 5 5/27 5-7 5-7</td> <td>Dec IP(Pit) R/ER* H/IR K/BB IR/S Spli ND 2.2(43) 2/2 4/2 2/1 0/0 Hom ND* 1.2(30) 0/0 1/0 4/1 3/0 Awa ND* 2.0(26) 0/0 0/0 3/0 0/0 VLH H 2.2(38) 0/0 2/0 2/0 0/0 VLH H 2.2(38) 0/0 2/0 0/0 VLH ND* H 2.2(38) 0/0 2/0 0/0 VLH ND* 1.1(16) 0/0 0/0 VLH H 2.2(38) 0/0 2/0 0/0 VRH ND* 1.4/1 3/3 1.4 1.4/1 3.4 41/9 1.4/1 3-1 1.2/1 3.96 27/0/8 38.2 50/13 1.9/1 3-1 1.0/2 1.6.0 21/4 3/3 1-0 0/0/2 1.69 10/0/3 16.0 21/4 3/3 8</td> <td>Dec IP(Pit) R/ER H/HR K/BB IR/S Split BAÅ ND 2.2(43) 2/2 4/2 2/1 0/0 H/me .176 ND* 1.2(30) 0/0 1/0 4/1 3/0 Away .143 ND* 2.0(26) 0/0 0/0 3/0 0/0 vLHP .174 H 2.2(38) 0/0 2/0 2/0 RISP .077 W-L Sw/O/H ERA GP/S/F IP K/B8 R/ER H/HR 1-2 0/0/1 3.63 13/9/0 34.2 41/9 14/14 29/3 3-1 1/2/1 3.96 27/0/8 38.2 50/13 19/17 35/5 3-1 1/3/5 4.76 32/0/9 56.2 65/25 32/30 50/6 1-0 0/0/2 1.69 10/0/3 16.0 177/15 68/64 123/16 5-27 5-7 5-7 5-7</td> <td>Dec IP(Pit) R/ER H/HR K/BB IR/S Split BAÅ HR ND 2.2(43) 2/2 4/2 2/1 0/0 Home 1.76 2 ND* 1.2(30) 0/0 1/0 4/1 3/0 Away .143 0 ND* 2.0(26) 0/0 0/0 3/0 0/0 VLHP .174 0 H 2.2(38) 0/0 2/0 2/0 VLHP .174 0 H 2.2(38) 0/0 2/0 2/0 RISP .077 0 VL SW/0/H ERA GP/S/F IP K/BB R/R H/HR WHP 1-2 0/0/1 3.63 13/9/0 34.2 41/9 14/14 29/3 1.10 3-1 1/2/1 3.96 27/0/8 38.2 50/13 19/17 35/5 1.24 3-1 1/2/1 3.96 27/0/8 38.2 50/16 1.1</td>	$\begin{array}{c c c c c c c c c c c c c c c c c c c $	Dec IP(Pit) RER H/HR K/BB IR/S ND 2.2(3) 2/2 4/2 2/1 0/0 ND* 1.2(30) 0/0 1/0 4/1 3/0 ND* 1.2(30) 0/0 1/0 4/1 3/0 ND* 2.0(26) 0/0 0/0 3/0 0/0 H 2.2(38) 0/0 0/0 0/0 0/0 0/0 ND 1.1(16) 0/0 0/0 0/0 0/0 2/0 0/0 ND 1.1(16) 0/0 0/0 0/0 3/4.2 4/1/9 3-1 1/2/1 3.96 27/0/8 38.2 50/13 3-1 1/3/5 4.76 32/0/9 56.2 65/25 1-0 0/0/2 1.60 21/4 8/4 5-27 5-7 5 4/2(3) 9(1x) 2(1x) 2(1x) 2(1x) 4 5/27 5 5/27 5-7 5-7	Dec IP(Pit) R/ER* H/IR K/BB IR/S Spli ND 2.2(43) 2/2 4/2 2/1 0/0 Hom ND* 1.2(30) 0/0 1/0 4/1 3/0 Awa ND* 2.0(26) 0/0 0/0 3/0 0/0 VLH H 2.2(38) 0/0 2/0 2/0 0/0 VLH H 2.2(38) 0/0 2/0 0/0 VLH ND* H 2.2(38) 0/0 2/0 0/0 VLH ND* 1.1(16) 0/0 0/0 VLH H 2.2(38) 0/0 2/0 0/0 VRH ND* 1.4/1 3/3 1.4 1.4/1 3.4 41/9 1.4/1 3-1 1.2/1 3.96 27/0/8 38.2 50/13 1.9/1 3-1 1.0/2 1.6.0 21/4 3/3 1-0 0/0/2 1.69 10/0/3 16.0 21/4 3/3 8	Dec IP(Pit) R/ER H/HR K/BB IR/S Split BAÅ ND 2.2(43) 2/2 4/2 2/1 0/0 H/me .176 ND* 1.2(30) 0/0 1/0 4/1 3/0 Away .143 ND* 2.0(26) 0/0 0/0 3/0 0/0 vLHP .174 H 2.2(38) 0/0 2/0 2/0 RISP .077 W-L Sw/O/H ERA GP/S/F IP K/B8 R/ER H/HR 1-2 0/0/1 3.63 13/9/0 34.2 41/9 14/14 29/3 3-1 1/2/1 3.96 27/0/8 38.2 50/13 19/17 35/5 3-1 1/3/5 4.76 32/0/9 56.2 65/25 32/30 50/6 1-0 0/0/2 1.69 10/0/3 16.0 177/15 68/64 123/16 5-27 5-7 5-7 5-7	Dec IP(Pit) R/ER H/HR K/BB IR/S Split BAÅ HR ND 2.2(43) 2/2 4/2 2/1 0/0 Home 1.76 2 ND* 1.2(30) 0/0 1/0 4/1 3/0 Away .143 0 ND* 2.0(26) 0/0 0/0 3/0 0/0 VLHP .174 0 H 2.2(38) 0/0 2/0 2/0 VLHP .174 0 H 2.2(38) 0/0 2/0 2/0 RISP .077 0 VL SW/0/H ERA GP/S/F IP K/BB R/R H/HR WHP 1-2 0/0/1 3.63 13/9/0 34.2 41/9 14/14 29/3 1.10 3-1 1/2/1 3.96 27/0/8 38.2 50/13 19/17 35/5 1.24 3-1 1/2/1 3.96 27/0/8 38.2 50/16 1.1	

Arsenal: 4 Searniy32-90 Criangeros-of Sinder170-o2 Cutter1/69-92 Cutter1

PITCHING INFORMATION

XAVIER MOORE

\mathbf{v} \mathbf{A} \mathbf{v} \mathbf{i}	\mathbf{D}									1.75-54	1
XAVIE	ĸл	100	KE							TRADE -	2019 (TEX
	La	st Five G	ames	(^GS / *	GF)					Nith BO	
Date	Dec	IP(Pit)	R/ER				IR/S	Split		HR	´K/BB
5-14 @ HBG	ND*	1.0(28)	0/0	0/0	2	/3	0/0	Home		0	2.1
5-18 v ALT	ND	0.1(8)	0/0	0/0	0.	/0	0/0	Away	.273	1	1.2
5-25 @ AKR	ND*	1.0(10)	0/0	0/0	1	/0	0/0	VLHF	.174	0	2.7
5-31 v HBG	ND*	1.0(14)	0/0	0/0		/1	0/0	VRHF	.375	1	1.1
6-3 v HBG	ND*	2.0(42)	3/3	2/0	3	/2	0/0	RISF	.429	1	1
					Career S						
Yr	W-L	Sv/O/H	ERA	GP/S			K/BB	R/EF			
2017	0-0	2/2/0	3.60	12/0			17/8	8/6	15/0	1.53	2/3
2018	0-1	0/1/0	5.30	13/0	/6 18	3.2 2	21/10	12/11	20/2	1.61	1/4
2019	2-1	0/0/0	5.59	9/4/	0 19).1 1	16/11	13/12	2 18/1	1.50	1/4
2021	2-4	0/0/3	5.97	21/3	/7 37		50/25	29/25		1.38	4/5
2022	2-4	10/10/1	1.36	30/0/			58/15	11/5	18/1	1.00	2/8
2023	0-0	0/0/0	7.50	10/0	/6 12	2.0 2	21/12	10/10) 12/1	2.00	1/4
Career	6-10	12/13/4	4.58	95/7/	51 13	5.2 1	83/81	83/69) 110/12	2 1.41	11/28
					High	s					
	IP			R	ER	HR		K	BB	Pit	Stk
Season	2.0(2	2x) 5(1	x) 4	4(1x)	4(1x)	1(1x	a) 3	3(4x)	3(2x)	42(1x)	26(1x)
Season	6-3			4-18	4-18	4-18	Ś	6-3	5-14	6-3	4-11
Career	4.0(4	x) 6(1	x) !	5(3x)	5(2x)	3(1x	() T	7(1x)	5(1x)	66(1x)	39(2x)
Galeel	5-20-			20-21	7-20-21	7-20-2	Ź1 5-	14-21	7-25-21	5-26-21	5-26-21
		Scorele	ss Stre	eaks					Adv. S		
Active								wStr%	GB/FB	LD%	HR/FB
Longest	5.1		5/2-		1H, 5	BB, 7K	1	8.1%	1.0	23.8%	0.1
Arsena	al:	4 S	eam/9	3-95	Chang	e/80-83	3	Slider/8	30-83		

 Arsenal:
 4 Seam/93-95
 Change/80-83
 Slider/80-83

 ERA and BAA was lowest, and 15.82 K/9 was highest through Orioles' system. JWas a part of a combined no-hitter with Daniel Lloyd and Peter Van Loon on 6/18/2022 where he contributed a scoreless ninth inning. Did not allow an earned run in 6 of final 17 appearances (18.1 ninnings) in 2022, a flat recording two shutout innings and a save in postseason action for first-half champion High-A Aberdeen. Named SAL 2022 Postseason All-Star. // Began 2021 with Single-A Delmarva, posting a 2.89 ERA through 18.2 linnings, before promotion to Aberdeen on 6/25/2021. Allowed 19 earned runs in as many innings for the IronBirds. // Pitched to a 5.59 ERA through 19.1 innings in 2019 for the GCL Orioles. Never appeared for Twins organization but pitched in 25 games in the Texas Rangers organization across the Arizona Complex League and Single-A short season Spokane after being selected by Texas in the 16th round in the 2017 draft.

NICK F	RIC	НМ	ON		R/R			4/2/1998 gent - 2022						
	La	st Five G	ames ((^GS / '	'GF)				Splits (V	Vith BO	N)			
Date	Dec	IP(Pit)	R/ER	` H/H	R K/E			Split	BAÀ	HR	K/BB			
5-14 v HV	ND*	1.0(4)	0/0	0/0) 0/			lome	.429	0	3			
5-19 @ WS	ND	0.2(8)	0/0	0/0) 0/	1 1/	0 V	LHP	.400	0	00			
5-23 v JS	ND	0.1(8)	1/1	3/0) 0/			RHP	.500	0	1			
5-25 v JS	ND	1.2(34)	0/0	1/0) 2/	2 2/2	2 F	RISP	.333	0	1			
5-31 v HBG	ND	1.2(40)	2/2	3/0) 3/	1 1/	0							
					Career S	Stats								
Yr W-L Sv/O/H ERA GP/S/F IP K/BB R/ER H/HR WHIP HBP/WP 2019 0-0 1/2/1 2.70 5/0/1 6.2 8/1 3/2 8/1 1.35 0/0														
2019	0-0	1/2/1	2.70	5/0/				3/2	8/1	1.35	0/0			
2021	2-1	0/0/1	8.86	16/0	/2 21	.1 15/	19 3	0/21	26/4	2.11	6/10			
2022	0-1	2/2/2	3.60	19/0/	10 25	.0 26/	11 1	2/10	17/0	1.12	4/2			
2023	1-0	1/1/1	1.93	12/0	/4 14	14.0 14/6		3/3	11/0	1.21	0/0			
Career	3-2	4/5/5	4.84	52/0/	17 67	.0 63/	37 4	8/36	62/5	1.48	10/12			
					High	3								
	IP	Н		R	ER	HR	K		BB	Pit	Stk			
Concer	2.1(1	x) 3(2	x) 2	2(1x)	2(1x)	0(12x)	4(1x)	2(1x)	40(1x)	26(1x)			
Season	5-9		1 i	5 ` 31	5 ` 31	Ś-31	<u>5-9</u>	,	5-25	5-31	5-31			
Career	2.2(1	x) 4(4	x) (6(2x)	5(1x)	1(5x)	4(1x)	3(1x)	53(1x)	34(1x)			
Caleer	7-19-	21 7-29	-22 9	-3-21	8-31-21	9-15-21	5-9-2	3 8	3-6-21	9-3-21	9-3-21			
		Scorele	ss Stre	eaks					Adv. S	Stats				
Active							SwSt		GB/FB	LD%	HR/FB			
Longest							9.5%	6	3.3	11.8%	0.0			
					Quick I	Hit:								

Began 2023 season with High-A Aberdeen, where he only surrendered a single earned run in 11 appearances, while also picking up a save and a hold. // Acquired by the Orioles as a free agent on 5/25/2022 after being released by the Tigers in December. // Assigned to Single-A Delmarva on 6/6, where he allowed two earned runs in three appearances across 4.2 innings, before promotion to High-A Aberdeen on 6/21. Pitched in 16 games the remainder of the season for the IronBirds, posting a 3.54 EFA across 20.1 innings, picking up a pair of saves. Threw 2.1 scoreless innings across the postseason for Aberdeen. Only allowed two earned runs through his last 11 appearances (13.2 IP) of the season. // Pitched for Scottadale in Afrozon Fall League following the season. //Pitched exclusively for the GCL Tigers while with Detroit from 2019-2021, registering a collective 7.39 ERA. // Was originally signed as an undrafted free agent by Detroit on 7/1/2019 out of Pfeiffer University, where he had a 1.82 ERA in his final season as a junior.

KADE	ст							R/	R 6'2"	200 LBS	9/17/1997
NAVE	<u> </u>	RUV	V				1	DRAFT -	12TH RD 2	019 (WES	t Virginia)
	La	st Five G								With BO	
Date	Dec	IP(Pit)	R/ER				R/S	Spli			K/BB
5-6 v ERI	ND	2.1(42)	1/1	1/0			2/2	Hom			0.8
5-13 @ HBG	ND	2.0(30)	0/0	0/0			0/0	Awa			0.7
5-18 v ALT	ND	1.0(34)	5/5	4/1	1 0/	/1 :	3/0	VLH		2	0.6
5-25 @ AKR	ND	1.1(41)	2/2	4/1			0/0	VRH			1.2
6-2 v HBG	W*	1.0(17)	0/0	0/0			0/0	RISI	P .304	1	0.8
					Career S	Stats					
Yr	W-L	Sv/O/H	ERA	GP/S	S/F II	РK	/BB	R/EF	R H/HR	WHIP	HBP/WP
2019	2-0	3/3/1	0.00	13/1/	/11 17	'.O 1	9/7	1/0	11/0	1.06	0/3
2021	0-3	1/3/4	8.05	21/1	/4 38	.0 4	5/15	34/3	4 47/6	1.63	2/6
2022	2-1	1/1/2	1.06	13/1			4/6	6/2		0.94	1/1
2023	1-1	0/0/1	8.04	11/0	/3 15	5.2 13	3/15	20/1	4 17/3	2.04	1/1
Career	5-5	5/7/8	5.13	58/3/	25 87	.2 10	1/43	61/5	0 85/11	1.46	4/11
					High	s					
	IP	H		R	ER	HR		K	BB	Pit	Stk
Season	3.0(1	x) 5(1	x)	5(2x)	5(2x)	1(3x)	4	(1x)	2(4x)	42(1x)	25(1x)
Jeason	4-1			5-18	5-18	5-25		5-6	5-13	5-6	5-25
Career	3.0(3			6(1x)	6(1x)	2(1x)	5	5(1x)	3(3x)	57(1x)	41(1x)
Career	4-18-	23 7-16	-21 7	-16-21	7-16-21	5-18-2	1 7-	16-21	4-15-22	7-16-21	7-16-21
	Scoreless Streaks								Adv.		
Active	1.0		6/2-			BB, 2K		vStr%	GB/FB	LD%	HR/FB
Longest	5.0) 4	<u>1/13-4/</u>	23	0H, 3I	<u>BB, 2K</u>	8	3.1%	1.9	14.9%	0.2
Arsena	al:		4 Sea	m	Cha	ange		Cur	ve	SI	ider
2002 Carlas Tas	inin n N	DI All				امت منالين	A		in Arres Alalan		

Arserial. Also and the search of the search in the search in the search of the search of the search of the search in the search in the search in the search in the search of the search in school history

CARLOS TAVERA

R/R | 6'2" | 175 LBS | 1/7/1999

R/R | 6'1" | 195 LBS | 10/6/1998 DRAFT - 5TH ROUND 2021 (UNIV OF TEXAS-ARLINGTON)

	-			-	-			0110 20		I ILAND	AKEINGION
	La		ames	(^GS / *G	F)					With BO	N)
Date	Dec	IP(Pit)	R/ER		′K/B			Split			K/BB
5-9 @ HBG	ND	2.0(58)	3/2	4/0	3/3			Hom		6	2.8
5-14 @ HBG	L^	3.0(61)	3/3	4/0	0/2			Away			1.3
5-21 v ALT	ND	2.2(74)	1/0	2/0	4/2			VLHF			3.1
5-26 @ AKR	W^	5.0(67)	0/0	0/0	5/2			vRHI			1.1
6-1 v HBG	L	4.0(85)	4/2	5/3	10/	0 0/	0	RISF	P .296	1	3
					areer St						
Yr	W-L	Sv/O/H	ERA					R/EF			HBP/WP
2021	0-0	0/0/0	2.25	6/3/0	12.	0 13/	12	3/3	4/0	1.33	0/3
2022	3-3					34	28/28	3 43/8	1.34	2/2	
2023	1-3	0/0/1	5.34	9/4/0		30.1 36/ [.]		23/18	3 27/6	1.48	1/6
Career	4-6	0/0/1	4.42	31/23/0	99.	2 130	/64	54/49	9 74/14	1.38	3/11
					Highs						
	IP			R	ER	HR		K	BB	Pit	Stk
Season	5.0(1	lx) 5(2	x)		4(2x)	3(1x)	10	(1x)	3(3x)	85(1x)	59(1x)
Season	5-2			4-26	5-3	6-1		S-1	5-9	6-1	6-1
Career	6.0(1	lx) 6(3	x)	7(1x) 7	7(1x)	3(1x)		(2x)	6(1x)	87(1x)	59(1x)
Galeel	6-8-	22 6-19	-22 (6-1-22 6	-1-22	6-1-23	6-	1-23	9-3-21	6-8-22	6-1-23
		Scorele	ss Str	eaks					Adv.	Stats	
Active							Sw	Str%	GB/FB	LD%	HR/FB
Longest							10	.8%	0.9	18.8%	0.2
Arsena	al:	4 S	eam/	93-95	Change	/82-86	(Curve/	78-80	Slide	r/84-88

4 Seam/93-95 Change/82-86 Curve/78-80 AUSCITIAL 4 SEATT/43-93 Change/32-86 CUrve/78-80 Slider/84-88 Ninth most starts in the Orioles' system in 2022. // Had a stellar month of May, where he pitched to a 0.49 ERA and held opponents to a .098 average - was named South Atlantic League Pitcher of the Month. Struggled in the two months afterward, moving on-and-off the 7-day injured list while posting a 6.57 ERA through June and July, before being placed on the injured list for the remainder of the season on August 4. Control issues also resurfaced in June in July with twice as many walks in each month as he had in April or May. // Pitched two seasons Texas-Arlington, where he set a single-season program record for strikeouts as a junior in 2021 with 117. Also pitched nine no-hit inning as part of an 11-hning combined no-hitter against Little Rock on May 1. // Transferred to UT-Arlington from Weatherford College in 2020, after pitching at Weatherford for two seasons. Arsenal:

PETER VAN IOON

R/R | 6'5" | 210 LBS | 2/18/1999

									DRAFT	10TH KOU	ND 2021	(UC IRVINE)
	La	st Five G	ames	(^GS / 3	'GF)					Splits (V	Vith BO	V)
Date	Dec	IP(Pit)	R/ER	` H/H	R′K	/BB	IR/S	S	Split	BAÀ	HR	K/BB
5-6 v ERI	ND [^]	2.0(40)	1/1	2/1		3/2	0/0		Home	e .316	1	1.7
5-12 @ HBG	L	1.1(51)	3/3	3/1	2	2/3	0/0		Away		1	1.8
5-18 v ALT	L^	2.2(60)	4/4	6/0) {	5/2	0/0)	vLHÉ	.206	1	2
5-24 @ AKR	Sv*	4.0(66)	0/0	1/0) (6/2	0/0)	VRH		1	1.5
5-30 v HBG	ND^	3.1(74)	2/2	3/0) 3	3/4	0/0)	RISF	.333	1	5
					Career	Stats						
Yr	W-L	Sv/O/H	ERA	GP/S	S/F	IP	K/B	В	R/EF	R H/HR	WHIP	HBP/WP
2021	0-1	0/1/1	3.46	6/2/	0 1	3.0	16/	0	5/5	11/1	0.85	0/1
2022	11-4	0/0/0	3.25	24/14	1/3 8	8.2	97/3	32	37/32	2 80/7	1.26	7/2
2023	0-2	1/2/0	5.71	7/4/	1 1	7.1	23/1	3	11/11	18/2	1.79	0/0
Career	11-7	1/3/1	3.63	37/20	0/4 11	19.0	136/-	45	53/48	3 109/10	1.29	7/3
					High	าร						
	IP	Н		R	ER	H	HR		K	BB	Pit	Stk
Conner	4.0(1	x) 6(1	x)	4(1x)	4(1x)	1	(2x)	6	(1x)	4(1x)	74(1x)	44(1x)
Season	5-24	4´ 5 ` -1	8	5-18	5-18		-12 -		i-24	5-3Ó	5-30	5-24
Corres	6.0(1	x) 6(3	X)	5(1x)	4(2x)	2	(2x)	8	(1x)	4(2x)	87(1x)	55(1x)
Career	6-3Ò-	22 5-18	-23 7	-13-22	5-18-23	3 7-2	24-22	5-1	Ì9-22	5-30-23	9-1-22	6-30-22
	Scoreless Streaks									Adv. S	Stats	
Active									/Str%	GB/FB	LD%	HR/FB
Longest								13	3.0%	0.6	29.4%	0.1
Arsena	al:	4 S	4 Seam/93-97 Splitter/84-8						Slider/7	78-80	Cutte	r/86-88

Arsenal: 4 Seam/93-97 Splitter/84-87 Slidter/78-80 Cutter/86-88 Struck by a line drive on his right forearm in his second iming of relief during his Double-A debut on 4/8. Did not pitch for three weeks, but never hit the L. // Most wins and tenth most innings across Orioles' system in 2022. // Plinthed to a 0.96 ERA in the month of June, allowing just three runs across 28 innings, while striking out 32 compared to just 10 walks. Also held opponents to .188 average in the month of June, allowing a single to a 0.96 ERA in the month of June, allowing is three runs across 28 innings, while striking out 32 compared to just 10 walks. Also held opponents to .188 average in the month of June, allowing a single run over nine innings, including going four scoreless frames in the South Atlantic League Championship Series. // Pitched two seasons at UC Invine, where he posted a 4.03 career ERA in 19 appearances (18 starts) across 96 innings. // Transferred to UC Invine in 2020 after spending two seasons at 10 uC inter/18 ablaters and walking just 33 in 119 innings. // Pitched sparingly at California High School in San Ramon and entered college with a mid-80s fastball before truly developing his game at Ohlone. // Oldest of six siblings.

BATTING INFORMATION

QUALIFIED BATTING LEADERS

Player	AVG	Player	HR	Player	RBI	Player	SB	Player	OPS
Cesar Prieto	.346	Heston Kjerstad	11	Coby Mayo	24	Donta' Williams	7	Heston Kjerstad	.942
Heston Kjerstad	.300	Coby Mayo	7	Heston Kjerstad	22	Billy Cook	6	Coby Mayo	.912
Coby Mayo	.278	Billy Cook	4	John Rhodes	21	Zach Watson	4	Cesar Prieto	.877
John Rhodes	.220	Cesar Prieto	4	Billy Cook	20	Heston Kjerstad	3	John Rhodes	.692
Billy Cook	.211	Zach Watson	4	Donta' Williams	20	Cesar Prieto	3	Billy Cook	.642
Player	2B	Player	3B	Player	XBH	Player	К	Player	BB
Coby Mayo	17	Heston Kjerstad	3	Coby Mayo	25	Coby Mayo	51	Coby Mayo	28
Heston Kjerstad	10	Billy Cook	1	Heston Kjerstad	24	Donta' Williams	46	Donta' Williams	22
Cesar Prieto	10	Coby Mayo	1	Cesar Prieto	15	Billy Cook	45	John Rhodes	17
Zach Watson	8	Cesar Prieto	1	Zach Watson	13	John Rhodes	42	Billy Cook	16
Donta' Williams	8	John Rhodes	1	Billy Cook	11	Anthony Servideo	41	Heston Kjerstad	13

BATTERS THIS S	ERIE	s				LAST	Series IF	Opener
Player	GP	H-AB	HR	RBI	R	K/BB	SB-CS	LOB
TT Bowens	5	4-16	0	0	1	8/2	0-0	8
Billy Cook	5	3-16	0	1	2	4/2	1-0	11
Randy Florentino	2	2-7	0	0	0	2/0	0-0	3
Hudson Haskin	4	4-16	0	0	1	5/0	1-0	12
Heston Kjerstad	5	6-22	1	1	3	3/0	0-0	8
Coby Mayo	5	6-18	0	2	0	5/3	0-0	3
Cesar Prieto	5	3-15	0	2	1	0/2	0-2	6
John Rhodes	5	2-17	1	1	3	9/4	0-0	10
Noelberth Romero	2	2-7	0	1	0	1/1	0-0	5
Anthony Servideo	2	2-8	0	0	0	4/0	0-0	8
Tim Šusnara	3	4-10	1	4	3	2/0	0-0	4
Donta' Williams	5	6-13	0	3	2	4/3	0-1	3

GAMES BY LINEUP POSITION (OPS)

MULTI-HIT G MULTI-RBI G HOME RUN TRACKER

Player	1st	2nd	3rd	4th	5th	6th	7th	8th	9th	2 H	3 H	4+ Н	Tot H		3 RBI	4+ RBI	Tot RBI	Solo	2R	3R	GS	Tot	GA Tie	e Last
Isaac Bellony						2 (.661)	1 (1.000)			2			2				0					0		
TT Bowens				3 (.595)	5 (.616)	3 (1.288)	4 (1.329)		1 (.000)	2	2		4	1	1		2	2	1			3	1	5/27 @ AKR
Billy Cook	6 (.507)			3 (.808)	3 (.322)	11 (.811)	11 (.730)	5 (.600)	3 (.111)	5	1		6	3	3		6		3	1		4	2	5/19 v ALT
Randy Florentino					1 (.000)	1 (1.000)	1 (.200)	6 (.581)	10 (.218)		1		1				0					0		
Shayne Fontana				1 (.000)	3 (.717)		2 (.873)	1 (1.000)		2			2				0					0		
Hudson Haskin			3 (.398)	1 (1.000)						1			1				0					0		
Heston Kjerstad	21 (.812)	17 (1.116)	7 (.922)							12	3		15	3	1		4	11				11	4 1	6/2 v HBG
Mark Kolozsvary			1 (.750)	1 (.500)	3 (.705)								0	1			1		1			1	1	5/16 v ALT
Gilbert Lara					1 (1.750)	1 (.000)	4 (.867)	2 (.250)	8 (.452)	4	1		5	2	1		3			1		1	1	5/7 v ERI
Coby Mayo	1 (.400)	31 (.933)	14 (.952)	1 (.200)						9	6		15	3	2	1	6	4	3			7	3	5/26 @ AKR
Connor Pavolony								4 (.250)	1 (.000)				0				0					0		
Erison Placencia								1 (.500)	1 (.333)				0				0					0		
Cesar Prieto	14 (.763)	1 (1.500)	19 (.921)	11 (.899)				1 (1.000)		11	5	1	17	2	1	1	4	2	1		1	4	2	5/18 v ALT
John Rhodes			2 (.543)	13 (.898)	17 (.526)	3 (.899)				6			6	4	1		5	1	2			3	2	6/2 v HBG
Ramon Rodriguez			1 (2.083)	1 (2.333)	3 (.091)		4 (.393)	5 (.801)	2 (1.000)	2	1		3				0					0		
Noelberth Romero				1 (.000)			2 (.286)	2 (.286)	14 (.439)	1			1				0	1				1		5/13 @ HBG
Anthony Servideo						1 (.000)	4 (.364)	6 (.633)	9 (.436)	3			3				0					0		
Tim Susnara							1 (.000)	6 (.411)	2 (1.166)	1			1	1			1	1				1		6/3 v HBG
Jacob Teter				1 (1.000)		3 (.666)	9 (.268)	9 (.531)	1 (.500)	3			3				0					0		
Zach Watson	5 (.768)		1 (.250)	10 (.696)	4 (1.305)	6 (.340)	1 (.500)	1 (.000)	1 (1.250)	7			7	3	2		5	2	2			4	1	5/6 v ERI
Donta' Williams	1 (.000)			3 (1.042)	9 (.702)	18 (.551)	4 (.795)	2 (.536)		2	1		3	1	2	1	4		1	1		2	1	5/28 @ AKR
Team Totals										73	21	1	95	24	14	3	41	24	14	3	1	42	17 2	

FIELDING STATISTICS

	LF					CF	RF
Name	G	GS	Α	Е	Fld%	Name G GS A E Fld%	Name G GS A E
John Rhodes	16	16	1	1	.963	Donta' Williams 24 23 0 2 .959	Heston Kjerstad 17 17 0 0
Donta' Williams	9	8	0	0	1.000	Zach Watson 16 15 1 1 .978	John Rhodes 14 13 0 0
Billy Cook	8	7	1	0	1.000	Billy Cook 9 9 1 0 1.000	Billy Cook 13 13 2 1
Zach Watson	7	6	0	0	1.000	Hudson Haskin 1 1 0 0 1.000	Zach Watson 2 2 0 0
Heston Kjerstad	3	3	0	1	.857		Donta' Williams 1 1 0 0
Shayne Fontana	3	3	1	0	1.000		Hudson Haskin 1 1 0 0
Isaac Bellony	2	2	1	0	1.000		
Noelberth Romero	1	1	0	0	.000		
TT Bowens	1	1	0	0	1.000		
Hudson Haskin	1	1	0	0	1.000		

	SS				
Name	G	GS	DP	Е	Fld%
Anthony Servideo	16	16	6	3	.936
Gilbert Lara	16	16	9	4	.938
Cesar Prieto	16	16	3	2	.962
Noelberth Romero	1	0	0	0	.000

_ _

	3B				
Name	G	GS	DP	Е	Fld%
Coby Mayo	40	40	6	9	.892
Cesar Prieto	8	7	1	0	1.000
Noelberth Romero	1	1	0	0	1.000

G 18	GS	DP	E	Fld%
10	40			
10	18	8	3	.967
17	16	8	6	.903
11	10	1	3	.939
4	4	5	1	.947
		17 16	17 16 8	17 16 8 6

1 B				
G	GS	DP	Е	Fld%
20	19	13	1	.993
16	15	12	4	.965
11	11	5	1	.986
2	2	1	0	1.000
1	1	0	0	1.000
	G 20 16 11	G GS 20 19 16 15 11 11	G GS DP 20 19 13 16 15 12 11 11 5	G GS DP E 20 19 13 1 16 15 12 4 11 11 5 1

C												
G	GS	SB	CS	SB%	PB	E	Fld%	ERA	CI			
18	16	23	3	.885	2	3	.983	5.62	0			
15	14	11	3	.786	1	1	.992	3.78	0			
9	9	6	0	1.000	1	0	1.000	3.53	0			
5	5	3	3	.500	1	0	1.000	2.51	0			
4	4	4	1	.800	0	0	1.000	2.78	0			
	15 9	18 16 15 14 9 9	18 16 23 15 14 11 9 9 6	$\begin{array}{rrrrrrrrrrrrrrrrrrrrrrrrrrrrrrrrrrrr$	15 14 11 3 .786 9 9 6 0 1.000 5 5 3 3 .500	18 16 23 3 .885 2 15 14 11 3 .786 1 9 9 6 0 1.000 1 5 5 3 3 .500 1	$\begin{array}{cccccccccccccccccccccccccccccccccccc$	18 16 23 3 .885 2 3 .983 15 14 11 3 .786 1 1 .992 9 9 6 0 1.000 1 0 1.000 5 5 3 3.500 1 0 1.000	$\begin{array}{cccccccccccccccccccccccccccccccccccc$			

BATTING INFORMATION

R/R | 6'4" | 235 LBS | 5/27/1998 **TT BOWENS** NDFA - 2020 (CENTRAL CONNECTICUT STATE) Last Five Games H-AB RBI HR Splits (With BOW) K/BB Date BB SB Split AÙG HR 5-30 v HBG 5-31 v HBG 6-1 v HBG .367 .227 .231 0 0 0 0 0 Home 2 - 40 0 0 1.7 2.6 1_4 000 0 0 Away vLHP 0-1 5 1.6 6-2 v HBC 0-30 VRHP 333 6-3 v HBC ñ 0 Ō RISP 6 Career RBI Stats OPS G AVG HR 2B R BB SB Yr .244 .248 .278 .781 .768 .878 18 7 4 2021 93 55 17 61 114 34 4 2022 2023 106 21 126 23 45 20 51 12 66 3 ŏ 220 109 107 Career .249 29 785 43 124 263 Highs HR Adv. Stats 43.5% 26.1% Pull% RB BB SB 3(2x) 1(4x) 2(8x) 0(21x) Oppo% SwStr% 3(2x) 2(1x) Season 5-23 5-18 5-27 6-3 6-2 6-3 17.2% 4(2x) 4(1x) 1(29x) 4(3x) 3(3x) 2(1x) GB/FB 1.1 Career 8-4-21 | On-Base 6-25-21 5-. Hitting 5-27-23 5-19-22 Pit/PA 4-8-2 <u>7-24-2</u> 3.3 Streaks Active +16/3-+2 1_1 1-7 +6 5/16-5/23 11-21 +8 5/16-5/25 12-28 Lonaest -2 6/1-6/3 0-4 -1 6/1 0-1 Quick Hit:

Quick Hit: Began the season on the Bowie Injured List, and made his season debut with High-AAberdeen on a rehab assignment, going 3-for-16 at the plate with a home run and three RBI. // Entered 2023 with a career. 325 average against left-handed pitching. // Had the third-most triples and fourth-most strikeouts across the Orioles system in 2022. // Went 4-for-8 with a home run and four runs batted in last postseason after winning the first-half tille with High-AAberdeen. // Began 2021 season in Single-A Delmarva, where he slashed 237/ 320/.466 in 64 games, with 1 home runs and 46 runs batted in. Made debut for Aberdeen on August 7. before returning to Delmarva for a week, then joining Aberdeen for the remainder of the season on August 7. Jefore roturning to and slashed 259/.325/.446 with five home runs and their us host of the season on August 7. Jefore roturning to former minor league hitting coach Ryan Fuller in months leading up to his draft section. //Played collegitately at Central Connecticut State, where he was part of two conference championship teams, coming back from ACL tears in both leagy / Named top pro prospect in the New England Collegitate Basebal League in 2019, where he set a league record with 53 runs batted in, and led the league with 16 home runs.

BILLY	COO	K					R/R Draft - 10	6'1" 200 тн Rd 202			
		Last Five C	Games				Sp	lits (With	BOW	/)	
Date	H-A	B RBI	HR	К	BB	SB	Split	AÙG	HR	K/BB	
5-30 v HBC	G 0-3	3 0	0	2	0	0	Home	.237	4	2.4	
5-31 v HBC	G 1-4	4 0	0	0	0	0	Away	.191	0	3.1	
6-1 v HBG	i 1-2	2 1	0	0	1	0	VLHÝ	.206	1	2.2	
6-2 v HBG			0	0	1	1	VRHP	.218	3	2.9	
6-3 v HBG	i 0-3	3 0	0	2	0	0	RISP	.279	3	2.8	
			(Caree	r Stats						
Yr	G		HR	RBI	OPS		R	K	BB	SB	
2021	29		6	29	.819		20	41	9	10	
2022	11:	2.221	15	65	.720		49	139	34	25	
2023	43		4	20	.642		22	45	16	6	
Career	18	4 .226	25	114	.720) 35	91	225	59	41	
			Highs						v. Sta	its	
	н	RBI	HR		K	BB	SB	Pull%		37.8%	
Season	3(1x)	3(3x)	1(4x)	3	(3x)	2(1x)	1(6x)	Oppo%		29.6%	
Jeason	5-7	5-7	5-19		-11	5-17	6-2	SwStr%		12.4%	
Career	4(1x)	9(1x)	3(1x)	4	(6x)	2(7x)	2(5x)	GB/FB		0.6	
	9-4-21	9-4-21	9-4-21	5-2	21-22	5-17-23	8-31-22	Pit/PA		3.9	
Streaks		Hitt						-Base			
Active	-1	6/3-		0-3		-1	6/3-		0-3		
Longest	+5	5/3-5/7		-19		+8	4/6-4/16	5-33			
Longoot	-5	4/15-4/20	()-16		-3	4/23-4/25		0-12		
				Quic	k Hit:						

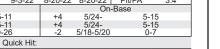
UIICK TIII: Finished with the second-most triples, fourth-most stolen bases, and sixth most strikeouts across the Orioles' system in 2022. Also finished with the seventh-most extra-base hits, eighth-most home runs and RBI, and ninth-most doubles, all with the seventh-most games played across the system. // Had best month of the season in August, where he hit :305 with five home runs, 21 RBI, seven stolen bases, and a .977 OPS. // Hit .263 (5-for-19) with a double, four RBI and three stolen bases in postseason action with High-A Aberdeen. // Began 2021 season with seven games in the Florida Complex League before being promoted to Single-A Delmarva on August 17. Batted .258 for the Shorebirds across 22 games with six home runs, 25 RBI and seven steals. Had a historic three home run, nine RBI performance, which included two grand slams, for the Shorebirds on September 4, 2021, against the Carolina Mudcats. // Regular starter all four years at Pepperdine, where he finished ninth in program history with 26 home runs, including a conference-leading 17 as a senior in 2021. Had a three-home run performance on May 22 against BYU.

DANDV ELODENTINO

L/R | 5'11" | 182 LBS | 7/5/2000

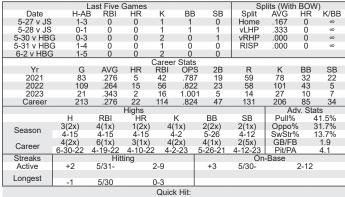
NAIL	I FL	JREI					MILB FREE AGENT - 2023								
		Last Five	Games				Sp	lits (Wit	h BOW	()					
Date	H-AI	B RBI	HR	K	BB	SB	Split	AÙG	HR	΄ Κ/BB					
5-20 v AL	Г 0-2	1	0	0	0	0	Home	.097	0	1.7					
5-24 @ AK			0	2	1	0	Away	.167	0	1					
5-26 @ AK	R 3-4		0	1	0	0	VLHP	.125	0	8					
5-31 v HB			0	1	0	0	VRHP	.129	0	0.3					
6-2 v HBG	i 1-4	0	0	1	0	0	RISP	.083	0	2					
					r Stats										
Yr	G	AVG	HR	RBI	OPS		R	K	BB	SB					
2018	60	.309	6	35	1.00	4 18	48	51	53	8					
2019	40	.243	2	21	.677		18	41	25	0					
2021	52	.148	3	12	.491	5	19	54	20	0 2 2					
2022	51	.242	4	25	.684	3	24	44	21	2					
2023	21	.169	0	4	.468		3	10	7	0					
Career	224	.234	15	97	.714	32	112	200	126	12					
			Highs					A	dv. Sta	ts					
	н	RBI	HR		K	BB	SB	Pull%		4.7%					
Season	3(2x)	2(1x)	0(21x)	2	(2x)	2(1x)	0(21x)	Oppo	% З	6.2%					
Season	5-26	4-14	6-2		-24	5-3	6-2	SwStr		0.1%					
Career	3(10x)	4(1x)	2(1x)	4((2x)	3(6x)	1(12x)	GB/F		1.2					
	5-26-23	6-9-18	<u>6-9-18</u>	9-:	3-22	8-20-22	8-20-22	Pit/P/	۹	3.4					
Streaks			ting					-Base							
Active	+3	5/26-		5-11		+4	5/24-		5-15						
Longest	+3	5/26-		5-11		+4	5/24-		5-15						
Longest	-9	5/7-5/24		0-26		-2	5/18-5/20		0-7						
				Ouic	L Hit.										

Began 2023 in Single-A Delmarva, where he went 3-for-4 at the plate with a double and 2 RBI in a single game of action on 4/14, // Claimed by the Orioles' organization off waivers from the Texas Rangers' system on 12/7/22. // Spent all of 2022 at High-A Hickory, where he hit. 242 in 51 games with four home runs and 25 runs batted in. // Spent 2021 at Single-A Down East. Hit. 148 in 52 games, with just three home runs and 12 runs batted in. // The majority of his 2019 season was played with the AL Rangers, where he hit. 243 in 39 games, and was promoted to Short-A Spokane at the end of the season, where he only featured in one contest. // Was DSL All-Star in 2018, when he hit. 309 in 60 games, with 29 of his 59 hits going for extra bases. // Signed by the Rangers an international free agent in July of 2017 out of San Juan De La Manguana in the Dominican Republic.



HUDSON HASKIN

R/R | 6'2" | 200 LBS | 12/31/1998 DRAFT - 2ND RD 2020 (TULANE)



Quick Hit: Began the season with Triple-A Norfolk, where he hit .379 with two home runs in 18 games. // Missed three games after being hit by a pitch on 4/13/22. Returned on 4/19 to go 3-for-5 at the plate against Akron with a career-high six RBI and a grand slam, his fourth home run, and the first grand slam of the season for the Baysox. // After the first weekend of the season. Haskin led all of Minor League Baseball with a slugging percentage of 1.583, thanks to a career-high three doubles on Opening Day, and a historic three home run day on the third day of the season. // Haskin's three home runs were just the sixht time in franchise history that B Baysox player collected three home runs in a game, and the first since Tucker Nathans on 5/13/17. // DI do to get to see the full 2021 season due to a thumb fracture in late August. // Previously drafted by Oakland in the 2018 draft out of high school, but elected not to sign. // Graduated from Avon Old Farms School, a notable all-male boarding school in Connecticut with many notable alumni, including 2017 World Series Qpringer, World Series-winning pitching coach Juan Nieves, and Hockey Hall of Farms and Stanley Cup Champion Brian Leetch. // Broke Springer's school record for stolen bases at Avon Old Farms. // Swing draws comparisons to Hunter Pence, but eliminated a leg kick from his swing that was used throughout his time at Tulane.

HESTON KJERSTAD

L/R | 6'3" | 205 LBS | 2/12/1999 DRAFT - 1ST RD 2020, #2 OVR (ARKANSAS)

DRAFT - IST RD 2020, #2 OVR (ARR												
	1	_ast Five 0	Games				Sp	lits (With	BOW	/)		
Date	H-AE	3 RBI	HR	K	BB	SB	Split	AÙG	HR	′ K/BB		
5-30 v HBC	G 1-4	0	0	0	0	0	Home	.343	8	2.4		
5-31 v HBC		0	0	0	0	0	Away	.243	3	2.1		
6-1 v HBG	i 1-5	0	0	1	0	0	VLHP	.319	2	2		
6-2 v HBG		1	1	1	0	0	VRHP	.295	9	2.4		
6-3 v HBG	i 1-4	0	0	1	0	0	RISP	.250	0	7		
			(Caree	r Stats							
Yr	G	AVG	HR	RBI	OPS	2B	R	K	BB	SB		
2022	65	.309	5	37	.851	17	45	64	29	1		
2023	45	.300	11	22	.942	10	29	31	13	3		
Career	110		16	59	.890	27	74	95	42	4		
			Highs					Ad	v. Sta	ts		
	н	RBI	HR		K	BB	SB	Pull%	4	12.0%		
Season	3(3x)	3(1x)	1(11x)	2	(5x)	2(1x)	1(3x)	Oppo%		30.1%		
Season	5-24	5-4	6-2		-11	4-7	4-16	SwStr%		14.6%		
Career	3(8x)	3(3x)	1(16x)		(1x)	2(6x)	1(4x)	GB/FB		1.3		
-	5-24-23	5-4-23	6-2-23	7-2	8-22	4-7-23	4-16-23	Pit/PA		3.5		
Streaks		Hitt						-Base				
Active	+5	5/30		5-22		+5	5/30		6-22			
Longest		5/11-5/25		9-49		+29	4/20-5/27	3	7-115	,		
Longest	-2	4/23-4/26		0-7		-1	5/28		0-4			
	Quick Hit: All 11HR are solo. 5 Have been when leading off inning											

Quick Hit: All 11HR are solo. 5 Have been when leading off inning Enters 2023 as the No. 6 overall prospect in the Orioles' system, and the 80th overall prospect in baseball, per MLB.com // Went 12-for-27 (444 BA) for the Orioles in Spring Training, including hitting two home runs in his spring training debut, finishing with a team-high three. // 2022 Arizona Fall League MVP, where he slashed 357/385/622 with five home runs, nine doubles and 17 RBI through 22 games for Scottsdale. // Was named an Organization All-Star for the Orioles after a successful 2022 campaign between Single-A Delmarva and High-AAberdeen. Missed the first two months of 2022 with a hamstring hiury sustained in Spring Training. Upon activation on 6/10, hit. 463 with a 1.201 OPS and 17 RBI for Delmarva in 22 games, before being promoted to Aberdeen on 7/13. Struggled to maintain torrid offensive pace with the InoRifds but finished the regular season going 9-for-31 with four extra base hits before going 6-for-23 with six RBI in six postseason contests. // Did not make professional debut until two years and one day after his draft selection. // Selected second overall by the Orioles in 2020 out of Arkansas. Was a three-year slatter for the Razobacks, finishing with a career 348 BA, 421 OBP, 129 RBI and 37 HR (7th in school history). Honors in college include 2x All-SEC Second Team (2018, 2019), 2x Golden Spikes Watch List (2019, 2020), Preseason First Team All-American (2020), Freshman All-American and SEC Freshman of the Year (2018). Made College World Series twice with Razobacks, including the Finals in 2018. // Selected in the 36th round of the 2017 MLB Draft by Seattle prior to deciding to play at Arkansas.

COBY	ΜΑΥ	′ 0		DrA	\FT - 4T	н RD 2020	R/R 6'	5″ 215 LE Stonema							
		Last Five (Games				Sp	lits (With	BOW	()					
Date	H-A	B RBI	HR	K	BB	SB	Split	AÙG	HR	K/BB					
5-30 v HBC	G 2-4	1	0	0	0	0	Home	.293	1	2					
5-31 v HBC	3 2-4	0	0	1	0	0	Away	.270	6	1.6					
6-1 v HBG	1-5	5 1	0	2	0	0	VLHÝ	.200	3	1.5					
6-2 v HBG	1-2	2 0	0	0	2	0	VRHP	.310	4	1.9					
6-3 v HBG	0-3	0	0	2	1	0	RISP	.344	0	1.2					
			C	aree	r Stats		÷								
Yr	Yr G AVG HR RBI OPS 2B R K BB SB 2021 53 .319 9 41 .981 14 46 40 29 11														
2021	53	.319	9	41	.981	1 14	46	40	29						
2022	104	1.247	19	69	.782	2 20	72	114	40	5					
2023	47	.278	7	24	.912	2 17	24	51	28	0					
Career	204	1.272	35	134	.862	2 51	142	205	97	16					
			Highs					Ad	v. Sta	ts					
	н	RBI	HR		K	BB	SB	Pull%	4	8.7%					
Connen	3(2x)	4(1x)	1(7x)	3((3x)	2(7x)	0(49x)	Oppo%	5 2	28.7%					
Season	5-24	5-24́	5-26	5	-23	6-2´	6-3	SwStr%	ί 1	0.5%					
Career	3(10x)	6(1x)	2(3x)	4((2x)	3(2x)	2(2x)	GB/FB		1					
Career	5-24-23	9-15-22	5-19-22	9-8	B-22	9-11-22	8-6-21	Pit/PA		4.2					
Streaks		Hitt	ing		I		On	-Base							
Active	-1	6/3-	Č ()-3		+18	5/13-	2	20-69						
Longost	+7	5/26-6/2	9	-28		+18	5/13-	1	20-69						
Longest	-3	4/11-4/13	0-1	4, 3K		-2	4/11-4/12	0	-9, 2K						
	Quick Hit:														

Cutick Hit: 5 for 18 with 3 doubles for the Orioles in 2023 Spring Training, including multiple balls with an exit velo above 109 mph – one of only two Orioles to do so on record this spring. // Enters 2023 season as the 10th overall Orioles prospect and the Np. 3 Oriole sprins per limits that has the mean of the spring. // Enters 2023 season as the 10th overall Orioles prospect and the Np. 3 Oriole sprins per limits that has the mean of the spring. // Enters 2023 season as the 10th overall Orioles 36 games. Also had the system's eighth-best slugging percentage last season. The rerors were fifth-most in the Orioles' system. His 7 errors for Bowie were third-most on the Baysox. // Promoted to Bowie on 6/28, but only featured in three games before being put on the IL on 7111 through 80/9 due to back spasms. Had a career-high 6 RBI against Akron on 9/15 – had two hits on the night, including a grand slam. // Began the season with High-A Aberdeen, slashing .250/320/479 in 63 games with 3 home runs and 42 RBI. Half of his hits (32 of 64) were for extra bases. // Split time in 2021 between the FCL Orioles and Single-A Delmarva. Earned promotion to the Shorebirds on 8/17 after hitting .329 in 26 games between the FCCL Orioles and Single A Delmarva. Earned promotion to Delmarva, finding his power swing with 14 XBH and 26 RBI off a .311 average. // Attended Majory Stoneman Douglas HS in Florid, the same school that three-time All-Star Anthony Rizza attended, in addition to Martins starting pitcher Jesus Luzardo. Mayo was originally committed to play at the University of Florida before signing.

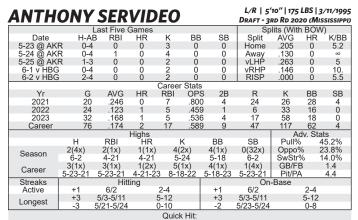
BATTING INFORMATION

CESAR PRIETO

L/R | 5'9" | 175 LBS | 5/10/1999 INTERNATIONAL FREE AGENT - 2022

010/11					INTERNAT	IONAL I RI	E AGE	11-2022					
		ast Five						lits (With					
Date	H-AE	3 RBI	HR	Κ	BB	SB	Split	AÙG	HR	′K/BB			
5-30 v HBC	G 0-3	0	0	0	1	0	Home	.307	3	0.5			
5-31 v HB0		0	0	0	0	0	Away	.405	1	1			
6-1 v HBG		1	0	0	0	0	VLHP	.273	2	1			
6-2 v HBG		0	0	0	1	0	VRHP	.374	2	0.7			
6-3 v HBG	5 1-4	1	0	0	0	0	RISP	.282	2	1			
					r Stats								
Yr G AVG HR RBI OPS 2B R K BB													
2022	115		11	57	.718		57	74	20	5			
2023	46	.346	4	19	.877		25	10	13	3			
Career	161	.293	15	76	.762	2 38	82	84	33	8			
			Highs						dv. Sta				
	Н	RBI	HR		K	BB	SB Pull%			43.6%			
Season	4(1x)	5(1x)	1(4x)		10x)	2(1x)	1(3x)	Oppo%		35.2%			
Jeason	5-11	5-18	5-18		-28	4-19	4-25	SwStr		6.6%			
Career	4(3x)	5(2x)	2(1x)		15x)	2(2x)	1(8x)	GB/FE		1.7			
-	5-11-23	5-18-23	4-22-22	9-1	5-22	4-19-23	4-25-23	Pit/PA	<u>ا</u>	3.2			
Streaks			ting					-Base					
Active	+3	5/31-		-12		+8	5/26-		6-26				
Longest	ngest +11 4/7-4/20 20-45					+11	4/7-4/20	20	-45, F	IR			
Longest	-1	5/30		-1	5/25		0-4						
0	rick Hit- Hr	A BOB 3L	l anmos i	n 2nd	I and S	and anmo	of the sea	con 5 to	tal				

Quick Hit: Had B2B 3H games in 2nd and 3rd game of the season, 5 total Enters the 2023 season as the No. 18 overall prospect in the Orioles' system, per MLB Pipeline. // 2023 NRI – 3-for-14 in game action. // Hit. 189 in 10 games for Scottsale in the 2022 Arizona Fall League, with five of his ten hits being for extra bases. // Tenth in Orioles' system in overall average and fifth in doubles. // 22 doubles for Bowie was third-highest total on Baysox in 2022. // Hit. 221 overall vs LHP and. 285 vs RHP. // Spent hine days on the Injured List in early May with a Grade 1 Hamstring Sprain. // 2022 was his professional season in America. Opened the year with High-A Aberdeen, and slashed. 340/.331/.619 with seven home runs and 20 RBI in 25 games. Finished his stint in High-A with a 10-game hit streak. Upon promotion, saw his average drop each of his four months in Bowie starting in June, going from. 281 to hitting. 163 in September, but maintained steady power numbers, despite being heralded as more of a contact hitter prior to signing with the Orioles. // Played for parts of four seasons in the Cuban National Series, the primary professional league in the country. He played most of his career with Elefantes de Cienfuegos in his hometown. In his complete foreign career, he slashed. 370/.433/.520 with 11 home runs and 39 runs driven in over 157 games. He was amid a league-ecord 44-game hitting streak when his career in Cuba ended upon defecting. // Played with the Cuban National Team or four seasons, before defecting on May 27th, 2021, when the Cuban National Team arrived in Maim to complete the 2021 Olympic Baseball Qualifiers. // Upon arriving in the United States, trained with 10-year MLB text Andres Blanco as a fielding coach.



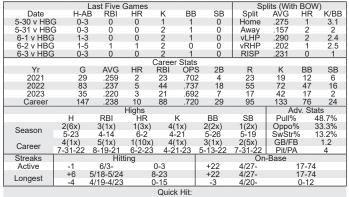
Began season in Single-A Delmarva. // Last season, was promoted to Delmarva on 6/21/22 but was placed on injured list after just nine Single-A games on 7/16 with a groin strain. Activated on 8/9 but spent remainder of season with FCL Orioles. // Spent all of 2021 with Single-A Delmarva but was limited to 20 games after being placed on the 7-day injured list on 6/5 and transferred to the 60-day injured list on 7/28 after being season with Sis season. // Drafted by the Orioles out of 00 kliss, where he was two-year collegiate tearmates with Baysox pitcher Houston Roth. 2020 Second Team All-American after ranking top-10 nationally with 24 walks (2nd) and a. 575 on-base percentage (9th). 2018 SEC All-Freshman Team selection. // Played on 2019 Hyannis Harbor Hawks in the Cape Cod Collegiate Summer League with fellow Orioles prospect Jordan Westburg. // Grandfather, Curt Blefary, had 3-year NLB career that included a 1965 AL Rookie of the Year award and 1966 World Series championship with the Baltimore Orioles.

TIM S	USN/	ARA					L/R 5'1			/17/1996 IT - 2023					
		Last Five (Games				Sp	lits (Witl	h BOW	')					
Date	H-AI		HR	K	BB	SB	Split	AÙG	HR	K/BB					
5-27 @ AK			0	2	1	0	Home	.231	0	00					
5-28 @ AK	R 0-3		0	1	0	0	Away	.071	0	4					
5-30 v HB0			0	1	0	0	VLHP	.333	0	00					
6-1 v HBG			0	1	0	0	VRHP	.125	0	6					
6-3 v HBG	i 1-3	1	1	0	0	0	RISP	.083	0	00					
	Career Stats														
Yr	2017 36 .210 0 9 .611 7 7 36 20 0														
										0					
2018	78	.236	4	40			32	78	37	1					
2019	74	.170	4	24	.508		26	82	31	2					
2021	35	.241	3	9	.706		9	47	15	0					
2023	9	.167	1	6	.494		3	7	1	0					
Career	232	.209	12	88	.61	1 35	77	250	104	3					
			Highs					Adv. Stats							
	н	RBI	HR		K	BB	SB	Pull%		0.0%					
Season	2(1x)	2(1x)	1(1x)	2(1x)	1(1x)	0(9x)	Oppo	% 2	0.0%					
Season	6-1	6-1	6-3		-27	5-27	6-3	SwStr		3.4%					
Career	4(1x)	3(2x)	1(12x)	4(2x)	3(1x)	1(3x)	GB/FI		1.8 3.5					
-	6-26-18	7-16-18	6-3-23	7-2	2-21	7-13-19		7-8-19 Pit/PA							
Streaks		Hitt	ting			-Base									
Active	+3	5/30-		I-10		+3	5/30-		4-10						
Longest	+3	5/30-		I-10		+3	5/30-		4-10						
Longest	-4	5/19-5/25	()-14		-4	5/19-5/25		0-14						
				Quick Hit:											


First game caught in Orioles organization (and first game caught since 2021) was Bowie's 12th no-hitter, // Had not played in MiLB since a stint with the Cubs organization, when he was signed in June of 2021 as a minor league free agent and finished out the season at Double-A Tennessee. Committed three errors and allowed five passed balls in 30 games, while catching 11 of 42 attempted steals against him. // Prior to signing with Chicago, spent three seasons with the Diamondbacks organization from 2017-2019. // Split time between Advanced-A Visalia and Full-A Kane County in 2019, hitting, 172 with four home runs and 20 RBI in 61 Advanced-A contests. // Spent all of 2018 with Full-A Kane County and 2017 with Short-A Hillsboro. // Originally drated by Arizona in the 8th round of the 2017 draft out of Oregon. // Started the majority of his three seasons for the Ducks with a .248 career average with 25 doubles, seven home runs, and a .346 on-base percentage. // Was drafted in the 34th round of the 2014 draft by the San Francisco Giants, but elected to attend Oregon.

JOHN RHODES

R/R | 6'0" | 200 LBS | 8/15/2000 DRAFT - 3RD RD 2021 (KENTUCKY)



Quick Hit: Hit the Injured List over the first half of May after failing a ball off of his thigh. // Ranked as the No. 21 overall prospect in the Orioles' system entering the 2023 season, per MLB Pipeline. // Went 17-for-90 (.189) with 9 RBI for the Baysox in 25 games to close last season. First Double-A hit was an RBI triple. // Promoted from High-A Aberdeen ahead of August after slashing. 250/3891 /280 in 58 games, hitting five homer runs, 35 RBI, and going 16-for-16 in stolen base attempts. // Roommates with Colton Cowser at High-A Aberdeen, revealed to Orioles reporters that Cowser was taking up the entire kitchen table while constructing a Lego Millenium Falcon from Star Wars. // Spent 2021 in the FCL as well as with Low-A Delmarva, but only appeared in 29 total games following his draft. // Spent two seasons at the University of Kentucky, and slashed. 29/4/17/548 in 69 games with 12 home runs and 55 RBI. // Was eligible for the draft after just two collegiate seasons when MLB moved the 2021 Draft from June to July, allowing his birthday to come before the 8/27 cutoff point. // National Co-Freshman of the Year 10200, where he was second in the nation with 10 doubles, in addition to hitting .426 with 19 RBI in just 17 games. // Was a catcher until he broke his back his freshman year of high school and was told he could never catch again.



Quick Thi: Began 2023 season with High-A Aberdeen. Went 6-for-23 (.261) with three doubles and a stolen base through six games. // Spent all of 2022 at Single-A Delmarva. Hit. 309 against left-handed pitching in 2022 (17-for-55). Played across the infield with five starts at first base, 29 starts at second base, 14 starts at shortstop, and 43 starts at third base. However, his 12 errors were second-most on Shorebirds. // Injured at the end of the 2021 season playing for the FCL Orioles, ending his season on 97. // Was acquired by Baltimore in July of 2019 alongside OF Eli Prado when the Orioles sent RHP Andrew Cashner to the Boston Red Sox. Split time in 2019 between the Dominican Summer League teams for both the Orioles and Red Sox organizations. // Signed by the Red Sox in July of 2018 as an international free agent out of Caracas, Venezuela

DONTA' WILLIAMS

L/L | 5'10" | 185 LBS | 6/30/1999

				DRAFI	- 41H KD	20210	ARIZONA)					
	L	ast Five	Games				Sp	lits (With	BOW	()		
Date	H-AE	B RBI	HR	K	BB	SB	Split	AVG	HR	K/BB		
5-30 v HBG		1	0	0	1	0	Home	.151	0	2.5		
5-31 v HBG		1	0	3	0	0	Away	.227	2	1.7		
6-1 v HBG		0	0	0	1	0	VLHP	.161	0	10		
6-2 v HBG		0	0	0	0	0	VRHP	.186	2	1.7		
6-3 v HBG	1-3	1	0	1	1 r Stats	0	RISP	.250	1	3.6		
			HR									
Yr	G	AVG	R	K	BB	SB						
2021	27	.291	0	11	.801		28	17	23	5		
2022	89	.223	5	45	.706		51	87	55	23		
2023	39	.183	2	20	.637		20	46	22	7		
Career	155	.225	7	76	.706	27	99	150	100	35		
			Highs						lv. Sta			
	Н	RBI	HR		K	BB	SB	Pull%	5.3%			
Season	3(1x)	4(1x)	1(2x)	3((4x)	2(4x)	1(7x)	Oppo%		32.0%		
Ocason	6-1	4-19	5-28		-31	5-23	5-28	SwStr%		4.2%		
Career	3(5x)	4(2x)	1(7x)	3	(9x)	4(1x)	2(4x) 6-5-22	GB/FE		1.6		
	6-1-23	4-19-23	5-28-23	3 5-3	1-23	9-7-21		Pit/PA		4.2		
Streaks	_	Hit				_		-Base				
Active	+5	5/28-		7-17		+5	5/28-		7-17			
Longest	+5	5/28-		7-17		+6	4/14-4/23 4-16					
goot	-5	5/3-5/10)-19		-2	5/5-5/6		0-8			
	Quick Hit:											

Fifth-most steals across the Orioles' system in 2022. // Promoted to Bowie on September 16 from High-A Aberdeen. Homered to right-center field on the very first pitch he saw in Double-A and drew a season-high three walks in the same game. Also doubled the final game of the regular season. Spent his first 86 games with High-A Aberdeen, slashing. 2221.349.342 with four home runs and 42 RBI. Also stole 23 bases in 28 attempts. // Appeared in 21 games with Single-A Delmarva in his draft year, slashing. 286/134/364 // Three-year starter at the University of Arizona, named an ABCA First Team All-American in his final season after hitting. 342 in 62 games with eight home runs and 49 RBI, while also drawing 50 walks and striking out only 40 times. Two-time Pac-12 All-Defensive Team (2019, 2021).

MISCELLANEOUS STATISTICS

Split Records

SINGLE-GAME HIGHS - TEAM

		Ovr	Home	Awav				Bowi	е						Oppo	nent					Теа	ims Co	ombin	ed		
	<3R Scored	2-16	2-7	0-9			6	at PGS		Away			at	PGS			Awa	iy		at	PGS			Aw	ay	
	3-9R Scored	14-13	7-10	7-3		Runs	12 (1)	(5-04 vERI)	11 (1x 5-11 vl	HBG) 1	3 (2x 6	6-03 vH	BG)	8 (2x	5-14	VHBG) 2	24 (1x 5	5-18 vA	LT)	13 (1x 5-′	11 vH	BG)
	>9R Scored	2-1	1-1	1-0		Hits	16 (1)	(5-04 vERI)	15 (1x 5-11 v	HBG) 1	6 (1x	5-18 vA	ALT)	11 (1	x 4-2	1 vALT) 2	28 (1x 5	5-18 vA	LT)	23 (1x 5-'	1 vH	BG)
	<10 Hits	12-26	7-14	5-12		Fewest Hits	4 (2x	4-29 vRIC)	2 (1x 5-14 vH	IBG)		0 (1x 5	-19 vA	LT)	4 (3)	(5-26	VAKR)	6 (1x 4	-29 vRI	C)	8 (1x 4-1	8 vAl	LT)
	≥10 Hits	6-4	3-4	3-0		Doubles	5 (1x	5-04 vERI)	4 (2x 5-23 v/	(KR)		5 (2x 5	-17 vA	LT)	3 (3>	(5-28	VAKR)	7 (1x 5	-04 vEF	RI)	6 (1	x 5-1	2 vHE	3G)
SE	W/o a HR	3-15	3-8	0-7		Triples	1 (3x	5-16 vALT)	4 (1x 5-11 vH	IBG)	1	l (5x 5	-31 vHI	BG)	1 (2)	x 4-21	I vALT)		1 (8x 5-	31 vHB	G)	4 (1	lx 5-1	1 vHE	3G)
OFFENSE	With a HR	15-15	7-10	8-5		Home Runs	2 (7x	6-02 vHBG)	3 (2x 5-23 v/	(KR		4 (1x 5	5-03 vE	RI)	3 (1)	x 4-23	3 vALT)		5 (3x 5	-07 vEF	RI)	4 (1	lx 5-2	3 vAł	(R)
E	<10 Strikeouts	9-18	6-10	3-8		GIDP	3 (1x	5-05 vERI)	2 (4x 4-23 v/	ALT)		3 (1x 5	-07 vE	RI)	3 (1x	5-13	vHBG)	3 (2x 5	-07 vEF	RI)	4 (1	x 5-1	3 vHE	3G)
0	≥10 Strikeouts	9-12	4-8	5-4		K, Batters	14 (2)	(4-27 vRIC)	15 ((1x 5-24 v	AKR) 1	5 (1x 6	6-01 vH	BG)	13 (2	x 5-24	4 vAKR	2) 2	5 (1x 6	-01 vHE	3G)	28 (1x 5-2	24 vA	KR)
BOWIE	<5 Walks	12-25	8-14	4-11	F	ewest K, Batters	3 (1x	5-20 vALT)	3 (2x 5-25 v/	(KR		3 (1x 5	-16 vA	LT)	5 (1)	x 4-20) vALT)	· · ·	10 (1x ł	5-04 vE	RI)	9 (1x 4-2	3 vAl	LT)
≥ S	≥5 Walks	6-5	2-4	4-1		BB, Batters	7 (4x	6-02 vHBG)	10	(1x 4-19 v	ALT)	/ I	. (.	-06 vE	/			vHBG	/	1 (4x 6	-02 vHE	3G)	16 ((1x 4-	19 vA	LT)
BC	W/o a SB	7-22		3-8	F	ewest BB, Batters		5-31 vHBG)	,	2x 5-13 v⊦			,	-16 vA	/	,		I vALT)		,	-11 vAK	/	,	1x 4-2		,
	With a SB	11-8	6-4	5-4		HBP		6-02 vHBG)		1x 4-06 vł				-03 vHI		· ·		VHBG	/ I	· ·	-03 vHB	'	·	2x 4-0		/
	W/o an E	7-9	4-4	3-5		Stolen Bases		4-25 vRIC)		1x 4-07 vł				-03 vHI		,		vHBG	/	,	-25 vRI	/	,	1x 4-2		,
	With an E	11-21		5-7		Caught Stealing		6-01 vHBG)	,	7x 5-27 v/				5-06 vE				vHFD)			01 vHB			lx 5-0		
	<3R Scored	13-1		6-1		Errors	5 (1x	4-27 vRIC)	3 (1x 4-20 v/	ALT)		3 (2x 5	-02 vE	RI)	2 (2×	(5-27	vAKR))	5 (2x 4	-29 vRI	C)	4 (1	lx 5-2	4 vAł	(R)
	3-9R Scored	5-24		2-11	1																					
	>9R Scored	0-5	0-5	0-0		SEST HIT STREAKS																				
OFFENSE	<10 Hits	18-18		8-9	G	PLAYER	DATES	STATS		RUNS B	y Ini	NING														
E.	≥10 Hits	0-12		0-3	12		/11-5/25	19-49/2 HR/7 RE	31																1 -	
	W/o a HR	10-6	5-2	5-4	11		1/7-4/20	20-45/1 HR/7 RE		Inning	1:		2nd 18	3rd 27		th 28	5th 30	6t		7th 28	8th 19	9t		10th		otal 223
	With a HR	8-24		3-8	10	Cesar Prieto	5/2-5/12	20-40/2 HR/5 RE	31	Opp Bowie	2		21	17		28 28	30 21	35		28 17	22	10		4		193
Σ	<10 Strikeouts			3-8	7		/16-5/24	9-19/1 HR/5 RB		Diff		1	3	-10		0	-9	-6		-11	3	-1		-3		-30
NE	≥10 Strikeouts			5-4	6	Zach Watson 4	/18-4/25	9-23/1 HR/7 RB	I	Dill				10		<u> </u>			,		0					00
õ		16-15		7-4																						
OPPONENT	≥5 Walks	2-15		1-8						Statist																
0	W/o a SB	9-11	4-9	5-2		EST SCORELESS STR	EAKS			STATIST	ics i	BA IMC	DNIM													
	With a SB	9-19 7-21		3-10	IP	PLAYER	DATES	STATS			G	AVG	OPS	R H	IR K	BB	SB	Rec	Sv/O	ERA	WHIP	Κ	BB	HR	SB	BAA
	W/a an E With an E	11-9		3-10 5-2	13.0	Chayce McDermott	4/6-4/18	3 4H. 7BB. 17k	(Overall	48	.241			42 41		29	18-30		4.04	1.34	455		55	47	.226
~		15-13		5-2 7-6	9.0	Justin Armbruester		, ,		APR	19	.213	.637			2 68	19	6-13	4/7	3.43	1.25		73	20	18	.216
COMBINED	Outhit by Opp			1-6						MAY JUN/22	26	.255 .253	.751 .760		25 22 34 23		9 20	11-15 13-15	6/7 8/13	4.28 4.74	1.40 1.33		122 76	29 31	25 11	.229
N.	3R Games	1-17	1-2	0-1	8.0	Cade Povich	4/21-5/5	5 2H, 2BB, 15k	(23	.233	.778		31 21		7	15-8	8/10	3.21	1.13		60	26	17	.202
ME	2R Games	2-7	0-7	2-0						AUG/22		.265			32 26		12		9/14	4.16	1.27		105	32	22	.226
õ	1R Games	2-7 7-9	6-2	2-0 1-7						SEP/22	16	.218	.692	76	18 17	1 72	5	6-10	3/6	4.48	1.27	155	45	21	12	.242
0	I R Games	1-9	0-2	1-7	1																					

COMEBACK WINS IN LAST T	wolnnings	SHUTOUTS				Single-G	аме Нідн	s - Individuals		
DATE OPP DOWN FINAL	HOW	DATE OPP W/L FINAL	PITCHERS (WP BOLD)			Stat	Player	Date	Орр
6/2 HBG 2-1/M8 3-2	Kjerstad GT HR in 8th	4/6 HFD W/1 8-0	Armbruester,	McDermott	t	Hits	4 (1x)	Cesar Prieto	5/11	HBG
0/2 1100 2-1/100 3-2		4/29 RIC W/2 1-0	Povich, Give	ens Elliott		2B	2 (8x)	Donta' Williams	6/1	HBG
			,	,		3B	1 (9x)	Billy Cook	5/27	AKR
		5/14 HBG L/1 8-0	Rutledge	e, Pena		HR	1 (42x)	Tim Susnara	6/3	HBG
		5/19 ALT W/3 4-0	McDermott, Ho	offman, Luca	as	BB	4 (1x)	Anthony Servideo	5/18	ALT
		5/24 AKR W/4 9-0	Stallings, V	Van Loon		K	4 (4x)	Anthony Servideo	5/24	AKR
			3 -,			SB	1 (29x)	Billy Cook	6/2	HBG
						R	3 (5x)	Heston Kjerstad	5/24	AKR
						RBI	5 (1x)	Cesar Prieto	5/18	ALT
BLOWN GAMES IN LAST TWO	o Innings	WALK-OFF PLAYS				TB	9 (1x)	Cesar Prieto	5/11	HBG
DATE OPP LED FINAL	HOW	DATE OPP W/L FINAL	Batter/Run	Pitcher	Play		Stat	Player	Date	Орр
	2 UER in 8th. Walk-Off Loss in 10	4/8 HFD L/1 6-5/10	Palma/Goodman	Elliott	1B	IP	6.0 (2x)	Justin Armbruester	5/16	ALT
4/0 HFD 5-3/1010 0-5/10	2 UER IN oth, Walk-Oli Loss In Tu					BB	6 (1x)	Chayce McDermott	5/25	AKR
		4/23 ALT L/2 5-4	Sanchez/Macias	Strowd	SF8	K	10 (3x)	Carlos Tavera	6/1	HBG
		5/13 HBG L/3 3-2	Antuna/Cluff	Charles	E5	HR	3 (1x)	Carlos Tavera	6/1	HBG
		5/16 ALT W/1 4-3	Rhodes/Prieto	Minaya	WP	Pitches	91 (1x)	Garrett Stallings	5/18	ALT
		6/2 HBG W/2 3-2	Romero/Cook	Sinclair	1B	Strikes	59 (1x)	Carlos Tavera	6/1	HBG

6/2 HBG W/2 3-2 Romero/Cook

	Stat	Орр	Date
Largest Crowd	9469	ERI	5/6
Longest Game	3:14	HBG	6/2

THE LAST TIME IT HAPPENED

Baysox Complete Game (9 innings)	Michael Baumann vs. RIC, 8/14/19	Opponent's Three Home Run Game	Dylan Cozens (REA), 8/3/16
Opponent's Complete Game (9 innings)	Sean Brady (ALT), 8/23/19	Baysox Back-to-Back Home Runs	Coby Mayo (Solo) and Cesar Prieto @ HBG, 5/11/23
Baysox CG Shutout	Michael Baumann vs. RIC, 8/14/19	Opponent's Back-to-Back Home Runs	Elehuris Montero and Coco Montes vs. HFD, 7/25/21
Opponent's CG Shutout	Chance Kirby (ERI), 5/27/22 (5 Innings)	Baysox Back-to-Back-to-Back Home Runs	Hudson Haskin (GS), Shayne Fontana, and Dylan Harris vs. AKR, 4/19/22
Both teams score 10+, Game	5/18/23 vs ALT (L, 13-11)	Baysox Walk-Off Home Run	Colton Cowser vs. Altoona, 8/28/22
Baysox No-Hitter	Michael Baumann vs. Harrisburg, 7/16/19	Opponent's Walk-Off Home Run	Logan O'Hoppe @ REA, 5/15/22
Opponent's No-Hitter	Jimmy Journell (New Haven), 9/2/01 - G1	Baysox Leadoff Home Run	Heston Kjerstad @ HBG, 5/11/23
Baysox No-Hitter, Combined	Chayce McDermott, Nolan Hoffman, Easton Lucas vs. ALT 5/19/23	Opponent's Leadoff Home Run	Liover Peguero (ALT), 5/20/23
Opponent's No-Hitter, Combined	L. Severino, S. Semple, R. Marinaccio @ SOM, 8/8/21	Baysox Pinch Hit Home Run	Malquin Canelo @ RIC, 7/30/21
Baysox CG One-Hitter	Brandon Erbe vs. HBG, 9/5/09 - G1	Opponent's Pinch Hit Home Run	Kevin Mahar (REA), 6/24/10
Opponent's CG One-Hitter	Mitch Keller (ALT), 9/7/17	Baysox Five-Hit Game	Cedric Mullins @ HBG, 9/7/19 (WDCS Game 4)
Baysox CG Two-Hitter	Terry Doyle @ AKR, 7/3/15	Opponent's Five-Hit Game	Joey Terdoslavich (BNG), 7/25/18
Opponent's CG Two-Hitter	Chance Kirby (ERI), 5/27/22 (5 Innings)	Baysox Triple Play	vs. HBG, 6/29/00 (7th)
Baysox Hit for the Cycle	Cedric Mullins @ HBG, 9/7/19 (WDCS Game 4)	Opponent's Triple Play	AKR, 7/3/09 (4th)
Opponent's Hit for the Cycle	Josh Satin (BNG), 6/24/11	Six-Game Sweep, Home	vs. REA, 5/11 - 5/16/21
Baysox Two Home Run Game	Connor Norby at ERI 8/30/22	Six-Game Sweep, Road	@ HBG 8/2 - 8/7/22
Opponent's Two Home Run Game	Julio Rodriguez (ERI), 5/3/23	Opponent Six-Game Sweep, Home	None
Baysox Three Home Run Game	Hudson Haskin vs. RIC 4/10/22	Opponent Six-Game Sweep, Road	None

Sinclair

1B

TEAM INFORMATION

TRANSACTIONS 161 IN 2022 First Half Transac Add RHP Kyle Bradish (Major League Rehab Assignment) Add C Candy Florentino from Single-A Delmarva Remove C Connor Pavolony (Injured List) Add INF Noelberth Romeo from High-A Aberdeen Remove K Danner Foran Triple-A Norfolk Remove K Handia C Vereinger A Delmarva Remove K Handia C Vereinger A Delmarva Remove KHP Kyle Bradish (Rehab Returned to Baltimore Orioles) Remove INF Antonio Vielez (Development List) Add RHP Wandia Givens (Major League Rehab Assignment) Add RHP Mydaid Givens (Major League Rehab Assignment) Add RHP Diano Tate (Rahab Nortokk Remove RHP Molebith Romero Tom Single - Delmarva Remove NF Gibert Lara from Triple-A Nortokk Add O L Mark Kolozzvary from Triple-A Nortokk Add C Mark Kolozzvary from Triple-A Nortokk < Second Half Transactions Date First Half Transactions # Date 4/14 4/16 4/16 4/18 4/18 4/19 4/24 4/24 4/25 4/25 4/27 5/4 5/4 5/9 5/9 5/9 5/9 5/10 5/10 5/10 5/11 5/11 5/13 5/13 5/13 5/16 5/16 5/16 5/18 5/18 5/19 5/19 5/20 5/23 5/26 5/26 5/30 5/30 5/30 5/30 5/30 5/30 5/30 6/2

Award Winners				EJECTION	IS		
PLAYER	AWARD	DATE	STATS	DATE	PERSONNEL	UMPIRE	REASON
Cade Povich	EL Pitcher OTW	4/24	5.0 IP / 1 H / 0 R / 2 BB / 10 K	4/21	Zach Watson	Willie Traynor	Arguing Called Strike Three
Heston Kjerstad	BAL MiLB Player OTM	April	.284/.392/.612	4/21	Kyle Moore	Willie Traynor	Arguing Watson Ejection
Cade Povich	EL Pitcher OTW	5/8	5.0 IP / 3 H / 0 R / 1 BB / 10 K	4/23	Kyle Moore	Willie Traynor	Arguing Out Call at First Base
Carlos Tavera	EL Pitcher OTW	5/22	5.0 IP / 0 H / 0 R / 2 BB / 5 K	5/7	Coby Mayo	Justin Juska	Arguing Balls and Strikes

COACHING STAFF

Manager - Kyle Moore

2023 will be Kyle Moore's second season as the manager of the Baysox, and his 14th within the Orioles' organization. After leading Bowie to a division-best 1-28 through the back half of last season, Moore continues to display consistency at the helm of recent successful teams throughout the Orioles sys-tem. Moore led Class-A Delmarva to a minor league-best 90 wins as manager in 2019. The Shorebirds were named MiLB.com's Team of the Year and Moore won South Atlantic Manager of the Year honors. Moore's career managerial record sits at 254-216 (540) entering the 2023 season. Prior to his managerial career, Moore also spent three seasons as a player/coach in the Orioles managerial career, Moore also spent three seasons as a player/coach in the Orioles system (2013 Frederick Keys, 2014 Bowie Baysox, 2015 Delmarva Shorebirds). He then took a position as the Shorebirds hitting coach in 2016, before joining the Keys in the same role in 2017. Moore played collegiately at Alabama, before signing with Baltimore as an undrafted free agent in 2010. He currently resides in Sarasota alongside his wife Whitney, and his two daughters, Madilyn and Cameron. Hitting Coach - Sherman Johnson

Sherman Johnson makes his coaching debut, as he joins the Baysox staff as the hitting coach in 2023. Johnson had a brief stint in the major leagues with the Los Angeles Angels back in 2018 and spent parts of nine minor league seasons across the Angels, Reds and Minnesota Twins organizations. Johnson's playing career most recently landed him in independent Cougars. Johnson also played two seasons collegiately at Florida State.

Pitching Coach - Forrest Herrmann

Priching Coach - Forrest Herrmann Forrest Hermann joins the Bowie Baysox coaching staff in his second season with the Orioles organization. He served as the pitch-ing coach of the Aberdeen IronBirds during the 2022 season, helping Aberdeen clinch a first-half division title and make it all the way to game three of the South Atlantic League Championship Series. Hermann guided one of the best staffs in the SAL last season, which led the league in strikeouts. Prior to joining the Orioles organization, Hermann spent two seasons as a pitching coach within the Cincinnati Reds organization, Hermann also served as a pitching strategist in 2019 for the Seattle Mariners organization at their facility in Peoria. Hermann also worked with current Orioles left-hander John Means at P3 Premier Pitching Performance center in Missouri. He pitched for three seasons at the University of Evansville prior to his coaching career.

Fundamentals Coach - Tim DeJohn

Tim DeJohn returns to the Baysox in 2023 for a second season as Fundamentals coach. However, DeJohn also received a promotion this season and will also serve as the Minor League Infield Coordinator at all levels. DeJohn has been a part of the Onoles' staff since November 2019. Prior to joining the organization, DeJohn had an extensive background in the college ranks. He served as an assistant coach at the University of Memphis between 2017 and 2019 and was an assistant at the University of Hartford the two seasons prior. DeJohn played at Western Connecticut State from 2003-2008.

Development Coach - Rvan Goll

Ryan Goll, much like pitching coach Forrest Hermann, is making a jump from High-A in 2023. Goll serves as the Baysox devel-opment coach for his first season in Bowie, after filling the same role for Aberdeen last season. Goll has also been promoted to season. Goll has also been promoted to Offseason Camp Coordinator entering 2023. Goll first served as a Player Development Intern for the Orioles organization in 2020, before joining the minor league staff full-time in 2021. Goll attended the University of Minnesota, where he began as a bullpen catcher and Head Student Manager from 2015-2018, before moving on to be a Student Undergraduate Assistant Coach in September of 2018.

GAME-BY-GAME

Date	Time	Opp	Final	WP	LP	SV	Rec	TOG	Att St	k .50	0 Plc	GB N	Note	ate	Time	Орр	Final	WP	LP	SV	Rec	TOG	Att	Stk 50	0 Pic GB	Note
4/6		@HFD		Armbruester	Williams	McDermott			5625 +						6:35	SOM					1100		7.00	011 .00		
4/7	7:10		W/5-3	Lucas	Quezada	Hoffman			4413 +:						6:35	SOM										
4/8	1:10	@HFD	L/6-5	Kitchen	Elliott		2-1	2:49	5706 -1	+	1 T2	1.0	10^ 6	/30	7:05	SOM										
4/11	6:35	AKR	L/7-4	Daniels	Velez	Smith	2-2		3504 -2				7	7/1	6:35	SOM										
	6:35	AKR	W/2-1	McDermott	Leftwich	Hoffman	3-2		1144 +				7	7/2	6:35	SOM										
4/13 4/14	6:35 7:05	AKR AKR	L/3-2 L/7-5	Williams Hanner	Armbruester Bradish	Sharpe Smith	3-3 3-4		1322 -1 3885 -2						6:05	SOM										
4/15	6:35	AKR	W/6-2	Povich	Stanley	onnar	4-4		4271 +						6:35	@RIC										
4/16	1:05	AKR	L/4-2	Hanner	Hoffman	Smith	4-5	2:27	3198 -1	-1	15	1.0	10		6:35 6:35	@RIC @RIC										
4/18	6:00	@ALT	L/6-1	Nicolas	McDermott		4-6	2:06	2474 -2	2 -2	2 T5	2.0			6:35	@RIC										
		-	W/9-3	Gillispie	Meis		5-6		2637 +						6:05	@RIC										
	6:00	@ALT	L/2-1	MacGregor	Loeprich	Toribio			3183 -1				7	7/9	1:35	@RIC										
	6:00 4:00	@ALT @ALT	L/8-1	Junker	Povich		0-0	2.20	4091 -2		5 0		PPD 7	/14	7:05	AKR										
	1:00	@ALT	L/5-4	Thomas	Strowd		5-9	2:21	3432 -3	3 -4	4 6			/15	6:35	AKR										
4/25	11:05a	RIC	L/4-2	Sanchez	Burch	Burgos	5-10	2:20	3573 -4		56	4.5			1:05	AKR										
4/26	6:35	RIC	L/9-3	Frisbee	Gillispie				1309 -5						6:35 6:35	HBG HBG										
4/27	6:35	RIC	L/7-2	Rodriguez	Tate		5-12	2:28	1574 -6	6 -7	76				6:35	HBG										
4/28 4/29	7:05 5:35	RIC RIC	W/1-0	Povich	Teng	Elliott	6-12	1.33	0 +	1 -6	3 6		10		7:05	HBG										
4/29	5:40	RIC	L/6-4	Sanchez	Stallings	Miller			9172 -1				· _		6:35	HBG										
4/30	1:05	RIC			-							F	PD 7	/23	1:05	HBG										
5/2	11:05a	ERI	L/6-2	Hurter	McDermott		6-14	2:21	5840 -2	2 -8	36	7.5	7	/25		@SOM										
5/3	6:35	ERI	L/12-7	Lescher	Tavera				1177 -3			7.5				@SOM										
5/4	6:35		W/12-4	Gillispie	Higginbotham	Do Joour			1306 +							@SOM										
5/5 5/6	7:05 6:35	ERI ERI	L/7-4 L/10-4	Gipson-Long Flores	Povich Stallings	De Jesus			5089 -1 9469 -2							@SOM @SOM										
5/7	1:05	ERI	W/7-6	McDermott	Hurter	Charles			2884 +							@SOM										
5/9	6:30	@HBG	L/5-1	Rutledge	Roth	Willingham	8-18	2:34	1875 -1	-1	0 6	7.5			6:35	POR										
	6:05	-	L/3-2	Parker	Givens	Ribalta	8-19	2:39	3858 -2	2 -1	16	7.5	ε	3/2	12:05	POR										
		@HBG		Povich	Troop	Gillispie			6291 +				8	3/3	6:35	POR										
	7:00 6:00	@HBG @HBG	L/3-2	Schaller Cate	Van Loon Charles	Willingham			6846 -1 4965 -2				10^		7:05	POR										
5/14		@HBG		Rutledge	Tavera	Pena			3256 -3				1		6:35	POR										
5/16	6:35	ALT	W/4-3	Charles	Minaya		10-22	2:28	1390 +	1 -1	26	7.0			1:05 6:35	POR @RIC										
5/17	6:35	ALT	L/11-2	Sullivan	Povich				1254 -1						6:35	@RIC										
5/18	6:35		L/13-11	Shortridge	Van Loon	Garcia			1802 -2						6:35	@RIC										
	7:05 6:35	ALT ALT	W/4-0 L/6-4	McDermott Meis	Nicolas Roth				7883 + 8094 -1				6 8	/11	6:35	@RIC										
	1:05	ALT	W/5-2	Armbruester	Jones	Charles			3137 +					/12	6:05	@RIC										
5/23	11:05a	@AKR	W/7-2	Povich	Leftwich	Gillispie	13-25	2:20	7997 +2	2 -1	26	7.0			1:35	@RIC										
5/24	6:35	@AKR	W/9-0	Stallings	Nikhazy	Van Loon	14-25	2:27	2065 +3	3 -1	16	6.5			6:35	ALT ALT										
	6:35	@AKR	L/4-1	Stanley	McDermott	Labaut			2202 -1						6:35 6:35	ALT										
	7:05 7:05	@AKR @AKR		Tavera Armbruester	Arias Burns	Roth			4137 + 5433 +						7:05	ALT										
5/28	6:35	@AKR	L/5-4	Leftwich	Povich	Smith			4588 -1				8	/19	6:35	ALT										
5/30	6:35	HBG	W/3-2	Stallings	Cuevas		17-27	2:11	1462 +	1 -1	06	7.0	8	/20	1:05	ALT										
5/31	6:35	HBG	L/3-1	Hernandez	McDermott	Peguero			1657 -1				8	/22	6:05	@ERI										
6/1	6:35	HBG	L/6-5	Rutledge	Tavera	Peguero			2446 -2						6:05	@ERI										
6/2 6/3	7:05 6:35	HBG HBG	W/3-2 L/13-4	Strowd	Sinclair		18-29		3184 + 7143 +						6:05 6:35	@ERI @ERI										
6/4	1:05	HBG									0				6:05	@ERI										
6/6	6:05	@ERI													1:35	@ERI										
6/7	6:05	@ERI													6:35	@AKR										
6/8	6:05	@ERI											8	/30	6:35	@AKR										
6/9 6/10	6:35 6:05	@ERI @ERI														@AKR										
	1:35	@ERI													7:05	@AKR										
6/13	6:35	RIC													7:05 6:05	@AKR @AKR										
	5:35	RIC													6:35	NH										
6/14	5:40	RIC													6:35	NH										
	6:35 7:05	RIC RIC													6:35	NH										
6/17	6:35	RIC											9	9/8	7:05	NH										
	1:05	RIC													6:35	NH										
6/20	6:00	@ALT													1:05	NH										
	4:30	@ALT													6:30 6:30	@HBG @HBG										
	4:35 6:00	@ALT													6:30	@HBG @HBG										
	6:00 6:00	@ALT @ALT														@HBG										
	6:00	@ALT														@HBG										
		@ALT											9	/17	1:00	@HBG										
# - In	ninas	Plaved (Other T	han 9 PP[D - Postpone	I CLD - C	ancele	d l	* - Gam	e Co	omple	ted Ea	arlv I	1 - \	Nalk-(Off Win	A - Walk-	OffLoss								