

# Springfield Cardinals.

2024 Game Notes • 955 E Trafficway St, Springfield, MO 65802 • (417) 863-0395 • springfieldcardinals.com

# AS LEAGUE STANDINGS

	NORTH	
Team	Record	GB
Cardinals	15-8	
Arkansas	14-9	1.0
Tulsa	11-11	3.5
NW Arkansas	11-12	4.0
Wichita	8-16	7.5

	SOUTH	
Team	Record	GB
Frisco	15-9	
Midland	14-10	1.0
San Antonio	12-11	2.5
Amarillo	10-14	5.0
Corpus Christi	7-17	8.0

\* - Clinched Division (1st Half)
^ - Clinched Division (2nd Half)

# - Clinched Playoffs ! - Postseason Champ

#### TEAM STATISTICS

#### **Batting**

Avg. - .269 (1st) OBP - .359 (1st)
OPS - .745 (2nd) Runs - 132 (1st)
2B - 33 (t7th) 3B - 3 (t6th)
HR - 17 (t6th) SB - 32 (4th)

**Pitching** 

ERA - 5.01 (8th) WHIP - 1.45 (7th) K - 212 (8th) BB - 99 (6th) SV - 7 (t1st) SHO - 0 (t8th)

Fielding

Fld% - .979 (t5th) Errors - 17 (t5th) DP - 21 (t3rd) CS - 6 (t5th)

#### INDIVIDUAL STATISTICS

	DUALSTATISTICS
	Bryan Torres (.338)
H	Nathan Church (30)
RBI	RJ Yeager (19)
R	Nathan Church (17)
2B	Bryan Torres (7)
3BBu	chberger/McKeithan/Rivas (1)
HR	RJ Yeager (5)
XBH	Church/Yeager (8)
TB	Nathan Church (44)
BB	Matt Lloyd (14)
OBP	Bryan Torres (.417)
SLG	RJ Yeager (.494)
OPS	Nathan Church (.875)
SB	Bryan Torres (9)
ERA (SP)	Tink Hence (2.10)
W	Hence/Granillo (3)
IP	Tink Hence (25.2)
G	. Granillo/Raquet/Svanson (8)
	Matt Svanson (3)
HLD	Nick Raquet (4)
	Tink Hence (31)
WHIP (SP)	Tink Hence (0.74)



#### **GAME 24/25: SPRINGFIELD CARDINALS at TULSA DRILLERS**

Friday, May 3 I 5:00 pm I ONEOK Field I Tulsa, OK



#### **SPRINGFIELD CARDINALS**

(15-8)

St. Louis Cardinals

Streak	L1
Last 10	4-6
Home	8-4
Road	7-4



#### **TULSA DRILLERS**

(11-11)

Los Angeles Dodgers

Streak	W1
Last 10	.5-5
Home	.5-8
Road	.6-3

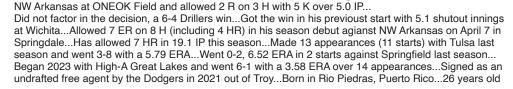
#### RHP Edwin Nuñez (0-1, 8.44) vs RHP Orlando Ortiz-Mayr (1-1, 5.59)

#### **Pitching Probables**

**Pitching Matchup** Date Time Opponent Game 2 RHP Max Rajcic (2-2, 8.04) vs RHP Kendall Williams (1-1, 7.04) Fri 5/3 at Tulsa Sat 5/4 7:00 pm at Tulsa RHP Ian Bedell (1-1, 6.05) vs RHP Yon Castro (0-0, 0.00) Sun 5/5 1:00 pm at Tulsa RHP Tink Hence (3-0, 2.10) vs LHP Justin Wrobleski (1-1, 4.76) Tues 5/7 11:05 am at NW Arkansas TBA vs TBA at NW Arkansas Wed 5/8 7:05 pm TBA vs TBA

**DRILLERS CLUB THREE HOMERS, CARDS FALL 11-0:** The Tulsa Drillers collected 15 hits, including three home runs, as the Cardinals dropped game two of their six-game series at ONEOK Field 11-0 on Wednesday afternoon. Springfield had just three hits, a sixth-inning double by **RJ Yeager** being the Cards only knock for extra bases.

OPPOSING STARTER: Right-hander Orlando Ortiz-Mayer makes his fifth start of the season for the Drillers...Last pitched on Thursday, April 25 against



Right-hander **Kendall Williams** makes his fifth start of the season in game two...Last pitched on Friday, April 26 against NW Arkansas and got the win allowing just an unearned run on 4 H with 2 K ijn 5.0 IP... Had allowed 11 R over his last two starts combined...Spent the 2023 season between 4 levels (all but Low-A) and went 4-7 with a 3.73 ERA over 17 appearances (16 starts)...Acquired by the Dodgers in September 2020 from the Blue Jays in exchange for RHP Ross Stripling...Selected by the Blue Jays in the 2nd round (52nd overall) of the 2019 draft out of IMG Academy in Florida...23 years old

**CARDINALS BEGIN 12-GAME ROAD TRIP WITH FIRST VISIT TO TULSA:** The Springfield Cardinals hit the road for two straight series beginning with their first of four matchups with the Tulsa Drillers (Double-A, Los Angeles Dodgers). The Cards will host Tulsa later this month before making their final regular season trip to Drillville for a six-game series from July 30-August 4.



#### **CARDINALS CELEBRATE 20 YEARS IN SPRINGFIELD**

The 2024 season is a special one at Hammons Field, as it represents the 20th anniversary of the return of Cardinals baseball to Springfield. The franchise moved to the Queen City of the Ozarks from El Paso in 2005 and boast one Texas League title in 2012 and two North Division championships (2007 & 2012) since. The first iteration of the Springfield Cardinals spanned from 1931-46, an era that saw the Redbirds bring home five league titles.



# CARDINALS CHIRPS

### **LAST GAME**

	1	2	3	4	5	6	7	8	9	R	Н	E
SPR	0	0	0	0	0	0	0	0	0	0	3	1
TUL	0	3	2	0	1	0	1	4	х	11	15	0

W: Casparius (2-1) L: Roby (1-1)

HR: Alleyne (1), Lockwood-Powell (3), Lewis (3)

Attendance: 7,409 Time: 2:43

# **2024 SERIES vs Drillers**

2023: SGF 14-10

Worbleski

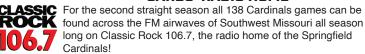
Roby



- M	$\sim$		
Date	Site	Result	W
Apr 30	Away	W, 6-2	Hence
May 1	Away	L, 11-0	Casparius
May 2	Away		
May 3	Away		
May 4	Away		
May 5	Away		
May 21	Home		
May 22	Home		
May 23	Home		
May 24	Home		
May 25	Home		
May 26	Home		
July 30	Away		
July 31	Away		
Aug 1	Away		
Aug 2	Away		
Aug 3	Away		
Aug 4	Away		
Aug 20	Home		
Aug 21	Home		
Aug 22	Home		
Aug 23	Home		

	TEX	AS L	<u>EAGU</u>	E SCOREBOARD
WCH NWA	<u>R</u> 3 12	<u>H</u> 7 10	<u>E</u> 1 0	Series: NWA 2-1
SA ARK	4 0	5 6	1	*From 5/1; Ppd 5/2 Series: 1-1
FRI CC	5 1	5 5	1 2	Series: FRI 3-0
MID AMA	0 4	2 11	0	Series: AMA 2-1

#### **CARDS' RADIO HOME**



**HISTORIC START:** With their nine-game winning streak to start the season, the Cardinals set a new franchise record for consecutive victories. Springfield had won eight straight games twice previously: in 2007 from June 9-16 and from September 2-10 last season during a 17-6 run over 23 games to claim the North Division 2nd half crown.

COMEBACK CARDS: Of the Cardinals' 23 games so far this season, they have fallen behind first in 15 of them. Of those 15 games, the Cards have won nine, making them 9-6 when their opponent scores first. Amazingly, despite Springfield's opponent scoring first in 11 of 12 games at Hammons Field, the Cardinals hold an 8-4 record at home this season.

BIRDS BOAST BEST DOUBLE-A OFFENSE: Despite being shut out for the first time this season and only managing three hits on Wednesday, Springfield's lineup still sits atop the Double-A level in several offensive categories. Through 23 games the Cardinals lead the three Double-A leagues with a .269 batting average; the Birmingham Barons are next at .264. The Cards also lead the the entire level in OBP (.359), RBIs (122) and runs scored (132), and are ranked 2nd in hits (207) and 5th in OPS (.745). Springfield has also been particularly prodcutive hitting situationally, with 13 sacrifice flies this season, three more than any other team in Double-A.

The Cardinals have reached double-digit hits in 7 of their 23 games so far, and have 8 or more knocks in 17 games.

**GRINDIN':** Perhaps the Cardinal offense's greatest attribute is their ability to grind out at bats and put the ball in play. The Cardinals have struck out just 169 times in 23 games, the third-fewest in all of Minor League Baseball. The Cardinals only trail the Spokane Indians (143 K's) and Wisconsin Timber Rattlers (165 K's). The Indians, however, have played four fewer games than the Cardinals and Timber Rattlers (19). The Birds are averaging just 7.3 K's per game.

STAFF LOOKING TO GET BACK ON TRACK: Since the Cardinals' franchise-record nine-game winning streak to start the season, Springfield has struggled to prevent runs the way they did at the outset. Over their last 14 games since April 16, the Cards have a 6.37 ERA, the highest mark in the Texas League by nearly a run (Amarillo Sod Poodles, 5.43). Springfield's WHIP (1.67) and opponents batting average (.278) are also last in the league since April 16. Additionally, the 18 home runs the Redbirds have allowed over their last 14 games is most in the circuit during that time. The home run ball has not been a friend of the Cardinal staff so far this season: the Birds have allowed 28 longballs, tied for the highest total in the league with the Sod Poodles.

Over their first nine games, Springfield's staff sported a 2.88 ERA, the 2nd-best mark in the league during that time. The Cardinals are 6-8 since starting the season 9-0.

TORRES A TERROR: Springfield leadoff man Bryan Torres has set the tone atop the Cardinals lineup, leading the club wiht a .338 average and .417 OBP. Torres is also tied for 2nd in the Texas League in doubles (7) and is tied for 3rd in stolen bases (9).

YEAGER BOMBS: Cardinals infielder RJ Yeager has been Springifeld's top run-producer so far this season, leading the club and ranking top-10 in the Texas League in home runs (5th), RBIs (t2nd), SLG (10th), and total bases (42)

**TAKE ME TO CHURCH:** Despite having a 13-game hitting streak snapped on Wednesday afternoon, Cardinals outfielder Nathan Church product ranks in the top 10 among qualified hitters in the Texas League in five different categories: batting average (6th; .333), RBIs (t3rd; 18), hits (2nd; 30), total bases (5th; 44), and runs (t6th; 17). Church was named Texas League Player of the Week two weeks ago after going 9-for-25 with 2 HR and 8 RBIs to go along with 6 BB in Amarillo from April 16-21. In 96 plate appearances this year, he has struck out just 7 times.

#### **REDMOND TIES FRANCHISE RECORD FOR HOME RUNS: With**

his go-ahead two-run homer in the 8th inning on Tuesday night, Cardinals slugger Chandler Redmond tied the franchise record for most home runs in Springfield's 20-year franchise history. His 59 career home runs in a Springfield uniform bring him even with Xavier Scruggs (2010-13). Redmond already holds the Springfield record for career RBIs with 205.



Aug 24

Aug 25

Home

Home

# CARDINALS GAME 1 STARTER • RHP Edwin Nuñez (0-1, 8.44 ERA)

Height: 6-3 Weight: 185 Age: 22 (11/5/01) Hometown: Nagua, DR

College: N/A

Acquired: International Free Agent (2020)

#### 2024 GAME-BY-GAME [4 G. 3 GS] DATE OPP. DEC GS ΙP R ER HR BBΚ NP-S @ARK 2 45-29 4/7 1 3.0 3 1 1 0 1 4/14 **WCH** 2.2 2 2 1 3 3 60-29 1 1 4/20 @AMA L 1 2.2 5 4 4 0 2 0 60-32 4/25 **ARK** 2.1 3 3 0 3 2 51-28

4S FB, 2S FB, CH, SL

- Ranked as Cardinals' #23 prosepect per MLB Pipeline, while Baseball America ranks him #22
- Two career starts coming into the 2024 season. started two games in 2021 with Low-A Palm Beach but exclusively out of the bullpen for all of the 2022 and 2023 seasons
- Last start coming into the season was on May 21, 2021
- Last season between Palm Beach and High-A Peoria notched 10 saves while pitching exclusively out of the bullpen
- Pitched for the Scottsdale Scorpions in the AFL last fall and went 0-1 with a 2.53 ERA and 2 saves in 8 relief appearances
- Ranked 3rd among Cardinals minor leaguers in saves last season
- Cut his walk rate from 9.4 BB/9 in his first season to 7.0 BB/9 in year two to 4.2 BB/9 in 2023 to earn a promotion above Low-A for the first time in his career
- "Best Fastball" in Cardinals organization per Baseball America entering the 2023 season
- Led the Florida Complex League with 22 appearances in 2022
- Has never thrown more than 3.1 IP or 63 pitches in one outing
- Signed with the Cardinals out of the Dominican Republic in June 2020
- Debuted with Palm Beach in 2021

2024 HIGHS/LUWS	CAREER HIGHS/LUWS
Low Runs 1 (4/7 @ARK)	Low Runs0 (47x)
High Runs4 (4/20 @AMA)	High Runs 10 (5/25/21 @BRD)
Low Hit 1 (4/14 v WCH)	Low Hit0 (34x)
High Hits5 (4/20 @AMA)	High Hits 8 (5/25/21 @BRD)
Innings 3.0 (4/7 @ARK)	Innings3.1 (twice)
Walks3 (twice)	Walks 4 (8/1/21 v TAM)
K's3 (4/14 v WCH)	K's7 (7/1/21 v DUN)

				•				1			•			
LOC	ΑT	101	N & F	(OL	E			LEFT/	/RIG	HT:	SPL	LITS		
	W	L	ERA	GS	ΙP	ER	HR	I	AVG	AB	Н	HR	BB	SO
Home	0	0	9.00	1	5.0	5	1	vs. Left:	.462	13	6	0	3	0
Road	0	1	7.94	2	5.2	5	0	vs. Right:	.219	32	7	1	6	7
Starter	0	1	7.56	3	8.1	7	1	TOTALS:	.289	45	13	1	9	7
Relief	0	0	11.57		2.1	3	0							

CARE	CAREER STATISTICS														
Season	Team	G(GS)	W-L	ERA	ΙP	Н	R	ER	HR	BB	SO				
2021	PMB	32(2)	3-3	10.90	53.2	64	72	65	7	56	59				
2022	F-CAR	22(0)	0-1	4.05	26.2	20	16	12	1	15	23				
2022	PMB	5(0)	1-1	12.15	6.2	8	9	9	1	11	7				
2022	Total	27(0)	1-2	5.67	33.1	28	25	21	2	26	30				
2023	PMB	19(0)	3-3	3.62	27.1	23	17	11	1	14	35				
2023	PEO	22(0)	3-1	3.22	36.1	33	18	13	4	16	30				
2023	Total	41(0)	6-4	3.39	63.2	56	35	24	5	30	65				
2024	SGF	4(3)	0-1	8.44	10.2	13	10	10	1	9	7				
TOTALS	3	104(5)	10-10	6.69	161.1	161	142	120	15	121	161				

VS OPI	VS OPPONENT													
Орр	Record	ERA	ΙP	Н	R	ER	HR	BB	SO	AVG				
AMA	0-1	13.50	2.2	5	4	4	0	2	0	.357				
ARK	0-0	6.75	5.1	7	4	4	0	4	4	.304				
CC														
FRI														
MID														
NWA														
SA														
TUL														
WCH	0-0	6.75	2.2	1	2	2	1	3	3	.125				

MONTH-BY-MONTH											
Month	Record	ERA	ΙP	Н	R	ER	HR	BB	SO	AVG	
April	0-1	8.44	10.2	13	10	10	1	9	7	.289	

**FRIDAY'S STARTER:** Right-hander **Max Rajcic** will make his fifth start of the season in game four of the Cardinals' series against the Drillers in Tulsa Friday night.



# CARDINALS GAME 2 STARTER • RHP Max Rajcic (2-12 8.04 ERA)

Height: 6-0 Weight: 240 Age: 22 (8/3/01)

Hometown: Orange, CA

College: UCLA

Acquired: 6th Round (2020)

2024	2024 GAME-BY-GAME (4 G, 4 GS)											
DATE	OPP.	DEC	GS	ΙP	Н	R	ER	HR	BB	K	NP-S	
4/9	WCH	W	1	5.0	2	2	1	1	0	3	63-46	
4/16	@AMA	L	1	1.2	8	8	8	2	2	4	57-33	
4/21	@AMA	W	1	6.0	2	1	1	0	3	4	87-53	
4/27	ARK	L	1	3.0	6	6	4	1	4	4	92-51	

#### 4S FB, CRV, SL, CH

- Spun a season-high 6 innings of one-run ball allowing just 2 H in his third start of the season against Amarillo on April 21, bouncing back from allowing a career-high 8 R in his previous start
- Ranked as Cardinals' #13 prosepect per MLB Pipeline, while Baseball America ranks him #12
- Enters the season with the "Best Control" in the Cardinals organization according to Baseball America
- Earned first career invite to Major League Spring Training as non-roster invitee
- 2023 Cardinals Minor League Pitcher of the Year, just the third Cardinal to earn the award in his first season joiningRick Ankiel (1998) and Anthony Reyes (2004)
- Won two Cardinals Minor League Pitcher of the Month awards (June with Low-A Palm Beach, August with High-A Peoria), the first Cardinals pitcher to win it twice in his first professional season since Rick Ankiel (1998)
- Recorded the 3rd-lowest ERA (2.48) and WHIP (1.01) in Minor League Baseball among qualified full season pitchers
- 2023 Florida State League Pitcher of the Year & Postseason All-Star despite being promoted to Peoria on June 26
- · MiLB.com Organization All-Star last season
- Did not walk a batter in eight different starts, issued multiple BB in just 9-of-23 starts
- Did not surpass 100 pitches in any start last season, season high was 99 on Aug 10 at Beloit
- Two-time All-Pac12 selection at UCLA

Ve opponent

- Served as team's closer as a freshman (7 saves) and was converted to a starter as a sophomore when he served as the Bruins' Friday Night Starter (8-5, 3.28 ERA)
- Played for the Orleans Firebirds in the Cape Cod League in 2021
- Was on the USA Baseball 18U Team, won silver medal in South Korea at 2019 World Cup
- Selected by the Cardinals as a draft-eligible sophomore

2024 HIGHS/LOWS	CAREER HIGHS/LOWS
•	
Low Runs 1 (4/21 @AMA)	Low Runs0 (6x)
High Runs8 (4/16 @AMA)	High Runs8 (4/16 @AMA)
Low Hit2 (twice)	Low Hit0 (6/4/23 v DBT)
High Hits8 (4/16 @AMA)	High Hits8 (4x)
Innings6.0 (4/21 @AMA)	Innings7.0 (8/10/23 @BEL)
Walks4 (4/27 v ARK)	Walks4 (4/27 v ARK)
K's 4 (twice)	K's8 (6/23/23 @DBT)

LOCATION & ROLE								LEFT,	/RIG	HT	SPL	.ITS		
								I	AVG	AB	Н	HR	BB	SO
Home	1	1	5.63	2	8.0	5	2	vs. Left:	.462	13	6	1	3	1
Road	1	1	10.57	2	7.2	9	2	vs. Right:	.222	54	12	3	6	14
Starter								TOTALS:	.265	67	18	4	9	15
Relief	0	0			0.0	0	0	1		-		•	-	

CAREER STATISTICS											
Season	Team	G(GS)	W-L	ERA	ΙP	Н	R	ER	HR	BB	SO
2023	PMB	12(12)	6-3	1.89	62.0	41	14	13	4	9	68
2023	PEO	11(11)	3-3	3.08	61.1	57	23	21	2	18	55
2023	Total	23(23)	9-6	2.48	123.1	98	37	34	6	27	123
2024	SGF	4(4)	2-2	8.04	15.2	18	17	14	4	9	15
TOTAL	S	27(27)	11-8	3.11	139.0	116	54	48	10	36	138

AOUL	PUNCIN									
Орр	Record	ERA	ΙP	Н	R	ER	HR	BB	SO	AVG
AMA	1-1	10.57	7.2	10	9	9	2	5	8	.303
ARK	0-1	12.00	3.0	6	6	4	1	4	4	.375
CC										
FRI										
MID										
NWA										
SA										
TUL										
WCH	1-0	1.80	5.0	2	2	1	1	0	3	.111

MONT	H-BY-M	10NT	1							
Month	Record	ERA	ΙP	Н	R	ER	HR	BB	SO	AVG
April	2-2	8.04	15.2	18	17	14	4	9	15	.269

**SATURDAY'S STARTER:** Right-hander **Ian Bedell** makes gets the nod for the Cardinals on Saturday night in game five of six in Tulsa this week at ONEOK Field.



## **BIRDS AT BAT**

#### NOAH MENDLINGER • INF

Non-Drafted Free Agent, 2021 I Georgia College & State

3

 SERIES: 0-3
 APR: .275 (19-69), 5 2B, 13 RBI

 STREAK: 0 (0-6, 2G)
 LONGEST STRK: 10 (4/9-21)

 vs LHP: .250 (4-16), 2B
 vs RHP: .268 (15-56), 4 2B

 MULTI-HIT GMS: 5 (3, 4/9 v WCH)
 RISP: .333 (7-21), 14 RBI

 MULTI RBI GMS: 4 (3, twice)
 RISP, 2 OUT: .400 (4-10)

- Rated as having the "Best Strike Zone Discipline" in the organization by Baseball America
- Split 2023 between High-A Peoria and Springfield, combining to hit .294 with 5 HR and 51 RBI and in 111 total games

L/R • 5-9, 180 • Atlanta, GA

R/R • 6-2, 205 • Panama City, Fl

R/R • 6-1, 250 • Montague, MI

- » .425 OBP last season ranked 2nd among all qualified Double-A players and 3rd among all Cardinals minor leaguers
- Led Springfield with a .299 average and led the Texas League with a .422 OBP in 95 games with the Cardinals last season. Registered 55 BB while stirking out only 43 times
- » Broke camp with Peoria and played in 16 games before beign promoted to Springfield
- » Played with Team Israel in the 2023 World Baseball Classic, starting all 4 games and going 3-for-10
- » Texas League Player of the Week May 22-28

#### RJ YEAGER • INF

Non-Drafted Free Agent, 2022 I Mississippi State

4

SERIES: 1-8, 2B, RBI APR: .284 (23-81), 5 HR, 19 RBI STREAK: 1 (1-4), 2B LONGEST STRK: 11 (4/6-19) vs LHP: .269 (7-26), 2 HR vs RHP: .288 (17-59), 2B, 3 HR MULTI-HIT GMS: 6 (3, 4/27 v ARK) RISP: .250 (7-28), 13 RBI MULTI RBI GMS: 3 (3, twice) RISP, 2 OUT: .273 (3-11) LAST HR: 4/25 v ARK (2-run off Danny Wirchansky)

- Had an 11-game hitting streak to start the season (April 6-19)
- Split 2023 between Low-A Palm Beach and High-A Peoria, hitting a combined .290 with 14 HR and 65 RBIs in 126 games
- » Tied for the Cardinals MiLB lead with 30 doubles and ranked in the top 10 in hits (4th), runs (6th), OPS (.834, 7th), batting average (8th), SLG (8th), triples (9th), HR (10th) and RBIs (10th)
- » Spent 5th collegiate season at Mississippi State where he hit .317 with 18 HR and 56 RBIs and was named 1st team SEC and a 3rd team All-American
- » Spent first four college years at Mercer
- Father, Ryan, was drafted by the Red Sox out of Port St. Joe HS in Port St. Joe, FL in 29th round of 1997 draft

#### JACOB BUCHBERGER • INF

Non-Drafted Free Agent, 2020 I Davenport University

5

SERIES: 1-4, 2B, R
STREAK: 2 (2-8), 2B, HR
VS LHP: .320 (8-25), HR
MULTI-HIT GMS: 2 (2, twice)
MULTI RBI GMS:

APR: .219 (13-60), HR, 5 RBI
LONGEST STRK: 8 (4/14-25)
VS RHP: .154 (6-39), 2B, 3B
RISP: .130 (3-23), 4 RBI
RISP, 2 OUT: .000 (0-10)

MULTI RBI GMS: RISP, 2 OUT: LAST HR: 4/28 v ARK (solo off Ben Onyshko)

R/R • 6-0, 200 • Valencia, Venezuela

R/R · 6-2, 230 · Asheville, NC

L/R • 6-2, 225 • St. Louis, MO

- Spent all of 2023 in Springfield and hit .239 with 18 HR and 49 RBIs in 117 games His 18 home runs tied for 4th most among Carindals minor leaguers and were also a career-high
- » Played in 5 games with Springfield in 2022
- » Spent most of 2022 with High-A Peoria, batting .252 with 9 HR in 94 games
- » Spllt first season in professional baseball between Low-A Palm Beach and Class-A Peoria
- » Signed with the Carinals as a NDFA after the five-round 2020 draft out of Div II Davenport University in Michigan
- » Named 3rd-team All-American in 2019 at Davenport hitting a team-high .429 with 8 HR and 40 RBIs
- » Also played one season on the Davenport football team

#### JEREMY RIVAS • INF

International Free Agent, 2019

8

SERIES: 1-6, BB, R APR: .294 (20-68), 2 2B, 3B, 8RBI STREAK: 1 (1-3) LONGEST STRK: 5 (twice) vs LHP: .417 (10-24), 2B, 3Bvs RHP: .234 (11-47), 2B MULTI-HIT GMS: 5 (3, 4/7 @ARK) RISP: .280 (7-25), 8 RBI MULTI RBI GMS: 1 (2, 4/21 @AMA) RISP, 2 OUT: .231 (3-13) LAST HR:

- Batted .209 with 3 HR and 39 RBIs while adding 18 2B and 22 SB in 115 games with High-A Peoria in 2023
- In 117 games with Low-A Palm Beach in 2022 batted .245 with 2 HR and 37 RBIs
- Played in 48 games in the rookie level Florida Complex League in 2021, his first in affiliated baseball

#### AARON McKEITHAN • C

16th Round, 2021 I UNC Charlotte

11

SERIES: 1-4

STREAK: 1 (1-4)

VS LHP: .556 (5-9), HR

WULTI-HIT GMS: 3 (3, twice)

MULTI-RBI GMS: 1 (3, 4/7 @ARK)

LONGEST STRK: 6 (4/7-25)

VS RHP: .350 (7-20), 2B, 3B

MULTI-HIT GMS: 3 (3, twice)

RISP: .333 (2-6), 3 RBI

MULTI RBI GMS: 1 (3, 4/7 @ARK)

RISP, 2 OUT: .000 (0-2)

LAST HR: 4/7 @ARK (3-run off Danny Wirchansky)

- » Went 3-for-4 with 3 RBIs in his Springfield debut on 4/7 @ARK, including a 3-run HR in his first AB
- » Registered a .266 batting average with 5 HR and 35 RBIs in 2023 at High-A Peoria
- » Split 2022 between Low-A Palm Beach and Peoria and hit .275 with 5 HR and 30 RBIs with 13 2B in 84 games between the two levels
- » Played in 22 games with Palm Beach in 2021 after signing with the Cardinals
- Named Conference USA 2nd team in 2021 at UNC Charlotte when he hit .278 with 3 HR
   Transferred to Charlotte from State College of Florida after starting his collegiate career at Tulane
- » Brother Joel is the hitting coach for the Cincinnati Reds and brother Joel is MLB asisstant for the
- >> Brother Joer is the hitting coach for the Chichman Heds and prother Joer is MLD assistant for the Pittsburgh Pirates

  Conditions | Grant Property | Pittsburgh | Pittsburgh
- » Grandfather, Jerry Sr., spent 7 seasons in the Cardinals organization from 1951-58

#### WADE STAUSS • C

Non-Drafted Free Agent, 2021 I Southest Missouri State

16

 SERIES: 1-2, RBI, R
 APR: .136 (3-22), 3 RBI, 4 R

 STREAK: 2 (2-6)
 LONGEST STRK: 2 (4/28-)

 vs LHP: .167 (1-6)
 vs RHP: .125 (2-16), 3 BB

 MULTI-HIT GMS:
 RISP: .143 (1-7), 3 RBI

 MULTI RBI GMS: 1 (2, 4/13 v WCH) RISP, 2 OUT: .250 (1-4)

- Played in 28 games in Springfield in 2023, batting .184 (14-for-76) with 1 HR Split 2022 between High-A Peoria and Low-A Palm Beach batting a combined .199 with 3 HR and 10 RBIs in 54 games
- » Played in 15 games with Palm Beach in 2021 after signing
- » HIt 4 HR in just 17 games in COVID-shortened 2020 seaosn at SE Missouri State
- » Missed all but 11 games in 2019 due to a concussion
- » Made 40 starts at C as a freshman in 2018
- Hit .508 with 7 HR as a high school senior at Lafayette HS in Wildwood, MO, a suburb of St. Louis



## BIRDS AT BAT

#### BRYAN TORRES • INF

L/R • 5-11, 185 • Caquas, Puerto Rico

Free Agent, 2023 I Academia Cristiana Elohim (Puerto Rico)

SERIES: 3-8, 2B, 3 RBI APR: .353 (24-68), 7 2B, 11 RBI STREAK: 0 (0-3, 1G) LONGEST STRK: 5 (twice) vs LHP: .273 (6-22), 2 2B vs RHP: .367 (18-49), 5 2B

MULTI-HIT GMS: 7 (3, 3x) RISP: .353 (6-17), 11 RBI MULTI RBI GMS: 3 (3, 4/30 @TUL) RISP, 2 OUT: .143 (1-7)

LAST HR:

- Signed by the Cardinals as a minor league free agent on Sept 21, 2023
- Spent each of the last two seasons with the Milwaukee Milkmen of the American Association
- Named Independent/Partner League Player of the Year by Baseball America in 2023 after leading the American Association with a .370 batting average, 71 SB and a .464 OBP
- Won back-to-back American Association batting titles in 2022 (.374) and 2023 (.370)
- Named MVP of the Puerto Rican Winter League MVP in 2023
- Spent the 2021 season with Double-A Richmond Flying Squirrels (SF) and batted .280 in 43 games
- Originially signed by the Milwaukee Brewers as a NDFA in July 2015
- Played in the Brewers organization for the first 5 years of his professional career (2015-19)
- Selected in the Triple-A phase of the Rule 5 Draft by the Giants from the Brewers in December 2019

## CHANDLER REDMOND • INF

L/R • 6-2, 230 • Columbia, SC

R/R • 6-0, 200 • Bridgeport, CT

L/L • 5-10, 180 • Newport Beach, CA

L/R • 6-1, 220 • Calgary, AB

SERIES: 0-3 APR: .238 (15-63), 2 HR, 9 RBI STREAK: 0 (0-3, 1G) LONGEST STRK: 4 (twice) vs LHP: .188 (3-16), HR vs RHP: .240 (12-50), 2B, HR MULTI-HIT GMS: 3 (2, 3x) RISP: .304 (7-23), 7 RBI MULTI RBI GMS: 2 (2, twice) RISP, 2 OUT: .273 (3-11)

LAST HR: 4/23 v ARK (2-run off Peyton Alford)

- Tied Springfield record for career HR (59) with a go-ahead two-run shot in the bottom of the 8th against Arkansas on April 23
- Springfield Cardinals career record holder for RBIs (205)
- Hit a career-high and Texas League-leading 31 home runs with Springfield in 2023, ranking 2nd in franchise history for home runs in a single season (Matt Adams, 32 in 2011)
- Ranked among top-10 in Double-A in HR (1st), RBI (4th), runs (4th), TB (t4th), XBH and BB
- Named Double-A All-Star by MLB Pipeline (.256, 31 HR, 92 RBI)
- Hit for the "home run cycle" at Amarillo on August 10, 2022, setting a franchise record for home runs (4) and RBIs (11) in a game
- Joined former Cardinals Double-A (Arkansas) farmhand Tyrone Horne (July 27, 1998 at San Antonio) as only other known professional baseball player to accomplish feat

#### CHRIS ROTONDO • OF

32nd Round, 2019 I Gardner-Webb

19th Round, 2022 I Villanova

SERIES: 1-3, R APR: .109 (5-46), 2B, RBI, 5R, SB ' STREAK: 1 (1-3) LONGEST STRK: 1 (5x) vs LHP: .167 (3-18) vs RHP: .071 (2-28), 2B MULTI-HIT GMS: RISP: .251 (2-16) MULTI RBI GMS: RISP, 2 OUT: .000 (0-7) LAST HR:

- Spent 2023 split between Low-A Palm Beach (77 G) and High-A Peoria (39 G)
- Hlt .277 with 5 HR and 28 RBIs while adding 12 2B in 39 games with Peoria
- Led Palm Beach with 5 3B despite playing just 77 games
- Tied for the organizational lead among Cardinals minor leaguers in 2023 with 30 2B
- Batted .312 in 24 games with Palm Beach after signing with the Cardinals in 2022
- Is a perfect 21-for-21 in career SB attempts
- 1st team All-Big East in 2022 when he batted .359 with 12 HR and 37 RBIs while adding 15 2B and 14 SB
- Played in 177 consecutive games with 165 straight starts with Villanovafrom 2018-22
- Tied for Villanova program record with 15 career 3B

#### NATHAN CHURCH • OF

11th Round, 2022 I UC Irvine

SERIES: 1-8, 2B, RBI APR: .349 (29-86), 3 HR, 16 RBI STREAK: 0 (0-4, 1G) LONGEST STRK: 13 (4/14-30) vs LHP: .385 (10-26), HR vs RHP: .313 (20-64), 3 2B, 2 HR MULTI-HIT GMS: 6 (4, 4/20 @AMA) RISP: .300 (9-30), 17 RBI MULTI RBI GMS: 4 (3, twice) RISP, 2 OUT: .222 (2-9) LAST HR: 4/20 @AMA (solo off Dylan File)

- Team-high 13-game hitting streak from April 14-30, going 20-for-53 (.377) with 5 2B and 2 HR
- Texas League Player of the Week for April 15-22, going 9-for-25 with 2 HR and 8 RBIs at Amarillo Spent first full season at High-A Peoria batting .279 with 3 HR and 44 RBIs while adding 24 2B and 21 SB in 119 games with the Chiefs
- Led the Midwest League (and all of High-A) with 127 hits
- Ranked in top-10 of Cardinals minor leaguers in hits, 2B, and SB
- Played in 27 games at Low-A Palm Beach after signing in 2022, batting .189 with 1 2B and 1 3B
- Set UC Irvine school record for hits (100) in 2021
- Batted .341 in 120 games over 3-year college career, adding 12 HR, 104 RBI with 33 2B and 10 3B
- Played for State College of the MLB Draft League in 2021

#### MATT LLOYD • OF

Free Agent, 2023 I Indiana

SERIES: 2-8, BB APR: .253 (19-75), 3 HR, 14 RBI STREAK: 4 (4-17), 2B, HR LONGEST STRK: 5 (4/20-25) vs LHP: .233 (7-30), 2B vs RHP: .271 (13-48), 2 2B, 2 HR RISP: .241 (7-29), 14 RBI MULTI-HIT GMS: 4 (2, 4x) MULTI RBI GMS: 3 (4, 4/24 v ARK) RISP, 2 OUT: .200 (3-15) LAST HR: 4/28 v ARK (grand slam off Ben Onyshko)

- Hit a go-ahead 3-run HR off Jarrod Solomon in the bottom of the 8th on April 14 to complete a 7-run comeback and defeat Wichita 8-7, setting a new franchise record with the club's 9th straight win
- Signed by the Cardinals as a minor league free agent on Dec 20, 2023
  Spent the 2023 season in the American Association with the Sioux City Explorers where he hit .321
- with 14 HR and 61 RBIs while adding 27 2B and registering a .941 OPS
- Named the starting 3B for the American Association West Division All-Star Team
- Originally selected by the Cincinnati Reds in the 15th round of the 2019 draft out of Indiana Reached Double-A Chattanooga with the Reds in 2022 and batted .187 with 2 HR in 20 games
- Split 2021 between the ACL (4 G) and Double-A Chattanooga (32 G), and 2019 between rookie-level Billings and Class-A Dayton
- 2x 1st team all-Big Ten at Indiana where he was a two-way player also serving as the team's closer

#### JIMMY CROOKS • C

L/R • 6-1, 230 • Euless, TX Cardinals Top 30 Prospect: #11 (MLB Pipeline), #15 (Baseball America)

4th Round, 2022 I Oklahoma

Spent 10 days (April 20-30) on the IL with a minor leg injury SERIES: 0-3, BB APR: .344 (11-32), 2B, HR, 6 RBI STREAK: 0 (0-9, 3G) LONGEST STRK: 4 (4/11-16)

vs LHP: .250 (2-8) vs RHP: .333 (9-27), 2B, HR MULTI-HIT GMS: 4 (3, 4/5 @ARK) RISP: .231 (3-13), 6 RBI

MULTI RBI GMS: 1 (3, 4/16 @AMA) RISP, 2 OUT: .167 (1-6)

LAST HR: 4/16 @AMA (solo off Jamison Hill)

- Batted .271 with 12 HR and 73 RBIs while adding 29 2B in 114 games with High-A Peoria in 2023
- Named to the Midwest League Post-Season All-Star team, Player of the Month in August
- Ranked 3rd among Cardinals minor leaguers in 2B and 5th in RBIs
- Opened season batting .197 with 11 XBH over first 44 games, ended campaign batting .312 with an .874 OPS over final 73 games
- Batted .186 (8-for-43) with 2 2B and 5 RBIs in 14 games with the Scottsdale Scorpions of the AFL
- Invited to MLB Spring Training for second straight season Was first position player drafted by Cardinals in 2022 draft
- Hit a pair of three-run HRs in the 2022 College World Series against Texas A&M
- Registered a .297 batting average and .913 OPS in two years at Oklahoma
- Played COVID-shortened 2020 season at McLennan College in Waco, TX



#### BIRDS AT BAT

#### MIKE ANTICO • INF

8th Round, 2021 I Texas

LAST HR:

SERIES: 0-4 MAY: .000 (0-4) LONGEST STRK: STREAK: 0 (0-1, 1G) vs LHP: .000 (0-1) vs RHP: .000 (0-3) MULTI-HIT GMS: RISP: .000 (0-1) MULTI RBI GMS: RISP, 2 OUT:

- Began the season with Triple-A Memphis where he hit .200 with 2 2B and 3 RBIs in 14 games Spent all of 2023 with Springfield, batting .265 with 18 HR and 72 RBIs in 127 games and was selected as an organizational All-Star by MLB.com
- Added 23 2B, 5 3B and led the club with 126 H and 52 SB, which ranked 2nd among all Cardinal minor leaguers
- Entered last season as the "Fastest Baserunner" and "Best Defensive OF" in the organization by Baseball America
- Went 4-for-11 with 1 HR and 4 RBIs against Arkansas in the Texas League playoffs last season
- Led all Cardinals minor leaguers in SB and BB in 2022 when he split the season between High-A Peoria and Springfield
- Played for Salt River in the Arizona Fall League in 2022
- Began his college career at St. John's before transferring to Texas

#### CARDINAL BULLPEN

SNK, SL, SWP, CRV

#### NICK RAOUET • LHP

Free Agent, 2024 I William & Mary

LAST WIN: LAST SAVE: LNGST APP: 3.1 (4/24 v ARK) SHORTEST: 0.1 (4/13 v WCH) MOST K's: 5 (4/24 v ARK) MOST BB: 2 (4/13 v WCH) vs LHH: .227 (5-22), 6K INHERITED/STRANDED: 8/4 LAST HR ALLWD: vs RHH: .111 (3-27), 9K

- Returned to pro baseball after a three-year absence with the York Revolution of the Atlantic League Went 13-7 with a 3.71 ERA in 24 starts, striking out 133 while walking only 40 in 145.2 IF
- Opponents batted just .236 against the lefty
- Was out of baseball in 2021 & 22 working in finance following the cancelled season of 2020 due to
- Went 11-9 with a 4.07 ERA as a 23-year-old at High-A Potomac (WSH) in 2019, with a team-high 122 K
- Split the 2018 season between Class-A Hagerstown and Potomac

#### L/R • 6-0, 215 • Boalsburg, PA

/R • 5-9. 200 • Colts Neck. NJ

LAST 5 APPEARANCES											
DATE	OPP	DEC	ΙP	Н	R	ER	BB	SO	HR		
4/18	@AMA	HLD	1.2	0	0	0	1	3	0		
4/21	@AMA	HLD	2.0	0	0	0	1	1	0		
4/24	ARK		3.1	2	0	0	1	5	0		
4/27	ARK		3.0	3	0	0	1	2	0		
5/1	@TUL		1.2	2	0	0	1	2	0		

- Originally drafted by the Washington Nationals in the 3rd round of the 2017 draft out of William & Mary
- Began his collegiate career at North Carolina in 2015
- Signed by the Cardinals on January 16, 2024

#### EONARDO TAVERAS • RHP

4S FB, CH, SL

International Free Agent, 2016

LAST SAVE: 4/14 v WCH LAST WIN: 4/6 @ARK LNGST APP: 1.2 (twice) SHORTEST: 0.1 (4/24 v ARK) MOST K's: 3 (4/6 @ARK) MOST BB: 3 (4/12 v WCH) vs LHH: .273 (3-11), 4K INHERITED/STRANDED: 3/2 vs RHH: .111 (2-18), 4K LAST HR ALLWD:

- Made 11 appearances with High-A Peoria in 2023 going 1-1 with a 3.10 ERA and 2 saves, racking up 38 K in 20.1 IP while holding opponents to a .153 BAA Suspended 80 games for testing positive for performance-enhancing substance on June 5, 2023
- Split 2022 between Peoria and Springfield, combining to go 3-2 with 4 saves and a 5.72 ERA in 35 appearances
- has made 7 appearances (all in 2022) above A-ball (all with Springfield in 2022) and allowed 7 ER in 9.1 IP with 11 BB and 10 K (6.75 ERA)
- Ranked 5th among Cardinals minor leaguers in K/9 IP in 2022 (13.8)

# R/R • 6-5, 230 • La Vega, Dominican Republic

**LAST 5 APPEARANCES** DATE **OPP** DEC IΡ Н R ER BB SO HR **WCH** SV 0 n 0 4/14 1.0 0 0 0 4/19 @AMA 1.0 0 0 0 1 1 1 4/24 ARK HLD 0.1 0 0 0 1 0 4/26 ARK 0 2 0 12 2 0 1 4/28 **ARK** 1.0 0 0 0 0 0 0

- Made 41 appearances with Peoria in 2021 and 21 appearances across four levels in 2019, his first season in the US
- Spent 2018 & 19 in the Dominican Summer League
- Signed with the Cardinals on Sept 12, 2016

#### RYAN SHREVE • RHP

Rule 5 (MIN), 2022 | Pacific

SNK, CT, SL, CH

R/R • 6-6, 220 • Sherman Oaks, CA

LAST WIN: 4/14 v WCH LAST SAVE: LNGST APP: 3.0 (4/19 @AMA) SHORTEST: 1.0 (4/30 @TUL) MOST K's: 4 (4/19 @AMA) MOST BB: 1 (twice) vs LHH: .000 (0-5), 4K INHERITED/STRANDED: 8/7 vs RHH: .097 (2-31), 8K LAST HR ALLWD: 4/11 v WCH

- Served as a workhorse out of the Springfield bullpen in 2023, logging a team-high 44 appearances
- Tied for 6th among Cardinals minor leaguers in total appearances in 2023
- Went 4-4 with a 4.54 ERA, striking out 63 to 27 walks in 71.1 IP while allowing a .264 BAA Acquired during the Triple-A Pase of the Rule 5 Draft from the Minnesota Twins on Dec 7, 2022
- Made 28 appearances (2 starts) with High-A Cedar Rapids in the Twins system in 2022, going 1-3 with a 3.08 ERA with 39 whiffs in 38 IP
- Pitched across three levels in 2021 (FCL, Low-A, High-A) going 5-4 with a 3.63 ERA in 29 total appear-

LAST 5 APPEARANCES												
DATE	OPP	DEC	ΙP	Н	R	ER	BB	SO	HR			
4/11	WCH		2.0	1	1	1	1	2	1			
4/14	WCH	W	2.0	0	0	0	0	3	0			
4/19	@AMA		3.0	1	0	0	0	4	0			
4/26	ARK		1.2	0	0	0	1	2	0			
4/30	@TUL		1.0	1	1	0	0	0	0			

- Originally selected by the Twins in the 16th round of the 2019 draft out the University of the Pacific
- Father, Ken, played basketball at Denison University



## CARDINAL BULLPEN

4S FB, CT, CH, SL

SNK, SL, CT

4S FB, CRV, SPL

4S FB, CT, CH, SL

#### AN BEDELL • RHP

4th Round, 2020 I Missouri

#### R/R • 6-2, 214 • Davenport, IA

Cardinals Top 30 Prospect: #19 (MLB Pipeline)

LAST SAVE: 4/17 @AMA LAST WIN: 4/12 v WCH LNGST APP: 5.1 (4/23 v ARK) SHORTEST: 4.0 (4/17 @ AMA) MOST K's: 7 (4/12 v WCH) MOST BB: 3 (twice)

vs LHH: .333 (8-24), 4K INHERITED/STRANDED: vs RHH: .208 (10-48), 17K LAST HR ALLWD: 4/28 v ARK **DATE** OPP DEC <u>HR</u> **WCH** 2 3 4/12 W 5.0 3 2 7 1 4/17 @AMA SV 4.0 0 0 2 6 0 4/23 ARK 5.1 8 4 4 0 4 2 4/28 **ARK** 5.0 6 3 4 1

**LAST 5 APPEARANCES** 

- Earned first career save with 4.0 shutout innings in a 5-1 win over Amarillo on April 17
- Started his first appearance of 2024, allowing 2 R on 3 with 7 K in game 2 of a doubleheader vs Wichita
- Spent all of 2023 with High-A Peoria and made 27 appearances (19 starts) going 4-2 with a 2.44 ERA and a team-leading 106 K with just 34 BB in 96.0 IP
- Led all Cardinals minor leaguers in ERA, while finishing 5th in WHIP (1.15) and 6th in stirkeouts (106) Split 2022 between the FCL and Low-A Palm Beach making 6 appearances while recovering from Tommy John surgery
- Undewent Tommy John surgery in May 2021

- Made 2 appearances with Peoria in 2021 before his elbow injury and went 0-1 with a 10.13 ERA
- Served is Mizzou's Friday night starter in the shortened 2020 campaign (2-2, 3.70 ERA in 4 starts)
- Won 2019 Cape Cod League "Outstanding Pitcher Award" after going 4-0 witha 0.59 ERA with 36 K over 6 starts with the Wareham Gatemen
- Was the starting pitcher for the West All-Star Team in the Cape Cod All-Star Game
- Went 3-1 with a 1.56 ERA out of the Mizzou bullpen with 36 K in 40.1 IP as a sophomore in 2019
- Has an identical twin brother

#### MATT SVANSON • RHP

Trade with TOR, 2023 | Lehigh

#### R/R • 6-5, 235 • Lake Zurich, IL

LAST WIN: LAST SAVE: 4/24 v ARK LNGST APP: 2.0 (twice) SHORTEST: 1.0 (5x) MOST K's: 3 (twice) MOST BB: 2 (4/26 v ARK) vs LHH: .250 (2-8), 2K INHERITED/STRANDED: 2/1 vs RHH: .324 (11-34), 9K LAST HR ALLWD: 4/11 v WCH

OPP BB DATE DEC SO IΡ Н R EF HR 4/16 @AMA 1.0 4 3 3 0 1 0 4/19 @AMA 2.0 0 0 1 3 0 @AMA SV 1.0 2 0 0 0 4/21 1 1 4/24 ARK SV 1.0 0 0 0 2 0 ARK 2 3 n 2 0 0 4/25 1.0

**LAST 5 APPEARANCES** 

- Acquired from the Toronto Blue Jays in exchange for SS Paul DeJong and cash considerations in Aug
- Made 15 appearances with Springfield in 2023 after being acquired and went 2-0 with a 3.00 ERA and 5 saves, striking out 25 with just 5 BB in 21 IP
- Made 26 appearances between Low-A Dunedin and High-A Vancouver in the Blue Jays system before the trade last season, going 4-1 with 6 saves while allowing just 4 ER and 39 K in 32.1 IF
- Made 9 starts with Dunedin before being converted to a reliever and making 13 relief appearances with Vancouver in 2022
- Originally selected by the Toronto Blue Jays in the 13th round of the 2021 draft out of Lehigh
- Threw two perfect games in high school, including one in his first varsity start

#### JACK RALSTON • RHP 7th Round, 2019 I UCLA

#### R/R • 6-6, 250 • Santa Clarita, CA



I AST WIN: LAST SAVE: LNGST APP: 1.0 (4x) SHORTEST: 1.0 (4x) MOST K's: 1 (twice) MOST BB: 3 (4/12 v WCH) vs LHH: .400 (2-5) INHERITED/STRANDED: vs RHH: .333 (4-12), 2K LAST HR ALLWD: 5/1 @TUL (2)

, -												
LAST 5 APPEARANCES												
DATE	OPP	DEC	ΙP	Н	R	ER	BB	SO	HR			
4/12	WCH		1.0	0	0	0	3	1	0			
4/20	@AMA		1.0	2	1	1	0	1	1			
4/27	ARK		1.0	2	3	3	1	0	1			
5/1	@TUL		1.0	2	4	4	2	0	2			

- Began 2023 wtih Springfield and pitched to a 9.00 ERA through 13 appearances before being sent to High-A Peoria at the beginning of July
- Pitched well with the Chiefs, going 1-1 with a 1.89 ERA and a save, striking out 31 batters in just 19 IP and earning a promotion back to Springfield in September
- Finished the season allowing 4 ER over 5.1 IP in 4 September appearances with Springfield
- Opponents batted just .180, but the right-hander walked 31 batters in 36.1 IP across the two levels
- Went 2-1 with a 4.00 ERA in 22 appearances across three levels (FCL, Low-A Palm Beach, Peoria) in 2022, striking out 38 while walking 24 in 27 IP
- Started 11 games (28 total appearances) in 2021 with Peoria and went 2-5 with a 3.49 ERA to go along with 2 saves
- Racked up 101 K with 36 BB in just 67 IP in 2021
- Dick Howser Trophy Semifinalist in final year at UCLA in 2019
  - Won his first 11 decisions at UCLA before a loss to Loyola Marymount in the NCAA Regional

#### TRENT BAKER • RHP

9th Round, 2021 I Angelo State

# R/R • 6-3, 243 • Austin, TX

LAST WIN: 4/7 @ARK LAST SAVE: LNGST APP: 5.0 (4/7 @ARK) SHORTEST: 3.1 (twice) MOST K's: 6 (4/20 @AMA) MOST BB: 3 (3x) vs LHH: .300 (6-20), 2K INHERITED/STRANDED: 4/3 vs RHH: .286 (12-42), 14K LAST HR ALLWD: 4/26 v ARK

- LAST 5 APPEARANCES OPP DEC BB SO DATE IΡ Н R HR @ARK 5.0 W 0 0 2 2 4/7 4 0 4/14 WCH 3.1 5 5 4 4 5 1 4/20 @AMA 3.1 5 3 3 3 6 0 4/26 ARK ı 4 1 3 3 3 3 1
- Made 23 appearances (22 starts) with High-A Peoria in 2023 and went 7-9 with a 3.69 ERA
- Struck out 105 batters while walking just 26 in 119.2 IP
- Rated as the #28 prospect in the Cardinals organization entering last season by Baseball America
- In his full-season debut in 2022 went 9-7 with a 3.14 ERA and 138 K in just 123.1 IP 25 appearances (all starts) Led the Florida State League in wins, ERA, starts, IP, and strikeouts, and his 138 K set the Palm Beach
- single-season franchise record
- Non-roster invitee to MLB Spring Training in 2022

- Led Angelo State to the Div II College orld Series in 2021, going 13-1 with a 2.11 ERA and 121 K in 106.2 IP and was named Lone Star Conference Pitcher of the Year
- Rams were eliminated by Wingate in the semifinals
- Gary Gaines, head football coach of Permian HS and the focus of the book and film Friday Night Lights is also a graduate of Angelo State



#### CARDINAL BULLPEN

4S FB, SL

4S FB, SL, CH, SWP

#### ANDREW MARRERO • RHP

R/R • 5-10, 196 • New Haven, CT

18th Round, 2021 I Connecticut

LAST SAVE: 4/12 v WCH

LAST WIN: LNGST APP: 2.0 (4/27 v ARK) SHORTEST: 0.1 (4/18 @AMA) MOST K's: 4 (4/27 v ARK) MOST BB: 4 (4/27 v ARK) vs LHH: .143 (1-7), 5K INHERITED/STRANDED: vs RHH: .381 (8-21), 4K LAST HR ALLWD:

- Made a team-high 38 appearances in 2023 with High-A Peoria and went 4-8 with a 4.05 ERA and led the club with 11 saves
- Registered 85 K with 38 BB while allowing just 45 hits (.207 BAA) in 60 IP
- Led all Cardinals minor leaguers in K/9 IP (12.75)
- Entered 2023 with the "Best Slider" in the Cardinals system according to Baseball America
- Led the Florida State League with 11 saves in 2022 with Low-A Palm Beach (0-4, 1.27 ERA)
- Selected as an organizational all-star by MiLB.com following the 2022 season
- 1.27 ERA was the 4th-lowest single-season ERA by a Palm Beach pitcher

LAST 5 APPEARANCES											
DATE	OPP	DEC	ΙP	Н	R	ER	BB	SO	HR		
4/12	WCH	SV	1.0	2	0	0	1	1	0		
4/18	@AMA	BS, L	0.1	3	5	5	1	1	0		
4/20	@AMA		1.0	2	1	1	0	1	0		
4/27	ARK		2.0	0	1	1	4	4	0		
5/1	@TUL		1.0	2	1	1	2	0	0		

Wilbur Cross HS career record-holder in strikeouts (242)

#### EX CORNWELL • LHP

L/L • 6-1, 210 • La Cañada, CA

15th Round, 2021 I Southern California LAST WIN: 4/23 v ARK

4S FB, CH, CT, CRV, SPL LAST SAVE:

LNGST APP: 5.0 (4/17 @ AMA) SHORTEST: 3.0 (4/28 v ARK) MOST K's: 5 (twice) MOST BB: 2 (twice) INHERITED/STRANDED: vs LHH: .286 (4-14), 7K vs RHH: .367 (18-49), 8K LAST HR ALLWD: 4/28 v ARK

- Split the 2023 season between High-A Peoria and Springfield mainly in the starting rotation, going a combined 7-3 wiht a 2.87 ERA
- In 7 appearances (all starts) with the Cardinals went 2-1 with a 2.70 ERA
- Made 15 appearances (13 starts) with the Peoria Chiefs going 5-2 with a 2.94 ERA
- Ranked 3rd in the Cardinals organization in ERA last season with a mark of 2.87
- 4th among Cardinals minor leaguers in 2023 with a 4.43 K:BB and ranked 7th in WHIP (1.22)
- Also ranked among the top 10 among Cardinals minor leaguers in K:BB in 2022 with a 3.90 mark
- Went 5-6 with a 5.35 ERA in 15 starts in his final year at USC

LAST 5 APPEARANCES												
DATE	OPP	DEC	ΙP	Н	R	ER	BB	SO	HR			
4/11	WCH		4.0	7	2	2	2	2	0			
4/17	@AMA	W	5.0	5	1	1	2	5	0			
4/23	ARK	W	3.2	3	2	1	3	3	1			
4/28	ARK		3.0	7	8	8	3	5	1			

- Made four starts as a redshirt sophomore in the COVID-shortened 2020 campaign, going 2-1 with a 3.66 ERA
- Sat out first two collegiate seasons (2018-19) with an injury
- Selected by the Cubs in the 37th round of the 2017 draft out of Maranatha HS in Pasadena, CA but
- Dad, Craig, played college baseball at UCLA

#### ANDRE GRANILLO •

14th Round, 2021 I UC Riverside

R/R • 6-4, 250 • Hemet, CA

Cardinals Top 30 Prospect: #27 (MLB Pipeline)

LAST WIN: 4/24 v ARK	LAST SAVE: 4/13 v WCH
LNGST APP: 2.0 (3x)	SHORTEST: 0.2 (4/18 @AMA)
MOST K's: 3 (twice)	MOST BB: 2 (twice)
vs LHH: .455 (5-11), K	INHERITED/STRANDED: 3/0
vs RHH: .176 (3-28), 14K	LAST HR ALLWD: 4/11 v WCH

- Enters season having "Best Slider" in the system according to Baseball America
- Selected to MLB Spring Training as non-roster invitee for first time in his career (1 IP, 1 R)
- Has racked up 194 K in 138.2 innings of relief since being drafted in 2021 (12.59 K/9)
- Served as Springfield's closer in 2023, going 3-4 with a 4.42 ERA and his 14 saves led the Texas League
- Pitched for the Scottsdale Scorpions of the AFL last fall
- Pitched to a 6.08 ERA in 9 appearances with Triple-A Memphis at the end of the season
- Made 3 appearances in 2022 with Springfield and allowed 5 ER on 7 hits in 2.0 IP

- **LAST 5 APPEARANCES OPP** DATE DEC IΡ R ER BB SO HR 4/18 @AMA 0.2 0 2 0 0 1 1 4/19 @AMA W 1.0 0 0 2 2 0 0 4/24 ARK BS. W 2 2 2 0 0 1.0 3 4/26 ARK 1.0 0 0 0 0 2 0 4/30 @TUL 1.0 0 0 0 0 2 0
- Split the 2022 season between Low-A Palm Beach and High-A Peoria before being promoted to Springfield, and went 1-5 with 5 saves
- Pitched out of the bullpen in college, with 40 of his 42 career appearances coming in relief



<b>TEAM</b>	
OFFENSE	

Runs	√ WCH
Runs, One Inning	
Fewest Runs	@TUL
Hits	
Fewest Hits (9-inning game)3, 5/1	
Fewest Hits (7-inning game)	
Hits in an Inning	
Doubles	
Triples1	
Home Runs	
Extra Base Hits	
Total Bases27, 4/16	
RBI9	
Walks	
Strikeouts	
HBP2, 4/18 (	
Stolen Bases4	
Caught Stealing	
Runners LOB	
Hit into DP2	twice

#### **PITCHING**

Innings Pitched	
Hits Allowed, One Inning	7, top 9th 4/28 v ARK
Doubles Allowed	
Hit Batters	2, 3x

#### **FIELDING**

Errors	2, 4x
Passed Balls	
Double Plays	2, 6x
Triple Plays	N/A
Stolen Bases Allowed	
Caught Stealing	2, 4/27 v ARK
	•

# **MISCELLANEOUS**

Margin of Victory	8, 4/12 (gm 2) v WCH
Margin of Defeat	11, 5/1 @TUL
Longest Game (Innings)	12, 4/19 @AMA
Longest Game Time (9 Innings)	3:10, twice
Longest Game Time (7 Innings) 2:	15 (Gms 1 & 2) 4/12 v WCH
Longest Game Time (Extra Innings)	3:33, 4/19 @AMA
Shortest Game Time (9 Innings)	2:18, 4/30 @TUL
Shortest Game Time (7 Innings)	1:49, 4/26 v ARK
Shortest Game Time (Extra Innings)	2:59 v WCH

# **INDIVIDUAL**

#### **OFFENSE**

At Bats	6, 4x
Runs Scored	3, twice
Hits	4, Nathan Church 4/20 @AMA
Doubles	1, 33x
Triples	1, 3x
	1, 17x
RBIs	4, Matt Lloyd 4/28 v ARK
Extra Base Hits	1, 52x
Total Bases	7, Nathan Church 4/20 @AMA
Hitting Streak	13, Nathan Church 4/14-30
	2, twice
On-Base Streak	18, Bryan Torres 4/5-
Walks	3, twice
Strikeouts	3, 3x
HBP	1, 14x
Stolen Bases	2, Bryan Torres (3x)
	1, 5x
•	

#### **PITCHING**

1110	, , , , , , , , , , , , , , , , , , ,
Innings Pitched (Starter)	7.0, Tink Hence 4/30 @TUL
Innings Pitched (Reliever)	5.1, Brandon Komar 4/16 @AMA
Fewest IP (Starter)	1.2, Max Rajcic 4/16 @AMA
Runs Allowed	8, twice
Earned Runs Allowed	8, twice
Hits Allowed	8, twice
Walks Allowed	4, 3x
Strikeouts	10, Tink Hence 4/30 @TUL
Doubles Allowed	2, 5x
Triples Allowed	1, Max Rajcic 4/16 @AMA
HR Allowed	3, Tekoah Roby 4/19 @AMA
Wild Pitches	1, 8x
Hit Batters	2, Ian Bedell 4/23 v ARK
Pitches	94, Tink Hence 4/30 @TUL

#### **FIELDING**

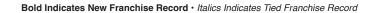
Errors	1, 16x
Passed Balls	N/A
Caught Stealing	1, 3x

# TEAM (cont.) **STREAKS**

Winning Streak	
Losing Streak	4, April 25-28
Home Winning Streak	
Home Losing Streak	4, April 25-
Road Winning Streak	3, April 5-7
Road Losing Streak	1, 4x

#### **ATTENDANCE**

Largest Home Crowd	6,083, 4/27 v ARK
Smallest Home Crowd	2,546, 4/11 v WCH
Total Home Crowd	45,659
Average Home Crowd	4,565.9
Largest Road Crowd	7,409, 5/1 @TUL
Smallest Road Crowd	3,850, 4/7 @ARK
Total Road Crowd	53,790
Average Road Crowd	4,890





INNIN	IG-RY-	INNING	SCORING
	10 01	114141140	

	1	2	3	4	5	6	7	8	9	10+	<u>Total</u>
<b>Cardinals</b>	15	9	16	13	24	22	9	15	2	7	132
OPPONENT	13	20	16	18	11	6	7	16	16	1	124

OPPONENT 1	3	20	16	18
CARDINALS RI	ECO	RD WH	EN	
Overall First Half Second Half				15-8 15-8
April May June July August September				15-7 0-1
Home Road				8-4 7-4
Day Games Night Games				4-2 11-6
vs. North vs. South				12-5 3-3
vs. RH Starters vs. LH Starters				9-6 6-2
Cardinals Score 1st Opponents Score 1st Cardinals Score 4+ Cardinals Score 3- Opponents Score 4+ Opponents Score 3-				6-2 9-5 13-5 2-3 6-7 9-1
When Hitting a HR When Not Hitting a HR				6-4 9-4
Out Hitting Opponents Out Hit by Opponents				10-0 4-7
Commit 0 Errors Commit 1-2 Errors Commit 3+ Errors				8-2 7-6
One Run Games Two Run Games Shutouts Doubleheaders				6-0 2-1 0-1 2-0
Leading After 7 Trailing After 7 Tied After 7 Leading After 8 Trailing After 8 Tied After 8 Extra Inning Games Games Won in Last AB				10-1 2-6 1-1 12-0 0-5 1-2 1-1
Days In 1st Place 2nd Place 3rd Place 4th Place 5th Place	2nd	d Half		23
Games Over .500 Games Below .500 Games at .500				11, 4/23
Series Records Overall Sweeps				2-1-1 2-0

CARDINALS PITCHING BREAKDOWN												
		W	L	SV		Р Н		R BB	K HR			
STARTERS:		8	5	0		9.2 104		5 40	103 18			
RELIEVERS	:	7	3	/		1.1 88		7 59	109 10			
TOTALS		15	8	7	5.01 20	1.0 192	124 11	12 99	212 28			
STA	ART	ER	BRE	AKDOW	N	BULLPEN INHERITED RUNNERS						
<u>Starter</u>	GS	QS	ND	As Starter	Tm. Rec.	Reliever	Inherite	ed Scored	% Scored			
Baker	1	0	0	0-1	0-1	Baker	4	2	50%			
Bedell	2	0	0	1-0	2-0	Cornwell	1	1	100%			
Cornwell	3	0	2	1-0	2-1	Granillo	3	3	100%			
Hence	5	1	2	3-0	4-1	Komar	2	0	0%			
Nuñez	3	0	2	0-1	2-1	Raquet	8	4	50%			
Rajcic	4	1	0	2-2	2-2	Shreve	8	1	13%			
Roby	5	0	3	1-1	3-2	Svanson	2	1	50%			
						Taveras	3	1	33%			
						TOTALS	31	13	42%			
						-						

l	CATC	HING	TOTA	LS	ERA BREAKDOWN					
Catcher	CS	<u>Att</u>	<u>Pct</u>	PB	W-L	Catcher	<b>Innings Caught</b>	ER	ERA	
Crooks	3	7	43%	0	7-3	Crooks	84.0	42	4.50	
McKeithan	2	9	22%	0	3-3	McKeithan	53.0	43	7.30	
Stauss	1	5	20%	0	3-2	Stauss	65.0	29	4.02	

	S	TARTS	S (RE	CORD)	BY P	OSITIO	IN		
<u>Player</u>	С	1B	2B	SS	3B	RF	CF	LF	DH
Antico								1(0-1)	
Buchberger					17(12-5)			_ /	
Church	(=)					7(3-4)	6(6-0)	8(6-2)	
Crooks	10(7-3)				4 (4 0)			10(7.5)	0 (0, 0)
Lloyd	C(O, O)				1(1-0)			12(7-5)	9(6-3)
McKeithan	6(3-3)		14/7 7\		1(0.1)	2(2.0)			2(2-0)
Mendlinger Redmond		9(4-5)	14(7-7)		1(0-1)	3(3-0)			9(6-3)
Rivas		9(4-5)		21(14-7)					9(0-3)
Rotondo				21(14-7)		14(10-4)		1(1-0)	
Stauss	7(5-2)					14(10 4)		1(10)	
Torres	. (3 =)		1(1-0)				17(10-7)		
Yeager		14(11-3)	( /		4(2-2)		(101)		3(1-2)

STARTS (RECORD) BY BATTING ORDER													
Leadoff	2nd	3rd	4th	5th	6th	7th	8th	9th					
2(2-0)	16(11-5)	1(1-0) 3(1-2)		3(3-0)	1(0-1) 8(4-4)	1(1-0)	4(3-1)						
2(2 0)	10(11 0)	1(1-0) 1(1-0)	5(3-2) 15(10-5)	2(2-1) 6(3-3)	1(1-0)								
3(2-1)	5(2-3)		1(1-0)	5(3-2) 2(0-2)	1(1-0) 3(2-1)	2(2-0) 4(4-0) 8(2-6)	1(0-1)	1(0-1)					
			1(1-0)	3(3-0)	2(2-0)	4(3-1)	8(2-6) 4(4-0)	8(7-1) 10(6-4)					
17(10-7)	1(1-0)	18/12-6\	2(1-1)		1/1-0\		4(4-0)	3(1-2)					
	2(2-0) 3(2-1)	2(2-0) 16(11-5) 3(2-1) 5(2-3)	Leadoff 2nd 3rd  2(2-0) 16(11-5) 3(1-2) 1(1-0) 1(1-0)  3(2-1) 5(2-3)  17(10-7) 1(1-0)	Leadoff 2nd 3rd 4th  2(2-0) 16(11-5) 3(1-2) 1(1-0) 5(3-2) 1(1-0) 15(10-5)  3(2-1) 5(2-3) 1(1-0)	Leadoff         2nd         3rd         4th         5th           2(2-0)         16(11-5)         3(1-2)         3(3-0)           1(1-0)         5(3-2)         2(2-1)           1(1-0)         15(10-5)         6(3-3)           5(3-2)         2(0-2)           3(2-1)         5(2-3)         2(0-2)           1(1-0)         3(3-0)	Leadoff         2nd         3rd         4th         5th         6th           2(2-0)         16(11-5)         3(1-2)         3(3-0)         8(4-4)           2(2-0)         16(11-5)         3(1-2)         2(2-1)         1(1-0)           1(1-0)         15(10-5)         6(3-3)         5(3-2)         1(1-0)           3(2-1)         5(2-3)         2(0-2)         3(2-1)           1(1-0)         3(3-0)         5(4-1)         2(2-0)           17(10-7)         1(1-0)         3(3-0)         5(4-1)           2(2-0)         3(2-1)         3(2-1)         3(2-1)	Leadoff         2nd         3rd         4th         5th         6th         7th           2(2-0)         16(11-5)         3(1-2)         1(1-0)         3(3-0)         8(4-4)         1(1-0)           1(1-0)         5(3-2)         2(2-1)         1(1-0)         1(1-0)           1(1-0)         15(10-5)         6(3-3)         1(1-0)         2(2-0)           3(2-1)         5(2-3)         2(0-2)         3(2-1)         4(4-0)           1(1-0)         3(3-0)         5(4-1)         8(2-6)           2(2-0)         4(3-1)	$ \begin{array}{c ccccccccccccccccccccccccccccccccccc$					

	. cago.			.0(.= 0)	=(: :)	. ( .	. 0)			
	LONGEST H	IITTING ST	REAKS	LONGEST O	N-BASE S	TREAKS	WALK-OF	F WINS/L	OSSES	
	<u>Hitter</u>	<b>Streak</b>	<b>Dates</b>	<u>Hitter</u>	<b>Streak</b>	<b>Dates</b>	Date/Opp	<b>Batter</b>	Result	
	Church	13	4/14-30	Torres	18	4/5-	4/11 v WCH	Redmond	W, single	
	Yeager	11	4/6-19	Rivas	14	4/14-				
	Mendlinger	10	4/9-21	Church	13	4/14-				
	Buchberger	8	4/14-25	Buchberger	11	4/9-25				
3	Church	6	4/5-12	Yeager	11	4/6-14				
3	McKeithan	6	4/7-25	Mendlinger	10	4/9-21				
	Rivas	5	4/5-11	Lloyd	10	4/14-25				
	Torres	5	4/25-30	Redmond	9	4/5-18				
	Torres	5	4/13-18	Crooks	8	4/5-17				
	Crooks	4	4/11-16	McKeithan	7	4/7-27				
	Lloyd	4	4/27-	Church	6	4/5-12				
	Mendoza	4	4/7-13	Rivas	5	4/5-11				



# **CARDINALS SYSTEM OVERVIEW**

# GOORGANIZATIONAL LEADER BOARD

Current Springfield Cardinals in Bold

	Avg
1. Bryan Torres (SGF)	338
2. Nathan Church (SGF	5)333
3. Sammy Hernandez (F	'MB)323
<ol><li>Cesar Prieto (MEM)</li></ol>	314 MB)307
<ol><li>Kade Kretzschmar (PI</li></ol>	MB)307
	•
	Hits
1. Cesar Prieto (MEM)	32 30
2. Nathan Church (SGF	F)30
3 Miguel Villarroel (MEN	/i)25
4 Bryan Torres (SGF)	24
1 3 others	24
4. 0 otilei3	∠¬
Ц	me Runs
1 D I Vocasar (CCE)	5
I. HJ Yeager (SGF)	ວ
1. Luken Baker (MEM)	5
1. Cesar Pireto (MEM)	5
4. Jared Young (MEM)	4
5. 4 others	3
	<u>RBI</u>
1. RJ Yeager (SGF)	19
1. Luken Baker (MÉM)	19
3. Nathan Church (SGF	7)18
4. Matt Lloyd (SGF)	16
4 Cesar Prieto (MFM)	16
ii occai i noto (MEM)	
	OPS
1 Nathan Church (SGE	<u> </u>
2 Commy Hornandoz (E	PMB)868
2. January Herriandez (F	(IVID)000
3. Zach Levenson (PEO)	)857
4. Bryan Torres (SGF)	853
5. Cesar Prieto (MEM)	824
	Wins
1. Sem Robberse (MEM)	)4
<ol><li>Gordon Graceffo (ME)</li></ol>	M)3
2. Andre Granillo (SGF)	")3
2. Tink Hence (SGF)	<i>3</i>
2. Zane Mills (PEO)	3
- ( - ,	
	ERA
1 Juan Salas (PMR)	1 29
2 Chen-Wei Lin (PMR)	1 64
3 Sem Robberse (MEM	1.64 )1.77
1 Tink Hence (SGE)	2.10
F. Codo Winguest (PEO)	)
5. Cade Winquest (PEO)	)2.31
	IP
1 Com Dobbors /MEN	
1. Sem Robberse (MEM	)35.2
2. Michael McGreevy (M	EM)31.0
3. Adam Kloffenstein (MI	EM) <sup>′</sup> 30.1
<ol><li>Gordon Graceffo (ME)</li></ol>	M)29.0
5. Tink Hence (SGF)	
St	<u>rikeouts</u>
1. Quinn Mathews (PMB	38
2. Sem Robberse (MEM	ý35
3. Tink Hence (SGF)	31
4 Gordon Graceffo (MEI	M)29
5 Adam Kloffenstein (MI	EM)/ <b>Tekoah Roby (SGF)26</b>
o. / dain Ronenstein (Mi	Livin renoun rioby (Odi )20
	<u>Saves</u>
1 Joseph King (PEO)	<u>5aves</u> 4
2 Ryan Loutes (MEM)	3
2. Hatt Evancer (CCT)	د
4. Custove Dedicare (SGF)	3
4. Gustavo Hodriguez (F	PMB)2
o. & others	1

# Cardinals TOP PROSPECTS

# **₽**ipeline

Current S	Springfield Cardinals in <i>Bold</i>
1	Tink Hence, RHP
2	Tekoah Roby, RHP
3	Victor Scott II, OF
4	Thomas Seggese, INF
5	Chase Davis, OF
6	Cooper Hjerpe, LHP
7	Leonardo Bernal, C
8	Gordon Graceffo, RHP
9	Won-Bin Cho, OF
10	Travis Honeyman, OF
11	Jimmy Crooks, C
12	Sem Robberse, RHP
13	Max Rajcic, RHP
14	Michael McGreevy, RHP
15	Pedro Pagés, C
16	Adam Kloffenstein, RHP
17	Zack Showalter, RHP
18	César Prieto, INF
19	lan Bedell, RHP
20	Brycen Mautz, LHP
21	Quinn Mathews, LHP
	Zach Levenson, OF
23	Edwin Nuñez, RHP
24	Ryan Fernandez, RHP
25	Branneli Franco, RHP
26	Pete Hansen, LHP
27	Andre Granillo, RHP
28	Drew Rom, LHP
29	Joshua Baez, OF
30	William Sullivan, 1B

## **CARDINALS SYSTEM TOP TOOLS**

# Baseball America

Current Springfield Cardinals in Bold

Hit	Luken Baker
Strike-Zone Discipline	•
Fastest Baserunner	
Best Athlete	Victor Scott II
Defensive OF	Victor Scott II
Devensive INF	Masyn Winn
Defensive C	Pedro Pagés
OF Arm	Joshua Baez
INF Arm	Masyn Winn
Best Control	Max Rajcic
Fastball	Tink Hence
Curveball	Tekoah Roby
Slider	Andre Granillo
Changeup	Joseph King

#### **BIRDS OF A FEATHER**



#### ST. LOUIS CARDINALS (MLB, National League)

Record: 14-17, 4th in NL Central (5.5 GB of Milwaukee)

Yesterday: Off

Today: 7:15 pm vs Chi White Sox

Streak: L2



#### **MEMPHIS REDBIRDS** (AAA, International League)

Record: 14-15, t6th in West (3.0 GB of Omaha)

Yesterday: W, 5-1 at Charlotte Today: 7:04 pm at Charlotte

Streak: W2




#### **PEORIA CHIEFS** (High-A, Midwest League)

Record: 8-16, t5th in West (8.0 GB of QC/WIS)

Yesterday: L, 4-1 at Cedar Rapids Today: 6:35 pm at Cedar Rapids

Streak: L2



#### PALM BEACH CARDINALS (Low-A, Florida State League)

Record: 14-10, 3rd in East

(1.0 GB of DBT/JUP)

Yesterday: L, 4-2 vs Daytona Today: 6:30 pm vs Daytona

Streak: L3



#### **FCL CARDINALS**

(Rookie, Florida Complex League) Record: 0-0, t1st in East

\*\*\*SEASON BEGINS MAY 4\*\*\*

Yesterday: Today: Streak:



	FIRST HALF DAY-BY-DAY											
GM	DATE	OPP	W/L	SPR R-H-E-LOB	OPP R-H-E-LOB	REC	PL.(GB)	W/L/S	TIME	ATT	SZN ATT.	
1	4/5	@ARK	W	6-13-0-14	1-3-1-4	1-0	t1st(+1.0)	HENCE/Evans	2:38	6,579	6,579	
2	4/6	@ARK	W	6-9-1-6	5-7-2-4	2-0	t1st(+1.0)	TAVERAS/Bayless/SVANSON	2:42	4,736	11,315	
3	4/7	@ARK	W	8-13-0-10	1-7-0-7	3-0	t1st(+2.0)	BAKER/Wirchansky	2:25	3,850	15,165	
4	4/9	WCH	W	6-10-1-8	2-5-2-3	4-0	1st(+1.0)	RAJCIC/Nowlin	2:20	5,252	5,252	
5	4/11	WCH		7-8-2-6	6-12-1-7	5-0	1st(+1.5)	GRANILLO/Solomon	2:59	2,546	7,798	
6	4/12	WCH		3-8-0-9	1-5-0-8	6-0	1st(+3.0)	HENCE/Rodriguez/MARRERO	2:15			
7	4/12	WCH	W(7)	10-9-0-9	2-3-1-5	7-0	1st(+3.0)	BEDELL/Adams	2:15	4,829	12,627	
8	4/13	WCH	W	5-7-0-2	3-8-0-8	8-0	1st(+4.0)	ROBY/Ohl/GRANILLO	2:30	5,278	17,905	
9	4/14	WCH	W	8-11-1-10	7-6-1-7	9-0	1st(+4.0)	SHREVE/Solomon/TAVERAS	3:10	4,698	22,604	
10	4/16	@AMA	L	9-14-1-13	13-16-0-5	9-1	1st(+3.0)	Mabrey/RAJCIC/Rashi	3:01	4,159	19,324	
11	4/17	@AMA	W	5-9-0-8	1-6-1-7	10-1	1st(+3.0)	CORNWELL/Lin/BEDELL	2:32	4,060	23,384	
12	4/18	@AMA	L	3-8-1-11	6-8-0-7	10-2	1st(+2.0)	Stumpo/MARRERO	2:50	4,337	27,721	
13	4/19	@AMA	W(12)	9-7-0-7	4-9-1-11	11-2	1st(+3.0)	GRANILLO/Meza	3:33	5,219	32,940	
14	4/20	@AMA	L	6-13-1-8	9-14-0-11	11-3	1st(+3.0)	File/NUÑEZ/Rashi	2:56	5,150	38,090	
15	4/21	@AMA	W	3-8-0-8	2-4-0-6	12-3	1st(+3.0)	RAJCIC/Hill/SVANSON	2:25	4,207	42,297	
16	4/23	ĀRK	W	7-9-2-5	6-11-2-8	13-3	1st(+4.0)	CORNWELL/Alford	2:31	4,031	26,635	
17	4/24	ARK	W	7-7-2-4	6-10-1-9	14-3	1st(+5.0)	GRANILLO/Hill/SVANSON	2:55	2,987	29,622	
18	4/25	ARK	L	5-9-1-8	8-10-0-10	14-4	1st(+4.0)	Davila/SVANSON/Kuhn	2:45			
19	4/26	ARK	L(7)	1-4-0-2	3-6-0-7	14-5	1st(+3.0)	Mercedes/BAKER/Alford	1:49	5,306	34,928	
20	4/27	ARK	L	4-7-2-7	10-11-1-13	14-6	1st(+2.0)	Curvelo/RAJCIC	3:05	6,083	41,010	
21	4/28	ARK	L	8-12-0-11	15-13-1-6	14-7	1st(+1.0)	Kuhn/BEDELL	3:10	4,649	45,659	
22	4/30	@TUL	W	6-9-1-7	2-3-1-2	15-7	1st(+1.0)	HENCE/Wrobleski	2:18	4,084	46,381	
			R, 32 2	B, 3 3B, 17 HR, 122		31 SB, 6		ERA, 7 SV, 193.0 IP, 177 H, 113 R, 101 E	ER, 92 BB, 2	207 K, .24		
23	5/1	@TUL	L	0-3-1-6	11-15-0-11	15-8	1st(+1.0)	Casparius/ROBY	2:43	7.409	53.790	

MAY: 0-1, .100 BA. 0 R. 1 2B. 0 3B. 0 HR. 0 RBI. 3 BB. 11 K. 1 SB. 0 CS

12.38 ERA. 0 SV. 9.0 IP. 15 H. 11 R. 11 ER. 7 BB. 5 K. .385 OPP BA

SEASON: 15-8, .269 BA, 132 R, 33 2B, 3 3B, 17 HR, 122 RBI, 100 BB, 169 K, 32 SB, 6 CS 5.01 ERA, 7 SV, 201.0 IP, 192 H, 124 R, 112 ER, 99 BB, 212 K, .250 OPP B/



# **2024 TRANSACTIONS**

#### **APRIL**

- 4/4: Cardinals' roster announced
- 4/9: OF Lars Nootbaar added on MLB rehab
- 4/20: RHP Brandon Komar transferred to Triple-A Memphis
- 4/20: C Jimmy Crooks placed on 7-day IL
- 4/25: INF Ramon Mendoza transferred to Triple-A Memphis
- 4/25: OF Mike Antico added from Triple-A Memphis
- 4/30: C Jimmy Crooks activated from 7-day IL

#### MAY

5/2: INF Matt Carpenter added on MLB rehab



