
A

V

(O)



# **BOWIE BAYSOX (26-34) VS. RICHMOND FLYING SQUIRRELS (27-34)**

RHP CHAYCE MCDERMOTT (4-5, 2.56 ERA) VS. RHP LANDEN ROUPP (0-0, 1.83 ERA)

# JUNE 17, 2023 • 6:35 P.M. • PRINCE GEORGE'S STADIUM • BOWIE, MD GAME #61 • HOME GAME #35 • WNAV 1430AM • BAYSOX.COM/LISTEN • BALLY LIVE • MILB.TV

#### **STANDINGS**

3         AKR 30-29         1.5         W1         508         Vs. LH SP         6-10           4         HBG 29-30         2.5         W1         492         Vs. RH SP         20-24           5         RIC         27-33         5.0         L1         450         L10         7-3           6         BOW 25-34         6.5         W1         424         Extras         2-3           Northeast         One Run         9-9         One Run         9-9										
1         ERI         32-28         -         L1         .533         Home         13.           2         ALT         30-28         1.0         L3         .517         Road         13.           3         AKR         30-29         1.5         W1         .508         Vs. LH SP         6-           4         HBG 29-30         2.5         W1         .492         Vs. RH SP         20.           5         RIC 27-33         5.0         L1         .450         L10         7-           6         BOW 25-34         6.5         W1         .424         Extras         2.           Nortrieast         One Run         9-         vs. W Rec         17-           1         SOM 27.22         W7         627         Day         5-										
1	ERI	32-28	-	L1	.533	Home 13-21				
2	ALT	30-28	1.0	L3	.517	Road 13-13				
3	AKR	30-29	1.5	W1	.508	Vs. LH SP 6-10				
4	HBG	29-30	2.5	W1	.492	Vs. RH SP 20-24				
Rk Tm         W-L         GB         Stk         %           1         ERI 32-28         -         L1         533           2         ALT 30-28         1.0         L3         517           3         AKR 30-29         1.5         W1         508         Ks. H SP         6-10           4         HBG 29-30         2.5         W1         4490         Vs. HH SP         0-10           5         RIC 27-33         5.0         L1         450         L10         7-3           6         BOW 25-34         6.5         W1         424         Extras         2-3           Northiesst         One Run         9-9         vs. W Rec         17-1         Day         5-8										
2         ALT         30-28         1.0         L3         .517         Road         13-13           3         AKR         30-29         1.5         W1         .508         Vs. LH         P6-10           4         HBG 29-30         2.5         W1         .492         Vs. RH         SP         20-22           5         RIC         27-33         5.0         L1         .450         L10         7-3           6         BOW 25-34         6.5         W1         .424         Extras         23           Noermeasr										
Nor	THEAST					One Run 9-9				
Dk	Ture	14/1	CD	Cale	0/	vs. W Rec 17-18				
			GD			Day 5-8				
· ·			-			Night 21-26				
1         ERI         32-28         -         L1         .533         Home         13-2           2         ALT         30-28         1.0         L3         .517         Road         13-1           3         AKR         30-29         1.5         W1         .508         Vs. LH SP         6-10           4         HBG 29-30         2.5         W1         .492         Vs. RH SP         20-2           5         RIC         27-33         5.0         L1         .450         L10         .7.3           6         BOW 25-34         6.5         W1         .424         Extras         2.3         One Run         9-9           7         POR 36-24         1.5         L2         .600         Ys. W Rec         17-1:           Day         5-8         Night         21-26         .3         NH 31-28         6.0         L1         .525           4         BNG 30-29         7.0         W2         .508         .4         .5										
3	NH	31-28	6.0	L1	.525					
4	BNG	30-29	7.0	W2	.508					
5	HFD	25-34	12.0	L1	.424					
6	REA	23-36	14.0	W1	.390					
Qu	иск (	Сомр.		L	EAGU	E BATTING LEADERS				

#### LEAGUE BATTING LEADERS Stats BOW ERI Stat Rk Player 60 61 AV/G Prieto 353 AVG .248 .230 AVG 4 Kierstad .310 Mayo OPS 734 .691 OPS 968 R 263 271 OPS 4 Kjerstad .959 HR Prieto 57 58 н 78 2B 107 90 2B Mayo 21 3B 14 Κ 3 Mayo 67 q SO 536 562 LEAGUE PITCHING LEADERS 215 BB 233 Stat Rk Player # SB 49 64 403 ERA 3 Armbruester 2.47 LOB 411 4.22 ERA 4 McDermott 2.56 ERA 3.96 WHIP 5 Armbruester 1.15 WHIP 1.35 1.33 IP 522.1 523.1 W 2 Povich 5 579 582 2 McDermott 5 5 BB L Povich 262 240 4 Armbruester K/BB 2.21 2.43 IP 62.0 Κ HR 1 Povich 82 74 56 BB McDermott 33 5 SV 13 13 2 Roth Opp 17 25 HR 12

### HEAD-TO-HEAD RESULTS

Date	Time	Орр	Final	H2H Rec
4/25	11:05AM	RIC	L/4-2	0-1
4/26	6:35PM	RIC	L/9-3	0-2
4/27	6:35PM	RIC	L/7-2	0-3
4/28	7:05PM	RIC		PPD
4/29	5:35PM	RIC	W / 1-0	1-3
4/29	5:40PM	RIC	L/6-4	1-4
4/30	1:05PM	RIC		PPD
6/13	6:35PM	RIC	W / 7-5	2-4
6/14	5:35PM	RIC	L / 5-1	2-5
6/14	5:40PM	RIC	L / 2-0	2-6
6/15	6:35PM	RIC	W / 6-2	3-6
6/16	7:05PM	RIC		
6/17	6:35PM	RIC		
6/18	1:05PM	RIC		
7/4	6:35PM	@ RIC		
7/5	6:35PM	@ RIC		
7/6	6:35PM	@ RIC		
7/7	6:35PM	@ RIC		
7/8	6:05PM	@ RIC		
7/9	1:35PM	@ RIC		
8/8	6:35PM	@ RIC		
8/9	6:35PM	@ RIC		
8/10	6:35PM	@ RIC		
8/11	6:35PM	@ RIC		
8/12	6:05PM	@ RIC		
8/13	1:35PM	@ RIC		

### UPCOMING SCHEDULE AND PROBABLE STARTERS

l	6/18	vs. RIC	1:05 PM	RHP Carlos Tavera (1-3, 5.79 ERA) vs. LHP Carson Wisenhunt (0-0, 4.15 ERA)
l	6/20	@ ALT	6:00 PM	TBA vs. TBA
l	6/21	@ ALT	4:30 PM	TBA vs. TBA

### LAST GAME

The Baysox took down the Richmond Flying Squirrels 3-2 on Friday night, thanks in part to a walk-off home run from Coby Mayo in the bottom of the ninth inning. Mayo's solo shot came with one-out in the ninth and completed the comeback effort for Bowie, who trailed 2-0 in the first inning after a two-run home run for Andy Thomas off Baysox right-hander Garrett Stallings. That would be the only hit and runs allowed by Stallings through five innings, as he walked five, but struck out six. Bowie's comeback charge was led by Donta' Williams, who drove in a pair of runs via a sacrifice fly in the second inning and a solo home run to lead off the fifth frame. Right-hander Peter Van Loon took the back four innings for Bowie, striking out a season-high seven with just one hit and one walk allowed. Van Loon kept Richmond off the board, leading to Mayo delivering Bowie's third walk-off win of the season.

### **TODAY'S OPPONENT**

The Richmond Flying Squirrels enter today with a record of 27-34 - fifth place in the Southwest division and just a half-game ahead of the Baysox. Since entering their series in Bowie against the Baysox in late April atop the division standings, the Flying Squirrels are 14-27, having lost three of their series, while splitting the other three, and dropping five games out of first place in the process. Richmond has the third-fewest errors (42) in the Eastern League and the fewest home runs hit away from home (21) of any team in Double-A, but are going against a Baysox team with the third-most errors (57) and home runs allowed at home (58) in the league. The Flying Squirrels roster includes 10 of the Giants' top 30 prospects (via MLB Pipeline) - INF Marco Luciano (No. 2 SF/No. 18 overall), OF Vaun Brown (No. 5 SF), LHP Carson Whisenhunt (No. 8 SF), RHP Mason Black (No. 10 SF), RHP Landen Roupp (No. 13 SF), RHP Carson Seymour (No. 17 SF), RHP Randy Rodriguez (No. 25 SF), RHP Ryan Murphy (No. 26 SF), RHP Ox 29 SF), and OF Wade Meckler (No. 30 SF).

### TODAY'S OPPOSING STARTER

Richmond looks to start right-hander Landen Roupp tonight. The No. 13 prospect in the Giants' system, per MLB Pipeline, Roupp has only gone 19.2 innings across his seven starts and has not pitched into the fifth inning yet this season, but has allowed just four runs in that stretch, walking seven and striking out 29. Roupp last pitched this past Sunday against Altoona, where he went four frames, allowing a run on four hits, matching a season-high with seven strikeouts. A 12th round pick of the Giants in 2021 out of UNC Wilmington, Roupp features a low-mid90s fastball, an upper-70s curveball, a tight low-80s slider, and a firm mid-80s changeup.

## **DOUBLE THE MAYO!**

INF Coby Mayo has been a balanced mix of power, patience, and run production at the plate for the Baysox. Mayo sits second at the Double-A level with 21 doubles and 33 extra-base hits. The No. 8 Orioles' No. 99 overall prospect, per MLB Pipeline, has hits in 10 of 11 games, batting .350 (14-for-40) with eight extra-base hits, including last night's walk-off home run. Mayo also leads the Baysox with 36 walks, 32 RBI, a .412 OBP, and a .956 OPS. Mayo has crushed Richmond pitching particularly well in 2023, hitting .387 (12-for-31), with nine of his hits going for extra bases (six doubles, one triple, two home runs).

### COMEBACK KIDS

The Baysox already have a pair of come-from-behind victories this week. The Bowie lineup has played inspired, particularly late in games. Of the 17 runs scored this week by the Baysox, 11 of them have come when the team is trailing or the game is tied. 10 of those runs have also come in the fifth inning or later. This season, Bowie has a -22 run differential in the fifth inning or later of games, but have posted a +5 run differential this week.

### STARTING STRONG

After a couple of rocky games in Erie last week, Bowie starting pitching has found its footing again this week at Prince George's Stadium. Baysox starters have gone 19 innings over the past three games, allowing just four earned runs (1.89 ERA) on nine hits, while striking out 22 batters in the process. Bowie's 3.68 ERA from starting pitching this season is best in the Eastern League and second-best in all of Double-A.

## **ON-BASE ENTOURAGE**

Coby Mayo extended his on-base streak to 30 consecutive games on Friday night - the second-highest total in the Eastern League this season. Mayo is the third Baysox player to have an on-base streak of at least 29 games, alongside John Rhodes and Heston Kjerstad. The only player in the Eastern League outside of the Baysox to have a longer on-base stretch is Reading's Carlos De La Cruz, who currently has an active on-base streak of 31 games.

# **TODAY'S STARTING PITCHER**

#### **GAME LOGS** \*Relief Appearance Game 4/6 @ HFD\* 4/12 v AKR 4/18 @ ALT 4/25 v RIC\* 5/2 v ERI 5/7 v ERI 5/7 v ERI 5/13 @ HBG 5/19 v ALT Pit/Stk 62/41 77/44 76/44 65/40 IP Res R ER BB HR WP Dec Н Κ BF ERA 0.00 4 0 W W 0.00 5.0 õ ň C 19 19 Ŵ 0 0 L Ē 3.0 5 2 2 3 0 16 17 1.65 4.0 3 80/42 2.66 Ŵ 5.0 75/45 79/43 89/42 17 19 2.84 3.07 2.62 2.70 Ŵ 9 0 4.0 Ŵ W 0 0 18 5.0 0 0 4 4 0 5/25 @ AKR 5/31 v HBG 6/6 @ ERI 6/11 @ ERI 6 89/50 23 18 L W 3.2 5 4 86/44 2.68 0 0 Ŵ 94/53 5.0 0 С 19 2.59 2.56 L 5 5 0 68/37 18 L

### **CAREER STATISTICS**

Yr	Tm	G/S	W-L	Sv/O	ERA	IP	Н	R	ER	Κ	BB	HR	WHIP
2021	TOTAL	7/4	0-0	0/0	2.95	21.1	12	8	7	40	11	3	1.08
2021	AST	1/0	0-0	0/0	0.00	3.0	1	0	0	7	1	0	0.67
2021	FAY	6/4	0-0	0/0	3.44	18.1	11	8	7	33	10	3	1.15
2022	TOTAL	27/18	7-3	0/1	5.56	103.2	77	68	64	160	64	17	1.36
2022	ASH	19/10	6-1	0/1	5.50	72.0	57	48	44	114	43	9	1.39
2022	ABD	2/2	0-1	0/0	3.60	5.0	3	2	2	10	1	1	0.80
2022	BOW	6/6	1-1	0/0	6.08	26.2	17	18	18	36	20	7	1.39
2023	BOW	12/10	4-5	1/1	2.56	52.2	30	17	15	65	33	5	1.20
	CAREER	46/32	11-8	1/2	4.36	177.2	119	93	86	265	108	25	1.28

#### **CAREER VS. THIS ORGANIZATION**

Date	Gm	W-L	IP	Н	R	ER	K	BB	HR	
9/9/2022	BOW vs. RIC		4.2	1	1	1	9	3	0	۰.
4/25/2023	BOW vs. RIC*		3.0	5	2	2	3	2	0	

### CAREER VS. THIS TEAM

Plaver	н	AB	2B	3B	ЦР	DBI	K	BB	CIDD
Carter Aldrete		AD	20	30		IXDI	1	DD	GIDF
	U	4	0	0	0	U	1	0	0
Riley Mahan	1	4	0	0	0	1	2	0	0
Brandon Martorano	0	2	0	0	0	0	2	0	0
Andy Thomas	0	0	0	0	0	0	0	2	0
Simon Whiteman	2	2	0	0	0	1	0	0	0

### SPLIT STATISTICS

															4/ IZ
Split	GP/S	Rec	ERA	IP	Κ	BB	HR	WHIP	Split	BAA	WHIP	Κ	BB	HR	
Home Games	6/5	3-2	2.81	25.2	33	16	3	1.17	Scoring Position	.171	1.30	9	7	1	
Away Games	6/5	1-3	2.33	27.0	32	17	2	1.22	Bases Loaded	.200	0.75	2	0	0	4/18
Day Games	4/3	1-2	4.50	16.0	24	6	3	1.31			1.38	19	12	0	
Night Games	8/7	3-3	1.72	36.2	41	27	2	1.15	vs Right	.167	1.35	31	18	1	
April	4/2	1-1	1.65	16.1	20	9	0	1.16	vs Left	.162	1.09	34	15	4	4/25
May	6/6	2-3	3.29	27.1	33	22	5	1.24							4/20
June	2/2	1-1	2.00	9.0	12	2	0	1.11							= (0
Starter	10/10	4-5	2.56	45.2	56	29	5	1.18							5/2
Reliever	2/0	0-0	2.57	7.0	9	4	0	1.29							
															5/7

### STATISTICS BY INNING

Split	1	2	3	4	5	6	7	8	9	5/19
R / ER	4/4	5/5	1/0	1/1	3/2	2/2	1/1	0/0	0/0	- 0/10
ERA	3.60	4.50	0.00	0.93	2.84	6.75	4.50	0.00	0.00	
WHIP	1.40	1.10	1.00	1.34	1.11	1.13	2.00	0.00	1.00	5/00
HR	2	2	0	0	0	1	0	0	0	5/26

### **ADVANCED STATISTICS (PER FANGRAPHS)**

- 1	ADVANCE	D STATIST	ICS (PER I	ANGRAP	15)					6/8
	BABIP	GB/FB	HR/FB	LD%	Pull%	Cent%	Oppo%	SwStr%	Pitches/IP	
	.200	0.96	0.32	25.8%	44.8%	23.9%	31.3%	17.1%	19.4	6/11

	Season	и Нідня		CAREER	Ніghs	
Stat	Stat	Game	Dec/Res	Stat	Game	Dec/Res
IP	5.2	5/25 @ AKR	L/L	6.0	6/7/22 @ GVL	W/W
Н	5	6/11 @ ERI	L/L	7	4/26/22 v WS	L/L
R	3	5/2 v ERI	L/L	8	8/17/22 v SOM	ND / L
ER	3	5/2 v ERI	L/L	8	8/17/22 v SOM	ND / L
HR	2	5/2 v ERI	L/L	3	8/17/22 v SOM	ND / L
K	9	5/7 v ERI	W / W	10	6/7/22 @ GVL	W/W
BB	6	5/25 @ AKR	L/L	6	5/25/23 @ AKR	L/L
Pitches	94	6/6 @ ERI	W / W	94	6/6/23 @ ERI	W/W
Strikes	53	6/6 @ ERI	W / W	58	6/7/22 @ GVL	W / W

#### ACTIVE ROTATION

Pitcher	W	L	ERA	WHIP	G	GS	IP	ER	R	Κ	BB	HR	BAA	GIDP	HBP	WP	PO
Justin Armbruester	3	2	2.47	1.15	12	12	62.0	17	21	43	19	5	.228	5	3	3	1
Chayce McDermott	4	5	2.56	1.20	12	10	52.2	15	17	65	33	5	.164	4	1	3	1
Cade Povich	5	5	4.83	1.35	12	12	54.0	29	31	82	24	5	.239	3	2	1	2
Carlos Tavera	1	3	5.79	1.63	11	6	37.1	24	30	43	26	9	.241	1	2	7	1
Peter Van Loon	1	3	5.96	1.60	10	5	25.2	17	18	37	16	5	.258	1	2	0	0

### **QUALIFIED PITCHING LEADERS**

Player	W	Player	L	Player	SV	Player	ERA	Player	IP	Starters	-	Relievers
Cade Povich	5	Chayce McDermott	5	Wandisson Charles	3	Justin Armbruester	2.47	Justin Armbruester	62.0	14-20	W-L	12-14
Chayce McDermott	4	Cade Povich	5	Connor Gillispie	2	Chayce McDermott	2.56	Cade Povich	54.0	3.68	ÉRA	4.90
Justin Armbruester	3	Carlos Tavera	3	Ofreidy Gomez	2	Garrett Stallings	4.10	Chayce McDermott	52.2	261.2	IP	260.2
Garrett Stallings	3	Peter Van Loon	3	Nolan Hoffman	2	Cade Povich	4.83	Garrett Stallings	52.2	283 118	BB	296 144
Wandisson Charles	2	Justin Armbruester	2	Jensen Elliott	1			Connor Gillispie	43.1	32	HR	42
Player	WHIP	Player	K	Player	BB	Player	HR	Player	Н	.216	BAA	.238
Justin Armbruester	1.15	Cade Povich	82	Chayce McDermott	33	Houston Roth	12	Justin Armbruester	52	1.24	WHIP	1.47
Garrett Stallings	1.18	Chayce McDermott	65	Carlos Tavera	26	Carlos Tavera	9	Cade Povich	49	.610	Strk%	.610
Chayce McDermott	1.20	Garrett Stallings	53	Cade Povich	24	Garrett Stallings	8	Garrett Stallings	44	0.77	GO/AO	1.13
Cade Povich	1.35	Justin Armbruester	43	Houston Roth	23	Justin Armbruester	5	Houston Roth	38	2.40	K/BB	2.06
		Carlos Tavera	43	Justin Armbruester	19	Chavce McDermott	5	Connor Gillispie	36	7.09	H/9	8.25

### **STATISTICS WITH BOWIE ONLY**

# CHAYCE MCDERMOT

### L/R | 6'3" | 197 LBS | 8/22/1998 TRADE - 2022 (HOU)

4H, 7BB, 17K

	иск Нітз
3	Started the 12th No-Hitter in franchise history (5th Nine-Inning) on 5/19 when firing five innings against Altoona Opened the season with 13 consecutive scoreless innings, currently the longest scoreless streak for a Baysox pitcher this season. Ranked as the 19th overall prospect in the Orioles' system, per MLB Pipeline, entering the 2023 season. Acquired by the Orioles this past July as a part of the Trey Mancini trade. Final start as an Astros farmhand was against Aberdeen, the team he would join four days later. Older brother Sean played in the NBA for the Memphis Grizzlies during the 2020-21 season
4 SEAN Active Scoreless Streak	I   CURVEBALL   SLIDER   CHANGEUP Longest Scoreless Streak <sup>^</sup>

### **CAREER NOTES**

6/11-

1.0

Pitched to a 6.08 ERA in Bowie across 6 starts and 26.2 innings last season. Held opponents to a .179 average
but struggled with 20 walks and 7 home runs given up in a Baysox uniform.
Made his Double-A debut for Bowie on 8/17 after making two brief appearances with High-A - his first two in the

13.0 4/6-4/18

0H, 0BB, 1K

Orioles system. Surrendered 14 earned runs in his first two starts (8 IP) for Bowie, before finishing the season by

allowing 4 Er in his final 4 starts (18.2 IP). Played two-plus seasons at Ball State. Originally drafted by the Houston Astros in the 4th round of the 2021 draft. Struck out 199 batters for Ball State in two seasons, across 139 innings. Redshirted his first season at Ball State in 2018 while recovering from Tommy John Surgery.

Comes from a long legacy of Indiana basketball. Older brother Sean, played in the NBA for the Memphis Grizzlies during the 2020-21 season, and collegiately at Butler. Mother, Kim, played at Indiana State. Grandfather, Alan Darner, was a high school basketball coach who won two Indiana state titles, also in the Indiana Basketball Hall of Fame. Uncles, Linc and Tige, played at Purdue and Appalachian State, respectively. Uncle Linc was head men's basketball coach at D2 Florida Southern and won a national championship in 2015 - also coached Wisconsin-Green Bay and reached the March Madness tournament in 2016. Linc was Associate Head Coach at Ball State in 2022

#### NOTES BY OUTING

4/1'

5/13

5/31

Allowed a lead	off single in	the first inn	ing but work	ed a doub	le nlav Allowed	d two doubles, but did no
						fifth inning kept him from
		Dase. Allel a	an enicient of	Jenning, 20	pitches in the i	пат пліну керстіпт поп
going further.						

Labored over 21 pitches and two baserunners in the first inning, but retired eight consecutive batters into the fourth. Struck out five over four innings, but an error helped cut his fifth inning short, and a reliever allowed two inherited runners to score.

Relieved Houston Roth in tandem, allowed a triple to the first batter he faced, and a double to the same batter later (Tyler Fitzgerald) Both runs came from the same batter.

Walked first batter and allowed a home run to the second. Allowed a second home run later in the inning. 28 pitch first inning followed by six strikeouts over the next three scoreless innings.

Struck out the first four batters, then allowed a single and two-run home run. Did not allow any more hits while Bowie used two three-run home runs to win.

Worked around two two-out singles in the first inning. Allowed a two-run home run in the second, and had to escaped bases loaded in the fourth.

12th No-Hitter in Franchise History (Fifth Nine-Inning) Walked two of the first three batters faced, and then the first two batters of the fourth inning. Did not allow a hit. Nolan Hofman and Easton Lucas each added two perfect innings of relief.

For the second-consecutive start, fired five hitless innings, but walked six more batters. Collected two outs to start the sixth, but allowed a single and two-run home run. Bowie only scored one run. Once again started with three hitless innings, but walked three batters. Walked a fourth batter in the

fourth before allowing a single and sacrifice fly Allowed an early run through two early hits and a ground out. Only allowed one more hit over the next

four innings.

Allowed runs in the second and third innings, both with two outs. Retired the side in the fourth.

#### Reliever Miscellaneous<sup>^</sup>

Pitcher	1st Batter Faced/Retired (HR/K/BB)	Sv	SVO	Sv%	IR	IRS	%
Tyler Burch	14/9 (1 / 1 / 3)	0	0		4	2	50%
Wandisson Charles	13/11 (0 / 10 / 1)	3	3	100%	6	0	0%
Jensen Elliott	10/8 (0 / 2 / 2)	1	1	100%	7	0	0%
Connor Gillispie	12/8 (0 / 2 / 2)	2	2	100%	4	2	50%
Nolan Hoffman	13/6 (0 / 3 / 0)	2	2	100%	8	5	63%
Conner Loeprich	13/10 (0 / 4 / 3)	0	2	0%	7	3	43%
Xavier Moore	12/7 (0/4/2)	0	0		6	4	67%
Houston Roth	11/5 (1 / 2 / 1)	1	1	100%	0	0	
Garrett Stallings	12/9 (0 / 2 / 2)	0	0		0	0	
Kade Strowd	14/9 (2/2/2)	0	0		7	3	43%

Starters	-	Relievers
14-20	W-L	12-14
3.68	ERA	4.90
261.2	IP	260.2
283	K	296
118	BB	144
32	HR	42
.216	BAA	.238
1.24	WHIP	1.47
.610	Strk%	.610
0.77	GO/AO	1.13
2.40	K/BB	2.06
7.09	H/9	8.25

# **PITCHING INFORMATION**

# **TYLER BURCH**

	La	st Five G	ames	(^GS / *GF	-)				Splits ()	Vith BO	V)
Date	Dec	IP(Pit)	R/ER	H/HR	′ K/E	B IR/	S	Split		HR	K/BB
5-28 @ AKR	ND	0.2(5)	0/0	2/0	0/0			Home	e .196	3	1.6
6-1 v HBG	ND*	1.0(21)	0/0	1/0	1/0	) 0/	0	Away	.273	1	2
6-3 v HBG	ND	2.0(36)	0/0	0/0	2/	1 0/	0	VLHĚ		4	1.7
6-9 @ ERI	Н	1.2(45)	1/1	3/1	3/2	2 0/	0	VRHF	.189	0	1.7
6-14 v RIC	ND*	2.0(28)	1/1	1/0	3/	1 0/	0	RISF	.105	0	2.6
				Ca	reer S	tats					
Yr	W-L	Sv/O/H	ERA	GP/S/F	IF	K/E	BB	R/ER	H/HR	WHIP	HBP/WP
2019	4-1	1/1/1	1.51	12/4/2	35.		/6	8/6	29/2	0.98	1/1
2021	5-3	7/9/7	4.12	35/0/23	43.	2 64/	14	26/20	) 37/8	1.17	2/6
2022	0-5	2/4/1	5.40	33/0/12			17	33/27			3/4
2023	0-1	0/0/3	3.06	14/0/5	17.	2 19/	11	6/6	15/4	1.47	1/0
Career	9-10	10/14/12	3.74	94/4/42	142	.0 162	/48	73/59	) 126/24	1.23	7/11
					Highs						
	IP				ER	HR		K	BB	Pit	Stk
Season	2.0(3		<) :	2(2x) 2 4-25 4	(2x)	2(1x)	3	(3x)	2(2x)	45(1x)	26(1x)
Season	6-1	4 6-9	)	4-25 4	l-25	4-25		-14	6-9	6-9	6-9
Career	5.0(1	1x) 5(1)	<) ·	4(2x) 4	(1x)	2(2x)	6	(2x)	2(8x)	65(1x)	43(1x)
Caleel	8-24	-19 5-26-	·22 6	-2-22 6-	2-22	4-25-23	8-2	29-19	6-9-23	7-31-19	7-31-19
		Scorele	ss Stre	eaks					Adv. S		
Active								/Str%	GB/FB	LD%	HR/FB
Longest	12.	0	4/20-		<u>3H, 8B</u>	<u>B, 11K</u>	9.	.8%	1.1	27.9%	0.3
				C	Quick H	it:					

R/R | 6'2" | 190 LBS | 9/2/1997

TRADE - 2021 (PHI)

Quick Htt: Opponents hit .388 against him with RISP in 2022. Finished final two months of the season with a 2.75 ERA in 16.1 IP but missed the last series of the 2022 season due to injury. Walked off in his first series against the Phillies' organization after being traded - Allowed a one-out two-RBI single in the 11th inning on 5/13, and a leadoff solo home run by Logan O'Hoppe in the seventh inning on 5/15 @ Reading. // In 2021, appeared for four different Minor League teams between two organizations. He made nine appearances with Bowle, three appearances with Aberdeen, eight appearances with Jersey Shore, (High-A, PHI) and 15 appearances with Clearwater (Low-A, PHI) // Traded to Baltimore on July 30, 2021, in exchange for SS Freddy Galvis. // In 2019, was the final pitcher for a combined no-hitter with the GCL Phillies West, throwing a perfect ninth inning to complete the 5-0 win against the GCL Phillies East, his own teammates. // Initially signed by the Phillies as a Non-Drafted Free Agent in 2019 out of Lewis-Clark State College in his home state of Idano.

WAND	DIS	SON	CH	IAF	RLE	ES				R/R   6'4		9/7/1996 B FA - 2022
	La	st Five G	ames	(^GS /	*GF)					Splits (V	Vith BO	N)
Date	Dec	IP(Pit)	R/ER			K/B	B IF	/S	Spli	t BAÀ	HR	K/BB
6-4 v HBG	ND	2.0(39)	3/3	3/2	2	2/1	0	/0	Hom	e .152	2	5.3
6-8 @ ERI	W*	2.0(21)	0/0	0/0	)	3/0	0	/0	Awa	y .091	0	5
6-11 @ ERI	ND*	1.0(14)	0/0	0/0	)	2/0	0	/0	VLH	⊃ .115	1	3.2
6-13 v RIC	Sv*	1.0(18)	0/0	0/0	)	4/0		/0	VRH	P.138	1	13
6-15 v RIC	ND*	1.0(16)	0/0	0/0		3/0		/0	RISI	D.050	1	00
						er St	ats					
Yr	W-L	Sv/O/H	ERA	GP/S	S/F	IP		BB	R/EF		WHIP	HBP/WP
2015	1-5	0/0/0	4.12	12/1	2/0	39.1		/38	23/1		1.75	3/11
2016	5-1	2/4/1	7.12	14/0	/3	36.2	2 48	/33	31/2	9 39/0	1.96	1/19
2017	2-0	5/6/0	3.43	15/0		21.0		/18	10/8		1.57	1/8
2018	0-0	0/1/2	4.91	12/1	/6	11.0		/19	7/6		2.27	1/4
2019	4-0	2/4/5	2.89	40/0	/9	62.1		/43	28/2		1.25	4/15
2022	2-0	0/1/4	11.43	30/0/		37.0	) 34	/38	51/4	7 57/6	2.57	1/5
2023	2-1	3/3/0	2.35	13/0	/11	15.1		6/5	5/4	7/2	0.78	2/2
Career	16-7	12/19/12	5.34	136/1	3/48	222.	2 286	/194	155/1	32 190/13	1.72	13/64
					H	lighs						
	IP			R	E		HR		K	BB	Pit	Stk
Season	2.0(2			3(1x)	3(1		2(1x)		(1x)	1(5x)	39(1x)	24(1x)
Jeason	6-8			6-4	6-		6-4		5-13	6-4	6-4	6-4
Career	5.0(3			6(1x)	6(1		2(1x)		(4x)	6(1x)	50(1x)	31(1x)
Career	7-22			21-22	4-21	-22	6-4-23	8-2	28-16	7-14-16	5-9-19	6-23-16
		Scorele		aks						Adv. S		
Active	5.0		6/8-				3, 12K		/Str%	GB/FB	LD%	HR/FB
Longest	5.0		6/8-		0	1, OBE	3, 12K	19	9.2%	1.2	14.3%	0.2
Arsen	al:		4 Sear	n		Split	ter		Sin	ker	SI	ider

 Arsenal:
 4 Seam
 Splitter
 Sinker
 Slider

 Signed by the Orioles as an MiLB free agent on 12/19/22 after electing free agency from the Oakland Athletics organization on 11/10/22. // Highest ERA's in the A's system with at least 30 innings last season. Oposing average was also second highest in the A's organization (min. 30 IP). Allowed a .403 average with runners in scoring position last season. Walked 18.8% of batters faced. // Had not pitched in MiLB in previous two seasons due to injury (2021) and the COVID cancelled season (2020). Threw 2.1 innings combined in the Dominican Winter League across those two seasons for foros del Este. // Split time eventy in 2019 between Advanced-A Stockton and Single-A Beloit. before being called up to Double-A Midland on 7/27/19, allowing just three earned runs in 14.1 innings. // Pitched 11 innings in Single-A Beloit in 2018 after being pronoted on 6/21 and suffering an IL stint on 8/4 for the remainder of the 2018 season. // Signed by the A's as an international free agent on 4/24/15, pitching his first professional season in the Dominican Summer League. Worked primarily as a starter in the DSL before transitioning to a relief role beginning in 2016.

IFNCF		-	<b>`</b>	-					R,	(R   6'6"	231 LBS	4/8/1997
JENSE	n e	:LL/(	)				Ľ	)RAF	T - 19TI	ROUND 2	019 (ОКL	анома St.
	La	ist Five G	ames	(^GS / '	GF)					Splits (V		
Date	Dec	IP(Pit)	R/ER	H/H	RÌ	<td>IR/</td> <td></td> <td>Split</td> <td></td> <td>HR</td> <td>´K/BB</td>	IR/		Split		HR	´K/BB
5-4 v ERI	ND	0.1(6)	0/0	0/0		1/0	1/0		Home		0	3
5-6 v ERI	ND*	2.1(38)	0/0	1/0		1/1	1/0		Away		1	1
5-13 @ HBG	ND	2.0(35)	0/0	0/0		0/2	0/0		VLHÉ		0	1.3
6-6 @ ERI	ND*	1.0(21)	1/1	1/1		1/0	0/0		VRHF		1	1.5
6-10 @ ERI	ND	0.1(2)	0/0	0/0		0/0	2/0	)	RISF	273	0	0.5
					Caree							
Yr	W-L	Sv/O/H	ERA	GP/S		IP	K/B		R/EF			HBP/WP
2019	0-0	0/0/2	1.40	10/7		25.2	25/1		4/4	16/0	1.01	0/3
2021	4-2	0/1/0	4.65	22/6		50.1	39/1		35/26		1.55	4/5
2022	7-3	2/7/6	4.26	36/0/		63.1	48/1		35/30		1.50	3/3
2023	0-1	1/1/0	0.66	10/0		13.2	7/5		2/1	6/1	0.80	0/1
Career	11-6	3/9/8	3.59	78/13	/20 1	53.0	119/	43	76/61	1 167/14	1.37	7/12
					Hig	ghs						
	IP			R	ER		HR		K	BB	Pit	Stk
Season	3.0(1			1(2x)	1(1x)		(1x)		(1x)	2(1x)	38(1x)	24(1x)
Jeason	4-2			6-6	6-6		6-6		-21	5-13	5-6	4-21
Career	5.0(1			5(1x)	4(3x)		(1x)		(3x)	3(2x)	69(1x)	42(1x)
Caleel	9-14-			-4-22	5-4-2	<u>2 9-</u>	18-22	4-1	5-22		9-14-21	9-14-21
		Scorele	ss Stre	eaks						Adv. S		
Active									Str%	GB/FB	LD%	HR/FB
Longest	10.	2 4	/15-5/	13	4H,	4BB,	5K	11	.3%	1.7	11.8%	0.1
4 Seam/9			nker/9			nge/80			Slider/7			r/86-88
Third-most app	earance	es across O	rioles' s	ystem in	2022. //	Joined	Bowie	on 5	/4 after	starting the	season w	ith High-A
Aberdeen. // Ma	ade four	appearance	es with	the front	sirds, go	ing 1-0	while a	llow	ing four	earned run	s in 12 inr	lings of

Aberdeen. // Made four appearances with the ironBirds, going 1-0 while allowing four earned runs in 12 innings of work, while three earned runs were limited to just one outing. Also struck out 12 batters and walked one. // In 2021, made most of his appearances with Low-A Delmarva, but missed most of June with Injury before a short rehab stint in the Florida Complex League. // With Delmarva in 2021, he went 4-1 with a 4.37 ERA, striking out 34 and only walking nine in 45.1 innings. // Spent four easesons pitching at Oklahoma State University but missed most recently played in the Toronto organization, appeared with New Hampshire in 2022. Had signed to play with Atlanta in 2023, but elected retirement.

### CONNOR GILLISPIE

R/R | 5'11" | 185 LBS | 11/10/1997 DRAFT - 9TH ROUND 2019 (VCU)

	La	st Five G	ames	(^GS /	*GF)					Splits (V	Vith BOV	N)
Date	Dec	IP(Pit)	R/ER	`H/H	R K	BΒ	IR/S	s	Split		HR	K/BB
5-23 @ AKR	Sv*	4.0(56)	0/0	2/0		/1	0/0		Hom		4	2.3
5-28 @ AKR		3.0(41)	0/0	2/0		2/1	0/0		Away		0	1.8
6-2 v HBG	ND	4.0(57)	0/0	2/0		/2	0/0		vLHĖ		2	3.1
6-8 @ ERI	ND	3.0(44)	2/2	3/0		5/1	0/0		vRH		2	1.5
6-14 v RIC	ND	3.2(69)	3/3	2/2		i/3	1/0	)	RISF	.222	2	4.3
					Career							
Yr	W-L	Sv/O/H	ERA	GP/S		Р	K/B		R/EF		WHIP	HBP/WP
2019	0-0	4/5/0	1.77	14/0/		0.1	21/		4/4	13/0	0.89	1/0
2021	4-8	2/3/1	4.97	21/12		9.2	78/2		46/44		1.24	2/4
2022	8-5	0/1/0	3.79	25/14		7.1	113/-		47/4		1.23	8/6
2023	2-1	2/2/0	2.91	12/2		3.1	40/1		18/14		1.27	3/3
Career	14-14	8/11/1	3.85	72/28		0.2	252/1	101	115/10	<u>)3 191/38</u>	1.21	14/13
					High							
	IP	H		R	ER		HR		K	BB	Pit	Stk
Season	4.0(6			6(1x)	4(1x)		(1x)		1x)	3(1x)	69(1x)	42(1x)
0000000	6-2			5-17	4-26		-14		5-2	6-14	6-14	5-17
Career	6.0(5			7(2x)	7(1x)		(2x)		2x)	6(1x)	91(1x)	58(1x)
Carcer	7-4-2			-20-21	6-20-21	6-2	29-22	5-1	9-22	5-31-22	7-4-22	6-29-22
	ss Stre			-	Adv. S							
Active									Str%	GB/FB	LD%	HR/FB
Longest	11.0	) 5/23-	6/2	61	I, 4BB, 1	_		10	.5%	1.0	19.1%	0.0
					Quick	Hit:						

Sixth-most strikeouts and innings across the Orioles' system in 2022, along with the third-most wins. Held opponents to a .183 average with runners in scoring position. // Threw four, one-hit, shutout innings and picked up a save for Aberdeen in the South Atlantic League pitvision Series vs Broklyn. // Named South Atlantic League pitcher of the Week on May 15, after twirling six shutout innings with eight strikeouts against Hudson Valley. Part of a month where he pitched to a 1.64 ERA and held opponents to a .116 average. // Spent all three seasons in Aberdeen, but due to the reclassification of minor league baseball, advanced to High-A from Single-A short season in between 2019 and 2021. // Spent three seasons starting games for VCU. Was first-team all-conference as a senior, posting a 2.50 ERA through 20 starts and 86.1 innings. His 118 strikeouts in 2019 are fourth-most in program history.

OFRIE	DY	GO	ME	Ζ					I	R/R   6'3		7/6/1995 B FA - 2022
	La	st Five G	ames	(^GS / 3	*GF)					Splits (V	Vith BOV	V)
Date	Dec	IP(Pit)	R/ER			K/BB	IR/	S	Split	BAÀ	HR	K/BB
5-26 @ MEM	ND	0.2(31)	2/0	1/0	)	1/3	0/0	)	Away	.143	0	00
5-31 v GWN	ND*	1.0(14)	1/1	1/1		0/0	0/0	)	VLHÝ		0	0
6-2 v GWN	ND	1.1(56)	4/4	2/0	)	2/5	0/0	)	VRHP		0	00
6-7 @ ERI	Sv*	2.0(32)	0/0	1/0	)	1/0	0/0	)	RISP	.000	0	00
6-9 @ ERI	Sv*	1.1(18)	0/0	0/0	)	1/0	2/0					
					Care	er Stat	s					
Yr	W-L	Sv/O/H	ERA	GP/S	S/F	IP	K/B	В	R/ER	H/HR	WHIP	HBP/WP
2013	3-0	0/0/1	2.35	10/0	/2	23.0	17/1	14	13/6	15/0	1.26	6/6
2014	0-4	1/1/0	6.17	12/4	/3	35.0	35/2	20	33/24	35/1	1.57	6/15
2015	0-4	2/2/0	3.04	14/1	1/2	50.1	42/1		22/17		1.21	11/9
2016	5-4	0/0/0	5.20	12/12	2/0	55.1	44/2	27	35/32	46/4	1.32	8/9
2017	7-12	1/4/0	5.18	28/2	2/4	137.1	108/	46	92/79	162/12	2 1.51	13/19
2018	6-10	1/1/0	3.40	27/22	2/2	135.0	104/	61	65/51	134/13	3 1.44	11/13
2019	7-11	0/1/0	4.33	28/2	2/1	129.0	119/	58	72/62	131/14	1.47	16/11
2021	5-3	2/3/2	5.01	31/5	/6	50.1	59/3	32	28/28	34/3	1.31	8/11
2022	1-3	2/5/4	5.19	38/3	/8	43.1	55/3	33	30/25	43/3	1.75	4/17
2023	0-0	2/2/1	5.00	7/0/	3	9.0	6/1	1	7/5	6/1	1.89	1/1
Career	34-51	11/19/8	4.43	207/10	1/31	667.2	589/3	319	397/32	9 650/52	2 1.45	84/111
					ŀ	lighs						
	IP	Н		R	E		HR		K	BB	Pit	Stk
0	2.0(2	x) 2(1	x)	4(1x)	4(1	x) ·	1(1x)	2	(1x)	5(1x)	56(1x)	27(1x)
Season	6-7		2	6-2´	-6		5-31		ò-2′	6-2	6-2	6-2
Coroor	8.0(1	x) 12(*	1x)	8(2x)	8(2	2x) 2	2(6x)	10	)(1x)	6(1x)	102(1x)	67(1x)
Career	8-2-1	IÝ 7-16	-17 8	3-8-17	8-8	-1777	-7-22	9-		1-12-18	8-2-19	6-9-19
		Scorele	ss Str	eaks						Adv. S		
Active	3.1		6/7-		11	H, 0BB,	2K			GB/FB	LD%	HR/FB
Longest								8	.6%	1.6	12.5%	0.1
Arsen	al:											

Arsenal: Began season in Triple-A Norfolk. Did not make first appearance of the season until 5/20, due to an injured list stint that began on 3/31. Walked 5 batters on 6/2 against Gwinnett – the second-highest total of his 11-year professional career. // Signed by Baltimore as a minor league free agent in December of 2022. Elected free agency in November of 2022 after spending season in the Philliles organization. // Began 2022 with Double-A Reading, making his Philles' system debut on 5/10 against the Baysox. In total, pitched five innings across three appearances gainst Bowie that week, picking up the win on 5/15. Pitched to a 1.35 EFA across 20 innings (14 appearances) for Reading, before being promoted to Triple-A Lehigh Valley on 6/25. Posted an 8.49 ERA in 23.1 innings with Lehigh Valley to close the season. Returned to Triges del Licey for a fourth campaign with the team in the Dominican Winter League (2021, 2019, 2018), tossing a scoreless 3.2 innings. Orginally signed with Philadelphia in April of 2022 as a minor league free agent after electing free agency from the White Sox or ganization in November of 2021. // Split 2021 season between Triple-A Charlotte (8.20 EFA in 18.2 innings) and Double-A Birmingham (3.13 ERA in 31.2 innings, including free starts). Toriginally signed by the White Sox as a minor league free agent in December of 2020.1 // Split 2021 season between Double-A Notthwest Arkanass (4.6 ERA in 115.1 IP) and Triple-A Omaha (6.75 ERA in 13.1 innings) after promotion to Triple-A on 8/10. Threw 135 innings for Advanced-A Wilmington (3.40 ERA) in 2018, after 137.1 innings for Full-A Lenkington (5.18 ERA) in 2017. Spent 2013-2016 in rookie-level Bul – with the first three seasons spent in the Dominican Summer League, before pitching for rookie-level Burlington in 2016. // Signed by the Royals as an international free agent out of the Dominican Republic in November of 2012.

# **PITCHING INFORMATION**

# **NOLAN HOFFMAN**

									···· )			
	La	st Five G	ames	(^GS / *	GF)						With BO	N)
Date	Dec	IP(Pit)	R/ER	` H/HI	RÍK	(/BB	IR/	S	Spli			K/BB
5-19 v ALT	ND	2.0(25)	0/0	0/0		5/0	0/0	)	Hom	e .256	1	4.5
5-27 @ AKR	н	0.2(8)	0/0	0/0		1/0	1/0	)	Awa	y .500		4
5-31 v HBG	ND	1.1(29)	0/0	1/0		0/1	0/0		VLH			7
6-11 @ ERI	ND	0.2(12)	1/1	3/0		0/0	2/2		vRH			3
6-15 v RIC	ND	1.0(17)	2/1	3/0		0/0	0/0		RISE	P.485	1	4
					Career							
Yr	W-L	Sv/O/H	ERA	GP/S		IP	K/B		R/EF			
2018	2-3	4/5/3	2.16	21/0/		25.0	23/		10/6			4/5
2019	0-1	4/4/0	1.08	9/0/		8.1	7/4		2/1	4/0	0.96	0/0
2021	1-2	6/7/2	3.53	37/2/		51.0	55/1		21/2			2/2
2022	2-2	0/2/1	3.62	20/0		27.1	25/		15/1			3/1
2023	0-1	2/2/2	6.28	13/0		4.1	13/		12/1			1/3
Career	5-9	16/20/8	3.43	100/2		26.0	123/	38	60/4	8 114/4	1 1.21	10/11
					Hig							
	IP			R	ER		IR	ł		BB	Pit	Stk
Season	2.0(2			3(1x)	3(1x)		1x)	5(		1(3x)	31(1x)	20(1x)
oodoon	5-1			4-21	4-21		-16		19	5-31	5-14	5-14
Career	3.0(1			6(1x)	5(1x)	1(	4x)	5(2		2(7x)	41(1x)	29(1x)
	9-15-			-7-22	9-8-21	4-1	6-23	5-19	9-23	9-16-22	8-17-21	8-17-21
A 17		Scorele	ss Stre	eaks							Stats	
Active	4.0	) 6	5/19-5/3	24	10	100 (	2V		Str%	GB/FB	LD% 25.6%	HR/FB
Longest						1BB, 6		9.4		2.2		0.1
Arsena	al:	4 S	eam/8	8-90	Chan	ge/86	-88	S	lider/	75-77	Cutte	r/83-85

Arsenai: 4 Seam/88-90 Change/86-88 Silder//5-/7 Cutter/83-85 Assisted in the fifth nine-inning no-hitter in team history on 5/19. Fired a perfect 6th and 7th innings, while striking out five batters. // Has missed 191 games between two seasons of injury. // Pitched for Scottsdale in the 2022 Arizona Fail League. Allowed 5 ER in 12.1 IP, with 17 strikeouts compared to just 2 walks. // Missed 71 games on the Injured List stint that began on May 31st. Activated on 8/23, finishing the season with scoreless performances in 5 of his final 6 outings, despite allowing 6 runs (4 ER) in an inning to Richmond on 9/7. Did not throw more than 10 innings in a month (May) all season. // Selected as the first overall pick in the Minor League portion of the Rule 5 draft in December 2021. // In 2021, appearance in 13 games for High-A Everett, and 24 games for Low-A Modesto. // His 37 appearances were the sixth-most in the Seattle organization, while his 25 games finished were the most in the system. // Only made nine appearances in 2019 before being shut down at the end of April and requiring Tommy John surgery. // Initially drafted by Seattle in the 5th round of the 2018 draft out of Texas A&M University. // Played two seasons at Hutchison Valley CC prior to transferring to Texas A&M.

		, .			5				-				
CONN	ER	LOE	PR	ICH					R/	<b>R</b>   6	3″		9/13/1997 2020 (PIT)
	_	st Five G		_						Spli	te (M	Vith BOV	
Date	Dec	IP(Pit)	R/ER			K/BB	IR/	c	Spli		BAA	HR	K/BB
5-20 v ALT	ND*	1.1(30)	2/1	2/							256	2	3.2
						3/1	0/0		Hom				
5-30 v HBG	ND	0.2(8)	0/0	0/0		0/0	1/0		Awa		222	0	1.3
6-3 v HBG	ND	2.0(43)	4/4	3/		1/0	2/0		VLH		143	1	1.6
6-6 @ ERI	ND	1.2(39)	2/2	1/(		2/2	0/0		vRH		289	1	2.6
6-11 @ ERI	ND	1.1(36)	2/2	2/0		1/1	0/0	)	RISE	<u> </u>	273	1	2
					Caree								
Yr	W-L	Sv/O/H	ERA	GP/S	S/F	IP	K/B	BB	R/EF	RΗ	/HR	WHIP	HBP/WP
2018	1-4	7/7/1	2.83	22/0	/16	28.2	31/	14	12/9	) 1	8/1	1.12	1/2
2019	5-4	1/2/6	3.94	33/8	3/7	96.0	95/2	25	51/4	2 1'	12/6	1.43	5/10
2021	2-5	0/0/0	5.63	14/1	2/1	56.0	57/	16	35/3	5 6	1/11	1.38	1/9
2022	3-1	6/6/4	4.50	32/3	/13	72.0	77/2	27	36/3	6 73	3/10	1.39	0/10
2023	0-1	0/2/0	4.96	13/0		16.1	21/		14/9		6/2	1.59	2/3
Career		14/17/11	4.38	114/2		269.0	281/		148/1				9/34
00.001		, ,				ghs	2011		110/11	0.20	0/00	1.00	0/01
	IP	Н		R	ER		HR		к	BB		Pit	Stk
	2.0(3	3x) 4(1)	x) .	4(1x)	4(1x		(2x)	3	(2x)	2(2)	()	43(1x)	30(1x)
Season	6-3			6-3	6-3		6-3		-20	6-6		6-3	6-3
	6.0(3			7(1x)	7(1x		3(1x)		(1x)	4(1)		91(1x)	62(1x)
Career	8-27-			-16-21	7-16-		12-22		5-19	8-28-		9-15-21	8-27-19
		Scorele		eaks						A	dv. S	Stats	
Active								Sw	Str%	GB/F	В	LD%	HR/FB
Longest	4.2	2 4	4/27-5	/9	2H	, 3BB,	7K		.7%	0.7		25.0%	0.1
4 Seam/	92-95	Cha	ange/8	5-87	С	urve/8	30	;	Slider/	80-83		Cutte	r/87-90

4 Seam/92-95 Change/85-87 Curve/80 Silder/80-83 Cutter/87-90 Led the Baysox in saves last season while ranking 5th in the Orioles' system. Also had the 4th-most strikeouts and innings in Bowie. // Second pitch thrown in his Double-A career was a solo HR. Leeprich would go on to allow a career-high three home runs to the Rumble Ponies in a 9-4 Bowie loss on 4/1.2 Pitched Tour, one-hit, shutout Innings to pick up he save against Harriburg on 6/7. Alter pitching to a 10.61 ERA in April and May, rebounded with a 1.71 ERA Inbrugh the month of August. Pitched to a 0.90 ERA in 2014 feature games, as opposed to a 5.88 EFA in 5P during right games. If 10.2021, made 11 appearance for high-A betreden, and there for FCS ErOsins. // Medi St Pitching 14 games, 11.0221, made 11 appearance for high-A betreden, and there for FCS ErOsins. // Medi St Pitching 14 games. Jin 12.021, made 11 appearance for high-A betreden, and there for FCS ErOsins. // Medi St Pitching 14 games. Jin 19.201, made 11 appearance for high-A betreden, and there for FCS ErOsins. // Medi St Pitching 14 games. Jin 19.201, made 11 appearance for high-A betreden, and there for FCS ErOsins. // Medi St Pitching 14 games. Jin 19.201, made 11 appearance for high-A betreden, and there for FCS ErOsins. // Medi St Pitching 14 games. Jin 19.201, made 11 appearance for high-A betreden, and there for FCS ErOsins. // Medi St Pitching 19.1 [Pitching 10 meniscus his left knee kept him from making his start in 2021 until late June // Return to High-A after recovering from his torn meniscus his left knee kept him from making his start in 2021 until late Inner/ Return to High-A after recovering from his torn meniscus his left knee kept him from making his start in 2021 until late Inner/ Return to High-A after recovering from his torn meniscus his left knee kept him from making his start in 2021 until late Inner/ Return to High-A after recovering from his first career start. // Initially drafted in the 2016 Made 33 appearances out of the bulken before making his first career

XAVIE	DA	100	DE					R	?∕R   6′2″		5   1/7/1999
AAVIE										TRADE -	2019 (TEX)
	La	st Five G								Nith BO	
Date	Dec	IP(Pit)	R/ER	H/H			/S	Split			K/BB
5-25 @ AKR	ND*	1.0(10)	0/0	0/0			/0	Hom		0	2
5-31 v HBG	ND*	1.0(14)	0/0	0/0			/0	Away		1	1
6-3 v HBG	ND*	2.0(42)	3/3	2/0			/0	VLHĖ		0	2
6-6 @ ERI	ND	1.1(15)	0/0	0/0			/0	VRH		1	1.2
6-11 @ ERI	ND	1.0(30)	0/0	0/0			/0	RISF	.300 ·	1	0.8
					Career S			-			
Yr	W-L	Sv/O/H	ERA	GP/S			BB	R/EF			HBP/WP
2017	0-0	2/2/0	3.60	12/0			7/8	8/6	15/0	1.53	2/3
2018	0-1	0/1/0	5.30	13/0			/10	12/11		1.61	1/4
2019	2-1	0/0/0	5.59	9/4/			/11	13/12		1.50	1/4
2021	2-4	0/0/3	5.97	21/3			/25	29/25		1.38	4/5
2022	2-4	10/10/1	1.36	30/0/			/15	11/5		1.00	2/8
2023	0-0	0/0/0	6.28	12/0			/15	10/10		1.88	1/4
Career	6-10	12/13/4	4.50	97/7/			5/84	83/69	9 110/12	2 1.41	11/28
	ID				High	S		K	DD	D:4	044
	IP	H E(4)		R	ER	HR	0	K	BB	Pit	Stk
Season	2.0(2			4(1x)	4(1x)	1(1x)		(4x)	3(3x)	42(1x)	26(1x)
	6-3			4-18	4-18	4-18		6-3	6-11	6-3	4-11
Career	4.0(4			5(3x)	5(2x)	3(1x)		(1x)	5(1x)	66(1x)	39(2x)
	5-20-			20-21	7-20-21	7-20-21	5-	14-21	7-25-21	5-26-21	5-26-21
Active	2.1	Scorele	ss Stre 6/6-	aks	01 21	BB. 2K	0.	/Str%	Adv. 3 GB/FB	LD%	HR/FB
Longest	5.1		5/2-			BB, 7K		5.2%	1.2	16.1%	0.1
Arsen			eam/9	2.05		e/80-83		Slider/8		10.170	0.1
Arsen	aı.	40	eaili/9	3-93	Unang	e/00-03		Sildel/0	50-03		

Arsenai: 4 Seam/93-95 Change/80-83 Slider/80-83 Slider/80-83 Slider/80-83 ERA and BAA was lowest, and 15.82 KP0 was highest through Onlote's system among players with at least 30 innings in 2022. Had the second-most saves across the Orioles' system. // Was a part of a combined no-hitter with Daniel Loyd and Peter Van Loon on 61/8/2022 where he contributed a scoreless ninth inning. Did not allow an earned run in 16 of final 17 appearances (18.1 innings) in 2022, after recording two shutout innings and a save in postseason action for first-half champion High-Aberdeen. Named SAL 2022 Postseason All-Star // Began 2021 with Single-A Delmarva, posting a 2.89 ERA through 18.2 innings, before promotion to Aberdeen on 6/25/2021 Allowed 19 earned runs in a smany innings for the IronBirds. // Pitched to a 5.59 ERA through 18.2 innings in 2019 for the GCL Orioles. // Acquired by the Orioles in March of 2019 from the Minnesota Twins for international signing borus slot money. Never appeared for Twins organization but pitched in 25 games in the Texas Rangers organization across the Arzona Complex League and Single-A short season Spokane after being selected by Texas in the 16th round in the 2017 draft.

### **HOUSTON ROTH**

R/R | 6'4" | 190 LBS | 8/9/1997

MILB RULE 5 DRAFT - 1ST ROUND 2021 (SEA)

R/R | 6'3" | 220 LBS | 3/9/1998 DRAFT - 29TH ROUND 2019 (MISSISSIPPI)

	La	st Five G	ames	(^GS / *	GF)					Splits (	With BO	V)
Date	Dec	IP(Pit)	R/ER	` H/H	RÍ	K/BB	IR/	S	Split	BAÀ		K/BB
5-20 v ALT	L^	4.0(75)	4/4	5/2	2	6/3	0/0	) (	Home	e .259	5	1.7
5-26 @ AKR	Sv*	4.0(69)	2/2	4/1		7/2	0/0	) (	Away	y .250		1.8
6-1 v HBG	ND^	4.0(81)	2/2	4/0	)	4/2	0/0	) (	VLHÉ	.276	6	1.3
6-7 @ ERI	W	3.0(63)	4/4	5/3	5	3/1	0/0	) (	VRHF	.233	6	2.3
6-13 v RIC	W	3.0(66)	1/1	3/0	)	3/4	0/0	D	RISF	o.114	3	2
					Care	er Sta	its					
Yr	W-L	Sv/O/H	ERA	GP/S	S/F	IP	K/B	В	R/EF	R H/HF	WHIP	HBP/WP
2019	4-0	0/0/1	1.42	10/4	/0	31.2	39/*	13	5/5	19/1	1.01	0/0
2021	8-4	2/2/0	4.54	23/10	)/5	81.1	77/3	31	48/41	1 69/8	1.23	4/7
2022	10-5	0/0/0	4.49	26/16	5/1	100.1	108/	42	53/50	) 93/10	) 1.35	4/5
2023	2-2	1/1/1	6.13	11/4	/1	39.2	41/2	23	27/27	7 38/12	2 1.54	3/2
Career	24-11	3/3/2	4.38	70/34	1/7	253.0	) 265/	109	133/12	23 219/3	1 1.30	11/14
					Н	ighs						
	IP	Н		R	EF	۲ĭ	HR		K	BB	Pit	Stk
Season	4.0(7	x) 5(2)	x) ·	4(3x)	4(3)	K)	3(1x)	7(	(1x)	4(1x)	81(1x)	47(1x)
Season	6-1	6-7	7	6-7´	6-7		6-7´	5	-26	6-13	6-1	6-1
Career	5.2(1		x) (	6(4x)	6(4)	K)	3(1x)		(1x)	4(3x)	86(1x)	54(1x)
Galeel	5-11-2	22 5-22	-22 6·	-21-22	6-21-	·22 (	6-7-23	6-1	5-22	6-13-23	5-17-22	5-17-22
		Scorele	ss Stre	eaks						Adv.	Stats	
Active									Str%	GB/FB	LD%	HR/FB
Longest								13	.3%	1.0	13.9%	0.3
4 Seam/9	90-93	Cha	ange/7	'8-81	Cu	irve/7	0-73		Slider/8	30-82	Cutte	r/83-86

A Searn's0-s3 Centerford and the search of t

# KADE STROWD

R/R | 6'2" | 200 LBS | 9/17/1997 Draft - 12th Rd 2019 (West Virginia)

NAPE								DRAFI -	121H KD 2	019 (WES	T VIRGINIA)
	La	st Five G	ames	(^GS /	*GF)				Splits (	With BOV	V)
Date	Dec	IP(Pit)	R/ER	` H/H	R ′ K/	BB I	R/S	Spli	t BAÀ		K/BB
5-25 @ AKR	ND	1.1(41)	2/2	4/1	12	/1	0/0	Hom	e .341	2	1.2
6-2 v HBG	W*	1.0(17)	0/0	0/0			0/0	Awa			0.8
6-4 v HBG	ND	1.1(27)	3/3	2/0			0/0	VLHI			0.8
6-9 @ ERI	W	2.0(30)	0/0	2/0			0/0	VRH			1.5
6-13 v RIC	Н	2.0(39)	0/0	1/0			0/0	RIS	D .265	1	1.5
					Career S						
Yr	W-L	Sv/O/H	ERA	GP/S			(/BB	R/EF			
2019	2-0	3/3/1	0.00	13/1/			19/7	1/0			0/3
2021	0-3	1/3/4	8.05	21/1			5/15				2/6
2022	2-1	1/1/2	1.06	13/1			24/6	6/2			1/1
2023	2-1	0/0/2	7.29	14/0			0/19				1/1
Career	6-5	5/7/9	5.13	61/3/	25 93	3.0 10	08/47	64/5	3 90/11	1.47	4/11
					High						
	IP			R	ER	HR		K	BB	Pit	Stk
Season	3.0(1	x) 5(1	x) :	5(2x) 5-18	5(2x)	1(3x	) ·	4(2x)	2(5x)	42(1x)	25(1x)
Season	4-1	85-	3		5-18	5-25		6-13	6-13	5-6	5-25
Career	3.0(3			6(1x)	6(1x)	2(1x		5(1x)	3(3x)	57(1x)	41(1x)
Career	4-18-	23 7-16	<u>-21 7</u> .	16-21	7-16-21	5-18-2	<u>21 7</u> .	-16-21	4-15-22	7-16-21	7-16-21
		Scorele		eaks					Adv.		
Active	4.0		6/9-			BB, 6K		wStr%	GB/FB	LD%	HR/FB
Longest	5.0	) 4	<u>1/13-4/</u>	23	<u>OH, 3</u>	BB, 2K		9.2%	2.0	16.4%	0.2
Arsena	al:		4 Sear	n	Cha	ange		Cur	ve	SI	ider

Arserial. Also and the search of the search of the the search of the search of the the search of the the search of the s

PETER	V/	N L	00	N							2/18/1999 (UC Irvine)
	La	st Five G			GF)				Splits (V		
Date	Dec	IP(Pit)	R/ER				IR/S	Spli		HR	K/BB
5-24 @ AKR	Sv*	4.0(66)	0/0	1/0	6/		0/0	Hom		3	2.0
5-30 v HBG	ND^	3.1(74)	2/2	3/0	3/		0/0	Awa		2	2.8
6-4 v HBG	L	0.2(35)	5/5	3/2	2/		0/0	VLH		4	2.8
6-10 @ ERI	ND^	3.2(73)	2/1	3/1	5/		0/0	VRH		1	1.8
6-16 v RIC	W*	4.0(52)	0/0	1/0	7/		0/0	RIS	308	2	3.5
					Career S						
Yr	W-L	Sv/O/H	ERA	GP/S/			K/BB	R/EF		WHIP	HBP/WP
2021	0-1	0/1/1	3.46	6/2/0			16/0	5/5		0.85	0/1
2022	11-4	0/0/0	3.25	24/14/			97/32	37/3		1.26	7/2
2023	1-3	1/2/0	5.96	10/5/			37/16	18/1		1.60	2/0
Career	12-8	1/3/1	3.82	40/21/	5 12	7.1 1	50/48	60/5	4 116/13	1.29	9/3
					High						
	IP	H		R	ER	HR		K	BB	Pit	Stk
Season	4.0(2			5(1x)	5(1x)	2(1)		7(1x)	4(1x)	74(1x)	45(1x)
Jeason	6-1			6-4	6-4	6-4		6-16	5-30	5-30	6-10
Career	6.0(1			5(2x)	5(1x)	2(3)		B(1x)	4(2x)	87(1x)	55(1x)
Carcer	6-30-				6-4-23	6-4-2	<u>23 5-</u>	19-22	5-30-23	9-1-22	6-30-22
		Scorele	ess Stre	eaks					Adv. S		
Active								wStr%	GB/FB	LD%	HR/FB
Longest							1	5.7%	0.6	19.4%	0.2
Arsena	al:	4 5	Seam/9	3-97	Splitte	r/84-87	7	Slider/	78-80	Cutte	r/86-88

Arsena: 4 Seam/93-9/ Splitter/94-8/ Slitter/74-80 Clitter/786-88 Clitter/86-88 Clitter

# **BATTING INFORMATION**

### QUALIFIED BATTING LEADERS

Player	AVG	Player	HR	Player	RBI	Player	SB	Player	OPS
Cesar Prieto	.353	Heston Kjerstad	11	Coby Mayo	32	Billy Čook	10	Coby Mayo	.968
Heston Kjerstad	.310	Coby Mayo	10	Cesar Prieto	28	Donta' Williams	9	Heston Kjerstad	.959
Coby Mayo	.292	Billy Cook	6	John Rhodes	28	John Rhodes	6	Cesar Prieto	.863
John Rhodes	.259	Zach Watson	6	Billy Cook	27	Zach Watson	6	John Rhodes	.792
Billy Cook	.232	TT Bowens	4	Donta' Williams	25	Cesar Prieto	5	Billy Cook	.697
Player	2B	Player	3B	Player	XBH	Player	K	Player	BB
Coby Mayo	21	Heston Kjerstad	3	Coby Mayo	33	Coby Mayo	67	Coby Mayo	36
Cesar Prieto	11	John Rhodes	3	Heston Kjerstad	24	Billy Cook	57	Donta' Williams	24
John Rhodes	11	Coby Mayo	2	John Rhodes	18	John Rhodes	57	John Rhodes	23
Billy Cook	10	Billy Cook	1	Billy Cook	17	Donta' Williams	51	Billy Cook	17
Heston Kjerstad	10	Cesar Prieto	1	Cesar Prieto	16	Anthony Servideo	49	Heston Kjerstad	15

BATTERS THIS SI	RIE	s				Last	Series if (	Opener
Player	GP	H-AB	HR	RBI	R	K/BB	SB-CS	LOB
TT Bowens	4	2-12	1	1	1	6/1	0-0	6
Billy Cook	5	6-16	2	4	2	5/0	3-0	6
Shayne Fontana	4	2-12	0	0	1	3/1	1-0	3
Coby Mayo	5	7-16	2	6	3	6/2	1-0	3 3 5
Cesar Prieto	4	3-14	0	0	1	2/0	0-0	5
John Rhodes	4	3-12	0	1	3	4/2	1-0	3
Ramon Rodriguez	3	1-8	0	0	1	1/1	0-0	3
Joseph Rosa	4	0-14	0	0	1	7/1	0-0	4
Anthony Servideo	3	1-8	0	0	0	4/0	0-0	2
Tim Śusnara	2	0-4	0	0	1	0/2	0-0	1
Zach Watson	3	3-9	0	3	2	1/1	1-0	2
Donta' Williams	4	1-8	1	2	1	2/1	2-1	3

### GAMES BY LINEUP POSITION (OPS)

MULTI-HIT G MULTI-RBI G HOME RUN TRACKER

Player	1st	2nd	3rd	4th	5th	6th	7th	8th	9th	2	3	4+ 7	Tot	2	3	4+	Tot	Solo	2R	3R	GS	Tot	GA T	ie Last
Isaac Bellony						2 (.661)	1 (1.000)			2			2				0					0		
TT Bowens				3 (.595)	6 (.527)	4 (.975)	8 (1.215)	2 (.900)	1 (.000)	3	2		5	1	1		2	3	1			4	1	6/15 v RIC
Billy Cook	6 (.507)			6 (.898)	4 (.435)	11 (.811)	15 (.704)	6 (.890)	4 (.321)	8	1		9	3	4		7	1	4	1		6	2	1 6/14 v RIC
Randy Florentino					1 (.000)	1 (1.000)	2 (.167)	6 (.581)	11 (.188)		1		1				0					0		
Shayne Fontana			1 (.000)	2 (1.143)	9 (.704)		2 (.873)	2 (1.167)		5			5		3		3	1	1			2	1	6/10 @ ERI
Maverick Handley						2 (.425)	1 (1.666)		1 (1.250)	1			1	1			1		1			1	1	6/6 @ ERI
Hudson Haskin			3 (.398)	2 (1.223)						1	1		2	1			1					0		
Heston Kjerstad	22 (.853)	17 (1.116)	7 (.922)							12	4		16	3	1		4	11				11	4	1 6/2 v HBG
Mark Kolozsvary			1 (.750)	1 (.500)	3 (.705)								0	1			1		1			1		1 5/16 v ALT
Gilbert Lara					1 (1.750)	1 (.000)	4 (.867)	2 (.250)	8 (.452)	4	1		5	2	1		3			1		1	1	5/7 v ERI
Coby Mayo	1 (.400)	42 (1.006)	14 (.952)	1 (.200)						13	6		19	4	3	1	8	7	3			10	5	6/16 v RIC
Connor Pavolony								4 (.250)	1 (.000)				0				0					0		
Erison Placencia								1 (.500)	1 (.333)				0				0					0		
Cesar Prieto	15 (.746)	2 (.429)	27 (.931)	11 (.899)				1 (1.000)		12	7	2 2	21	2	2	2	6	2	1		1	4	2	5/18 v ALT
John Rhodes			5 (.890)	20 (.915)	18 (.606)	3 (.899)				8	3		11	6	1		7	1	3			4	2	1 6/8 @ ERI
Ramon Rodriguez			1 (2.083)	1 (2.333)	3 (.091)		4 (.393)	6 (.713)	4 (.583)	2	1		3				0					0		
Noelberth Romero				1 (.000)			3 (.350)	2 (.286)	14 (.439)	1			1				0	1				1		5/13 @ HBG
Joseph Rosa	10 (.714)									1	1		2		1		1	1	1			2	1	6/8 @ ERI
Anthony Servideo						1 (.000)	4 (.364)	10 (.771)	12 (.312)	5			5	1			1					0		
Tim Susnara							1 (.000)	7 (.390)	6 (.725)	1			1	1			1	1				1		6/3 v HBG
Jacob Teter				1 (1.000)		3 (.666)	9 (.268)	9 (.531)	1 (.500)	3			3				0					0		
Zach Watson	5 (.768)		1 (.250)	10 (.696)	6 (.969)	9 (.321)	3 (1.500)	2 (.334)	1 (1.250)	8			8	3	3	1	7	2	4			6	2	6/9 @ ERI
Donta' Williams	1 (.000)			3 (1.042)	10 (.647)	24 (.636)	4 (.795)	3 (.523)		2	2		4	2	3	1	6	1	1	1		3	1	1 6/16 v RIC
Team Totals										92	30	2 1	24	31	23	5	59	32	21	3	1	57	23	5

### FIELDING STATISTICS

	LF							CF								RF				
Name John Rhodes Donta' Williams Zach Watson Billy Cook Shayne Fontana Heston Kjerstad Isaac Bellony Noelberth Romero TT Bowens Hudson Haskin	10 9 8 5	SS       A         23       3         9       0         8       0         7       1         5       1         3       0         2       1         1       0         1       0	1	Fld% .974 1.000 1.000 1.000 857 1.000 .000 1.000 1.000		F	Name Donta' Williams Zach Watson Billy Cook Iudson Haskin hayne Fontana	29	 A E 0 2 1 1 1 0 0 0 0 0	Fld% .969 .981 1.000 1.000 1.000					Name Billy Cook Heston Kjerstad John Rhodes Zach Watson Hudson Haskin Donta' Williams Shayne Fontana TT Bowens	20	GS 20 17 15 3 2 1 1 1	A 4 0 0 0 0 0 0	E 0 0 0 0 0 0 0	Fld% .938 1.000 1.000 1.000 1.000 1.000 1.000
				Name Cesar Prieto Anthony Servic Gilbert Lara Joseph Ros Noelberth Rom	b 18 1 deo 18 1 a 16 1 a 8 8	8 3 8 7 6 9	E Fld% 3 .950 3 .943 4 .938 0 1.000 0 .000		Noel E Anth	Name esar Prieto perth Rome illy Cook ony Servid seph Rosa	) iero deo	22 18 11	GS DP 22 10 17 8 10 1 9 7 2 1	E 3 6 3 1 0	Fld% .972 .909 .939 .971 1.000					

	3B				
Name	G	GS	DP	Е	Fld%
Coby Mayo	48	48	7	10	.904
Cesar Prieto	12	11	1	0	1.000
Noelberth Romero	1	1	0	0	1.000

	1B				
Name	G	GS	DP	Е	Fld%
Jacob Teter	20	19	13	1	.993
TT Bowens	18	18	7	1	.992
Heston Kjerstad	16	15	12	4	.965
Shayne Fontana	4	4	3	0	1.000
Coby Mayo	4	4	1	0	1.000

				C	2					
Name	G	GS	SB	CS	SB%	PB	E	Fld%	ERA	CI
Randy Florentino	20	17	27	3	.900	2	3	.985	6.19	0
Ramon Rodriguez	18	17	15	3	.833	1	1	.994	3.69	0
Tim Susnara	14	14	9	0	1.000	2	1	.993	3.87	0
Connor Pavolony	5	5	3	3	.500	1	0	1.000	2.51	0
Mark Kolozsvary	4	4	4	1	.800	0	0	1.000	2.78	0
Maverick Handley	3	3	0	2	.000	0	0	1.000	3.60	0

# **BATTING INFORMATION**

TT BO	R/R   6'	4"   235 L	BS   5,	/27/1998								
IIDU	VVEI	13				NDFA -	2020 (CENT	RAL CONN	ECTICU	IT STATE)		
		Last Five (	Games				Sp	lits (With	BOW			
Date	H-A	B RBI	HR	Κ	BB	SB	Split	AVG	HR	K/BB		
6-11 @ ER	I 0-3	3 0	0	2	1	0	Home	.304	2	3		
6-13 v RIC	; 0-4	1 0	0	3	0	0	Away	.212	2	1.7		
6-14 v RIC	<b>0-</b> 1	1 0	0	1	1	0	VLHP	.200	1	3		
6-15 v RIC			1	1	0	0	VRHP	.296	3	1.8		
6-16 v RIC	) 0-3	3 0	0	1	0	0	RISP	.150	0	3		
			(		<ul> <li>Stats</li> </ul>							
Yr	G	AVG	HR	RBI	OPS	S 2B	R	K	BB	SB		
2021	93		18	55	.781		61	114	34	4		
2022	10		7	45	.768		51	126	66	3		
2023	29		5	10	.844		16	35	13	0		
Career	22	8 .247	30	110	.784	45	128	275	113	7		
			Highs						v. Sta			
	Н	RBI	HR		K	BB	SB	Pull%		3.3%		
Season	3(2x)	3(2x)	1(5x)		1x)	2(2x)	0(29x)	Oppo%		31.7%		
Jeason	5-23	5-18	6-15		13	6-6	6-16	SwStr%		8.0%		
Career	4(2x)	4(1x)	1(30x)		3x)	3(3x)	2(1x)	GB/FB		1.1		
Caleel	4-8-22	6-25-21	6-15-23	5-1	9-22	7-24-22	8-4-21	Pit/PA		3.8		
Streaks		Hitt						-Base				
Active	-1	6/15-		0-3		-1	6/15-		0-3			
Longest	+6	5/16-5/23		1-21		+8	5/16-5/25		12-28			
Longest	-3	6/11-6/14	(	)-8		-1	6/13		0-4			
		Quick Hit:										

Began the season on the Bowie Injured List, and made his season debut with High-AAberdeen on a rehab assignment, going 3-for-16 at the plate with a home run and three RBI. // Entered 2023 with a career. 325 average against left-handed pitching. // Had the third-most triples and fourth-most strikeouts across the Orioles system in 2022. // Went 4-for-8 with a home run and four runs batted in last postseason after winning the first-half tille with High-AAberdeen. // Began 2021 season in Single-A Delmarva, where he slashed 237i.320 /466 in 64 games, with 13 home runs and 46 runs batted in. Made debut for Aberdeen on August 7, before returning to Delmarva for a week, then joining Aberdeen for the remainder of the season on August 7, before returning to Delmarva for a week, then joining Aberdeen for the remainder of the season on August 7, before returning to Gromer micro league hitting coach Ryan Fuller in months leading up to his draft selection. //Played collegiately as Conference league hitting coach Ryan Fuller in months leading up to his draft selection. //Played collegiately at Central Connecticut State, where he was part of two conference championship teams, coming back from ACL tears in both leag. / Named top pro prospect in the New England Collegiate Baseball League in 2019, where he set a league record with 53 runs batted in, and led the league with 16 home runs.

BILLY	<b>coo</b>	K					R/R     Draft - 10			1/7/1999 PERDINE)
		Last Five 0	Games				Sp	lits (With	BOW	/)
Date	H-A	B RBI	HR	K	BB	SB	Split	AÙG	HR	K/BB
6-13 v RIC			1	0	0	0	Home	.253	6	3.1
6-14 v RIC			1	1	0	1	Away	.211	0	3.7
6-14 v RIC	; 1-2	2 0	0	1	0	0	VLHP	.208	2	2.6
6-15 v RIC			0	2	0	2	VRHP	.241	4	3.7
6-16 v RIC	0-3	3 0	0	1	0	0	RISP	.309	4	3.1
			(	Caree	r Stats					
Yr	G	AVG	HR	RBI	OPS		R	K	BB	SB
2021	29		6	29	.819		20	41	9	10
2022	112		15	65	.720		49	139	34	25
2023	53		6	27	.697		28	57	17	10
Career	194		27	121	.730	) 39	97	237	60	45
			Highs						lv. Sta	
	Н	RBI	Ъ́НК		K	BB	SB	Pull%		36.4%
Season	3(1x)	3(3x)	1(6x)		4x)	2(1x)	2(1x)	Oppo%		30.2%
Jeason	5-7	5-7	6-14		-11	5-17	6-15	SwStr%		12.8%
Career	4(1x)	9(1x)	3(1x)		6x)	2(7x)	2(6x)	GB/FE		0.6
Career	9-4-21	9-4-21	9-4-21	5-2	1-22	5-17-23	6-15-23	Pit/PA		3.9
Streaks		Hitt						-Base		
Active	-1	6/16-		0-3		-1	6/16-		0-3	
Longest			2-35		+9	6/6-6/15				
Longest	-5	4/15-4/20	0	)-16		-3	4/23-4/25		0-12	
				Ouid	L Litte					

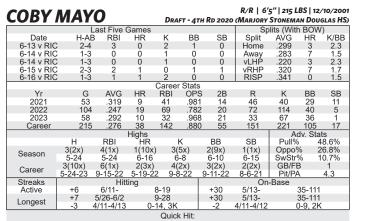
Quick Hit:

Quick Hit: Finished with the second-most triples, fourth-most stolen bases, and sixth most strikeouts across the Orioles' system in 2022. Also finished with the seventh-most extra-base hits, eighth-most home runs and RBI, and ninth-most doubles, all with the seventh-most games played across the system. // Had best month of the season in August, where he hit. 305 with five home runs, 21 RBI, seven stolen bases, and a .977 OPS. // Hit.233 (5-for-19) with a double, four RBI and three stolen bases in postseason action with High-A Aberdeen. // Began 2021 season with seven games in the Florida Complex League before being promoted to Single-A Delmarva on August 17. Batted .258 for the Shorebirds across 22 games with six home runs, 25 RBI and seven steals. Had a historic three home run, nine RBI performance, which included two grand siams, for the Shorebirds on September 4, 2021, against the Carolina Mudcats. // Regular starter all four years at Pepperdine, where he finished ninth in program history with 26 home runs, including a conference-leading 17 as a senior in 2021. Had a three-home run performance on May 22 against BYU.

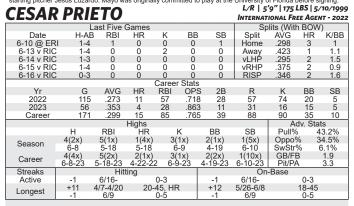
SHAYI	VF F(	)NT	NΛ	_	L/L   6'1   195 LBS   6/21/1997 DRAFT - 23RD ROUND 2019 (LYNN UNIVERSITY)						
					D	RAFT - 23					
		_ast Five (						lits (With			
Date	H-AE		HR	K	BB	SB	Split	AVG	HR	K/BB	
6-10 @ ER		3	1	1	0	1	Home	.200	0	0.7	
6-13 v RIC		0	0	1	1	1	Away	.300	2	3	
6-14 v RIC		0	0	1	0	0	VLHP	.313	1	2.5	
6-14 v RIC		0	0	1	0	0	VRHP	.231	1	1	
6-16 v RIC	1-3	0	0	0	0	0	RISP	.333	0	0.7	
			(		r Stats						
Yr	G	AVG	HR	RBI	OPS	S 2B	R	K	BB	SB	
2019	51	.275	2	19	.780	8 (	34	33	21	15	
2021	96	.227	8	37	.717	7 15	54	99	53	6	
2022	72	.247	10	39	.783		42	81	39	5	
2023	48	.259	4	26	.775		23	34	21	12	
Career	267	.247	24	121	.757	7 39	153	247	134	38	
			Highs					A	dv. Sta	ts	
	н	RBI	HR		K	BB	SB	Pull%		8.4%	
Season	2(11x)	3(6x)	1(4x)	2(	5x)	2(2x)	2(1x)	Oppo	% 2	4.2%	
Season	6-10	6-10	6-10	e	-4	6-1	5-9	SwStr	%	8.0%	
Career	4(1x)	5(1x)	2(1x)		12x)	3(3x)	2(4x)	GB/FI		1.2	
Career	6-6-21	7-2-22	7-2-22	7-2	4-22	4-27-22	5-9-23	Pit/P/	4	3.8	
Streaks								-Base			
Active						+1	6/14-		1-3		
Longest	+5 6/7-6/13 8-22					+6	6/6-6/13		8-26		
-3 4/13-6/6 0-10						-2	6/14-		0-6		
				Ouia							

Quick Hit:

Quick Hit: Made 2023 season debut on 4/1 for Triple-A Norolok before joining Bowie. // Played for RA12 in the 2022-23 Puerto Rican Winter League. Hit 222 in 18 games. // Played between four different levels in 2022, starting in Bowie for the first two months of the season, where he hit 284 with four home runs. before missing 45 games on the IL after fracturing his wist making a leaping catch in center field. Had a successful rehab stint from late june to early July between the FCL Orioles and High-A Aberdeen, then rejoined Bowie for 14 games before being promoted to Norfolk at the beginning of August. Returned to the injured list on 8/30 through the remainder of the season for the Tides. // 6 triples in 2021 were tied for the most in the Orioles organization. Began 2021 with 76 games in Aberdeen before promotion to Bowie on 8/10. Hit just. 158 in 20 games for the Baysox, but three of his nine hits were home runs. // Sported an 857 OPS in home games, but just a. 582 mark in road games. // Played 17 games for Low-A Delmarva in 2019, as well as 19 games for Short-Season Aberdeen, and 15 games for the GCL Orioles. // Began collegiate career at Kean University as a freshman, before joining County College of Morris his sophomore year, and spending his final two years at Lynn University.



Guick Hit: 5 for 18 with 3 doubles for the Orioles in 2023 Spring Training, including multiple balls with an exit velo above 109 mph – one of only two Orioles to do so on record this spring, // Enters 2023 season as the 10th overall Orioles. prospect and the No. 9 third base prospect in baseball, per ML B Pipeline // Finished 2022 lied for the third-most home runs across the Orioles' system, along with the sixth-most RBI and the eighth-most XBH despite missing 36 games. Also had the system's eighth-best slugging percentage last season. T a rerors were fifth-most in the Orioles' system. His 7 errors for Bowie were third-most on the Baysox. // Promoted to Bowie on 6/28, but only reatured in three games before being put on the IL on 7/11 through 8/9 due to back spasms. Had a career-high 6 RBI against Akron on 9/15 – had two hits on the night, including a grand slam. // Began the season with High-A Aberdeen, slashing .250/326/479 in 63 games with 13 home runs and 42 RBI. Half of his hits (32 of 64) were for extra bases. // Split time in 2021 between the FCL Orioles and Single-A Delmarva. Earned promotion to the Shorebirds on 8/17 after hitting .329 in 26 games between the FCL Orioles and Single Maley Stoneman Douglas HS in Florid, the same school that three-time All-Star Anthony Rizzo attended, in addition to Marlins starting pitcher Jesus Luzardo. Mayo was originally committed to play at the University of Florida before signing. *L*/R | 50<sup>or</sup> | 175 LBS | 5/10<sup>o</sup>/1995



Enters the 2023 season as the No. 18 overall prospect in the Orioles' system, per MLB Pipeline. // 2023 NRI – 3-for-14 in game action. // Hit .189 in 10 games for Scottsdale in the 2022 Arizona Fall League, with five of his ten hits being for extra bases. // Tenth in Orioles' system in overall average and fifth in doubles. // 22 doubles for Bowie was third-highest total on Baysox in 2022. // Hit. 221 overall vs LHP and. 285 vs RHP. // Spent nine days on the injured List in early May with a Grade 1 Hamstring Sprain. // 2022 was his professional season in America. Opened the year with High-A Aberdeen, and slashed. 340/.381/.619 with seven home runs and 20 RBI in 25 games. Finished his stint in High-A Aberdeen, and slashed. 340/.381/.619 with seven home runs and 20 RBI in 25 games. Finished his stint in High-A with a 10-game hit streak. Upon promotion, saw his average drop each of his four months in Bowie starting in June, going from. 281 to hitting. 163 in September, but maintained steady power numbers, despite being heralded as more of a contact hitter prior to signing with the Orioles. // Played for parts of four seasons in the Cuban National Series, the primary professional league in the country. He played most of his career with Elefantes de Clenfuegos in his hometown. In his complete foreign career, he slashed .370/.433/.520 with 11 home runs and 29.21, when the Cuban National Team arrived in Miami to complete the 2021 of was easons, before defecting on May 27th, 2021, when the Cuban National Team arrived in Miami to complete the 2021 of ympic Baseball Qualifiers. // Upon arriving in the United States, trained with 10-year MLB vet Andres Blanco as a fielding coach.

R/R | 6'0" | 210 LBS | 10/30/1998 RAMON RODRIGUEZ MILB FA - 2021 Splits (With BOW) Last Five Games Split Home AVG .270 H-AR RRI HR BB SP HR K/BB Date 6-10 v DE 6-11 v DE 0 0 0 0 0 0 0.6 0 0 0 Away vLHP 0 6-13 v RIC 1-3 0 0 0.2 0 .444 139 6-14 v RIC 0-2 Č Õ VRHP Č 0 0 0.3 6-16 v RIC 0-3 RISF Career Stats RBI OPS HR SB Y G AVG 2B R K BB .000 .315 .230 2016 2017 .000 .837 0 8 9 02 0 24 26 16 29 27 0 10 0 0 0 17 22 11 20 32 70 2018 2019 582 30 22 12 0 36 54 63 .791 .688 9 10 0 .283 3 25 .253 .272 39 27 5 3 2022 26 15 .676 5 2023 24 247 0 Δ 652 F 10 Career 280 .262 46 103 146 14 126 .686 8 Adv. Stats Highs Pull% 30.3% SB RB HR BB 3(1x) 5-5 4(1x) 0(24x) 6-16 2(1x) 2(1x) 4-14 3(2x) 1(1x) 4-25 2(1x) 2(1x) 6-11 2(2x) 4-16 Oppo% SwStr% 42 4% Season 6.9% SwStr% GB/FB 2(1x, <u>5-10-22</u>) On 1.6 4(3x) 3(2x) Career 7-2-18 7-24-21 9-3-21 -26-18 Pit/PA 3.5 Streaks 6/14-4/25-5/3 -2 +2 6/14 -2 Active 5/5-5/9 4-10 5-6 +4 Longest 4/14-4/16 0-7 6/14-0-5 -3 Quick Hit:

Curick Hit: Stats overall for the Baysox: 5-for-24, 3 doubles, RBI// 2023 Spring Training NRI – 1-for-3 at the plate in Grapefruit League action. // Participated in the Puerto Rican Winter League for the second straight season in 2022-23. Hit 1.48 in 26 games en route to a league championship with Indios de Mayaguez. // Had a brief stint in Triple-A Norfolk in the beginning of September, going 10-for-17 with a home run and 6 RBI in five games, but ended 2022 with a two-game came on Bowie, where he hit a pair of doubles in seven at-bats. Began the season with High-A Aberdeen, slashing .257/.320/.361 in 31 games, hitting one home run and content to season the season with Jugh-A berdeen, slashing .257/.320/.361 in 31 games, hitting one home run and colleging 13 RBI // Spent 2021 mostly split between Low-A Delmarva and High-A Aberdeen but made three separate two-game stints with Bowie in July, August, and September, going a combined 3-for-17 with a double and an RBI // Originally drafted by the Los Angeles Dodgers in the 30th round of the 2016 draft from the Puerto Rico Baseball Academy, the same academy as Carlos Correa. // Has not played in more than 70 games in a single season in his career.

# BATTING INFORMATION

## **JOSEPH ROSA**

#### MILB FREE AGENT - 2023 Splits (With BOW) Last Five Games Date 6-11 @ ERI 6-13 v RIC 6-14 v RIC K/BB H-AB RBI HR BB SB Split AÙG HR .000 .346 .125 00000 1\_4 0 0 2 0 Home 0 0-4 0-3 0 0 Away vLHP 0 0 0 6-14 v RIC 292 0-3 0 0 3 ŏ 6-16 v RIC RISP Caree RBI Stats OPS G AVG HR 2B R BB SB Yr 2015 2016 2017 69 47 54 114 .789 .789 .835 .584 10 7 17 63 19 35 61 29 9 27 46 .310 02 20 24 28 22 47 36 21 12 31 49 117 .276 .217 6 6 20 2018 2019 2021 118 .271 .253 752 26 20 60 51 98 50 90 9 43 86 38 22 22 792 294 28 29 6 Caree 514 266 193 737 93 302 445 205 90 Stats 60.0% Adv Highs HF SB 1(1x) 6-1 RB K 3(2x) BB Pull% 3(2x) 2(1x) 6-8 3(1x) 6-8 2(1x) 6-8 Oppo% SwStr% 18.3% Season **6-8** 6-1311.6% 4(1x) 6-15-18 GB/FB Pit/PA 4(1x) 4(1x) 2(1x) 3(5x 4(1x) 1.5 Career 8-13-16 7-4-15 7-15-16 6-8-23 7-11-21 4 Streaks Hitting On-Base 6/13 6/14 Active -4 0-14 -3 +7 0-10 +6 6/6-6/11 9-27 6/6-6/13 9-31 Longest

S/R | 5'10" | 165 LBS | 3/6/1997

Quick Hit:

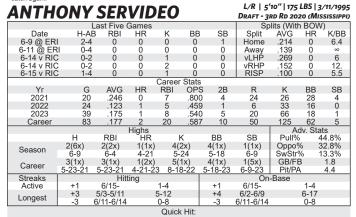
 Quick Hit:

 Began 2023 season in Triple-A Norfolk, where he had six multi-hit games in his first 12 contests, including six doubles. // Signed by the Drioles on 5/24, after playing for two separate sides in the independent Mexican League (Otnecas de Tabasco and Mariachis de Guadajara) through April and Mary Hit a combined 269 with a pair of home runs in 23 Mexican League contests. // Played for Leones del Escogido to 2022-23 Dominican Winter 12 and the season and Mariachis de Guadajara) through April and Mariachi 249 with a pair of home runs in 23 Mexican League contests. // Played for Leones del Escogido to 2022-23 Dominican Winter 12 and pames. // Played for the Gastonia Homey Hunde of the independent Mariantic League 1022. Vinter her thit 308 in 124 dames, with a 406 on-base percentage. 21 home runs and 92 RBI. // Spent 2015-2012 seasons as a member of the Seattle Mariners organization. Spent majority of 2021 with High-A Evert 12052 runs and 22 RBI. Vinter 24 season and electing free agency. // Split 2019 season between Full-A West Virginia (268 average in 80 games with 15 doubles) and Advanced-A Modesto (277 average in 38 games). With Spent all of 2018 season in Full-A Clinton. // Bounced between four levels in 2017, spending most of the season with Thripe-A Tacoma and electing free agency. // Split 2017, spending most of the season with Short-A Everett (268 average in 44 games), but also appeared at the Full-A. Double-A, and Triple-A Levels. // Hu. 306 in 43 games in the AZ.

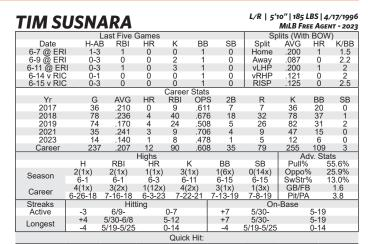
 Mariners in 2016 with 12 stolen bases. // Hit. 30 in 69 games for the Dominican Summer League Mariners in 2015. // Initially signed by 95 settle in July of 2014 as an international free agency uot of the Dominican Republic at a ga for the AZ.

JOHN	RHO	DES	5					0"   200 Ll 3RD RD 20		
		Last Five C	Sames					lits (With		
Date	H-A		HR	Κ	BB	SB	Split	AVG	HR	K/BB
6-11 @ ER	2-3	3 0	0	0	1	2	Home	.284	1	2.5
6-13 v RIC	) 0-3	3 0	0	1	1	0	Away	.231	3	2.4
6-14 v RIC	0-3	3 0	0	1	0	0	VLHÝ	.298	2	2.2
6-15 v RIC			0	1	1	1	VRHP	.244	2	2.6
6-16 v RIC	) 1-3	3 0	0	1	0	0	RISP	.288	0	0.9
			(	Caree	r Stats	6				
Yr	G	AVG	HR	RBI	OPS	S 2B	R	K	BB	SB
2021	29	.259	2	23	.702		23	19	12	6
2022	83		5	44	.73	7 18	55	72	47	16
2023	46		4 28 .79				29	57	23	6
Career	158		11	95	.746	6 33	107	148	82	28
			Highs						v. Sta	
	н	RBI	THR		K	BB	SB	Pull%		7.3%
Season	3(3x)	3(1x)	1(4x)		(1x)	2(2x)	2(1x)	Oppo%		9.1%
Season	6-10	4-14	6-8		-21	5-26	6-11	SwStr%		2.9%
Career	4(1x)	5(1x)	1(11x)		(1x)	3(1x)	2(6x)	GB/FB		1
-	7-31-22	8-19-21	6-8-23	4-2	21-23	5-13-22	6-11-23	Pit/PA		4
Streaks		Hitt						-Base		
Active	+2	6/16-		3-6		+2	6/16-		3-6	
Longest	+6	5/18-5/24		-23		+29	4/27-6/13		0-105	
Longest	-4	4/19-4/23	0	-15		-3	4/20-		0-12	
				Quic	k Hit:					

Quick Hit: Hit the Injured List over the first half of May after falling a ball off of his thigh. // Ranked as the No. 21 overall prospect in the Orioles' system entering the 2023 season, per MLB Pipeline. // Went 17-for-90 (189) with 9 RBI tor the Baysox in 25 games to close last season. First Double-A hit was an RBI triple. // Promoted from High-A Aberdeen haed of August after slashing. 259/389/428 in 58 games, hitting five homer uns, 35 RBI, and going 16-for-16 in stolen base attempts. // Roommates with Colton Cowser at High-A Aberdeen, nevealed to Orioles reporters that Cowser was taking up the entire kitchen table while constructing a Lego Millenium Flacton from Star Wars. // Spent two seasons at the University of Kentucky, and slashed. 294/4177.548 in 69 games with 12 home runs and 55 RBI. // Was eligible for the draft after just two collegiate seasons when MLB moved the 2021 Draft from June to July, allowing his birthday to come before the 8/27 cutoff point. // National Co-Freshman of the Yeagain.



Began season in Single-A Delmarva. // Last season, was promoted to Delmarva on 6/21/22 but was placed on injured list after just nine Single-A games on 7/16 with a groin strain. Activated on 8/9 but spent remainder of season with FCL Croices. // Spent all of 2021 with Single-A Delmarva but was limited to 20 games after being placed on the 7-day injured list on 6/5 and transferred to the 60-day injured list on 7/28 after being placed on the 7-day injured list on 6/5 and transferred to the 60-day injured list on 7/28 after aving sports hernia surgery - ending his season. // Drafted by the Orioles out of 00e Miss, where he was two-year collegiate teammates with Baysox pitcher Houston Roth. 2020 Second Team AlI-American after ranking top-10 nationally with 24 walks (2nd) and a. 575 on-base percentage (9th). 2018 SEC AlI-Freshman Team selection. // Played on 2019 Hyannis Harbor Hawks in the Cape Cod Collegiate Summer League with fellow Orioles prospect Jordan Westburg. // Grandfather, Curt Blefary, had 8-year NLB career that included a 1965 AL Rookie of the Year award and 1966 World Series championship with the Baltimore Orioles.



First game caught in Orioles organization (and first game caught since 2021) was Bowie's 12th no-hitter. // Had not played in MiLB since a stint with the Cubs organization, when he was signed in June of 2021 as a minor league free agent and finished out the season at Double-A Tennessee. Committed three errors and allowed five passed balls in 30 games, while catching 11 of 42 attempted steals against him. // Prior to signing with Chicago, spent three seasons with the Diamondbacks organization from 2017-2019. // Split time between Advanced-A Visalia and Full-A Kane County in 2019, hitting .172 with four home runs and 20 RBI in 61 Advanced-A contests. // Spent all of 2018 with Full-A Kane County and 2017 with Short A-Hilbsbor. // Originally drafted by Arzona in th 8th round of the 2017 draft out of Oregon. // Started the majority of his three seasons for the Ducks with a .248 career average with 25 doubles, seven home runs, and a .346 on-base percentage. // Was drafted in the 34th round of the 2014 draft by the San Francisco Giants, but elected to attend Oregon.

## ZACH WATSON

R/R | 6'0" | 160 LBS | 6/25/1997 DRAFT - 3RD RD 2019 (LSU)

		Last Five C	Games			Sp	lits (With	BOW	/)	
Date	H-A	B RBI	HR	K	BB		Split	AVG	HR	K/BB
6-10 @ ER			0	2	0	0	Home	.203	3	3.3
6-11 @ ER	l 0-4		0	3	0	0	Away	.262	3	5.6
6-13 v RIC			0	0	1	1	VLHP	.146	1	7
6-14 v RIC			0	0	0	0	VRHP	.269	5	3.2
6-15 v RIC	; 1-3	1	0	1	0	0	RISP	.235	1	6
					r Stats					
Yr	G	AVG	HR	RBI	OPS		R	K	BB	SB
2019	36		5	17	.726		26	30	10	5
2021	105		21 8	66	.762		63	122	22	24
	2022 95 .199			32	.57		40	123	20	5
	2023 37 .23		6	23	.72		19	37	9	6
Career	273		40	138	.690	) 46	148	312	61	40
		I	lighs						v. Sta	
	Н	RBI	HR		K	BB	SB	Pull%		61.7%
Season	2(8x)	4(1x)	2(1x)	3(	2x)	1(9x)	1(6x)	Oppo%		18.1%
Couson	6-9	6-9	6-9		-11	6-13	6-13	SwStr%		15.5%
Career	3(9x)	6(1x)	2(3x)		18x)	2(2x)	3(1x)	GB/FB		0.9
	9-15-22	8-31-22	6-9-23	6-1	1-23	5-21-22	7-7-21	Pit/PA		3.6
Streaks Hitting								-Base		
			3-9		+3	6/13-		3-9		
			3, HR		+7	4/18-4/26		9-27		
-4 5/13-5-17 0-11						-2	6/10-6/11		0-9	

Quick Hit: 34% K Rate in 2022, 25% so far in 2023

Quick Hit: 34% K Rate in 2022, 25% so far in 2023 Second-most strikeouts on the Baysox and the eighth-most across the Orioles' system in 2022. // Hit a season-high. 290 in the month of September to close the season and hit. 269 with a .333 OBP against left-handed pitching, versus a .186 average and .235 OBP vs right-handers. // Had shief IL stint in later Maylearly June and a brief developmental list stint from 8/17-8/30. Went on an 0-for-21 skid from 5/1 to 5/13, broke out of it on 5/13 when he began a stretch of five at bats where he hit for the cycle. Went 3-for-5 on 5/13 with the first three legs, including an RBI tripie in the tenth inning of a Bowle loss, and hit a solo home run of his first abt of the following game on 5/15. // Listed as the best defensive outfielder in the Orioles' organization and Paritok Dorman. Despite the high home run number, his .768 OPS was only good for 39th in the organization. // When Home runs in 2021 ranked fourth in the Groles system. behind only Kyle Stowers, Adley Rutschman, and Paritok Dorman. Despite the high home run number, his .768 OPS was only good for 39th in the organization. // When Home first side 2014 Stower Stower Stowers and Home Addit round of the 2016 area to lot the context to sign. // Played 49 games in Bowle, 56 in Aberdeen. In 2019, played 16 games in Delmax, 20 in Aberdeen. // Two-Jime REAC Gold Glove Team and SEC All-Defensive Team (2018, 2019) at LSU. Also was named to 2017 College World Series All-Tournament Team, as he went 9-for-26 (.346) with LSU losing in the Finals to Florida. // Played Infield before arriving at LSU and was heralded as the fastest player in the state of Louisiana in high school.

DONTA' WILLIAMS

L/L | 5'10" | 185 LBS | 6/30/1999

DONTA VVILLIAIVIS DRAFT - 4TH RD 2021 (ARIZONA)												
	1	ast Five	Games				Sp	lits (With	BOW	)		
Date	H-AE	3 RBI	HR	K	BB	SB	Split	AÙG	HR	K/BB		
6-10 @ ER	1-4	0	0	0	0	0	Home	.180	1	2.3		
6-14 v RIC	; 0-3	0	0	1	0	0	Away	.214	2	1.8		
6-14 v RIC	0-1	0	0	0	0	1	vLHP	.154	0	10		
6-15 v RIC	0-2		0	1	1	1	VRHP			1.7		
6-16 v RIC	: 1-2	2	1	0	0	0	RISP	.262	1	3.7		
				Career S								
Yr	G	AVG	HR		OPS		R	K	BB	SB		
2021	27	.291	0	11	.801	4	28	17	23	5		
2022	89	.223	5	45	.706	15	51	87	55	23		
2023	47	.193	3	25	.653	9	23	51	24	9		
Career	163	.226	8	81	.708	28	102	155	102	37		
			Highs						dv. Sta			
	Н	RBI	HR	K		BB	SB	Pull%		3.9%		
Season	3(2x)	4(1x)	1(3x)	3(4×	()	2(4x)	1(9x)	Oppo%		3.7%		
Season	6-4	4-19	6-16	5-3		5-23	6-15	SwStr		3.5%		
Career	3(6x)	4(2x)	1(8x)	3(9×	()	4(1x)	2(4x)	GB/FE		1.5		
-	6-4-23	4-19-23	6-16-23	5-31-	<u>23</u>	<u>9-7-21</u>	6-5-22	Pit/PA	۱ <u> </u>	4.2		
Streaks			ting					-Base				
Active	+1	6/16-		1-2		+3	6/14-		1-5			
Longest +6 5/28-6/4 10-22						+6	5/28-6/4		10-22			
Longoot	-5	5/3-5/10	0	-19		-2	5/5-5/6		0-8			
	Quick Hit:											

Fifth-most steals across the Orioles' system in 2022. // Promoted to Bowie on September 16 from High-A Aberdeen. Homered to right-center field on the very first pitch he saw in Double-A and drew a season-high three walks in the same game. Also doubled the final game of the regular season. Spent his first 86 games with High-A Aberdeen, slashing. 2221.349(.342 with four home runs and 42 RBI. Also stole 23 bases in 28 attempts. // Appeared in 21 games with Single-A Deimarva in his draft year, slashing. 286(.434).364 // Three-year starter at the University of Arizona, named an ABCA First Team All-American in his final season after hitting. 342 in 62 games with eight home runs and 49 RBI, while also drawing 50 walks and striking out only 40 times. Two-time Pac-12 All-Defensive Team (2019, 2021).

# SCELLANEOUS STATISTICS

### SPLIT RECORDS

### SINGLE-GAME HIGHS - TEAM

		-																									_
		Ovr	Home	Awav					Bow	/ie						QD	poner	t				Теа	ams Co	mbine	d		
	<3R Scored	2-19		0-10				at I	PGS		Away			at	PGS			Aw	ay		at	PGS			Awa	у	
	3-9R Scored	21-13	10-10	11-3		Runs	12	(1x 5	-04 vERI)	11	(1x 5-11 vl	HBG	i) 1	4 (1x 6	-04 vH	IBG)	8	3 (3x 6-0	08 vERI	) 2	4 (2x 6	-04 vH	3G)	18 (1	x 6-08	3 vERI	
	>9R Scored	3-2	1-2	2-0		Hits	17	(1x 6-	04 vHBG)	15	(1x 5-11 vl	HBG	i)   1	l6 (1x క	5-18 v/	ALT)	1	1 (3x 6-	09 vER	) 3	0 (1x 6	-04 vH	3G)	24 (2	x 6-08	3 vERI	
	<10 Hits	16-29	9-16	7-13		Fewest Hits	3 (	(1x 6-	14 vRIC)	2 (	(1x 5-14 v⊦	IBG)	)	0 (1x 5	-19 vA	LT)	4	(3x 5-2	6 vAKR	)	6 (2x 6	-16 vRI	C)	8 (1x	( 4-18	vALT)	
	≥10 Hits	10-5	4-5	6-0		Doubles	5 (	2x 6-0	04 vHBG)	5	(1x 6-07 vl	ERI)		5 (2x 5	-17 vA	LT)	4	(1x 6-0	08 vERI	) !	9 (1x 6-	-04 vHE	G)	8 (1)	< 6-07	vERI)	
SE	W/o a HR	4-18	3-10	1-8		Triples	2 (	(1x 6-	15 vRIC)	4 (	(1x 5-11 v⊦	IBG)	)   1	1 (5x 5·	-31 vH	BG)	1	(2x 4-2	21 vALT	)	2 (1x 6	-15 vRI	C)	4 (1x	5-11	vHBG	
S	With a HR	22-16	10-11	12-5		Home Runs	2 (	(9x 6-	16 vRIC)	4	(1x 6-08 vl	ERI)	5	5 (1x 6-	-04 vH	BG)	4	(1x 6-0	07 vERI	) ! !	5 (4x 6-	-04 vHE	G)	5 (2)	< 6-09	vERI)	
OFFENSE	<10 Strikeouts	11-21	8-13	3-8		GIDP	3 (	(1x 5-	05 vERI)	2	(5x 6-06 vl	ERI)		3 (1x 5	-07 vE	RI)	3	(1x 5-1	3 vHBG	i)	3 (2x 5	-07 vEF	RI)	4 (1x	5-13	vHBG	
	≥10 Strikeouts	15-13	5-8	10-5		K, Batters	14	(2x 4	-27 vRIC)	15	(2x 6-11 v	ERI)	)   1	16 (2x 6	6-15 vF	RIC)			24 vAKF		28 (1x 6	6-13 vR	IC)	28 (1)	x 5-24	VAKR	)
BOWIE	<5 Walks	16-28		6-12	F	ewest K, Batters	3 (	(1x 5-	20 vALT)	3 (	(2x 5-25 vA	(KR	)   :	3 (2x 6	-14 vR	RIC)	Ę	i (1x 4-2	20 vALT	) /	10 (2x 6	6-14 vR	IC)	9 (1x	4-23	vALT)	
Š	≥5 Walks	10-6		7-1		BB, Batters	7 (-	4x 6-0	02 vHBG)	10	(1x 4-19 v	ALT	)   1	10 (1x 6	5-13 vF	RIC)	9	(1x 5-1	4 vHBG	i) '	16 (1x 6	6-13 vR	IC)	16 (1	x 4-19	VALT	1
BC	W/o a SB	10-23	5-15	5-8	Fe	ewest BB, Batters		·	16 vRIC)		(2x 5-13 v⊦		·	0 (1x 6				,	21 vALT	/	,	-14 vRI	/	,		vALT)	
	With a SB	16-11		8-5		HBP	1 (	19x 6	-16 vRIC)	3 (	(1x 4-06 v⊦	HFD)		3 (1x 6-					10 vERI	·	3 (1x 6-	-03 vHB	iG)	3 (2x	4-08	vHFD)	
	W/o an E	12-12	5-7	7-5		Stolen Bases	5 (	(1x 6-	15 vRIC)	4	(1x 6-10 vl	ERI)	4	4 (1x 6-	-04 vH	BG)	4	(2x 5-1	0 vHBG	i)	5 (1x 6	-15 vRI	C)	5 (1x	(4-21	vALT)	
	With an E	14-22		6-8		Caught Stealing			01 vHBG)		(10x 6-11 v		/	1 (2x 5				1 .	7 vHFD	/	1	-01 vHB	- /	· ·		vHBG	
	<3R Scored	16-2		7-1		Errors	5 (	(1x 4-	27 vRIC)	3	(1x 4-20 v/	ALT)		3 (2x 5	-02 vE	RI)	2	2 (4x 6-0	08 vERI	)	5 (2x 4	-29 vRI	C)	4 (1x	5-24	vAKR)	
	3-9R Scored																										
	>9R Scored		0-6	0-0		SEST HIT STREAKS																					
OFFENSE	<10 Hits	23-20		10-9	G	PLAYER	DATES		STATS		Runs B	y In	NING														
E S	≥10 Hits	3-14		3-4	12	Heston Kjerstad	5/11-5/2	5 19	9-49/2 HR/7 R	BI						_								_			=
Ľ	W/o a HR	11-8		5-5	11	Cesar Prieto	4/7-4/20	) 20	)-45/1 HR/7 R	BI	Inning		st	2nd	3rd		4th	5th			7th	8th	9th		10th	Tota	
		15-26		8-8	10	Cesar Prieto	5/2-5/12	2 20	0-40/2 HR/5 R	BI	Opp Bowie		28 88	27 27	34 17		32 37	41 25	5 4		32 29	25 24	12 14		4 3	282	
Z	<10 Strikeouts			6-9	7	Cesar Prieto	5/16-5/2		-19/1 HR/5 RE		Diff		0	0	-17		5	-16		5	-3	-1	2		-1	-25	
NE	≥10 Strikeouts			7-4	6	Zach Watson	4/18-4/2	59	-23/1 HR/7 R	31	Dill		0					10		<u> </u>	<u> </u>				· ·		
ō		20-16																									
OPPONENT	≥5 Walks	6-18		3-9							S=4=10=																
0	W/o a SB	14-14		9-3	LONG	EST SCORELESS S	TREAKS				STATIST	ICS	BY INIC	ONTH													_
		12-20		4-10	IP	PLAYER	DAT	ES	STATS			G	AVG	OPS	RH	HR	ΚI	BB SB	Rec	Sv/O	ERA	WHIP	ΚI	BB H	IR S	B BA	A
		10-24			14.0	Garrett Stallings	5/18	-6/4	6H, 2BB, 18	K		60	.248				536 2				4.22	1.35	579 2			8 .22	
~		16-10 21-14		8-2 11-6	13.0	0			4H, 7BB, 17		APR	19	.213	.637			162		6-13	4/7	3.43	1.25	171			8 .2	
E				2-7		,					JUN	26 15	.255 .277	.751 .825				389 5921	11-15 9-6	6/7 3/3	4.28 5.11	1.40 1.42				5.22 5.23	
N	Outhit by Opp 3R Games	2-20 1-4	1-2	2-7 0-2	12.0	Tyler Burch	4/20	-6/9	8H, 8BB, 11	K		23	.217	.625				59 ∠1 33 7	15-8	3/3 8/10	3.21	1.42				5 .2. 7 .22	
MB	2R Games	5-8	1-2	4-0	11.0	Connor Gillispie	5/13	-6/2	6H, 4BB, 12	2K	AUG/22		.265					10 12	17-10		4.16	1.27				2 .22	
COMBINED	1R Games	5-6 9-9	7-2	4-0 2-7	9.0	Justin Armbruest	er 5/10-	5/16	4H. 1BB. 6	<	SEP/22	16	.218	.692				72 5	6-10	3/6	4.48	1.27	155			2 .24	
0		5-9	1-2	2-1	0.0		0. 0/10	0, 10	, 100, 01	•																	

Comeback Wins in Last Two Innings	Shutouts		Single-	<b>Баме Ні</b> дн	s - Individuals		
DATE OPP DOWN FINAL HOW	DATE OPP W/L FINAL	PITCHERS (WP BOLD)		Stat	Player	Date	Орр
6/2 HBG 2-1/M8 3-2 Kierstad GT HR in 8th	4/6 HFD W/1 8-0	Armbruester, McDermott	Hits	4 (2x)	Cesar Prieto	6/8	ERI
······	4/29 RIC W/2 1-0 (7)	Povich, Givens, Elliott	2B	2 (9x)	John Rhodes	6/7	ERI
6/8 ERI 8-4/T8 10-8 Rhodes GT HR in 9th, 2R in 10th	( )		3B	1 (14x)	Anthony Servideo	6/15	RIC
	5/14 HBG L/1 8-0	Rutledge, Pena	HR	2 (2x)	Zach Watson	6/9	ERI
	5/19 ALT W/3 4-0	McDermott, Hoffman, Lucas	BB	4 (1x)	Anthony Servideo	5/18	ALT
	5/24 AKR W/4 9-0	Stallings, Van Loon	K	4 (4x)	Anthony Servideo	5/24	AKR
		<b>0</b> /	SB	2 (2x)	Billy Cook	6/15	RIC
	6/14 RIC L/2 2-0 (7)	Teng, Cruz	R	3 (6x)	Joseph Rosa	6/8	ERI
			RBI	5 (1x)	Cesar Prieto	5/18	ALT
RIOWN GAMES IN LAST TWO INNINGS	WALK-OFF PLAYS		TB	9 (2x)	Joseph Rosa	6/8	ERI

DLOWN GAMES IN LAST TV	VO INNINGS	VVALA	-OFF	FLAT	3			
DATE OPP LED FINAL	HOW	DATE	OPP	W/L	FINAL	Batter/Run	Pitcher	Play
4/8 HFD 5-3/M8 6-5/10	2 UER in 8th, Walk-Off Loss in 10	4/8	HFD	L/1	6-5/10	Palma/Goodman	Elliott	1B
		4/23	ALT	L/2	5-4	Sanchez/Macias	Strowd	SF8
		5/13	HBG	L/3	3-2	Antuna/Cluff	Charles	E5
		5/16	ALT	W/1	4-3	Rhodes/Prieto	Minaya	WP
		6/2	HBG	W/2	3-2	Romero/Cook	Sinclair	1B
		6/16	RIC	W/3	3-2	Mayo	Rivera	HR

	Sta	t		Player	Date	Орр
Hits	4 (2)	x)	(	Cesar Prieto	6/8	ERI
2B	2 (9)	x)	J	ohn Rhodes	6/7	ERI
3B	1 (14	x)	Ant	hony Servideo	6/15	RIC
HR	2 (2)	x)	Z	ach Watson	6/9	ERI
BB	4 (1)	x)	Ant	hony Servideo	5/18	ALT
K	4 (4)	x)	Ant	hony Servideo	5/24	AKR
SB	2 (2)	x)		Billy Cook	6/15	RIC
R	3 (6)	x)	J	oseph Rosa	6/8	ERI
RBI	5 (1)	x)	(	Cesar Prieto	5/18	ALT
TB	9 (2)	x)	J	oseph Rosa	6/8	ERI
				-		
	Sta	t		Player	Date	Орр
IP	7.0 (2	2x)	C	Cade Povich	6/15	RIC
BB	6 (1)	x)	Cha	yce McDermott	5/25	AKR
K	13 (1	x)	C	Cade Povich	6/15	RIC
HR	3 (2)	x)	Н	ouston Roth	6/7	ERI
Pitches	94 (1	x)	Cha	yce McDermott	6/6	ERI
Strikes	64 (1	x)	(	Cade Povich	6/15	RIC
		Stat	Орр	Date		
Largest C		9469	ERI	5/6		
Longest G		3:14	HBG	6/2		

### THE LAST TIME IT HAPPENED

Baysox Complete Game (9 innings)	Michael Baumann vs. RIC, 8/14/19	Opponent's Three Home Run Game	Dylan Cozens (REA), 8/3/16
Opponent's Complete Game (9 innings)	Sean Brady (ALT), 8/23/19	Baysox Back-to-Back Home Runs	Joseph Rosa (Solo) and Coby Mayo @ ERI, 6/8/23
Baysox CG Shutout	Michael Baumann vs. RIC, 8/14/19	Opponent's Back-to-Back Home Runs	Elehuris Montero and Coco Montes vs. HFD, 7/25/21
Opponent's CG Shutout	Chance Kirby (ERI), 5/27/22 (5 Innings)	Baysox Back-to-Back-to-Back Home Runs	Hudson Haskin (GS), Shayne Fontana, and Dylan Harris vs. AKR, 4/19/22
Both teams score 10+, Game	6/4/23 vs HBG (L, 14-10)	Baysox Walk-Off Home Run	Colton Cowser vs. Altoona, 8/28/22
Baysox No-Hitter	Michael Baumann vs. Harrisburg, 7/16/19	Opponent's Walk-Off Home Run	Logan O'Hoppe @ REA, 5/15/22
Opponent's No-Hitter	Jimmy Journell (New Haven), 9/2/01 - G1	Baysox Leadoff Home Run	Joseph Rosa @ ERI, 6/8/23
Baysox No-Hitter, Combined	Chayce McDermott, Nolan Hoffman, Easton Lucas vs. ALT 5/19/23	Opponent's Leadoff Home Run	Shane Matheny, RIC, 6/13/23
Opponent's No-Hitter, Combined	L. Severino, S. Semple, R. Marinaccio @ SOM, 8/8/21	Baysox Pinch Hit Home Run	Malquin Canelo @ RIC, 7/30/21
Baysox CG One-Hitter	Brandon Erbe vs. HBG, 9/5/09 - G1	Opponent's Pinch Hit Home Run	Kevin Mahar (REA), 6/24/10
Opponent's CG One-Hitter	Mitch Keller (ALT), 9/7/17	Baysox Five-Hit Game	Cedric Mullins @ HBG, 9/7/19 (WDCS Game 4)
Baysox CG Two-Hitter	Terry Doyle @ AKR, 7/3/15	Opponent's Five-Hit Game	Joey Terdoslavich (BNG), 7/25/18
Opponent's CG Two-Hitter	Chance Kirby (ERI), 5/27/22 (5 Innings)	Baysox Triple Play	vs. HBG, 6/29/00 (7th)
Baysox Hit for the Cycle	Cedric Mullins @ HBG, 9/7/19 (WDCS Game 4)	Opponent's Triple Play	AKR, 7/3/09 (4th)
Opponent's Hit for the Cycle	Josh Satin (BNG), 6/24/11	Six-Game Sweep, Home	vs. REA, 5/11 - 5/16/21
Baysox Two Home Run Game	Zach Watson @ ERI, 6/9/23	Six-Game Sweep, Road	@ HBG 8/2 - 8/7/22
Opponent's Two Home Run Game	Julio Rodriguez (ERI), 5/3/23	Opponent Six-Game Sweep, Home	None
Baysox Three Home Run Game	Hudson Haskin vs. RIC 4/10/22	Opponent Six-Game Sweep, Road	None

# **TEAM INFORMATION**

TRAN	SACT	IONS				161 IN 2022
#	Date	First Half Transactions	#	Date	Second Half Transactions	
1	4/14	Add RHP Kyle Bradish (Maior League Rehab Assignment)				
2	4/16	Add C Randy Florentino from Single-A Delmarva				
3	4/16	Remove C Connor Pavolony (Injured List)				
4	4/18 4/18	Add INF Noelberth Romero from High-A Aberdeen Remove OF Shayne Fontana to Triple-A Norfolk				
õ	4/19	Remove RHP Kyle Bradish (Rehab Returned to Baltimore Orioles)				
7	4/24	Remove INF Gilbert Lara to Triple-A Norfolk				
8	4/24	Add INF Anthony Servideo from Single-A Delmarva				
9	4/25	Remove LHP Antonio Velez (Development List)				
10 11	4/25 4/27	Add RHP Wandisson Charles from the Development List Add RHP Mychal Givens (Major League Rehab Assignment)				
12	4/27	Add RHP Dillon Tate (Major League Rehab Assignment)				
13	5/4	Add INE Gilbert Lara from Triple-A Norfolk				
14	5/4	Remove OF John Rhodes (Injured List)				
15	5/9	Remove INF Noelberth Romero to Single-A Delmarva				
16 17	5/9 5/10	Add INF Erison Placencia from High-A Aberdeen Add INF Noelberth Romero from Single-A Delmarva				
18	5/10	Remove INF Gilbert Lara to Triple-A Norfolk				
19	5/10	Remove RHP Dillon Tate Rehab transferred to Triple-A Norfolk				
20 21	5/11	Add C Mark Kolozsvary from Triple-A Norfolk				
21	5/11	Remove C Ramon Rodriguez (Injured List)				
22 23	5/13 5/13	Remove INF Erison Placencia (Triple-A Norfolk) Add OF John Rhodes from the Injured List				
23	5/16	Remove RHP Mychal Givens (Rehab transferred to Triple-A Norfolk)				
25	5/16	Remove INF Jacob Teter (High-A Aberdeen)				
26	5/16	Add INF TT Bowens from the Injured List				
27	5/18	Add C Tim Susnara (Signed MiLB FA Contract)				
28 29	5/18 5/19	Remove C Mark Kolozsvary (Triple-A Norfolk) Remove RHP Jensen Elliott (Injured List)				
30	5/19	Add LHP Antonio Velez from the Development List				
31	5/20	Remove OF Zach Watson (Injured List)				
32	5/23	Add OF Isaac Bellony from Triple-A Norfolk				
33 34	5/26 5/26	Remove INF Anthony Servideo (Temporary Inactive List) Add INF Erinson Placencia from High-A Aberdeen				
34 35	5/30	Add INF Enison Placencia from High-A Aberdeen Add RHP Nick Richmond from High-A Aberdeen				
36	5/30	Add OF Hudson Haskin from Triple-A Norfolk				
37	5/30	Add INF Anthony Servideo (Reinstated from Temporary Inactive)				
38	5/30	Remove INF Erinson Placencia (Single-A Delmarva)				
39 40	5/30 5/30	Remove OF Isaac Bellony (Single-A Delmarva) Remove LHP Antonio Velez (High-A Aberdeen)				
40	5/30 6/2	Remove LHP Antonio Velez (High-A Aberdeen) Remove RHP Nick Richmond (Injured List)				
42	6/6	Add C Maverick Handley from Triple-A Norfolk				
43	6/6	Add INF Joseph Rosa from Triple-A Norfolk				
44 45	6/6	Add OF Shavne Fontana from Triple-A Norfolk				
45 46	6/6 6/6	Add RHP Offreidy Gomez from High-A Aberdeen Add OF Zach Watson from Injured List				
40	6/6	Add CH Zach Watson Holl Injured List Add RHP Jensen Elliott from Injured List				
48	6/6	Remove OF Heston Kjerstad (Triple-A Norfolk)				
49	6/6	Remove LHP Easton Lucas (Triple-A Norfolk)				
50	6/6 6/6	Remove OF Hudson Haskin (Triple-A Norfolk)				
51 52	6/6	Remove RHP Nolan Hoffman (High-A Aberdeen)				
52	6/10	Remove INF Noelberth Romero (Šingle-A Delmarva) Remove RHP Connor Gillispie (High-A Aberdeen)				
54	6/10	Add RHP Nolan Hoffman from High-A Aberdeen				
55	6/13	Add RHP Connor Gillispie from High-A Aberdeen				
56	6/13	Add C Ramon Rodriguez from Injured List				
57 58	6/13 6/13	Remove C Maverick Handley (Triple-A Norfolk)				
58 59	6/13	Remove C Randy Florentino (Single A Delmarva) Add RHP Mycahl Givens (Major League Rehab Assignment)				
60	6/16	Remove RHP Mychal Givens (Rehab transferred to Triple-A Norfolk)				
			1			

Award Winners				EJECTIONS											
PLAYER	AWARD	DATE	STATS	DATE	PERSONNEL	UMPIRE	REASON								
Cade Povich	EL Pitcher OTW	4/24	5.0 IP / 1 H / 0 R / 2 BB / 10 K	4/21	Zach Watson	Willie Traynor	Arguing Called Strike Three								
Heston Kjerstad	BAL MiLB Player OTM	April	.284/.392/.612	4/21	Kyle Moore	Willie Traynor	Arguing Watson Ejection								
Cade Povich	EL Pitcher OTW	5/8	5.0 IP / 3 H / 0 R / 1 BB / 10 K	4/23	Kyle Moore	Willie Traynor	Arguing Out Call at First Base								
Carlos Tavera	EL Pitcher OTW	5/22	5.0 IP / 0 H / 0 R / 2 BB / 5 K	5/7	Coby Mayo	Justin Juska	Arguing Balls and Strikes								

### **COACHING STAFF**

#### Manager - Kyle Moore

2023 will be Kyle Moore's second season as the manager of the Baysox, and his 14th within the Orioles' organization. After leading Bowie to a division-best 14-28 through the back half of last season, Moore continues to display consistency at the heim of recent successful teams throughout the Orioles sys-tem. Moore led Class-A Delmarva to a minor league-best 90 wins as manager in 2019. The Shorebirds were named MiLB.com's Team of the Year and Moore won South Atlanic Manager of the Year honors. Moore's career managerial record sits at 254-216 (.540) entering the 2023 season. Prior to his managerial career, Moore also spent three seasons as a player/coach in the Orioles managerial career, Moore also spent three seasons as a player/coach in the Orioles system (2013 Frederick Keys, 2014 Bowie Baysox, 2015 Delmarva Shorebirds). He then took a position as the Shorebirds hitting coach in 2016, before joining the Keys in the same role in 2017. Moore played collegiately at Alabama, before signing with Baltimore as an undrafted free agent in 2010. He currently resides in Sarasota alongside his wife Whitney, and his two daughters, Madilyn and Cameron. Hitting Coach - Sherman Johnson

Sherman Johnson makes his coaching debut, as he joins the Baysox staff as the hitting coach in 2023. Johnson had a brief stint in the major leagues with the Los Angeles Angels back in 2018 and spent parts of nine minor league seasons across the Angels, Reds and Minnesota Twins organizations. Johnson's Japlaying career most recently landed him in independent ball this past season with the Kane County Cougars. Johnson also played two seasons collegiately at Florida State.

Pitching Coach - Forrest Herrmann

Priching Coach - Forrest Herrmann Forrest Hermann joins the Bowie Baysox coaching staff in his second season with the Orioles organization. He served as the pitch-ing coach of the Aberdeen IronBirds during the 2022 season, helping Aberdeen clinch a first-half division title and make it all the way to game three of the South Atlantic League Championship Series. Hermann guided one of the best staffs in the SAL last season, which led the league in strikeouts. Prior to joining the Orioles organization, Hermann spent two seasons as a pitching coach within the Cincinnati Reds organization, Hermann also served as a pitching strategist in 2019 for the Seattle Mariners organization at their facility in Peoria. Hermann also worked with current Orioles left-hander John Means at P3 Premier Pitching Performance center in Missouri. He pitched for three seasons at the University of Evansville prior to his coaching career.

Fundamentals Coach - Tim DeJohn

Tim DeJohn returns to the Baysox in 2023 for a second season as Fundamentals coach. However, DeJohn also received a promotion this season and will also serve as the Minor League Infield Coordinator at all levels. DeJohn has been a part of the Orioles' staff since November 2019. Prior to joining the organization, DeJohn had an extensive background in the college ranks. He served as an assistant coach at the University of Memphis between 2017 and 2019 and was an assistant at the University of Hartford the two seasons prior. DeJohn played at Western Connecticut State from 2003-2008.

Development Coach - Ryan Goll

Ryan Goll, much like pitching coach Forrest Hermann, is making a jump from High-A in 2023. Goll serves as the Baysox develo-other filling the same role for Aberdean last season. Goll has also been promoted to Offseason Camp Coordinator entering 2023. Goll first served as a Player Development Intern for the Orioles organization in 2020, before joining the minor league staff full-time n 2021. Goll attended the University of Minnesota, where he began as a bullpen catcher and Head Student Manager from 2015-2018, before moving on to be a Student Undergraduate Assistant Coach in September of 2018.

# **GAME-BY-GAME**

Date 1	Time	Орр	Final	WP	LP	SV	Rec	TOG	Att S	tk .50	00 Pla	GBI	Note	Date	Time	Орр	Final V	VP	LP	SV	Rec	TOG	Att	Stk 50	) Plc GB	Note
			W/8-0	Armbruester	Williams	McDermott			5625 +				-	6/28		SOM					1100	100	7.00	011 .00		
			W/5-3	Lucas	Quezada	Hoffman			4413 +					6/29		SOM										
4/8	1:10	@HFD	L/6-5	Kitchen	Elliott		2-1	2:49	5706 -	1 +	1 T2	2 1.0	10^	6/30	7:05	SOM										
4/11 6	6:35	AKR	L/7-4	Daniels	Velez	Smith	2-2	2:31	3504 -	2 0	) T2	2.0		7/1	6:35	SOM										
	6:35	AKR	W/2-1	McDermott	Leftwich	Hoffman	3-2		1144 +					7/2	6:35	SOM										
	6:35	AKR	L/3-2	Williams	Armbruester	Sharpe	3-3		1322 -					7/3	6:05	SOM										
	7:05	AKR AKR	L/7-5	Hanner	Bradish	Smith	3-4		3885 -					7/4	6:35	@RIC										
	6:35 1:05	AKR	W/6-2 L/4-2	Povich Hanner	Stanley Hoffman	Smith	4-4 4-5		4271 +				10		6:35	@RIC										
4/18 6		@ALT	L/6-1	Nicolas	McDermott	Onnar	4-6		2474 -:				10		6:35	@RIC										
4/19 11			W/9-3	Gillispie	Meis		5-6		2637 +						6:35	@RIC										
4/20 6	6:00	@ALT	L/2-1	MacGregor	Loeprich	Toribio	5-7	2:19	3183 -	1 -2	2 ТЗ	3 3.0			6:05	@RIC										
4/21 6	6:00	@ALT	L/8-1	Junker	Povich		5-8	2:25	4091 -	2 -:	36	3.5		7/9 7/14	1:35	@RIC AKR										
4/22		@ALT										I	PPD	7/14		AKR										
4/23		-	L/5-4	Thomas	Strowd				3432 -				^	7/16		AKR										
4/25 11		RIC	L/4-2	Sanchez	Burch	Burgos			3573 -					7/18		HBG										
	6:35 6:35	RIC RIC	L/9-3 L/7-2	Frisbee Rodriguez	Gillispie				1309 - 1574 -					7/19		HBG										
	7:05	RIC	L/7-2	Rounguez	Tate		J-12	2.20	1074 -	5 -1	0			7/20		HBG										
	5:35	RIC	W/1-0	Povich	Teng	Elliott	6-12	1:33	0 +	1 -6	56			7/21	7:05	HBG										
	5:40	RIC	L/6-4	Sanchez	Stallings	Miller			9172 -					7/22	6:35	HBG										
	1:05	RIC			-								PPD	7/23	1:05	HBG										
5/2 11	1:05a	ERI	L/6-2	Hurter	McDermott		6-14	2:21	5840 -	2 -8	36	7.5		7/25	12:05	@SOM										
5/3 6	6:35	ERI	L/12-7	Lescher	Tavera		6-15	2:42	1177 -	3 -9	96	7.5		7/26	7:05	@SOM										
	6:35		W/12-4		Higginbotham				1306 +					7/27		@SOM										
	7:05	ERI	L/7-4	Gipson-Long	Povich	De Jesus			5089 -					7/28		@SOM										
	6:35		L/10-4	Flores	Stallings	0			9469 -					7/29		@SOM										
	1:05 6:30	ERI @HBG	W/7-6 L/5-1	McDermott Rutledge	Hurter Roth	Charles Willingham			2884 +					7/30		@SOM										
		-	L/3-1	Parker	Givens	Ribalta			3858 -					8/1	6:35	POR										
		@HBG		Povich	Тгоор	Gillispie			6291 +						12:05	POR										
			L/3-2	Schaller	Van Loon	Willingham			6846 -					8/3 8/4	6:35 7:05	POR POR										
5/13 6	6:00	@HBG	L/3-2	Cate	Charles		9-21	2:42	4965 -	2 -1	26	7.0	10^		6:35	POR										
5/14	1:00	@HBG	L/8-0	Rutledge	Tavera	Pena	9-22	2:26	3256 -	3 -1	36	7.5			1:05	POR										
5/16 6	6:35	ALT	W/4-3	Charles	Minaya		10-22	2:28	1390 +	1 -1	2 6	7.0	1	8/8		@RIC										
	6:35		L/11-2	Sullivan	Povich				1254 -						6:35	@RIC										
	6:35		L/13-11	Shortridge	Van Loon	Garcia			1802 -					8/10	6:35	@RIC										
	7:05 6:35	ALT ALT	W/4-0 L/6-4	McDermott Meis	Nicolas Roth				7883 + 8094 -				6	8/11	6:35	@RIC										
5/21		ALT	W/5-2	Armbruester	Jones	Charles			3137 +					8/12	6:05	@RIC										
			W/7-2	Povich	Leftwich	Gillispie			7997 +					8/13	1:35	@RIC										
5/24 6	6:35	@AKR	W/9-0	Stallings	Nikhazy	Van Loon	14-25	2:27	2065 +	3 -1	16	6.5		8/15	6:35	ALT										
5/25 6	6:35	@AKR	L/4-1	Stanley	McDermott	Labaut	14-26	2:05	2202 -	1 -1	26	7.5		8/16		ALT										
5/26	7:05	@AKR	W/3-2	Tavera	Arias	Roth	15-26	2:34	4137 +	1 -1	16	7.0		8/17		ALT										
5/27		@AKR		Armbruester	Burns				5433 +					8/18		ALT										
		@AKR	L/5-4	Leftwich	Povich	Smith			4588 -					8/19		ALT										
	6:35	HBG	W/3-2	Stallings	Cuevas				1462 +				- 1	8/20		ALT										
	6:35 6:35	HBG HBG	L/3-1 L/6-5	Hernandez Rutledge	McDermott Tavera	Peguero			1657 - 2446 -					8/22 8/23		@ERI @ERI										
	o:35 7:05	HBG	L/6-5 W/3-2	Strowd	Sinclair	Peguero			3184 +					8/23 8/24		@ERI @ERI										
	6:35		L/13-4	Тгоор	Povich	Javier			7143 -				- 1	8/25		@ERI										
	1:05		L/14-10	Alston	Van Loon				4288 -					8/26		@ERI										
	6:05	@ERI	W/9-4	McDermott	Hurter				1532 +					8/27		@ERI										
6/7 6	6:05	@ERI	W/8-7	Roth	Montero	Gomez	20-31	3:01	2114 +	2 -1	1 6	8.0		8/29		@AKR										
	6:05	@ERI		Charles	Chentouf				3157 +				40	8/30		@AKR										
	6:35	-	W/7-5	Strowd	Gipson-Long	Gomez			2450 +					8/31	6:35	@AKR										
6/10 6			W/6-2	Stallings	Flores	M			3754 +					9/1	7:05	@AKR										
	1:35 6:35	@ERI RIC	L/5-2 W/7-5	Petit	McDermott Zwack	Magno Charles			2012 -					9/2	7:05	@AKR										
	5:35 5:35	RIC	VV/7-5 L/5-1	Roth Jensen	Zwack Givens	Guaries	24-32 24-33			1-8 1-9		0.0	7	9/3	6:05	@AKR										
	5:35 5:40	RIC	L/5-1 L/2-0	Teng	Armbruester	Cruz			1504 -			7.5		9/5	6:35	NH										
6/15 6		RIC	W/6-2	Povich	Murphy				1963 +							NH										
	7:05	RIC												9/7	6:35	NH										
6/17 6	6:35	RIC													7:05	NH										
6/18	1:05	RIC													6:35	NH										
6/20 6	6:00	@ALT												9/10		NH										
6/21 4		@ALT												9/12		@HBG										
6/21 4		@ALT												9/13		@HBG										
6/22 6		@ALT												9/14		@HBG										
6/23 6		@ALT @ALT												9/15 9/16		@HBG @HBG										
6/24														5/10	1.00	BULLER										
6/24 6 6/25 6		@ALT												9/17	1:00	@HBG										

# - Innings Played Other Than 9 | PPD - Postponed | CLD - Canceled | \* - Game Completed Early | ! - Walk-Off Win | ^ - Walk-Off Loss