
A

(O)



BOWIE BAYSOX (33-43) VS. RICHMOND FLYING SQUIRRELS (39-37)

RHP CHAYCE MCDERMOTT (5-5, 3.22 ERA) VS. RHP PARKER DUNSHEE (1-1, 4.15 ERA)

JULY 5, 2023 • 6:35 P.M. • THE DIAMOND • RICHMOND, VA GAME #77 • ROAD GAME #35 • WNAV 1430AM • BAYSOX.COM/LISTEN • BALLY LIVE • MILB.TV

STANDINGS

Sourswess Splits Sourswess SPLITS Rk Tm W-L GB Stk % Home 16-26 2 ERI 5-2 1.0 W1 .714 Home 16-26 3 HBG 4-3 2.0 L1 .571 Vs. LH SP 7-11 4 AKR 3-4 3.0 W2 .429 Vs. LH SP 7-11 5 ALT 2-5 4.0 L2 .286 L10 4-6 6 BOW 2-5 4.0 L1 .286 L10 4-6 Norrmeast One Run 14-12 No RTHEAST W3.857 2 HFD 4-2 1.5 W1 .667 Stit 90 3 SOM 4-3 2.0 L2 .571 Might 28-34							
Rk Tm 1 RIC 2 ERI 3 HBG 4 AKR 5 ALT 6 BOW NORTHEAST Rk Tm 1 POR 2 HFD 3 SOM 4 BNG						SPLITS	
Rk Tm W-L GB Stk 9 1 RIC 6-1 - W4 88 2 ERI 5-2 1.0 W1 7 3 HBG 4.3 2.0 L1 .57 4 AKR 3-4 3.0 W2 .4 5 ALT 2-5 4.0 L2 .20 6 BOW 2-5 4.0 L1 .20 NORTHEAST - W1 .08 Stk .9 1 POR 6-1 - W3 .84 2 HFD 4-2 1.5 W1 .66 3 SOM 4-3 2.0 L2 .57 4 BNG 2-4 3.5 L1 .33 5 REA 2-5 4.0 W1 .20					%		W-L
1	RIC	6-1	-	W4	.857	Home	16-26
2	ERI	5-2	1.0	W1	.714	Road	17-17
3	HBG	4-3	2.0	L1	.571	Vs. LH SP	7-11
4	AKR	3-4	3.0	W2	.429	Vs. RH SP	26-32
5	ALT	2-5	4.0	L2	.286	L10	4-6
6	BOW	2-5	4.0	L1	.286	Extras	4-4
Nor	THEAST					One Run	14-12
DI	Rk Tm W-L GB Sik % 1 RIC 6-1 - W4.857 Home 16 2 ERI 5-2 1.0 W1 714 Road 17 3 HBG 4.3 2.0 L1 571 Vs. LH SP 7 4 AKR 3.4 3.0 W2.429 Vs. RH SP 26 5 ALT 2-5 4.0 L2 286 L10 4 Rommenast Vs. W Res 20 L1 286 XW Res 20 Day 5 Nor Run 14 NortHeast Vs. W Res 20 L2 57 Night 28 Night 26 Night 26 Night 26 Day 5 Night 24 Day 5 Night 26 Night 26 Night 26 S Night 26 Night 26 Night 26 XW		20-23				
_			GD	_		Dav	5-9
<u> </u>		- ·					28-34
2	HFD	4-2	1.5	W1	.667	. ugu	20 0 .
3	SOM	4-3	2.0	L2	.571		
4	BNG	2-4	3.5	L1	.333		
5	REA	2-5	4.0	W1	.286		
6	NH	1-6	5.0	L3	.143		
-							

QUICK COMP. LEAGUE BATTING LEADERS

Quici			LEAG		DATTING LEAL	ERS
Stats	BOW	RIC	Stat	Rk	Player	#
G	76	76	AVG	1	Prieto	.364
AVG	.250	.237	OPS	1	Mayo	1.068
OPS	.751	.713	OPS	3	Kjerstad	.959
R	345	360	HR	3	Mayo	17
HR	81	78	н	2	Mayo	87
2B	140	118	Н	3	Prieto	84
3B	14	10	2B	1	Mayo	30
SO	689	702				
BB	292	303				
SB	64	81				
LOB	543	521				
ERA	4.38	3.74				
WHIP	1.37	1.33				
IP	662.1	657.0			PITCHING LEA	
K	737	745	Stat			#
BB	333	308	ERA		Armbruester	2.47
K/BB	2.21	2.42	L	1	Povich	7
HR	98	65	K	1	Povich	99
SV	17	16	K	3	McDermott	85
Opp	23	30	BB	3	McDermott	40
		0-	 			

HEAD-TO-HEAD RESULTS

Date	Time	Орр	Final	H2H Rec
4/25	11:05AM	RIC	L/4-2	0-1
4/26	6:35PM	RIC	L/9-3	0-2
4/27	6:35PM	RIC	L/7-2	0-3
4/28	7:05PM	RIC		PPD
4/29	5:35PM	RIC	W / 1-0	1-3
4/29	5:40PM	RIC	L / 6-4	1-4
4/30	1:05PM	RIC		PPD
6/13	6:35PM	RIC	W / 7-5	2-4
6/14	5:35PM	RIC	L / 5-1	2-5
6/14	5:40PM	RIC	L/2-0	2-6
6/15	6:35PM	RIC	W / 6-2	3-6
6/16	7:05PM	RIC	W / 3-2	4-6
6/17	6:35PM	RIC	W / 4-3	5-6
6/18	1:05PM	RIC	L/10-6	5-7
7/4	6:35PM	@ RIC	L / 11-5	5-8
7/5	6:35PM	@ RIC		
7/6	6:35PM	@ RIC		
7/7	6:35PM	@ RIC		
7/8	6:05PM	@ RIC		
7/9	1:35PM	@ RIC		
8/8	6:35PM	@ RIC		
8/9	6:35PM	@ RIC		
8/10	6:35PM	@ RIC		
8/11	6:35PM	@ RIC		
8/12	6:05PM	@ RIC		
8/13	1:35PM	@ RIC		

UPCOMING SCHEDULE AND PROBABLE STARTERS

1	7/6	@ RIC 6:35 PM	RHP Carlos Tavera 2-4, 5.81 ERA) vs. TBA
	7/7	@ RIC 6:35 PM	RHP Jean Pinto (0-1, 3.38 ERA) vs. RHP Mason Black (1-4, 3.66 ERA)
	7/8	@ RIC 6:05 PM	LHP Cade Povich (5-7, 5.16 ERA) vs. RHP Ryan Murphy (1-4, 4.66 ERA)

LAST GAME

The Baysox dropped their first of six with the Richmond Flying Squirrels on Tuesday night by an 11-5 final. Two home runs from Tim Susnara and five strong frames from Peter Van Loon, with the right-hander allowing only two hits and striking out six, powered the Baysox to a 3-3 tie entering the sixth. Richmond took the lead on a sacrifice fly, but a two-run double from Billy Cook gave Bowie a slender 5-4 lead. The Baysox had chances in both the seventh and eighth to tack on, but left 13 runners on base, including the bases loaded in the seventh, and also had two runners thrown out at the plate. They would regret those missed chances in the bottom of the eighth, when right-hander Connor Gillispie surrendered three home runs, including a go-ahead, two-run shot from Wade Meckler. An eventual seven-run eighth inning did Bowie in as the Baysox have now lost six of their last eight contests.

TODAY'S OPPONENT

The Richmond Flying Squirrels enter the series with an overall record of 39-37. The Double-A affiliate of the San Francisco Giants, Richmond leads the way in the Southwest division second half standings after winning six of their first seven contests. The Flying Squirrels hold the second-lowest ERA in the Eastern League as a staff (3.74) and have made the third-fewest errors defensively (52). Richmond's roster includes nine of the Giants' top 30 prospects (viaMLB Pipeline) - INF Marco Luciano (No. 2 SF/No. 18 overall), OF Vaun Brown (No. 5 SF), LHP Carson Whisenhunt (No. 8 SF), RHP Mason Black(No. 10 SF), RHP Landen Roupp (No. 13 SF), RHP Carson Seymour (No. 17 SF), RHP Ryan Murphy (No. 26SF), RHP Dase Cruz (No. 29 SF), and OF Wade Meckler (No. 30 SF).

TODAY'S OPPOSING STARTER

In an anticipated bullpen game for Richmond, right-hander Parker Dunshee is set to open things up on the mound. Acquired by the Giants as a minor league free agent in late April, Dunshee was added to the Richmond roster in mid-May. Since then, he has gone 21.2 innings across his 12, strictly relief, appearances, walking just 12 and striking out 31, in addition to surrendering four home runs. Dunshee faced the Baysox twice in Bowie during the series in mid-June. On 6/15, he allowed a pair of earned runs on four hits, including a solo home run to TT Bowens, across two frames. Three days later, he allowed four runs in just one inning, including a three-run home run to Ramon Rodriguez, but all four runs were unearned due to a throwing error earlier in the frame. Dunshee has only pitched into a third inning three times this season and has only completed three innings once. The right-hander is originally a seventh round pick of the Oakland A's in 2017 out of Wake Forest who started 86 of his 106 appearances in the Oakland system.

THE A-MAYO-ZING COBY

INF Coby Mayo has been a balanced mix of power, patience, and run production at the plate for the Baysox. Mayo's 49 extra-base hits on the season are the most in Minor League Baseball. The No. 8 Orioles'/ No. 78 overall prospect, per MLB Pipeline, also leads the Double-A level in doubles (30), OPS (1.068) and slugging (.632) on the campaign. Mayo has demolished Richmond pitching this season, posting an average of .385 with six doubles, a triple, and three home runs against the Flying Squirrels. Tuesday night was the fourth time this season where Mayo has reached base four times in a game.

STAY HOT, SERVIDEO

Anthony Servideo is coming off one of his best stretches at the Double-A level thus far. Servideo went 6-for-18 this past week with two doubles and his first career Double-A home run. Dating back to the previous series in Altoona, Servideo is 12 for his last 28, including a career-high seven-game hitting streak within that stretch. Servideo has collected seven multi-hit games since the start of June, after having just six-career multi-hit games prior. His batting average has climbed 55 points since the start of June, while his on-base percentage has jumped by 60 points.

AVOIDING THE TRAFFIC

In Tuesday night's defeat, the Baysox went 2-for-13 with runners in scoring position and left 13 on-base. That marks the fifth time in the past two weeks Bowie has left double-digit runners on base in a game. In total, the Baysox have struggled with runners in scoring position as of late. Despite hitting .233 as a team this season in such scenarios, a relatively middle-of-the-pack average in the Eastern League, Bowie is hitting just .203 as a team with runners in scoring position across its last 14 games.

LEADING THE WAY, AWAY FROM HOME

After starting 4-10 away from home this season, the Baysox have gone 13-7 in their past 20 road contests - including taking each of the past three road series. The Baysox have had strong pitching outside of Prince George's Stadium more often than not this season, with their 3.56 road ERA as a staff sitting second in the Eastern League. The bats have also come to life over the past three road trips, averaging 5.75 runs per game prior.

TODAY'S STARTING PITCHER

GAME LOGS Relief Appearance Game 4/6 @ HFD* 4/12 v AKR 4/18 @ ALT 4/25 v RIC* 5/2 v ERI 5/7 v ERI 5/7 v ERI 5/13 @ HBG 5/19 v ALT Pit/Stk 62/41 77/44 76/44 Res IP R ER BB HR WP Dec Н K BF ERA 4 0 W W 5.0 Õ ň 19 19 0.00 Ŵ 0 0.68 L Ē 3.0 5 2 2 3 0 65/40 16 17 1.65 4.0 3 80/42 2.66 Ŵ 5.0 75/45 79/43 17 19 2.84 3.07 Ŵ 9 0 4.0 Ŵ W 0 0 89/42 5.0 0 0 4 4 0 18 2.62 5/19 VALI 5/25 @ AKR 5/31 V HBG 6/6 @ ERI 6/11 @ ERI 6/17 V RIC 6 5 89/50 23 18 86/44 94/53 3.2 2.68 0 Ŵ Ŵ 5.0 4.0 0 С 19 2.59 L 5 2 5 0 68/37 18 2.56 L 92/56 33/22 3 10 00 22 2 47 Ŵ 2 6/23 @ ALT 6/30 v SOM 0.2 2 2.90 WW W 5.1 8 86/54 20 3.22

CAREER STATISTICS

Yr	Tm	G/S	W-L	Sv/O	ERA	IP	Н	R	ER	K	BB	HR	WHIP
2021	TOTAL	7/4	0-0	0/0	2.95	21.1	12	8	7	40	11	3	1.08
2021	AST	1/0	0-0	0/0	0.00	3.0	1	0	0	7	1	0	0.67
2021	FAY	6/4	0-0	0/0	3.44	18.1	11	8	7	33	10	3	1.15
2022	TOTAL	27/18	7-3	0/1	5.56	103.2	77	68	64	160	64	17	1.36
2022	ASH	19/10	6-1	0/1	5.50	72.0	57	48	44	114	43	9	1.39
2022	ABD	2/2	0-1	0/0	3.60	5.0	3	2	2	10	1	1	0.80
2022	BOW	6/6	1-1	0/0	6.08	26.2	17	18	18	36	20	7	1.39
2023	BOW	15/13	5-5	1/1	3.22	64.1	37	25	23	85	40	6	1.20
	CAREER	49/35	12-8	1/2	4.47	189.1	126	101	94	285	115	26	1.27

CAREER VS. THIS ORGANIZATION

Date	Gm	W-L	IP	Н	R	ER	K	BB	HR	
9/9/2022	BOW vs. RIC		4.2	1	1	1	9	3	0	•
4/25/2023	BOW vs. RIC*		3.0	5	2	2	3	2	0	
6/17/2023	BOW vs. RIC		5.2	3	1	1	10	2	0	

CAREER VS. THIS TEAM

Player	Н	AB	2B	3B	HR	RBI	K	BB	GIDP	
Vaun Brown	1	3	0	0	0	1	1	0	0	
Hayden Cantrelle	0	2	0	0	0	0	1	0	0	
Marco Luciano	0	3	0	0	0	0	3	0	0	Νοτι
Brandon Martorano	0	4	0	0	0	0	4	0	0	
Shane Matheny	0	3	0	0	0	0	2	0	0	4/12
Wade Meckler	2	3	1	0	0	0	0	0	0	
Andy Thomas	0	1	0	0	0	0	0	3	0	
Simon Whiteman	2	2	0	0	0	1	0	0	0	4/18

SPLIT STATISTICS

SPEIT STATIS	1105													_	4/05
Split	GP/S	Rec	ERA	IP	Κ	BB	HR	WHIP	Split	BAA	WHIP	K	BB	HR	4/25
Home Games	8/7	4-2	3.19	36.2	51	21	4	1.09	Scoring Position	.214	1.59	12	9	1	5/2
Away Games	7/6	1-3	3.25	27.2	34	19	2	1.34	Bases Loaded	.200	0.75	2	0	0	0/2
Day Games	4/3	1-2	4.50	16.0	24	6	3	1.31	Leading Off	.096	1.28	23	15	0	
Night Games	11/10	4-3	2.79	48.1	61	34	3	1.16	vs Right	.168	1.36	40	22	1	5/7
April	4/2	1-1	1.65	16.1	20	9	0	1.16	vs Left	.163	1.09	45	18	5	
May	6/6	2-3	3.29	27.1	33	22	5	1.24							5/13
June	5/5	2-1	4.35	20.2	32	9	1	1.16							
Starter	13/13	5-5	3.30	57.1	76	36	6	1.19							5/19
Reliever	2/0	0-0	2.57	7.0	9	4	0	1.29							

STATISTICS BY INNING

Split	1	2	3	4	5	6	7	8	9	5/26
R/ER	7/7	5/5	2/1	1/1	4/3	5/5	1/1	0/0	0/0	
ERA	4.97	3.75	0.75	0.77	3.24	12.27	4.50	0.00	0.00	5/31
WHIP	1.42	1.00	1.17	1.11	1.08	1.64	2.00	0.00	1.00	0/01
HR	2	2	0	0	1	1	0	0	0	
										6/8

ADVANCED STATISTICS (PER FANGRAPHS)

BABIP	GB/FB	HR/FB	LD%	Pull%	Cent%	Oppo%	SwStr%	Pitches/IP	6/17
.200	0.96	0.32	25.8%	44.8%	23.9%	31.3%	17.1%	19.4	0/11
									6/23
	Season	Highs			CAREER	Highs			
Stat	Stat	Game	De	c/Res	Stat	Game		Dec/Res	6/30
IP	5.2	6/17 v RIC		D/W	6.0	6/7/22 @		W/W	
H	5	6/11 @ ER		//	7	4/26/22 v	WS	L/L	
R	4	6/30 v SON	1	//W	8	8/17/22 v S		ND/L	
									-
ER	4	6/30 v SON		//W	8	8/17/22 v \$		ND/L	Reli
HR	2	5/2 v ERI		_/L	3	8/17/22 v \$		ND / L	
K	10	6/17 v RIC	N	D/W	10	6/17/23 v	RIC	ND/W	
BB	6	5/25 @ AKF	2	/L	6	5/25/23 @	AKR	L/L	
Pitches	94	6/6 @ ERI		//W	94	6/6/23 @	ERI	W/W	
Strikes	56	6/17 v RIC	N	D/W	58	6/7/22 @		W/W	

ACTIVE ROTATION

Pitcher	W	L	ERA	WHIP	G	GS	IP	ER	R	Κ	BB	HR	BAA	GIDP	HBP	WP	PO
Chayce McDermott	5	5	3.22	1.20	15	13	64.1	23	25	85	40	6	.165	5	1	4	1
Jean Pinto	0	1	3.38	2.38	3	1	8.0	3	7	8	5	0	.359	0	0	1	1
Cade Povich	5	7	5.16	1.39	15	15	66.1	38	40	99	31	10	.243	4	4	4	3
Carlos Tavera	2	4	5.81	1.60	14	9	48.0	31	38	53	35	11	.228	1	2	9	1
Peter Van Loon	2	4	5.67	1.41	13	8	39.2	25	26	53	20	9	.243	2	2	2	0

QUALIFIED PITCHING LEADERS

Player	W	Player	L	Player	SV	Player	ERA	Player	IP	Starters		Relievers
Chayce McDermott	5	Cade Povich	7	Ofreidy Gomez	4	Justin Armbruester	2.47	Cade Povich	66.1	17-25	W-L	16-17
Cade Povich	5	Chayce McDermott	5	Wandisson Charles	3	Chayce McDermott	3.22	Chayce McDermott	64.1	3.87	ERA	4.85
Kade Strowd	4	Carlos Tavera	4	Connor Gillispie	2	Cade Povich	5.16	Justin Armbruester	62.0	325.2	IP	328.2
Justin Armbruester	3	Peter Van Loon	4	Nolan Hoffman	2			Connor Gillispie	56.1	356 150	K BB	372 180
Garrett Stallings	3	Connor Gillispie	3	Houston Roth	2			Garrett Stallings	53.1	45	HR	49
Player	WHIP	Player	K	Player	BB	Player	HR	Player	Н	.214	BAA	.244
Justin Armbruester	1.15	Cade Povich	99	Chayce McDermott	40	Houston Roth	12	Cade Povich	61	1.24	WHIP	1.49
Chayce McDermott	1.20	Chayce McDermott	85	Carlos Tavera	35	Carlos Tavera	11	Justin Armbruester	52	.610	Strk%	610
Cade Povich	1.39	Garrett Stallings	53	Cade Povich	31	Connor Gillispie	10	Connor Gillispie	48	0.73	GO/AO	.610
		Carlos Tavera	53	Houston Roth	27	Cade Povich	10	Garrett Stallings	48	2.37	K/BB	2.07
		Peter Van Loon	53	Xavier Moore	24	Peter Van Loon	9	Houston Roth	47	7.02	H/9	8.49

6/11

STATISTICS WITH BOWIE ONLY

CHAYCE MCDERMOT

L/R | 6'3" | 197 LBS | 8/22/1998 TRADE - 2022 (HOU)



4 SEAM | CURVEBALL | SLIDER | CHANGEUP

Long	est Scorele	ss Streak	
13.0	0 4/6-4/18	8 4H, 7BE	3, 17K

CAREER NOTES

ACTIVE SCORELESS STREAK

2022: Pitched to a 6.08 ERA in Bowie across 6 starts and 26.2 innings last season. Held opponents to a .179 average but struggled with 20 walks and 7 home runs given up in a Baysox uniform. Made his Double-A debut for Bowie on 8/17 after making two brief appearances with High-A - his first two in the

Orioles system. Surrendered 14 earned runs in his first two starts (8 IP) for Bowie, before finishing the season by allowing 4 RR in his final 4 starts (18.2 IP). Played two-plus seasons at Ball State. Originally drafted by the Houston Astros in the 4th round of the 2021 draft.

Struck out 199 batters for Ball State in two seasons, across 139 innings. Redshirted his first season at Ball State

in 2018 while recovering from Tommy John Surgery. Comes from a long legacy of Indiana basketball. Older brother Sean, played in the NBA for the Memphis Grizzlies during the 2020-21 season, and collegiately at Butler. Mother, Kim, played at Indiana State. Grandfather, Alan Darner, was a high school basketball coach who won two Indiana state titles, also in the Indiana Basketball Hall of Fame. Uncles, Linc and Tige, played at Purdue and Appalachian State, respectively. Uncle Linc was head men's basketball coach at D2 Florida Southern and won a national championship in 2015 - also coached Wisconsin-Green Bay and reached the March Madness tournament in 2016. Linc was Associate Head Coach at Ball State in 2022

OTES BY OUTING

Allowed a leadoff single in the first inning, but worked a double play. Allowed two doubles, but did not allow any runners to third base. After an efficient opening, 25 pitches in the fifth inning kept him from going further.

Labored over 21 pitches and two baserunners in the first inning, but retired eight consecutive batters into the fourth. Struck out five over four innings, but an error helped cut his fifth inning short, and a reliever allowed two inherited runners to score.

Relieved Houston Roth in tandem, allowed a triple to the first batter he faced, and a double to the same batter later (Tyler Fitzgerald) Both runs came from the same batter.

Walked first batter and allowed a home run to the second. Allowed a second home run later in the inning. 28 pitch first inning followed by six strikeouts over the next three scoreless innings

Struck out the first four batters, then allowed a single and two-run home run. Did not allow any more hits while Bowie used two three-run home runs to win.

Worked around two two-out singles in the first inning. Allowed a two-run home run in the second, and had to escaped bases loaded in the fourth.

12th No-Hitter in Franchise History (Fifth Nine-Inning) Walked two of the first three batters faced, and then the first two batters of the fourth inning. Did not allow a hit. Nolan Hofman and Easton Lucas each added two perfect innings of relief. Personally believed it was his worst outing of the season to that point in terms of how effective his pitches were to the strike zone. Because of the four walks allowed, did not realize the possibility of the no-hitter until the ninth inning.

For the second-consecutive start, fired five hitless innings, but walked six more batters. Collected two outs to start the sixth, but allowed a single and two-run home run. Bowie only scored one run.

Once again started with three hitless innings, but walked three batters. Walked a fourth batter in the fourth before allowing a single and sacrifice fly.

Allowed an early run through two early hits and a ground out. Only allowed one more hit over the next four innings.

Allowed runs in the second and third innings, both with two outs. Retired the side in the fourth.

Struck out seven batters over his first three innings. Allowed only run in the third inning, but stranded two runners in scoring position in the frame.

Used 22 pitches against the first four batters for two walks and two strikeouts. Needed 11 more pitches while allowing back-to-back singles, and had to be lifted in the first inning.

Retired first seven batters, and struck out six in a row. Worked scoreless into the fifth inning before allowing a home run. Lifted in the sixth after walking three batters

Reliever Miscellaneous[^]

	Pitcher	1st Batter Faced/Retired (HR/K/BB)	Sv	SVO	Sv%	IR	IRS	%
	Tyler Burch	18/11 (1/2/3)	0	0		11	3	27%
	Ignacio Feliz	2/1 (1/0/0)	0	0		1	0	0%
	Keagan Gillies	3/2 (0 / 0 / 1)	0	0		0	0	
	Connor Gillispie	15/8 (1 / 2 / 2)	2	2	100%	4	2	50%
	Ofreidy Gomez	7/4 (Ò / 2 / 2)	4	4	100%	5	0	0%
_	Nolan Hoffman	17/9 (0 / 4 / 0)	2	2	100%	9	5	56%
20	Conner Loeprich	18/14 (0 / 4 / 4)	0	2	0%	9	3	33%
1	Xavier Moore	16/9 (0 / 6 / 4)	0	1	0%	8	6	75%
1	Alex Pham	2/2 (0 / 1 / 0)	0	0		0	0	
3	Nick Richmond	2/1 (0 / 1 / 0)	0	0		1	0	0%
1	Houston Roth	13/5 (1 / 2 / 3)	2	2	100%	0	0	
0	Kade Strowd	19/13 (2 / 4 / 2)	1	1	100%	12	6	50%

SPLITS

Starters	-	Relievers
17-25	W-L	16-17
3.87	ERA	4.85
325.2	IP	328.2
356	K	372
150	BB	180
45	HR	49
.214	BAA	.244
1.24	WHIP	1.49
.610	Strk%	.610
0.73	GO/AO	1.08
2.37	K/BB	2.07
7.02	H/9	8.49

PITCHING INFORMATION

TYLER BURCH

	La	ist Five G	ames	(^GS / *	GF)					Splits (V	Vith BOV	V)
Date	Dec	IP(Pit)	R/ER	H/H	R΄K	BB	IR/S	S S	Split	' BAÀ	HR	K/BB
6-14 v RIC	ND*	2.0(28)	1/1	1/0	3	5/1	0/0) H	lome	.203	3	1.7
6-18 v RIC	ND	2.1(36)	1/1	2/0	1	/2	2/1	A	way	.212	1	2 3
6-21 @ ALT	ND*	3.1(35)	0/0	1/0	C	/0	2/0) v	LHÝ	.244	4	3
6-28 v SOM	ND	2.1(49)	0/0	2/0	5	i/1	3/0) V	RHP	.173	0	1.3
7-2 v SOM	L*	1.0(24)	3/2	4/0	C	/0	0/0) F	RISP	.097	0	2.7
					Career	Stats						
Yr	W-L	Sv/O/H	ERA	GP/S	/F	P	K/BI	BF	R/ER	H/HR	WHIP	HBP/WP
2019	4-1	1/1/1	1.51	12/4/	2 3	5.2	34/6	6	8/6	29/2	0.98	1/1
2021	5-3	7/9/7	4.12	35/0/2	23 4	3.2	64/1	4 2	6/20	37/8	1.17	2/6
2022	0-5	2/4/1	5.40	33/0/	12 4	5.0	45/1	7 3	3/27	45/10	1.38	3/4
2023	0-2	0/0/3	3.04	18/0/	7 2	6.2	25/1	4 1	10/9	24/4	1.43	2/2
Career	9-11	10/14/12	3.70	98/4/4	44 15	1.0	168/5	51 7	7/62	135/24	1.23	8/13
					High	IS						
	IP	н		R	ER	HF	۲	K		BB	Pit	Stk
Season	3.1(*	1x) 4(1)	<) :	3(1x)	2(3x)	2(1	X)	5(1x)	2(3x)	49(1x)	31(1x)
Season	6-2	1 7-2	2	7-2 [′]	7-2´	4-2	25	6-28	ś	6-18	6-28	6-28
Caraar	5.0(1	1x) 5(1)	<) ·	4(2x)	4(1x)	2(2	X)	6(2x)	2(9x)	65(1x)	43(1x)
Career	8-2À-	-19 5-26-	·22 6	-2-22	6-2-22	4-25	-23	8-29-	Í9 6	S-18-23	7-31-19	7-31-19
		Scorele	ss Stre	eaks						Adv. S	Stats	
Active								SwStr	%	GB/FB	LD%	HR/FB
Longest	12.	0 4	1/20-6	/3	8H, 8	BB, 11	ĸ	9.5%	ó	0.9	24.3%	0.1
					Quick	Hit:						

R/R | 6'2" | 190 LBS | 9/2/1997

TRADE - 2021 (PHI)

Quick Hit: Opponents hit. 388 against him with RISP in 2022. Finished final two months of the season with a 2.75 ERA in 16.11P but missed the last series of the 2022 season due to injury. Walked off in his first series against the Phillies' organization after being traded - Allowed a one-out two-RBI single in the 11th inning on 513, and a leadoff solo home run by Logan O'Hoope in the seventh inning on 5/15 @ Reading, // In 2021, appeared for four different Minor League teams between two organizations. He made nine appearances with Neoretaences with Aberdeen, eight appearances with Jersey Shore, (High-A, PHI) and 15 appearances with Clearwater (Low-A, PHI) // Traded to Baltimore on July 30, 2021, in exchange for SS Freddy Galvis, // In 2019, was the final pitcher for a combined no-hitter with the GCL Phillies West, throwing a perfect ninth inning to complete the 5-0 win against the GCL Phillies East, his own tearmmates. // Initially signed by the Phillies as a Non-Drafted Free Agent in 2019 out of Lewis-Clark State College in his home state of Idaho.

IGNAC	:10	FEL	Z									10/23/1999 - 2020 (SD)
	La	st Five G	ames	(^GS / 3	GF)					Splits ()	Nith BOV	N)
Date	Dec	IP(Pit)	R/ER	`H/H	RÍ	K/BB	IR/	S	Split	BAÀ	HR	΄ K/BB
6-11 v ASH	ND	1.0(9)	0/0	0/0)	2/0	0/0) (Hom	e .455	2	2
6-14 v BRK	ND	1.0(7)	0/0	0/0)	1/0	0/0	C	Awa	y .200	0	2
6-18 v BRK	L	1.0(37)	3/3	1/0)	2/3	0/0) C	VLH	⁵ .400	0	2
6-25 @ ALT	ND	1.1(24)	0/0	1/0)	2/1	1/0) C	vRH	⊃ .364	2	2
7-1 v SOM	L	2.0(32)	5/4	5/2	2	2/1	0/0) I	RISE	000. C	0	00
					Care	er Sta	ts					
Yr	W-L	Sv/O/H	ERA	GP/S		IP	K/E	BB	R/EF	R H/HR	WHIP	HBP/WP
2017	2-4	0/0/0	4.39	13/1:	3/0	55.1	42/4	41	36/2	7 47/4	1.59	4/5
2018	5-3	0/0/0	3.00	10/10		45.0	54/		22/1		1.07	5/6
2019	2-4	0/0/0	4.40	13/12		57.1	55/		38/2		1.47	4/4
2021	4-3	2/4/2	3.52	21/8		61.1	68/		30/24		1.37	6/7
2022	5-2	1/1/2	4.18	26/1		92.2	135/		47/4		1.27	11/8
2023	1-6	0/1/1	9.49	17/0		24.2	34/		28/20		1.62	4/5
Career	19-22	3/6/5	4.36	100/5		336.1				63 275/3		34/35
						ighs						
	IP	Н		R	ER		HR		К	BB	Pit	Stk
	2.1(1			5(2x)	4(3)		2(1x)		(1x)	3(1x)	45(1x)	29(1x)
Season	4-29			7-1	7-1		7-1	4	-19	6-18	6-7	6-7
	6.0(3			B(1x)	8(1)		2(3x))(3x)	6(1x)	86(1x)	57(1x)
Career	7-14-			-14-22	4-14-		7-1-23			7-16-19	6-27-19	
		Scorele					. 20	Ľ.	0 22	Adv.		0 10 22
Active		2 2 51 610	000					Sw	Str%	GB/FB	LD%	HR/FB
Longest									3.8%	1.2	29.3%	0.2
					Qui	ck Hit						

Began 2023 with High-A Aberdeen, where he only walked 10 batters compared to 30 strikeouts across 21.1 innings but held a staff-high 9.28 ERA. // Eighth-highest inning total across the Orioles' system in 2022. Pitched to a 3.10 ERA and held opponents to a 156 BA at home versus as 6.40 ERA and 228 BAA on the road. Bounced back from a tough month of April where he posted a 9.28 ERA, to manage an ERA under 3.00 three out of the final five months of the season. // Began the 2021 season in Single-A Delmara, where he pitched to a 1.05 ERA and held opponents to a 152 average across 43 innings, before being called up to High-A Aberdeen on July 20, where he struggled, allowing 19 earned runs in 14.1 innings to close the season. // Added by the Orioles via the Rule 5 draft on December 10, 2020, from the Padres organization. Joined San Diego organization in November 2018 after two seasons with the Cleveland organization, where he was originally signed as an international free agent from the Dominican Republic in 2016.

VEAC				'C				R/	rr 6′8″	255 LBS	1/27/1998
KEAG	4/1	GILL	./6	3				D	RAFT - 15T	н Rd - 202	21 (TULANE)
		st Five G								Nith BOV	
Date	Dec	IP(Pit)	R/EF				R/S	Spli			K/BB
6-14 v BRK	ND*	1.0(13)	0/0	0/0			/0	Hom		0	2.5
6-17 v BRK	ND	1.0(20)	2/0	1/0			/0	Awa		0	2
6-22 @ ALT	Н	1.1(18)	0/0	0/0) 2/	1 0	/0	VLH	.000	0	2
6-28 v SOM	ND*	1.0(29)	0/0	0/0) 3/	2 0	/0	VRH		0	2.5
7-1 v SOM	ND*	1.0(16)	0/0	0/0) 2/	0 0	/0	RISI	O00. C	0	00
					Career S	Stats					
Yr	W-L	Sv/O/H	ERA	GP/S	S/F II	P K/	BB	R/E	R H/HR	WHIP	HBP/WP
2021	0-0	0/0/0	0.00	1/1/			/0	0/0	0/0	0.00	0/0
2022	1-2	0/0/1	4.87	9/5/	1 20	0.1 22	2/7	12/1	1 22/3	1.43	0/0
2023	3-0	2/2/1	0.45	18/0	/11 20	.0 34	4/7	3/1	2/1	0.45	0/1
Career	4-2	2/2/2	2.61	28/6/	/12 41	.1 57	/14	15/1	2 24/4	0.92	0/1
					High	S					
	IP	Н		R	ER	HR		K	BB	Pit	Stk
Season	2.0(2	x) 1(2)	x)	2(1x)	1(1x)	1(1x)	4	(1x)	2(1x)	29(1x)	17(1x)
Season	4-16	6 [°] 6-1	7	6-17	5-31	5-31 [´]	4	1-16	6-28	6-28	4-16
0	3.0(2	x) 5(1)	x)	4(1x)	3(3x)	2(1x)	5	i(1x)	2(3x)	46(1x)	28(3x)
Career	9-1Ò-			9-10-22	9-10-22			Ì0-ź2	6-28-23	5-10-22	
		Scorele	ss Str	eaks			T		Adv.		
Active	3.1		6/22	-	0H, 3I	BB, 7K	Sv	vStr%	GB/FB	LD%	HR/FB
Longest	3.1		6/22	-		BB, 7K	20	0.8%	0.5	4.0%	0.1
Arsena	al:		4 Sea	am	Cha	ange		Cu	ve	SI	ider

Began 2023 with High-A Aberdeen, only allowing two hits and a single earned run across 16.2 innings, striking out 27 and walking four. // Began 2022 with Single-A Delmarva. Threw just four innings before beigning put on the 60-day injured list until 8/5, where he completed a rehab stint with the FCL Orioles, before rejoining the Shorebirds on 8/16. Limited to just 15.1 innings for the Shorebirds, allowing opponents to hit. 303 against him, including 20 hits and three home runs. // Pitched just a single inning for the FCL Orioles in 2021 – his inaugural professional season. // Pitched five seasons at Tulane University, where he was two-year teammates with former Baysox OF Hudson Haskin (2019, 2020). Posted 3.36 ERA through 80.1 innings as a starter in 2018. Broke out as a relief pitcher, with a 0.96 ERA with 5 saves in 24 innings in 2021. 5 saves in 28 innings in 2021

CONNOR GILLISPIE

R/R | 5'11" | 185 LBS | 11/10/1997 DRAFT - 9TH ROUND 2019 (VCU)

	La	st Five G	ames	(^GS / *G	F)			1		Splits (V	Vith BO	N)
Date	Dec	IP(Pit)	R/ER	` H/HR	′ K/I	3B	IR/S	3	Split	BAÁ	HR	K/BB
6-8 @ ERI	ND	3.0(44)	2/2	3/0	3/	1	0/0)	Home	e .233	6	2.5
6-14 v RIC	ND	3.2(68)	3/3	2/2	5/		1/0)	Away	/ .191	1	2.4
6-21 @ ALT	L^	6.0(70)	1/1	1/1	5/	0	0/0		VLHĚ	P.191	3	3.5
6-29 v SOM	ND	4.1(84)	6/5	5/2	5/	1	0/0)	VRHF	.233	4	1.9
7-4 @ RIC	L	2.2(42)	7/7	6/3	2/	1	0/0		RISF	.240	3	4.6
					areer S							
Yr	W-L	Sv/O/H	ERA	GP/S/F			K/B		R/EF		WHIP	HBP/WP
2019	0-0	4/5/0	1.77	14/0/10			21/		4/4	13/0	0.89	1/0
2021	4-8	2/3/1	4.97	21/12/2			78/2		46/44		1.24	2/4
2022	8-5	0/1/0	3.79	25/14/4			113/4		47/41		1.23	8/6
2023	2-3	2/2/0	4.31	15/3/6			52/2		32/27		1.22	4/3
Career	14-16	8/11/1	4.12	75/29/2			264/1	03	129/11	6 203/44	1.21	15/13
					High							
	IP	H		R	ER		IR		K	BB	Pit	Stk
Season	6.0(1				7(1x)		1x)		1x)	3(1x)	84(1x)	58(1x)
ocason	6-2			7-4	7-4´		-4		-2	6-14	6-29	6-29
Career	6.0(6				7(2x)		2x)		2x)	6(1x)	91(1x)	58(2x)
Garcer	6-21-				-4-23	6-2	9-22	5-1	9-22	5-31-22	7-4-22	6-29-23
		Scorele	ss Stre	eaks						Adv. S		
Active									Str%	GB/FB	LD%	HR/FB
Longest	11.0) 5/23-	6/2		4BB, 1:			10	.6%	0.9	18.8%	0.1
					Quick I	Hit:						

Culck Hit: Uuck Hit: Third start of the season was in the back of a doubleheader against ALT on 6/20. Allowed a leadoff home run, but then retired every batter for the remainder, but Bowie lost 1-0. It was the first Complete Game One-Hitter for Bowie since 2009. If Sitch-most stirkeouts and innings across the Oriole's system in 2022, along with the third-most wins. Held opponents to a .183 average with runners in scoring position. // Threw four, one-hit, shutuon innings and picked up a save for Aberdeen in the South Atlantic League Division Series vs Brooklyn. (// Named South Atlantic League pitcher of the Week on May 15, after twirling six shutout innings with eight strikeouts against Hudson Valley. Part of a month where he pitched to a 1.64 EFA and held opponents to a .116 average. (Y Spent all three seasons in Aberdeen, but due to the reclassification of minor league baseball, advanced to High-A from Single-A short season in between 2019 and 2021. (Y Spent three seasons starting games for VCU. Was first-Leam all-conference as a senior, posting a 2.50 ERA through 20 starts and 86.1 innings. His 118 strikeouts in 2019 are fourth-most in program history.

OFRIEDY GOMEZ

R/R | 6'3 | 240 LBS | 7/6/1995

UFRIE	ν	901	VIE	_								B FA - 2022
	La	st Five G	ames	(^GS / 1	GF)					Splits (V	Vith BO	N)
Date	Dec	IP(Pit)	R/ER			K/BB	IR/		Split	BAÁ	HR	´K/BB
6-17 v RIC	ND	1.0(23)	0/0	2/0		1/1	0/0		Home		0	1
6-20 @ ALT	Sv*	2.0(28)	0/0	2/0		2/1	0/0		Away		1	3 3 2
6-23 @ ALT	ND	2.2(46)	1/1	1/1		4/1	2/0		vLHP		0	3
6-25 @ ALT	ND*	0.1(7)	0/0	0/0		1/1	1/0		VRHP		1	2
6-30 v SOM	Sv*	1.0(15)	2/2	2/0		0/0	0/0)	RISP	.222	0	∞
						er Stat						
Yr	W-L	Sv/O/H	ERA	GP/S		IP	K/B		R/ER			
2013	3-0	0/0/1	2.35	10/0		23.0	17/1		13/6	15/0	1.26	6/6
2014	0-4	1/1/0	6.17	12/4		35.0	35/2		33/24		1.57	6/15
2015	0-4	2/2/0	3.04	14/1		50.1	42/1		22/17		1.21	11/9
2016	5-4	0/0/0	5.20	12/12		55.1	44/2		35/32		1.32	8/9
2017	7-12	1/4/0	5.18	28/22		137.1	108/		92/79			13/19
2018	6-10	1/1/0	3.40	27/22		135.0	104/		65/51			11/13
2019	7-11	0/1/0	4.33	28/22		129.0	119/		72/62			16/11
2021	5-3	2/3/2	5.01	31/5		50.1	59/3		28/28		1.31	8/11
2022	1-3	2/5/4	5.19	38/3		43.1	55/3		30/25		1.75	4/17
2023	0-0	4/4/1	4.50	12/0		16.0	14/1		10/8	13/2	1.75	2/1
Career	34-51	13/21/8	4.43	212/10			597/3	323 4	100/33	2 657/53	3 1.45	85/111
				_	H	lighs						
	IP	Н		R	E		HR	ł		BB	Pit	Stk
Season	2.2(1	x) 2(4	x) -	4(1x)	4(1	x) 1	(2x)	4(*	1x)	5(1x)	56(1x)	29(1x)
Couson	6-2			6-2	6-		5-23	6-		6-2	6-2	6-23
Career	8.0(1			8(2x)	8(2		2(6x)	10(6(1x)	102(1x)	
Garcer	8-2-1			<u>3-8-17</u>	8-8-	<u>17 7</u>	-7-22	9-1	-16 4	1-12-18	8-2-19	6-9-19
		Scorele	ss Stre	eaks						Adv. S		
Active										GB/FB	LD%	HR/FB
Longest	7.0		6/7-6/2	23	51	<u>1, 2BB,</u>	6K	10.	4%	1.5	17.9%	0.2
Arsen	al:											

Arsenal: Began season in Triple-A Norfolk. Did not make first appearance of the season until 5/20, due to an injured list stint that began on 3/31. Walked 5 batters on 6/2 against Gwinnett – the second-highest total of his 11-year professional career. // Signed by Baltimore as a minor league free agent in December of 2022. Elected free agency in November of 2022 after spending season in the Phillies organization. // Began 2022 with Double-A Reading, making his Philles' system debut on 5/10 against the Baysox. In total, pitched five innings across three appearances against Bowie that week, picking up the win on 5/15. Pitched to a 1.35 EFA across 20 innings (14 appearances) for Reading, before being promoted to Triple-A Lehigh Valley on 6/25. Posted an 8.49 EFR in 23.1 innings with Lehigh Valley to close the season. Returned to Tigres del Licey for a fourth campaign with the team in the Dominican Winter League (2021, 2019, 2018), tossing a scoreless 3.2 innings. Orginally signed with Philadelphia in April of 2022 as a minor league free agent after electing free agency from the White Sox organization in November of 2021. // Split 2021 season between Triple-A Charlotte (8.20 EFA in 18.2 innings) and Double-A Birmingham (3.13 EFA) in 3.1 innings including releases from the Kanasa City Royals organization. // Spent serven seasons as a Royals farm hand, splitting 2019 between Double-A Notthvest Arkanasa (4.65 EFA in 115.1 IP) and Tiple-A Omaha (6.75 EFA) in 3.11 innings infer promotion to Triple-A on 8/10. Threw 135 innings for Advanced-A Wilmington (3.40 EFA) in 2018, after 137.1 inning of Full-A Lickington (5.16 EFA) in 2017. Spent 2013-2016 in rookie-level Bul - with the first three aseasons spent in the Dominican Summer League, before pitching for rookie-level Burlington in 2016. // Signed by the Royals as an international free agent out of the Dominican Republic in November of 2022.

PITCHING INFORMATION

NOLAN HOFFMAN

La	st Five G	ames	(^GS / *C	F)				Splits (With BOV	N)
Dec		R/ER					Split			K/BB
ND	1.0(17)	2/1	3/0	0/	0 0/	0	Home	.241	1 1	4.6
ND*	2.0(36)	1/1	2/0	2/	0 0/	0	Away	.455	5 0	5
ND	2.1(31)	1/1	3/0	1/	0 1/	0	vLHP	.366	6 1	9
ND	2.0(31)	0/0	1/0	3/	1 0/	0	vRHP	.283	3 0	3.3
ND	1.2(41)	0/0	1/0	1/	3 0/	0	RISP	.391	1	4
					Stats					
W-L	Sv/O/H	ERA	GP/S/F			BB	R/ER	H/HF	R WHIP	HBP/WP
2-3	4/5/3	2.16					10/6			4/5
0-1	4/4/0	1.08	9/0/7	8.	1 7/	4	2/1			0/0
1-2	6/7/2	3.53	37/2/25	5 51	.0 55/	14	21/20			2/2
2-2	0/2/1	3.62	20/0/6			6/9	15/11	28/1	1.35	3/1
0-1	2/2/2	4.84	17/0/5	22	.1 20	17	14/12	29/1	1 1.61	2/3
5-9	16/20/8	3.36	104/2/5	5 134	1.0 130	/42	62/50	121/-	4 1.22	11/11
				Highs	5					
IP			R	ER	HR			BB	Pit	Stk
2.1(1		x) (3(1x)	3(1x)	1(1x)	5(1x)	3(1x)	41(1x)	24(1x)
6-23	3 4-2	21 4	4-21´	4-21	4-16			7-3´	7-3 ´	6-23
		x) (5(1x)	1(4x)	5(2x)	3(1x)	41(2x)	29(1x)
9-15-		-22 9	-7-22 9)-8-21	4-16-23	5-1	9-23		7-3-23	8-17-21
						T				
				2H, 4E	3B, 4K				LD%	HR/FB
4.0	j - 5	5/19-5/	31	1H, 1F	3B, 6K	10	.0%	2.0	19.4%	0.1
	Dec ND ND* ND ND ND ND ND ND ND V-L 2-3 0-1 1-2 2-2 0-1 1-2 2-2 0-1 5-9 IP 2.1(1 6-23 3.0(1 9-15-3 3.2	Dec IP(Pit) ND 1.0(17) ND* 2.0(36) ND 2.1(31) ND 2.0(31) ND 1.2(41) W-L Sv/O/H 2.3 4/5/3 0.1 4/4/0 1-2 6/7/2 2-2 0/2/1 0.1 2/2/2 5-9 16/20/8 IP H 2.1(1x) 4(1: 6-23 4-2 3.0(1x) 6(1) Scorele 3.2	Dec IP(Pit) R/ER ND 1.0(17) 2/1 ND* 2.0(36) 1/1 ND 2.1(31) 1/1 ND 2.1(31) 1/1 ND 2.0(31) 0/0 ND 1.2(41) 0/0 W-L Sv/O/H ERA 2.3 4/5/3 2.16 0.1 4/4/0 1.08 1.2 6/7/2 3.53 2.2 0/2/1 3.62 0.1 2/2/2 4.84 5-9 16/20/8 3.36 IP H 2.1(1x) 4(1x) 3 6-23 4-21 3.0(1x) 6(1x) 6 9.15-21 9-7-22 9 Scoreless Stre 3.2 6/28	Dec IP(Pit) R/ER H/HR ND 1.0(17) 2/1 3/0 ND* 2.0(36) 1/1 2/0 ND 2.1(31) 1/1 3/0 ND 2.1(31) 1/1 3/0 ND 2.1(31) 1/1 3/0 ND 2.1(31) 0/0 1/0 ND 1.2(41) 0/0 1/0 C W-L Sv/O/H ERA GP/S/F 2-3 4/5/3 2.16 21/0/12 0-1 4/4/0 1.08 9/0/7 1-2 6/7/2 3.53 37/2/22 2-2 0/2/1 3.62 20/0/6 0-1 2/2/2 4.84 17/0/5 5-9 16/20/8 3.36 104/2/5 IP H R 2.1(1x) 4(1x) 3(1x) 6-23 4-21 4-21 3.0(1x) 6(1x) 6(1x) 9-15-21 9-7-22 9 Scoreless Streaks 3.2 6/28-	ND 1.0(17) 2/1 3/0 0// ND 2.0(36) 1/1 2/0 2// ND 2.1(31) 1/1 3/0 1// ND 2.1(31) 1/1 3/0 1// ND 2.1(31) 0/0 1/0 3// ND 1.2(41) 0/0 1/0 1// W-L Sv/O/H ERA GP/S/F IF 2-3 4/5/3 2.16 21/0/12 25 0-1 4/4/0 1.08 9/0/7 8. 1-2 6/7/2 3.53 37/2/25 51 2-2 0/2/1 3.62 20/0/6 27 0-1 2/2/2 4.84 17/0/5 23 1-1 2/2/2 4.84 17/0/5 14/2/5 1-1 4/21 4-21 4-21 4-21 3.0(1x) 6(1x) 6(1x) 5(1x) 5(1x) 9-15-21 9-7-22 9-7-22 9-8-21	Dec IP(Pit) R/E H/HR K/BB IR, ND 1.0(17) 2/1 3/0 0/0 0/0 ND 1.0(17) 2/1 3/0 0/0 0/0 ND 2.0(36) 1/1 2/0 2/0 0/ ND 2.0(36) 1/1 2/0 2/0 0/ ND 2.0(31) 0/0 1/0 1/1 3/0 0/0 ND 2.0(31) 0/0 1/0 1/3 0/ Career Stats W-L Sv/0/H ERA GP/S/F IP K/E 2-3 4/5/3 2.16 21/0/12 25.0 23 0-1 4/4/0 1.08 9/0/7 8.1 7/1 2-6 6/7/2 3.53 37/2/25 51.0 55/2 2-2 0/2/1 3.62 20/0/6 27.1 25 2-3 4/2/2 4.84 17/0/5 22.1 20.0 2-1(1x)	$\begin{array}{c ccccccccccccccccccccccccccccccccccc$	$ \begin{array}{c ccccccccccccccccccccccccccccccccccc$	$ \begin{array}{c c c c c c c c c c c c c c c c c c c $	$ \begin{array}{c ccccccccccccccccccccccccccccccccccc$

R/R | 6'4" | 190 LBS | 8/9/1997

R/R | 6'2" | 175 LBS | 1/7/1000

MILB RULE 5 DRAFT - 1ST ROUND 2021 (SEA)

Ariseriai. 4 Seaning on-the in team history on 5/19. Fired a perfect 6th and 7th innings, while striking out five batters. // Has missed 191 games between two seasons of injury. // Pitched for Scottadale in the 2022 Arizona Fall League. Allowed 5 Erk ni 12.11 P: with 17 strikeouts compared to just 2 walks. // Missed 71 games on the Injured List stint that began on May 31st. Activated on 8/23, finishing the season with scoreless performances in 5 of his final 6 outings, despite allowing 6 runs (4 ER) in an inning to Rkinomod on 9/7. Jbl on throw more than 10 innings in a month (May) all season. // Selected as the first overall pick in the Minor League portion of the Rule 5 draft in December 2021. // In 2021, appeared in 13 games for High-A Everett, and 24 games for Low-A Modesto. // His 37 appearances were the sixth-most in the Seatler organization, while his 25 games finished were the most in the system. // Only made nine appearances in 2019 before being shut down at the end of April and requiring Tommy John surgery. // Initially drafted by Seattle in the Sthround of the 2018 draft out of Texas A&M. University. // Played two seasons at Hutchison Valley CC prior to transferring to Texas A&M.

CONN	ER	LOE	PR	ICH					R/	R 6'3"		9/13/1997 - 2020 (PIT)
	La	st Five G	ames	(^GS /	*GF)					Splits	(With BO	W)
Date	Dec	IP(Pit)	R/ER			K/B	B IR	/S	Split			΄ Κ/BB
6-17 v RIC	ND	1.2(30)	0/0	0/0	0	2/2		/0	Hom	e .250		2.6
6-20 @ ALT	W	2.2(20)	0/0	2/		0/0	2	/0	Awa	y .214	4 0	1.6
6-23 @ ALT	W*	2.0(24)	0/0	1/	0	2/0	0.	/0	VLH	⁵ .16	1 1	1.5
6-29 v SOM	ND*	0.2(19)	1/1	2/		1/0		/0	VRH			3 3
7-2 v SOM	ND	2.0(27)	0/0	1/		2/0		/0	RISE	.20	7 1	3
					Care							
Yr	W-L	Sv/O/H	ERA	GP/S		IP		BB	R/EF			
2018	1-4	7/7/1	2.83	22/0		28.2		/14	12/9			1/2
2019	5-4	1/2/6	3.94	33/8		96.0		/25	51/42			5/10
2021	2-5	0/0/0	5.63	14/1		56.0		/16	35/3			1/9
2022	3-1	6/6/4	4.50	32/3		72.0		/27	36/36			0/10
2023	2-1	0/2/0	3.55	18/0		25.1		/12	15/10			3/4
Career	13-15	14/17/11	4.27	119/2		278.	0 288	3/94	149/13	<u>32 286/</u>	<u>30 1.37</u>	10/35
					H	ighs						
	IP			R	EF		HR		K	BB	Pit	Stk
Season	2.2(1		X)	4(1x)	4(1)		1(2x)	3	(2x)	2(3x)	43(1x)	
Couson	6-2			6-3	6-3		6-3		-20	6-17	6-3	6-3
Career	6.0(3			7(1x)	7(1)		3(1x))(1x)	4(1x)	91(1x)	
	8-27-			-16-21	7-16	21	4-12-22	. 7-	5-19	8-28-21		8-27-19
	0.0	Scorele							01.0/		Stats	110/50
Active	2.0		7/2-				B, 2K		/Str%	GB/FB	LD%	HR/FB
Longest	6.1		6/18-6/				B, 4K).7%	0.9	20.6%	0.1
4 Seam/			ange/8			Curve		_	Slider/		-	r/87-90
L L L L L D L L L					- F - 1 - 1		- 1 - 1 1		ALC	-1 4 h		and a second

4 Seam/92-95 Change/85-87 Curve/80 Silder/80-83 Cutter/87-90 Led the Baysox in saves last season while ranking 5th in the Orioles' system. Also had the 4th-most strikeouts and innings in Bowie. // Second pitch thrown in his Double-A career was a solo HR. Leeprich would go on to allow a career-high three home runs to the Rumble Ponies in a 9-4 Bowie loss on V12. Pitched Tour, one-hit, shutout Innings to pick up he save against Harrisburg on 67. After pitching to a 10.65 or 4712. Pitched Tour, one-hit, shutout Innings to pick up he save against Harrisburg on 67. After pitching to a 10.65 or 4712. Pitched Tour, one-hit, shutout Innings to pick up he save against Harrisburg on 67. After pitching to a 10.65 or 4712. Pitched Tour, one-hit, shutout Innings to pick up he save against Harrisburg on 67. After pitching to a 10.05 or 4712. Pitched Tour, one-hit, shutout Innings to pick up he save against Harrisburg on 67. After pitching to a 10.05 or 4712. Pitched Tour, one-hit, shutout Innings to pick up he save against limitor and the effect of a 20.05 or 71.85 and three for FCL Droibes. // Made six appearances (four starts) with the Mesa Solar Sox in the Arizona Fail League in 2021. 2.11 & 38 ERA/15 K/ 18 BS / 19.11P.// Traded to Baitmore on September 20.2020 from Pitsburgh in exchange for cash and International borus pool capacity. // Torm meniscus in his left Knee kept him from making his start in 2021 tull late June // Return to High-A after recovering from his torm meniscus was tough, allowed in 74 earned runs over eight innings, including five home runs. Allowed only 18 earned runs over his following 38 innings to complete the season. // After initially being drafted as a reliever, began the transition into more starting roles in May 2019. Made 33 appearances out of the bullpen before making his first career start. // Initially drafted in the 20th round of the 2018 draft by Pittsburgh out of Samt Mary's College of California // Part-time starter a Saint Mary's. made 11 starts in 38 career appearances. Played with 2

ΥΛΙΙΕ	DA	AOO	DE						~	/ 102		9999
XAVIE	πЛ		πE								TRADE -	2019 (TEX)
	La	ist Five G	ames	(^GS / 1	*GF)					Splits (V		
Date	Dec	IP(Pit)	R/ER			(/BB	IR/S		Split		HR	΄ Κ/BB
6-11 @ ERI	ND	1.0(30)	0/0	0/0		0/3	0/0		Home		1	2
6-17 v RIC	ND	0.2(18)	2/2	1/1		2/1	0/0		Away		1	0.8
6-23 @ ALT	ND	2.1(57)	1/0	0/0		4/6	0/0		VLHÉ		0	1.6
6-30 v SOM	н	1.0(20)	0/0	0/0		2/1	0/0		VRHF		2	1.1
7-4 @ RIC	ND*	0.1(14)	1/0	1/0		1/1	2/2	2	RISF	.261	1	0.9
					Career							
Yr	W-L	Sv/O/H	ERA	GP/S		IP	K/B		R/ER		WHIP	HBP/WP
2017	0-0	2/2/0	3.60	12/0		15.0	17/		8/6	15/0	1.53	2/3
2018	0-1	0/1/0	5.30	13/0		18.2	21/1		12/11		1.61	1/4
2019	2-1	0/0/0	5.59	9/4/		19.1	16/1		13/12		1.50	1/4
2021	2-4	0/0/3	5.97	21/3		37.2	50/2		29/25		1.38	4/5
2022	2-4	10/10/1	1.36	30/0/		33.0	58/1		11/5		1.00	2/8
2023	0-0	0/1/1	5.79	16/0		18.2	32/2		14/12		2.04	1/4
Career	6-10	12/14/5	4.49	101/7		42.1	194/	93	87/71	112/13	1.44	11/28
					Hig	hs						
	IP			R	ER		HR		K	BB	Pit	Stk
Season	2.1(*			4(1x)	4(1x)		1(2x)		(1x)	6(1x)	57(1x)	26(1x)
0003011	6-2			4-18	4-18		6-17		-23	6-23	6-23	4-11
Career	4.0(4			5(3x)	5(2x)		B(1x)		(1x)	6(1x)	66(1x)	39(2x)
Ouroor	5-20-		<u>-19 7-</u>		7-20-2	1 7-	20-21	<u>5-1</u>	4-21		5-26-21	5-26-21
		Scorele	ss Stre	eaks					a . a.	Adv. S		
Active	-									GB/FB	LD%	HR/FB
Longest	5.1		<u>5/2-5/1</u>			5BB,			5.6%	0.9	16.7%	0.1
Arsen	al:	4 S	eam/9	3-95	Char	ige/8	0-83		Slider/8	30-83		

Arsenal: 4 Seath/93-93 Critarige/RoU-53 Sinder/RoU-54 Sinder/RoU-55 Sind 2017 draft

R/R | 5'11" | 175 LBS | 1/9/2001 JEAN PINTO TRADE - 2020 (LAA) Splits (With BOW) GS / *GF Last Five Games (* K/BB IR/S Split K/BB Date Dec ND[^] IP(Pit) R/ER H/HR BAÀ HR 6-7 v ASH 6-13 v BRK 6-20 @ ALT 6-25 @ ALT 7-2 v SOM 3.0(68) 5.0(72) 4.1(83) 4/3 2/2 1/1 Away vLHP vRHP 3/1 4/2 0/0 0/0 1/2 5/1 360 0 0.8 0.5 556 ND^ 7/0 4/3 0/0 .250 0 0.2 5/1 2/0 0/20/0 RISP .300 0.5 ND 1/1 0/0 0(61 5/0 4/0 Career Stats GP/S/F HBP/WF Sv/O/H ERA K/BB R/ER H/HR WHIP W-L Yr IP 2019 0/0/0 0/0/0 2.25 2.30 3/3/0 12.0 66.2 19/3 6/3 23/17 12/0 1/2 3/3/0 14/11/0 24/19/3 15/13/0 84/17 103/46 2021 2-2 4-6 40/3 2/5 0.86 3.83 2.93 91.2 48/39 2022 2023 2/2/0 0/1/0 79/11 1.36 2/8 1-2 58.1 79/23 24/19 53/4 1.30 4/6 101/78 184/18 Caree 2/3/0 3.07 56/46/3 285/89 9/21 Highs IP Н R ER HR BB Pit Stk 5.0(3x) 6-13 6.0(4x) 9(1x) 5-20 9(1x) 5-20-23 5(1x) 6-25 9(1x) 4(1x) 5-20 7(1x) 7-29-22 8(3x) 5-26 11(2x) 83(1x) 6-20 92(1x) 51(1x) 6-20 60(1x) 9-12-21 2(1x) 6-13 3(3x) 6-20 Season 3(1x) 7-29-22 Career 5(1x) 9-7 9-12-2 7-29-22 8-18-22 9-12-21 State Ċ, Str Δdv GB/FB SwStr% HR/FB Active Longest 17.2% 20.0% 0.1 1.5

Quick Hit:

Quick HIt: Began season in High-A Aberdeen, 206 opposing average was fifth lowest in the South Atlantic League at promotion. // Won Orioles Minor League Pitcher of the Month honors in April, posting a 2.50 ERA with 27 strikeouts across 18 innings. i// Promoted to Bowie alongside three other prospects on 6/20, started the very next Bowie game. // Ninth-most innings, sixth-most starts and tenth-most strikeouts among the Orioles' system in 2022. Had a very up-and-down season. Began by surrendering 20 ER in 29 innings through April and May, before bouncing back with a 1.35 ERA in June. Allowed 13 ER across 18.2 innings in July, followed up by allowing just 3 ER in his final 24 innings of the season, including a 0.90 ERA in August. Struck out 11 in five, one run innings on August 18 vs Asheville – one of four outings with 84 strikeouts last season. // Made two starts for Aberdeen in the 2022 postseason, where he allowed four runs across 9.2 innings. // Spent the first half of 2021 with the then-GCL Orioles. Accumulated a 1.80 ERA in 20 innings with 74 strikeouts last season. // Made two starts for Aberdeen in the 2022 postseason, where he allowed four runs across 9.2 innings. // Spent the first half of 2021 with the then-GCL Orioles. Accumulated a 1.80 ERA in 20 innings with 74 strikeouts to just 50 marks. Before being promoted to Single-A Delmarva on July 27. Had a 2.51 ERA in Single-A after nine appearances which amassed to 46.2 innings. Won Low-A East League Pitcher of the Month in August with a 1.35 ERA // Acquired by the Orioles in 2020 from the Angels in exchange for Jose Iglesias, alongside current Baysox arm Garrett Stallings. // Began his professional career in 2019, starting three games for the DSL Angels, where he allowed three earned runs in 12 innings. // Originally signed by the Angels out of Venezuela in 2019. of Venezuela in 2019.

NICK F	RIC	НМ	ON	D				R/			4/2/1998 Sent - 2022
	La	st Five G	ames	(^GS / 3	*GF)				Splits ()	Nith BO	N)
Date	Dec	IP(Pit)	R/ER	H/H	R ′ K/I	3B IF	R/S	Split		HR	K/BB
5-19 @ WS	ND	0.2(8)	0/0	0/0) 0/	/1 1	/0	Home	e .462	0	6
5-23 v JS	ND	0.1(8)	1/1	3/0			2/2	VLHF	.500	0	00
5-25 v JS	ND	1.2(34)	0/0	1/0) 2/		2/2	VRH	· .400	0	3
5-31 v HBG	ND	1.2(39)	2/2	3/0			/0	RISF	.286	0	4
7-1 v SOM	ND	1.0(18)	1/1	3/0			/0				
					Career S						
Yr	W-L	Sv/O/H	ERA	GP/S			BΒ	R/EF			HBP/WP
2019	0-0	1/2/1	2.70	5/0/			8/1	3/2	8/1	1.35	0/0
2021	2-1	0/0/1	8.86	16/0			6/19	30/21		2.11	6/10
2022	0-1	2/2/2	3.60	19/0/			6/11	12/10		1.12	4/2
2023	1-0	1/1/1	2.40	13/0			7/6	4/4	14/0	1.33	0/0
Career	3-2	4/5/5	4.90	53/0/			6/37	49/37	7 65/5	1.50	10/12
					High						
	IP			R	ER	HR		K	BB	Pit	Stk
Season	2.1(1			2(1x)	2(1x)	0(13x)	4	4(1x)	2(1x)	39(1x)	26(1x)
Couson	5-9			5-31	5-31	7-1		5-9	5-25	5-31	5-31
Career	2.2(1			6(2x)	5(1x)	1(5x)		4(1x)	3(1x)	53(1x)	34(1x)
Ouroor	7-19-			-3-21	8-31-21	9-15-2	<u>1 5</u>	-9-23	8-6-21	9-3-21	9-3-21
		Scorele	ss Stre	eaks					Adv.		
Active								wStr%	GB/FB	LD%	HR/FB
Longest							1	1.1%	3.0	15.8%	0.0
					Quick I	Hit:					

Began 2023 season with High-A Aberdeen, where he only surrendered a single earned run in 11 appearances, while also picking up a save and a hold. // Acquired by the Orioles as a free agent on 5/25/2022 after being released by the Tigers in December. // Assigned to Single-A Delmarva on 6/6, where he allowed two earned runs in three appearances across 4.2 innings, before promotion to High-A Aberdeen on 6/21. Pitched in 16 games the remainder of the season for the IronBirds, posting a 3.54 ERA across 20.1 innings, picking up a pair of saves. Threw 2.1 scoreless innings across the postseason for Aberdeen. Only allowed two earned runs through his last 11 appearances (13.2 IP) of the season. // Pitched for Scottsdale in Arizona Fall League following the season. // Pitched exclusively for the GCI. Tigers while with betroit from 2019-2021, registering a collective 7.39 ERA. // Was originally signed as an undrafted free agent by Detroit on 7/1/2019 out of Pfeiffer University, where he had a 1.82 ERA in his final season as junior. final season as a junior

KADE	ST	ROV	VD				I				9/17/1997 T Virginia)
	La	st Five G	ames	(^GS /	*GF)				Splits ()	With BOV	\overline{N}
Date	Dec	IP(Pit)	R/ER	` Н/Н	IR ′K/	BB IR	/S	Spli	t BAÀ	HR	K/BB
6-17 v RIC	W*	1.0(10)	0/0	0/0	0 0	0 0	/0	Hom	e .302	2	1.2
6-22 @ ALT	Sv*	2.0(32)	2/0	2/0		0 0	/0	Awa		2	1.2
6-25 @ ALT	ND	0.2(28)	3/3	2/1	1 1	/1 0.	/0	VLH	Р	3	1.1
6-30 v SOM	н	1.2(31)	0/0	1/0			/3	VRH		1	1.3
7-3 v SOM	W*	1.1(22)	1/1	2/0			/0	RISI	D .255	2	1.8
					Career S	Stats					
Yr	W-L	Sv/O/H	ERA	GP/S	S/F I	P K/	BB	R/EI	R H/HR	WHIP	HBP/WP
2019	2-0	3/3/1	0.00	13/1/	/11 17	'.O 19	9/7	1/0	11/0	1.06	0/3
2021	0-3	1/3/4	8.05	21/1	/4 38	3.0 45	/15	34/3	4 47/6	1.63	2/6
2022	2-1	1/1/2	1.06	13/1			/6	6/2		0.94	1/1
2023	4-1	1/1/3	6.83	19/0)/6 27	7.2 29	/21	29/2	1 29/4	1.81	3/2
Career	8-5	6/8/10	5.15	66/3/	/28 99).2 117	/49	70/5	7 97/12	1.46	6/12
					High	s					
	IP	H		R	ER	HR		K	BB	Pit	Stk
Season	3.0(1			5(2x)	5(2x)	1(4x)		(2x)	2(5x)	42(1x)	25(1x)
Jeason	4-18			5-18	5-18	6-25		-13	6-13	5-6	5-25
Career	3.0(3			6(1x)	6(1x)	2(1x)		(1x)	3(3x)	57(1x)	41(1x)
Career	4-18-	23 7-16	-21 7	-16-21	7-16-21	5-18-21	7-1	16-21	4-15-22	7-16-21	7-16-21
		Scorele	ss Stre	eaks					Adv.		
Active								/Str%	GB/FB	LD%	HR/FB
Longest	5.0		<u>6/9-6/</u>	17	<u>3H, 3</u>	<u>BB, 6K</u>	9	.9%	2.0	18.4%	0.2
Arsen	al:		4 Sea	m	Cha	ange		Cui	ve	SI	ider

Arsenal. Arsenal. Allowed an earned run with four walks and two strikeouts in two-thirds of an inning against Detroit on 226. // Limited to 17 regular season innings in 2022 due to injury. Placed on the IL on 5/21 after eight innings and just one earned run allowed to start the season for High-AAberdeen. Sent on a rehab assignment on 8/12 to the FCL Orioles, before being sent back to Aberdeen four days later. Plitched 11 innings to close out the season for the IronBirds, including four innings of postseason action, which ended with him allowing three earned runs in the seventh inning of game three in the South Atlantic League Championship Series – a game the IronBirds would lose 4-0. // Saw 2021 season end in late August, also due to injury in Aberdeen. His EFA and BAA were both a team worst for any pitcher with at least 20 innings. // Pitched for the IronBirds in 2019 as the A-SS Bifliate for the Orioles in 2019. // Played three seasons for West Virginia – two as a full-time starter. His 36 career starts are eighth in school history. in school history

ATTING INFORMATION

QUALIFIED BATTING LEADERS

Player	AVG	Player	HR	Player	RBI	Player	SB	Player	OPS
Cesar Prieto	.364	Coby Mayo	17	Coby Mayo	44	Billy Čook	16	Coby Mayo	1.068
Coby Mayo	.320	Heston Kjerstad	11	Billy Cook	35	Donta' Williams	10	Heston Kjerstad	.959
Heston Kjerstad	.310	Billy Cook	8	John Rhodes	33	Zach Watson	7	Cesar Prieto	.882
Billy Cook	.255	Zach Watson	8	Zach Watson	30	John Rhodes	6	John Rhodes	.770
John Rhodes	.251	TT Bowens	5	Cesar Prieto	29	Cesar Prieto	5	Billy Cook	.753
Player	2B	Player	3B	Player	XBH	Player	K	Player	BB
Coby Mayo	30	Heston Kjerstad	3	Coby Mayo	49	Coby Mayo	79	Coby Mayo	49
John Rhodes	16	John Rhodes	3	Heston Kjerstad	24	John Rhodes	73	Donta' Williams	31
Billy Cook	14	Coby Mayo	2	John Rhodes	24	Anthony Servideo	66	John Rhodes	28
Cesar Prieto	12	Billy Cook	1	Billy Cook	23	Billy Cook	64	Billy Cook	25
Heston Kjerstad	10	Cesar Prieto	1	Cesar Prieto	17	Donta' Williams	62	TT Bowens	21

BATTERS THIS SI	ERIE	s				LAST	Series if	Opener
Player	GP	H-AB	HR	RBI	R	K/BB	SB-CS	LOB
TT Bowens	1	2-3	0	0	1	0/2	0-0	0
Billy Cook	1	1-4	0	2	0	1/1	0-0	2
Jud Fabian	1	0-4	0	0	0	2/1	0-0	4
Coby Mayo	1	2-3	0	0	1	1/2	1-0	0
John Rhodes	1	1-5	0	0	0	2/0	0-0	6
Joseph Rosa	1	0-5	0	0	1	3/0	0-0	7
Anthony Servideo	1	1-3	0	0	0	1/2	1-0	2
Tim Śusnara	1	2-5	2	3	2	2/0	0-0	6
Donta' Williams	1	0-4	0	0	0	1/1	0-0	1

GAMES BY LINEUP POSITION (OPS)

MULTI-HIT G MULTI-RBI G HOME RUN TRACKER

Player	1st	2nd	3rd	4th	5th	6th	7th	8th	9th	2	3	4+	Tot	2	3	4+	Tot	Solo	2R	3R	GS	Tot	GA [·]	Tie	Last
Isaac Bellony						2 (.661)	1 (1.000)			2			2				0					0			
TT Bowens				5 (.583)	7 (.579)	10 (.577)	14 (.983)	2 (.900)	1 (.000)	6	2		8	2	2		4	3	1	1		5	1	1	6/22 @ ALT
Billy Cook	6 (.507)			9 (.899)	10 (.743)	16 (.860)	15 (.704)	6 (.890)	4 (.321)	13	2		15	6	4		10	1	6	1		8	3	1 /	6/22 @ ALT
Greg Cullen			1 (1.000)	2 (.000)	2 (.661)					2			2				0					0			
Jud Fabian	9 (.776)	1 (.650)	3 (.773)							1	1		2	1			1	4				4			7/2 v SOM
Randy Florentino					1 (.000)	1 (1.000)	2 (.167)	6 (.581)	14 (.205)		1		1				0					0			
Shayne Fontana			2 (.500)	5 (1.017)	11 (.714)		2 (.873)	2 (1.167)		7			7		3		3	1	1			2	1		6/10 @ ERI
Maverick Handley						2 (.425)	1 (1.666)		1 (1.250)	1			1	1			1		1			1	1		6/6 @ ERI
Hudson Haskin			3 (.398)	2 (1.223)						1	1		2	1			1					0			
Heston Kjerstad	22 (.853)	17 (1.116)	7 (.922)							12	4		16	3	1		4	11				11	4	1	6/2 v HBG
Mark Kolozsvary			1 (.750)	1 (.500)	3 (.705)								0	1			1		1			1		1	5/16 v ALT
Gilbert Lara					1 (1.750)	1 (.000)	4 (.867)	2 (.250)	8 (.452)	4	1		5	2	1		3			1		1	1		5/7 v ERI
Coby Mayo	2 (.543)	57 (1.131)	14 (.952)	1 (.200)						19	9		28	9	3	1	13	11	6			17	8	1	7/2 v SOM
James McCann			2 (.000)										0				0					0			
Connor Pavolony								4 (.250)	1 (.000)				0				0					0			
Erison Placencia								1 (.500)	1 (.333)				0				0					0			
Cesar Prieto	16 (.781)	2 (.429)	28 (.952)	11 (.899)				1 (1.000)		12	9	2	23	2	2	2	6	2	1		1	4	2		5/18 v ALT
John Rhodes			12 (.883)	24 (.850)	19 (.574)	3 (.899)				11	4		15	6	2		8	2	3			5	2	1 6	6/30 v SOM
Ramon Rodriguez			1 (2.083)	1 (2.333)	3 (.091)		4 (.393)	7 (.850)	5 (.930)	2	1		3		1		1	1		1		2		1 6	6/29 v SOM
Noelberth Romero				1 (.000)			3 (.350)	2 (.286)	14 (.439)	1			1				0	1				1		5	5/13 @ HBG
Joseph Rosa	15 (.602)		1 (.250)	3 (.297)	2 (1.700)		2 (1.196)		1 (2.000)	4	1		5	1	1		2	2	1			3	1		6/23 @ ALT
Anthony Servideo						1 (.000)	4 (.364)	19 (.910)	17 (.331)	7	2		9	2		1	3	1				1		f	6/29 v SOM
Tim Susnara			1 (.000)				1 (.000)	11 (.841)	12 (.734)	4			4	1	1		2	2	1			3	1	1	7/5 @ RIC
Jacob Teter				1 (1.000)		3 (.666)	9 (.268)	9 (.531)	1 (.500)	3			3				0					0			
Zach Watson	5 (.768)		1 (.250)	10 (.696)	8 (.764)	11 (.536)	6 (.754)	3 (.250)	2 (.875)	8			8	3	3	2	8	3	4		1	8	2		6/25 @ ALT
Donta' Williams	1 (.000)			3 (1.042)	10 (.647)	27 (.617)	9 (.794)	4 (.599)	1 (.000)	4	2		6	2	3	1	6	2	1	1		4	1	1 6	6/29 v SOM
Team Totals										124	40	2	166	43	27	7	77	47	27	5	2	81	28	8	

FIELDING STATISTICS						
LF		CF			F	₽ F
Name G GS A E John Rhodes 29 29 4 2 Donta' Williams 14 13 0 1 Zach Watson 10 9 0 0 Billy Cook 8 7 1 0 Shayne Fontana 7 7 1 1 Jud Fabian 3 3 0 1 Isaac Bellony 2 2 1 0 Noelberth Romero 1 1 0 0 Hudson Haskin 1 1 0 0	Fld% .957 .957 1.000 .933 1.000 .857 1.000 .000 1.000	Donta' Williams 33	2 21 1 1 .983 2 12 1 0 1.000 8 1 0 1.000		Name Billy Cook John Rhodes Heston Kjerstad Zach Watson Hudson Haskin Donta' Williams Shayne Fontana TT Bowens	G GS A E Fld% 27 27 4 3 .943 21 20 0 1.000 17 17 0 0 1.000 7 7 0 0 1.000 2 2 0 0 1.000 1 1 0 0 .000 1 1 0 0 1.000 1 1 0 0 1.000 1 1 0 0 1.000
	SS Name G GS Anthony Servideo 30 30 Cesar Prieto 18 18 Gilbert Lara 16 16 Joseph Rosa 12 12 Noelberth Romero 1 0	13 5 .946 3 3 .950 9 4 .938	Name Cesar Prieto Noelberth Romero Billy Cook Anthony Servideo Joseph Rosa Greg Cullen	G GS DP E 23 23 10 3 18 17 8 6 16 15 5 4 11 11 7 1 9 9 5 2 1 1 0 0	Fid% .973 .909 .940 .976 .938 1.000	
3B					1	В
Name G GS DP E Coby Mayo 60 59 9 12 Cesar Prieto 13 12 1 0 Greg Cullen 3 0 0 Noelberth Romero 1 1 0 Joseph Rosa 1 1 1 0	FId% .912 1.000 1.000 1.000 1.000	с			Name TT Bowens Jacob Teter Heston Kjerstad Coby Mayo Shayne Fontana	G GS DP E Fld% 29 28 12 2 .989 20 19 13 1 .993 16 15 12 4 .965 8 8 2 0 1.000 7 6 5 0 1.000
	Name Tim Susna Randy Florer Ramon Rodri Connor Pavo Mark Kolozs Maverick Har James McCa	ra 25 23 21 1 . titino 23 20 32 3 . guez 20 19 22 3 . lony 5 5 3 3 . vary 4 4 4 1 . idley 3 3 0 2 .	955 4 1 .996 914 3 4 .982 880 1 1 .995 500 1 0 1.000 800 0 0 1.000 000 0 0 1.000	ERA CI 4.16 0 5.68 0 4.38 0 2.51 0 2.78 0 3.60 0 5.21 0		

BATTING INFORMATION

R/R | 6'4" | 235 LBS | 5/27/1998 **TT BOWENS** NDFA 2020 (CENTRAL CONNECTICUT STATE) Last Five Games Splits (With BOW) Date 6-29 v SOM 6-30 v SOM 7-2 v SOM 7-3 v SOM 7-4 @ RIC RBI 0 Split H-AB HR AVG .225 K/BB RR SB 0-4 0 2 3.2 1.7 3.4 0 0 Home 0-3 0 0 0 Away .217 0 0 0 0 VRHP 253 2 6 Caree State RBI 55 45 2B 17 20 G AV/G HR OPS BB SB Yr R K .781 .768 93 106 18 202′ 61 .244 .248 34 66 4 2022 oti 21 21 291 121 Adv. Stats Pull% 44 Oppone 51 126 726 2023 44 227 6 16 8 24 0 Caree 243 243 116 45 136 Highs HR 44.8% RBI BB SB 3(2x) 5-23 4(2x) 3(3x) 6-22 4(1x) 1(6x) 6-22 1(31x) 3(4x) 6-30 4(3x) 2(3x) 7-4 3(3x) 0(44x) 7-4 2(1x) Oppo% SwStr% GB/FB 27.1% 17.7% 1.2 Season Career 4-8-2 6-25. 6-22-23 5-19-22 7-24-8-4-2' Pit/PA 3.8 Streaks Active Hitting On-B 7/3-5/16-5/23 3-5 11-21 7/3-5/16-5/25 3-5 12-28 +6 +8 Longest 6/28-7/2 0-14 6/20-6/21 0-7-4 Quick Hit:

Began the season on the Bowie Injured List, and made his season debut with High-AAberdeen on a rehab assignment, going 3-for-16 at the plate with a home run and three RBI. // Entered 2023 with a career. 325 average against left-handed pitching. // Had the third-most triples and fourth-most strikeouts across the Orioles system in 2022. // Went 4-for-8 with a home run and four runs batted in last postseason after winning the first-half tille with High-AAberdeen. // Began 2021 season in Single-A Delmarva, where he slashed 237i.320 /466 in 64 games, with 13 home runs and 46 runs batted in. Made debut for Aberdeen on August 7, before returning to Delmarva for a week, then joining Aberdeen for the remainder of the season on August 7, before returning to Delmarva for a week, then joining Aberdeen for the remainder of the season on August 7, before returning to Gromer micro league hitting coach Ryan Fuller in months leading up to his draft selection. //Played collegiately as Conference league hitting coach Ryan Fuller in months leading up to his draft selection. //Played collegiately at Central Connecticut State, where he was part of two conference championship teams, coming back from ACL tears in both leag. / Named top pro prospect in the New England Collegiate Baseball League in 2019, where he set a league record with 53 runs batted in, and led the league with 16 home runs.

BILLY	rnn	K								1/7/1999
DILLI		'N					DRAFT - 10	TH RD 20	21 (PEP	PERDINE)
		Last Five (Games				Sp	lits (With	1 BOW	/)
Date	H-A	B RBI	HR	K	BB	SB	Split	AVG	HR	K/BB
6-29 v SON			0	0	1	0	Home	.248	6	2.2
7-1 v SON		41	0	0	0	1	Away	.263	2	3.2
7-2 v SON		2 0	0	2	2	2	VLHP	.220	2	2
7-3 v SON	1 0-3		0	1	1	0	VRHP	.267	6	3
7-4 @ RIC) 1-4	1 2	0	1	1	0	RISP	.288	5	2.5
			(Caree	r Stats					
Yr	G	AVG	HR	RBI	OPS	5 2B	R	K	BB	SB
2021	29		6	29	.819		20	41	9	10
2022	11:	2.221	15	65	.720	21	49	139	34	25
2023	67		8	35	.753	14	34	64	25	16
Career	20	8.239	29	129	.746	43	103	244	68	51
			Highs					A	dv. Sta	ts
	н	RBI	HR		K	BB	SB	Pull%	, 3	37.6%
Season	3(2x)	3(3x)	1(8x)	3	(4x)	2(2x)	2(2x)	Oppo?	6 3	31.2%
Season	6-25	Ś-7´	6-22		-11	7-2	7-2	SwStr		2.0%
Career	4(1x)	9(1x)	3(1x)	4	(6x)	2(8x)	2(7x)	GB/FE	3	0.6
Career	9-4-21	9-4-21	9-4-21	5-2	21-22	7-2-23	7-2-23	Pit/PA	۱	3.8
Streaks		Hitt	ing				On	-Base		
Active	+1	7/4-		1-4		+14	6/17-		18-54	
Longoot	+9	6/17-6/28	1	5-37		+14	6/17-		18-54	
Longest	-5	4/15-4/20	()-16		-3	4/23-4/25		0-12	
				Quic	k Hit:					

Quick Hit: Finished with the second-most triples, fourth-most stolen bases, and sixth most strikeouts across the Orioles' system in 2022. Also finished with the seventh-most extra-base hits, eighth-most home runs and RBI, and ninth-most doubles, all with the seventh-most games played across the system. // Had best month of the season in August, where he hit. 305 with five home runs, 21 RBI, seven stolen bases, and a 977 OPS. // Hit. 233 (5-for-19) with a double, four RBI and three stolen bases in postseason action with High-A Aberdeen. // Began 2021 season with seven games in the Florida Complex League before being promoted to Single-A Delmarva on August 17. Batted .258 for the Shorebirds across 22 games with six home runs, 25 RBI and seven steals. Had a historic three home run, nine RBI performance, which included two grand slams, for the Shorebirds on September 4, 2021, against the Carolina Mudcats. // Regular starter all four years at Pepperdine, where he finished ninth in program history with 26 home runs, including a conference-leading 17 as a senior in 2021. Had a three-home run performance on May 22 against BYU.

L/R | 5'10" | 100 LBS | 11/12/1006

GREG	СШІ	FN					L/K 5 /	119010		
UNLU	COLL							IRAD	E - 20	20 (ATL)
		Last Five C					Sp	lits (With	BOW	()
Date	H-AI		HR	K	BB	SB	Split	AVG	HR	K/BB
6-28 v SON			0	1	1	0	Home	.235	0	6
6-29 v SON			0	0	0	0	VLHP	.500	0	0
7-1 v SOM			0	2	0	0	VRHP	.200	0	00
7-2 v SOM			0	3	0	0	RISP	.000	0	00
7-3 v SOM	1 0-2	0	0	1	0	0				
					r Stats					
Yr	G	AVG	HR	RBI	OPS		R	K	BB	SB
2018	55	.280	2	33	.769		30	29	29	0
2019	130		9	58	.794		80	100	71	2
2021	38	.259	3	10	.827		19	30	31	0
2022	74	.272	7	25	.824		37	52	42	1
2023	24	.239	1	5	.703		7	16	14	2 5
Career	321		22	131	.793	51	173	227	187	
			Highs						/. Sta	
	н	RBI	HR		K	BB	SB	Pull%		8.1%
Season	2(4x)	2(1x)	1(1x)	3(1x)	2(4x)	1(2x)	Oppo%		25.0%
Jeason	6-29	4-15	4-9		-2	6-24	4-22	SwStr%	. 1	6.3%
Career	4(4x)	4(1x)	2(1x)		1x)	3(4x)	1(5x)	GB/FB		3.1
	8-23-19	7-14-18	7-31-22	6-2	2-19	5-4-22	4-22-23	Pit/PA		3.8
Streaks		Hitt						-Base		
Active	-2	7/1-		0-6		-2	7/1-		0-6	
Longest	+2	6/28-6/30	4	4-8		+2	6/28-6/30		4-8	

Quick Hit:

Quick Hit: Began season with Triple-A Norfolk, going 6-for-29 with a home run and two stolen bases in 10 games before hitting the injured list on 4/24. Rehabbed four games with the FCL Orioles and five games with Single-A Delmarva prior to joining Bowie. // Began 2022 season on injured list, seeing his first action of the season on 4/19 with Single-A Delmarva. Bounced between Bowie and Norfolk for most of 2022 season on hitting. 236 with five home runs and 15 RBI in 36 Double-A contests, while hitting. 317 with two home runs and seven RBI in 28 Triple-A contests. // Missed significant time in 2021 due to injury, including all of May and, later, all of August. // Played 15 games in the Arizona Fall League with the Mesa Solar Sox, hitting. 279 with three home runs and 14 RBI, as well as a. 335 OPS. // In total, played just 24 games with Bowie, 10 with Delmarva, and four games on a rehab trip to the Complex League. // Was named one of the two PTBNL from the Atlanta Braves in November of 2020 in exchange for LHP Tommy Milone. Full trade: Atlanta eraves Organization All-Star by MiLB.com, in 2018 and 2019. // Initially drafted by Atlanta in the 15th round of the 2018 draft out of Niagara, where he led the nation in hitting and on-base percentage as a junior in 2018.

R/L | 6'1" | 195 LBS | 9/27/2000 JUD FABIAN DRAFT - CB-B RD - 2022 (FLORIDA) Last Five Games Splits (With BOW) Date 6-30 v SOM 7-1 v SOM 7-2 v SOM RBI 2 H-AB BB SE Split AVG .208 K/BB HR HR 0 Home 1.8 4.5 2.5 2.5 2.5 0-4 0 0 Away 222 1-4 .200 0 7-3 v SOM 7-4 @ RIC VRHP areer Stats RBI 16 OPS 1.070 G AV/G HR 2B BB SB Yr R K 19 42 2022 2023 .333 .263 22 69 3 13 9 15 21 83 19 46 1 22 .857 Caree 91 280 16 909 24 61 104 65 23 Adv. Pull% Sta lighs HR 51.8% RB BB SB 4(1x)1(13x) 7-2 5(2x) 4(1x)4(1x) 6-13 4(1x) 5-19 Oppo% SwStr% 25.0% Season 6-1 6-11 6-28 14.5% 4(2x) 5(2x) 1(16x) 4(1x) 4(1x) 4(1x) 5-19-23 GB/FB Career 4.1 6-28-23 Pit/PA 6-11-23 6-11-2 7-2-23 6-13-2 Hitting Streaks On-Base 7/3 Active -2 +10 6/23 0-7 9-39 -6 6/23-6/30 6/23-9-39 8-24 +10 Longest 7/3-0-7 -1 6/22 0-6

Quick Hit: Outick Hit: No. 15 Orioles prospect at the time of his promotion, per MLB Pipeline. // 19 stolen bases are second-most in Orioles' system, but six caught attempts are third-most in the system. South Atlantic League Player of the Week (6/6-6/11) when he went (11-for-19) (5/79) with three home nums and 11 RBI in a series against Asheville. 4X RBI with Aberdeen were fourth-most in the South Atlantic League. // Progressed through system quickly in 2022, beginning with four games for Hc2 Lorioles, before being called up to Single-A Defmarva just two weeks later on 8/16. Featured in 10 games for the CL Orioles, before promotion to High-A Aberdeen on 8/30. Finished season featuring in 14 games for the IronBirds, including six postseason contests, where he went 7-for-21 with two home runs and a double. // Played four seasons for the University of Florida, where he finished his career with the Boston Red Sort 2021 but returned to Florida for his final season after failing to agree with the club on a signing bonus. Only the second player in program history to have consecutive 20 home run seasons (2022, 2021). Was a third team All-American in 2021. // Was a switch-hitter until his sophomore year of high school.

Quick Hit:

R/R | 5'11" | 192 LBS | 2/2/2002 MICHAEL MANTECON INTERNATIONAL FREE AGENT - 2019 Splits (With BOW) it AVG HR Last Five Game H-AB RBI HR BB SB Split K/BB Date 5-25 v JS 5-26 v JS 5-28 v JS 0 0 0 0-3 0 0 0 Home 0-0 Away vLHP n 0 ſ 0-0 0-3 0-0 õ 0 0 0 VRHF 6-7 v DE 6-23 v PIR 1-1 0 0 0 0 RISP Care RBI Stats OPS HR G AVG 2B R BB SB 32 29 47 10 .245 .175 .194 .176 2019 0 8 .690 4 17 19 17 4 2 2021 508 9 26 4 2022 2023 .471 .494 Δ 14 2 52 0 0 0 Career 118 .202 546 10 42 102 Highs HR Adv State Pull% 23.1% RB BB SB 2(1x)0(9x) 2(1x)0(9x) Oppo% SwStr% 53.8% 2(1x) 1(3x) 5-5 Season 6-23 1(7x) 4-23 6-23 6-23 5-3 9.0% 3(3x) 3(1x) 1(3x) 4(1x) 2(3x) GB/FB 1.8 Career 8-28-21 7-3 Hitting 7-31-22 8-7-21 7-29-21 <u>7-11-19</u> 7-8-2 Pit/PA 3 Streaks On Active Longest Quick Hit:

Utick Hit: Has made 10 appearances this season across four different teams – GCL Orioles, Single-A Delmarva, High-A Aberdeen, and Triple-A Norfolk. Third consecutive season playing in at least four different levels. // Spent most of 2022 with Delmarva, making 35 appearances, hitting 198 with three doubles and a home run. Also had eight appearances at Aberdeen, and three with Bowle, going 1-for-11 at the plate with the Baysox. // In 2021, appeared in 29 games across four different atfiliates, mosity between the FCL Orioles Orange ond FCL Orioles Aberdean appeared in one game with High-A Aberdeen, going 2-for-3 with two singles and a run scored. Appeared as a pinch hitter for one plate appearance with Triple-A Norfolk on 8/8 white the Tides visited Jacksonville. He struck out. // Spent his first professional season in the Dominican Summer League. // Native of La Habana, Cuba

COBY	ΜΑ	0		Dra	FT - 41	тн RD 2020	R/R 6'			
		Last Five (Games		<u> </u>		Sr	lits (With	BOW)
Date	H-A		HR	К	BB	SB	Split	AVG	HR	′ K/BB
6-30 v SOM	Л 1-5	5 2	1	2	0	0	Home	.311	7	2.1
7-1 v SOM			1	0	1	0	Away	.322	10	1.2
7-2 v SOM	1 3-5		1	0	0	0	VLHÝ	.240	3	2.5
7-3 v SOM	1 2-4		0	2	1	0	VRHP	.345	14	1.4
7-4 @ RIC	2-3	3 0	0	1	2	1	RISP	.339	2	1.5
					^r Stats					
Yr	G	AVG		RBI	OP		R	K	BB	SB
2021	53		9	41	.98		46	40	29	11
2022	104		19	69	.78		72	114	40	5
2023	74		17	44	1.06		47	79	49	3
Career	23			154	.91	9 64	165	233	118	19
			Highs						dv. Sta	
	н	RBI	HR		K	BB	SB	Pull%		8.2%
Season	3(5x)	4(1x)	1(17x)		5x)	2(11x)	1(3x)	Oppo%		6.2%
Jeason	7-2	5-24	7-2		-8	7-4	7-4	SwStr		0.3%
Career	3(13x)	6(1x)	2(3x)		2x)	3(2x)	2(2x)	GB/FE		0.9
	7-2-23	9-15-22	<u>5-19-22</u>	9-8	3-22	9-11-22	8-6-21	Pit/PA	<u>ا</u>	4.2
Streaks		Hitt						-Base		
Active	+6	6/29-		-25		+6	6/29-		11-25	
Longest	+9	6/11-6/20		3-31		+33	5/13-6/20		10-123	
Longest	-3	4/11-4/13	0-1-	<u>4, 3K</u>		-2	4/11-4/12	()-9, 2K	
				Quick	k Hit:					

Cutick Hit: 5 for 18 with 3 doubles for the Orioles in 2023 Spring Training, including multiple balls with an exit velo above 109 mph – one of only two Orioles to do so on record this spring. // Enters 2023 season as the 10th overall Orioles prospect and the Np. 3 Oriole sprins per limits that has the mean of the spring. // Enters 2023 season as the 10th overall Orioles prospect and the Np. 3 Oriole sprins per limits that has the mean of the spring. // Enters 2023 season as the 10th overall Orioles 36 games. Also had the system's eighth-best slugging percentage last season. The rerors were fifth-most in the Orioles' system. His 7 errors for Bowie were third-most on the Baysox. // Promoted to Bowie on 6/28, but only featured in three games before being put on the IL on 7111 through 80/9 due to back spasms. Had a career-high 6 RBI against Akron on 9/15 – had two hits on the night, including a grand slam. // Began the season with High-A Aberdeen, slashing .250/320/479 in 63 games with 3 home runs and 42 RBI. Half of his hits (32 of 64) were for extra bases. // Split time in 2021 between the FCL Orioles and Single-A Delmarva. Earned promotion to the Shorebirds on 8/17 after hitting .329 in 26 games between the FCCL Orioles and Single A Delmarva. Earned promotion to Delmarva, finding his power swing with 14 XBH and 26 RBI off a .311 average. // Attended Majory Stoneman Douglas HS in Florid, the same school that three-time All-Star Anthony Rizza attended, in addition to Martins starting pitcher Jesus Luzardo. Mayo was originally committed to play at the University of Florida before signing.

BATTING INFORMATION

JOSEPH ROSA

MILB FREE AGENT - 2023 Splits (With BOW) Last Five Games Date 6-29 v SOM 6-30 v SOM 7-1 v SOM K/BB H-AB RBI HR BB SB Split AÙG 001 0-4 0 0 0 Home .189 0 1-4 2-3 .292 .133 0 Ċ Away vLHP 0 0 0 5 2-4 309 267 0 0 1.8 ň 7-4 @ RIC ñ RISE Caree RBI Stats OPS G AVG HR 2B R BB SB Yr 69 47 54 114 .789 .789 .835 .584 10 7 17 63 19 35 61 2015 .310 02 20 24 36 29 9 21 12 2016 2017 31 49 117 .276 .217 28 22 6 6 27 46 20 2018 2019 2021 118 .271 .253 47 752 26 20 60 98 50 90 9 43 51 86 38 22 36 749 274 43 14 3 30 2 91 Caree 528 .265 199 735 94 310 460 213 Adv. Stat Highs HF 51.6% 21.5% RB K 3(4x) 7-4 BB SB Pull% 3(2x) 3(1x) 6-8 2(1x) 6-8 2(3x) 1(2x) 7-1 Oppo% SwStr% Season **6-8** 6-249.5% 4(1x) 6-15-18 4(1x) 7-4-15 GB/FB Pit/PA 4(1x) 4(1x) 2(1x) 3(5x 0.8 Caree 8-13-16 7-15-16 6-8-23 7-11-21 4.2 Streaks Hitting On Base Active 7/4 0-5 +9 6/23 9-34 -1 6/6-6/11 6/13-6/16 9-27 0-14 +9 6/23-9-34 +6 Longest 6/14-6/16 -4 -3

Quick Hit:

S/R | 5'10" | 165 LBS | 3/6/1997

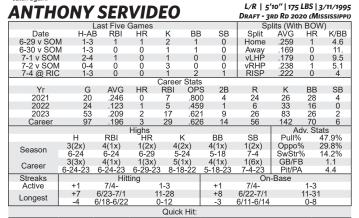
 Quick Hit:

 Began 2023 season in Triple-A Norfolk, where he had six multi-hit games in his first 12 contests, including six doubles. If Signed by the Drioles on 5/24, after playing for two separate sides in the independent Mexican League (Olmecas de Tabasco and Mariachis de Guadalara) through April and Mary Hit a combined 269 with a pair of home runs in 23 Mexican League contests. If Played for Leones del Escogido in 2022-23 Dominican Winter League, atongside current Delmarva Shorebirds skipper Felipe Rojas, Jr., who was on the coaching staff, Hi. 1171 hit 308 in 123 Mexican League contests. If Played for Leones del Escogido in 2022-23 Dominican Winter League, atongside current Delmarva Shorebirds skipper Felipe Rojas, Jr., who was on the coaching staff, Hi. 1171 hit 308 in 124 Mexican 2420 Sominican Spent majority of 2021 with High-A Everth, USCI seasons as a member of the Seattle Mariners organization. Spent majority of 2021 with High-A Everth, thitting 254 in 88 games with 20 doubles and 22 stolen bases, before Interising final five games of the season with Triple-A Tacoma and electing free agency. I/ Spit 2019 season between Full-A West Virginia (268 average in 80 games with 15 doubles) and Advanced-A Modesto (277 average in 38 games). Who spent all of 2018 season in Full-A Clinton. If Bounced between four levels in 2017, spending most of the season with Short-A Everett (266 average in 44 games), but also appeared at the Full-A. Double-A, and Triple-A Hevels. I/ Hit 305 in 43 games for the AZL Mariners in 2016 with 12 stolen bases. If do games for the Dominican Summer League Mariners in 2015. // Institus/ signed by 2014 season a international free agency.

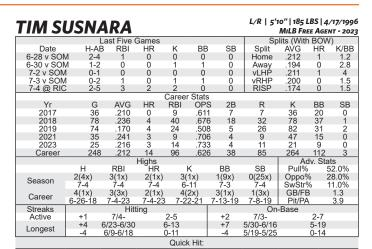
 Was born in New York City but grew up in the Dominican Republic af the 27 aoo LBS1 8/17.2000

JOHN RHODES R/R 6'0" 200 LBS 8/15. DRAFT - 3RD RD 2021 (Kenti	
	UCKY)
Last Five Games Splits (With BOW)	
	(/BB
6-30 v SOM 3-4 3 1 1 0 0 Home .268 2	2.8
7-1 v SOM 0-3 0 0 0 1 0 Away .235 3	2.2
7-2 v SOM 0-4 0 0 2 0 0 vLHP .271 2	2.4
7-3 v SOM 0-4 0 0 2 0 0 vRHP .245 3	2.5
7-4 @ RIC 1-5 0 0 2 0 0 RISP .275 0	1.1
Career Stats	
Yr G AVG HR RBI OPS 2B R K BB	SB
2021 29 .259 2 23 .702 4 23 19 12	6
2022 83 .237 5 44 .737 18 55 72 47	16
2023 58 .251 5 33 .770 16 35 73 28	6
Career 170 .246 12 100 .742 38 113 164 87	28
Highs Adv. Stats	
H RBI HR K BB SB Pull% 47.	9%
Season 3(4x) 3(2x) 1(5x) 4(1x) 2(2x) 2(1x) Oppo% 28.	6%
6-30 6-30 6-30 4-21 5-26 6-11 SwStr% 13.	4%
Career 4(1x) 5(1x) 1(12x) 4(1x) 3(1x) 2(6x) GB/FB 0.	9
7-31-22 8-19-21 6-30-23 4-21-23 5-13-22 6-11-23 Pit/PA	-
Streaks Hitting On-Base	
Active +1 7/4- 1-5 +1 7/4- 1-5	
Longest +6 5/18-5/24 8-23 +29 4/27-6/13 30-105	
Longest -4 4/19-4/23 0-15 -3 4/20- 0-12	
Quick Hit:	

Quick Hit: Hit the Injured List over the first half of May after falling a ball off of his thigh. // Ranked as the No. 21 overall prospect in the Orioles' system entering the 2023 season, per MLB Pipeline. // Went 17-for-90 (189) with 9 RBI tor the Baysox in 25 games to close last season. First Double-A hit was an RBI triple. // Promoted from High-A Aberdeen haed of August after slashing. 259/389/428 in 58 games, hitting five homer uns, 35 RBI, and going 16-for-16 in stolen base attempts. // Roommates with Colton Cowser at High-A Aberdeen, nevealed to Orioles reporters that Cowser was taking up the entire kitchen table while constructing a Lego Millenium Flacton from Star Wars. // Spent two seasons at the University of Kentucky, and slashed. 294/4177.548 in 69 games with 12 home runs and 55 RBI. // Was eligible for the draft after just two collegiate seasons when MLB moved the 2021 Draft from June to July, allowing his birthday to come before the 8/27 cutoff point. // National Co-Freshman of the Yeagain.



Began season in Single-A Delmarva. // Last season, was promoted to Delmarva on 6/21/22 but was placed on injured list after just nine Single-A games on 7/16 with a groin strain. Activated on 8/9 but spent remainder of season with FCL Croices. // Spent all of 2021 with Single-A Delmarva but was limited to 20 games after being placed on the 7-day injured list on 6/5 and transferred to the 60-day injured list on 7/28 after being placed on the 7-day injured list on 6/5 and transferred to the 60-day injured list on 7/28 after aving sports hernia surgery - ending his season. // Drafted by the Orioles out of 00e Miss, where he was two-year collegiate teammates with Baysox pitcher Houston Roth. 2020 Second Team AlI-American after ranking top-10 nationally with 24 walks (2nd) and a. 575 on-base percentage (9th). 2018 SEC AlI-Freshman Team selection. // Played on 2019 Hyannis Harbor Hawks in the Cape Cod Collegiate Summer League with fellow Orioles prospect Jordan Westburg. // Grandfather, Curt Blefary, had 8-year NLB career that included a 1965 AL Rookie of the Year award and 1966 World Series championship with the Baltimore Orioles.



First game caught in Orioles organization (and first game caught since 2021) was Bowie's 12th no-hitter. // Had not played in MiLB since a stint with the Cubs organization, when he was signed in June of 2021 as a minor league free agent and finished out the season at Double-A Tennessee. Committed three errors and allowed five passed balls in 30 games, while catching 11 of 42 attempted steals against him. // Prior to signing with Chicago, spent three seasons with the Diamondbacks organization from 2017-2019. // Split time between Advanced-A Visalia and Full-A Kane County in 2019, hitting .172 with four home runs and 20 RBI in 61 Advanced-A contests. // Spent all of 2018 with Full-A Kane County and 2017 with Short A-Hilbsbor. // Originally drafted by Arzona in th 8th round of the 2017 draft out of Oregon. // Started the majority of his three seasons for the Ducks with a .248 career average with 25 doubles, seven home runs, and a .346 on-base percentage. // Was drafted in the 34th round of the 2014 draft by the San Francisco Giants, but elected to attend Oregon.

ZACH WATSON

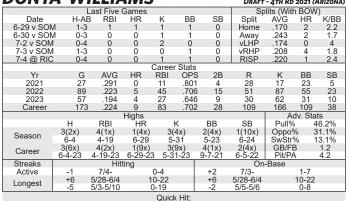
R/R | 6'0" | 160 LBS | 6/25/1997 DRAFT - 3RD RD 2019 (LSU)

		Last Five C	amoo				1 Cr	lits (With		1)
Dete				12		0.0				
Date	H-A		HR	K	BB		Split	AVG	HR	K/BB
6-25 @ AL			1	0	0	0	Home	.186	3	4
6-28 v SON			0	0	0	0	Away	.238	5	5.2
6-30 v SON	Л 0-4	0	0	2	0	0	VLHĎ	.120	1	5.6
7-1 v SON	1 1-4	· 1	0	3	0	0	VRHP	.250	7	4
7-3 v SON	1 0-3	0	0	1	1	1	RISP	.189	2	5.5
			(Caree	r Stats	5	·			
Yr	G	AVG	HR	RBI	OPS	S 2B	R	K	BB	SB
2019	36	.224	5	17	.726	6 6	26	30	10	5
2021	105	5 .248	21	66	.762	2 17	63	122	22	24
2022	95	.199	8	32	.571		40	123	20	5
2023	47	.207	8	30	.669	8 6	22	50	12	7
Career	283	.222	42	145	.682	2 46	151	325	64	41
			Highs					Ad	v. Sta	its
	н	RBI	HR		K	BB	SB	Pull%		55.8%
Conner	2(8x)	5(1x)	2(1x)	3(5x)	1(12x)	1(7x)	Oppo%	. 2	21.7%
Season	6-9´	6-24	6-9´	7	'-1´	7-3	7-3´	SwStr%	b í	15.7%
Correct	3(9x)	6(1x)	2(3x)	3(2	21x)	2(2x)	3(1x)	GB/FB		0.9
Career	9-1 ⁵ -22	8-31-22	6-9-23	7-	1-23	5-21-22	7-7-21	Pit/PA		3.5
Streaks		Hitt	ing					-Base		
Active	-1	7/3-	•	0-3		+2	7/1-		1-7	
Longest	+6	4/18-4/26		23, HR		+7	4/18-4/26		9-27	
LUNGESI	-4	5/13-5-17	(<u>)-11</u>		-3	6/18-6/23		0-12	

Second-most strikeouts on the Baysox and the eighth-most across the Orioles' system in 2022. // Hit a season-high .290 in the month of September to close the season and hit .269 with a .333 OBP against left-handed pitching, versus a .186 average and .235 OBP vs right-handers. // Had a brief IL stint in late Maylearly June and a brief developmental list stint from 8/17-8/30. Went on an 0-for-21 skilf from 5/3 to 5/13, broke out of it on 5/13 when he began a stretch of five at bats where he hit for the cycle. Went 3-for-5 on 5/13 with the first three legs, including an RBI triple in the tenth inning of a Bowie loss, and hit a solo home run of his first at bat of the following game on 5/15. // Listed as the best defensive outling Vyels Stowers, Adley Rutschman, and Patrick Dorrian. Despite the high home run number, his .768 OPS was only good for 39th in the organization. // When combined with his 24 stolen bases, Watson was the only player in the system with a 20-20 season in 2021, the since DJ Stewart in 2017. // First selected by Boston in the 40th round of the 2018 draft but elected not the sign. // ABCA Coorgane Bowing SEC Altrideen at Team and Patrick Ording - ABCA Coorgane Bowing SEC Altrideen at Team 2014 and Nabercool 77 College World Series All-Tournament Team, as he went 9-for-26 (.346) with LSU losing in the Finals to Florida. // Played infield before arriving at LSU and was heralded as the fastest player in the state of Louisiana in high school.

DONTA' WILLIAMS

L/L | 5'10" | 185 LBS | 6/30/1999 DRAFT - 4TH RD 2021 (ARIZONA)



Fifth-most steals across the Orioles' system in 2022. // Promoted to Bowie on September 16 from High-A Aberdeen. Homered to right-center field on the very first pitch he saw in Double-A and drev a season-high three walks in the same game. Also doubled the final game of the regular season. Spent his first 86 games with High-A Aberdeen, slashing. 222/349/342 with four home runs and 42 RBI. Also stole 23 bases in 28 attempts. // Appeared in 21 games with Single-A Deimarva in his draft year, slashing. 286/343/364 // Three-year starter at the University of Arizona, named an ABCA First Team All-American in his final season after hitting. 342 in 62 games with eight home runs and 49 RBI, while also drawing 50 walks and striking out only 40 times. Two-time Pac-12 All-Defensive Team (2019, 2021).

MISCELLANEOUS STATISTICS

SPLIT RECORDS

SINGLE-GAME HIGHS - TEAM

							,																				
		Ovr	Home	Away				Bowi	e						0	ppone	ent					Tea	ams Co	ombin	ed		
	<3R Scored	2-22	2-10	0-12				at PGS		Away			a	t PG	S		A	Away			at	PGS			Awa	ay	
	3-9R Scored	27-19	13-14	14-5		Runs	12 (1	x 5-04 vERI)	15 ((1x 6-24 v	ALT)		14 (1x 6	6-04	vHBG	3)	11 (1x	7-04	vRIC)	2	4 (2x 6	-04 vH	3G)	18	(1x 6-0)8 vE	ERI)
	>9R Scored	4-2	1-2	3-0		Hits	17 (1)	(6-04 vHBG)	15 (1x 5-11 vl	HBG)	16 (1x	5-18	vALT)	11 (4x	6-20	vALT)	3	0 (1x 6	-04 vH	3G)	24	(2x 6-0)8 vE	RI)
	<10 Hits	19-36	11-20	8-16		Fewest Hits	3 (1x	: 6-14 vRIC)	2 (1	lx 5-14 v⊦	IBG)		0 (1x 5	5-19	vALT)		1 (1x 6	6-21 v	ALT)		6 (2x 6	-16 vRI	C)	4 (1x 6-2	1 vAl	LT)
	≥10 Hits	14-7	5-6	9-1		Doubles	5 (2x	6-04 vHBG)	5 (2x 6-22 v/	ALT)		5 (3x 6	-29 \	/SOM)	4 (1x 6	6-08 v	/ERI)	9) (1x 6-	04 vHE	G)	8 (1x 6-0	7 vE	RI)
OFFENSE	W/o a HR	5-20	4-11	1-9		Triples	2 (1x	: 6-15 vRIC)	4 (*	1x 5-11 v⊦	IBG)		1 (5x 5	i-31 v	VHBG)	1 (2x 4	1-21 v	ALT)		2 (1x 6	-15 vRI	C)	4 (*	1x 5-11	I vHE	BG)
S	With a HR	28-23	12-15	16-8		Home Runs	3 (1x	6-29 vSOM)	4 (1x 6-08 vl	ERI)		5 (2x 6	-29 \	/SOM)	4 (2x 7	7-04 v	RIC)	8	3 (1x 6-	29 vSC	M)	6 (1x 7-0	4 vR	IC)
E	<10 Strikeouts	14-26	9-15	5-11		GIDP	3 (1x	(5-05 vERI)	2 (5x 6-06 vl	ERI)		3 (1x 5	5-07	vERI)		3 (1x 5	-13 v	HBG)	:	3 (2x 5	-07 vEF	₹I)	4 (1	1x 5-13	3 vHE	3G)
	≥10 Strikeouts	19-17	7-11	12-6		K, Batters	15 (1x	7-02 vSOM)	15	(2x 6-11 v	ERI)		16 (3x 6	6-28	vSON	1)	13 (3x	6-23	vALT)	2	9 (1x 6	-28 vS0)MC	28 (1x 5-2	4 vA	KR)
BOWIE	<5 Walks	17-34	10-19	7-15	F	ewest K, Batters	3 (1x	5-20 vALT)	3 (2	2x 5-25 vA	(KR)		3 (2x 6	6-14	vRIC)		4 (1x 6	6-21 ∖	ALT)	1	10 (2x 6	-14 vR	IC)	9 (2x 6-2	1 vAl	LT)
Š.	≥5 Walks	16-9	6-7	10-2		BB, Batters	7 (6x	7-03 vSOM)	10 ((1x 4-19 v	ALT)		10 (1x	6-13	vRIC)	9 (2x 6	5-23 v	ALT)	1	16 (1x 6	i-13 vR	IC)	16	(1x 4-1	19 vA	LT)
B	W/o a SB	12-27	5-17	7-10	F	ewest BB, Batters	0 (2x	6-16 vRIC)		1x 6-21 v/			0 (1x 6	6-15	vRIC)		0 (1x 6	6-21 ∖	ALT)		1 (1x 6	-14 vRI	C)	2 (1x 6-2	1 vAl	LT)
	With a SB	21-16	11-9	10-7		HBP	1 (23x	7-03 vSOM)	3 (1	1x 4-06 vH	HFD)		3 (1x 6	i-03 v	VHBG)	2 (3x 6	5-10 \	/ERI)	3	3 (2x 6-	28 vSC	M)	3 (4x 6-2	5 vAl	LT)
	W/o an E	15-14	8-8	7-6		Stolen Bases	5 (1x	6-15 vRIC)	4 (1x 6-10 vl	ERI)		4 (2x 6	-29 \	/SOM)	5 (2x 6	δ-23 v	ALT)	5	5 (3x 7-	01 vSC	M)	7 (1x 6-2	3 vAl	LT)
	With an E	-		10-11		Caught Stealing	· ·	: 6-17 vRIC)		2x 6-25 v			1 (4x 7			/	2 (1x 4				2 (4x 6		- /	· ·	4x 5-09		
	<3R Scored	18-3		9-2		Errors	5 (1x	(4-27 vRIC)	4 (1x 6-22 v/	ALT)		3 (3x 6	6-18	vRIC)		2 (7x 6	5-24 v	ALT)		5 (2x 4	-29 vRI	C)	6 (1x 6-2	2 vAl	LT)
	3-9R Scored			8-14																							
	>9R Scored		0-8	0-1		EST HIT STREAKS																					
S	<10 Hits		16-12		G	PLAYER I	DATES	STATS		RUNS B	y Ini	NING															
OFFENSE	≥10 Hits			5-4	12	Heston Kjerstad 5	/11-5/25	19-49/2 HR/7 RE	31														_		_	_	
E	W/o a HR	14-9		8-6	11	Cesar Prieto 4	/7-4/20	20-45/1 HR/7 RE	31	Inning		1st	2nd		Brd	4th	5th		6th	7th	8th			10th	11th		otal
-			10-23	-	10	Cesar Prieto 5	5/2-5/12	20-40/2 HR/5 RE	31	Opp Bowie		43 41	30 36		43 34	42 44	50 39		66 54	40 35	38 39	20		4 5	3 1		372 339
DPPONENT	<10 Strikeouts				9	Coby Mayo 6	/11-6/20	13-31/4 HR/10 R	BI	Diff		-2	6		-9	2	-11		·12	-5		-3		1	-2		-33
E.	≥10 Strikeouts				7	Cesar Prieto 5	/16-5/24	9-19/1 HR/5 RB	1	Dill	_	-2	0		-5	2	-11	-	12	-0		-(<u></u>		-2		-00
õ			11-15																								
5	≥5 Walks		5-11	-						c																	
0			7-11		Long	EST SCORELESS STR	EAKS			STATIST	ICS E	BYIN	ONTH														
	With a SB		9-15		IP	PLAYER	DATES	S STATS			G	AVG	OPS	R	HR	K	BB S	SB F	Rec	Sv/O	ERA	WHIP	Κ	BB	HR :	SB	BAA
	W/a an E		6-15		14.0	Garrett Stallings	5/18-6/	4 6H, 2BB, 18	<	Overall	76	.250				689				17/23	4.38	1.37	737			86	.230
_			10-11			0		, ,		APR		.213		67	14	162			6-13	4/7	3.43	1.25		73		18	.216
NED		26-17		14-8	13.0	,	4/6-4/1	8 4H, 7BB, 17H	(MAY	26	.255				223			1-15	6/7	4.28	1.40		122		25	.229
Ž	Outhit by Opp	4-23	1-16	3-7	12.0	Tyler Burch	1/20-6/	0 8H 8BB 11	ĸ	JUN	27	.277	.834	144	37	256	113 2	28 1	5-12	7/9	4.79	1.41	276	125	39	38	.231

2	Outhit by Opp	4-23	1-16	3-7	12.0	Tyler Burch	4/20-6/9	8H, 8BB, 11K	JUN	27	.277	.834	144	37	256	113	28	15-12	1/9	4.79	1.41	276	125	39	38	231
BI	3R Games	2-4	1-2	1-2		,			JUL	3	.186	.615	14	3	35	14	6	1-2	0/0	5.28	1.48	33	10	6	4 .:	289
Ξ.	2R Games	5-9	1-9	4-0	11.0 C	Connor Gillispie	5/13-6/2	6H, 4BB, 12K	AUG/22	27	.265	.790	178	32	267	110	12	17-10	9/14	4.16	1.27	251	105	32	22 .:	226
COM	1R Games	14-12			9.0 Ju	stin Armbruester	5/10-5/16	4H. 1BB. 6K	SEP/22	16	.218	.692	76	18	171	72	5	6-10	3/6	4.48	1.27	155	45	21	12 .:	242
Сом	IEBACK WINS	in Last	Two	Inning	5	<u>s</u>	нитоитѕ							S	INGLE	e-Ga	ME F	Ніднз	- Ind	IVIDUA	ALS					
	ieback Wins E OPP DOW			Inning	s HOW		ATE OPP W	/L FINAL	PITCHER	S (WF	^{>} BOLD)		S	INGLE	E-GA	ME F		- Indi	IVIDUA Playe			D	ate	Орг	р
DAT	E OPP DOW	n fina	L		HOW	D			PITCHER:	- (-	/		S	Hits			t			er			ate i/8	Opp ER	
DAT 6/2	E OPP DOW	N FINA 8 3-2	L	Kjers	HOW ad GT HF	tin 8th	ATE OPP W 4/6 HFD W	/1 8-0	Armbruest	ter, M	lcDermo	ott		S			Sta	t x)	(Playe	er Prieto		6			l I
DAT	E OPP DOW	N FINA 8 3-2	L	Kjers	HOW ad GT HF	2 in 8th n, 2R in 10th	ATE OPP W	/1 8-0 /2 1-0 (7)	-	ter , M Givens	lcDermo s, Elliott	ott		S	Hits		Sta 4 (2)	t x) x)) Ji	Playe Cesar P	er Prieto iodes	0	6 6/	/8	ER	t T

DATE OPP DOWN FINAL	HOW	DATE OPP W/L FINAL	PITCHERS (V	NP BOLD)			Stat	Player	Date	Орр
6/2 HBG 2-1/M8 3-2	Kjerstad GT HR in 8th	4/6 HFD W/1 8-0	Armbruester, McDermott			Hits	4 (2x)	Cesar Prieto	6/8	ERI
	,	4/29 RIC W/2 1-0 (7)	Povich, Givens, Elliott			2B	2 (11x)	John Rhodes	6/22	ALT
6/8 ERI 8-4/T8 10-8	Rhodes GT HR in 9th, 2R in 10th				3B	1 (14x)	Anthony Servideo	6/15	RIC	
6/23 ALT 6-3/T8 7-6	Down 5-0, 3R 8th, 1st Lead in 10th	5/14 HBG L/1 8-0	Rutledge		HR	2 (3x)	Tim Susnara	7/4	RIC	
7/3 SOM 3-0/M8 5-4	5 UER in 8th on E6, HBP, 1B, WP, PB	5/19 ALT W/3 4-0	McDermott, Ho	IS	BB	4 (1x)	Anthony Servideo	5/18	ALT	
		5/24 AKR W/4 9-0	Stallings, \		K	4 (5x)	Jud Fabian	6/28	SOM	
		6/14 RIC L/2 2-0 (7)	5			SB	2 (3x)	Billy Cook	7/2	SOM
		()	Teng, Cruz			R	3 (8x)	TT Bowens	6/24	ALT
		6/21 ALT L/3 1-0 (7)	Dombkowski, Cruz, Garcia			RBI	5 (2x)	Zach Watson	6/24	ALT
BLOWN GAMES IN LAST TWO INNINGS		WALK-OFF PLAYS			TB	9 (2x)	Joseph Rosa	6/8	ERI	
DEGMIN GAMES IN EAST TW	U INNINGS	WALK-OFF FLATS								
DATE OPP LED FINAL	HOW	DATE OPP W/L FINAL	Batter/Run	Pitcher	Play		Stat	Player	Date	Орр
DATE OPP LED FINAL	HOW	DATE OPP W/L FINAL			Play 1B	IP	7.0 (2x)	Player Cade Povich	6/15	RIC
DATE OPP LED FINAL 4/8 HFD 5-3/M8 6-5/10	HOW 2 UER in 8th, Walk-Off Loss in 10	DATE OPP W/L FINAL 4/8 HFD L/1 6-5/10	Palma/Goodman	Elliott	1B	IP BB		,		
DATE OPP LED FINAL	HOW	DATE OPP W/L FINAL				BB K	7.0 (2x) 6 (2x) 13 (1x)	Cade Povich Xavier Moore Cade Povich	6/15	RIC ALT RIC
DATE OPP LED FINAL 4/8 HFD 5-3/M8 6-5/10	HOW 2 UER in 8th, Walk-Off Loss in 10	DATE OPP W/L FINAL 4/8 HFD L/1 6-5/10	Palma/Goodman	Elliott	1B	BB	7.0 (2x) 6 (2x)	Cade Povich Xavier Moore	6/15 6/23 6/15 7/4	RIC ALT RIC RIC
DATE OPP LED FINAL 4/8 HFD 5-3/M8 6-5/10	HOW 2 UER in 8th, Walk-Off Loss in 10	DATE OPP W/L FINAL 4/8 HFD L/1 6-5/10 4/23 ALT L/2 5-4 5/13 HBG L/3 3-2	Palma/Goodman Sanchez/Macias Antuna/Cluff	Elliott Strowd Charles	1B SF8 E5	BB K HR Pitches	7.0 (2x) 6 (2x) 13 (1x) 3 (5x) 94 (1x)	Cade Povich Xavier Moore Cade Povich Connor Gillispie Chayce McDermott	6/15 6/23 6/15 7/4 6/6	RIC ALT RIC RIC ERI
DATE OPP LED FINAL 4/8 HFD 5-3/M8 6-5/10	HOW 2 UER in 8th, Walk-Off Loss in 10	DATE OPP W/L FINAL 4/8 HFD L/1 6-5/10 4/23 ALT L/2 5-4 5/13 HBG L/3 3-2 5/16 ALT W/1 4-3	Palma/Goodman Sanchez/Macias Antuna/Cluff Rhodes/Prieto	Elliott Strowd Charles Minaya	1B SF8 E5 WP	BB K HR	7.0 (2x) 6 (2x) 13 (1x) 3 (5x)	Cade Povich Xavier Moore Cade Povich Connor Gillispie	6/15 6/23 6/15 7/4	RIC ALT RIC RIC
DATE OPP LED FINAL 4/8 HFD 5-3/M8 6-5/10	HOW 2 UER in 8th, Walk-Off Loss in 10	DATE OPP W/L FINAL 4/8 HFD L/1 6-5/10 4/23 ALT L/2 5-4 5/13 HBG L/3 3-2 5/16 ALT W/1 4-3 6/2 HBG W/2 3-2	Palma/Goodman Sanchez/Macias Antuna/Cluff Rhodes/Prieto Romero/Cook	Elliott Strowd Charles Minaya Sinclair	1B SF8 E5 WP 1B	BB K HR Pitches	7.0 (2x) 6 (2x) 13 (1x) 3 (5x) 94 (1x) 64 (1x)	Cade Povich Xavier Moore Cade Povich Connor Gillispie Chayce McDermott Cade Povich	6/15 6/23 6/15 7/4 6/6	RIC ALT RIC RIC ERI
DATE OPP LED FINAL 4/8 HFD 5-3/M8 6-5/10	HOW 2 UER in 8th, Walk-Off Loss in 10	DATE OPP W/L FINAL 4/8 HFD L/1 6-5/10 4/23 ALT L/2 5-4 5/13 HBG L/3 3-2 5/16 ALT W/1 4-3	Palma/Goodman Sanchez/Macias Antuna/Cluff Rhodes/Prieto	Elliott Strowd Charles Minaya	1B SF8 E5 WP	BB K HR Pitches	7.0 (2x) 6 (2x) 13 (1x) 3 (5x) 94 (1x) 64 (1x) Stat	Cade Povich Xavier Moore Cade Povich Connor Gillispie Chayce McDermott Cade Povich	6/15 6/23 6/15 7/4 6/6	RIC ALT RIC RIC ERI

THE LAST TIME IT HAPPENED

Baysox Complete Game (9 innings)	Michael Baumann vs. RIC, 8/14/19	Opponent's Three Home Run Game	Tyler Hardman, SOM, 7/1/23
Opponent's Complete Game (9 innings)	Sean Brady (ALT), 8/23/19	Baysox Back-to-Back Home Runs	Anthony Servideo (Solo) and Ramon Rodiguez vs. SOM 6/29/23
Baysox CG Shutout	Michael Baumann vs. RIC, 8/14/19	Opponent's Back-to-Back Home Runs	Marco Luciano (Solo) and Shane Matheny, RIC, 7/4/23
Opponent's CG Shutout	Chance Kirby (ERI), 5/27/22 (5 Innings)	Baysox Back-to-Back-to-Back Home Runs	Hudson Haskin (GS), Shayne Fontana, and Dylan Harris vs. AKR, 4/19/22
Both teams score 10+, Game	6/4/23 vs HBG (L, 14-10)	Baysox Walk-Off Home Run	Coby Mayo vs. RIC, 6/16/23
Baysox No-Hitter	Michael Baumann vs. Harrisburg, 7/16/19	Opponent's Walk-Off Home Run	Logan O'Hoppe @ REA, 5/15/22
Opponent's No-Hitter	Jimmy Journell (New Haven), 9/2/01 - G1	Baysox Leadoff Home Run	Joseph Rosa @ ERI, 6/8/23
Baysox No-Hitter, Combined	Chayce McDermott, Nolan Hoffman, Easton Lucas vs. ALT 5/19/23	Opponent's Leadoff Home Run	Liover Peguero, ALT, 6/21/23
Opponent's No-Hitter, Combined	L. Severino, S. Semple, R. Marinaccio @ SOM, 8/8/21	Baysox Pinch Hit Home Run	Malquin Canelo @ RIC, 7/30/21
Baysox CG One-Hitter	Connor Gillispie @ ALT, 6/20/23 G1	Opponent's Pinch Hit Home Run	Kevin Mahar (REA), 6/24/10
Opponent's CG One-Hitter	Mitch Keller (ALT), 9/7/17	Baysox Five-Hit Game	Cedric Mullins @ HBG, 9/7/19 (WDCS Game 4)
Baysox CG Two-Hitter	Terry Doyle @ AKR, 7/3/15	Opponent's Five-Hit Game	Joey Terdoslavich (BNG), 7/25/18
Opponent's CG Two-Hitter	Chance Kirby (ERI), 5/27/22 (5 Innings)	Baysox Triple Play	vs. HBG, 6/29/00 (7th)
Baysox Hit for the Cycle	Cedric Mullins @ HBG, 9/7/19 (WDCS Game 4)	Opponent's Triple Play	AKR, 7/3/09 (4th)
Opponent's Hit for the Cycle	Josh Satin (BNG), 6/24/11	Six-Game Sweep, Home	vs. REA, 5/11 - 5/16/21
Baysox Two Home Run Game	Tim Susnara @ RIC, 7/5/23	Six-Game Sweep, Road	@ HBG 8/2 - 8/7/22
Opponent's Two Home Run Game	Tyler Hardman, SOM, 6/28/23	Opponent Six-Game Sweep, Home	None
Baysox Three Home Run Game	Hudson Haskin vs. RIC 4/10/22	Opponent Six-Game Sweep, Road	None

TEAM INFORMATION

Date First Half Transactions 4/14 Add RHP Kyle Bradish (Major League Rehab Assignment) 4/16 Randve Connor Pavolony (Injured List) 4/16 Randve Connor Pavolony (Injured List) 4/18 Add NR Noelberth Romero from High-Abberden 4/18 Renove OF Shayne Fontana to Triple-A Nortok 4/19 Renove RHP Kyle Bradish (Rehab Returned to Baltimore Orioles) 4/24 Renove INF Glibert Lars to Triple-A Nortok	# 74 75 76	Date 6/28 6/28	Add INF Greg Cullen from Triple-A Norfolk	
4/16 Add C Randy Florentino from Single-A Delmarva 4/16 Remove C Connor Pavolony (Injured List) 4/18 Add INF Noelberth Romero from High-A Aberdeen 4/18 Remove OF Shayne Fontana to Triple-A Norfolk 4/19 Remove RHP Kyle Bradicki (Rehab Returned to Baltimore Orioles)	75 76	6/28		
4/16 Remove C Connor Pavolony (Injuřed List) 4/18 Add INF Noelberth Romer form High-Aberden 4/18 Remove OF Shayne Fontana to Triple-A Norfolk 4/19 Remove AITH Pkyle Bradink (Rehab Returned to Baltimore Orioles)	76		Remove OF Shayne Fontana (Triple-A Norfolk)	
4/18 Add INF Noelberth Romero from High-A Aberdeen 4/18 Remove OF Shayne Fontana to Triple-A Norfolk 4/19 Remove RHP Kyle Bradish (Rehab Returned to Ballimore Orioles)		6/29	Add C Ramon Rodriguez from Triple-A Norfolk	
4/18 Remove OF Shayne Fontana to Triple-A Norfolk 4/19 Remove RHP Kyle Bradish (Rehab Returned to Baltimore Orioles)	77	6/29	Remove C Randy Florentino (Single-A Delmarva)	
4/19 Remove RHP Kyle Bradish (Rehab Returned to Baltimore Orioles)	78	6/30	Remove RHP Houston Roth (Injured List)	
A/24 Bemaria INE Cilibert Lara ta Triala A Narfalk	78 79	6/30	Remove C Ramon Rodriguez (Baltimore Taxi Squad)	
	80	6/30	Add C Michael Mantecon from Single-A Delmarva	
4/24 Add INF Anthony Servideo from Single-A Delmarva	81	7/1	Add RHP Nick Richmond from Injured List	
4/25 Remove LHP Antonio Velez (Development List)	80 81 82	7/1	Add C James McCann on a Major League Rehab Assignment	
4/25 Add RHP Wandisson Charles from the Development List	83	7/3	Add C Ramon Rodriguez (Returned from Baltimore Taxi Squad)	
4/27 Add RHP Mychal Givens (Major League Rehab Assignment)	84	7/3	Remove C Ramon Rodriguez (Triple-A Norfolk)	
4/27 Add RHP Dillon Tate (Major League Rehab Assignment)	83 84 85	7/4	Add INF Collin Burns from Injured List	
5/4 Add INF Gilbert Lara from Triple-A Norfolk	86	7/4	Remove INE Collin Burns (High-A Aherdeen)	
5/4 Remove OF John Rhodes (Injured List)	87	7/4	Remove INF Collin Burns (High-A Aberdeen) Remove C James McCann (Rehab Returned to Baltimore)	
5/9 Remove INF Noelberth Romero to Single-A Delmarva				
5/9 Add INF Erison Placencia from High-A Aberdeen				
5/10 Add INF Noelberth Romero from Single-A Delmarva				
5/10 Remove INF Gilbert Lara to Triple-A Norfolk				
5/10 Remove RHP Dillon Tate Rehab transferred to Triple-A Norfolk				
5/11 Add C Mark Kolozsvary from Triple-A Norfolk				
5/11 Remove C Ramon Rodriguez (Injured List)				
5/13 Remove INF Erison Placencia (Triple-A Norfolk)				
5/13 Add OF John Rhodes from the Injured List				
5/16 Remove RHP Mychal Givens (Rehab transferred to Triple-A Norfolk)				
5/16 Remove INF Jacob Teter (High-AAberdeen)				
5/16 Add INF TT Bowens from the Injured List				
5/18 Add C Tim Susnara (Signed MiLB FA Contract)				
5/18 Remove C Mark Kolozsvary (Triple-A Norfolk)				
5/19 Remove RHP Jensen Elliott (Injured List)				
5/19 Add LHP Antonio Velez from the Development List				
5/20 Remove OF Zach Watson (Injured List)				
5/23 Add OF Isaac Bellony from Triple-A Norfolk				
5/26 Remove INF Anthoný Servideo (Temporary Inactive List)				
5/26 Add INF Erinson Placencia from High-A Aberdeen				
5/30 Add RHP Nick Richmond from High-A Aberdeen				
5/30 Add OF Hudson Haskin from Triple-A Norfolk				
5/30 Add INF Anthony Servideo (Reinstated from Temporary Inactive)				
5/30 Remove INF Erinson Placencia (Single-A Delmarva)				
5/30 Remove OF Isaac Bellony (Single-A Delmarva)				
5/30 Remove LHP Antonio Velez (High-A Aberdeen)				
6/2 Remove RHP Nick Richmond (Injured List)				
6/6 Add C Maverick Handley from Triple-A Norfolk				
6/6 Add INF Joseph Rosa from Triple-A Norfolk				
6/6 Add OF Shayne Fontana from Triple-A Norfolk				
6/6 Add RHP Offeidy Gomez from High-A Aberdeen				
6/6 Add OF Zach Watson from Injured List				
6/6 Add RHP Jensen Elliott from Injured List				
6/6 Remove OF Heston Kjerstad (Ťriple-A Norfolk)				
6/6 Remove LHP Easton Lucas (Triple-A Norfolk)				
6/6 Remove OF Hudson Haskin (Triple-A Norfolk)				
6/6 Remove RHP Nolan Hoffman (High-A Aberdeen)				
6/6 Remove INF_Noelberth Romero (Single-A Delmarva)				
6/10 Remove RHP Connor Gillispie (High-A Aberdeen)				
6/10 Add RHP Nolan Hoffman from High-A Aberdeen				
6/13 Add RHP Connor Gillispie from High-A Aberdeen				
6/13 Add C Ramon Rodriguez from Injured List				
6/13 Remove C Maverick Handley (Triple-A Norfolk)				
6/13 Remove C Randy Florentino (Single-A Delmarva)				
6/14 Add RHP Mycahl Givens (Major League Rehab Assignment)				
6/16 Remove RHP Mychal Givens (Rehab transferred to Triple-A Norfolk)				
6/17 Remove RHP Jensen Elliott (Injured List)				
6/20 Add RHP Keagan Gillies from High-A Aberdeen (#24)				
6/20 Add RHP Alex Pham from High-A Aberdeen (#45)				
6/20 Add RHP Jean Pinto from High-A Aberdeen (#49)				
6/20 Add OF Jud Fabian from High-A Aberdeen (#12)				
6/20 Add C Randy Florentino Single-A Delmarva				
6/20 Remove RHP Justin Armbruester (Triple-A Norfolk)				
6/20 Remove RHP Wandisson Charles (Triple-A Norfolk)				
6/20 Remvoe INF Cesar Prieto (Triple-A Norfolk)				
6/20 Remove C Ramon Rodriguez (Triple-A Norfolk)				
6/20 Remove OF Toby Welk (Reinstated from the Injured List and Released from Contract)				
6/24 Remove RHP Garrett Stallings (Triple-A Norfolk)				
6/24 Add RHP Ignacio Feliz from High-A Aberdeen	1			
d Winners		CTIONS		

Award	WINNERS

PLAYER	AWARD	DATE	STATS	DATE	PERSONNEL	UMPIRE	REASON
Cade Povich	EL Pitcher OTW	4/24	5.0 IP / 1 H / 0 R / 2 BB / 10 K	4/21	Zach Watson	Willie Traynor	Arguing Called Strike Three
Heston Kjerstad	BAL MiLB Player OTM	April	.284/.392/.612	4/21	Zacii Watson	willie Haynor	Arguing Called Strike Three
Cade Povich	EL Pitcher OTW	5/8	5.0 IP / 3 H / 0 R / 1 BB / 10 K	4/21	Kyle Moore	Willie Traynor	Arguing Watson Ejection
Carlos Tavera	EL Pitcher OTW	5/22	5.0 IP / 0 H / 0 R / 2 BB / 5 K	4/23	Kyle Moore	Willie Traynor	Arguing Out Call at First Base
Cade Povich	EL Pitcher OTW	6/12	7.0 IP / 1 H / 0 R / 0 BB / 13 K	5/7	Coby Mayo	Justin Juska	Arguing Balls and Strikes
Coby Mayo	EL Player OTW	6/12	10-24 / 3 HR / 8 RBI	0/1	obby Mayo	ouotin ouoria	Augunig Baile and Ounce
Coby Mayo	EL Player OTW	6/19	12-26 / 3 HR / 5 RBI				

COACHING STAFF

Manager -	Kyle	Moore
-----------	------	-------

2023 will be Kyle Moore's second sea-son as the manager of the Baysox, and his 14th within the Orioles' organization. After leading Bowie to a division-best 41-28 through the back half of last season, More aretinue to directly consistent Moore continues to display consistency at the helm of recent successful teams throughout the Orioles system. Moore led Class-A Delmarva to a minor leaguebest 90 wins as manager in 2019. The Shorebirds were named MiLB.com's Team of the Year and Moore won South Atlantic Manager of the Year honors. Moore's career managerial record sits at 254-216 (.540) entering the 2023 season. Prior to his managerial career, Moore also spent three seasons as a player/coach in the Orioles system (2013 Frederick Keys, 2014 Bowie Baysox, 2015 Delmarva Shorebirds). He then took a position as the Shorebirds hitting took a position as the Shorebirds hitting coach in 2016, before joining the Keys in the same role in 2017. Moore played col-legiately at Alabama, before signing with Baltimore as an undrafted free agent in 2010. He currently resides in Sarasota alongside his wife Whitney, and his two daughters, Madilyn and Cameron.

Hitting Coach - Sherman Johnson

Sherman Johnson makes his coaching debut, as he joins the Baysox staff as the hitting coach in 2023. Johnson had a brief stint in the major leagues with the Los Angeles Angels back in 2018 and spent parts of nine minor league coache grade back and a back and Minnesota Twins organizations. Johnson's playing career most recently landed him in independent ball this past season with the Kane County Cougars. Johnson also played two seasons collegiately at Florida State. Pitching Coach - Forrest Herrmann

Forrest Hermann joins the Bowie Baysox coaching staff in his second season with the Orioles organization. He served as the pitching coach of the Aberdeen Iron-Birds during the 2022 season, helping Aberdeen clinch a first-half division tile and merke if all the werk the agent three of and make it all the way to game three of the South Atlantic League Championship Series. Hermann guided one of the best staffs in the SAL last season, which led staffs in the SAL last season, which led the league in strikeouts. Prior to joining the Orioles organization, Hermann spent Iwo seasons as a pitching coach within the Cincinnati Reds organization. Hermann also served as a pitching strat-egist in 2019 for the Seattle Mariners organization at their facility in Peoria. Hermann also worked with current Herrmann also worked with current Orioles' left-hander John Means at P3 Premier Pitching Performance center in Missouri. He pitched for three seasons at the University of Evansville prior to his coaching career.

Fundamentals Coach - Tim DeJohn

Tim DeJohn returns to the Baysox in 2023 for a second season as Funda-mentals coach. However, DeJohn also received a promotion this season and will also serve as the Minor League Infield Coordinator at all levels. DeJohn has been a part of the Orioles' staff since November 2019. Prior to joining the organization, DeJohn had an extensive background in the college ranks. He background in the College ranks. He served as an assistant coach at the University of Memphis between 2017 and 2019 and was an assistant at the University of Hartford the two seasons prior. DeJohn played at Western Con-necticut State from 2003-2008.

Development Coach - Ryan Goll

Ryan Goll, much like pitching coach Forrest Herrmann, is making a jump from High-Ain 2023. Goll serves as the Baysox development coach for his first season in Bowie, after filling the same role for therefore list season. Coll role for Aberdeen last season. Goll has also been promoted to Offseason Camp Coordinator entering 2023. Goll first served as a Player Development Intern for the Orioles organization in Intern for the Orioles organization in 2020, before joining the minor league staff full-time in 2021. Goll attended the University of Minnesota, where he began as a bullpen catcher and Head Student Manager from 2015-2018, before moving on to be a Student Undergraduate Assis-tant Coach in September of 2018.

GAME-BY-GAME

	T	0	F 11	14/5	15	014		TOO		241	500 5			la .							
Date		Opp	Final	WP	LP	SV			Att s					-			Final	WP	LP	SV	Rec TOG Att Stk .500 Plc GB Note
4/6 4/7	7:10 7:10	@HFD @HFD	W/8-0	Armbruester Lucas	Williams Quezada	McDermott Hoffman	1-0 2-0		5625 4413						6:35	SOM	L/3-2	Barclay	Povich	Mauricio	31-39 2:57 2016 -2 -8 T4 1.0
4/8	1:10	@HFD	L/6-5	Kitchen	Elliott	rioiman	2-0		5706					6/30	6:35 7:05	SOM SOM	L/11-3 W/7-6	Fitts McDermott	Van Loon Sauer	Gomez	31-40 2:58 2683 -3 -9 T5 2.0 32-40 2:46 1498 +1 -8 T4 2.0
4/11	6:35	AKR	L/7-4	Daniels	Velez	Smith	2-2		3504					7/1	6:35	SOM	L/9-5	Watson	Feliz	Gomez	32-41 2:51 3314 -1 -9 T4 2.0
4/12	6:35	AKR	W/2-1	McDermott	Leftwich	Hoffman	3-2	2:04	1144	+1	+1	2 1.	0	7/2	6:35	SOM	L/6-4	Castano	Burch		32-42 3:01 3643 -2 -10 T5 3.0 11
4/13	6:35	AKR	L/3-2	Williams	Armbruester	Sharpe	3-3	2:36	1322	-1	0 1	Γ2 1.	0	7/3	6:05	SOM	W/5-4	Strowd	Santos		33-42 2:45 5470 +1 -9 T4 3.0
4/14	7:05	AKR	L/7-5	Hanner	Bradish	Smith	3-4	2:36	3885	-2	-1 1	Γ4 1.	0	7/4	6:35	@RIC	L/11-5	Gates	Gillispie		33-43 2:42 9810 -1 -10 T5 4.0
4/15	6:35	AKR	W/6-2	Povich	Stanley		4-4		4271					7/5	6:35	@RIC					
4/16	1:05	AKR	L/4-2	Hanner	Hoffman	Smith	4-5		3198					7/6	6:35	@RIC					
4/18	6:00	@ALT @ALT	L/6-1 W/9-3	Nicolas Gillispie	McDermott Meis		4-6 5-6		2474 2637					7/7	6:35	@RIC					
4/19	6:00	@ALT	L/2-1	MacGregor	Loeprich	Toribio	5-0		3183					7/8	6:05	@RIC					
4/21	6:00	@ALT	L/8-1	Junker	Povich	TOTIBIO	5-8		4091					7/9	1:35	@RIC					
4/22		@ALT											PPE	7/14	7:05	AKR					
4/23	1:00	@ALT	L/5-4	Thomas	Strowd		5-9	2:21	3432	-3	-4	63.	5 ^		6:35	AKR					
4/25	11:05a	RIC	L/4-2	Sanchez	Burch	Burgos	5-10	2:20	3573	-4	-5	6 4.	5	7/16		AKR					
4/26	6:35	RIC	L/9-3	Frisbee	Gillispie		5-11	2:54	1309	-5	-6	6 5.	5		6:35	HBG					
4/27	6:35	RIC	L/7-2	Rodriguez	Tate		5-12	2:28	1574	-6	-7	6 6.		7/00	6:35 6:35	HBG HBG					
4/28	7:05	RIC			-								PPC	1	7:05	HBG					
4/29	5:35	RIC	W/1-0	Povich	Teng	Elliott			0					7/22		HBG					
4/29 4/30	5:40 1:05	RIC RIC	L/6-4	Sanchez	Stallings	Miller	0-13	2.00	9172	-1	-1	J 0.			1:05						
	11:05a	ERI	L/6-2	Hurter	McDermott		6-14	2:21	5840	-2	-8	67.			12:05						
5/3	6:35	ERI	L/12-7	Lescher	Tavera		6-15		1177			6 7.			7:05	@SOM					
5/4	6:35	ERI	W/12-4	Gillispie	Higginbotham		7-15	2:30	1306	+1	-8	66.	5	7/27	7:05	@SOM					
5/5	7:05	ERI	L/7-4	Gipson-Long	Povich	De Jesus	7-16	2:42	5089	-1	-9	67.	5	7/28	7:05	@SOM					
5/6	6:35	ERI	L/10-4	Flores	Stallings				9469					7/29	7:05	@SOM					
5/7	1:05	ERI	W/7-6	McDermott	Hurter	Charles			2884					7/30	5:05	@SOM					
5/9	6:30	@HBG	L/5-1	Rutledge	Roth	Willingham			1875					8/1	6:35	POR					
5/10	6:05	@HBG @HBG	L/3-2	Parker Povich	Givens Troop	Ribalta Gillispie			3858 6291					8/2	12:05						
5/12		@HBG		Schaller	Van Loon	Willingham			6846					8/3	6:35	POR					
5/13	6:00	@HBG		Cate	Charles				4965					8/4	7:05	POR					
5/14	1:00	@HBG	L/8-0	Rutledge	Tavera	Pena	9-22	2:26	3256	-3	-13	67.	5	8/5	6:35	POR					
5/16	6:35	ALT	W/4-3	Charles	Minaya		10-22	2:28	1390	+1	-12	67.	0!	8/6 8/8	1:05 6:35	POR @RIC					
5/17	6:35	ALT	L/11-2	Sullivan	Povich		10-23	2:31	1254	-1	-13	6 8.	0	8/9	6:35	@RIC					
5/18	6:35		L/13-11	Shortridge	Van Loon	Garcia			1802						6:35	@RIC					
	7:05	ALT	W/4-0	McDermott	Nicolas				7883						6:35	@RIC					
5/20	6:35	ALT ALT	L/6-4 W/5-2	Meis	Roth	Charles			8094 3137					8/12	6:05	@RIC					
5/21	1:05	@AKR		Armbruester Povich	Jones Leftwich	Charles Gillispie			7997					8/13	1:35	@RIC					
5/24	6:35	@AKR	W/9-0	Stallings	Nikhazy	Van Loon			2065					8/15	6:35	ALT					
5/25		@AKR		Stanley	McDermott	Labaut			2202					8/16	6:35	ALT					
5/26	7:05	@AKR	W/3-2	Tavera	Arias	Roth	15-26	2:34	4137	+1	-11	67.	0	8/17	6:35	ALT					
5/27	7:05	@AKR	W/3-1	Armbruester	Burns		16-26	2:31	5433	+2	-10	67.	0	8/18	7:05	ALT					
5/28	6:35	@AKR	L/5-4	Leftwich	Povich	Smith			4588					8/19		ALT					
5/30	6:35	HBG	W/3-2	Stallings	Cuevas	_			1462						1:05	ALT					
5/31 6/1	6:35	HBG	L/3-1	Hernandez	McDermott Tayera	Peguero			1657 2446						6:05	@ERI					
6/1 6/2	6:35 7:05	HBG HBG	L/6-5 W/3-2	Rutledge Strowd	Tavera Sinclair	Peguero			2446 3184						6:05 6:05	@ERI @ERI					
6/3	6:35	HBG	L/13-4	Troop	Povich	Javier			7143						6:05	@ERI @ERI					
6/4	1:05		L/14-10	Alston	Van Loon				4288						6:05	@ERI					
6/6	6:05	@ERI	W/9-4	McDermott	Hurter				1532						1:35	@ERI					
6/7	6:05	@ERI	W/8-7	Roth	Montero	Gomez	20-31	3:01	2114	+2	-11	6 8.	0		6:35	@AKR					
6/8	6:05	@ERI	W/10-8	Charles	Chentouf		21-31	3:09	3157	+3	-10	6 7.	0 10		6:35	@AKR					
6/9	6:35	-	W/7-5	Strowd	Gipson-Long	Gomez			2450					8/31	6:35	@AKR					
6/10	6:05	@ERI	W/6-2	Stallings	Flores				3754					9/1	7:05	@AKR					
6/11 6/13		@ERI	L/5-2	Petit	McDermott Zwack	Magno			2012 1479					9/2	7:05	@AKR					
6/13 6/14	6:35 5:35	RIC RIC	W/7-5 L/5-1	Roth Jensen	Zwack Givens	Charles			0			66.		9/3	6:05	@AKR					
6/14	5:40	RIC	L/2-0	Teng	Armbruester	Cruz			1504					9/5	6:35	NH					
	6:35	RIC	W/6-2	Povich	Murphy				1963					9/6	6:35	NH					
6/16		RIC	W/3-2	Van Loon	Rivera				3306					9/7		NH					
6/17	6:35	RIC	W/4-3	Strowd	Cruz		27-34	3:09	6371	+3	-7	5 5.	5 10!	9/8	7:05	NH					
6/18	1:05	RIC	L/10-6	Zwack	Tavera		27-35	3:04	5214	-1	-8	66.	5			NH					
6/20		@ALT	W/4-1	Loeprich	Shortridge	Gomez			4308						1:05	NH					
6/21		@ALT		Meis	Povich	Samaniego			0						6:30	@HBG					
6/21		@ALT	L/1-0	Cruz	Gillispie	Garcia			4113						6:30 6:30	@HBG @HBG					
6/22 6/23		@ALT		Van Loon	Sullivan	Strowd			5040 4171						7:00	@HBG @HBG					
6/23		@ALT @ALT		Loeprich Tavera	Thomas Case	Roth			4171 4349						1:00						
		@ALT		Junker	Pinto				6260							@HBG					
					D - Postpone												^ _ \//	alk-Off Loss			
n = 10		. iayou (Jai		Sout		- Lan	1.1.1	* raik	S11 ¥¥111	1 - 144	a.n. Oli 2088			