
A

(O)



BOWIE BAYSOX (8-19) VS. HARRISBURG SENATORS (13-15) LHP CADE POVICH (2-2, 4.15 ERA) VS. LHP ALEX TROOP (2-1, 3.33 ERA)

MAY 11, 2023 • 11:00 A.M. • FNB FIELD • HARRISBURG, PA GAME #28 • ROAD GAME #11 • WNAV 1430AM • BAYSOX.COM/LISTEN • BALLY LIVE • MILB.TV

STANDINGS

QUICK COMP.

Sout	THWEST					SPLITS	
Rk	Tm	W-L	GB	Stk	%		W-L
1	RIC	16-12	-	L2	.571	Home	5-12
2	AKR	14-14	2.0	W3	.500	Road	3-7
3	ERI	14-15	2.5	W2	.483	Vs. LH SP	1-5
4	ALT	13-14	2.5	L3	.481	Vs. RH SP	7-14
5	HBG	13-15	3.0	W2	.464	L10	3-7
6	BOW	8-19	7.5	L2	.296	Extras	0-2
Nor	THEAST					One Run	3-5
DL	Tee	14/1		041	0/	vs. W Rec	5-9
Rk	Tm	W-L	GB	Stk	%	Day	2-5
1		20-9	-	W1	.690	Night	6-14
2	SOM	18-10	1.5	L1	.643	. ugu	• • •
3	HFD	14-14	5.5	L2	.500		
4	NH	14-14	5.5	L1	.500		
5	BNG	13-15	6.5	W2	.464		
6	REA	11-17	8.5	W1	.393		

UPCOMING SCHEDULE AND PROBABLE STARTERS

LAS	T GAMF	
5/14	@ HBG 1:00 PM	RHP Houston Roth (0-1, 4.82 ERA) vs. RHP Jackson Rutledge (3-1, 3.21 ERA)
5/13	@ HBG 6:00 PM	RHP Chayce McDermott (2-2, 2.84 ERA) vs. TBD
5/12	@ HBG 7:00 PM	RHP Garrett Stallings (0-2, 7.23 ERA) vs. RHP Michael Cuevas (1-0, 5.75 ERA)

The Baysox dropped their second consecutive game to the Harrisburg Senators by a 3-2 final on Wednesday night. Right-hander Justin Armbruester put in another effective start for Bowie. Despite surrendering a solo home run to Blake Rutherford in the bottom of the first to give the Senators a 1-0 lead, Armbruester allowed no further damage, and struck out a season-high 7 batters through his five frames. Bowie would tie the game in the top of the second off a Jacob Teter RBI double, before Harrisburg struck for a pair in the top of the sixth off rehabbing right-hander Mychal Givens. JT Arruda walked to lead off the frame, before he stole second and Rutherford singled him home. Rutherford would eventually be plated on a sacrifice fly by Leonel Valera to make it 3-1 Senators. The Baysox got a run back in the seventh, when Billy Cook led off the frame with a double before scoring on a single from Erison Placencia in his Double-A debut, but the Baysox would get no closer, stranding the tying run in the eighth and ninth inning in the defeat.

TODAY'S OPPONENT

The Harrisburg Senators enter tonight at a record of 13-15. The Double-A affiliate of the Washington Nationals, the Senators currently occupy 5th place in the Southwest division, but are just three games behind first place Richmond. Harrisburg has a .210 team average and has hit the fewest home runs (17) of any team in the Eastern League, but has also allowed the second-fewest (16) to go along with a 4.00 staff ERA. The Senators' roster is highlighted by the No. 2 Nationals prospect and No. 30 overall prospect, per MLB Pipeline, Robert Hassell III, who recently returned from the injured list. He is one of five Top 30 Nationals prospects on the Harrisburg roster, including right-handed pitchers Jackson Rutledge (No. 11 WSH) and Gerrardo Carrillo (No. 28 WSH), along with left-hander Mitchell Parker (No. 24 WSH) and catcher Drew Millas (No. 30 WSH). The Senators are led by first-year manager Delino DeShields, who has prior coaching and management experience through the various levels of the Reds' organization, in addition to be a former player for the Orioles' organization and playing for the Baysox in 1999.

TODAY'S OPPOSING STARTER

Southpaw Alex Troop is projected to get the start for the Senators this morning. Troop has spent portions of each of the last three seasons in Harrisburg, with him most notably throwing 112.1 innings for the Senators last season with a 4.81 ERA, while allowing 21 home runs. So far in 2023, Troop has only allowed nine earned runs in 24.1 innings, with only two long balls and 22 strikeouts. Troop is coming off six innings out shutout ball on Saturday in New Hampshire, where he yielded just three hits and struck out a season-high seven. Troop pitched to an 8.59 ERA (14 ER in 14.2 IP) against Bowie last season in four appearances (three starts), but did manage three shutout innings in his lone appearance against the Baysox at FNB Field. A 9th round pick of the Nationals back in 2017 out of Michigan State, Troop features a fastball, curveball, and changeup.

MOUND REBOUND?

After getting off to a strong start, walks and home runs have haunted the Baysox pitching staff in recent games. Bowie arms have allowed the most home runs in the Eastern League this season at 35, with 15 of them allowed in the past eight games. The Baysox have yielded home runs in the opening two innings of four straight contests. In addition, Bowie has become susceptible to walks in recent contests as well. The Baysox have lost four of their last five games, and in those five games, they have allowed a combined 27 walks, after having the second-lowest walk total in Double-A (84) entering that stretch.

HESTON IS BESTON

OF/1B Heston Kjerstad has shown out as one of the top bats in the Eastern League so far this season. Kjerstad launched his seventh and eighth home runs of the season last week, as he currently sits second in the Eastern League in that category. Beyond the home runs, the Orioles' No. 5 prospect has also demonstrated plenty offensive consistency - sitting fourth in the Eastern League in slugging percentage (.619) and OPS (.997) among qualifiers, while also ranking second in extra-base hits (14) and total bases (60). Kjerstad has the second-most home runs and the most extra-base hits throughout the Orioles' system, while his OPS is third best and his slugging percentage is second. Kjerstad's standout start to the season earned him Orioles Minor League Player of the Month honors for April.

HAIL CESAR

INF Cesar Prieto continues to pace the Eastern League with his 41 hits and a .380 batting average - 42 points above the next-highest average. Prieto is currently riding a eight game hitting streak, while registering multiple hits in his past five starts and 13 multi-hit contests in his first 27 games of 2023. Prieto's 11-game hitting streak last month is the second-longest in the Eastern League this season and is also the longest streak for any Orioles minor leaguer. Prieto's leads the Baltimore farm in both average and hits as well.

TANDEM TROUBLES

Bowie's abundance of starting pitching experience is leading to a statistical split based on when each pitcher enters the game. Bowie has had eight different pitchers start multiple games this season, and those pitchers sport a 3.26 ERA with 130 strikeouts in 116 innings when they start their respective games. When those same pitchers enter games as relievers, they sport a collective 6.49 ERA, with only 38 strikeouts in 43 innings.

Stats	HBG	BOW	Stat Rk Player	#
G	28	27	AVG 1 Prieto	380
AVG	.210	.232	HR 2 Kjerstad	8
OPS	.650	.681	H 1 Prieto	41
R	103	106	2B 3 Mayo	8
HR	17	22		
2B	30	42		
3B	5	3		
SO	268	220		
BB	137	96		
SB	35	21		
LOB	200	188		
ERA	3.92	4.28		
WHIP	1.39	1.33		
IP	229.1	235.1		
Κ	215	253		
BB	130	111	LEAGUE PITCHING LEAD	EDC
K/BB	1.65	2.28	LEAGUL I II CHING LEAD	LNJ
HR	16	35	Stat Rk Player	#
SV	9	5	ERA 3 Armbruester	1.86
Opp	13	8	K 2 McDermott	36

LEAGUE BATTING LEADERS

HEAD-TO-HEAD RESULTS

	TO TILA	DIRESOLIS	,	
Date	Time	Орр	Final	H2H Rec
5/9	6:30PM	@ HBG	L / 5-1	0-1
5/10	6:05PM	@ HBG	L/3-2	0-2
5/11	11:00AM	@ HBG		
5/12	7:00PM	@ HBG		
5/13	6:00PM	@ HBG		
5/14	1:00PM	@ HBG		
5/30	6:35PM	HBG		
5/31	6:35PM	HBG		
6/1	6:35PM	HBG		
6/2	7:05PM	HBG		
6/3	6:35PM	HBG		
6/4	1:05PM	HBG		
7/18	6:35PM	HBG		
7/19	6:35PM	HBG		
7/20	6:35PM	HBG		
7/21	7:05PM	HBG		
7/22	6:35PM	HBG		
7/23	1:05PM	HBG		
9/12	6:30PM	@ HBG		
9/13	6:30PM	@ HBG		
9/14	6:30PM	@ HBG		
9/15	7:00PM	@ HBG		
9/16	1:00PM	@ HBG		
9/17	1:00PM	@ HBG		

TODAY'S STARTING PITCHER

CADE POVICH

IODAI S STAKTING FITCI		
GAME LOGS	*Relief Appearance	L/L 6'3" 185 LBS 4/12/2000 TRADE - 2022 (MIN
Game Dec IP H R ER BB K HR WP Pit/Stk BF 4/8 @ HFD 3.0 4 2 2 3 3 0 0 63/39 15 4/15 v AKR W 5.0 2 0 0 2 7 0 79/50 20 4/21 @ ALT L 4.0 5 5 2 7 0 1 86/52 19	ERA Res 6.00 L 2.25 W	QUICK НІТS
4/21 Q ALT L 4.0 5 5 5 2 7 0 1 86/52 19 4/29 V RIC W 5.0 1 0 0 2 10 0 0 68/43 17 5/5 v ERI L 4.2 6 4 3 0 7 1 0 87/56 21	5.25 L 3.71 W 4.15 L	1 Named Easter League Player of the Week for 4/24 after throwin five scoreless against Richmond with 10 strikeouts.
	4.10 L	No. 13 overall prospect in the Orioles' system, per MLB Pipeline Also rated as the No. 54 overall prospect in all of baseball per ESPN's Kiley McDaniel.
C AREER STATISTICS Yr Tm G/S W-L Sv/O ERA IP H R ER K	BB HR WHIP	A Baltimore just over two weeks prior from Minnesota in the Jorge Looge deal
2021 -TOTAL- 4/3 0-0 0/0 0.90 10.0 7 2 1 19 2021 TWI 1/1 0-0 0/0 0.90 10.0 7 2 1 19 2021 TWI 1/1 0-0 0/0 0.00 2.0 1 0 3 2021 FTM 3/2 0-0 0/0 1.13 8.0 6 2 1 16	$\begin{array}{cccccccccccccccccccccccccccccccccccc$	Originally drafted by the Twins in the third round of the 2021 draft out of Nebraska
2022 TOTAL 24/23 10-10 0/0 4.50 114.0 96 65 57 148	39 14 1.18 26 9 1.23 2 0 0.50	
2022TOTAL 18/18 8-8 0/0 3.87 90.2 75 47 39 122	28 9 1.14 11 5 1.37 9 1 1.25	4 SEAM CURVEBALL SLIDER CHANGEUP
	50 15 1.17	Active Scoreless Streak Longest Scoreless Streak
Career vs. This Organization		8.0 4/21-5/5 2H, 2BB, 15K
Date Gm W-L IP H R R K 8/6/2022 ABD vs. WIL W 6.0 1 0 0 8	BB HR	Career Notes
Home Games 3/3 2-1 1.84 14.2 24 4 1 0.89 Scoring Position 263 Away Games 2/2 0.1 9.00 7.0 10 50 2.00 Bases Loaded 10.00 Day Games 1/1 0-0 6.00 3.0 3 3 0 2.33 Night Games 1/1 0-0 6.00 3.0 3 3 0 2.33 May 4/4 2-2 3.86 18.2 31 6 1 1.07 vs Right .222 May 1/1 0-1 5.79 4.2 7 0 1 1.29 TATISTICS BY INNING [*] Image State Stat	0.94 8 3 1	 allowing 4 in 1.2 innings against Akron in the season's final game on 9/18, in what would be4 a loss to eliminate the Baysox from postseason contention. Had a 4.08 ERA in 20 appearances (19 starts) for the Twins' organization across two seasons. Spent parts of two seasons with the Nebraska Cornhuskers, only full season wa 2021, where he finished 6-1 with a 3.11 ERA in 81 innings.
.203 1.03 0.12 13.8% 50.6% 21.7% 27.7% 13.	.4% 16.0	5/5 Struck out three batters over first two innings, but allowed two runs in the third including a solo home run. Struck out four more batters, but back-to- back two-out base hits in the fifth forced his exit.
Season Highs CAREER Highs Stat Stat Game Dec/Res Stat Game	Dec/Res	
Stat Stat Game Dec/Res Stat Game IP 5.0 4/29 v RIC W/W 6.0 8/31/22 @ ERI H 6 5/5 v ERI L / L 8 6/24/22 w WM R 5 4/21 @ ALT L / L 8 7/23/22 w PEO ER 5 4/21 @ ALT L / L 8 7/23/22 v PEO HR 1 5/5 v ERI L / L 2 8/25/22 w ALT K 10 4/29 v RIC W / W 11 7/6/22 v QC BB 3 4/8 @ HFD ND / L 4 7/23/22 v PEO Pitches 87 5/5 v ERI L / L 94 6/30/22 @ WIS Strikes 56 5/5 v ERI L / L 70 7/6/22 v QC	Dec/Res W/W ND/L L/L W/W L/L L/L L/L L/L	
		Pitcher 1st Batter Faced/Retired (HR/K/BB) Sv SVO Sv% IR IRS %
Active Rotation Pitcher W L ERA WHIP G G S IP ER K BB HR BAAGIDF Justin Armbruester 1 1 1.86 1.17 6 29.0 6 7 26 11 2.19 4 Chayce McDermott 2 2.84 1.07 6 425.1 8 9 36 12 3.165 2 Cade Povich 2 2 4.15 1.25 5 5 21.2 10 11 34 9 1.217 1 Houston Roth 0 1 4.82 1.18 5 2 18.2 10 10 15 8 5.215 2 Garrett Stallings 0 2 7.23 1.39 5 3 18.2 15 13 4 5 293 1	P HBP WP PO 2 1 0 1 0 1 1 0 0 2 1 0 0 2 1 0 0 2	Tyler Burch 7/5 (1/1/1) 0 0 0 0 0 0 0 0 0 0 0 0 0 0 0 0 0 0 0 0 0 0 0 0 0 0 0 0 0 0 0 0 0 0 0 0 0 0 0 0 0 0 0 0 0 0 0 0 0 0 0 0 0 0 0 0 0 0 0 0 0 0 0 0 0 0 0 0 0 0 0 0 0 0 0 0 0 0 0 0 0 0 0 0 0 0 0 0 0 0 0 0 0 0 0 0 0 0 0 0 0 0 0 0 0 0 0 0 0 0 0 0 0 0 0 0 0 0 0 0 0 0 0 0 0 0 0 0 0 0 0 0 0 0 <
Dualified Pitching Leaders		

QUALIFIED PITCHING LEADERS

Qualified Pitching	I FADER	s				Peter Van Loon Antonio Velez		5/3 (0/2/2) 3/1 (0/1/1) 3/1 (2/0/0)	(0 0 0 0 0 0 0 0 0 0 0 0 0 0 0 0 0 0 0	0 0 6 0	0 0 0
••••				-	e 111				15			Deliana
Player	W	Player	L	Player	SV	Player	ERA	Player	IP	Starters	-	Relievers
Connor Gillispie	2	Chayce McDermott	2	Nolan Hoffman	2	Justin Armbruester	1.86	Justin Armbruester	29.0	5-9	W-L	3-10
Chayce McDermott	2	Cade Povich	2	Wandisson Charles	1	Chayce McDermott	2.84	Chayce McDermott	25.1	3.26	ERA	5.58
Cade Povich	2	Garrett Stallings	2	Jensen Elliott	1	Čade Povich	4.15	Cade Povich	21.2	116.0	IP	119.1
Justin Armbruester	1	Justin Armbruester	1	Chavce McDermott	1			Connor Gillispie	19.0	130	K	123
Easton Lucas	1	Kyle Bradish	1	- ,				Houston Roth	18.2	41	BB	70 20
Plaver	WHIP	Plaver	K	Plaver	BB	Plaver	HR	Plaver	H	.197	BAA	.258
Chavce McDermott	1.07	Chavce McDermott	36	Chavce McDermott	12	Houston Roth	5	Justin Armbruester	23	1.07	WHIP	1.58
Justin Armbruester	1.17	Cade Povich	34	Carlos Tavera	12	Garrett Stallings	5	Garrett Stallings	22	.620	Strk%	.610
Cade Povich	1.25	Justin Armbruester	26	Justin Armbruester	11	Tyler Burch	3	Cade Povich	18	0.99	GO/AO	1.24
		Carlos Tavera	17	Kade Strowd	10	Chavce McDermott	3	Carlos Tavera	16	3.17	K/BB	1.76
		Connor Gillispie	15	Cade Povich	9	Carlos Tavera	3	Connor Gillispie	15	6.44	H/9	8.97

^STATISTICS WITH BOWIE ONLY

PITCHING INFORMATION

TYLER BURCH

	La	st Five G	ames	(^GS / *0	GF)				Splits (V	Vith BOV	V)
Date	Dec	IP(Pit)	R/ER	H/HR		3B IF	r/s	Split	' BAÀ	HR	΄K/BΒ
4-20 @ ALT	ND*	1.0(17)	0/0	0/0	0/	0 0	/0	Home	.250	3	1.5
4-25 v RIC	L	1.0(15)	2/2	2/2	1/	0 0	/0	Away	.091	0	3
4-29 v RIC	ND*	1.0(23)	0/0	0/0	3/	1 0	/0	VLHŘ	.357	3	1
5-5 v ERI	ND*	2.0(38)	0/0	2/0	1/	2 0	/0	VRHF		0	3
5-10 @ HBG	ND	1.1(25)	0/0	0/0	1/	1 0	/0	RISP	.000	0	00
_				(Career S	Stats					
Yr	W-L	Sv/O/H	ERA	GP/S/			BB	R/ER	H/HR	WHIP	HBP/WP
2019	4-1	1/1/1	1.51	12/4/2			4/6	8/6	29/2	0.98	1/1
2021	5-3	7/9/7	4.12	35/0/2	3 43	.2 64	/14	26/20	37/8	1.17	2/6
2022	0-5	2/4/1	5.40	33/0/1	2 45	.0 45	/17	33/27	45/10	1.38	3/4
2023	0-1	0/0/1	4.32	7/0/3	8	1 9	/5	4/4	6/3	1.32	1/0
Career	9-10	10/14/10	3.87	87/4/4	0 13	2.2 15	2/42	71/57	117/23	3 1.20	7/11
					High	S					
	IP			R	ER	HR		K	BB	Pit	Stk
Season	2.0(1x) 2(2)	<) 1	2(2x)	2(2x)	2(1x)	3	(1x)	2(1x)	38(1x)	24(1x)
Season	5-5	5 5-5	5´	4-25	4-25	4-25	4	-29	5-5	5-5	5-5
Career	5.0(1	1x) 5(1)	() 4	4(2x)	4(1x)	2(2x)	6	(2x)	2(7x)	65(1x)	43(1x)
Career	8-24	-19 5-26-	<u>22</u> 6	-2-22	6-2-22	4-25-23	3 8-2	29-19	5-5-23	7-31-19	7-31-19
		Scorele							Adv. S		
Active	5.1		4/20-			3B, 5K		/Str%	GB/FB	LD%	HR/FB
Longest	5.1		4/20-		2H, 4I	<u>3B, 5K</u>	11	.9%	0.9	31.6%	0.4
					Quick I	Hit:					

R/R | 6'2" | 190 LBS | 9/2/1997

TRADE - 2021 (PHI)

Quick Hit: Opponents hit. 388 against him with RISP in 2022. Finished final two months of the season with a 2.75 ERA in 16.11P but missed the last series of the 2022 season due to injury. Walked off in his first series against the Phillies' organization after being traded - Allowed a one-out two-RBI single in the 11th inning on 513, and a leadoff solo home run by Logan O'Hoope in the seventh inning on 5/15 @ Reading, // In 2021, appeared for four different Minor League teams between two organizations. He made nine appearances with Neoretaences with Aberdeen, eight appearances with Jersey Shore, (High-A, PHI) and 15 appearances with Clearwater (Low-A, PHI) // Traded to Baltimore on July 30, 2021, in exchange for SS Freddy Galvis, // In 2019, was the final pitcher for a combined no-hitter with the GCL Phillies West, throwing a perfect ninth inning to complete the 5-0 win against the GCL Phillies East, his own tearmmates. // Initially signed by the Phillies as a Non-Drafted Free Agent in 2019 out of Lewis-Clark State College in his home state of Idaho.

WAND	DIS	SON	CH	IAF	RLE	S				R/R 6'4		9/7/1996 B FA - 2022
	La	st Five G	ames	^GS /	*GF)					Splits (V	Vith BO	N)
Date	Dec	IP(Pit)	R/ER	` Η/Η		K/BB	IR/	S	Split		HR	K/BB
4-26 v RIC	ND	1.1(18)	0/0	1/0)	3/1	2/0)	Hom	e .111	0	2.5
5-3 v ERI	ND*	1.0(17)	0/0	0/0)	1/1	0/0)	Away	.250	0	3
5-7 v ERI	Sv*	0.1(5)	0/0	0/0)	1/0	2/0)	VLHÉ	.000	0	2.5
5-10 @ HBG	ND*	1.0(17)	0/0	1/0)	3/1	0/0)	VRH	.250 ·	0	3
		. ,							RISF	000.	0	00
					Caree		s					
Yr	W-L	Sv/O/H	ERA	GP/S		IP	K/B		R/EF		WHIP	HBP/WP
2015	1-5	0/0/0	4.12	12/1		39.1	37/3		23/18		1.75	3/11
2016	5-1	2/4/1	7.12	14/0		36.2	48/3	33	31/29		1.96	1/19
2017	2-0	5/6/0	3.43	15/0		21.0	29/1		10/8		1.57	1/8
2018	0-0	0/1/2	4.91	12/1		11.0	19/1		7/6	6/1	2.27	1/4
2019	4-0	2/4/5	2.89	40/0		62.1	93/4		28/20		1.25	4/15
2022	2-0	0/1/4	11.43	30/0/	10	37.0	34/3	38	51/47	7 57/6	2.57	1/5
2023	0-0	1/1/0	0.00	4/0/		3.2	8/3		0/0	2/0	1.36	0/0
Career	14-6	10/17/12	5.46	127/1	3/40 2	211.0	268/1	192	150/12	28 185/11	1.79	11/62
					Hig	ghs						
	IP			R	ER'		HR		K	BB	Pit	Stk
Season	1.1(1)(4x)	0(4x)		D(4x)		(2x)	1(3x)	18(1x)	14(1x)
Season	4-2			5-10	5-10		5-10		-10	5-10	4-26	4-26
Career	5.0(3			6(1x)	6(1x)		(11x)		(4x)	6(1x)	50(1x)	31(1x)
Career	7-22-			21-22	4-21-2	22 8-	26-22	8-2	8-16	7-14-16	5-9-19	6-23-16
		Scorele		aks					_	Adv. S		
Active	3.2		4/26-			3BB,			Str%	GB/FB	LD%	HR/FB
Longest	3.2		4/26-			3BB,		20	.0%	2.0	25.0%	0.0
Arsena	al:		4 Sear	n	S	Splitte	r		Sink	er	SI	ider

 Arsenal:
 4 Seam
 Splitter
 Sinker
 Slider

 Signed by the Orioles as an MiLB free agent on 12/19/22 after electing free agency from the Oakland Athletics organization on 11/10/22. // Highest EFA in the A's system with at least 50 innings last season. Opposition average was also second highest in the A's organization (min. 30 IP). Allowed a .403 average with runners in scoring position last season. Walked 18.8% of batters faced. // Had not pitched in MiLB in previous two seasons due to injury (2021) and the COVID cancelled season (2020). Threw 2.1 innings combined in the Dominican Winter League across those two seasons for Toros del Este. // Split time eventy in 2019 between Advanced-A Stockton and Single-A Beloit, before being called up to Double-A Midland on 7/27/19, allowing just three earned runs in 14.1 innings. // Pitched 11 innings in Single-A Beloit before and suffer being promoted on 6/21 and suffering an L sint on 8/4 for the remainder of the 2018 season. // Signed by the As as an international free agent on 4/24/15, pitching his first professional season in the Dominican Summer League. Worked primarily as a starter in the DSL before transitioning to a relief role beginning in 2016.

JENSE	N E	ELIC)T 1	Γ			Ľ	DRAF		•		4/8/1997 анома St.)
	La	st Five G	ames	(^GS / *	GF)					Splits (V	Vith BO	N)
Date	Dec	IP(Pit)	R/ER	`Η/Η		<td>IR/</td> <td>S</td> <td>Split</td> <td>BAÀ</td> <td>HR</td> <td>K/BB</td>	IR/	S	Split	BAÀ	HR	K/BB
4-19 @ ALT	ND	0.2(13)	0/0	1/0)	0/1	1/0)	Hom	e .067	0	3
4-21 @ ALT	ND	3.0(32)	0/0	2/0)	2/0	0/0)	Away	.235	0	1.5
4-29 v RIC	Sv*	1.0(9)	0/0	0/0)	0/0	0/0)	VLHÉ	.167	0	3
5-4 v ERI	ND	0.1(6)	0/0	0/0)	1/0	1/0)	vRH	.150 P	0	1.5
5-6 v ERI	ND*	2.1(38)	0/0	1/0		1/1	1/0)	RISF	.375	0	1
					Career							
Yr	W-L	Sv/O/H	ERA	GP/S		IP	K/B		R/EF			HBP/WP
2019	0-0	0/0/2	1.40	10/7	/0 :	25.2	25/1	10	4/4	16/0	1.01	0/3
2021	4-2	0/1/0	4.65	22/6	/4 !	50.1	39/1	13	35/26	65/4	1.55	4/5
2022	7-3	2/7/6	4.26	36/0/	11 (63.1	48/1	15	35/30) 80/9	1.50	3/3
2023	0-1	1/1/0	0.00	7/0/		10.1	6/3		1/0	5/0	0.77	0/1
Career	11-6	3/9/8	3.61	75/13	/19 1	49.2	118/	41	75/60) 166/13	3 1.38	7/12
					Hig	hs						
	IP	Н		R	ER	H	IR		K	BB	Pit	Stk
Season	3.0(1	x) 2(1)	x) ′	1(1x)	0(7x)	0(7x)	2	(1x)	1(3x)	38(1x)	24(1x)
Season	4-2	1 4-2	1	4-8	5-6	5	-6	4	-21	5-6	5-6	4-21
Career	5.0(1			5(1x)	4(3x)		1x)	6	(3x)	3(2x)	69(1x)	42(1x)
Garcer	9-14-			-4-22	5-4-2	2 9-1	8-22	4-1	5-22	7-29-19	9-14-21	9-14-21
		Scorele								Adv. S		
Active	8.2				H, 2BB				Str%	GB/FB	LD%	HR/FB
Longest	8.2				1, 2BB				.9%	1.1	15.0%	0.0
4 Seam/9			nker/91			nge/80-			Slider/7			r/86-88
Third-most app Aberdeen. // Ma	earance ade four	s across O appearanc	rioles' s es with	ystem in the IronE	2022. // Birds, go	Joined I	Bowie while a	on 5 allowi	/4 after ing four	starting the earned run	season w s in 12 inr	rith High-A nings of

Aberdeen. // Made four appearances with the IronBirds going 1-0 while allowing four earned runs in 12021, in mings of work, while three earned runs were limited to just one outing. Also struck out 12 batters and walked one. // In 2021, made most of his appearances with Low-A Delmarva, but missed most of June with hinguy before a short rehab stint in the Florida Complex League. // With Delmarva in 2021, he went 4-1 with a 4.37 ERA, striking out 34 and only walking nine in 45.1 innings. // Spent four easesons pitching at Oklahoma State University but missed most pitching at Oklahoma State University but missed most pitching at Oklahoma State University but missed most pitching allowed and be the majority of two seasons due to Tommy John Surgery. // Brother Jake was drafted by the Chicago While Sox, and most recently played in the Toronto organization, appeared with New Hampshire in 2022. Had signed to play with Atlanta in 2023, but elected retirement.

CONNOR GILLISPIE

R/R | 5'11" | 185 LBS | 11/10/1997 DRAFT - 9TH ROUND 2019 (VCU)

		st Five G			*GF)			T		Splits (W		N)
Date	Dec	IP(Pit)	R/ER	` H/H		<td>IR/</td> <td></td> <td>Split</td> <td>BAA</td> <td>HR</td> <td>´K/BB</td>	IR/		Split	BAA	HR	´K/BB
4-7 @ HFD	ND^	3.0(61)	0/0	3/0		4/2	0/0		Home		2	7
4-13 v AKR	ND*	4.0(56)	1/1	1/1		5/1	0/0		Away		0	1.5
4-19 @ ALT	W*	4.0(57)	1/1	3/0		2/2	0/0		vLHP	.250	2	2
4-26 v RIC	L^	4.0(59)	4/4	7/1	1	2/0	0/0		vRHP		0	3.5
5-4 v ERI	W*	4.0(49)	1/0	1/0)	2/2	0/0		RISP	.308	1	00
					Caree							
Yr	W-L	Sv/O/H	ERA	GP/S	S/F	IP	K/B	В	R/ER	H/HR	WHIP	HBP/WP
2019	0-0	4/5/0	1.77	14/0/	/10 :	20.1	21/	5	4/4	13/0	0.89	1/0
2021	4-8	2/3/1	4.97	21/12		79.2	78/2	29	46/44	70/16	1.24	2/4
2022	8-5	0/1/0	3.79	25/14		97.1	113/	48	47/41	72/18	1.23	8/6
2023	2-1	0/0/0	2.84	5/2/	3	19.0	15/	7	7/6	15/2	1.16	1/0
Career	14-14	6/9/1	3.95	65/28	/19 2	216.1	227/	89	104/95	5 170/36	1.20	12/10
					Hic	hs						
	IP	Н		R	ER		HR	ĸ		BB	Pit	Stk
Season	4.0(4	x) 7(1	X) 4	4(1x)	4(1x)) 1	(2x)	5(1	x)	2(3x)	61(1x)	40(1x)
Season	5-4		б ·	4 ` -26́	4-26	4	-26	4-1		Ś-4´	4-7 ´	4-26
Caraar	6.0(5	x) 8(1	x) 7	7(2x)	7(1x)	4	(2x)	8(2	x)	6(1x)	91(1x)	58(1x)
Career	7-4-2	2Ź 7-2-	2 [′] 1 6-	20-21	6-20-2	1 6-2	29-22	5-19	-22 5	5-31-22	7-4-22	6-29-22
		Scorele	ss Stre	eaks						Adv. S	itats	
Active								SwS	tr%	GB/FB	LD%	HR/FB
Longest								11.6	5%	1.3	18.2%	0.1

Sixth-most strikeouts and innings across the Orioles' system in 2022, along with the third-most wins. Held opponents to a .183 average with runners in scoring position. // Threw four, one-hit, shutout innings and picked up a save for Aberdeen in the South Atlantic League pitvision Series vs Brooklyn. // Named South Atlantic League pitcher of the Week on May 15, after twirling six shutout innings with eight strikeouts against Hudson Valley. Part of a month where he pitched to a 1.64 ERA and held opponents to a .116 average. // Spent all three seasons in Aberdeen, but due to the reclassification of minor league baseball, advanced to High-A from Single-A short season in between 2019 and 2021. // Spent three seasons starting games for VCU. Was first-leam all-conference as a senior, posting a 2.50 ERA through 20 starts and 86.1 innings. His 118 strikeouts in 2019 are fourth-most in program history.

Quick Hit

NOLAN HOFFMAN

R/R | 6'4" | 190 LBS | 8/9/1997 MILB RULE 5 DRAFT - 1ST ROUND 2021 (SEA)

											2021 (SEA)
La	st Five G	ames	^GS / *	GF)					Splits (With BOV	V)
Dec	IP(Pit)	R/ER	H/HI	R′K/	BB	IR/S	S	Spli	t BAÀ	HR	K/BB
	2.0(20)	2/1	2/1	2	/0			Hom			4
ND*	1.0(28)	3/3	4/0	1	/0	0/0)	Awa	y .500	0	00
ND	1.1(19)	0/0	1/0	0	/0	3/2	2	VLHI	⁵ .375	1	00
ND	0.1(3)	0/0	1/0	0	/0	2/1		vRH	P .353	0	1
Н	1.0(30)	2/2	2/0	1	/1	0/0		RISE	P.471	1	00
				Career	Stats						
W-L	Sv/O/H	ERA	GP/S					R/EF	R H/HF	R WHIP	HBP/WP
2-3	4/5/3	2.16	21/0/	12 2	5.0	23/	8	10/6	20/0		4/5
0-1	4/4/0	1.08	9/0/	78	.1	7/4	ļ	2/1	4/0	0.96	0/0
1-2	6/7/2	3.53	37/2/	25 5 [.]	1.0	55/1	4	21/2	0 40/2	1.06	2/2
2-2	0/2/1	3.62	20/0/	6 2	7.1	25/	9	15/1	1 28/1	1.35	3/1
0-1	2/2/1	8.22	7/0/-	47	.2	5/1		8/7	12/1	1.70	1/1
5-9	16/20/7	3.39	94/2/	54 11	9.1	115/3	36	56/4	5 104/4	1 1.17	10/9
				High	S						
IP	H		R	ER	H	R	ł	<	BB	Pit	Stk
2.0(1	x) 4(1	x) (3(1x)	3(1x)	1(1	x)	2(1x)	1(1x)	30(1x)	18(2x)
4-16	6 4 - 2	1 ·	4-21	4-21	4-1	16	4-	16	Ś-7	5-7	5-7
3.0(1	x) 6(1	x) (6(1x)	5(1x)	1(4	X)	5(1x)	2(7x)	41(1x)	29(1x)
9-15-	21 9-7-	22 9	-7-22	9-8-21	4-16	-23	9-1	5-21	9-16-22	8-17-21	8-17-21
	Scorele	ss Stre	aks								
									GB/FB	LD%	HR/FB
Longest 2.0 4/12-4/16					0H, 0BB, 3K 10				1.3	25.0%	0.1
Arsenal: 4 Seam/88-90						38	S	Slider/75-77 Cutter/83-85			
	Dec L* ND* ND ND H W-L 2-3 0-1 1-2 2-2 0-1 5-9 IP 2.0(1 4-11 3.0(1 9-15- 2.0	Dec IP(Pit) L* 2.0(20) ND* 1.0(28) ND 1.1(19) ND 0.1(3) H 1.0(30) W-L Sv/O/H 1-2 4/5/3 W-L Sv/O/H 1-2 6/7/2 2-2 0/2/1 0-1 4/4/0 1-2 6/7/2 2-2 0/2/1 0-1 2/2/1 5-9 16/20/7 IP H 4.0(1x) 4(1 4.16 4-2 3.0(1x) 4(1) 4.16 4-2 3.0(1x) 4(1) 4.16 4-2 3.0(1x) 4(1) 4.16 4-2 3.0(1x) 4(1) 4.16 4-2 3.0(1x) 4.16 4-2 3.0(1x) 4.16 4-2 3.0(1x) 4.16 4-2 3.0(1x) 4.16 4-2 3.0(1x) 4.16 4-2 3.0(1x) 4.16 4-2	Dec IP(Pit) R/ER L* 2.0(20) 2/1 ND* 1.0(28) 3/3 ND 1.1(19) 0/0 ND 0.1(3) 0/0 H 1.0(30) 2/2 W-L SV/O/H ERA 2-3 4/5/3 2.16 0-1 4/4/4 1.08 1-2 6/7/2 3.53 2-2 0/2/1 3.62 0-1 2/2/1 8.22 5-9 16/20/7 3.39 IP H 2.0(1x) 4(1x) 5 2.0(1x) 6(1x) 6 9.15-21 9-7-22 9 Scoreless Stre 2.0 4/12-4/	$\begin{array}{rrrrrrrrrrrrrrrrrrrrrrrrrrrrrrrrrrrr$	$\begin{array}{c ccccccccccccccccccccccccccccccccccc$	Dec IP(Pit) R/ER H/HR K/BB L* 2.0(20) 2/1 2/1 2/0 ND* 1.0(28) 3/3 4/0 1/0 ND ND 1.0(28) 3/3 4/0 1/0 NO ND 1.1(19) 0/0 1/0 0/0 ND 0.1(3) 0/0 1/0 0/0 H 1.0(30) 2/2 2/0 1/1 I/0 0/0 ND 0.1(3) 0/0 1/0 0/0 ND 0.1(3) 0/0 1/0 0/0 ND 0.1(3) 0/0 1/1 I/0 0/0 ND 0.1(3) 0/0 1/2 2/10/12 25.0 0/0/7 8.1 1.2 6/7/2 3.53 37/2/25 5.1 0 0.1 2/2/1 8.22 7/0/4 7.2 1.1 1.1 1.1 1.1 8.2 7/0/4 7.2 1.1 1.1 1.1 1.1 1.1 1.1 1.1 1.1 1.1	Dec IP(Pit) R/ER H/HR K/BB IR/ L* 2.0(20) 2/1 2/1 2/0 0/0 ND* 1.0(28) 3/3 4/0 1/0 0/0 ND* 1.0(28) 3/3 4/0 1/0 0/0 ND 1.1(19) 0/0 1/0 0/0 2/1 H 1.0(30) 2/2 2/0 1/1 0/0 H 1.0(30) 2/2 2/0 1/1 0/0 W-L Sv/0/H ERA GP/S/F IP K/B 0.1 4/4/0 1.08 9/0/7 8.1 7/4 1-2 6/7/2 3.53 37/2/25 51.0 55/7 2-2 0/2/1 3.62 2/0/0/6 27.1 25/7 0-1 2/2/1 8.22 7/0/4 7.2 5/1 5-9 16/20/7 3.39 94/2/54 119.1 115/7 Higs H R ER <td>Dec IP(Pit) R/ER H/HR K/BB IR/S L* 2.0(20) 2/1 2/1 2/0 0/0 ND* 1.0(28) 3/3 4/0 1/0 0/0 ND* 1.0(28) 3/3 4/0 1/0 0/0 ND 1.1(19) 0/0 1/0 0/0 3/2 ND 0.1(3) 0/0 1/0 0/0 3/2 W-L Sv/O/H ERA GP/S/F IP K/BB 2-3 4/5/3 2.16 21/0/12 25.0 23/8 0-1 4/4/0 1.08 9/0/7 8.1 7/4 1-2 0/2/1 3.62 20/0/6 2.7 25/9 0-1 2/2/1 8.22 7/0/4 7.2 5/14 2-2 0/2/1 3.62 27/0/6 2.7 25/9 0-1 2/2/1 8.22 7/0/4 7.2 5/16 Fib H R E</td> <td>Dec IP(Pit) R/ER H/HR K/BB IR/S Spli L* 2.0(20) 2/1 2/1 2/0 0/0 Hom ND* 1.0(28) 3/3 4/0 1/0 0/0 Awa ND* 1.0(28) 3/3 4/0 1/0 0/0 Awa ND 1.1(19) 0/0 1/0 0/0 3/2 VLH ND 0.1(3) 0/0 1/0 0/0 3/2 VLH ND 0.1(3) 0/0 1/0 0/0 2/1 vRH W-L Sv/O/H ERA GP/S/F IP K/BB R/EF 0.1 4/4/0 1.08 9/0/7 8.1 7/4 21/2 2.2 0/2/1 3.62 2/0/0/6 27.1 2/9 15/1 0.1 3/2/1 8.22 7/0/4 7.2 5/1 8/7 2.0 2/2/1 8.62 7/0/4 7.2 5/1 8/7</td> <td>Dec IP(Pit) R/ER H/HR K/BB IR/S Split BAA L* 2.0(20) 2/1 2/1 2/0 0/0 Home .286 ND* 1.0(28) 3/3 4/0 1/0 0/0 Away .500 ND 1.1(19) 0/0 1/0 0/0 3/2 VLHP .353 H 1.0(30) 2/2 2/0 1/1 0/0 RISP .471 Career Stats Career Stats Total 10/6 20/0 4/0 1/2 4/0 1/2 0.1 3/3 2.16 21/0/12 25.0 23/8 10/6 20/0 4/1 0.1 4/4/0 1.08 9/0/7 8.1 7/4 2/1 4/0 2.2 0/2/1 3.62 20/0/6 27.1 25/9 15/11 28/1 0.1 2/2/18 2.2 7/0/4 7.2 5/1 17<12/1</td> 4/16 12/1 4/1	Dec IP(Pit) R/ER H/HR K/BB IR/S L* 2.0(20) 2/1 2/1 2/0 0/0 ND* 1.0(28) 3/3 4/0 1/0 0/0 ND* 1.0(28) 3/3 4/0 1/0 0/0 ND 1.1(19) 0/0 1/0 0/0 3/2 ND 0.1(3) 0/0 1/0 0/0 3/2 W-L Sv/O/H ERA GP/S/F IP K/BB 2-3 4/5/3 2.16 21/0/12 25.0 23/8 0-1 4/4/0 1.08 9/0/7 8.1 7/4 1-2 0/2/1 3.62 20/0/6 2.7 25/9 0-1 2/2/1 8.22 7/0/4 7.2 5/14 2-2 0/2/1 3.62 27/0/6 2.7 25/9 0-1 2/2/1 8.22 7/0/4 7.2 5/16 Fib H R E	Dec IP(Pit) R/ER H/HR K/BB IR/S Spli L* 2.0(20) 2/1 2/1 2/0 0/0 Hom ND* 1.0(28) 3/3 4/0 1/0 0/0 Awa ND* 1.0(28) 3/3 4/0 1/0 0/0 Awa ND 1.1(19) 0/0 1/0 0/0 3/2 VLH ND 0.1(3) 0/0 1/0 0/0 3/2 VLH ND 0.1(3) 0/0 1/0 0/0 2/1 vRH W-L Sv/O/H ERA GP/S/F IP K/BB R/EF 0.1 4/4/0 1.08 9/0/7 8.1 7/4 21/2 2.2 0/2/1 3.62 2/0/0/6 27.1 2/9 15/1 0.1 3/2/1 8.22 7/0/4 7.2 5/1 8/7 2.0 2/2/1 8.62 7/0/4 7.2 5/1 8/7	Dec IP(Pit) R/ER H/HR K/BB IR/S Split BAA L* 2.0(20) 2/1 2/1 2/0 0/0 Home .286 ND* 1.0(28) 3/3 4/0 1/0 0/0 Away .500 ND 1.1(19) 0/0 1/0 0/0 3/2 VLHP .353 H 1.0(30) 2/2 2/0 1/1 0/0 RISP .471 Career Stats Career Stats Total 10/6 20/0 4/0 1/2 4/0 1/2 0.1 3/3 2.16 21/0/12 25.0 23/8 10/6 20/0 4/1 0.1 4/4/0 1.08 9/0/7 8.1 7/4 2/1 4/0 2.2 0/2/1 3.62 20/0/6 27.1 25/9 15/11 28/1 0.1 2/2/18 2.2 7/0/4 7.2 5/1 17<12/1	Dec IP(Pit) R/ER H/HR K/BB IR/S Split BAA HR L* 20(20) 2/1 2/1 2/0 0/0 Home 2.86 1 ND* 1.0(28) 3/3 4/0 1/0 0/0 Home 2.86 1 ND* 1.0(28) 3/3 4/0 1/0 0/0 Away 5.00 0 ND 1.1(19) 0/0 1/0 0/0 3/2 VLHP 3.75 1 ND 0.1(3) 0/0 1/0 0/0 2/1 VRHP 3.53 0 H 1.0(30) 2/2 2/0 1/1 0/0 RISP 4.71 1 Career Stats

Arsental: 4 Setamos-90 Charge/Roe-86 Has missed 919 games between two seasons of injury. / Pichod for Scottsdale in the 2022 Arizons Fall League. Allowed 5 ER in 12:1 IP with 17 strikeouts compared to just 2 walks. // Missed 71 games on the Injured List stint that began on May 31st. Activated on 8/23, finishing the season with scoreless performances in 5 of his final 6 outings, despite allowing 6 runs (4 ER) in an inning to Richmond on 9/7. Did not throw more than 10 innings in a month (May) all season. // Selected as the first overall pick in the Minor League portion of the Rule 5 draft in December 2021. / // in 2021, appeared in 13 games for High-A Everett, and 24 games for Low-A Modesto. // His 37 appearances were the sixth-most in the Seattle organization, while his 25 games finished were the most in the system. // Only made nine appearances in 2019 before being shut down at the end of April and requiring Tommy John surger, // Initially drafted by Seattle in the 5th round of the 2018 draft out of Texas A&M University. // Played two seasons at Hutchison Valley CC prior to transferring to Texas A&M.

CONNER LOEPRICH

R/R | 6'3" | 215 LBS | 9/13/1997

CONN	EK	LUE	РК	СН							TRADE -	2020 (PIT)
	La	st Five G	ames	(^GS /	*GF)					Splits (Nith BO	N)
Date	Dec		R/ER			K/BB	IR/	S	Split			K/BB
4-20 @ ALT	L	1.0(30)	2/0	2/0)	1/1	0/0)	Home	e .091	0	2
4-27 v RIC	ND*	1.0(15)	0/0	0/0)	2/0	0/0)	Away	.250	0	1.5
5-2 v ERI	ND*	1.0(12)	0/0	0/0)	2/0	0/0)	VLHÉ	.000	0	2
5-5 v ERI	ND	0.2(23)	0/0	1/0		1/2	2/2	2	VRHF	.200	0	1.6
5-9 @ HBG	ND*	2.0(33)	0/0	1/0)	2/1	0/0)	RISP	.200	0	1.3
					Caree		ts					
Yr	W-L	Sv/O/H	ERA	GP/S	S/F	IP	K/B	В	R/ER	N H/HR	WHIP	HBP/WP
2018	1-4	7/7/1	2.83	22/0	/16	28.2	31/1	14	12/9		1.12	1/2
2019	5-4	1/2/6	3.94	33/8	3/7	96.0	95/2	25	51/42	2 112/6		5/10
2021	2-5	0/0/0	5.63	14/1	2/1	56.0	57/1	16	35/35	5 61/11	1.38	1/9
2022	3-1	6/6/4	4.50	32/3	/13	72.0	77/2	27	36/36	3 73/10		0/10
2023	0-1	0/2/0	0.00	7/0		7.1	11/		2/0	4/0	1.36	1/1
Career	11-15	14/17/11	4.22	108/2	3/41	260.0) 271/	88	136/12	22 268/2	8 1.37	8/32
						ghs						
	IP	Н		R	ER		HR		K	BB	Pit	Stk
Season	2.0(1	x) 2(1)	<) :	2(1x)	0(7)	()	0(7x)	2	(4x)	2(1x)	33(1x)	22(1x)
Season	5-9			4-20	5-9		5-9		5-9	5-5	5-9	5-9
Career	6.0(3			7(1x)	7(1)		3(1x)		(1x)	4(1x)	91(1x)	62(1x)
Career	8-27-			-16-21	7-16-	<u>21 4</u>	-12-22	7-	5-19	8-28-21	9-15-21	8-27-19
		Scoreles								Adv.		
Active	4.2		4/27-			, 3BB				GB/FB	LD%	HR/FB
Longest	4.2		4/27-		2H	, 3BB	, 7K	7.	.4%	1.0	20.0%	0.0
4 Seam/9	92-95	Cha	ange/8	5-87	C	urve/	80		Slider/8	30-83	Cutte	r/87-90

4 Seam/92-95 Change/85-87 Curve/80 Slider/80-83 Cutter/87-90 Led the Baysox in saves last season while ranking 5th in the Orioles' system. Also had the 4th-most strikeouts and innings in Bowie. // Second pitch thrown in his Double-A career was a solo HR. Loeprich would go on to allow a career-high three home runs to the Rumble Ponies in a 9-4 Bowie loss on 4/12. Pitched four, one-hit, shutout innings to pick up the save against Harrisburg on 6/7. After pitching to a 10.61 ERA in April and May, rebounded with a 1.71 ERA through the mome runs to the Rumble Ponies in a 9-4 Bowie loss on 4/12. Pitched four, one-hit, shutout innings 52 IP during night games. // In 2021, made 11 appearances for High-A Aberdeen, and three for FCL Orioles. // Made six appearances (four starts) with the Mesa Solar Sox in the Arizona Fail League in 2021. 2-1/8.38 ERA/15 K / 18 B/ 19.11P/ Traded to Bailmore on September 20, 2020 from Pitsburgh in exchange for cash and International bonus pool capacity. // Tom meniscus in his left knee kept him from making his start in 2021 until late June // Return to High-A after recovering from his tom meniscus was tough, allowed 17 earned runs over eight innings, including five home runs. Allowed only 18 earned runs over his following 38 innings to complete the season. // After // Return being drated as a reliever, began the transition into more starting roles in May 2019. Made 33 appearances out of the buljeen before making his first career start. // Initially drated in the 20th round of the 2018 draft by Pittsburgh out of Saint Mary's College of California // Only a part-time starter as Saint Mary's, made 11 starts in 36 career appearances. Played with 2021 NL Cy Young Award Winner Corbin Burnes during his freshman season at Saint Mary's

PITCHING INFORMATION

EASTON LUCAS

	T
EASTON LUCAS	TRADE - 2019 (MIA)
Last Five Games (^GS / *GF)	Splits (With BOW)
Date Dec IP(Pit) R/ER H/HR K/BB IR/S	Split BAÀ HR K/BB
4-15 v AKR ND 2.0(28) 0/0 0/0 4/0 0/0	Home .250 2 5
4-20 @ ALT H 0.2(10) 0/0 0/0 0/1 2/0	Away .000 0 2
4-25 v RIC ND* 1.0(11) 0/0 0/0 1/0 0/0	Home .250 2 5 Away .000 0 2 vLHP .250 0 2 vRHP .176 2 8
4-29 v RIC ND 1.0(22) 1/1 2/0 3/1 0/0	vRHP .176 2 8
5-7 v ERI ND 2.2(43) 2/2 4/2 2/1 0/0	RISP .143 0 1.5
Career Stats	
Yr W-L Sv/O/H ERA GP/S/F IP K/BB	R/ER H/HR WHIP HBP/WP
2019 1-2 0/0/1 3.63 13/9/0 34.2 41/9	14/14 29/3 1.10 2/1
2021 3-1 1/2/1 3.96 27/0/8 38.2 50/13	19/17 35/5 1.24 3/2
2022 3-1 1/3/5 4.76 32/0/9 56.2 65/25	32/30 50/6 1.32 3/4
2023 1-0 0/0/1 3.24 6/0/1 8.1 12/3	3/3 6/2 1.08 0/0
Career 8-4 2/5/8 4.16 78/9/18 138.1 168/50	68/64 120/16 1.23 8/7
Highs	
IP H R ER HR	K BB Pit Stk
Second 2.2(1x) 4(1x) 2(1x) 2(1x) 2(1x) 4	(1x) 1(3x) 43(1x) 27(1x)
	-15 5-7 5-7 5-7
Corpor 4.0(1x) 9(1x) 6(1x) 6(1x) 2(2x) 8	(1x) 2(12x) 55(1x) 39(1x)
	7-19 8-23-22 8-7-19 8-7-19
Scoreless Streaks	Adv. Stats
	/Str% GB/FB LD% HR/FB
Longest 4.2 4/7-4/25 0H, 1BB, 7K 15	5.7% 2.8 11.8% 0.5
Arsenal: 4 Seam/92-96 Change/83-87	Slider/80-82 Cutter/89-92

Arserfai: 4 Seart/192-36 Critarige/35-7 Sidd/70-7-2 Cutter/09-32 Cutte

XAVIE	R A	100	RE					F	?∕R 6′2″		5 1/7/1999 2019 (TEX)
	La	ist Five G	ames	(^GS /	*GF)				Splits ()	Nith BO	N)
Date	Dec	IP(Pit)	R/ER			BB	IR/S	Split		HR	K/BB
4-11 v AKR	ND*	2.0(36)	2/2	5/0) 3	/0	0/0	Hom	e .292	0	2.2
4-18 @ ALT	ND	0.2(28)	4/4	3/*	2	/1	2/2	Awa	.600	1	2
4-26 v RIC	ND*	1.0(21)	0/0	0/0) 3	/1	0/0	VLH	.250	0	2.3
5-2 v ERI	ND	1.2(36)	1/1	2/0) 2	/1	1/1	VRH	462	1	2
5-6 v ERI	ND	1.1(34)	0/0	0/0) 3	/3	2/1	RISE	.545	1	1
					Career S	Stats					
Yr	W-L	Sv/O/H	ERA	GP/S	S/F I	P ł	K/BB	R/EF	R H/HR	WHIP	HBP/WP
2017	0-0	2/2/0	3.60	12/0	/6 15	5.0	17/8	8/6	15/0	1.53	2/3
2018	0-1	0/1/0	5.30	13/0	/6 18	3.2 2	21/10	12/1	1 20/2	1.61	1/4
2019	2-1	0/0/0	5.59	9/4/	0 19	9.1 1	16/11	13/12	2 18/1	1.50	1/4
2021	2-4	0/0/3	5.97	21/3	/7 37	7.2 5	50/25	29/2	5 27/7	1.38	4/5
2022	2-4	10/10/1	1.36	30/0/	26 33	3.0 5	58/15	11/5	18/1	1.00	2/8
2023	0-0	0/0/0	9.45	5/0/	2 6	.2	13/6	7/7	10/1	2.40	0/1
Career	6-10	12/13/4	4.56	90/7	47 13	0.1 1	75/75	5 80/66	5 108/12	2 1.40	10/25
					High	s					
	IP	н		R	ER	HR		K	BB	Pit	Stk
Season	2.0(1	1x) 5(1	x) 4	4(1x)	4(1x)	1(1x	()	3(3x)	3(1x)	36(2x)	26(1x)
Season	4-1	1´ 4`-1	1´	4-18	4 - 18	4-18	Ś	<u>5</u> -6	<u>5-6</u>	5-2 ´	4-11
Career	4.0(4			5(3x)	5(2x)	3(1x	()	7(1x)	5(1x)	66(1x)	39(2x)
Galeel	5-2Ò-	-21 7-15	-19 7-	20-21	7-20-21	7-20-2	Ź1 5	i-14-21	7-25-21	5-26-21	5-26-21
		Scorele	ss Stre	eaks					Adv.	Stats	
Active	1.0		5/2-			BB, 1K		SwStr%	GB/FB	LD%	HR/FB
Longest	1.0)	5/2-		0H, 1	BB, 1K		19.8%	1.0	33.3%	0.2
Arsena	al:	4 S	eam/9	3-95	Chang	e/80-83	3	Slider/8	30-83		

Ariserial: 4 Oeaning Job Charge Order System among players with at least 30 innings in 2022. Had the second-most saves across the Orioles' system among players with at least 30 innings in 2022. Had the second-most saves across the Orioles' system among players with at least 30 innings in 2022. Had the second-most saves across the Orioles' system among players with at least 30 innings loyd and Peter Van Loon on 6/18/2022 where he contributed a scoreless ninth inning. Did not allow an earned run in 6 of final 17 appearances (18.1 innings) in 2022, after recording two shutout innings and a save in postseason action for first-half champion High-A Aberdeen. Named SAL 2022 Postseason All-Star. // Began 2021 wilk Single-A Delmarva, posting a 2.89 ERA through 18.2 linnings, before promotion to Aberdeen on 6/25/2021. Allowed 19 earned runs in as many innings for the IronBirds. // Pitched to a 5.59 ERA through 19.1 innings in 2019 for the GCL Orioles. Never appeared for Twins organization but pitched in 25 games in the Texas Rangers organization across the Arizona Complex League and Single-A short season Spokane after being selected by Texas in the 16th round in the 2017 draft.

									R/I	₹ 6′3″	220 LBS	3/9/1998
HOUS	ΙΟ	ΝΚ)	1				Dr				Mississippi)
	La	ist Five G	ames ((^GS / *	*GF)					Splits (V	Vith BOV	N)
Date	Dec	IP(Pit)	R/ER	H/H	R ′ K/	BB	IR/S		Split	BAÀ	HR	΄ K/BΒ
4-7 @ HFD	Н	4.0(64)	2/2	4/1		/2	0/0		Home		3	2.2
4-14 v AKR	ND	2.2(74)	3/3	4/2		/3	0/0		Away		1	1
4-25 v RIC	ND^	4.0(63)	0/0	1/0		i/1	0/0		vLHÞ		2	1.5
5-3 v ERI	ND	4.0(67)	3/3	4/1	3	5/1	0/0		vRHP		2	2.3
									RISP	.182	2	3
					Career S							
Yr	W-L	Sv/O/H	ERA	GP/S		P	K/BE		R/ER	H/HR		HBP/WP
2019	4-0	0/0/1	1.42	10/4		1.2	39/13		5/5	19/1	1.01	0/0
2021	8-4	2/2/0	4.54	23/10		1.1	77/3		48/41	69/8	1.23	4/7
2022	10-5	0/0/0	4.49	26/16		0.1	108/4		53/50			4/5
2023	0-0	0/0/1	4.91	4/1/		4.2	13/7		8/8	13/4	1.36	1/1
Career	22-9	2/2/2	4.11	63/31			237/9	13	114/10	4 194/23	3 1.26	9/13
					High							
	IP			R	ER		IR		K	BB	Pit	Stk
Season	4.0(3			3(2x)	3(2x)		1x)		(1x)	3(1x)	74(1x)	42(1x)
000000	5-3			5-3	5-3		-14		-25	4-14	4-14	4-25
Career	5.2(1			6(4x)	6(4x)		4x)		(1x)	4(2x)	86(1x)	54(1x)
	5-11-2			-21-22	6-21-22	4-14	4-23	<u>6-1</u>	5-22 8		5-17-22	5-17-22
Asting	0.0	Scorele			400.0	~		2	250/	Adv. S		10/50
Active	3.0) 4/7-P	res	11	H, 1BB, 2	2K	-			GB/FB	LD%	HR/FB
Longest									.9%	1.1	12.8%	0.3
4 Seam/9	90-93	Cha	ange/7	8-81	Curve	3/70-7	/3		Slider/8	J-82	Cutte	r/83-86

A Searing-0-50 Curver/10-57 Curver/10-573 Curver/10-573 Curver/10-573 Curver/10-500 Curver/10-500 Cone of the Corloes' mion league arms to throw over 80 innings each of the past two seasons. // Fifth most innings, eighth most strikeouts and second most wins across the Orioles' system in 2022. // Struck out a career-high eight in four shutout, one-hit innings against Jersey Shore on June 15. Allowed only one earned run across his last 29.2 innings of the season, including four scoreless innings across two postseason outings. // Also spent 2019 in Aberdeen when it was the Single-A short esason affiliate of the Orioles, before spending 2020 in Single-A Delmarva. // Pitched in both a starting and relief role for three seasons at 00e Miss after growing up and attending high school in Oxford. Name a Freshman All-American in 2017, with a staff low 1.75 ERA. // Had a 20-strikeout complete game for Elmira in the Perfect Game Collegiate Baseball League in the summer of 2017.

KADE STROWD

L/L | 6'4" | 180 LBS | 9/23/1996

R/R | 6'2" | 200 LBS | 9/17/1997 DRAFT - 12TH RD 2019 (WEST

								~	KAFI -	12111 KD 2	019 (1123	I VIRGINIA)
	La	st Five G	ames	(^GS /	*GF)					Splits (With BO	V)
Date	Dec	IP(Pit)	R/ER			K/BB	IR/		Split			K/BB
4-18 @ ALT	ND*	3.0(37)	0/0	0/0		1/1	0/0		Home			1
4-23 @ ALT	L*	1.2(31)	1/1	1/0)	1/2	0/0)	Away			0.8
4-27 v RIC	ND	0.2(30)	4/0	2/0)	0/2	0/0)	VLHÉ	.211	0	0.8
5-3 v ERI	ND	0.1(25)	5/5	5/1	1	1/1	0/0)	VRHF	D.238	1	1
5-6 v ERI	ND	2.1(43)	1/1	1/0)	4/1	2/2	2	RISF	.286	0	0.8
					Caree	r Stat	ts					
Yr	W-L	Sv/O/H	ERA	GP/S	S/F	IP	K/B	В	R/EF	R H/HR	WHIP	HBP/WP
2019	2-0	3/3/1	0.00	13/1		17.0	19/	7	1/0	11/0	1.06	0/3
2021	0-3	1/3/4	8.05	21/1	/4	38.0	45/1	15	34/34	47/6	1.63	2/6
2022	2-1	1/1/2	1.06	13/1	/7	17.0	24/	6	6/2	10/2	0.94	1/1
2023	0-1	0/0/1	6.10	7/0	2	10.1	9/1	0	13/7	9/1	1.84	1/1
Career	4-5	5/7/8	4.70	54/3	/24	82.1	97/3	38	54/43	3 77/9	1.40	4/11
					Hig	ghs						
	IP			R	ER	-	HR		K	BB	Pit	Stk
Season	3.0(1		x) :	5(1x)	5(1x) '	1(1x)	4(1x)	2(3x)	43(1x)	23(1x)
Season	4-1			5-3	5-3		5-3	5	6-6	4-27	5-6	5-6
Career	3.0(3	3x) 8(1		6(1x)	6(1x) 1	2(1x)	5(1x)	3(3x)	57(1x)	41(1x)
Caleel	4-18-	23 7-16	-21 7-	16-21	7-16-2	<u>21</u> 5-	-18-21	7-1	6-21	4-15-22	7-16-21	7-16-21
		Scorele	ss Stre	eaks						Adv.	Stats	
Active									Str%	GB/FB	LD%	HR/FB
Longest	5.0) 4	/13-4/	23	0H,	3BB,	, 2K	6.	3%	1.7	7.7%	0.1
Arsen			4 Sear			Chang			Cur			ider

Arsertial. A search of the sea school history

				_				D /			10/6/1998
CARLO)S '	TAV	ER/	4	I	DRAFT - 5	гн Ro				ARLINGTON)
	La	ast Five G	iames ('^GS / *(GF)				Splits (V	Vith BO	N)
Date	Dec	IP(Pit)	R/ER	H/HF	κ΄ K/I	3B IF	s/s	Split		HR	K/BB
4-12 v AKR	Н	3.0(58)	1/1	2/1	3/	2 0	/0	Home	.256	3	1.5
4-19 @ ALT	ND^	4.1(75)	2/2	2/0	5/	3 0	/0	Away	.143	0	1.6
4-26 v RIC	ND	2.2(70)	5/4	5/0	3/	3 0	/0	VLHÉ	.200	1	3
5-3 v ERI	L^	3.2(73)	4/4	3/2	3/	/1 0	/0	VRHF	261 °	2	0.8
5-9 @ HBG	ND	2.0(57)	3/2	4/0	3/	3 0	/0	RISP	.385	1	1
				(Career S						
Yr	W-L	Sv/O/H	ERA	GP/S/	F II	P K/	BB	R/ER	H/HR	WHIP	HBP/WP
2021	0-0	0/0/0	2.25	6/3/0) 12	.0 13	/12	3/3	4/0	1.33	0/3
2022	3-3	0/0/0	4.40	16/16			/34	28/28	43/8	1.34	2/2
2023	0-1	0/0/1	7.47	5/2/0			/12	15/13	16/3	1.79	1/3
Career	3-4	0/0/1	4.66	27/21	/0 85	i.0 11'	/58	46/44	63/11	1.42	3/8
					High	S					
	IP	, н		R	ER	HR		K	BB	Pit	Stk
Season	4.1(1x) 5(1	x) 5	5(1x)	4(2x)	2(1x)	5	(1x)	3(3x)	75(1x)	45(1x)
Season	4-1			4-26	5-3	5-3		l-19	5-9	4-19	5-3
Career	6.0(7(1x)	7(1x)	2(3x)		D(1x)	6(1x)	87(1x)	53(2x)
Career	6-8-			-1-22	6-1-22	5-3-23	6-1	14-22	9-3-21	6-8-22	6-8-22
		Scorele	ss Stre	aks					Adv. S		
Active									GB/FB	LD%	HR/FB
Longest							11	1.6%	0.7	17.9%	0.2
Arsen	al:	4 5	seam/9	3-95	Chang	e/82-86		Curve/7	78-80	Slide	r/84-88

Ninth most starts in the Orioles' system in 2022. // Had a stellar month of May, where he pitched to a 0.49 ERA and held opponents to a .0.98 average - was named South Atlantic League Pitcher of the Month. Struggled in the two months afterward, moving on-and-off the 7-day injured list while posting a 6.57 ERA through June and July, before being placed on the injured list for the remainder of the season on August 4. Control issues also resurfaced in June in July with twice as many walks in each month as the had in April or May. // Pitched two seasons Texas-Artington, where he set a single-season program record for strikeouts as a junior in 2021 with 117. Also pitched nine no-hit inning as part of an 11-inning combined no-hitter against Little Rock on May 1. // Transferred to UT-Artington from Weatherford College in 2020, after pitching at Weatherford for two seasons.

PETER			00	N							2/18/1999
								DRAFT -	Splits (V		(UC IRVINE)
Date	Dec	ISt Five G	R/ER				IR/S	Split	BAA	HR	K/BB
4-8 @ HFD	ND	2.0(26)	1/1	2/0			0/0	Home		1	3
4-29 v RIC	ND [^]	2.0(20)	0/0	1/0			0/0	Away		0	
5-6 v ERI	ND^	2.0(34)	1/1	2/1			0/0			0	4
3-0 VERI	ND.	2.0(40)	1/1	2/1	3/	2	0/0			1	3
								RISF		0	
-					Career S	State		I NOF	.200	0	
Yr	W-L	Sv/O/H	ERA	GP/S			K/BB	R/EF	H/HR	WHIP	HBP/WP
2021	0-1	0/1/1	3.46	6/2/			16/0	5/5	11/1	0.85	0/1
2022	11-4	0/0/0	3.25	24/14			7/32	37/32		1.26	7/2
2023	0-0	0/0/0	3.00	3/2/			7/2	2/2	5/1	1.17	0/0
Career	11-5	0/1/1	3.26	33/18			20/34	44/39		1.21	7/3
00.00.		0/ 1/ 1	0.20	00/10	High		20/01	1 1/00	00/0		
	IP	Н		R	ER	HR		К	BB	Pit	Stk
0	2.0(3	3x) 2(2	x) '	1(2x)	1(2x)	1(1x		s(2x)	2(1x)	40(1x)	24(1x)
Season	5-6			5-6	5-6	5-6		5-6	5-6	5-6	5-6
Corres	6.0(1	(x) 6(2	x) 5	5(1x)	4(1x)	2(2x	3) 8	(1x)	4(1x)	87(1x)	55(1x)
Career	6-30-	22 7-31		13-22	7-13-22	7-24-2	22 5-	19-22	9-1-22	9-1-22	6-30-22
		Scorele	ss Stre	eaks					Adv. S	Stats	
Active								vStr%	GB/FB	LD%	HR/FB
Longest							1:	3.0%	0.6	42.9%	0.2
Arsen	al:	4 S	eam/9	3-97	Splitte	r/84-87	,	Slider/7	78-80	Cutte	r/86-88

Arsena: 4 Seam/93-9/ Splitter/94-8/ Slitter/74-80 Clitter/786-88 Clitter/86-88 Clitter

BATTING INFORMATION

QUALIFIED BATTING LEADERS

Player	AVG	Player	HR	Player	RBI	Player	SB	Player	OPS
Cesar Prieto	.380	Heston Kjerstad	8	Heston Kjerstad	14	Donta' Williams	5	Heston Kjerstad	.997
Heston Kjerstad	.289	Zach Watson	4	John Rhodes	14	Zach Watson	4	Cesar Prieto	.922
Coby Mayo	.267	Billy Cook	3	Zach Watson	14	Billy Cook	3	Coby Mayo	.889
Zach Watson	.241	Coby Mayo	3	Billy Cook	12	Heston Kjerstad	3	Zach Watson	.717
Billy Cook	.184	Cesar Prieto	2	Coby Mayo	10	Cesar Prieto	3	Billy Cook	.598
Player	2B	Player	3B	Player	XBH	Player	К	Player	BB
Coby Mayo	8	Heston Kjerstad	2	Heston Kjerstad	14	Billy Cook	28	Coby Mayo	17
Cesar Prieto	7	Coby Mayo	1	Coby Mayo	12	Coby Mayo	25	Donta' Williams	11
Heston Kjerstad	4			Cesar Prieto	9	Donta' Williams	24	Billy Cook	9
Ramon Rodriguez	4			Zach Watson	8	John Rhodes	21	Heston Kjerstad	9
Zach Watson	4			Billy Cook	6	Heston Kjerstad	19	Ramon Rodriguez	9

GAMES BY LINEU	P Positio	ON (OPS)								NUL	rı-H	IT G	- 1	Nul	тı-R	BI G		Ном	Ru	л Т	RACI	KER		
Player	1st	2nd	3rd	4th	5th	6th	7th	8th	9th	2 H	3 H	4+ H	Tot H	2 RBI	3 RBI	4+ RBI	Tot RBI	Solo	2R	3R	GS	Tot	GA Tie	Last
Billy Cook	6 (.507)			3 (.808)	2 (.125)	5 (.960)	5 (.611)		3 (.111)	2	1		3	1	3		4		2	1		3	1	5/7 v ERI
Randy Florentino					1 (.000)	1 (1.000)		2 (.393)	6 (.200)				0				0					0		
Shayne Fontana				1 (.000)	3 (.717)		2 (.873)	1 (1.000)		2			2				0					0		
Heston Kjerstad	7 (.751)	17 (1.116)	1 (.333)							8	1		9	3	1		4	8				8	3	5/5 v ERI
Gilbert Lara					1 (1.750)	1 (.000)	4 (.867)	2 (.250)	8 (.452)	4	1		5	2	1		3			1		1	1	5/7 v ERI
Coby Mayo	1 (.400)	10 (.920)	14 (.952)	1 (.200)						5	5		10	1	1		2	3				3	1	4/19 @ ALT
Connor Pavolony								4 (.250)	1 (.000)				0				0					0		
Erison Placencia								1 (.500)					0				0					0		
Cesar Prieto	7 (.785)	1 (1.500)	10 (.915)	9 (.990)						8	5		13	1	1		2	1	1			2	2	5/4 v ERI
John Rhodes			1 (.400)	2 (.572)	11 (.549)	3 (.899)				4			4	3	1		4		1			1	1	4/9 @ HFD
Ramon Rodriguez			1 (2.083)	1 (2.333)	3 (.091)		4 (.393)	5 (.801)	2 (1.000)	2	1		3				0					0		
Noelberth Romero							2 (.286)	1 (.000)	5 (.367)	1			1				0					0		
Anthony Servideo						1 (.000)	1 (.500)	2 (.286)	3 (.444)	1			1				0					0		
Jacob Teter				1 (1.000)		3 (.666)	6 (.262)	9 (.531)	1 (.500)	3			3				0					0		
Zach Watson	5 (.768)			7 (.491)	3 (1.326)	4 (.462)	1 (.500)		1 (1.250)	4			4	2	2		4	2	2			4	1	5/6 v ERI
Donta' Williams	1 (.000)			3 (1.042)	4 (.118)	10 (.449)	2 (.619)	1 (.750)		1			1		1	1	2					0		
Team Totals										45	14	0	59	13	11	1	25	14	6	2	0	22	10 0	

FIELDING STATISTICS

LF		CF	RF
John Rhodes 10 10 1 0 1.0 Zach Watson 5 5 0 0 1.0 Donta' Williams 4 4 0 0 1.0 Shayne Fontana 3 3 1 0 1.0 Heston Kjerstad 2 2 0 1 7.0 Billy Cook 2 2 0 1 1.0	Id% Name Donta' Williams 000 Zach Watson 000 Billy Cook 000 000 000 000	G GS A E Fld% 14 14 0 0 1.000 11 10 1 1 .969 3 3 1 0 1.000	Name G GS A E Fld% Billy Cook 10 10 2 1 .917 Heston Kjerstad 10 10 0 0 1.000 John Rhodes 4 4 0 0 1.000 Zach Watson 2 2 0 0 1.000 Donta' Williams 1 1 0 0 .000
	SSNameGGSDPEFld%Gilbert Lara161694.938Cesar Prieto7722.909Anthony Servideo44001.000	2BNameGGSDPECesar Prieto121252Noelberth Romero6642Billy Cook6613Anthony Servideo3341	Fld% .969 .909 .903 .933
Coby Mayo 21 21 3 5 .8 Cesar Prieto 6 5 1 0 1.0	Id% 889 000 000	C CS SR% DR E EId% ERA CL	1B Name G GS DP E FId% Jacob Teter 18 17 12 1 .992 Heston Kjerstad 7 7 6 2 .967 Coby Mayo 2 2 1 0 1.000 Shayne Fontana 1 1 0 0 1.000

Name	G	GS	SB	CS	SB%	PB	Е	Fld%	ERA	CI
Ramon Rodriguez	15	14	11	3	.786	1	1	.992	3.78	0
Randy Florentino	10	8	13	2	.867	2	2	.978	6.72	0
Connor Pavolony	5	5	3	3	.500	1	0	1.000	2.51	0
			-				-			-

BATTING INFORMATION

BILLY COOK

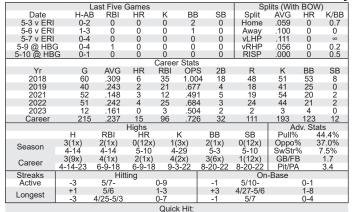
							DRAFT * 10	IH KD 20	21 (PEP	PERDINE)
		Last Five	Games				Sp	lits (With	n BOW	()
Date	H-A	B RBI	HR	K	BB	SB	Split	AÙG	HR	′ K/BB
5-5 v ERI	1-4		0	1	0	0	Home	.231	3	3.1
5-6 v ERI	2-4		1	0	0	0	Away	.114	0	3
5-7 v ERI	3-4		1	0	0	0	VLHP	.211	1	2.6
5-9 @ HBC	G 0-4		0	2	0	0	VRHP	.176	2	3.3
5-10 @ HB	G 1-3	0	0	1	1	0	RISP	.280	2	2.2
					r Stats					
Yr	G	AVG	HR	RBI	OPS		R	K	BB	SB
2021	29		6	29	.819	8	20	41	9	10
2022	112		15	65	.720		49	139	34	25
2023	24	.184	3	12	.598	3 3	14	28	9	3
Career	165	5 .224	24	106	.721	32	83	208	52	38
			Highs					A	dv. Sta	ts
	н	RBI	HR		K	BB	SB	Pull%	5 3	5.1%
Season	3(1x)	3(3x)	1(3x)	3((2x)	1(9x)	1(3x)	Oppo ⁹	% 3	5.1%
Season	5-7	Ś-7´	Ś-7		5-2	5-10	4-21	SwStr	% 1	2.6%
Career	4(1x)	9(1x)	3(1x)	4((6x)	2(6x)	2(5x)	GB/FI	3	0.5
Caleel	9-4-21	9-4-21	9-4-21	5-2	1-22	8-27-22	8-31-22	Pit/PA	4	4
Streaks			ting					-Base		
Active	+1	5/10-		1-3		+1	5/10-		1-3	
Longest	+5	5/3-5/7		9-19		+8	4/6-4/16		5-33	
Longest	-5	4/15-4/20)-16		-3	4/23-4/25		0-12	
	C	Juick Hit: 2	2 SB in 1	st 2G	of sea	son, only	one since			

Quick Hit: 2 SB in 1st 2G of season, only one since Finished with the second-most triples, fourth-most stolen bases, and sixth most strikeouts across the Orioles' system in 2022, Also finished with the seventh-most extra-base hits, eighth-most home runs and RBI, and inithmost doubles, all with the sevent h-most games played across the system. // Had best month of the season in August, where he hit .305 with five home runs, 21 RBI, seven stolen bases, and a .977 OPS. // Hit .263 (5-for-19) with a double, four RBI and three stolen bases in postseason action with High-AAberdeen. // Began 2021 season with seven games in the Florida Complex League before being promoted to Single-A Delmarva on August 17. Batted .258 for the Shorebirds across 22 games with six home runs, 25 RBI and seven steals. Had a historic three home run, nine RBI performance, which included two grand slams, for the Shorebirds on September 4, 2021, against the Carolina Mudcats. // Regular starter all four years at Pepperdine, where he finished ninth in program history with 26 home runs, including a conference-leading 17 as a senior in 2021. Had a three-home run performance on May 22 against BYU.

RANDY FLORENTINO

L/R | 5'11" | 182 LBS | 7/5/2000 MILB FREE Agent - 2023

R/R | 6'1" | 200 LBS | 1/7/1999



Began 2023 in Single-A Delmarva, where he went 3-for-4 at the plate with a double and 2 RBI in a single game of action on 4/14. // Claimed by the Orloles' organization off waivers from the Texas Rangers' system on 12/7/22. // Spent all of 2022 at High-A Hickory, where he hit. 242 in 51 games with four home runs and 25 runs batted in. // Spent 2021 at Single-A Down East. Hit. 148 in 52 games, with just three home runs and 12 runs batted in. // The majority of his 2019 season was played with the AL Rangers, where he hit. 243 in 39 games, and was promoted to Short-A Spokane at the end of the season, where he only featured in one contest. // Was a DSL All-Star in 2018, when he hit. 309 in 60 games, with 29 of his 59 hits going for extra bases. // Signed by the Rangers as an international free agent in July of 2017 out of San Juan De La Manguana in the Dominican Republic.

HESTON KJERSTAD

L/R | 6'3" | 205 LBS | 2/12/1999

ILJIC		LUS	Ind			DRAF	T - 1ST RD 2	2020, #2 0	VR (AF	RKANSAS)
		Last Five C	Games				Sp	lits (With	BOW	/)
Date	H-AI	3 RBI	HR	K	BB	SB	Split	AÙG	HR	K/BB
5-4 v ERI	2-5	3	1	0	0	0	Home	.339	7	2.4
5-5 v ERI	2-3		1	0	1	0	Away	.200	1	1.7
5-6 v ERI	2-5		0	1	0	0	VLHP	.348	0	2
5-9 @ HBC			0	0	0	0	VRHP	.270	8	2.1
5-10 @ HB	G 0-3	0	0	2	1	0	RISP	.158	0	4
_					r Stats					
Yr	G	AVG	HR	RBI	OPS		R	K	BB	SB
2022	65	.309	5	37	.851		45	64	29	1
2023	25	.289	8	14	.997		18	19	9	3
Career	90	.303	13	51	.893	21	63	83	38	4
			Highs						lv. Sta	
	н	RBI	HR		K	BB	SB	Pull%		39.7%
Season	3(1x)	3(1x)	1(8x)		(4x)	2(1x)	1(3x)	Oppo%		28.2%
0000000	4-13	5-4	5-5		-10	4-7	4-16	SwStr%		6.0%
Career	3(6x)	3(3x)	1(13x)	4	(1x)	2(6x)	1(4x)	GB/FE		1.1
	<u>4-13-23</u>	5-4-23	5-5-23	7-2	8-22	4-7-23	4-16-23	Pit/PA		3.6
Streaks		Hitt						-Base		
Active	-1	5/10-		0-3		+15	4/20-		17-57	
Longest	+6	5/2-5/9		3-27		+15	4/20-		17-57	
209001	-2	4/23-4/26		0-7		-1	4/18		0-4	
Qu	ick Hit: All	eight hom	e runs h	ave b	een so	lo. Four h	nave come	e leading	off	

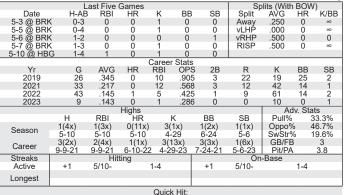
Quick Hit: All eight home runs have been solo. Four have come leading off Enters 2023 as the No. 6 overall prospect in the Orioles' system, and the 80th overall prospect in baseball, per MLB.com // Went 12-for-27 (.444 BA) for the Orioles in Spring Training, including hitting two home runs in his spring training debut, finishing with a team-high three // 2022 Arizona Fall League MVP, where he slashed 30 Originization All-Staro the Orioles in Spring Training, including hitting two home runs in of originization All-Staro the Orioles in Spring Training, including hitting two home runs in of Originization All-Staro the Orioles of Staro Staro Staro Staro Staro Staro Staro Originization All-Staro the Orioles of 2022 with a hamsting injury sustained in Spring Training, Upon activation on 6/10, hit 463 with a 1.201 OPS and 17 RBI for Delmarva in 22 games, before being promoted to Aberdeen on 7/13. Struggled to maintain torrid offensive pace with the IronBirds but finished the regular season going 9-for-31 with four extra base hits before going 6-for-32 with six RBI in six postseason contests. // Did not participate in game action each of his first two seasons with the organization, due to myocardits. Did not make professional debut until two years and nor day after his draft selection. // Selected second overall by the Orioles in 2020 out of Arkansas. Was a three-year starter for the Razorbacks, finishing with a career -343 BA, 2019, 2x Golden Spikes Watch List (2019, 2020), Preseason First Team All-American (2020), Freshman All-American and SEC Freshman of the Year (2018). Made College World Series with Razorbacks, including the Finals in 2018. // Selected in the 36th round of the 2017 MLB Draft by Seattle prior to deciding to play at Arkansas.

R/R | 6'5" | 215 LBS | 12/10/2001 **COBY MAYO** DRAFT - 4TH RD 2020 (MARJORY STONEMAN DOUGLAS HS) Last Five Games Splits (With BOW) H-AB Date RBI HR BB SE Split AÙG K/BB 5-4 v ERI 5-6 v ERI 5-7 v ERI 0 Home 268 0 3-4 0 0 0 0 0 0 000 Away vLHP .265 0-2 1.5 1.4 õ 5-9 @ HBG 5-10 @ HBG VRHF 329 250 0-3 ñ ñ RISE 1 Career RBI Stats OPS G AVG HR 2B R BB SB .319 29 40 2021 53 104 9 41 98 14 20 46 40 11 .782 2022 19 69 72 15 114 50 267 26 10 3 31 Career 183 .270 120 852 42 133 179 16 86 Highs Adv. Pull% Oppo% SwStr% State 47.6% 23.8% RB RB SE 3(1x) 1(3x) 4-19 3(1x) 4-26 0(28x) 3(1x) 5-4 2(5x) 5-10 Season **Š-10** 10.0% 4(2x) 9-8-22 3(2x) 9-11-2 2(2x) 8-6-21 GB/FB Pit/PA 3(9x) 6(1x) 2(3x)0.9 Career 5-4-23 5-19-22 <u>9-15-2</u> Streaks Hitting On-Base 5/10 Active -1 0-2 +2 5/9-1-4 +4 4/23-4/29 5-13 +8 4/23-5/5 10-26 Longest 4/11-4/13 0-14, 3K 4/11-4/12 0-9, 2K -3 Quick Hit:

Quick Hit: 5 for 18 with 3 doubles for the Orioles in 2023 Spring Training, including multiple balls with an exit velo above 109 mph – ore of only two Orioles to do so on record this spring, // Enters 2023 beason as the 10th overall Orioles prospect and the No. 9 third base prospect in baseball, per MLB Projenie // Finished 2022 tied for the third-most home runs across the Orioles' system, along with the sixth-most RBI and the eighth-most 2RH despite missing 36 games. Also had the system's eighth-beast slugging percentage last season. 17 errors were fifth-most in the Orioles' system. His 7 errors for Bowie were third-most on the Baysox. // Promoted to Bowie on 6/28, but only featured in three games before being put on the IL on 7/11 through 8/0 due to back spasms. Had a career-high 6 RBI against Akron on 9/15 – had two hits on the night, including a grand slam. // Began the season with High-A Aberdeen, slashing .250/326/479 in 63 games with 13 home runs and 42 RBI. Half of his hits (32 of 64) were for extra bases. // Split time in 2021 between the FCL Orioles and Single-A Delmarva. Earned promotion to the Shorebirds on 8/17 after hitting .329 in 26 games between the FCL Orioles and Single Maley Stoneman Douglas HS in Florida, the same school that three-time All-Star Anthrony Rizzo attended, in addiory Stoneman Douglas HS in Florida, the same school that three-time All-Star Anthrony Rizzo attended, in addior to Marins starting pitcher Jesus Luzardo. Mayo was originally committed to play at the University of Florida before signing.

ERISON PLACENCIA

R/R | 6'1" | 170 LBS | 12/31/2001 INTERNATIONA FREE AGENT - 2019



CUICK ThL: Opened 2023 season with High-A Aberdeen. Made season debut on 4/21 after beginning season on development list. // Spent 2022 rotating amongst Aberdeen. Single-A Delmarva, and the FCL Orioles. Played 21 games for Delmarva, 20 for Aberdeen, and two for the FCL Orioles, but hit no higher than . 164 at any individual level. Lone professional home run came for Aberdeen on 6/10 as a go-ahead solo shot in the eighth to clinch a 4-3 win over Brooklyn. // Spent all of 2021 with the GCL Orioles but was limited to 33 games after being placed on the injured list from late July to mid-August. // Spent 2019 playing in the Dominican Summer League after signing for the Orioles in July out of the Dominican Republic.

CESAR	R PRI	ETO						'9" 175 L IONAL FRE		
	L	ast Five	Games	Sp	lits (With	BOW	()			
Date	H-AE	B RBI	HR	K	BB	SB	B Split AV		HR	K/BB
5-5 v ERI	2-3	0	0	0	1	0	Home			0.7
5-6 v ERI	2-5	0	0	0	0	0	Away	.476	0	1
5-7 v ERI	1-2	1	0	0	0	0	VLHÝ	.241	0	1
5-9 @ HBC	G 3-5	0	0	1	0	0	VRHP	.430	2	0.8
5-10 @ HB		0	0	0	0	Ó	RISP	.292	1	3
			0	Career	Stats					
Yr	G	AVG	HR	RBI	OPS	6 2B	R	К	BB	SB
2022	115	.273	11	57	.718	8 28	57	74	20	5
2023	27	.380	2	10	.922	2 7	14	6	7	3
Career	142	.293	13	67	.756	35	71	80	27	8
			Highs					Ad	v. Sta	ts
	Н	RBI	HR	ĸ	(BB	SB	Pull%		4.9%
0	3(5x)	3(1x)	1(2x)	1(6	Sx)	2(1x)	1(3x)	Oppo%	. 3	36.7%
Season	5-9	4-7	<u>5</u> -4	5-		4-19	4-25	SwStr%		6.2%
0	4(2x)	5(1x)	2(1x)	2(1	5x)	2(2x)	1(8x)	GB/FB		1.8
Career	6-30-22	6-29-22	4-22-22	9-15	5-22	4-19-23	4-25-23	Pit/PA		3.2
Streaks			On	-Base						
Active	+8	5/2-	ting 14	1-32		+8	5/2-	1	4-32	
Longoot	+11	4/7-4/20	20-4	5, HR		+11	4/7-4/20	20-	45, H	R
Longest	-1	4/27	()-4		-1	4/27		0-4	
Qı	uick Hit: Ha	ad B2B 3H	l games i	n 2nd	and 3	Brd game	of the sea	son, 5 tot	al	

Quick Hit: Had B2B 3H games in 2nd and 3rd game of the season, 5 total Enters the 2023 season as the No. 18 overall prospect in the Orioles' system, per MLB Pipeline. // 2023 NRI– 3-for-14 in game action. // Hit. 189 in 10 games for Scottsdale in the 2022 Arizona Fall League, with five of his ten hits being for extra bases. // Tenth in Orioles' system in overall average and fifth in doubles. // 22 doubles for Bowie was third-highest total on Baysox in 2022. // Hit. 221 overall vs LHP and. 285 vs RHP. // Spent inne days on the injured List early May with a Grade 1 Hamsting Sprain. // 2022 was his professional season in America. Opened the year with High-A Aberdeen, and slashed. 340/.381/.619 with seven home runs and 20 RBI in 25 games. Finished his stint in High-A with a 10-game hit streak. Upon promotion, saw his average drop each of his four months in Bowie starting in June, going from. 281 to hitting, 163 in September, but maintained steady power numbers, despite being heralded as more of a contact hitter prior to signing with the Orioles. // Played for parts of four seasons in the Cuban National Series, the primary professional league in the country. He played most of his career with Elefantes de Cienfuegos in his hometown. In his complete foreign career, he slashed. 370/.433/.520 with 11 home runs and 39 runs driven in over 157 games. He was amid a league-excord 4-4 game hitting streak when his career in Cuba ended upon defecting. // Played with the Cuban National Team or four seasons, before defecting on May 27th, 2021, when the Cuban National Team arrived in Miami to complete the 2021 Olympic Baseball Qualifiers. // Upon arriving in the United States, trained with 10-year MLB vet Andres Blanco as a fielding coach.

BATTING INFORMATION

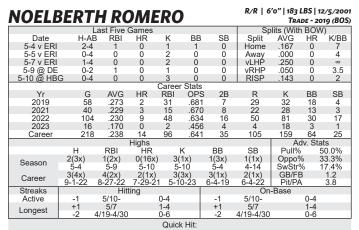
RAMON RODRIGUEZ

Last Five Games Splits (With BOW)													
Date	H-A		HR	K	BB		Split	AÝG	HR	K/BB			
5-2 v ERI	2-4		0	0	0	0	Home	.310	0	0.6			
5-4 v ERI	0-5		0	0	0	0	Away	.176	0	0			
5-5 v ERI	3-3		0	0	1	0	vLHĎ	.438	0	0.2			
5-7 v ERI	2-3		0	1	1	0	vRHP	.167	0	0.8			
5-10 @ HB	G 0-3	3 0	0	0	0	0	RISP	.125	0	0.3			
	-				r Stats		_						
Yr G AVG HR RBI OPS 2B R K BB S 2016 1 .000 0 0 .000 0 0 0 0 0													
2016	1	.000		0	0	0	0						
2017	32		2	24	.837	7 8	17	17	10	0			
2018	70		1	26	.582	2 9	22	30	22	0			
2019	36		3	16	.791		11	25	12	0			
2021	54	.253	5	29	.688	3 10	20	39	13	0			
2022	63		3	27	.676		26	27	15	7			
2023	16		0	2	.730		3	5	9	1			
Career	272	2 .263	14	124	.691	1 45	99	143	81	8			
			Highs						dv. Sta				
	Н	RBI	HR		K	BB	SB	Pull%		23.1%			
Season	3(1x)	1(2x)	0(16x)	- 20	(1x)	2(2x)	1(1x)	Oppo ⁹		6.2%			
00000	5-5	5-2	5-10		-14	4-16	4-25	SwStr		7.5%			
Career	4(1x)	4(3x)	2(1x)		(2x)	3(2x)	2(1x)	GB/FE		1.5			
	7-2-18	7-9-22	7-24-2	1 9-3	<u>3-21</u>	7-26-18	5-10-22	Pit/PA	۱	3.8			
Streaks			ting	0-4				-Base					
Active	-1	5/10-			-1	5/10-		0-4					
Longest	+2	5/5-5/9			+4	4/25-5/3		4-10					
3	-3	4/14-4/16)	0-7		-1	5/4		0-5				
				Quic	k Hit:								

R/R | 6'0" | 210 LBS | 10/30/1998

MILB FA - 2021

Curick Hit: Stats overall for the Baysox: 5-for-24, 3 doubles, RBI // 2023 Spring Training NRI – 1-for-3 at the plate in Grapefruit League action. // Participated in the Puerto Rican Winter League for the second straight season in 2022-23. Hit 148 in 26 games en route to a league championship with Indios de Mayaguez. // Had a brief stint in Triple-A Norfolk in the beginning of September, going 10-for-17 with a home run and 6 RBI in five games, but ended 2022 with a two-game came on Bowie, where he hit a pair of doubles in seven at-bats. Began the season with High-A Aberdeen, slashing. 257/320/361 in 31 games, hitting one home run and colleng 13 RBI. // Spent 2021 mostly split between Low-A Delmava and High-A Aberdeen but made three separate two-game stints with Bowie in July, August, and September, going a combined 3-for-17 with a double and an RBI. // Originally drafted by the Los Angeles Dodgers in the 30th round of the 2016 draft from the Puerto Rico Basebal/Academy, the same academy as Carlos Correa. // Has not played in more than 70 games in a single season in his career.



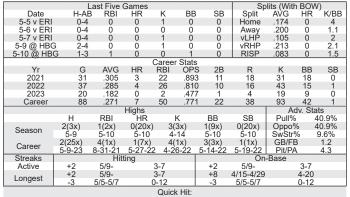
Began 2023 season with High-A Aberdeen. Went 6-for-23 (261) with three doubles and a stolen base through six games. // Spent all of 2022 at Single-A Delmarva. Hit 309 against left-handed pitching in 2022 (17-for-55). Played across the infield with five starts at first base, 29 starts at second base, 14 starts at shortstop, and 43 starts at third base. However, his 12 errors were second-most on Shorebirds. // Injured at the end of the 2021 season playing for the FCL Orioles, ending his season on 97. // Was acquired by Baltimore in July of 2019 alongside OF Eli Prado when the Orioles sent RHP Andrew Cashner to the Boston Red Sox. Split time in 2019 between the Dominican Summer League teams for both the Orioles and Red Sox organizations. // Signed by the Red Sox in July of 2018 as an international free agent out of Caracas, Venezuela

ANTH	ONY	SER	VID	E0)		L/R 5 Draft - 3	'10" 175 RD RD 202			
		ast Five	Games				Sp	lits (With	BOW	/)	
Date	H-AE	3 RBI	HR	Κ	BB	SB	Split	AÙG	HR	K/BB	
4-29 v RIC	0-3	0	0	3	0	0	Home	.167	0	00	
5-3 v ERI	1-4	0	0	2	0	0	Away	.000	0	0	
5-6 v ERI	0-4	0	0	3	0	0	VLHP	.286	0	00	
5-7 v ERI	2-3	0	0	1	0	0	VRHP	.118	0	00	
5-10 @ HB	G 0-0	0	0	0	0	0	RISP	.000	0	00	
					r Stats						
Yr G AVG HR RBI OPS 2B R K BB											
2021	20	.246	0	7	.800) 4	24	26	28	4	
2022			1	5	.459		6	33	16	0	
2023	18	.155	1	3	.534	4 1	11	32	12	0	
Career	62	.172	2	15	.599	96	41	91	56	4	
			Highs					Ad	v. Sta	ts	
	Н	RBI	ЪНR		K	BB	SB	Pull%	4	6.2%	
Season	2(2x)	2(1x)	1(1x)	50	(1x)	3(1x)	0(33x)	Oppo%	5 2	26.9%	
Season	5-7	4-21	4-21	8	-18	6-11	5-10	SwStr%	61	11.2%	
Career	3(1x)	3(1x)	1(2x)	50	(1x)	3(3x)	1(4x)	GB/FB		2.2	
Galeel	5-23-21	5-23-21	4-21-23	8-1	`8-Ź2	6-11-22	5-23-21	Pit/PA		4.5	
Streaks		Hit	ting					-Base			
Active	+2	5/3-		3-7		+2	5/3-		3-7		
Longest	+2	5/3- 4/27	3	3-7		+2 -1	5/3-		3-7		
Longest	-1	4/27		0-4							
	Quick Hit:										

Began season in Single-A Delmarva. // Last season, was promoted to Delmarva on 6/21/22 but was placed on injured list after just nine Single-A games on 7/16 with a groin strain. Activated on 8/9 but spent remainder of season with FCL Croices. // Spent all of 2021 with Single-A Delmarva but was limited to 20 games after being placed on the 7-day injured list on 6/5 and transferred to the 60-day injured list on 7/28 after being season with Sis season. // Drafted by the Orioles out of 00e Miss, where he was two-year collegiate teammates with Baysox pitcher Houston Roth. 2020 Second Team All-American after ranking top-10 nationally with 24 walks (2nd) and a. 575 on-base percentage (9th). 2018 SEC All-Freshman Team selection. // Played on 2019 Hyannis Harbor Hawks in the Cape Cod Collegiate Summer League with fellow Orioles prospect Jordan Westburg. // Grandfather, Curt Blefary, had 8-year NLB career that included a 1965 AL Rookie of the Year award and 1966 World Series championship with the Baltimore Orioles.

JACOB TETER

L/L | 6'6" | 225 LBS | 2/26/1999 DRAFT 13TH RD 2021 (FLORIDA SOUTHERN)



Dealt with injuries in the second half of 2022 that halted his production. Hit .308 in the month of May with three home runs, six doubles, and 17 runs batted in, but only registered 12 at-bats the remainder of the season. Placed on the injured list June 21, before being briefly removed, then reinstated on July 3 for the remainder of the season. If Began 2027 playing seven games for the FCL Orioles before promotion to Single-A Delmarva, where he slashed .316/420/.516 across 24 games, with three home runs and 20 runs batted in .// Started all four years at Division II Florida Southern, where he finished third in program history with 33 home runs, despite having two seasons shortened due to the COVID-19 pandemic (146 GP).

ZACH WATSON

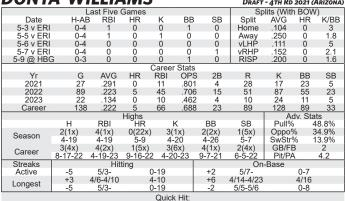
R/R | 6'0" | 160 LBS | 6/25/1997 DRAFT - 2RD RD 2010 (LSU)

Last Five Games Splits (With BOW)													
			Splits (With BOW)										
Date	H-A	B RBI	HR	K	BB	SB	Split	AVG	HR	K/BB			
5-4 v ERI	1-4	1	0	0	0	0	Home	.196	3	4			
5-5 v ERI	0-4		0	1	0	0	Away	.303	1	7			
5-6 v ERI	1-4	1	1	2	1	0	VLHP	.167	1	00			
5-9 @ HBC	G 0-4		0	1	0	0	VRHP	.273	3	3			
5-10 @ HB	G 1-4	0	0	1	0	0	RISP	.250	0	4			
			(Caree	r Stats								
Yr G AVG HR RBI OPS 2B R K BB													
2019	36	.224	5	17	.726		26	30	10	5			
2021	105	.248	21	66	.762		63	122	22	24			
2022	2022 95 .199		8	32	.577		40	123	20	5			
2023	21	.241	4	14	.717		8	19	4	4			
Career	257	.227	38	129	.687	7 42	137	294	56	38			
			Highs						v. Sta	ts			
	н	RBI	HR		K	BB	SB	Pull%	Ę	57.6%			
Season	2(4x)	3(2x)	1(4x)	2	(5x)	1(4x)	1(4x)	Oppo%	2	20.3%			
Season	5-3	4-23	5-6		5-6 [°]	5-6	4-29	SwStr%	, '	15.0%			
Career	3(9x)	6(1x)	2(2x)	3(16x)	2(2x)	3(1x)	GB/FB		0.8			
Career	9-15-22	8-31-22	8-10-21	9-	2-22	5-21-22	7-7-21	Pit/PA		3.4			
Streaks		Hitt						-Base					
Active	+1	5/10-		1-4		+1	5/10-		1-4				
Longest		4/18-4/26		3, HF	2	+7	4/18-4/26	9-2	27, H	R			
Longest	-2	4/26-		0-7		-1	5/9		0-4				
	(Quick Hit: 3	34% K R	ate in	2022.	22% so f	ar in 2023						

Quick Hit: 34% K Rate in 2022, 22% so far in 2023 Second-most strikeouts on the Baysox and the eighth-most across the Orioles' system in 2022. // Hit a season-high. 290 in the month of September to close the season and hit. 269 with a .333 OBP against left-handed pliching, versus a .186 average and .236 OBP vs right-handers. // Had a brief I stirt in Iate Mayleant Heft-handed and a brief developmental list stirt from 8/17-8/30. Went on an 0-for-21 skif from 5/3 to 5/13 with the first three legs, including an RBI triple in the tenth inning of a Bowie loss, and hit a solo home run of his first at bat of the following game on 5/15. // Listed as the best defensive outfielder in the Orioles organization entering 2022. // 21 home runs in 2021 ranked fourth in the Orioles system, behind only Kyle Stowers, Adley Rutschman, and Patrick Dorrian. Despite the high home run number, his .768 OPS was only good for 38th in the organization. // When combined with his 24 stolen bases, Watson was the only player in the system with a 20-20 season in 2021, and the first since DJ Stewart in 2017. // First selected by Boston in the 40th round of the 2018 draft but elected not to sign. // Played 49 games in Bowie, 56 in Aberdeen. In 2019, played 16 games in Delmarya, 20 in Aberdeen. // Two-time ABCA Gold Glove Team and SEC All-Defensive Team (2018, 2019) at LSU. Also was named to 2017 College World Series All-Tournament Team, as he vent 9-for-26 (.346) with LSU Losing in the Finals to Florida. // Played filele before arriving at LSU and was heralded as the fastest player in the state of Louisiana in high school.

DONTA' WILLIAMS

L/L | 5'10" | 185 LBS | 6/30/1999 DRAFT - 4TH RD 2021 (ARIZONA)



Fifth-most steals across the Orioles' system in 2022. // Promoted to Bowie on September 16 from High-A Aberdeen. Homered to right-center field on the very first pitch he saw in Double-A and drew a season-high three walks in the same game. Also doubled the final game of the regular season. Spent his first 86 games with High-A Aberdeen, slashing. 222./349/.342 with four home runs and 42 RBI. Also stole 23 bases in 28 attempts. // Appeared in 21 games with Single-A Delmarva in his draft year, slashing .286/.344/.364 // Three-year starter at the University of Arizona, named an ABCA First Team All-American in his final season after hitting .342 in 62 games with eight home runs and 49 RBI, while also drawing 50 walks and striking out only 40 times. Two-time Pac-12 All-Defensive Team (2019, 2021).

MISCELLANEOUS STATISTICS

Split Records	Single-G

Γ		Ovr	Home	Away		Bowie	9		Opponent	Team	s Combined
	<3R Scored	2-10	2-5	0-5		at PGS	Away	at PGS	Away	at PGS	Away
	3-9R Scored	5-9	2-7	3-2	Runs	12 (1x 5-04 vERI)	9 (1x 4-19 vALT)	12 (1x 5-03 vEF	RI) 8 (1x 4-21 vALT)	19 (1x 5-03 vERI	
	>9R Scored	1-0	1-0	0-0	Hits	16 (1x 5-04 vERI)	9 (5x 5-09 vHBG)	13 (1x 4-26 vRI	C) 11 (1x 4-21 vALT) 23 (1x 5-04 vERI) 17 (1x 4-08 vHFD)
	<10 Hits	6-17	3-10	3-7	Fewest Hits	4 (2x 4-29 vRIC)	3 (1x 4-18 vALT)	1 (1x 4-29 vRI0	C) 5 (4x 5-10 vHBG) 6 (1x 4-29 vRIC)	8 (1x 4-18 vALT)
	≥10 Hits	2-2	2-2	0-0	Doubles		2 (4x 5-10 vHBG)	5 (1x 4-26 vRI0	., ., .		
S	W/o a HR	2-9	2-4	0-5	Triples	, , ,	1 (1x 5-09 vHBG)	1 (4x 4-29 vRI0	/ / /		```
OFFENSE	With a HR	6-10	3-8	3-2	Home Runs	2 (5x 5-07 vERI)	2 (1x 4-19 vALT)	4 (1x 5-03 vER	, , ,		```
E	<10 Strikeouts		4-7	3-4	GIDP	3 (1x 5-05 vERI)	2 (4x 4-23 vALT)	3 (1x 5-07 vER	/ / /		```
0	≥10 Strikeouts		1-5	0-3	K, Batters	· · · /	11 (2x 4-20 vALT)	13 (3x 5-07 vEF	, ,	/ (/ / /
BOWIE	<5 Walks		5-9	1-6	Fewest K, Batters	4 (1x 5-04 vERI)	3 (1x 4-23 vALT)	6 (2x 5-04 vER	, , , ,		· · · · ·
2	≥5 Walks	2-4	0-3	2-1	BB, Batters		10 (1x 4-19 vALT)	9 (1x 5-06 vER			
	W/o a SB	2-13		0-5	Fewest BB, Batters	1 (3x 5-07 vERI)	1 (1x 4-08 vHFD)	1 (2x 4-16 vAK	/ / /		· · · /
	With a SB	6-6	3-4	3-2	HBP	1 (10x 5-06 vERI)	3 (1x 4-06 vHFD)	1 (6x 5-07 vER	, ,		· · · · ·
	W/o an E	3-6	2-4	1-2	Stolen Bases	3 (1x 4-25 vRIC)	3 (1x 4-07 vHFD)	2 (2x 5-05 vER	, ,		```
	With an E	5-13		2-5	Caught Stealing	· · · /	1 (4x 5-09 vHBG)	1 (2x 5-06 vER	/ /		```
	<3R Scored	4-1	3-0	1-1	Errors	5 (1x 4-27 vRIC)	3 (1x 4-20 vALT)	3 (2x 5-02 vER	l) 1 (4x 4-23 vALT)	5 (2x 4-29 vRIC)	3 (1x 4-20 vALT)
	3-9R Scored	4-16		2-6	Longest Hit Streaks						
ш	>9R Scored	0-2	0-2	0-0			— Runs by Innii	IG			
OFFENSE	<10 Hits	8-13 0-6	5-7	3-6		DATES STATS					
	≥10 Hits W/o a HR	0-6 4-3	0-5 2-0	0-1 2-3		7-4/20 20-45/1 HR/7 RB		2nd 3rd 10 18	4th 5th 6t 15 20 14		9th 10th Total 7 3 133
E	With a HR	4-3		1-4	6 Zach Watson 4/	18-4/25 9-23/1 HR/7 RBI	Opp 12 Bowie 15	9 8	16 8 2 [°]		3 0 106
Ĕ	<10 Strikeouts		1-6	2-4			Diff 3	-1 -10	1 -12 7		-4 -3 -27
Z	<10 Strikeouts ≥10 Strikeouts		4-6	1-3							
Ň	<5 Walks	7-11	4-0 5-8	2-3			STATISTICS BY	Mouru			
2	≥5 Walks	1-8	0-4	1-4			STATISTICS BY	MONTH			
OPPONENT	W/o a SB	3-8	2-7	1-1	LONGEST SCORELESS STR		G A	/G OPS R HF			K BB HR SB BAA
	With a SB	5-11		2-6				32 .681 106 22			53 111 35 27 .229
	W/a an E	2-11	1-6	1-5	IP PLAYER	DATES STATS		13 .637 67 14			71 73 20 18 .216
	With an E	6-8	4-6	2-2	13.0 Chayce McDermott	4/6-4/18 4H, 7BB, 17K		73 .776 39 8 53 .760 136 34	58 28 2 2-6 231 95 20 13-15		32 38 15 9 .258 48 76 31 11 .262
a	Outhit Opp	6-8	4-4	2-4				47 .778 111 31			26 60 26 17 .220
۲	Outhit by Opp	1-11	0-8	1-3				65 .790 178 32		9/14 4.16 1.27 2	51 105 32 22 .226
BI	3R Games	0-2	0-2	0-0			SEP/22 16 .2	18 .692 76 18	3 171 72 5 6-10	3/6 4.48 1.27 1	55 45 21 12 .242
COMBINED	2R Games	1-4	0-4	1-0							
8	1R Games	3-5	3-1	0-4					SINGLE-GAME HIGHS	- Individuals	
Сол	IEBACK WINS I	N LAST	Two	NNING	s Si	IUTOUTS			Stat	Player	Date Opp

Cesar Prieto DATE OPP W/L FINAL PITCHERS (WP BOLD) Hits 3 (10x) 5/9 HBG DATE OPP DOWN FINAL HOW 2B 2 (3x) Ramon Rodriguez 5/7 ERI 4/6 HFD W/1 8-0 Armbruester, McDermott 3B 1 (3x) Coby Mayo 5/9 HBG 4/29 RIC W/2 1-0 Povich, Givens, Elliott HR 1 (22x) Gilbert Lara 5/7 ERI BB 2 (14x) Coby Mayo 5/10 HBG Κ 4 (2x) John Rhodes 4/21 ALT SB 1 (21x) Donta' Williams 5/7 ERI R 3 (2x) Cesar Prieto 4/19 ALT RBI Donta' Williams 4/19 4 (1x) ALT Heston Kjerstad ΤВ 7 (2x) 4/26 RIC Stat Player Date Opp **BLOWN GAMES IN LAST TWO INNINGS** WALK-OFF PLAYS IP 6.0 (1x) Garrett Stallings 4/16 AKR Play DATE OPP LED FINAL HOW DATE OPP W/L FINAL Pitcher Batter/Run BB 3 (8x) Carlos Tavera 5/9 HBG 4/8 HFD 5-3/M8 6-5/10 2 UER in 8th, Walk-Off Loss in 10 4/8 HFD L/1 6-5/10 Palma/Goodman Elliott 1B 4/29 RIC 10 (1x) Cade Povich Κ 4/23 ALT L/2 5-4 SF8 HR Easton Lucas 5/7 ERI

Sanchez/Macias

Strowd

2 (6x)

89 (1x)

56 (2x)

Largest Crowd 9469

Longest Game 2:54

Stat

Justin Armbruester

Justin Armbruester

Opp Date

ERI 5/6

RIC 4/26 5/4

5/10

ERI

HBG

Pitches

Strikes

THE LAST	TIME IT HAPPENED	

Baysox Complete Game (9 innings)	Michael Baumann vs. RIC, 8/14/19	Opponent's Three Home Run Game	Dylan Cozens (REA), 8/3/16
Opponent's Complete Game (9 innings)	Sean Brady (ALT), 8/23/19	Baysox Back-to-Back Home Runs	Maverick Handley (Solo) and Chris Givin vs. RIC 9/9/22
Baysox CG Shutout	Michael Baumann vs. RIC, 8/14/19	Opponent's Back-to-Back Home Runs	Elehuris Montero and Coco Montes vs. HFD, 7/25/21
Opponent's CG Shutout	Chance Kirby (ERI), 5/27/22 (5 Innings)	Baysox Back-to-Back-to-Back Home Runs	Hudson Haskin (GS), Shayne Fontana, and Dylan Harris vs. AKR, 4/19/22
Both teams score 10+, Game	6/2/22 @ ALT (L, 13-12)	Baysox Walk-Off Home Run	Colton Cowser vs. Altoona, 8/28/22
Baysox No-Hitter	Michael Baumann vs. Harrisburg, 7/16/19	Opponent's Walk-Off Home Run	Logan O'Hoppe @ REA, 5/15/22
Opponent's No-Hitter	Jimmy Journell (New Haven), 9/2/01 - G1	Baysox Leadoff Home Run	Zach Watson vs. ERI, 5/6/23
Baysox No-Hitter, Combined	Garrett Stallings, Morgan McSweeney, 5/8/22 G1 vs. HBG	Opponent's Leadoff Home Run	Ismael Munguia (RIC), 4/27/23
Opponent's No-Hitter, Combined	L. Severino, S. Semple, R. Marinaccio @ SOM, 8/8/21	Baysox Pinch Hit Home Run	Malquin Canelo @ RIC, 7/30/21
Baysox CG One-Hitter	Brandon Erbe vs. HBG, 9/5/09 - G1	Opponent's Pinch Hit Home Run	Kevin Mahar (REA), 6/24/10
Opponent's CG One-Hitter	Mitch Keller (ALT), 9/7/17	Baysox Five-Hit Game	Cedric Mullins @ HBG, 9/7/19 (WDCS Game 4)
Baysox CG Two-Hitter	Terry Doyle @ AKR, 7/3/15	Opponent's Five-Hit Game	Joey Terdoslavich (BNG), 7/25/18
Opponent's CG Two-Hitter	Chance Kirby (ERI), 5/27/22 (5 Innings)	Baysox Triple Play	vs. HBG, 6/29/00 (7th)
Baysox Hit for the Cycle	Cedric Mullins @ HBG, 9/7/19 (WDCS Game 4)	Opponent's Triple Play	AKR, 7/3/09 (4th)
Opponent's Hit for the Cycle	Josh Satin (BNG), 6/24/11	Doubleheader Sweep, Home	vs. AKR, 7/15/22
Baysox Grand Slam	Cesar Prieto vs. RIC 6/29/22	Doubleheader Sweep, Road	@ HBG, 9/8/21
Opponent's Grand Slam	Jordan Groshans vs. New Hampshire, 6/25/21	Six-Game Sweep, Home	vs. REA, 5/11 - 5/16/21
Baysox Two Home Run Game	Connor Norby at ERI 8/30/22	Six-Game Sweep, Road	@ HBG 8/2 - 8/7/22
Opponent's Two Home Run Game	Julio Rodriguez (ERI), 5/3/23	Opponent Six-Game Sweep, Home	None
Baysox Three Home Run Game	Hudson Haskin vs. RIC 4/10/22	Opponent Six-Game Sweep, Road	None

TEAM INFORMATION

TRANSACTIONS First Half Trans Add RHP Kyle Bradish (Major League Reha Abdmara) Add C Randy Florentino from Single-A Dehmara Remove C Connor Pavolony (Injured List) Add INF Noelberth Romero from High-A Aberdeen Remove RHP Kyle Bradish (Rehab Returned to Baltimore Orioles) Remove INF Gilbert Lara to Triple-A Norfolk Add INF Antonio Yelize (Development List) Add RHP Mychal Givens (Major League Rehab Assignment) Add RHP Gilbert Lara from Triple-A Norfolk Remove INF Galbert Lara from Triple-A Norfolk Remove INF Noelberth Romero to Single-A Delmarva Add INF Gilbert Lara from High-A Aberdeen Add INF Neetberth Romero to Single-A Delmarva Add INF Neetberth Romero to Single-A Delmarva Add INF Neetberth Romero to Single-A Delmarva Remove RHP Delibert Lara torm Single-A Delmarva Remove RHP Dillon Tate Rehab transferred to Triple-A Norfolk Remove RHP Dillon Tate Rehab transferred to Triple-A Norfolk Date First Half Transactions 4/14 4/16 4/16 4/18 4/18 4/19 4/24 4/24

- 4/25
- 10 11 12 13 14 15 16 17 18 19 4/25 4/27 5/4 5/9 5/9 5/9 5/10 5/10 5/10

Award Winners

PLAYER	AWARD	DATE	STATS
Cade Povich	EL Pitcher OTW	4/24	5.0 IP, 1 H, 0 R / 2 BB / 10 K
Heston Kjerstad	BAL MiLB Player OTM	April	.284/.392/.612/

EJECTION	S			
DATE	PERSONNEL	UMPIRE	REASON	
4/21	Zach Watson	Willie Traynor	Arguing Called Strike Three	
4/21	Kyle Moore	Willie Traynor	Arguing Watson Ejection	
4/23	Kyle Moore	Willie Traynor	Arguing Out Call at First Base	
5/7	Coby Mayo	Justin Juska	Arguing Balls and Strikes	

COACHING STAFF

Manager - Kyle Moore

2023 will be Kyle Moore's second season as the manager of the Baysox, and his 14th within the Orioles' organization. After leading Bowie to a division-best 1-28 through the back half of last season, Moore continues to display consistency at the helm of recent successful teams throughout the Orioles sys-tem. Moore led Class-A Delmarva to a minor league-best 90 wins as manager in 2019. The Shorebirds were named MiLB.com's Team of the Year and Moore won South Atlantic Manager of the Year honors. Moore's career managerial record sits at 254-216 (540) entering the 2023 season. Prior to his managerial career, Moore also spent three seasons as a player/coach in the Orioles managerial career, Moore also spent three seasons as a player/coach in the Orioles system (2013 Frederick Keys, 2014 Bowie Baysox, 2015 Delmarva Shorebirds). He then took a position as the Shorebirds hitting coach in 2016, before joining the Keys in the same role in 2017. Moore played collegiately at Alabama, before signing with Baltimore as an undrafted free agent in 2010. He currently resides in Sarasota alongside his wife Whitney, and his two daughters, Madilyn and Cameron. Hitting Coach - Sherman Johnson

Sherman Johnson makes his coaching debut, as he joins the Baysox staff as the hitting coach in 2023. Johnson had a brief stint in the major leagues with the Los Angeles Angels back in 2018 and spent parts of nine minor league seasons across the Angels, Reds and Minnesota Twins organizations. Johnson's Japking career most recently landed him in independent ball this past season with the Kane County Cougars. Johnson as Japked two seasons collegiately at Florida State.

Pitching Coach - Forrest Herrmann

#

Date

Priching Coach - Forrest Herrmann Forrest Hermann joins the Bowie Baysox coaching staff in his second season with the Orioles organization. He served as the pitch-ing coach of the Aberdeen IronBirds during the 2022 season, helping Aberdeen clinch a first-half division title and make it all the way to game three of the South Atlantic League Championship Series. Hermann guided one of the best staffs in the SAL last season, which led the league in strikeouts. Prior to joining the Orioles organization, Hermann spent two seasons as a pltching coach within the Cincinnati Reds organization. Hermann also served as a pltching strategist in 2019 for the Seattle Mariners organization at their facility in Peoria. Hermann also worked with current Orioles left-hander John Means at P3 Premier Pltching Performance center in Missouri. He pltched for three seasons at the University of Evansville prior to his coaching career.

Fundamentals Coach - Tim DeJohn

Tim DeJohn returns to the Baysox in 2023 for a second season as Fundamentals coach. However, DeJohn also received a promotion this season and will also serve as the Minor League Infield Coordinator at all levels. DeJohn has been a part of the Onoles' staff since November 2019. Prior to joining the organization, DeJohn had an extensive background in the college ranks. He served as an assistant coach at the University of Memphis between 2017 and 2019 and was an assistant at the University of Hartford the two seasons prior. DeJohn played at Western Connecticut State from 2003-2008.

Development Coach - Ryan Goll

Ryan Goll, much like pitching coach Forrest Hermann, is making a jump from High-A in 2023. Goll serves as the Baysox develo-other filling the same role for Aberdean last season. Goll has also been promoted to Offseason Camp Coordinator entering 2023. Goll first served as a Player Development Intern for the Orioles organization in 2020, before joining the minor league staff full-time n 2021. Goll attended the University of Minnesota, where he began as a bullpen catcher and Head Student Manager from 2015-2018, before moving on to be a Student Undergraduate Assistant Coach in September of 2018.

161 IN 2022

Second Half Transactions

GAME-BY-GAME

Date	Time	Орр	Final	WP	LP	SV	Rec	TOG	Att S	Stk .5	00 F	Pic G	B No	ote Date	эT	ïme	Орр	Final	WP	LP	SV	Rec	TOG	Att	Stk .	500 Plc	GB Note
4/6	7:10	@HFD	W/8-0	Armbruester	Williams	McDermott		2:37							3 6		SOM										
			W/5-3	Lucas	Quezada	Hoffman		2:50							9 6	6:35	SOM										
			L/6-5	Kitchen	Elliott	Crusith		2:49						-,) 7		SOM										
4/11 4/12		AKR AKR	L/7-4 W/2-1	Daniels McDermott	Velez Leftwich	Smith Hoffman		2:31 2:04							6 6		SOM SOM										
	6:35	AKR	L/3-2	Williams	Armbruester	Sharpe		2:36							6		SOM										
4/14	7:05	AKR	L/7-5	Hanner	Bradish	Smith	3-4	2:36	3885 -	-2 -	1 1	T4 1.	.0	7/4			@RIC										
	6:35		W/6-2	Povich	Stanley		4-4		4271 +						6	6:35	@RIC										
4/16 4/18	1:05	AKR @ALT	L/4-2 L/6-1	Hanner Nicolas	Hoffman McDermott	Smith	4-5 4-6		3198 · 2474 ·					0 7/6	6	6:35	@RIC										
				Gillispie	Meis			2:35							6		@RIC										
4/20	6:00	@ALT	L/2-1	MacGregor	Loeprich	Toribio	5-7	2:19	3183 ·	-1 -	2 1	тз з.	.0		6 1		@RIC										
4/21		@ALT	L/8-1	Junker	Povich		5-8	2:25	4091 ·	-2 -	3	6 3.		7/14	4 7		@RIC AKR										
4/22		@ALT	1/5 4	Themes	Channel		5.0	0.04	2422	2		c	PI	וטי	56		AKR										
4/23 4/25	1:00 11:05a	@ALT RIC	L/5-4 L/4-2	Thomas Sanchez	Strowd Burch	Burgos		2:21 2:20						7/16	5 1	:05	AKR										
	6:35	RIC	L/9-3	Frisbee	Gillispie			2:54						7/18	3 6	6:35	HBG										
4/27	6:35	RIC	L/7-2	Rodriguez	Tate		5-12	2:28	1574 -	-6 -	7	6 6		7/19			HBG										
	7:05	RIC												PD 7/20			HBG										
4/29 4/29	5:35 5:40	RIC RIC	W/1-0 L/6-4	Povich Sanchez	Teng Stallings	Elliott Miller		1:33 2:08							17 26		HBG HBG										
	1:05	RIC	L/0-4	Sanchez	Stailings	willer	0-13	2.00	9172 .	-1 -		0 0.		PD 7/23			HBG										
	11:05a	ERI	L/6-2	Hurter	McDermott		6-14	2:21	5840 ·	-2 -	8	6 7.	.5	7/25	5 12	2:05	@SOM										
5/3	6:35	ERI	L/12-7	Lescher	Tavera		6-15	2:42	1177 ·	-3 -	9	6 7.	.5	7/26	67	:05	@SOM										
5/4	6:35		W/12-4		Higginbotham			2:30						7/27			@SOM										
5/5 5/6	7:05 6:35	ERI ERI	L/7-4 L/10-4	Gipson-Long Flores	Povich Stallings	De Jesus		2:42 2:49						7/28			@SOM										
	1:05		W/7-6	McDermott	Hurter	Charles		2:43						7/29			@SOM @SOM										
5/9	6:30		L/5-1	Rutledge	Roth	Willingham		2:34						8/1		6:35	POR										
5/10	6:05	@HBG	L/3-2	Parker	Givens	Ribalta	8-19	2:39	3858 -	-2 -'	11	6 7.	.5			2:05	POR										
		@HBG												8/3	6	6:35	POR										
5/12 5/13		@HBG @HBG												8/4	7	:05	POR										
5/14		@HBG												8/5		3:35	POR										
5/16	6:35	ALT												8/6	1	:05	POR @RIC										
5/17		ALT													6		@RIC										
	6:35	ALT												8/10			@RIC										
5/19 5/20	6:35	ALT ALT												8/11	16	6:35	@RIC										
5/21		ALT												8/12			@RIC										
5/23	11:05a	@AKR												8/13			@RIC										
5/24		@AKR												8/15			ALT ALT										
5/25 5/26		@AKR @AKR													76		ALT										
		@AKR												8/18	3 7	:05	ALT										
5/28	6:35	@AKR												8/19	96	6:35	ALT										
	6:35	HBG														:05											
5/31 6/1	6:35 6:35	HBG HBG												8/22			@ERI										
	7:05	HBG												8/23			@ERI @ERI										
6/3	6:35	HBG												8/25			@ERI										
6/4	1:05	HBG												8/26	6 6		@ERI										
6/6	6:05	@ERI												8/27	7 1	:35	@ERI										
6/7 6/8	6:05 6:05	@ERI @ERI												8/29			@AKR										
6/9	6:35	@ERI												8/30			@AKR										
6/10		@ERI												8/31	167		@AKR @AKR										
6/11		@ERI													7		@AKR										
	6:35	RIC													6		@AKR										
6/14 6/14	5:35 5:40	RIC RIC													6		NH										
6/15		RIC													6		NH										
6/16	7:05	RIC													6 7		NH NH										
6/17		RIC													6		NH										
6/18 6/20		RIC @ALT												9/10			NH										
6/21		@ALT												9/12	2 6	6:30	@HBG										
6/21		@ALT												9/13			@HBG										
6/22		@ALT												9/14			@HBG										
6/23		@ALT												9/15			@HBG @HBG										
6/24 6/25		@ALT @ALT															@HBG										
			Other TI) - Postponec		ancolo	nd I *	Cam	- C		alata	d Ea					A 14/-11-	041								