

Omaha Storm Chasers | 12356 Ballpark Way, Papillion, Nebraska 68046 | (402) 738-5100 | OmahaStormChasers.com | @OMAStormChasers

UPCOMING SCHEDULE & PROBABLE PITCHERS

UPCOMING GAMES	OPPONENT	TIME (CT)	PROBABLE PITCHERS
Thursday, April 6	TOLEDO	12:05 p.m. CT	RHP Jackson Kowar (1-0, 0.00 ERA) vs. RHP Brenan Hanifee (0-0, 0.00 ERA)
Friday, April 7	TOLEDO	6:35 p.m. CT	RHP Jonathan Heasley (0-0, 6.75 ERA) vs. RHP Reese Olson (0-1, 9.00 ERA)
Saturday, April 8	TOLEDO	2:05 p.m. CT	TBA vs. RHP Ashton Goudeau (0-0, 2.25 ERA)
Sunday, April 9	TOLEDO	2:05 p.m. CT	RHP Max Castillo (0-1, 8.31 ERA) vs. RHP Alex Faedo (0-0, 3.00 ERA)

Q			THE MA	TCHUP				
(UNDERLINE = N	٨L	B Leader)	(BOLD = TRIPLE	-A Leader) (Ital	lics	= Trip	LE-,	A Worst)
160			53					53
.307 (2 _{ND})	<	AVG	.259 (^т 6тн)	4.75 (13тн)		ERA	>	3.75 (7тн)
30 (3rd)	<	R	20 (11тн)	1.44 (т10тн)	۷	VHIP	>	1.22 (5тн)
46 (1 st)	<	н	35 (т7тн)	.287 (17тн)	1	AVG	>	.226 (8тн)
6 (^т 5тн)	-	HR -	6 (^т 5тн)	36.0 (^T 3RD)	-	IP	-	36.0 (^T 3RD)
25 ([⊤] 1sт)	<	BB	19 (^т 6тн)	39 (16тн)		н	>	30 (т7тн)
34 (^т 9тн)	<	К	40 (14тн)	19 (^т 11тн)		R	>	16 (7тн)
<u>12 (1sт)</u>	<	SB	2 (^т 16тн)	5 (^т 9тн)	<	HR		8 (^т 18тн)
.404 (2 _{ND})	<	OBP	.348 (9тн)	13 (5тн)	<	BB		14 (т6тн)
.493 (3rd)	<	SLG	.489 (5тн)	33 (т15тн)		K	>	38 (7тн)
.897 (3rd)	<	OPS	.837 (7тн)	0 (^T 2ND)		SHO	-	0 ([†] 2ND)
ALL-TIME vs. Mud Hens								

ALE TIME VS. MIGG HENSING	
Since 2021: ALL-TIME in Omaha	14-11 (.560)
Since 2021: ALL-TIME in Toledo	3-9 (.250)

2023 vs. Mud Hens	0-1 (.000)
2023 in Omaha	0-1 (.000)
2023 in Toledo	

4/4 H L, 4-3 B. White M. Castillo -	
4/5 H	
וו 5 / ד	
4/6 H	
4/7 H	
<u>4/8 H</u>	
4/9 H	
5/16 H	
5/17 H	
5/18 H	
5/19 H	
5/20 H	
5/21 H	
8/15 R	
8/16 R	
8/17 R	
8/18 R	
8/19 R	
8/20 R	

STORM CHASERS ON THE RISE

Omaha players that appear on a Top-30 Royals prospects ranking 💙							
PLAYER (POSITION)	MLB PIPELINE	B ASEBALL AMERICA					
Maikel Garcia (INF)	Royals No. 3	Royals No. 6					
Nick Loftin (INF/OF)	Royals No. 4	Royals No. 10					
Tyler Gentry (OF)	Royals No. 8	Royals No. 7					
Samad Taylor (INF/OF)	Royals No. 21	Royals No. 24					
Tucker Bradley (OF)	Royals No. 25	-					
Jackson Kowar (RHP)	-	Royals No. 17					
Max Castillo (RHP)	-	Royals No. 18					

STORM CHASERS PRESS BOX Game Notes compiled by Nicholas Badders Credential Requests: nicholasb@omahastormchasers.com

The 2023 Omaha Storm Chasers Media Guide, as well as the latest Storm Chasers game notes, rosters, press releases, lineup sheets and visiting team information, can be found at milb.com/omaha/ballpark/media

						·			·	•					
\mathbf{Q} At A		YESTERDAY'S GAME							Q						
RE															
Last 5 Game	LO	E	H	R	9	8	7	6	5	4	3	2	1		
	5	0	12	9	0	0	2	3	3	0	1	0	0	Toledo	
Last 10 Gam	6	0	6	2	0	0	0	1	0	0	0	0	1	Omaha	100
Last 20 Gam			: N/A	Save				(0-1)	stillo	x Cas	s: Ma	Los		Brendan White (1-0)	Win: Br
			: N/A	Save				(0-1)	STIIIO	x Cas	s: ivia	LOS		Brendan White (1-0)	Win: Br

PAPILLION, NEB. - Despite a first inning home run from shortstop Maikel Garcia, the Omaha Storm Chasers fell to the Toledo Mud Hens, 9-2 in Omaha's home opener at Werner Park Tuesday evening.
 After Max Castillo retired the side 1-2-3 in the top of the 1st, Garcia wasted little time

- putting the Chasers ahead in the bottom half, with a solo homer to right for a 1-0 lead. While Castillo threw a scoreless second inning, Toledo tied things up in the 3rd inning and quickly took control, scoring eight runs between the 5th and 7th innings
- to stay ahead the remainder of the night. Brooks Kriske took over for Castillo in the 5th and retired the first three batters he faced into the 6th inning, but surrendered three more runs to put Toledo ahead 7-2.
- Marcelo Martinez made his 2023 debut and was hit around in the 7th, tagged for a pair of solo homers, but retired the final four he faced over 2.0 innings of relief ... Josh Taylor followed Martinez and pitched a scoreless ninth.
- Outside of Garcia's homer, first baseman **Nick Pratto** added Omaha's only other run of the night, tripling Garcia home in the sixth inning. đ
- đ For as much as double plays helped the Storm Chasers pitching staff in the first three games of the season, they killed rallies on Tuesday, as Omaha grounded into four double plays, all ending innings in the back half of the game ... walks in the fifth, sixth and ninth were all erased on inning-ending double plays, as was a single in the seventh. Samad Taylor continued to be a bright spot, producing a 2-for-4 game out of the leadoff spot, his fourth two-hit effort in as many games this season. đ

NOTES AND NUGGETS **MONEY MAIKEL**

Shortstop **Maikel Garcia** has opened the season 7-for-16 (.438) at the plate, with an International-League best 9 runs batted in over his first four games. Garcia drove in three runs in the games at Indianapolis on Friday and Saturday, then đ

- drove in two more on Sunday and one last night, from his solo homer in the first. 9 runs batted in ranks <u>1st</u> in the International League and <u>3rd</u> in all of Triple-A, behind 11 from Las Vegas' **Kevin Smith** and 10 from Tacoma's **Mike Ford**. đ
- Garcia has driven in runs in four straight games to start the season, the third time he's done so in his career ... last year, he drove in runs in seven straight games with ø Double-A NW Arkansas between May 10 and 18, a stretch where he drove in nine runs (1.29 RBI/G) and went 10-for-28 (.357).

SAMAD (TAYLOR'S VERSION)

Samad Taylor has left off all four games this season for the Omaha Storm Chasers and gone 8-for-18 at the plate, with 3 extra-base hits and 6 runs batted in.

- Taylor has collected two hits in all four games he's played ... this is the fourth time in his career he has collected multiple hits in four consecutive games, but he has never accomplished the feat in five straight games ... most recently, he went 9-for-16 (.563) with Double-A New Hampshire from June 8-11, 2021.
- His eight hits are <u>tied 1st</u> in the International League, while he's <u>tied 1st</u> in the league with 3 steals, ranks <u>5th</u> with 14 total bases and <u>tied 6th</u> with 6 runs batted in. đ

DON'T GO STEALING MY BASE

Four games into the season, the Storm Chasers lead all Triple-A clubs (and therefore, all of Minor League Baseball) with 12 stolen bases, a perfect 12-for-12 in steal attempts ... Omaha is one of five teams that has attempted a steal and not been caught. Six players have stolen bases this season, including four that have swiped multiple

- bags: Dairon Blanco (3), Samad Taylor (3), Tucker Bradley (2) and Maikel Garcia (2).
- đ The Storm Chasers have executed a double-steal twice: most recently in the 3rd inning last night (Garcia - 2nd Base ... Taylor - 3rd Base).
- đ Five steals in Friday's season opener was a feat Omaha accomplished six times last season, but just once prior to the start of July ... twice last season, the Storm Chasers stole eight bases: 7/1 @ St. Paul and 7/28 @ Syracuse.

IT TAKES TWO

After managing the Triple-A Omaha franchise from 1995 to 1997 and 2003 to 2013, Mike Jirschele returns in 2023 to manage the Storm Chasers, his 15th season at the helm in Omaha and is quickly approaching an incredible milestone.
 Over his now 15 seasons in Omaha, "Jirsch" has managed 2,017 games ... with

- Sunday's win, he has a 998-1,019 record (.455 winning %). The team's fifth win this season will mark his 1,000th all-time with Omaha, so he currently sits **TWO** away. When factoring in three seasons managing lower-level Royals affiliates between
- 1992 and 1994, Jirsch has managed 2,346 games with a 1,211-1,135 all-time managerial record (.516 winning %).

AT A GLANCE RECENT Last 5 Games 3-1 Last 10 Games 3-1 Last 20 Games 3-1 Last 20 Games 3-1 Last 20 Games 3-1 HOME/AWAY Home Games Home Games 0-1 Away Games 3-0 TIME OF DAY Night Games Night Games 1-1 Day Games 2-0 MONTH March May 0-0 June 0-0 June 0-0 June 0-0 September 0-0 September 0-0 vs. Columbus 0-0 vs. Indianapolis 3-0 vs. Iowa 0-0 vs. Iows wille 0-0 vs. Nashville 0-0 vs. Rochester 0-0 vs. Scranton/WB 0-0 vs. St. Paul 0-0
Last 5 Games
Last 10 Games
Last 20 Games
HOME/AWAY Home Games. 0-1 Away Games. 3-0 TIME OF DAY Night Games. 1-1 Day Games. 2-0 MONTH March. 1-0 April. 2-1 May. 0-0 July 0-0 July 0-0 July 0-0 September. 0-0 vs. Columbus. 0-0 vs. Indianapolis. 3-0 vs. Iowa 0-0 vs. Indianapolis. 0-0 vs. Nashville. 0-0 vs. Nashville. 0-0 vs. Nashville. 0-0 vs. Scranton/WB. 0-0
Home Games. 0-1 Away Games. 3-0 TIME OF DAY Night Games. 1-1 Day Games. 2-0 MONTH 1-0 March. 1-0 April. 2-1 May 0-0 June. 0-0 July 0-0 August. 0-0 September. 0-0 vs. Columbus. 0-0 vs. Indianapolis. 3-0 vs. Iowa 0-0 vs. Indianapolis. 0-0 vs. Indianapolis. 0-0 vs. Nashville. 0-0 vs. Nashville. 0-0 vs. Nashville. 0-0 vs. Scranton/WB. 0-0
Away Games
TIME OF DAY Night Games. 1-1 Day Games 2-0 MONTH March. 1-0 April. 2-1 May. 0-0 June. 0-0 July 0-0 July 0-0 September. 0-0 OPPONENT 0 vs. Columbus 0-0 vs. Indianapolis 3-0 vs. Louisville 0-0 vs. Nashville 0-0 vs. Nashville 0-0 vs. Rochester 0-0 vs. St. Paul 0-0
Night Games. 1-1 Day Games 2-0 MONTH March. March. 1-0 April. 2-1 May 0-0 June 0-0 July 0-0 July 0-0 August. 0-0 September. 0-0 Vs. Columbus 0-0 vs. Indianapolis 3-0 vs. Iowa 0-0 vs. Louisville 0-0 vs. Nashville. 0-0 vs. Rochester 0-0 vs. Scranton/WB 0-0
Day Games 2-0 MONTH March 1-0 April 2-1 May 0-0 June 0-0 July 0-0 July 0-0 August 0-0 September 0-0 VS. Columbus 0-0 vs. Columbus 0-0 vs. Indianapolis 3-0 vs. Iowa 0-0 vs. Louisville 0-0 vs. Nashville 0-0 vs. Rochester 0-0 vs. Scranton/WB 0-0
MONTH March
March
April
May 0-0 June 0-0 July 0-0 August 0-0 September 0-0 OPPONENT vs. Columbus 0-0 vs. Gwinnett 0-0 vs. Indianapolis 3-0 vs. Iowa 0-0 vs. Louisville 0-0 vs. Nashville 0-0 vs. Rochester 0-0 vs. Scranton/WB 0-0
June
July
August 0-0 September 0-0 OPPONENT vs. Columbus 0-0 vs. Gwinnett 0-0 vs. Indianapolis 3-0 vs. Iowa 0-0 vs. Louisville 0-0 vs. Nemphis 0-0 vs. Nashville 0-0 vs. Rochester 0-0 vs. Scranton/WB 0-0
September
OPPONENT vs. Columbus
vs. Columbus
vs. Gwinnett
vs. Indianapolis
vs. lowa
vs. Louisville
vs. Memphis0-0 vs. Nashville0-0 vs. Rochester0-0 vs. Scranton/WB0-0 vs. St. Paul0-0
vs. Nashville
vs. Rochester0-0 vs. Scranton/WB0-0 vs. St. Paul0-0
vs. Scranton/WB0-0 vs. St. Paul0-0
vs. St. Paul0-0
vs. Toledo0-1
DAY OF THE WEEK
on Monday0-0
on Tuesday0-1
on Wednesday 0-0
on Thursday0-0
on Friday 1-0
on Saturday1-0
on Sunday1-0
THIS HOMESTAND
Record0-1
Batting Average (.207)
Home Runs1
Runs/Per Game
ERA9.00 (9 ER / 9.0 IP)
Strikeouts (K/9) 8 (8.0)
Saves/Opportunities 0/0

	QUICKINCIS
Founded	
Colors	Royal Blue, Twister Gold, Blackout Black
	International League (Since 2021)
Ownership	Alliance Baseball Omaha LLC
General Manager	Laurie Schlender (4th Year)
Home Ballpark (Capacity)	Werner Park (9,023, 6,254 fixed seats)
Dimensions	LF - 310 CF - 402 RF - 315

οιμιςκ βάζτς

ROST	ER BREAKDOWN
Age 220	Native of Cuba1
Age 232	Native of Mexico1
Age 245	Native of United States21
Age 252	Native of Venezuela4
Age 266	Acquired by Royals via Free Agency10
	(International)
-	Acquired by Royals via Trade6
	Acquired by Royals via Waivers1
-	Acquired by Royals via First Year Player Draft
Age 312	(High School)
Age 320	(2nd Year/College)1 (Rounds 6-10)1 (2018 Draft)4
Average Age26 Years 162 Days	(3rd Year/College)7 (Rounds 11-20)2 (2019 Draft)1
Median Age	(4th+Year/College)1 (Rounds 21-40)1 (2020 Draft)2

PRO-NUN-SEE-AY-SHUNS

•
(suh-mod)
(GO-ins)
(furr-meen)
(my-KELL gar-SEE-uh)
(DYE-rone)
(kass-tay-AH-noh)
(MY-ers)
(praw-toh)
(STAH-mont)
(coh-wahr)
(wyss)
(ca-STEE-yo)
(KRISS-kee)
(wit-grinn)

COACHES

23 MIKE JIRSCHELE	(jursh-LEE)
33 DAVID NOWORYTA	(Nova-REE-tah)
52 BIJAN RADEMACHER	(bi-ZHON RAH-de-moch-err)



1

CHASERS NOTES

6

TRANSACTIONS 2023 BREAKING ROSTER

Pitchers (15): RHP Max Castillo, LHP Austin Cox, RHP Jonathan Heasley, RHP Jackson Kowar, RHP Brooks Kriske, LHP Marcelo Martinez, RHP Mike Mayers, RHP Andres Nunez, LHP Drew Parrish, LHP Evan Sisk, RHP Collin Snider, RHP Josh Staumont, LHP Josh Taylor, RHP Ryan Weiss, RHP Nick Wittgren

Catchers (3): Freddy Fermin, Logan Porter, Jakson Reetz

Infielders (6): CJ Aléxander, Angelo Castellano, Maikel Garcia, Nick Loftin, Nick Pratto, Samad Taylor **Outfielders (3):** Dairon Blanco, Tucker Bradley, Brewer Hicklen

3/31 Kansas City Royals announce Breaking Roster



MANAGER: Mike Jirschele • 36

- Mike Jirschele returns for his 15th season as Omaha's manager, his 18th season managing in Minor League Baseball and 32nd season overall with the Royals organization, named to the position of Storm Chasers manager on January 13, 2023, after previously managing Triple-A Omaha from 1995-97 and 2003-13.
- Jirschele served on the Kansas City Royals coaching staff as the Third Base Coach from 2014-19 and won the World Series in 2015. Jirschele most recently served as the bench coach under manager Chris Widger during the 2022 season with the Double-A Northwest Arkansas Naturals. He spent the 2021 season as Widger's bench coach for the High-A Central champion Quad Cities River Bandits and served as Special Assistant to the General Manager in 2020.
- In his second stint as Omaha's manager, over 11 years from 2003 to 2013, he led the team to four division titles, three consecutive trips to the Pacific Coast League Championship Series (2011-2013), two PCL titles (2011, 2013) and the team's first of two Triple-A National Championships in 2013.
 He earned the 2011 Mike Coolbaugh Award for outstanding baseball work ethic, knowledge of the game and skill in mentoring young players on the field and he is
- a four-time recipient of the Dick Howser Award (1992, 1994, 2005, 2011), recognizing outstanding work in player development within the Royals organization.
 Prior to his time with Omaha and Kansas City, he served as the Royals Minor League Infield Coordinator for four years, from 1998-2002, and he held
- managerial positions with Wilmington (1994), Rockford (1993) and the Gulf Coast Royals (1992).
- F He appeared 999 games in the Minor Leagues across 13 years, between 1977 and 1990, including 22 games with the Omaha Royals between 1988 and 1989.



PITCHING COACH: Dane Johnson • 59

- 7 Dane Johnson enters his fourth year in the Royals organization and as the Storm Chasers pitching coach, after joining Kansas City ahead of the 2020 season. 2023 marks his 24th season coaching overall.
- P He previously spent one season in the Miami Marlins organization (2019) as a Pitching Consultant and 19 seasons with the Toronto Blue Jays as a Minor League Pitching Coach from 2000-03, Pitching Coordinator from 2004-14 and Major League Bullpen Coach from 2015-18.
- Prior to entering coaching, spent 15 years as a player, including over 280 games in the Minor Leagues and parts of three seasons in the Majors with the Chicago White Sox (1994), Blue Jays (1996) and Oakland Athletics (1997), also playing two seasons (1990-1991) in the Chinese Professional Baseball League.
- Johnson and his wife, Gina, reside in Palm Harbor, Florida. They have two children: a daughter, Madison (31), and son, Cobi (27).



HITTING COACH: BIJAN RADEMACHER • 52

- Bijan Rademacher (bi-ZHON RAH-de-moch-err) joins the Royals as the Omaha Storm Chasers Hitting Coach this year after spending the last two years with the Arizona Diamondbacks as their Minor League Hitting Coordinator (2021) and ACL Hitting Coach (2022).
- Prior to coaching, he spent eight years playing professionally (2012-2019), spanning seven seasons in the Chicago Cubs organization (2012-18) and slashed .280/.361/.402 over 702 career MiLB games, reaching as high as Triple-A. He also played one season in independent baseball (2019) with the New Britain Bees in the Atlantic League, in addition to an offseason in the Mexican Pacific Winter League.
 Over 243 career Triple-A games with the lowa Cubs, he played 11 games at Werner Park and was a .378 hitter (14-for-37) with one homer and 5 runs batted in while playing in Omaha.
- Ø Rademacher lives in Tempe, Arizona with his wife Melissa.



BENCH COACH: David Noworyta • 33

- David Noworyta (<u>Nova-REE-tah</u>) enters his second year in the Royals organization and first as Omaha's Bench Coach, after making his coaching debut in 2022 as the Assistant Hitting Coach for the River Bandits Kansas City's High-A affiliate.
- Prior to coaching, he spent four years playing professionally (2018-21), including three minor league seasons in the Detroit Tigers organization (2018-20), and one with the Independent Pioneer League's Billings Mustangs in 2021. Before signing with Detroit in 2018, Noworyta graduated from the University of Hawaii with a bachelor's degree in communications and journalism, and played in parts of three seasons for their baseball team.
- 🕫 Noworyta attended Holy Cross Academy (N.J.), where he played baseball and basketball, and was selected by the Royals in the 37th round of the 2014 MLB Draft. He resides in Hainesport, N.J. in the offseason.



CERTIFIED ATHLETIC TRAINER: JAMES STONE

- James Stone is entering his fifth season as the Certified Athletic Trainer for the Storm Chasers after serving the previous seven seasons with the Wilmington Blue Rocks (Royals High-A), including the 2015 season, in which he was named Carolina League Athletic Trainer of the Year.
- He joined the Kansas City organization in 2010 as the athletic trainer for the Class-A Burlington Bees. He came to the Royals after spending one season with the Central Valley Coyotes (Fresno, California) in Arena Football 2.
- Stone worked three seasons in the Florida Marlins organization, with stops in Jupiter (2008), Greensboro (2007) and Jamestown (2006), winning New York-Penn League Trainer of the Year honors in 2006.
- He was the Strength and Conditioning Coach for the Baltimore Orioles Class-A affiliate, the Delmarva Shorebirds, in 2005.
- 🕱 Stone graduated with a bachelor's of science in kinesiology from Cal State-Northridge. He resides in Simi Valley, California with his dog, Ozzie.



STRENGTH & CONDITIONING COACH: YANNICK PLANTE

- Yannick Plante is entering his third season as the Strength & Conditioning Coach for the Storm Chasers, after being slated to serve in that role with Northwest Arkansas in 2020.
- He began with the Kansas City Organization in 2019 as the athletic trainer for the Burlington Royals (Advanced Rookie, Appalachian League. He was then a staff member of the Surprise Saguaros of the Arizona Fall League in the fall of 2019.
- Plante has a master's degree in kinesiology from the University of Calgary and a bachelor's degree in human kinetics with specialization in biophysics from the University of Ottawa. He currently lives in Ottawa, Ontario.



BEN NICHOLAS Player Development Trainee

JEREMY OWENS Player Development Trainee

TODAY'S STARTING PITCHER STORM CHASERS VS. MUD HENS | APRIL 5, 2023 US

								Mike	e Maye	rs - Pito	hing -	Stat S	plits - 2	023 - R	egular	Seaso	n									
Split	Team	W	L	ERA	G	GS	CG	SHO	sv	IP	Н	R	ER	HR	HB	BB	IBB	SO	WHIP	AVG	AB	WP	BK	GIDP	TBF	NP-S
Away Games	OMA	0	0	11.25	1	1	0	0	0	4.0	7	5	5	1	1	0	0	4	1.75	.368	19	0	0	0	20	61 - 42
Night Games	OMA	0	0	11.25	1	1	0	0	0	4.0	7	5	5	1	1	0	0	4	1.75	.368	19	0	0	0	20	61 - 42
On Grass	OMA	0	0	11.25	1	1	0	0	0	4.0	7	5	5	1	1	0	0	4	1.75	.368	19	0	0	0	20	61 - 42
March	OMA	0	0	11.25	1	1	0	0	0	4.0	7	5	5	1	1	0	0	4	1.75	.368	19	0	0	0	20	61 - 42
On Fridays	OMA	0	0	11.25	1	1	0	0	0	4.0	7	5	5	1	1	0	0	4	1.75	.368	19	0	0	0	20	61 - 42
Starter	OMA	0	0	11.25	1	1	0	0	0	4.0	7	5	5	1	1	0	0	4	1.75	.368	19	0	0	0	20	61 - 42

Mike Mayers - Opposing Hitting - Stat Splits - 2023 - Regular Season

vs Right OMA 444 1 9 4 2 0 1 4 0 0 1 444 1.000 1.444 0 0 vs Right OMA 3.300 1 10 3 0 0 1 0 0 3 .364 .300 .667 1 0 Score is lied OMA .667 1 3 2 1 0 1 2 0 0 4 .333 .367 .728 1 0 Batting First OMA .667 1 3 0 0 0 0 0 1 .333 .667 10.00 0	0 0 0 0 0 0 0 0 0 0 0 0 0 0 0 0 0 0 0 0 0 0 0 0 0 0 0 0 0 0 0 0 0 0 0 0
Team is behind OMA 313 1 16 5 1 0 0 3 0 4	0 0 0 0 0 0 0 0 0 0 0 0 0 0 0 0 0 0 0 0 0 0 0 0 0 0 0 0 0 0 0 0
Score is tied OMA .667 1 3 2 1 0 1 2 0 0 .667 2.000 2.667 0 0 Batting First OMA .333 1 3 1 1 0 0 0 0 1 .333 .667 1.00 0	0 0 0 0 0 0 0 0 0 0 0 0 0 0 0 0 0 0 0 0 0 0 0 0 0 0 0 0 0 0
Batting First OMA .333 1 3 1 1 0 0 0 0 1 .333 .667 1.000 0 0 Batting Second OMA .000 1 3 0	0 0 0 0 0 0 0 0 0 0 0 0 0 0 0 0 0 0 0 0
Batting Second OMA .000 1 3 0 0 0 0 0 1 .000 .000 .000 0	0 0 0 0 0 0 0 0 0 0 0 0 0 0 0 0 0 0 0 0 0 0 0 0
Batting Third OMA .500 1 2 1 0 0 1 2 0 0 .500 2.000 2.500 0 0 Batting Fourth OMA .000 1 2 0 0 0 0 0 0 2 .000 .000 .000 0 0 Batting Furth OMA .500 1 2 1 0 </td <td>0 0 0 0 0 0 0 0 0 0 0 0 0 0 0 0 0 0 0 0</td>	0 0 0 0 0 0 0 0 0 0 0 0 0 0 0 0 0 0 0 0
Batting Fourth OMA .000 1 2 0	0 0 0 0 0 0 0 0 0 0 0 0 0 0 0 0
Batting Fifth OMA 500 1 2 1 0	0 0 0 0 0 0 0 0 0 0 0 0 0 0 0 0
Batting Sixth OMA 1.000 1 2 2 0	0 0 0 0 0 0 0 0 0 0 0 0
Batting Seventh OMA .500 1 2 1 0 0 1 0 0 0 .500 .500 1.000 0 <th< td=""><td>0 0 0 0 0 0 0 0 0 0</td></th<>	0 0 0 0 0 0 0 0 0 0
Batting Fighth OMA .000 1 1 0	0 0 0 0 0 0
Batting Ninth OMA .500 1 2 1 1 0 0 2 0 0 0 .500 1.000 1.500 0 0 Leading Off OMA .250 1 4 1 1 0	0 0 0 0
Leading Off OMA .250 1 4 1 1 0	0 0
First Inning OMA .667 1 9 5 6 2 0 1 5 0 0 1 0 0 .700 1.222 1.922 1 0 Second Inning OMA .000 1 3 0 </td <td></td>	
Second Inning OMA .000 1 3 0 0 0 0 0 0 1 0 0 .000 .000 .000 0 0 0 Third Inning OMA .250 1 4 0 1 0 <td>0 0</td>	0 0
Third Inning OMA .250 1 4 0 1 0	
Fourth Inning OMA .000 1 3 0	0 0
Bases Empty OMA .273 1 11 3 1 0 0 0 0 4 .273 .364 .637 0 0 Runner at 1st OMA .333 1 3 1 0 0 0 0 0 0 .333 .333 .666 0 0 Runner at 1st OMA .000 1 1 0 <t< td=""><td>0 0</td></t<>	0 0
Runner at 1st OMA .333 1 3 1 0	0 0
Runner at 2nd OMA .000 1 1 0	0 0
Runner at 3rd OMA 1.000 1 1 0 0 1 2 0 0 0 1.000 4.000 5.000 0 0 Runners at 1st & 2nd OMA 1.000 1 1 0 0 0 1 0 0 1 0 0 0 1.000 1.000 2.000 1 0 Runners at 2nd & 3rd OMA .000 1 1 0 0 0 0 0 0.00 .000 .000 0 <td>0 0</td>	0 0
Runners at 1st & 2nd OMA 1.000 1 1 1 0 0 1 0 0 1 0 0 1 0 1 0 0 1 0 0 1 0 0 1 0 0 1 0 0 1 0 1 0 </td <td>0 0</td>	0 0
Runners at 2nd & 3rd OMA .000 1 1 0 <td>0 0</td>	0 0
Bases Loaded OMA 1.000 1 1 1 0 0 2 0 0 0 1.000 2.000 3.000 0 0 0 Runners On OMA .500 1 8 4 1 0 1 5 0 0 0 .556 1.000 1.556 1 0 Scoring Position OMA .600 1 5 3 1 0 1 5 0 0 0 .667 1.400 2.067 1 0	0 0
Runners On OMA .500 1 8 4 1 0 1 5 0 0 0 .556 1.000 1.556 1 0 Scoring Position OMA .600 1 5 3 1 0 1 5 0 0 0 .667 1.400 2.067 1 0	0 0
Scoring Position OMA .600 1 5 3 1 0 1 5 0 0 .667 1.400 2.067 1 0	0 0
	0 0
	0 0
No Outs OMA .200 1 5 1 1 0 0 0 0 0 .200 .400 .600 0 0	0 0
One Out OMA .333 1 6 2 0 1 2 0 0 2 .333 .833 1.166 0 0	0 0
Two Outs OMA .500 1 8 4 1 0 3 0 2 .556 .625 1.181 1 0	0 0
Ahead in Count OMA .333 1 6 2 1 0 2 0 3 .333 .500 .833 0 0	0 0
Behind in Count OMA .333 1 3 1 1 0 0 0 0 0 .500 .667 1.167 1 0	0 0
0-0 Count OMA .600 1 5 3 0 0 1 3 0 0 0 .600 1.200 1.800 0 0	0 0
0-1 Count OMA .500 1 2 1 1 0 0 2 0 0 0 .500 1.000 1.500 0 0	0 0
0-2 Count OMA 1.000 1 1 1 1 0 0 0 0 0 0 0 0 1.000 2.000 0 0	0 0
1-0 Count OMA .000 1 1 0 0 0 0 0 0 0 0 0 .500 .500 1 0	0 0
1-1 Count OMA .500 1 2 1 0 0 0 0 0 0 0 .500 .500 1.000 0 0	0 0
1-2 Count OMA .000 1 3 0 0 0 0 0 0 0 3 .000 .000 0 0 0	0 0
2-0 Count OMA .000 1 0 0 0 0 0 0 0 0 0 0 0 0 0 0 0 0	0 0
2-1 Count OMA .000 1 1 0 0 0 0 0 0 0 0 0 0 .000 .000	0 0
2-2 Count OMA .000 1 3 0 0 0 0 0 0 0 1 .000 .000 0 0 0	
3-0 Count OMA .000 1 0 0 0 0 0 0 0 0 0 0 0 .000 .000	0 0
3-1 Count OMA 1.000 1 1 1 1 1 0 0 0 0 0 0 0 1.000 2.000 3.000 0 0	0 0 0 0
Pitcher OMA .368 1 19 7 2 0 1 5 0 0 4 .400 .632 1.032 1 0	0 0 0 0 0 0



#21 MIKE MAYERS

RIGHT-HANDED PITCHER (MY-ers) BORN: December 6, 1991 in Grove City, Ohio (Age 31) HOMETOWN: Grove City, Ohio **RESIDES:** Naples, Florida HEIGHT/WEIGHT: 6'2" / 220 LBS SIGNED: December 22, 2022 as a Minor League Free Agent DRAFTED: 2013 MLB Draft – 3rd Round, St. Louis (93rd Overall) **COLLEGE:** University of Mississippi (Oxford, Mississippi) HIGH SCHOOL: Grove City High School (Grove City, Ohio) MLB SERVICE TIME: 4 Years, 134 Days SEASON WITH STORM CHASERS: 1st Season

SCOUTING REPORT (4SFB, SL, CUT, CH, CB, SNK)

FASTBALL: Averages 93.5 MPH, 2,295 RPM ... 2022 usage: 46.0% SLIDER: Averages 84.4 MPH, 2,145 RPM ... 2022 usage: 34.8% CUTTER: Averages 88.3 MPH, 2,288 RPM ... 2022 usage: 8.3% CHANGEUP: Averages 86.7 MPH, 1,574 RPM ... 2022 usage: 7.5%

2023 SEASON

Pitched in 6 Cactus League games (2 starts) for Kansas City and went 0-1 with a 5.02 ERA (8 ER in 14.1 IP) ... struck out 15 and walked just 5 (3.0 K/BB) with a .200 opponents' batting average (11-for-55). Started Opening Day on 3/31 @ Indianapolis (PIT) ... allowed 5 runs on 6 hits in first inning, then retired 10 of his last 11 batters. đ

đ

CAREER NOTES

2022 Ø Spe Spent much of the season with the Los Angeles Angels in the Major Leagues, as he made 24 appearances (3 starts) and went 1-1 with a 5.68 ERA ... Designated for Assignment on May 26 and outrighted off the 40-man roster on June 2. Made eight starts for the Salt Lake Bees (AAA) before he returned to the Angels on August 6, where he finished the season. Designated for Assignment again on September 27, outrighted to Triple-A on October 2... elected free agency on October 5.

- d d

For the second straight season, spent the entire year in the Major Leagues and pitched in a career-high 72 games for the Angels, tied for the 4th-most in the American League and 8th in MLB ... 88 of his career-high 90 strikeouts came in relief, and 7th among A.L. relievers. 2020

- 2020
 After being claimed off waivers by the Los Angeles Angels on November 1, 2019, was one of the American League's best relief pitchers in 2022 as he pitched in 29 of the Angels' 60 games (48,3%).
 Among American League pitchers who threw at least 30.0 innings, ranked 1st in opponent batting average (.167) and opponent OPS (.484), 3rd in ERA (2.10), 3rd in K/9 (12.9), 5th in WHIP (0.90) and 8th in HK/9 (0.60)... struct out 35.5% of the batter he faced (43 K of 121 BF), the 3rd-highest rate in the American League and 6th-best in all of Major League Baseball.
 American League Reliever of the Month in September, went 2-0 with 2 saves and a 0.98 ERA (2 ER in 18.1 IP), 25 strikeouts in 14 outings.
 2019
 For the second straight was made the St. Lowin Content Operation Provide American League Reliever of the Month in September, went 2-0 with 2 saves and a 0.98 ERA (2 ER in 18.1 IP), 25 strikeouts in 14 outings.
- đ

19 For the second straight year, made the St. Louis Cardinals Opening Day roster and pitched in 16 games over three stints in Major Leagues (Opening Day-April 16, July 23-August 4, September 1-October 1) ... was out of action in the big leagues from April 16 to July 23, initially placed on the 10-Day Injured List, then transferred to the 60-Day Injured List on June T with a right shoulder lat strain. Pitched in 20 games over two sints with the Memphin Redbirds (Adebirds Cardebirds (Adebirds Cardebirds (AdA)) ... across 10 August appearances in Triple-A, recorded six saves and pitched to a 1.80 ERA (2 ER in 10.0 IP) with 10 hits allowed, three walks and 15 strikeouts. đ

2018 2018
 Made his first Opening Day roster in the Major Leagues and pitched in 50 games for the St. Louis Cardinals across seven stints (Opening Day-April 9, April 12-16, April 27-May 1, May 6-7, May 10-30, May 31-June 5, June 8-August 26 and September 11 through the end of the season) ... on the 10-Day Disabled List with right shoulder inflammation from August 26-September 11
 Also pitched in five games and threw 7.2 scoreless innings for the eventual Triple-A National Champion Memphis Redbirds (AAA).

- Spent most of season with the Memphis Redbirds (AAA), but also pitched three games for the St. Louis Cardinals across three stints (June 25-July 3, July 26-27 and August 18-19) in the Major Leagues, totaling 4.2 innings of relief.
 Began the season in the Memphis rotation and made 15 starts at Triple-A before converting to a relief role in mid-July.

Pitched in four big league games and went 1-1 over 5.1 innings ... made his Major League debut with the St. Louis Cardinals on July 24 against the Los Angeles Dodgers at Busch Stadium but allowed career-high 9 runs (all earned) on 8 hits over 1.1 innings of work. Made 25 Minor League starts between the Springfield Cardinals (AA) and Memphis Redbirds (AAA) and went 9-10 with a 3.19 ERA. đ 2015

Solit an injury-shortened season between the GCL Cardinals (R) and Springfield Cardinals (AA), as he went a combined 2-4 with a 5.87 ERA and 43 strikeouts in 12 starts ... spent two stints on the Disabled List, dealing with a right elbow strain. đ 2014

Began the season in High-A and ended in Triple-A, beginning with the Palm Beach Cardinals (A+), then assigned to the Springfield Cardinals (AA) on June 19 and promoted to the Memphis Redbirds (AAA) on August 31 to end his season ... combined between the three levels, made a career-high 26 starts and had a 3.39 ERA (58 ER in 154.0 IP) with decisions in 20 of those starts.

Split his first professional season between the GCL Cardinals (R) in the Gulf Coast League and Peoria Chiefs (A) in the Midwest League, combining to pitch in 10 games (eight starts) with a 2.97 ERA (13 ER in 36.1 IP). 2013

- Attended the University of Mississippi where he held a 12-9 record with a 3.43 ERA (82 ER in 215.0 IP) over three seasons in Oxford. d d Attended Grove City HS (OH), where he played baseball and also lettered three years in basketball and two years in football (QB).

	SE	ASON / CAREER HIG	GHS	
SE	ASON		CARE	ER
3/31/2023 @ Indianapolis	4.0	INNINGS PITCHED	9.0	<u>5/2/2015 @ Arkansas</u>
3/31/2023 @ Indianapolis	7	HITS ALLOWED	11	<u>5/5/2015 @ Jupiter</u>
3/31/2023 @ Indianapolis	5	RUNS ALLOWED	9	7/24/2016 vs. LOS ANGELES (NL)
<u>3/31/2023 @ Indianapolis</u>	5	EARNED RUNS ALLOWED	9	7/24/2016 vs. LOS ANGELES (NL)
3/31/2023 @ Indianapolis	1	HOME RUNS ALLOWED	3, 4x	Last: 8/30/2022 vs. NEW YORK (AL)
3/31/2023 @ Indianapolis	0	WALKS ALLOWED	4, 5x	Last: 5/1/2017 vs. Round Rock
3/31/2023 @ Indianapolis	4	STRIKEOUTS	10, 2x	Last: <u>6/3/2017 vs. Omaha</u>
3/31/2023 @ Indianapolis	20	BATTERS FACED	33	5/2/2015 @ Arkansas
3/31/2023 @ Indianapolis	61	PITCHES THROWN	102, <i>2x</i>	<i>Last: <u>6/3/2017 vs. Omaha</u></i>
<u>3/31/2023</u>	3.1 IP	SCORELESS STREAK	19.1 IP	8/24/2020 to 9/23/2020

	2023	RUN	Supp	ORT	(Ом/	ана 3	Star	ts O	NLY)		
RUNS SCORED	0	1	2	3	4	5	6	7	8	9	10+
GAMES		1									
PLAYER W-L		0-0									
Team W-L		1-0									

		2	2023 GAME-B	Y-0	GΑ	M	IE							
			OMAHA STORM CH	ASE	RS,	AA	AA							
DATE	OPPONENT	RES	LEFT GAME	DEC	IP	H	R	ER	HR	HB	BB	SO	BF	NP-S
3/31	@ Indianapolis	W, 8-2	Middle 5th, losing 5-1	-	4.0	7	5	5	1	1	0	4	20	61 - 42

2023 BATTED BALL STATISTICS (OMAHA)

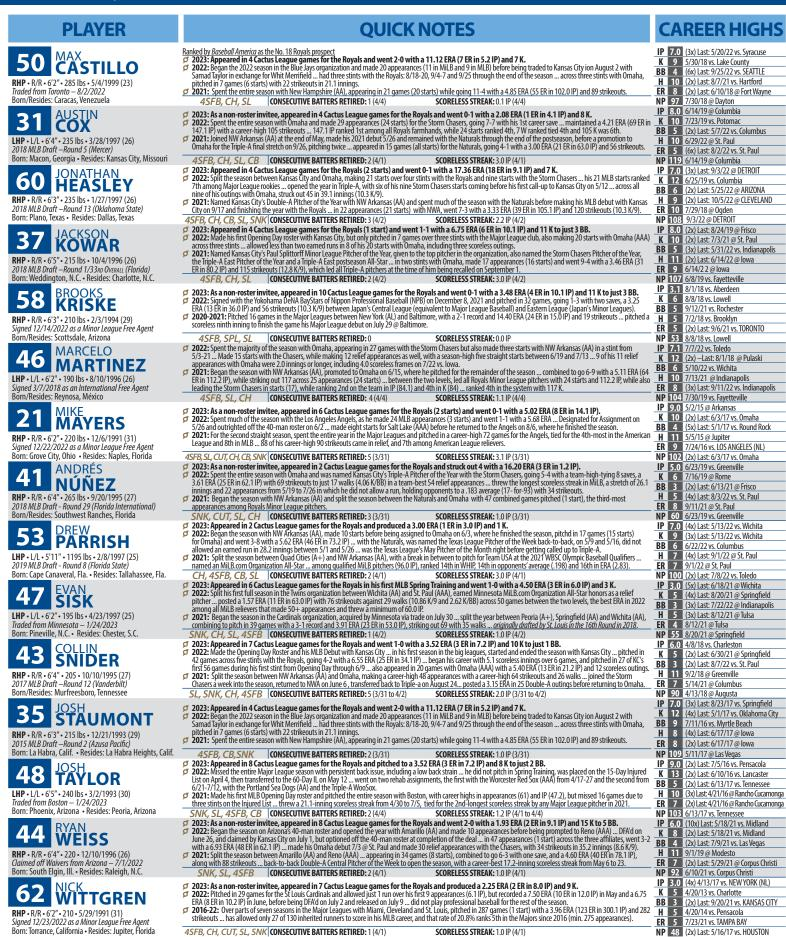
BABIP	GB/FB	LD%	GB%	FB%	IFFB%	HR/FB	Pull%	Cent%	Oppo%	SwStr%
.429	2.50	53.3%	33.3%	13.3%	50.0%	50.0%	40.0%	33.3%	26.7%	16.4%
			v	s . T ol	EDO IN	202	3			

W L ERA G GS CG SHO GF HLD SV SVO IP H R ER HR HB BB IBB SO WHIP AVG

vs. Toledo Hitters in 2023

2B 3B HR RBI BB SO PLAYER AVG AB H PLAYER AVG AB H 2B 3B HR RBI BB

💋 Learne	d his cutter after seeing a social me	dia pos	st of a	baseball ti	nat Maria	ano Rivera	a had ma	arked for F	Roy Halla	iday to he	lp him wi	th his gr	ip.														
										CA	RE		DIT	СНІ	NG												
															NU												
SEASON	I TEAM	W	L.	ERA	G	GS	CG	SHO	SV	SVO	IP	H	R	ER	HR	HB	BB	IBB	SO	WHIP	AVG	AB	WP	BK	GIDP	TBF	NP-S
2013	GCL Cardinals (R)	1	0	1.50	5	3	0	0	0	0	12.0	6	4	2	1	0	6	1	13	1.00	.146	41	1	1	1	47	95 - 69
	Peoria (A)	0	3	3.70	5	5	0	0	0	0	24.1	29	10	10	2	1	5	0	14	1.40	.302	96	2	0	3	102	323 - 214
2014	Palm Beach (A+)	2	7	3.72	12	12	1	0	0	0	72.2	84	35	30	5	2	13	0	61	1.33	.294	286	1	0	6	306	573 - 459
	Springfield (AA)	6	5	2.83	13	13	0	0	0	0	76.1	81	29	24	2	4	23	0	52	1.36	.277	292	2	1	7	325	1135 - 726
	Memphis (AAA)	0	0	7.20	1	1	0	0	0	0	5.0	9	5	4	2	0	1	0	4	2.00	.409	22	1	0	1	24	82 - 55
2015	GCL Cardinals (R)	1	0	1.29	2	2	0	0	0	0	7.0	6	1	1	0	0	0	0	7	0.86	.250	24	0	0	2	25	40 - 39
	Springfield (AA)	1	4	6.56	10	10	1	1	0	0	46.2	53	39	34	8	5	21	0	36	1.59	.291	182	7	1	6	211	770 - 491
2016	Springfield (AA)	5	2	2.30	9	9	0	0	0	0	54.2	47	17	14	4	1	17	0	43	1.17	.229	205	3	1	4	224	788 - 498
	Memphis (AAA)	4	8	3.73	16	16	1	0	0	0	89.1	87	44	37	8	5	31	2	84	1.32	.256	340	2	0	7	379	1460 - 939
	ST. LOUIS	1	1	27.00	4	1	0	0	0	0	5.1	16	16	16	3	1	3	0	2	3.56	.533	30	0	0	1	35	120 - 82
2017	Memphis (AAA)	5	6	3.28	31	15	0	0	0	0	109.2	117	44	40	12	4	32	1	97	1.36	.270	434	1	0	7	477	1804 - 1205
	ST. LOUIS	0	0	11.57	3	0	0	0	0	0	4.2	8	8	6	2	0	4	1	3	2.57	.421	19	0	0	1	25	101 - 64
2018	Memphis (AAA)	0	0	0.00	5	0	0	0	3	3	7.2	5	0	0	0	0	4	0	8	1.17	.185	27	0	0	0	33	133 - 87
	ST. LOUIS	2	1	4.70	50	0	0	0	1	1	51.2	59	28	27	7	1	15	1	49	1.43	.289	204	4	0	3	226	908 - 582
2019	Memphis (AAA)	0	1	3.15	20	1	0	0	6	7	20.0	21	10	7	4	0	7	0	24	1.40	.266	79	1	0	1	86	344 - 224
	ST. LOUIS	0	1	6.63	16	0	0	0	0	0	19.0	21	14	14	3	1	11	2	16	1.68	.276	76	1	0	1	88	357 - 206
2020	LOS ANGELES (AL)	2	0	2.10	29	0	0	0	2	4	30.0	18	10	7	2	1	9	0	43	0.90	.162	111	0	0	2	121	512 - 318
2021	LOS ANGELES (AL)	5	5	3.84	72	2	0	0	2	5	75.0	71	32	32	11	3	26	0	90	1.29	.250	284	0	0	6	315	1236 - 794
2022	Salt Lake (AAA)	0	3	6.27	8	8	0	0	0	0	33.0	30	27	23	7	2	17	0	34	1.42	.236	127	4	0	2	148	578 - 349
	LOS ANGELES (AL)	1	1	5.68	24	3	0	0	0	1	50.2	52	35	32	15	2	18	0	45	1.38	.259	201	3	0	5	223	890 - 556
2023	Omaha (AAA)	0	0	11.25	1	1	0	0	0	0	4.0	7	5	5	1	1	0	0	4	1.75	.368	19	0	0	0	20	61 - 42
	LEAGUE TOTALS (7 Seasons)	11	9	5.10	198	6	0	0	5	11	236.1	245	143	134	43	9	86	4	248	1.40	.265	925	8	0	19	1033	4124 - 2602
Mino	r League Totals (9 Seasons)	25	39	3.70	138	96	3	1	9	10	562.1	582	270	231	56	25	177	4	481	1.35	.268	2174	25	4	47	2407	8186 - 5397



BULLPEN BRIEFS

SCORELESS STREAK: 1.0 IP (4/1)



OMAH	A RELIEVERS	Entra	NCE SIT	UATION	I	INI	NG	Емт	ER	NG	Τн	e C		ΛE	INHER	ITED RU	NNERS	1-2	2-3 Ini	NINGS
PITCHER	LAST APPEARANCE (OMA)	LEAD	TRAIL	TIED	1	2	3	4	5	6	7	8	9	10+	BR INHER.	BR SCORE	% SCORE	TOTAL	POSSIBL	<u>%1-2-3</u>
37 Kowar, Jackson	SUN 4/2 @ Indianapolis (3.0 IP)	-	1	-	-	-	-	-	1	-	-	-	-	-	-	-	-	0	3	0.0%
58 Kriske, Brooks	TUE 4/4 vs. Toledo (1.2 IP)	-	2	-	-	-	-	-	1	1	-	-	-	-	-	-	-	0	2	0.0%
46 Martinez, Marcelo	TUE 4/4 vs. Toledo (2.0 IP)	-	1	-	-	-	-	-	-	-	1	-	-	-	-	-	-	1	2	50.0%
41 Núñez, Andrés	FRI 3/31 @ Indianapolis (1.0 IP)	-	1	-	-	-	-	-	1	-	-	-	-	-	-	-	-	1	1	100.0%
53 Parrish, Drew	SAT 4/1 @ Indianapolis (3.0 IP)	1	-	-	-	-	-	1	-	-	-	-	-	-	-	-	-	2	3	66.7%
47 Sisk, Evan	SUN 4/2 @ Indianapolis (1.0 IP)	1	1	-	-	-	-	-	-	-	1	-	1	-	-	-	-	0	2	0.0%
43 Snider, Collin	SUN 4/2 @ Indianapolis (1.0 IP)	1	1	-	-	-	-	-	-	-	-	2	-	-	1	1	100.0%	1	1	100.0%
35 Staumont, Josh	FRI 3/31 @ Indianapolis (1.0 IP)	1	-	-	-	-	-	-	-	-	-	-	1	-	-	-	-	0	1	0.0%
48 Taylor, Josh	TUE 4/4 vs. Toledo (1.0 IP)	1	1	-	-	-	-	-	-	-	1	-	1	-	-	-	-	0	2	0.0%
44 Weiss, Ryan	SAT 4/1 @ Indianapolis (1.0 IP)	1	-	-	-	-	-	-	-	-	-	-	1	-	-	-	-	0	1	0.0%
62 Wittgren, Nick	SAT 4/1 @ Indianapolis (1.0 IP)	1	-	-	-	-	-	-	-	-	-	1	-	-	-	-	-	0	1	0.0%
		-	-	-	-	-	-	-	-	-	-	-	-	-	-	-	-	-	-	-
		-	-	-	-	-	-	-	-	-	-	-	-	-	-	-	-	-	-	-
		-	-	-	-	-	-	-	-	-	-	-	-	-	-	-	-	-	-	-
		7	8	0	0	0	0	1	3	1	3	3	4	0	1	1	100 0%	5	19	26.3%

							тсн S	TRIKES	1-2	2-3 Inni	NGS	Омана St.	ARTERS VS.	Relievers
	GS	<u></u>	TEAM W-L	<u>R SUPPORT</u>	5011011/51111	FPS	TBF	<u>% FPS</u>	TOTAL	POSSIBLE	<u>%1-2-3</u>	STARTERS		DELIEVEDS
21 Mayers, Mike	1	0-0	1-0	1	1.00	11	20	55.0 %	2	4	50.0 %	JIANILINJ		NELIEVENS
31 Cox, Austin	1	0-0	1-0	3	3.00	8	11	72.7%	1	3	33.3%	0-1	W-L	3-0
60 Heasley, Jonathan	1	0-0	1-0	1	1.00	10	19	52.6%	0	4	0.0%	7.04	ERA	3.05
50 Castillo, Max	1	0-1	0-1	1	1.00	14	20	70.0%	1	4	25.0%	15.1	INNINGS	20.2
												19 (3)	HITS (HR)	20 (2)
												12 (12)	R (ER)	7 (7)
	4			6	1.50	43	70	61.4%	4	13	30.8%	6	BB	7
												15	K	18
												1.63	WHIP	1.31
												.306	AVG	.270

				0	MA	HA	ST	'AR'	TIN	١G	PI	T	CHER	/CA	TC	HE	RN	/A	TC	HUP	S									
PITCHER	CS W I	FREDD	Y FER			65.1	, L	OGAN	POR	TER	DD	50	GS W-L	JAKSO	N RE	ETZ			. W 1	EDA	ID	ED		6	wı	TC ERA	TALS	ED	DD	50
21 Mayers, Mike	1 0-0	11.25	4.0	5	0 4		-	ENA					<u>d</u> 3 W-L						-	<u>. Ena</u>				1	0-0	11.25	4.0	5	0	4
31 Cox, Austin	-					1	0 - 0	0.00	3.0	0	1	5	-						-					1	0 - 0	0.00	3.0	0	1	5
60 Heasley, Jonathan	1 0-0	6.75	4.0	3	34		-						-						-					1	0 - 0	6.75	4.0	3	3	4
50 Castillo, Max	1 0-1	8.31	4.1	4	22		-						-						-					1	0 - 1	8.31	4.1	4	2	2
	-						-						-						-						-					
	-						-						-						-						-					
Relievers	- 2-0	3.68	14.2	6	6 15	-	1-0	1.50	6.0	1	1	3						-	-					-	3 - 0	3.05	20.2	7	7	18
TOTALS	3 2-1	6.00	27.0	18	11 25	1	1-0	1.00	9.0	1	2	8	-						-					4	3-1	4.75	36.0	19	13	33
	CS/ATT	0/	/2	PCT	0.0%	CS/	ATT	0/	0	PCT	-,-		CS/ATT	/		РСТ	0.0%	C	S/ATT		/	PCT	0.0%	C	5/ATT	C	/2	РСТ	0.	0%

							C)MA	NHA	CA	TC	HER	PI	ГСН	INC	G ST/	ATS								
	CATCHERS	W	L	ERA	GS	SV	IP	H	R	ER	HR	HB	BB	IBB	SO	WHIP	AVG	WP	GDP	TBF	SB	CS	ATT	%CS	PB
4	Freddy Fermin	2	1	6.00	3	1	27.0	34	18	18	5	1	11	0	25	1.67	.312	0	5	121	2	0	2	0.0%	0
14	Logan Porter	1	0	1.00	1	0	9.0	5	1	1	0	2	2	0	8	0.78	.185	0	5	31	0	0	0	-,-	0
25	Jakson Reetz																								

AUTOMAT	FIC BALLS C	ALLE C	ON ON		TCHERS (1)			FAST	EST STO	RM CHA	SERS I	PITC	HE	S i
DATE	PITCHER (# IN '23)	INNING	UMPIRE	COUNT AT CALL	BATTER RESULT (COUNT)		MPH	PITCHER	DATE	BATTER	PITCH TYPE	RPM	COUNT	RESULT
1. April 4 vs. Toledo	Marcelo Martinez (1)	▲ 7	Dane Poncsak	0-0	Strikeout Swinging (1-2)	1.	97.5	Jackson Kowar	4/2 @ Indianapolis	Endy Rodríguez	Four-seam FB	2,202	0-1	Foul Ball
2.						2.	97.1	Jackson Kowar	4/2 @ Indianapolis	Nick Gonzales	Sinker	2,207	0-0	Called Ball
3.						3.	97.0	Josh Staumont	3/31 @ Indianapolis	Miguel Andujar	Four-seam FB	2,339	0-1	Called Ball
4.							97.0	Jackson Kowar	4/2 @ Indianapolis	Endy Rodríguez	Sinker	2,190	0-0	Swinging Strike
5.						5.	96.9	Jackson Kowar	4/2 @ Indianapolis	Miguel Andujar	Four-seam FB	2,270	1-1	Foul Ball
6.						6.	96.7	Josh Staumont	3/31 @ Indianapolis	Travis Swaggerty	Four-seam FB	2,342	1-1	Called Ball
7.							96.7	Jackson Kowar	4/2 @ Indianapolis	Chris Owings	Sinker	2,419	0-0	Called Ball
8.						8.	96.4	Josh Staumont	3/31 @ Indianapolis	Nick Gonzales	Sinker	2,151	2-1	Double
9.						9.	96.4	Josh Staumont	3/31 @ Indianapolis	Malcom Nuñez	Sinker	2,362	1-2	Called Ball
10						10	96 A	lackson Kowar	A/2 @ Indiananolis	Malcom Nuñez	Sinkor	2 384	0-1	Called Strike

BB 4 4/16/22 @ Rochester

SB 4 7/1/18@Great Lakes

ON-BASE BASE STREAK: 4 Games (3/31 to 4/4) .444 (8-for-18), 2 BB

PLAYER QUICK NOTES CAREER HIGHS Ø 2023: Appeared in 17 Cactus League games for the Royals and slashed .391/.462/.783 (9-for-23) with 4 XBH (2 HR) and 6 RBI. H 3 (16x) Last: 3/31/23 @ Indianapolis 2022: Supperterum 17 Catcus League games for the Royais and stande 3.5917,4027/363 (9707-23) with 4 Abn (2 rht) and 0 kBI. 2022: Began season with Mississippi Faves (Ab) in the Southern League, traded with 2 players to Kanasa City from Atlanta on 711, assigned to NW Arkansas ... over 114 combined games, tied 6th in Double-A in RBI (87), tied 10th in HR (25) ... set career highs in games played, 28 (18), HR, RBI, and SB (19)... 16 of 46 games with NWA were multi-hit games, with 44 RBI in 46 games. ... Double-A leader in August in RBI (29), tied 1st in league in HR (8), 5th in TB (53). 2018-21: Played 182 games in the Brave's system, between R, A + and AA ... slashed 2.29/310/374 (144-for-628) with 14 HR and 66 RBI ... began and ended 2019 in Double-A with Mississippi spent July in High-A with the Florida Fire Frogs ... played 87 games in Double-A with Mississippi in 2021. MISC: Brother Blaze is prospect in the Diamondbacks system, a 2022 Texas League Postseason All-Star with Amarillo, added to the D-backs' 40-man roster in November 2022. **R** 4 8/17/22 vs. San Antonio **ALEXANDER** HR 2 (5x) Last: 8/11/22 @ Arkansas **RBI 6** (2x) Last: 8/5/22 vs. Tulsa **INFIELDER** • L/L • 6'3" • 215 • 7/16/1996 (26) Traded from Atlanta – 7/11/2022 BB (2x) Last: 7/2/18 vs. Bristol Born: Merrillville, Indiana • Resides: Surprise, Arizona-HIT STREAK. **ON-BASE BASE STREAK:** SR 2 (2x) Last: 5/26/22 @ Pensacola 2023: As a non-roster invitee, appeared in 16 Cactus League games for the Royals and slashed 310/.412/.724 (9-for-29) with 6 XBH (3 2B, 3 HR) and 5 RBI ... 2022: Played in 107 games for Omaha (AAA) but also appeared in five games with Kansas City from May 19 to June 3 ...slashed .301/.367/.486 (110-for-366) for Omaha and led the team in batting average while stealing a career-high 45 bases in Irple-A, a Storm Chasers single-seaon record ...made his MLB debut May 20 vs. Minnesota, went 2-for-7 over five games. ...in September, slashed .36/.480.649 (1-16 ro-94) with 1.28H (7 2B, 23B, 3 HR), 23 RBI and 11 SB, led the league in AVG, OBP and his in the last month. 2021: Split the season between NW Arkansas (AA) and Omaha (AAA), slashing a combined .277/.350/.441 (117-for-422) across 117 games with a career-best 41 stolen bases, while hitting 14 home runs and driving in 53 runs... his 41 steals ranked 12th in MiLB and second in the Royals organization, behind Tyler Tolbert (55). H 5 (2x) Last: 9/15/22 @ Columbus DAIRON 6 R 3 (11x) Last: 9/15/22 @ Columbus BLANCO HR 2 5/23/19 @ Amarillo RBI 4 (4x) Last: 9/15/22 @ Columbus **OUTFIELDER** • R/R • 6'0" • 200 • 4/26/1993 (29) Traded from Oakland – 7/27/2019 BB 3 (3x) Last: 8/29/21 @ lowa Born: Florida, Cuba • Resides: Miami, Florida ON-BASE BASE STREAK: 4 Games (3/31 to 4/4) .471 (8-for-17), 2 BB HIT STREAK: 4 Games (3/31 to 4/4).471 (8-for-17), 1 HR SB 3 6/23/21 vs. Arkansas Ranked by MLB Pipeline as the No. 25 Royals prospect ... Ranked by Baseball America as the No. 30 Royals prospect 7 2023: Appeared in 18 Cactus League games for the Royals and slashed .273/.346/.545 (6-ro-22) with 2 HR and 6 RBI. 7 2022: Spent the entire season with NW Arkansas (AA) and reached base in 90 of 109 games (82.57%), reached base multiple times in team-best 56 games ... 1st on team with 33 multi-hit games ... 2 of 12 home runs this season were grand slams, on 4/23 @ Frisco and 5/12 vs. Wichita, both in 5th inning, first two of his pro career ... reached base at least twice in seven straight games from 7/26 to 8/2... homered in three straight games (82.57%), reached hase multiple times on base streak from 6/24 to 7/9. 9 2021: Began his professional career splitting the year between Columbia (A) and Quad Cites (A+) and combined to slash .25/380/.427 (V=4-for-330) with 30 extra-base hits and 45 runs batted in ... his .380 OBP ranked fourth among qualified Royals Minor Leaguers, while a .285 average and .807 OPS ranked eighth. н 3 (17x) Last: 3/31/23 @ Indianapolis TUCKER R 3 (5x) Last: 9/2/22 @ Tulsa BRADLEY HR 2 8/10/21 vs. Beloit RBI 5 6/24/21@Beloit **OUTFIELDER** • L/L • 6'0" • 195 • 5/6/1998 (24) Signed 6/23/2020 as an Undrafted Free Agent (Georgia) BB 3 (3x) Last: 9/3/22 @ Tulsa Born/Resides: Chickamauga, Georgia **ON-BASE BASE STREAK: SB** 3 7/9/22 vs. Tulsa HIT STREAK: 9 2023: Appeared in 12 Cactus League games for the Royals and went 1-for-12 (OB3) with 1 RBI and 1 BB. 9 2022: In his 11th year as a member of the Royals organization, began the year with Omaha, but assigned to NW Arkanass (AA) on 8/9 and finished the season with the Naturals... over 59 games with the Storm Chasers, slashed .218/318/316 (38-for-174) while playing six different positions (1B, 2B, 3B, SS, LF & RF)... made at least 10 starts at each SS (150.2 inning). and 18 (11.0 inning). amaped .01-for-27 stretch with Naturals on 8/21 vs. San Antonio ... 15-for-67 over last 20 games after hitles streak ended ... played 800th MiLB game (all in Royals system) on 9/15 vs. Firsco, entered as defensive replacement. 9 201: 2022: Has played 803 games in the Royals 'mon eque yestyme, islashing .232/311/312 (606-for-2610), with 2 9 HR and 271 RBI... 2013 Dominican Royals Player of the Year ... 139 games with Omaha between 2021 and 2022, hitting .226 over 80 games in the arty-season promotion from Double-A. H 4 (5x) Last: 8/18/17 vs. Asheville ANGELO 17 R 4 6/26/16 @ Grand Junction **CASTELLANO** 2 7/19/19 @ Amarillo HR 5 7/17/22 @ Rochester RBI **INFIELDER** • R/R • 6'0" • 165 • 1/13/1995 (28) Signed 7/16/2011 as an International Free Agent BB 3 (4x) Last: 8/2/17 vs. West Virginia Born/Resides: San Diego, Venezuela **ON-BASE BASE STREAK:** HIT STREAK: SB 2 7/13/16 vs. Helena 2 2023: Rapeared in 12 Cactus League games for the Royals and slashed .29/2/30/.542 (7-for-24) with 1 HR, 4 RBI and 2 BB. 2 2023: Played in 87 games Omaha and slashed .270/.365/.480 (8b-for-296) but also appeared in three games with Kanasa Gity between July 14 and 17 for the team's series in Toronto ... International League Player of the Week for 8/22-28, went 7-for-19 (.368/.480/1.316) with a 1.796 OPS, 6 HR and 12 RBI ... reached base in a career-best 33 straight games between 8/3 and 9/15, 2nd longest on-base treak of the second for Omaha ... added to Kanasa City's 40-man roster on November 5, 2022 ... named Rookie of the Year and MVP of Venezuelan Winter League, slashed .404/.482/.566 (67-for-166) with Caracas 2 2021: Began the season with Omaha before joining NW Arkansas (Ak) on May 25, where he remained for the rest of the season ... in July, slashed 408/.481/.761 with 6 HR and 22 RBI, his 1.241 OPS in July led the league, ahead of Player of the Month and teammate MJ Melendez' 1.152. H (3x) Last: 8/24/21 vs. Springfield FREDDY 4 3 (8x) Last: 7/4/22 vs. Toledo R FERMIN HR 2 (3x) Last: 8/26/22 vs. Scranton/WB RBI 6 8/26/22 vs. Scranton/WB CATCHER • R/R • 5'10" • 200 • 5/15/1995 (27) BB 3 (2x) Last 6/29/22 @ St. Paul Signed 7/25/2015 as an International Free Agent Born/Resides: Puerto Ordaz, Venezuela HIT STREAK: ON-BASE BASE STREAK: 3 Games (3/31 to 4/4) .000 (0-for-9), 4 BB, 1 HBP SB 1 (7x) Last: 8/6/22 vs. St. Paul Ranked by MLB Pipeline as the No. 3 Royals prospect ... Ranked by Baseball America as the No. 6 Royals prospect 7 2023: Appeared in 14 Cactus League games for the Royals and slashed 324/343/471 (11-67-34) with 3 XBH (1 HR) and 6 RBI, with 8 starts at SS and 2 in CF ... opened the season 6-for-14 @ Ind) last weekend, drove in 8 runs, at least 2 RBI in each of the three games. 7 2022: Began season in NW Arkansas (AA), made MLB debut on 7/15 @ Toronto, ended season in 0amha (AAA) ... produced a Naturals-best 14-game hitting streak from 4/27 to 5/12: hit 337, 370-147 for series @ Toronto, went 0-for-1 and appeared in game on 7/15, then optioned to NWA on 7/18, recalled to KC 07-28, optioned to 0 maha 8/4, recalled by KC 7/14 for series @ Toronto, went 0-for-1 and appeared in game on 7/15, then optioned to NWA on 7/18, recalled to KC 00-728, optioned and 8/4, recalled on 8/15, optioned 8/18... Jusel 11/9/21. 7 2021: Split season between 47 (A), and Quad Cities (A+), slashed .291/380/405 (120-for-480) between the two levels ... added to KC40-man roster on 11/19/21. H 4 (5x) Last: 9/15/22 @ Columbus MAIKEL 1 R 4 (3x) Last: 9/15/22 @ Columbus GARCIA 1 (16x) Last: 9/24/22 vs. lowa HR 4 (2x) Last: 8/28/22 vs. Scranton/WB RBI INFIELDER • R/R • 6'0" • 185 • 3/3/2000 (23) BB 3 (5x) Last: 4/13/22 vs. Wichita Signed 7/27/2016 as an International Free Agent Born/Resides: La Sabana, Venezuela SB 3 (6/20/19@Bristol HIT STREAK: 4 Games (3/31 to 4/4).438 (7-for-16), 2 2B, 1 HR ON-BASE BASE STREAK: 4 Games (3/31 to 4/4).438 (7-for-16), 4 BB Ranked by MLB Pipeline as the No. 8 Royals prospect ... Ranked by Baseball America as the No. 7 Royals prospect 7 2023: As a non-roster invitee, appeared in 17 Cactus League games for the Royals and standed .188/.333/.344 (6-for-32) with 3 XBH (1 HR) and 2 RBI. 7 2022: Began season in Quad Cities (A+), assigned to NW Arkansas 6/14, named Naturals Player of the Year ... ranked 8th in MilB in batting average (.326) ... Royals org leader in AVG (.326), SLG (.542) and 0PS (.964), 2nd in 0BP (.422) ... drove in at least one run in 36 of 73 games since joining the Naturals, reached base in 64 of 73 games (87.67%) ... Texas League POIV week of 6/27 - 7/3, hit .435 (10-for-23) with 6 XBH (2 2B, 4HR), 11 RBI (.543 0PS ... reached in 28 straight games, 7/30 to 9/3, with .485 0BP 9 2021: Spenson in Quad Cities (A+), assing Le39 (49 (38-for-14)) in 44 games with the River Bandits ... played everyday for the first two months of the season ... placed on the 7-Day injured list on 7/14 and then the 60-Day IL 8/2 ... recorded hits in 30 of 43 games with at least one plate appearance, reached in 38 of 43 games. H 4 7/6/22 vs. Tulsa TYLER 28 R 4 (2x) Last: 7/17/22 @ Corpus Christi **GENTRY** HR 2 (2x) Last: 6/29/22 @ Amarillo RBI 6 6/2/21 vs. Beloit OUTFIELDER • R/R • 6'2" • 215 • 2/1/1999 (24) 2020 MLB Draft – Round 3 (Alabama) Born: Memphis. Tenn. • Resides: Arlington, Tenn. BB 3 (5x) Last: 9/9/22 @ Wichita SB 1 (14x) Last: 9/22/22 @ Tulsa HIT STREAK: ON-BASE BASE STREAK: 4 Games (3/31 to 4/4) .222 (4-for-18), 3 BB H 5 8/1/21 vs. South Bend) NICK 3 R 4 (2x) Last: 7/15/22 @ Corpus Christi LOFTIN HR 1 (28x) Last: 4/2/23 @ Indianapolis RBI 4/22/22 @ Frisco INFIELD/OUTFIELD • R/R • 6'1" • 200 • 10/6/1995 (26) 2020 MLB Draft —Round 1/32ND OVERALL (Baylor) Born: Corpus Christi, Texas • Resides: Surprise, Ariz. BB 3 (4x) Last: 8/5/22 vs. Tulsa HIT STREAK: **ON-BASE BASE STREAK:** 4 SB 2 (2x) Last: 6/10/22 @ Tulsa 2023: As a non-roster invitee, appeared in 18 Cactus League games for the Royals and slashed .348/.444/.435 (8-for-23) with 2 2B, 4 RBI and 3 BB. 2022: Began the season in NW Arkansas (AA) and reached in 66 of 77 games, reached multiple times in 49 games ... assigned to Omaha (AAA) on 8/9 and finished season with 5torm Chasers, appeared in 35 games (33 at 1B) and hit. 301 (34-for-113) with 3 HR and 17 RB... combining numbers between Naturals and Chasers, ranked 3RD IN MiLBIN ON-BASE PERCENTAGE (.442) ... combining his AA & AA numbers, was the Royals system leader in 08P (.442), 2nd in 0PS (.918), 3rd in batting average (.301) 2021: Spent the season with Quad Cities (A+) and slashed .241/.368/.451 (62-for-257) in 77 games. ... named a High-A Central post-season All-Star at catcher ... hit a walk-off homer in Game 4 of the High-A Central Championship Series on 9/25 to win 2-1 and force Game 5. WISC Group daven thorget from Survey and upblic for the AT Panel to ATP Royals the upmore for Q11 while in bith cale a cuert bulknew for the target for the tar H 4 8/6/19 @ Johnson City LOGAN 4 R 3 (4x) Last: 8/1/21 vs. South Bend PORTER HR 2 (2x) Last: 7/14/21 @ Beloit RBI 4 (2x) Last: 8/10/21 vs. Beloit CATCHER/INFIELD • R/R • 6'0" • 200 • 7/12/1995 (27) MISC: Grew up down the street from Surprise Stadium, was a clubble for the AZL Royals the summer of 2011 while in high school, also caught bullpens for the team. Signed 6/21/2018 as an Undrafted Free Agent (Dixie State) Born: Phoenix, Texas • Resides: Surprise, Ariz. BB 3 (4x) Last: 9/15/22 @ Columbus HIT STREAK: **ON-BASE BASE STREAK:** SB 1 8/10/21 vs. Beloit Ø 2023: Appe Ø 2022: C 2 2023: Spepared in 14 Cactus League games for the Royals and slashed. 32(4):385/471 (11-for-34) with 3 2B, 4 RBI and 4 BB. 2 2022: Spent most of the season with Omaha, playing 32 Triple-A games, also appeared in 49 games with Kansas Gity across two stints...in 49 games in the majors with the Royals, slashed. 184/271/386 (29-for-158) with Seven home runs, 20 runs batted in and 19 walks, with 39 starts 18, 6 in LF, 1 in RF... hit walk-off HR for KC on August 6 vs. BOS. 2 2021: Spint the season between NW Arknasas (AA) and Omaha, playing 124 games between the Naturals and Chasers, promoted to Triple-A on July 18... played in the 2021 Simus/M All-Star Futures Game, named a Baseball America Minor League All-Star following the season, a Mile. Som Organization All-Star, Double-A Central postseason All-Star and mamed to the MBP. Pipeline Prospect Team of the Year at first base... earned a Minor League Rowlings Gold Glove Award at 18. MISC: Recorded a bases-loaded, walk-off single to defeat Japan and win the 2011 Little League World Series for Huntington Beach (West/California). H 4 (3x) Last: 8/30/22 @ CHICAGO (AL) NICK 32 R 4 (3x) Last: 4/30/22 vs. Toledo PRATTO HR 3 5/21/21@Springfield RBI 6 5/21/21@Springfield INFIELD/OUTFIELD • L/L • 6'1" • 230 • 10/6/1998 (24) 2017 MLB Draft – Round 1/14TH OVERALL (HS) Born/Resides: Huntington Beach, Calif. BB 3 (12x) Last: 6/26/22 @ St. Paul HIT STREAK: ON-BASE BASE STREAK: 4 Games (3/31 to 4/4) .250 (4-for-16), 5 BB SB 2 (3x) Last: 7/1/22 @ St. Paul HIT STREAK: ON-BASE BASE STREAK: 4 Games (3/31 to 4/4). 250 (4-for-16), 5 BB 2023: As a non-roster invitee, appeared in 12 Cactus League games for the Royals and slashed. 227/320/455 (5-for-22) with 2 2B, 1 HR and 6 RBI ... hit his first professional grand slam in 5th inning on 4/1 @ IND. 2022: Signed with Milwaukee in December 2021 and after beginning the year with Biloxi (AA), earned a mid-July promotion to Nashville AAA) and ended the year with Omaha (AAA) ... a cross the three teams, slashed .264/.359/.575 (97-for-364) over 104 games, with 30 HR and 82 RBI.... 25 HR in the Brewers system led all hitters in the organization ... despite playing just 62 games with the Shuckers, name dthe Double-A Southern League's Moxt Valuable Player and the league's Posteason All-Star at cather. 2014-2021 Over 7 Minor League seasons, played 472 games in the Washington Nationals organization and made his MLB debut with the Nationals in July 2021 ... in 2019, was named a Carolina League midseason All-Star and MiLB Organizational All-Star for the Nationals ... named a Baseball America Rookie All-Star in 2014, playing for the GCL Nationals H 3 (19x) Last: 4/1/23 @ Indianapolis JAKSON 25 R 3 (8x) Last: 5/29/22 vs. Montgomery REETZ HR (7x) Last: 7/8/22 @ Montgomery RBI 5 (4x) Last: 4/1/23 @ Indianapolis CATCHER • R/R • 6'0" • 215 • 1/3/1996 (27) Signed 12/12/2022 as a Minor League Free Agent BB 3 (4x) Last: 5/29/22 vs. Montgomery Nationals. Born: Hickman, Neb. • Resides: Elkhorn, Neb. HIT STREAK: **ON-BASE BASE STREAK:** SB 1 (23x) Last: 7/24/22 @ Louisville Constraints Constrain H 4 (4x) Last: 6/15/22 @ Lehigh Valley R 4 6/8/21@Portland HR 2 (4x) Last: 6/21/22 vs. St. Paul RBI 5 (2x) Last: 6/21/22 vs. St. Paul

Traded from Toronto – 8/2/2022 Born: Corona, Calif. • Resides: Sioux Falls, S.D.

HIT STREAK: 4 Games (3/31 to 4/4) .444 (8-for-18), 1 2B, 1 3B, 1 HR

HITTER HIGHLIGHTS

STORM CHASERS VS. MUD HENS | APRIL 5, 2023 VS

So Nice, They Did it	Μι	JLTI-	Ηιт	Gai	MES	Mu	ILTI-	Run	Ga	MES	Μι	JLTI-	RBI	GA	MES	М	JLTI-	BB	Gai	NES	Μ	ULTI	- K (Gan	IES	M	JLTI-	SB	Gan	NES
Twice (Or More)	2	3	4	5+	Т	2	3	4	5+	Т	2	3	4	5+	Т	2	3	4	5+	Т	2	3	4	5+	T	2	3	4	5+	T
19 Alexander, CJ	-	1	-	-	1	-	-	-	-	-	-	-	-	-	-	-	-	-	-	-	3	-	-	-	3	-	-	-	-	-
16 Blanco, Dairon	-	2	-	-	2	1	-	-	-	1	-	-	-	-	-	-	-	-	-	-	-	1	-	-	1	-	-	-	-	-
3 Bradley, Tucker	-	1	-	-	1	-	-	-	-	-	-	-	-	-	-	-	-	-	-	-	-	-	-	-	-	1	-	-	-	1
17 Castellano, Angelo	-	-	-	-	-	1	-	-	-	1	-	-	-	-	-	1	-	-	-	1	-	-	-	-	-	-	-	-	-	-
4 Fermin, Freddy	-	-	-	-	-	1	-	-	-	1	-	-	-	-	-	1	-	-	-	1	-	-	-	-	-	-	-	-	-	-
11 Garcia, Maikel	1	1	-	-	2	1	-	-	-	1	1	2	-	-	3	2	-	-	-	2	-	-	-	-	-	-	-	-	-	-
28 Gentry, Tyler	1	-	-	-	1	-	-	-	-	-	-	-	-	-	-	-	-	-	-	-	1	-	-	-	1	-	-	-	-	-
13 Loftin, Nick	1	-	-	-	1	-	-	-	-	-	-	1	-	-	1	-	-	-	-	-	1	-	-	-	1	-	-	-	-	-
14 Porter, Logan	-	-	-	-	-	-	-	-	-	-	-	-	-	-	-	-	-	-	-	-	-	1	-	-	1	-	-	-	-	-
32 Pratto, Nick	-	1	-	-	1	1	-	-	-	1	-	-	-	-	-	2	-	-	-	2	1	-	-	-	1	-	-	-	-	-
25 Reetz, Jakson	-	1	-	-	1	-	-	-	-	-	-	-	-	1	1	-	-	-	-	-	-	-	-	-	-	-	-	-	-	-
0 Taylor, Samad	4	-	-	-	4	1	-	-	-	1	1	1	-	-	2	-	-	-	-	-	1	-	-	-	1	-	-	-	-	-
	7	7	0	0	14	6	0	0	0	6	2	4	0	1	7	6	0	0	0	6	7	2	0	0	9	1	0	0	0	1

			Нітті	NG S	STRE	AKS								On-B	ASE	STF	REAKS					
PLAYER	CURRENT	LONGEST	START	END	[A	DATES/I Vg	RESUI 2B	.TS 3B	HR	RBI	OPS	CURRENT	LONGEST	START	END		D <mark>ates/Re</mark> avg	SULT: 2B	S HR	BB	HBP	OBP
19 Alexander, CJ	-	-										-	-				-					
16 Blanco, Dairon	4	4	3/31	4/4	.471	(8 - 17)	0	0	1	1	1.173	4	4	3/31	4/4	.471	(8 - 17)	0	1	2	0	.526
3 Bradley, Tucker	-	-				-						-	-				-					
17 Castellano, Angelo	-	-				-						-	-				-					
4 Fermin, Freddy	-	-				-						3	3	3/31	4/4	.000	(0 - 9)	0	0	4	1	.357
11 Garcia, Maikel	4	4	3/31	4/4	.438	(7 - 16)	2	0	1	9	1.274	4	4	3/31	4/4	.438	(7 - 16)	2	1	4	0	.524
28 Gentry, Tyler	-	3	3/31	4/2	.267	(4 - 15)	1	0	0	1	.686	4	4	3/31	4/4	.222	(4 - 18)	1	0	3	0	.333
13 Loftin, Nick	-	-				-						-	3	3/31	4/2	.200	(3 - 15)	0	1	1	0	.250
14 Porter, Logan	-	-				-						-	-				-					
32 Pratto, Nick	-	-				-						4	4	3/31	4/4	.250	(4 - 16)	0	0	5	0	.429
25 Reetz, Jakson	-	-				-						-	-				-					
0 Taylor, Samad	4	4	3/31	4/4	.444	(8 - 18)	1	1	1	6	1.254	4	4	3/31	4/4	.444	(8 - 18)	1	1	2	0	.476

BOLD indicates longest streak in 2023 among active players

Italics indicates longest personal streak is active

Рітсне	s/Pla	ге Арі	PEARA	NCE & PL	ATE	Ар	PEARANCE D	EPTH		
PLAYER	AVG. P/PA	TOTAL PA	TOTAL P	LONGEST PA (#)	DATE	INN.	PITCHER	RESULT	#	DATE
19 Alexander, CJ	4.21	14	59	8	4/4	▼ 9	Trevor Rosenthal (TOL)	Walk	1.	
16 Blanco, Dairon	3.11	19	59	7	4/4	▼ 5	Brendan White (TOL)	Walk	2.	
3 Bradley, Tucker	3.83	12	46	5	3/31	▲ 9	Yerry De Los Santos (IND)	RBI Walk	3.	
17 Castellano, Angelo	4.00	5	20	5 (3x)	4/1	▲ 7	Hunter Stratton (IND)	Single	4.	
4 Fermin, Freddy	3.93	14	55	7	3/31	▲ 2	Luis Ortiz (IND)	Walk	5.	
11 Garcia, Maikel	4.24	21	89	7 (2x)	4/4	▼ 3	Alex Faedo (TOL)	Walk	6.	
28 Gentry, Tyler	4.33	21	91	7 (2x)	4/4	▼6	Kervin Castro (TOL)	Walk	7.	
13 Loftin, Nick	3.10	20	62	6 (3x)	4/2	A 6	John O'Reilly (IND)	Strikeout Swinging	8.	
14 Porter, Logan	3.82	11	42	5 (3x)	4/1	▲ 8	Yohan Ramirez (IND)	Strikeout Looking	9.	
32 Pratto, Nick	3.95	21	83	8 (2x)	4/2	A 6	Robert Stephenson (IND)	Walk	10.	
25 Reetz, Jakson	3.00	5	15	4	4/1	▲ 5	Caleb Smith (IND)	Grand Slam	11.	
0 Taylor, Samad	3.57	21	75	7	4/1	▲ 7	Hunter Stratton (IND)	Strikeout Looking	12.	
	3.78	184	696						13.	

S то	rm C hasers [*]	10-Рітсн А	T-BAT LO	og (0)
DATE	INNING PITCHES	BATTER (# IN 32)	P ITCHER	RESULT
).				
.)				
2				
1.				
5.				

			Рілсн	-HITTIN	g Log	
	#	DATE	INNING	PINCH HITTER	HITTING FOR	RESULT
	1.					
	2.					
	3.					
	4.					
	5.					
	6.					
	7.					
ng	8.					
g	9.					
Ŧ	10.					
	11.					
g	12.					
5	13.					
	14.					
	15.					
			Omaho	n Pinch Hitters:	0-for-0	
		Most-	Used Pinch Hitte TBD	: Л	lost Frequently Pi TBD	nch-Hit For:

AUTOMATIC STRIKES CALLED ON OMAHA HITTERS (0)

DATE	INNING	UMPIRE	HITTER	COUNT AT CALL	BATTER RESULT (COUNT)
1.					
2.					
4.					
5.					
б.					
7.					



HR#	PLAYER (SEASON #)	GM # – DATE	OPPONENT	PITCHER	DIRECTION	ON BASE	INNING	OUTS	COUNT	SCORE	FINAL	DISTANCE	EXIT VELO
1.	Logan Porter (1)	2 – April 1	@ Indianapolis	Caleb Smith	LF	0	4th	1	2-2	3-0	W, 12-1	417 FT	106.6 MPH
2. 3.	Jakson Reetz (1) Dairon Blanco (1)	2 – April 1 3 – April 2	@ Indianapolis @ Indianapolis	Caleb Smith Mike Burrows	LF LCF	3 0	5th 5th	2 2	2-1 3-2	8-0 1-3	W, 12-1 W, 8-3	408 FT 411 FT	103.9 MPH 105.2 MPH
4.	Samad Taylor (1)	3 – April 2	@ Indianapolis	J.C. Flowers	LF	0	8th	0	2-1	2-3	W, 8-3	334 FT	104.5 MPH
5.	Nick Loftin (1)	3 – April 2	@ Indianapolis	Daniel Zamora	LF	2	8th	1	1-2	5-3	W, 8-3	362 FT	97.2 MPH
6.	Maikel Garcia (1)	4 – April 4	vs. Toledo	Alex Faedo	RF	0	1st	1	2-1	1-0	L, 9-2	349 FT	94.3 MPH



					Н	0		Л	Ε	R	U	Ν	BF				K	D	0	W	/N					
DLAVED		UOME	DOAD							NEF	RS ON						TION			STS	DATE	ODDONENT	LAST			
PLAYER	2023 TOTAL	HUME	KUAD	KHP	LHP	0	1	2	0		2 3	GAM	E AHEAD		·	r (r	KC		_		DATE	OPPONENT	PITCHER	KIND		PA SINCE
Maikel Garcia			-		-	-	1					-	1	-			····	!	349	94.3	4/4	vs. Toledo	A. Faedo	Solo	▼1	3
Nick Loftin		-	<u> </u>	-			!			-	! -		I								4/2	@ Indianapolis		3-Run	A 8	5
Samad Taylor	1	-	1	1	-	1			1	-		-		1	-	-			334		4/2	@ Indianapolis		Solo	▲ 8	
Dairon Blanco	1	-	1	1	-	-		2	1	-					1				411	105.2	4/2	@ Indianapolis		Solo	▲ 5	
Logan Porter	1	-	1	-	1	-	1		1	-		-	-	1	-	-	-	-	408		4/1	@ Indianapolis				3
Jakson Reetz	1	-	1	-	1	-		1	-	-	- 1	-		1	-	-			417	106.6	4/1	@ Indianapolis	C. Smith	Grand Slam	▲ 5	2
	6	1	5	3	3	1	3	3	4	0	1 1	0	2	4	1	0	0	1								

					NG D ISTRIE	UTION				
1st Inning	2nd Inning	3rd Inning	4th Inning	5th Inning	6th Inning	7th Inning	8th Inning	9th Inning	10th Inning	11th Inning
1	-	-	1	2	-	-	2	-	-	-
			No	TABLE STO	rm C hase	rs Home	Runs			

BACK-TO-B	ACK HOMERS (0)	2-HOMER G	AMES (0)	3-HOMER G	AMES (0)	GRAND S	LAMS (1)
PLAYERS	DATE/OPPONENT (INN.)	PLAYER (CAREER NO.)	DATE/OPPONENT	PLAYER (CAREER NO.)	DATE/OPPONENT	PLAYER (CAREER NO.)	DATE/OPPONENT (INN.)
						Jakson Reetz (1st)	4/1 @ Indianapolis (5th)

LEADOFF HO	OMERS (0)	INSIDE-THE PA	RK HOMERS (0)	PINCH-HIT H	IOMERS (0)	WALK-OFF	HOMERS (0)
PLAYER (CAREER NO.)	DATE/OPPONENT	PLAYER (CAREER NO.)	DATE/OPPONENT (INN.)	PLAYER (CAREER NO.)	DATE/OPPONENT (INN.)	PLAYER	DATE/OPPONENT

HOME RUN SITUATION	# OF	DATE O	F LAST BATTER	R ('23 HR #)	PITCHER	COUNT	RUNNERS ON	OUTS	INNING	SCORE @ HR	FINAL				
GO-AHEAD HOME RUN GAME-TYING HOME RUN	2	April 4 v	s. Toledo Maike	l Garcia (1)	Alex Faedo	2-1	0	1	▼1	1-0	2-9				
	NOTABLE OPPOSING HOME RUNS														
BACK-TO-BACK	HOMERS (0)	2-HOMER G	iAMES (0)	3-HON	IER GAME	5 (0)		GRA	ND SLAMS (0)					
PLAYERS	DATE/OPPOI	NENT (INN.)	PLAYER (CAREER NO.)	DATE/OPPONENT	PLAYER (CAREER N	0.) D	ATE/OPPONENT		PLAYER	DATE/OPP	ONENT (INN.)				

LEADOFF	HOMERS (0)	INSIDE-THE PARK HOMERS (0)		PINCH-H	IT HOMERS (0)	WALK-OFF HOMERS (0)		
PLAYER	DATE/OPPONENT	PLAYER	DATE/OPPONENT (INN.)	PLAYER	DATE/OPPONENT (INN.)	PLAYER	DATE/OPPONENT	

GAMES SUMMARY

Afte	R-INNIN	IG RECOR	DS
	LEADING	TRAILING	TIED
After 1 Inning	0 - 1	1 - 0	2 - 0
After 2 Innings	0 - 1	2 - 0	1-0
After 3 Innings	1 - 0	2 - 0	0 - 1
AFTER 4 INNINGS	1 - 0	2 - 0	0 - 1
After 5 Innings	1 - 0	2 - 1	0 - 0
After 6 Innings	1 - 0	2 - 1	0 - 0
After 7 Innings	1 - 0	2 - 1	0 - 0
AFTER 8 INNINGS	2 - 0	1-1	0 - 0

STORM CHASERS BIG INNINGS

Į,

Score By Innings												
	1	2	3	4	5	6	7	8	9	10	11+	TOTAL
Omaha	1	0	2	1	7	3	2	9	5	0	0	30
Opponents	5	3	1	0	3	3	3	1	0	0	0	19
Difference	-4	-3	1	1	4	0	-1	8	5	0	0	11
SCORE BY INNINGS V. TOLEDO	1	2	3	4	5	6	7	8	9	10	11+	TOTAL
Omaha	1	0	0	0	0	1	0	0	0	0	0	2
Toledo	0	0	1	0	3	3	2	0	0	0	0	9
vs. Toledo Difference	1	0	-1	0	-3	-2	-2	0	0	0	0	-7

Multi-Run Innings										
	2	3	4	5	6	7	8	9	10+	TOTAL
Storm Chasers	3	-	1	1	-	1	-	-	-	6
Opponents	1	3	-	1	-	-	-	-	-	5

DATE	INNING	RUNS	Орр	onents	1		3	-	1	-		-	-	-	-		5
1. April 2 @ Indianapolis	8th	7			Þ			v Di		Scor							
2.						IECO	KD D			COR	ED/F	ALLO	WED				
3.			RUNS	0	1	2	3	4	5	6	7	8	9	10	11	12	13+
			SCORED	0 - 0	0 - 0	0 - 1	0 - 0	0 - 0	0 - 0	0 - 0	0 - 0	2 - 0	0 - 0	0 - 0	0 - 0	1 - 0	0 - 0
4.			ALLOWE	0-0	0 - 0	1-0	1-0	0 - 0	0 - 0	1-0	0 - 0	0 - 0	0 - 1	0 - 0	0 - 0	0 - 0	0 - 0
5.						-	-										
6.					REC	CORD	BY	MAR	GIN	of V	істо	RY/	Defe	AT			
7.			1 Run	2 Runs	3 Runs	s 4	Runs	5 Ru	ns	6 Runs	7	Runs	8 Ru	ns	9 Runs	10+	- Runs
8.			0 - 0	1 - 0	0 - 0	(0 - 0	1 -	0	0 - 0	0) - 1	0 -	0	0 - 0	1	- 0

				2	023	ST(ORI	M CI	HAS	SER	S M	ON	TH E	BY I	NON	ITH						
									ł	IITTI	NG											
AVG	G	AB	R	Н	TB	2B	3B	HR	RBI	BB	IBB	SO	SB	CS	OBP	SLG	OPS	SAC	SF	HBP	GIDP	LOB
.300	1	40	8	12	16	2	1	0	8	9	0	12	5	0	.429	.400	.829	0	0	0	0	14
309	3	110	22	34	58	4		6	22	16	0	22	7	0	.395	.527	.922	0	2	1	4	26
207		450	20	46	74		2		20	25	•	24	12	•	40.4	402	007	•	2			40
.307	4	150	30	46	/4	6	2	6				34	12	0	.404	.493	.897	0	2	1	4	40
									P	ITCH	ING											
W	L	ERA	G	GS	CG	SHO	GF	HLD	SV	SVO	IP	H	R	ER	HR	HB	BB	SO	WP	BK	WHIP	AVG
1	0	6.00		1	0	0	1	0		1	9.0	. 11	6	6	1	1	2		0	1	1.44	.297
2	1	4.33	3	3	0	0	3	0	0	0	27.0	28	13	13	4	2	11	26	0	0	1.44	.283
2	1	4 75	4	4	•	•	4	•	1	1	26.0	20	10	10	-	2	10	22	•	1	1 4 4	207
5		4./5	4	4	U	U	4	U			36.0	39	19	19	2	5	15	55	U		1.44	.287
				2	202	3 W/	٩LK	-OF	FTF	RAC	KEF	R (0	FOR,	0 A	GAIN	st)						
DATE	(PPONE	NT	F	NAL (I	NN.)	PL	AYER		W	NNING	RUN	PIT	CHER		HOV	/			0	UTS (COUNT
					- 1-																	_
	.300	.300 1 309 3 .307 4 W L 1 0 2 1 3 1	.300 1 40 309 3 110 .307 4 150 W L ERA 1 0 6.00 2 1 4.33 3 1 4.75	.300 1 40 8 309 3 110 22 .307 4 150 30 W L ERA G 1 0 6.00 1 2 1 4.33 3 3 1 4.75 4	AVG G AB R H .300 1 40 8 12 309 3 110 22 34 .307 4 150 30 46 W L ERA G GS 1 0 6.00 1 1 2 1 4.33 3 3 3 1 4.75 4 4	AVG G AB R H TB .300 1 40 8 12 16 .309 3 .110 .22 .34 .58 .307 4 150 30 46 74 W L ERA G GS CG 1 0 6.00 1 1 0 2 1 4.33 3 .0	AVG G AB R H TB 2B .300 1 40 8 12 16 2 .309 3 .110 .22 .34 .58 .4 .307 4 150 .30 .46 .74 .6 W L ERA G .GS .GG .5H0 1 0 .6.00 1 1 0 0 2 1 .4.33 .3 .0 .0 3 1 4.75 .4 .4 .0 .0 2 .2 .4 .4 .0 .0 .2	AVG G AB R H TB 2B 3B .300 1 40 8 12 16 2 1 .309 3 .110 .22 .34 .58 .4 .1 .309 3 .110 .22 .34 .58 .4 .1 .307 4 .150 .30 .46 .74 .6 .2	AVG G AB R H TB 2B 3B HR .300 1 40 8 12 16 2 1 0 .309 3 .110 .22 34 .58 .4 .1 .6	AVG G AB R H TB 2B 3B HR RBI .300 1 40 8 12 16 2 1 0 8 .309 3 .110 .22 .34 .58 .4 1 .6 .22	AVG G AB R H TB 2B 3B HR RBI BB .300 1 40 8 12 16 2 1 0 8 9 .309 3 .110 .22 .34 .58 .4 .1 .6 .22 .16 .309 3 .110 .22 .34 .58 .4 .1 .6 .22 .16 <td>AVG G AB R H TB 2B 3B HR RBI BB IBB .300 1 40 8 12 16 2 1 0 8 9 0 .309 3 .110 .22 .34 .58 .4 .1 .6 .22 .16 .0 .309 3 .110 .22 .34 .58 .4 .1 .6 .22 .16 .0 </td> <td>AVG G AB R H TB 2B 3B HR RBI BB IBB SO .300 1 40 8 12 16 2 1 0 8 9 0 12 .309 3 .110 .22 .34 .58 .4 .1 .6 .22 .16 .0 .22 .309 3 .110 .22 .34 .58 .4 .1 .6 .22 .16 .0 .22 .307 .4 .150 .30 .46 .74 .6 .2 .6 .30 .25 .0 .34 <</td> <td>AVG G AB R H TB 2B 3B HR RBI BB IBB SO SB .300 1 40 8 12 16 2 1 0 8 9 0 12 5 .309 3 .110 .22 .34 .58 .4 .1 .6 .22 .16 .0 .22 .7 .309 3 .110 .22 .34 .58 .4 .1 .6 .22 .16 .0 .22 .7 </td> <td>AVG G AB R H TB 2B 3B HR RBI BB IBB SO SB CS .300 1 40 8 12 16 2 1 0 8 9 0 12 5 0 .309 3 110 22 34 58 4 1 6 22 16 0 22 7 0 .309 3 110 22 34 58 4 1 6 22 16 0 22 7 0 </td> <td>AVG G AB R H TB 2B 3B HR RBI BB IBB SO SB CS OBP .300 1 40 8 12 16 2 1 0 8 9 0 12 5 0 .429 .309 3 110 22 34 58 4 1 6 22 16 0 22 7 0 .395 .307 4 150 30 46 74 6 2 6 30 25 0 34 12 0 .404 PITCHING V L ERA G GS CG SHO G N SV SVO IP H R ER HR 1 0 6.00 1 1 0 1 1 9.0 11 6 6 1 2 1 4.33 3 3 0 0 3 0 0 27.0 28 13</td> <td>AVG G AB R H TB 2B 3B HR RBI BB IBB SO SB CS OBP SLG 300 1 40 8 12 16 2 1 0 8 9 0 12 5 0 4429 400 309 3 110 22 34 58 4 1 6 22 16 0 22 7 0 .395 .527 </td> <td>AVG G AB R H TB 2B 3B HR RBI BB IBB SO SB CS OBP SLG OPS 300 1 40 8 12 16 2 1 0 8 9 0 12 5 0 .429 .400 .829 309 3 110 22 34 58 4 1 6 22 16 0 22 7 0 .395 .527 .922 .307 4 150 30 46 74 6 2 6 30 25 0 34 12 0 .404 .493 .897 W L ERA G GS CG SHO IP H R ER HR HB BB 1 0 6.00 1 1 0 1 1 1 0 1</td> <td>AVG G AB R H TB 2B 3B HR RBI BB IBB SO SB CS 0BP SIG 0PS SAC 300 1 40 8 12 16 2 1 0 8 9 0 12 5 0 429 400 829 0 309 3 110 22 34 58 4 1 6 22 16 0 22 7 0 .395 .527 .922 0 <</td> <td>AVG G AB R H TB 2B 3B HR RBI BB IBB SO SB CS OBP SIG OPS SAC SF 300 1 40 8 12 16 2 1 0 8 9 0 12 5 0 429 400 829 0 0 309 3 110 22 34 58 4 1 6 22 16 0 22 7 0 395 527 922 0 2 3007 4 150 30 46 74 6 2 6 30 25 0 34 12 0 .404 .493 .897 0 2 Image: So Image: So</td> <td>AVG G AB R H TB 2B 3B HR RBI BB IBB SO SB CS OBP SLG OPS SAC SF HBP 300 1 40 8 12 16 2 1 0 8 9 0 12 5 0 429 400 829 0 0 0 309 3 110 22 34 58 4 1 6 22 16 0 22 7 0 395 527 922 0 2 1 307 4 150 30 46 74 6 2 6 30 25 0 34 12 0 .404 .493 .897 0 2 1 MU L ERA G GS GG SHO SV SVO IP H R ER HR HB BS SO WP BK 1 0 600 1 1</td> <td>AVG G AB R H TB 2B 3B HR RBI BB SO SB CS OBP SLG OPS SAC SF HBP GIDP .300 1 40 8 12 16 2 1 0 8 9 0 12 5 0 .429 .400 .829 0 1 0 0 0 1 0 1 0 0 0 0 27.0 2 1 1</td>	AVG G AB R H TB 2B 3B HR RBI BB IBB .300 1 40 8 12 16 2 1 0 8 9 0 .309 3 .110 .22 .34 .58 .4 .1 .6 .22 .16 .0 .309 3 .110 .22 .34 .58 .4 .1 .6 .22 .16 .0	AVG G AB R H TB 2B 3B HR RBI BB IBB SO .300 1 40 8 12 16 2 1 0 8 9 0 12 .309 3 .110 .22 .34 .58 .4 .1 .6 .22 .16 .0 .22 .309 3 .110 .22 .34 .58 .4 .1 .6 .22 .16 .0 .22 .307 .4 .150 .30 .46 .74 .6 .2 .6 .30 .25 .0 .34 <	AVG G AB R H TB 2B 3B HR RBI BB IBB SO SB .300 1 40 8 12 16 2 1 0 8 9 0 12 5 .309 3 .110 .22 .34 .58 .4 .1 .6 .22 .16 .0 .22 .7 .309 3 .110 .22 .34 .58 .4 .1 .6 .22 .16 .0 .22 .7	AVG G AB R H TB 2B 3B HR RBI BB IBB SO SB CS .300 1 40 8 12 16 2 1 0 8 9 0 12 5 0 .309 3 110 22 34 58 4 1 6 22 16 0 22 7 0 .309 3 110 22 34 58 4 1 6 22 16 0 22 7 0	AVG G AB R H TB 2B 3B HR RBI BB IBB SO SB CS OBP .300 1 40 8 12 16 2 1 0 8 9 0 12 5 0 .429 .309 3 110 22 34 58 4 1 6 22 16 0 22 7 0 .395 .307 4 150 30 46 74 6 2 6 30 25 0 34 12 0 .404 PITCHING V L ERA G GS CG SHO G N SV SVO IP H R ER HR 1 0 6.00 1 1 0 1 1 9.0 11 6 6 1 2 1 4.33 3 3 0 0 3 0 0 27.0 28 13	AVG G AB R H TB 2B 3B HR RBI BB IBB SO SB CS OBP SLG 300 1 40 8 12 16 2 1 0 8 9 0 12 5 0 4429 400 309 3 110 22 34 58 4 1 6 22 16 0 22 7 0 .395 .527	AVG G AB R H TB 2B 3B HR RBI BB IBB SO SB CS OBP SLG OPS 300 1 40 8 12 16 2 1 0 8 9 0 12 5 0 .429 .400 .829 309 3 110 22 34 58 4 1 6 22 16 0 22 7 0 .395 .527 .922 .307 4 150 30 46 74 6 2 6 30 25 0 34 12 0 .404 .493 .897 W L ERA G GS CG SHO IP H R ER HR HB BB 1 0 6.00 1 1 0 1 1 1 0 1	AVG G AB R H TB 2B 3B HR RBI BB IBB SO SB CS 0BP SIG 0PS SAC 300 1 40 8 12 16 2 1 0 8 9 0 12 5 0 429 400 829 0 309 3 110 22 34 58 4 1 6 22 16 0 22 7 0 .395 .527 .922 0 <	AVG G AB R H TB 2B 3B HR RBI BB IBB SO SB CS OBP SIG OPS SAC SF 300 1 40 8 12 16 2 1 0 8 9 0 12 5 0 429 400 829 0 0 309 3 110 22 34 58 4 1 6 22 16 0 22 7 0 395 527 922 0 2 3007 4 150 30 46 74 6 2 6 30 25 0 34 12 0 .404 .493 .897 0 2 Image: So Image: So	AVG G AB R H TB 2B 3B HR RBI BB IBB SO SB CS OBP SLG OPS SAC SF HBP 300 1 40 8 12 16 2 1 0 8 9 0 12 5 0 429 400 829 0 0 0 309 3 110 22 34 58 4 1 6 22 16 0 22 7 0 395 527 922 0 2 1 307 4 150 30 46 74 6 2 6 30 25 0 34 12 0 .404 .493 .897 0 2 1 MU L ERA G GS GG SHO SV SVO IP H R ER HR HB BS SO WP BK 1 0 600 1 1	AVG G AB R H TB 2B 3B HR RBI BB SO SB CS OBP SLG OPS SAC SF HBP GIDP .300 1 40 8 12 16 2 1 0 8 9 0 12 5 0 .429 .400 .829 0 1 0 0 0 1 0 1 0 0 0 0 27.0 2 1 1

Bold Indicates Omaha Walk-Off Win

2023 STORM CHASERS EJECTIONS											
DATE	INNING	WHO (POSITION)	WHY	UMPIRE (POSITION)							

STORM CHASERS VS. MUD HENS | APRIL 5, 2023 VS

PITCHING
vs. Left-Handed Starter1-0 vs. Right-Handed Starter2-1
WITH Left-Handed Starter1-0
WITH Right-Handed Starter
0-5 strikeouts
6-10 strikeouts3-1
11+ strikeouts
0 runs of support 1-4 runs of support3-1
5-9 runs of support
10+ runs of support
SCORING
1-Run Games
3-4-Run Games
5+ Run Games2-1
Extra Innings
Shutouts Doubleheaders
Scoring 0-2 Runs0-1 3-5 Runs
6-9 Runs2-0
10+ Runs1-0
Opponent 0-2 Runs1-0
3-5 Runs1-0 6-9 Runs
10+ Runs
Scored in 1st Inning0-1
Opponent scored in 1st1-0
Scores first1-1 Opponent scores first2-0
HITTING
Omaha 0-5 hits
6-9 hits0-1
10+ hits3-0
Opponent 0-5 hits1-0 6-9 hits
10+ hits2-1
Hit 0 home runs1-0
1 home run0-1
2 home runs1-0 3+ home runs1-0
Opponent hit 0 home runs
1 home run2-0
2 home runs
3+ home runs0-1
Out-hit opponent3-0 Out-hit by opponent0-1
Hits are tied
Leave 0-5 runners on base
6-9 on base1-1
10+ on base2-0
Opponent leaves 0-5 runners on base
6-9 on base1-0 10+ on base1-0
Steals 0 bases
1 base
2 bases
3+ bases2-0
Opponent steals 0 bases2-1 1 base
2 bases
3+ bases
FIELDING
Made 0 errors3-1 1 error
2 errors
3+ errors
Opponent made 0 errors0-1
1 error
3+ errors

TEA	M HIGHS	
LONGEST WIN STREAK		
LONGEST LOSING STREAK		
LONGEST HOME WINNING STREAK		
LONGEST HOME LOSING STREAK		
LONGEST ROAD WINNING STREAK	3 Games	March 31 - April 2
LONGEST ROAD LOSING STREAK		
LARGEST MARGIN OF VICTORY	11 Runs	
LARGEST MARGIN OF DEFEAT	7 Runs	
LONGEST GAME, INNINGS		Last: 4/4 vs. Toledo (9-2 Loss)
LONGEST GAME [´] , TIME LONGEST 9-INNING GAME, TIME	2:54	
LONGEST 9-INNING GAME, TIME	2:54	
SHORTEST 9-INNING GAME, TIME	2:26	
SHORTEST GAME, TIME	2:26	
LARGEST COMEBACK WIN	5 Runs, After 1st	
LARGEST MARGIN OF LEAD SURRENDERED (IN LOSS)	1 Run, After 1st	
MOST ERRORS, TEAM		
MOST ERRORS, PLAYER		
LARGEST CROWD, HOME		
LARGEST CROWD, ROAD		
WARMEST FIRST PITCH	66 Degrees	
COLDEST FIRST PITCH	42 Degrees	

OFFENSIVE HIGHS

MOST RUNS SCORED, GAME		
MOST RUNS SCORED, INNING		
MOST CONSECUTIVE INNINGS SCORED	4, 3rd-6th Innings	
FEWEST HITS, GAME	6	
MOST HITS, GAME	16	
MOST DOUBLES, GAME		Last: 4/1 @ Indianapolis (12-1 Win)
MOST TRIPLES, GAME		Last: 4/4 vs. Toledo (9-2 Loss)
MOST HOME RUNS, GAME		4/2 @ Indianapolis (8-3 Win)
MOST EXTRA-BASE HITS, GAME		
MOST RBI, GAME		
MOST RUNNERS LOB, GAME		
MOST TOTAL BASES, GAME		
MOST WALKS, GAME	9	
MOST STRIKEOUTS, GAME		
FEWEST STRIKEOUTS, GAME		
MOST STOLEN BASES, GAME		
MOST HIT BY PITCHES		4/2 @ Indianapolis (8-3 Win)

INDIVIDUAL OFFENSIVE HIGHS

MOST RUNS, GAME	
MOST HITS, GAME	
MOST DOUBLES, GAME	
MOST TRIPLES, GAME	
MOST HOME RUNS, GAME	
MOST RBI, GAME	
MOST WALKS, GAME	
MOST STRIKEOUTS, GAME	
MOST STOLEN BASES, GAME	
MOST HIT BY PITCHES, GAME	

PITCHING HIGHS


MOST RUNS ALLOWED, GAME											
MOST RUNS ALLOWED, INNING											
FEWEST HITS ALLOWED, GAME											
MOST HITS ALLOWED, GAME											
FEWEST STRIKEOUTS, GAME	7										
MOST STRIKEOUTS, GAME											
FEWEST WALKS ALLOWED, GAME		Last: 4/1 @ Indianapolis (12-1 Win)									
MOST WALKS ALLOWED, GAME											
MOST HOME RUNS ALLOWED, GAME											

INDIVIDUAL PITCHING HIGHS

MOST RUNS ALLOWED, GAME		
MOST EARNED RUNS ALLOWED, GAME		
FEWEST HITS ALLOWED, GAME (STARTER)		
MOST HITS ALLOWED, GAME		
MOST HOME RUNS ALLOWED, GAME		
MOST STRIKEOUTS	5, Austin Cox	
MOST CONSECUTIVE STRIKEOUTS		
MOST WALKS ALLOWED, GAME		
MOST HIT BATTERS, GAME		
MOST INNINGS PITCHED, STARTER		
MOST PITCHES THROWN, STARTER		4/2 @ Indianapolis (8-3 Win)
MOST INNINGS PITCHED, RELIEVER	3.0 (2x)Last: Jackso	on Kowar, 4/2 @ Indianapolis (8-3 Win)
MOST PITCHES THROWN, RELIEVER	59, Jackson Kowar	

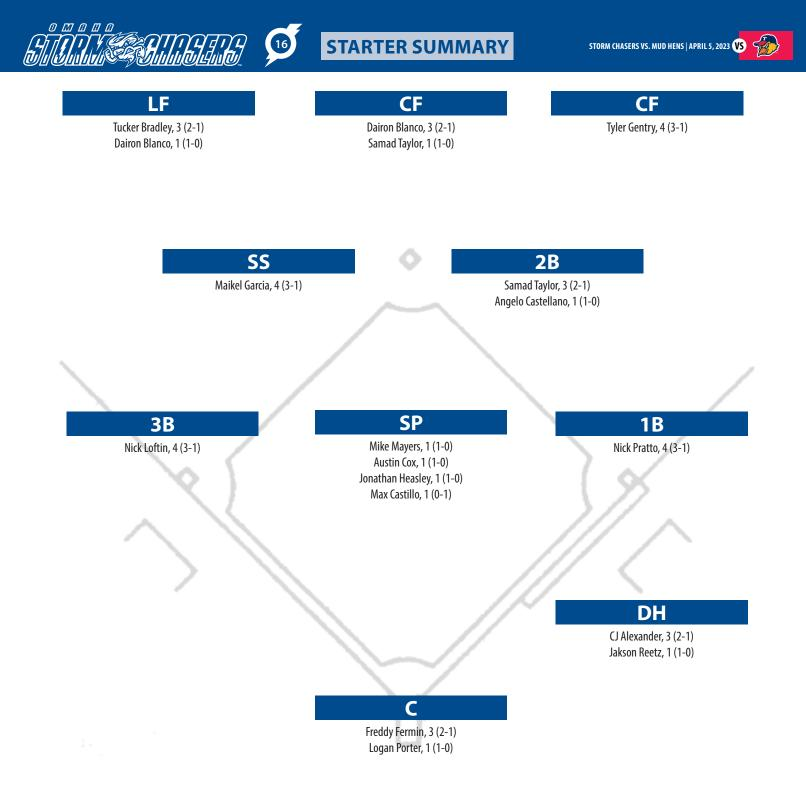
^ Indicates All-Time Storm Chasers Record Tied * Indicates All-Time Storm Chasers Record Set

GAME-BY-GAME STARTERS









1	2	3	4	5	6	7	8	9
Samad Taylor, 4 (3-1)	Maikel Garcia, 4 (3-1)	Nick Pratto, 4 (3-1)	Tyler Gentry, 4 (3-1)	Nick Loftin, 3 (2-1) CJ Alexander, 1 (1-0)	CJ Alexander, 2 (1-1) Nick Loftin, 1 (1-0) Logan Porter, 1 (1-0)	Freddy Fermin, 3 (2-1) Jakson Reetz, 1 (1-0)	Dairon Blanco, 4 (3-1)	Tucker Bradley, 3 (2-1) Angelo Castellano, 1 (1-0)

STORM CHASERS VS. MUD HENS | APRIL 5, 2023 VS

					P	OSI	TIC	DN				BA	TIN	IG (ORI	DER	R	0	U1	FIELD AS	SISTS (0
PLAYER	GS	С	1B	2B	3B	SS	LF	CF	RF	OF	DH	1st 2nd 3re	о 4 тн	5тн	б тн	7тн 8	8тн 9	н			
Samad Taylor	4			3				1		1		4						_			
Maikel Garcia	4					4						4									
Nick Pratto	4		4									4									
Tyler Gentry	4								4	4			4					# (OF		COMBOS
Nick Loftin	4				4									3	1					4 games, 3 uniqu	
Dairon Blanco	4						1	3		4							4			combinations	used
CJ Alexander	3										3			1	2			M		ST USED LI	
Freddy Fermin	3	3														3					NEOP (ZX) Pos.
Tucker Bradley	3						3			3							3	1			2B
Logan Porter	1	1													1					amad Taylor	
Jakson Reetz	1										1					1				Naikel Garcia	SS
Angelo Castellano	1			1													1	3.		lick Pratto	1B
	0																			yler Gentry	RF
	0																	5.		ick Loftin	3B
	0																	6.	C	J Alexander	DH
	0																	7.	F	reddy Fermin	C
	0																	8.	D	airon Blanco	CF
	0																	9.	Т	ucker Bradley	LF
	0																				
	0																				
	0																				
	0																				

_																		_								
		S	то	RM	C	IAS	ERS	5 Po	OSI	τιο	N P	RO	DU	CTI	ON				S	FOR	M	Сн	ASE	RS	B	AT TI
	AVG	AB	Н	TB	2B	3B	HR	RBI	BB	SO	OBP	SLG	OPS	SAC	SF	HBP	GIDP		AVG	AB	н	TB	2B	3B	HR	RBI
C	.071	14	1	4	0	0	1	2	4	5	.316	.286	.602	0	0	1	0	1s1	: .444	18	8	14	1	1	1	6
11	3 .250	16	4	6	0	1	0	2	5	3	.429	.375	.804	0	0	0	0	2 n	1 .438	16	7	12	2	0	1	9
21	3 .412	17	7	13	1	1	1	5	3	4	.500	.765	1.265	0	0	0	0	3rc	.250	16	4	6	0	1	0	2
31	3 .158	19	3	6	0	0	1	3	1	3	.200	.316	.516	0	0	0	1	4th	. 222	18	4	5	1	0	0	1
S	.438	16	7	12	2	0	1	9	4	3	.524	.750	1.274	0	1	0	0	5th	. 263	19	5	9	1	0	1	3
LI	.375	16	6	7	1	0	0	1	1	2	.412	.438	.850	0	0	0	2	6tł	. .167	18	3	6	0	0	1	1
C	.438	16	7	10	0	0	1	2	3	4	.500	.625	1.125	0	1	0	1	7tł	. 214	14	3	6	0	0	1	6
R	.222	18	4	5	1	0	0	1	3	4	.333	.278	.611	0	0	0	0	8tł	1 .471	17	8	11	0	0	1	1
DI	. 389	18	7	11	1	0	1	5	1	6	.421	.611	1.032	0	0	0	0	9t	.286	14	4	5	1	0	0	1

	St	OR	M	Сн	ASE	RS	B	NTT	NG	0	RDE	r F	RO	DU	СТ	ION	
	AVG	AB	H	TB	2B	3B	HR	RBI	BB	SO	OBP	SLG	OPS	SAC	SF	HBP	GIDP
1st	.444	18	8	14	1	1	1	6	2	4	.476	.778	1.254	0	1	0	0
2nd	.438	16	7	12	2	0	1	9	4	3	.524	.750	1.274	0	1	0	0
3rd	.250	16	4	6	0	1	0	2	5	3	.429	.375	.804	0	0	0	0
4th	.222	18	4	5	1	0	0	1	3	4	.333	.278	.611	0	0	0	0
5th	.263	19	5	9	1	0	1	3	1	5	.300	.474	.774	0	0	0	1
6th	.167	18	3	6	0	0	1	1	1	7	.211	.333	.544	0	0	0	0
7th	.214	14	3	6	0	0	1	6	4	2	.421	.429	.850	0	0	1	0
8th	.471	17	8	11	0	0	1	1	2	3	.526	.647	1.173	0	0	0	1
9th	.286	14	4	5	1	0	0	1	3	3	.412	.357	.769	0	0	0	2

GAME-BY-GAME RESULTS



									_		_				CHASERS		OPPON	
GM #	MARCH 3/31	OPPONENT @ Indianapolis	Score W, 8-6	RECORD 1-0	Pos. G+/- ¹ 1st +0.5	WIN C. Snider (1-0)	Loss Y. De Los Santos (0-1)	SAVE J. Staumont (1)	Темр. 66°	1st Рітсн 7:05 РМ	Тіме 2:54	Атт. 8,095	Номе Атт.		0 14	R 6	11	E LO 2 7
GM #	APRIL	OPPONENT	SCORE	RECORD	Pos. G+/-	WIN	Loss	Save	TEMP.	1st Pitch	Тіме	Att.	Номе Атт.		CHASERS E LO	R	OPPONE H	ENT E LO
2 3	4/1 4/2	@ Indianapolis @ Indianapolis	W, 12-1 W, 8-3	2-0 3-0	"1st +1.0 "1st +1.0	D. Parrish (1-0) J. Kowar (1-0)	C. Smith (0-1) D. Zamora (0-1)	-	42° 49°	1:37 PM 1:36 PM	2:26 2:53	4,012 4,240		12 16 8 12				23 210
4	4/4	TOLEDO	L, 9-2	3-1	2nd -0.5	B. White (1-0)	M. Castillo (0-1)	-	55°	6:42 PM	2:27	3,200	3,200	2 6	0 6	9		0 5
5 6	4/5 4/6	TOLEDO TOLEDO																
7 8	4/7 4/8	TOLEDO TOLEDO																
9	4/9	TOLEDO																
10 11	4/11 4/12	@ lowa @ lowa																
12 13	4/13 4/14	@ lowa @ lowa																
14	4/15	@ lowa																
15 16	4/16 4/18	@ lowa GWINNETT																
17 18	4/19 4/20	GWINNETT GWINNETT																
19	4/21	GWINNETT																
20 21	4/22 4/23	GWINNETT GWINNETT																
22 23	4/25 4/26	@ Nashville @ Nashville																
24	4/27	@ Nashville																
25 26	4/28 4/29	@ Nashville@ Nashville																
27	4/30	@ Nashville					APRIL Hitting Results: //	APRIL Pitching Resu	ilts:									
GM #	MAY	OPPONENT	SCORE	RECORD	Pos. G+/-	WIN	Loss	Save	Темр.	1st P itch	Тіме	Атт.	Номе Атт.		CHASERS E LO	R	OPPONE H	E LO
28	5/2	LOUISVILLE																
29 30	5/3 5/4	LOUISVILLE																
31 32	5/5 5/6	LOUISVILLE																
33	5/7	LOUISVILLE																
34 35	5/9 5/10	@ Scranton/WB @ Scranton/WB																
36 37	5/11 5/12	@ Scranton/WB @ Scranton/WB																
38	5/13	@ Scranton/WB																
39 40	5/14 5/16	@ Scranton/WB TOLEDO																
41 42	5/17 5/18	TOLEDO TOLEDO																
43	5/19	TOLEDO																
44 45	5/20 5/21	TOLEDO TOLEDO																
46 47	5/23 5/24	@ St. Paul @ St. Paul																
48	5/25	@ St. Paul																
49 50	5/26 5/27	@ St. Paul @ St. Paul																
51 52	5/28 5/30	@ St. Paul MEMPHIS																
53	5/31	MEMPHIS					MAY Hitting Results: //	MAV Ditching Docult										
611 "										1.5	-				CHASERS		OPPON	
GM # 54	JUNE 6/1	Opponent MEMPHIS	SCORE	RECORD	Pos. G+/-	Win	Loss	Save	Темр.	1st Pitch	Тіме	Att.	Номе Атт.	кн	E LO	ĸ	H	E LO
55 56	6/2 6/3	MEMPHIS MEMPHIS																
57	6/4	MEMPHIS																
58 59	6/6 6/7	@ Indianapolis @ Indianapolis																
60 61	6/8 6/9	@ Indianapolis @ Indianapolis																
62	6/10	@ Indianapolis																
63 64	6/11 6/13	@ Indianapolis COLUMBUS																
65 66	6/14 6/15	COLUMBUS COLUMBUS																
67	6/16	COLUMBUS																
68 69	6/17 6/18	COLUMBUS COLUMBUS																
70 71	6/20 6/21	@ Rochester @ Rochester																
72	6/22	@ Rochester																
73 74	6/23 6/24	@ Rochester@ Rochester																
75	6/25	@ Rochester				19	T HALF Hitting Results: . //	1ST HALF Pitching	Results:									
									and the second s									

GAME-BY-GAME RESULTS

														STORM CHASERS	0	PPONENT
GM # 76	JUNE 6/28	OPPONENT IOWA	SCORE	RECORD	Pos. G+/-	Win	Loss	Save	TEMP.	1st Pitch	Тіме	Атт.	Номе Атт.	R H E LO	R	H E LO
77	6/29	IOWA														
78	6/30	IOWA				JUNE	Hitting Results: TBD// JU	NE Pitching Resu	ts: TBD							
C 11 #	IIIIV	0			D. C.I					1.0				STORM CHASERS		PPONENT
GM # 79	JULY 7/1	OPPONENT IOWA	SCORE	RECORD	Pos. G+/-	Win	Loss	Save	TEMP.	1st Pitch	Тіме	Атт.	Номе Атт.	R H E LO	к	H E LO
80	7/2	IOWA														
81 82	7/3 7/4	IOWA @ Gwinnett														
83	7/5	@ Gwinnett														
84 85	7/6 7/7	@ Gwinnett @ Gwinnett														
86	7/8	@ Gwinnett														
87 88	7/9 7/14	@ Gwinnett INDIANAPOLIS														
89	7/14	INDIANAPOLIS														
90 91	7/16 7/18	INDIANAPOLIS ST. PAUL														
91	7/18	ST. PAUL														
93	7/20	ST. PAUL														
94 95	7/21 7/22	ST. PAUL ST. PAUL														
96 97	7/23	ST. PAUL														
97 98	7/25 7/26	@ Columbus @ Columbus														
99 100	7/27	@ Columbus														
100 101	7/28 7/29	@ Columbus @ Columbus														
102	7/30	@ Columbus				1117	Hitting Results: TBD // JU	IV Pitching Resul	te• TRD							
-														STORM CHASERS		OPPONENT
GM # 103	AUGUST 8/1	OPPONENT @ Louisville	SCORE	RECORD	Pos. G+/-	Win	Loss	Save	TEMP.	1st Pitch	Тіме	Атт.	Номе Атт.	R H E LO	R	H E LO
104	8/2	@ Louisville														
105 106	8/3 8/4	@ Louisville @ Louisville														
107	8/5	@ Louisville														
108 109	8/6 8/8	@ Louisville IOWA														
110	8/9	IOWA														
111 112	8/10 8/11	IOWA IOWA														
112	8/12	IOWA														
114 115	8/13 8/15	IOWA @ Toledo														
116	8/16	@ Toledo														
117 118	8/17 8/18	@ Toledo @ Toledo														
119	8/19	@ Toledo														
120 121	8/20 8/22	@ Toledo ST. PAUL														
121	8/23	ST. PAUL														
123	8/24	ST. PAUL														
124 125	8/25 8/26	ST. PAUL ST. PAUL														
126 127	8/27 8/29	ST. PAUL LOUISVILLE														
127	8/30	LOUISVILLE														
129	8/31	LOUISVILLE				Aligust	Hitting Results: TBD // Al	IGUST Pitching Re	sults. TRD							
	DIF													STORM CHASERS		PPONENT
GM # S 130	EPTEMBER 9/1	Opponent LOUISVILLE	SCORE	RECORD	Pos. G+/-	Win	Loss	Save	TEMP.	1st Pitch	Тіме	Атт.	Номе Атт.	R H E LO	R	M E LO
131	9/2	LOUISVILLE														
132 133	9/3 9/5	LOUISVILLE @ lowa														
134	9/6	@ lowa														
135 136	9/7 9/8	@ lowa @ lowa														
137	9/9	@ lowa														
138 139	9/10 9/12	@ Iowa INDIANAPOLIS														
140 141	9/13 9/14	INDIANAPOLIS INDIANAPOLIS														
142	9/15	INDIANAPOLIS														
143 144	9/16 9/17	INDIANAPOLIS INDIANAPOLIS														
145	9/19	@ Columbus														
146 147	9/20 9/21	@ Columbus @ Columbus														
147 148	9/21 9/22	@ Columbus @ Columbus														
149	9/23 9/24	@ Columbus @ Columbus														
150	9/24	@ COUMDUS				SEPTEMBER	Hitting Results: TBD // SE	PTEMBER Pitchin	g Results: T	3D						
						2ND HALF	Hitting Results: TBD // 21	D HALF Pitching	Results: TBD							






DATE	OPPONENT	RESULT	IP	H	R	ER	BB	SO	2B	3B	HR	TB	AVG	WHIP	WP	BK	HB	GIDP	IBB	TBF	SV	SVO	ERA (SEASON)
3/31	@ Indianapolis	W, 8-6	9.0	11	6	6	2	7	4	0	1	18 6	(.297)	(1.44)	0	1	1	1	0	40	1	1	6.00
4/1 4/2	@ Indianapolis @ Indianapolis		9.0	5	1	1	2	8	1 1	0 1	0	6 17	(.185) (.314)	(0.78) (1.78)	0	0	2	5	0 0	31	0 0	1	3.50 3.33
4/2	TOLEDO	L, 9-2	9.0 9.0	11 12	3 9	3 9	5 4	10 8	6	0	1 3	17 27	(.324)	(1.78)	0 0	0 0	0 0	3	0	40 41	0	3 9	4.75
4/5	TOLEDO																						
4/6	TOLEDO																						
4/6 4/7 4/8	TOLEDO TOLEDO																						
4/9	TOLEDO																						
4/11	@ lowa																						
4/12 4/13	@ lowa																						
4/15	@ lowa @ lowa																						
4/15	@ lowa																						
4/16 4/18	@ lowa																						
4/18 4/19	GWINNETT																						
4/20	GWINNETT																						
4/21	GWINNETT																						
4/22 4/23	GWINNETT GWINNETT																						
4/25	@ Nashville																						
4/26	@ Nashville																						
4/27 4/28	@ Nashville @ Nashville																						
4/28	@ Nashville																						
4/30	@ Nashville																						
5/2 5/3	LOUISVILLE LOUISVILLE																						
5/3 5/4	LOUISVILLE																						
5/5	LOUISVILLE																						
5/6 5/7	LOUISVILLE																						
5/7 5/9	@ Scranton/WB																						
5/10	@ Scranton/WB																						
5/11 5/12	@ Scranton/WB																						
	@ Scranton/WB @ Scranton/WB																						
5/14	@ Scranton/WB																						
5/16 5/17	TOLEDO TOLEDO																						
5/18	TOLEDO																						
5/19	TOLEDO																						
5/20 5/21	TOLEDO TOLEDO																						
5/23	@ St. Paul																						
5/24	@ St. Paul																						
5/25 5/26	@ St. Paul																						
	@ St. Paul @ St. Paul																						
5/28	@ St. Paul																						
	MEMPHIS MEMPHIS																						
5/31 6/1	MEMPHIS																						
6/2	MEMPHIS																						
6/3 6/4	MEMPHIS MEMPHIS																						
6/6	@ Indianapolis																						
6/7	@ Indianapolis																						
6/8 6/9	@ Indianapolis @ Indianapolis																						
6/10	@ Indianapolis																						
6/11	@ Indianapolis																						
6/13 6/14	COLUMBUS COLUMBUS																						
6/14 6/15	COLUMBUS																						
6/16	COLUMBUS																						
6/17 6/18	COLUMBUS COLUMBUS																						
6/18	@ Rochester																						
6/21	@ Rochester																						
	@ Rochester																						
6/23 6/24	@ Rochester @ Rochester																						
6/25	@ Rochester																						



GAME-BY-GAME HITTING







SERIES-BY-SERIES STATS

									HI	TTI	NG														
SERIES	OPPONENT	DATES	AVG	G	AB	R	H	TB	2B	3B	HR	RBI	BB	IBB	SO	SB	CS	OBP	SLG	OPS	PA	SAC	SF	HBP	GIDP
SERIES 1	@ Indianapolis	3/31 - 4/2	.331	3	121	28	40	62	5	1	5	28	19	0	27	10	0	.420	.512	.932	143	0	2	1	0
SERIES 2	TOLEDO	4/4 - 4/9																							
SERIES 3	@ lowa	4/11 - 4/16																							
SERIES 4	GWINNETT	4/18 - 4/23																							
SERIES 5	@ Nashville	4/25 - 4/30																							
SERIES 6	LOUISVILLE	5/2 - 5/7																							
SERIES 7	@ Scranton/WB	5/9 - 5/14																							
SERIES 8	TOLEDO	5/16 - 5/21																							
SERIES 9	@ St. Paul	5/23 - 5/28																							
SERIES 10	MEMPHIS	5/30 - 6/4																							
SERIES 11	@ Indianapolis	6/6 - 6/11																							
SERIES 12	COLUMBUS	6/13 - 6/18																							
SERIES 13	@ Rochester	6/20 - 6/25																							
SERIES 14	IOWA	6/28 - 7/3																							
SERIES 15	@ Gwinnett	7/4 - 7/9																							
SERIES 16	INDIANAPOLIS	7/14 - 7/16																							
SERIES 17	ST. PAUL	7/18 - 7/23																							
SERIES 18	@ Columbus	7/25 - 7/30																							
SERIES 19	@ Louisville	8/1 - 8/6																							
SERIES 20	IOWA	8/8 - 8/13																							
SERIES 21	@ Toledo	8/15 - 8/20																							
SERIES 22	ST. PAUL	8/22 - 8/27																							
SERIES 23	LOUISVILLE	8/29 - 9/3																							
SERIES 24	@ lowa	9/5 - 9/10																							
Series 25	INDIANAPOLIS	9/12 - 9/17																							
Series 26	@ Columbus	9/19 - 9/24																							

PITCHING

SERIES	OPPONENT	DATES	W	L	ERA	G	CG	SHO	HLD	SV	SVO	IP	Н	R	ER	HR	HB	BB	IBB	SO	AVG	WP	BK	GIDP	TBF	WHIP
SERIES 1	@ Indianapolis	3/31 - 4/2	3	0	3.33	3	3	0	0	3	0	1	1	27.0	27	10	10	2	3	9	0	25	.273	0	1	9
SERIES 2	TOLEDO	4/4 - 4/9																								
SERIES 3	@ lowa	4/11 - 4/16																								
SERIES 4	GWINNETT	4/18 - 4/23																								
Series 5	@ Nashville	4/25 - 4/30																								
SERIES 6	LOUISVILLE	5/2 - 5/7																								
SERIES 7	@ Scranton/WB	5/9 - 5/14																								
SERIES 8	TOLEDO	5/16 - 5/21																								
SERIES 9	@ St. Paul	5/23 - 5/28																								
SERIES 10	MEMPHIS	5/30 - 6/4																								
SERIES 11	@ Indianapolis	6/6 - 6/11																								
SERIES 12	COLUMBUS	6/13 - 6/18																								
SERIES 13	@ Rochester	6/20 - 6/25																								
SERIES 14	IOWA	6/28 - 7/3																								
SERIES 15	@ Gwinnett	7/4 - 7/9																								
SERIES 16	INDIANAPOLIS	7/14 - 7/16																								
SERIES 17	ST. PAUL	7/18 - 7/23																								
SERIES 18	@ Columbus	7/25 - 7/30																								
SERIES 19	@ Louisville	8/1 - 8/6																								
SERIES 20	IOWA	8/8 - 8/13																								
SERIES 21	@ Toledo	8/15 - 8/20																								
SERIES 22	ST. PAUL	8/22 - 8/27																								
SERIES 23	LOUISVILLE	8/29 - 9/3																								
SERIES 24	@ lowa	9/5 - 9/10																								
Series 25	INDIANAPOLIS	9/12 - 9/17																								
Series 26	@ Columbus	9/19 - 9/24																								

SERIES WINS: <u>1</u> (On Road)

SERIES LOSSES: 0

THE LAST	TIME IT HAPPENED STORM CHASERS VS. MUD HENS APRIL 5, 2023 VS
THE LAST TIME THE STORM CHASERS	THE LAST TIME AN OMAHA HITTER
THREW A PERFECT GAME. THREW A 9-INNING NO-HITTER	HAD 6 HITS IN ONE GAME
THREW A COMBINED 1-HITTER (9 Innings)	
THREW A COMBINED 1-HI I LER (7 Innings)	HIT 3 HOME RUNS IN ONE GAME RUNS RUNS RUNS RUNS RUNS RUNS RUNS RUNS
THREW A COMBINED 2-HITTER (7 Innings)	HIT & CRAND SLAM
GOT 1-HIT	HT AN INSIDE-THE PARK HOME RUN. Bobby Witt Jr, 9/8/2021 @ St. Paul LED OFF A HOME GAME WITH A HOME RUN. LED OFF A ROAD GAME WITH A HOME RUN. HIT A PINCH-HIT HOME RUN. HIT A PINCH-HIT HOME RUN. Elier Hernández, 5/22/2019 vs. lowa
THREW A COMBINED 9-INNING SHUTOUT	HIT A WALK-OFF HOME RUN Nate Faton, 5/31/2022 vs. Indianapolis HIT A WALK-OFF GRAND SLAM Jimmy Govern, 5/71/2022 Vs. Indianapolis HIT A WALK-OFF INCH-HIT HOME RUN Chad Santos, 8/23/2005 vs. New Orleans HIT FA WALK-OFF INCH-HIT HOME RUN Jimmy Paredes, 5/12/2014 vs. New Orleans
GOT SHUT OUT (9 INNINGS) 8/5/2022 vs. St. Paul (5-0 Loss) GOT SHUT OUT IN BACK-TO-BACK GAMES 7/23 and 7/24/2022 vs. lowa (10-0 Loss. 7-0 Loss) GOT SHUT OUT IN 3 STRAIGHT GAMES 7/23 and 7/24/2022 vs. lowa (10-0 Loss. 7-0 Loss) GOT SHUT OUT (LESS THAN 9 INNINGS) 5/28, 2022 @ Louisville [G2] (3-0 Loss.	HAD 11 PPLIN ONE CAME
WON 10 GAMES IN A ROW	HAD 9 RBI IN ONE GAME Wilke MOStarks, 6/3/2010 Vs. Notific HOCK HAD 9 RBI IN ONE GAME Brett Eibner, 4/9/2014 vs. Memphis HAD 7 RBI IN ONE GAME Jimmy Paredes, 5/12/2014 vs. New Orleans HAD 7 RBI IN ONE GAME Brett Hayes, 4/14/2013 vs. Nashville HAD 6 RBI IN ONE GAME Freddy Fermin 8/26/2022 vs. Scranton/Wilkes-Barre HAD 6 RBI IN ONE GAME Jakson Restz, 4/11/2023 @ Indianapolis HAD 6 RBI IN ONE GAME Parete Review Orleans
WON & GAMES IN A ROW	HAD 4 RBI IN ONE GAME Brent Rooker, 9/26/2022 @ St. Paul SCORED 5 RUNS IN ONE GAME Brett Eibner, 5/12/2014 vs. New Orleans SCORED 4 RUNS IN ONE GAME Maikel Garcia, 9/15/2022 @ Columbus SCORED 3 RUNS IN ONE GAME Dairon Blanco & Edward Olivares, 9/15/2022 @ Columbus
LOST 10 GAMES IN A ROW August 6 to August 16, 2006 LOST 8 GAMES IN A ROW June 6 to June 14, 2016 LOST 7 GAMES IN A ROW April 20 to April 28, 2019 LOST 6 GAMES IN A ROW May 4 to May 9, 2018	SCORED 3 RUNS IN ONE GAME Dairon Blanco & Edward Olivares, 9/15/2022 @ Columbus WALKED 4 TIMES IN ONE GAME MULTICAL DAIRON BLANCO & Edward Olivares, 9/25/2022 @ Columbus WALKED 3 TIMES IN ONE GAME NUCLEAR DAIRON BLANCO & DAIRON BLANCO & Edward Olivares, 9/15/2022 @ Schembus WALKED 3 TIMES IN ONE GAME
STRUCK OUT 19+ OPPOSING HITTERS 5/6/2021 vs. St. Paul (19) STRUCK OUT 17+ OPPOSING HITTERS 5/6/2021 vs. St. Paul (19) STRUCK OUT 15+ OPPOSING HITTERS 9/22/2022 vs. Iowa (15) STRUCK OUT 16+ OPPOSING HITTERS 9/22/2022 vs. Iowa (15)	WALKED 3 TIMES IN ONE GAME
STRUCK OUT 15+ OPPOSING HITTERS .9/22/2022 vs. Iowa (15) STRUCK OUT 10+ OPPOSING HITTERS .9/28/2022 @ St. Paul (13) SCORED 20+ RUNS IN ONE GAME .7/4/2022 vs. Toledo (20)	STOLE 2 BASES IN ONE GAME Tucker Bradley, 3/31/2023 @ Indianapolis STRUCK OUT 5 TIMES IN ONE GAME Drew Waters, 8/10/2022 @ Toledo STRUCK OUT 4 TIMES IN ONE GAME Brewer Hicklen, 9/16/2022 @ Columbus STRUCK OUT 3 TIMES IN ONE GAME Logan Porter, 4/1/2023 @ Indianapolis
SCORED 20+ RUNS IN ONE GAME	STRUCK OUT 3 TIMES IN ONE GAME Logan Porter, 4/1/2023 @ Indianapolis REACHED BASE 6 TIMES IN ONE GAME Nicky Lopez, 7/27/2018 @ Fresno REACHED BASE 5 TIMES IN ONE GAME Dairon Blanco, 9/15/2022 @ Columbus REACHED BASE 5 TIMES IN ONE GAME Dairon Blanco, 9/15/2022 @ Columbus REACHED BASE 4 TIMES IN ONE GAME Diron Blanco, 9/16/2022 @ Columbus
ALLOWED 10+ RUNS IN ONE GAME	
HAD 20+ HITS IN ONE GAME	REACHED BASE IN EVERY TRIP TO THE PLATE (6 PA) Brett Eibner, 4/9/2014 vs. Memphis REACHED BASE IN EVERY TRIP TO THE PLATE (5 PA) Brewer Hicklen, 8/28/2022 vs. Scranton/WB [G2]
HAD 10+ HITS IN ONE GAME 4/1/2023 vs. Indianapolis (16) ALLOWED 22+ HITS IN ONE GAME 8/2/2019 @ Reno (23) ALLOWED 20+ HITS IN ONE GAME 8/2/2019 @ Reno (23) ALLOWED 10+ HITS IN ONE GAME 9/11/2021 @ St. Paul (17) ALLOWED 10+ HITS IN ONE GAME 9/11/2021 @ St. Paul (17)	HAD 2 HOME RUNS IN THE SAME INNING Brett Eibner: 5th inning, 5/12/2015 vs. Memphis HAD 2 DOUBLES IN THE SAME INNING Clay Dungan: 6th inning, 6/26/2022 vs. Columbus HAD 2 HITS IN THE SAME INNING Samad Taylor and Maikel Garcia: 8th inning, 4/2/2023 @ Indianapolis REACHED 2 TIMES IN THE SAME INNING Samad Taylor and Maikel Garcia: 8th inning, 4/2/2023 @ Indianapolis SCORED 2 RUNS IN THE SAME INNING Bretter Samad Taylor and Maikel Garcia: 8th inning, 8/26/2022 vs. Scranton/WB
WALKED 14+ TIMES IN ONE GAME 4/14/2022 vs. Louisville (14) WALKED 10+ TIMES IN ONE GAME 9/22/22 vs. lowa (12) WALKED 8+ TIMES IN ONE GAME 3/31/2023 @ Indianapolis (9) ALLOWED 13+ WALKS IN ONE GAME 5/87/2007 vs. Sacramento (13)	HIT HOME RUNS IN 6 STRAIGHT GAMES
ALLOWED 13+ WALKS IN ONE GAME	HIT HOME RUNS IN 6 STRAIGHT GAMES
HIT 9+ HOME RUNS IN A GAME	HIT HOME RUNS FROM BOTH SIDES OF THE PLATE, GAME
HIT 5+ HOME RUNS IN A GAME 7/3/2022 vs. Toledo (9) HIT 5+ HOME RUNS IN A GAME 7/3/2022 vs. Toledo (9) HIT 3+ HOME RUNS IN A GAME 9/15/2022 @Columbus (3) ALLOWED 7+ HOME RUNS IN A GAME 9/5/2021 vs. Toledo (7) ALLOWED 5+ HOME RUNS IN A GAME 4/2/2021 vs. Toledo (7) ALLOWED 5+ HOME RUNS IN A GAME 4/2/2021 vs. Toledo (7) ALLOWED 5+ HOME RUNS IN A GAME 4/2/2021 vs. Toledo (7)	HAD 2+ HITS IN 7 STRAIGHT GAMES
HAD 2 PLAYERS HIT 2 HOME RUNS IN A GAME	HAD A 20+ GAME HITTING STREAK Frank Schwindel, 20 Games: July 22 to August 13, 2018 HAD A 18+ GAME HITTING STREAK Frank Schwindel, 20 Games: July 22 to August 13, 2018 HAD A 16+ GAME HITTING STREAK Frank Schwindel, 20 Games: July 22 to August 13, 2018 HAD A 14+ GAME HITTING STREAK Frank Schwindel, 20 Games: July 22 to August 13, 2018 HAD A 14+ GAME HITTING STREAK Dairon Blanco, 15 Games: May 15 to July 10, 2022 HAD A 12+ GAME HITTING STREAK Dairon Blanco, 15 Games: May 15 to July 10, 2022
HIT 3 STRAIGHT HOME RUNS	
SCORED 10+ RUNS IN AN INNING	HAD A 40+ GAME REACHED BASE STREAK Shane Costa, 46 Games: April 14 to August 8, 2007 HAD A 35+ GAME REACHED BASE STREAK Alex Gordon, 39 Games: May 9 to June 19, 2010 HAD A 30+ GAME REACHED BASE STREAK Freddy Fermin, 33 Games: August 3 to September 15, 2022 HAD A 20+ GAME REACHED BASE STREAK Freddy Fermin, 33 Games: August 3 to September 15, 2022 HAD A 20+ GAME REACHED BASE STREAK Freddy Fermin, 33 Games: August 3 to September 15, 2022
ALLOWED 10+ RUNS IN AN INNING	THE LAST TIME AN OMAHA PITCHER
Anderson Miller (2-run), Sebastian Rivero (solo), Gabriel Cancel (solo) SCORED 10+ RUNS IN AN INNING 4/8/2019 @ Memphis, 2nd inning (12 runs, 14-3 win) SCORED 7+ RUNS IN AN INNING 4/2/2023 @ Indianapolis, 8th inning (7 runs, 8-3 win) SCORED 5+ RUNS IN AN INNING 4/2/2023 @ Indianapolis, 8th inning (7 runs, 8-3 win) SCORED 5+ RUNS IN AN INNING 4/2/2023 @ Indianapolis, 8th inning (7 runs, 8-3 win) SCORED 5+ RUNS IN AN INNING 10 Runs, 6th Inning - 7/16/2012 vs. Oklahoma City (16-6 loss) ALLOWED 10+ RUNS IN AN INNING 8 Runs, 4th Inning - 9/11/2022 vs. Indianapolis (8-6 win) ALLOWED 5+ RUNS IN AN INNING 5 Runs, 1st inning - 3/31/2023 @ Indianapolis (8-6 win) ALLOWED 5+ RUNS IN AN EXTRA INNING 14 Runs - 7/4/2023 vs. Toledo (20-6 Win) WON A GAME BY 15+ RUNS 11 Runs - 4/1/2023 vs. Indianapolis (12-1 Win) UOST A GAME BY 10+ RUNS 16 Runs - 9/11/2022 vs. Indianapolis, (19-3 Loss) LOST A GAME BY 10+ RUNS 16 Runs - 9/11/2022 vs. Indianapolis, (19-3 Loss)	THE LAST TIME AN OMAHA PITCHER THREW A 1-HITTER (9 Innings) THREW A 1-HITTER (7 Innings) THREW A 2-HITTER (9 Innings) THREW A 2-HITTER (7 Innings) THREW A 2-HITTER (7 Innings) THREW A 2-HITTER (7 Innings)
SCORED 12+ RUNS IN CONSECUTIVE GAMES	THREW A 9-INNING COMPLETE GAME SHUTOUTLuis Mendoza, 7/18/2011 @ Memphis THREW A 7-INNING COMPLETE GAME SHUTOUTJake Kalish, 7/2/2018 vs. Nashville [G1] THREW A 5-INNING COMPLETE GAME SHUTOUTAnthony Lerew, 8/31/2010 vs. Round Rock
SCORED MULTIPLE RUNS WITHOUT AN RBI	THREW A 9-INNING COMPLETE GAME Arnaldo Hernandez, 8/15/2018 vs. Oklahoma City THREW AN 8-INNING COMPLETE GAME John Lannan, 6/16/2016 @ Oklahoma City THREW A 7-INNING COMPLETE GAME Austin Cox, 8/28/2022 vs. Scranton/WB [G1] THREW A 6-INNING COMPLETE GAME Matt Wright, 8/8/2008 @ Nashville [G2] THREW A 5-INNING COMPLETE GAME Trevor Oaks, 8/6/2018 vs. Salt Lake
TURNED 6 DOUBLE PLAYS IN ONE GAME	THREW A 6-INNING COMPLETE GAME AGE MADE AND A COMPLETE GAME AGE AGE AGE AGE AGE AGE AGE AGE AGE AG
TURNED 6 DOUBLE PLAYS IN ONE GAME 8/25/08 vs. New Orleans TURNED 5 DOUBLE PLAYS IN ONE GAME 4/1/2023 vs. Indianapolis TURNED 4 DOUBLE PLAYS IN ONE GAME 8/24/2022 vs. Scranton/Wilkes-Barre TURNED 3+ DOUBLE PLAYS IN ONE GAME 6/3/1992 Object TURNED A TRIPLE PLAY 0.6/3/1992 Object TURNED A TRIPLE PLAY 5-4-3 (Fielders: Sean Berry to Stu Cole to Jeff Conine Batter. Jim Tatum) HIT INTO A TRIPLE PLAY -4/17/2015 vs. New Orleans, Cheslor Cuthbert, 1st Inning (3-3 loss)	STRUCK OUT 12 IN A GAME
COMMITTED 6 ERRORS	WALKED 7 IN A GAME
	ALLOWED 6 HOME RUNS IN A GAME
EVERY STORM CHASER IN THE STARTING LINEUP HAD A HIT. EVERY STORM CHASER IN THE STARTING LINEUP SCORED A RUN	ALLOWED 3 HOWIE RUNS IN A GAME
WON ON THE LAST AT-BAT OF THE GAME (WALK-OFF WIN)	THREW 120+ PITCHES IN A GAME Brett Tomko, 5/8/2014 @ Round Rock (127) THREW 115+ PITCHES IN A GAME Luke Farrell, 6/8/2017 vs. Nashville (116) THREW 110+ PITCHES IN A GAME Christian Binford, 9/3/2017 vs. Iowa (110) THREW 95+ PITCHES IN A GAME Austin Cox, 9/22/2022 vs. Iowa (100) THREW 95+ PITCHES IN A GAME Austin Cox, 9/22/2022 vs. Iowa (100) THREW 95+ PITCHES IN A GAME Austin Cox, 9/22/2022 vs. Iowa (100)
WON BOTH GAMES OF A DOUBLEHEADER	THREW 90+ PITCHES IN A GAME Austin Cox, 9/22/2022 vs. Iowa (100) WON HIS OMAHA DERUT Alec Marsh 9/23/2022 vs. Iowa

 WON BOTH GAMES OF A DOUBLEHEADER
 8/22/2022 vs. Scranton/Wilkes-Barre (9-4 Win & 12-10 Win)
 THREW 93+ PTICHES IN A GAME.

 PTICHED SHUTOUTS IN BOTH GAMES OF A DOUBLEHEADER
 SUBJECT
 SUBJECT

WON HIS OMAHA DEBUT THREW A AN IMMACULATE INNING.....

.....Alec Marsh, 9/23/2022 vs. Iowa Anthony Swarzak, 6/3/2021 vs. Iowa