
A

V

(O)



BOWIE BAYSOX (33-42) VS. SOMERSET PATRIOTS (46-28)

RHP PETER VAN LOON (2-4, 5.71 ERA) VS. RHP CARSON SEYMOUR (0-1, 3.43 ERA)

JULY 4, 2023 • 6:35 P.M. • THE DIAMOND • RICHMOND, VA GAME #76 • ROAD GAME #34 • WNAV 1430AM • BAYSOX.COM/LISTEN • BALLY LIVE • MILB.TV

@ RIC 6:35 PM RHP Chayce McDermott (5-5, 3.22 ERA) vs. TBA

@ RIC 6:35 PM RHP Carlos Tavera 2-4, 5.81 ERA) vs. TBA

UPCOMING SCHEDULE AND PROBABLE STARTERS

STANDINGS

BOW

340 349

79 74

530 LOB

> 654.1 648.0

330 299

23

Time

11:05AM

6:35PM

7:05PM

5:35PM

5:40PM

1:05PM

6:35PM

5:35PM

5:40PM

6:35PM

7:05PM

6:35PM

1:05PM

6:35PM

6:35PM

6:35PM

6:35PM

6:05PM

1:35PM

6:35PM

6:35PM

6:35PM

6:35PM

6:05PM

1:35PM

4/26 6:35PM

HEAD-TO-HEAD RESULTS

RIC

117

520

63

29

Opp

RIC

@ RIC

Stats

G

AVG .250 236

OPS .749 .709

R

HR

2B 137

3B 14 10

SO 676 693

BB 283 300

SB 62 80

ERA 4.29 3.72

WHIP 1.37 1.32

IP

K 728 732

BB

K/BB 2.21 2.45

HR 94

SV 17 16

Opp

Date

4/25

4/27

4/28

4/29

4/29

4/30

6/13

6/14

6/14

6/15

6/16

6/17

6/18 7/4

7/5

7/6

7/7

7/8 7/9

8/8

8/9

8/10

8/11

8/12

8/13

31	ANDIN	103				-
Sou	THWEST					Splits
Rk	Tm	W-L	GB	Stk	%	W-L
1	RIC	5-1	-	W3	.833	Home 16-26
2	ERI	4-2	1.0	L1	.667	Road 17-16
3	HBG	4-2	1.0	W1	.667	Vs. LH SP 7-11
4	AKR	2-4	3.0	W1	.333	Vs. RH SP 26-31
5	ALT	2-4	3.0	L1	.333	L10 5-5
6	BOW	2-4	3.0	W1	.333	Extras 4-4
Nor	THEAST					One Run 14-12
	Tm	W-L	GB	Stk	%	vs. W Rec 14-16
Rk			GD	_		Day 5-9
1	POR	5-1	-		.833	Night 28-33
2	SOM	4-2	1.0	L1	.667	1.1.g.n. 2000
3	HFD	3-2	1.5	L1	.600	
4	BNG	2-3	2.5	W1	.400	
5	NH	1-5	4.0	L2	.167	
6	REA	1-5	4.0	L3	.167	
Qu	иск С	омр.		L	EAGU	E BATTING LEADERS

Stat Rk

OPS 1

OPS 3

HR 3

Н

н 3

2B 1

ERA

L

Κ

Κ

BB

2

AVG 1 Player

Prieto

Mayo

Kjerstad Mayo

Mayo

Prieto

Mayo

LEAGUE PITCHING LEADERS

2 Armbruester 2.47

Povich

Povich

3 McDermott

Final

L/4-2

L/9-3

L/7-2

W / 1-0

L/6-4

W / 7-5

L/5-1

L/2-0 W / 6-2

W/3-2

W/4-3

L/10-6

McDermott 85

Stat Rk Player

#

.364

1.059

.959

17

85

84

29

#

99

40

H2H Rec

0-1

0-2

0-3

PPD

1-3

1-4

PPD

2-4

2-5

2-6 3-6

4-6

5-6

LAST GAME

7/5 7/6

7/7

The Baysox rallied late to salvage the final game of their six-game set with the Somerset Patriots by a 5-4 final on Monday. The Baysox were staring down a 3-0 deficit for the majority of the contest, as left-hander Cade Povich allowed two home runs in the top of the first inning, before settling in and striking out eight batters over six frames. Bowie was in jeopardy of a shutout loss until two outs in the bottom of the eighth, where he massive rally started. Zach Watson grounded a ball that was booted by the shortstop Delvin Perez, allowing Coby Mayo to score for second. An RBI single from Joseph Rosa made it 3-2, before Tim Susnara was hit by a pitch with the bases loaded to tie the game. A wild pitch and passed ball in the next plate appearance brought two more runs home, as right-hander Kade Strowd was able to strand the tying run on base in the ninth to secure the victory for Bowie

@ RIC 6:35 PM RHP Jean Pinto (0-1, 3.38 ERA) vs. RHP Mason Black (1-4, 3.66 ERA)

TODAY'S OPPONENT

The Richmond Flying Squirrels enter the series with an overall record of 38-37. The Double-A affiliate of the San Francisco Giants, Richmond leads the way in the Southwest division second half standings after winning five of six against Reading entering action today. The Flying Squirrels hold the second-lowest ERA in the Eastern League as a staff (3.72) and have made the third-fewest errors defensively (52). The Flying Squirrels roster includes nine of the Giants' top 30 prospects (viaMLB Pipeline) - INF Marco Luciano (No. 2 SF/No. 18 overall), OF Vaun Brown (No. 5 SF), LHP Carson Whisenhunt (No. 8 SF), RHP Mason Black(No. 10 SF), RHP Landen Roupp (No. 13 SF), RHP Carson Seymour (No. 17 SF), RHP Ryan Murphy (No. 26SF), RHP Jose Cruz (No. 29 SF), and OF Wade Meckler (No. 30 SF).

TODAY'S OPPOSING STARTER

Richmond looks to send right-hander Carson Seymour to the mound for the series opener. The No. 17 prospect in the Giants' system, per MLB Pipeline, Seymour has allowed just two home runs across his 57.2 innings, while walking just 22, and holding opponents to a .225 average. Sey mour did allow one of his two home runs in his most recent start, this past Thursday in Reading, but still went four frames, allowing just two runs on four hits, walking none and striking out four. Seymour has pitched twice against Bowie this season, allowing three runs across seven innings, including four innings of one run ball at Prince George's Stadium on 6/16. Seymour has not pitched beyond the fourth inning in a start this season. Seymour is originally a 6th round pick of the Mets in 2021, but was traded over to the Giants this past August in the Darin Ruf deal. Seymour was drafted out of Kansas State University, where he pitched for two seasons after one season at Dartmouth. He only pitched 84.2 innings through his whole collegiate career due to transfer rules and the COVID-19 cancellation for the 2020 season. Seymour's fastball can climb as high as 99 mph, partnered with a turbo sinker in the mid-90s, along with a high-80s slider/cutter, high-80s changeup, and an inconsistent low-80s curveball.

THE A-MAYO-ZING COBY

INF Coby Mayo has been a balanced mix of power, patience, and run production at the plate for the Baysox. Mayo's 48 extra-base hits on the season are the most in Minor League Baseball. The No. 8 Orioles'/ No. 78 overall prospect, per MLB Pipeline, also leads the Double-A level in doubles (29), OPS (1.059) and slugging (.628) on the campaign. Mayo is coming off another strong week, where he went 9-for26 (.346) at the plate with three doubles and three home runs. Mayo has demolished Richmond pitching this season, posting an average of .385 with six doubles a triple, and three home runs against the Flying Squirrels.

STAY HOT, SERVIDEO

Anthony Servideo is coming off one of his best stretches at the Double-A level thus far. Servideo went 6-for-18 this past week with two doubles and his first career Double-A home run. Dating back to the previous series in Altoona, Servideo is 11 for his last 25, including a career-high sev en-game hitting streak within that stretch. Servideo has collected seven multi-hit games since the start of June, after having just six-career multi-hit games prior. His batting average has climbed 52 points since the start of June, while his on-base percentage has jumped by 50 points.

TANDEM TROUBLES

The abundance of starting pitching experience on the Bowie roster has led to a reliance on tandems at times this season. Despite a collective starters' ERA of 3.87 - second-best in the Eastern League, when Baysox starters enter the game as relievers, they sport a collective 5.61 ERA. Bowie has utilized a tandem in 38 games thus far in 2023, going 19-19 in those contests. The back end of tandems have blown six leads for the Baysox this season, while failing to go two innings on nine occasions, and allowing four runs or more in 13 different contests

LEADING THE WAY, AWAY FROM HOME

After starting 4-10 away from home this season, the Baysox have gone 13-6 in their past 19 road contests - including taking each of the past three road series. The Baysox have had strong pitching outside of Prince George's Stadium more often than not this season, with their 3.34 road ERA as a staff leading all of Double-A. The bats have also come to life over the past three road trips, averaging 5.79 runs per game in that span, after averaging just 3.09 runs per game prior.

TODAY'S STARTING PITCHER

PETER VAN LOON

Game Logs	*Relief Appearance	R/R 6'5" 210 LBS 2/18/1999 Draft - 16th Round 2021 (UC Irvine)
Game Dec IP H R ER BB K HR WP Pit/Stk BF 4/8 @ HFD* 2.0 2 1 1 0 1 0 26/21 7 4/29 VRIC 2.0 1 0 0 3 0 34/22 7	ERA Res 4.50 L	2 Quick Hits
4/29 v RIC 2.0 1 0 0 3 0 0 34/22 7 5/6 v ERI 2.0 2 1 1 2 3 1 0 40/24 9 5/12 @ HBG* L 1.1 3 3 3 2 1 0 51/25 11 5/14 @ ALT L 2.2 6 4 4 2 5 0 0 60/35 15 5/24 @ AKR* Sv 4.0 1 0 0 2 6 0 66/44 15 5/30 v HBG 3.1 3 2 2 4 3 0 0 74/41 17 6/10 @ ERI 3.2 3 2 1 0 5 1 0 73/45 17	2.25 L 3.00 L 6.14 L 5.79 W 5.71 W 8.00 L 7.06 W	Was a part of a combined no-hitter with Daniel Lloyd and Xavier 1 Moore on June 18, 2022, where he started and contributed five scoreless frames. 2 Most wins and tenth most innings across Orioles' system in
6/16 v RIC* W 4.0 1 0 0 1 7 0 0 52/40 14 6/22 @ ALT W 5.0 4 1 1 1 5 0 1 66/45 19	5.96 W 5.28 W	2 2022.
6/29 v SOM L 4.0 5 4 4 2 5 3 1 81/50 19	5.71 L	3 Struck by a line drive on his forearm in his Double-A debut on
CAREER STATISTICS		4/8 in Hartford and missed three weeks.
2021 DEL 6/2 0-1 0/1 3.46 13.0 11 5 5 16	BB HR WHIP 0 1 0.85	
	32 7 1.26 19 8 1.53 51 16 1.29	4 SEAM (93-97) SPLITTER (84-87) SLIDER (78-80) CUTTER (86-88)
		ACTIVE SCORELESS STREAK LONGEST SCORELESS STREAK
CAREER VS. THIS ORGANIZATION		4.0 6/16- 1H, 1BB, 7h
Date Gm W-L IP H R ER K 4/29/2023 BOW vs. RIC 2.0 1 0 0 3 6/16/2023 BOW vs. RIC* W 4.0 1 0 0 7	BB HR 0 0 1 0	Career Notes
		• 2022: Pitched to a 0.96 ERA in the month of June, allowing just three runs across 28 innings,
CAREER VS. THIS TEAM [^]		while striking out 32 compared to just 10 walks. Also held opponents to .188 average in the month of June.
Player H AB 2B 3B HR RBI K Vaun Brown 0 0 0 0 0 0 0 Robert Emery 0 1 0 0 0 0 1	BB GIDP 1 0 0 0	 Started two postseason contests for the IronBirds, allowing a single run over nine innings,
Jimmy Glowenke 0 2 0 0 0 0 2 Brandon Martorano 0 2 0 0 0 1	0 0 0 0	 including going four scoreless frames in the South Atlantic League Championship Series. Pitched two seasons at UC Irvine, where he posted a 4.03 career ERA in 19 appearances (18 closed a closed of inpine)
Shane Matheny 0 1 0 0 0 1 Andy Thomas 0 3 0 0 0 1	0 0 0 0	 starts) across 96 innings. Transferred to UC Irvine in 2020 after spending two seasons at Ohlone College, pitching 26 results (20 the to with a CDA of 0.40 the total of 0.40 here and wellow starts) at 20 here and wellow starts at 20 here at 20
Simon Whiteman 0 1 0 0 0 0 0 0 0 0 0 0 0 0 0 0 0 0 0 1 0 0 0 0 1 0 0 0 0	0 0 0	games (22 starts) with an ERA of 2.19, striking out 133 batters and walking just 33 in 119 innings.
Split Statistics^		 Pitched sparingly at California High School in San Ramon and entered college with a mid-80s fastball before truly developing his game at Ohlone.
	WHIP K BBHR	Oldest of six siblings. NOTES BY START [^]
Away Games 5/2 1-1 3.38 16.0 19 6 2 1.19 Bases Loaded .600	1.13 13 3 3 4.50 2 0 1	4/8 Double-A debut. Pitched in tandem to Cade Povich's start. Third pitch thrown went for
Night Games 10/7 2-3 4.50 32.0 44 17 6 1.44 vs Right .277	1.91 12 6 2 1.65 24 10 2 1.44 23 9 6	a double, and an error that should have ended the inning allowed the runner to score. Across a 1-2-3 inning in the next frame, was struck by a line drive on the forearm before
May 5/3 0-2 6.75 13.1 19 13 2 2.10 June 5/3 2-2 5.71 17.1 24 6 6 1.27	1.44 20 0 0	assisting on the out at first. Left the game.4/29 Second game of a doubleheader, only baserunner allowed was a double with two outs
Starter 7/7 1-2 5.16 22.2 29 11 5 1.54 Reliever 5/0 1-2 6.75 12.0 18 8 3 1.50		in the first. 22 pithes in the first, just 12 in the second. 5/6 Walked two batters in the first, but a caught stealing kept inning scoreless. Allowed a
		 solo home run to lead off the second. Relieved Garrett Stallings with Bowie up 2-0. Allowed double to first batter, and two-run
Statistics by Inning [^] Split 1 2 3 4 5 6 7	8 9	5/18 home run to fourth. Walked first two batters in next inning and allowed go-ahead single. 5/18 Thanks to a double play, faced the minimum in the first two innings, and struck out the
R/ER 1/1 2/2 7/7 5/4 5/5 2/2 1/1 ERA 1.29 2.57 13.50 9.00 16.88 6.00 3.86	0/0 0/0 0.00 0.00	side in the second. Allowed the first four batters to reach in the third inning, allowing five total hits and two walks in the frame before being pulled.
WHIP 1.57 0.71 2.36 2.00 2.63 1.33 1.71 HR 0 2 2 1 2 1 0	1.50 0.00 0 0	5/24 Pitched in relief of Garrett Stallings. Walked the first batter he saw, then retired next six
A		to open a scoreless outing. 6/4 Relieved Garrett Stallings. Struck out the first two batters, but then allowed a home run
ADVANCED STATISTICS (PER FANGRAPHS) BABIP GB/FB HR/FB LD% Pull% Cent% Oppo% Sw:	Str% Pitches/IP	6/10 loaded the bases, and then a grand slam before being lifted Allowed a solo home run in the third inning. Three base error and sacrifice fly led to a
	.0% 16.6	second run and a short fourth inning.6/16 Relieved Stallings. Allowed just two baserunners, and only one to second base.
SEASON HIGHS CAREER HIGHS		6/22 Allowed back-to-back doubles to start the game, but worked scoreless the rest of the
Stat Stat Game Dec/Res Stat Game	Dec/Res	way, facing just two over the minimum.Walked two batters in the first inning, allowed a two-out home run in the second, and a
IP 5.0 6/22 @ ALT W / W 6.0 6/30/22 v WS H 6 5/18 v ALT L / L 6 5/18/23 v ALT R 5 6/4 v HBG L / L 5 6/4/23 v HSG	W / W L / L L / L	leadoff homer in the third. Allowed a third home run in the fourth
ER 5 6/4 v HBG L / L 5 6/4/23 v HBG HR 3 6/29 v SOM L / L 3 6/29/23 v SOM	L/L L/L	Reliever Miscellaneous [^]
K 7 6/16 v RIC W / W 8 5/19/22 v ROM BB 4 5/30 v HBG ND / W 4 5/30/23 v HBG	W/W ND/W	Pitcher 1st Batter Faced/Retired (HR/K/BB) Sv SVO Sv% IR IRS %
Pitches 81 6/29 v SOM L / L 87 9/1/22 v HIC Strikes 50 6/29 v SOM L / L 55 6/30/22 v WS	W / W W / W	Tyler Burch 18/11 (1 / 2 / 3) 0 0 11 3 27%
A		Keagan Gillies 3/2 (0 / 0 / 1) 0 0 0 0 Connor Gillispie 14/8 (1 / 2 / 2) 2 2 100% 4 2 50%
ACTIVE ROTATION [^] Pitcher W L ERA WHIP G GS IP ER R K BB HR BAAGII		Offreidy Gomez 7/4 (0/2/2) 4 4 100% 5 0 % Nolan Hoffman 17/9 (0/4/0) 2 2 100% 5 56% Conner Loeprich 18/14 (0/4/4) 0 2 0% 9 3 33%
Chayce McDermott 5 5 3.22 1.20 15 13 64.1 23 25 85 40 6 .165 5 Jean Pinto 0 1 3.38 2.38 3 1 8.0 3 7 8 5 0 .359 0	5 1 4 1	Xavier Moore 15/9 (0/6/3) 0 1 0% 6 4 67%
Cade Povich 5 7 5.16 1.39 15 15 66.1 38 40 99 31 10 .243 4 Carlos Tavera 2 4 5.81 1.60 14 9 48.0 31 38 53 35 11 .228 1	4 4 4 3 1 2 9 1	Nick Richmond 2/1 (0 / 1 / 0) 0 0 1 0 % Houston Roth 13/5 (1 / 2 / 3) 2 2 100% 0 0
Peter Van Loon 2 4 5.71 1.53 12 7 34.2 22 23 47 19 8 .260 2	2 2 2 0	Kade Strowd 19/13 (2 / 4 / 2) 1 1 100% 12 6 50%
QUALIFIED PITCHING LEADERS	01/	Splits
Player W Player L Player Chayce McDermott 5 Cade Povich 7 Ofreidy Gor Cade Povich 5 Chayce McDermott 5 Wandisson C	SV mez 4 harles 3	Player ERA Player IP Starters - Reliever Justin Armbruester 2.47 Cade Povich 66.1 17-25 W-L 16.17 Chayce McDermott 3.22 Chayce McDermott 64.1 3.87 ERA 4.85 Cade Povich 5.16 Justin Armbruester 62.0 325.2 IP 328.2
Kade Strowd 4 Carlos Tavera 4 Connor Gilli Justin Armbruester 3 Peter Van Loon 4 Nolan Hoffr	spie 2	Otsain Annosetter 3.27 Chayce McDermott 3.17 FRA 4.85 Chayce McDermott 3.22 Chayce McDermott 64.1 3.87 FRA 4.85 Cade Povich 5.16 Justin Armbruester 62.0 325.2 IP 328.2 Connor Gillispie 53.2 355 K 972

Player	W	Player	L	Player	SV	Player	ERA	Player	IP	Starters		Relievers
Chayce McDermott	5	Cade Povich	7	Ofreidy Gomez	4	Justin Armbruester	2.47	Cade Povich	66.1	17-25	W-L	16-17
Cade Povich	5	Chayce McDermott	5	Wandisson Charles	3	Chayce McDermott	3.22	Chayce McDermott	64.1	3.87	ERA	4.85
Kade Strowd	4	Carlos Tavera	4	Connor Gillispie	2	Čade Povich	5.16	Justin Armbruester	62.0	325.2	IP	328.2
Justin Armbruester	3	Peter Van Loon	4	Nolan Hoffman	2			Connor Gillispie	53.2	356 150	BB	372 180
Garrett Stallings	3	Justin Armbruester	2	Houston Roth	2			Garrett Stallings	53.1	45	HR	49
Player	WHIP	Player	K	Player	BB	Player	HR	Player	Н	.214	BAA	.244
Justin Armbruester	1.15	Cade Povich	99	Chayce McDermott	40	Houston Roth	12	Cade Povich	61	1.24	WHIP	1.49
Chayce McDermott	1.20	Chayce McDermott	85	Carlos Tavera	35	Carlos Tavera	11	Justin Armbruester	52	.610	Strk%	.610
Cade Povich	1.39	Garrett Stallings	53	Cade Povich	31	Cade Povich	10	Garrett Stallings	48	0.73	GO/AO	.610
		Carlos Tavera	53	Houston Roth	27	Garrett Stallings	8	Houston Roth	47	2.37	K/BB	2.07
		Connor Gillispie	50	Xavier Moore	23	Peter Van Loon	8	Connor Gillispie	42	7.02	H/9	8.49

^STATISTICS WITH BOWIE ONLY

PITCHING INFORMATION

TYLER BURCH

	La	ist Five G	ames	(^GS / *	GF)					Splits ()	With BO	N)
Date	Dec	IP(Pit)	R/ER	H/H	R΄ Κ	'BB	IR/	S	Split			K/BB
6-14 v RIC	ND*	2.0(28)	1/1	1/0	3	3/1	0/0		Hom	e .203	3	1.7
6-18 v RIC	ND	2.1(36)	1/1	2/0	1	/2	2/1		Away	y .212	1	2 3
6-21 @ ALT	ND*	3.1(35)	0/0	1/0	(0/0	2/0		VLHÉ	.244	4	
6-28 v SOM	ND	2.1(49)	0/0	2/0	5	5/1	3/0)	VRH	P.173	0	1.3
7-2 v SOM	L*	1.0(24)	3/2	4/0	(0/0	0/0		RISF	.097	0	2.7
					Career							
Yr	W-L	Sv/O/H	ERA	GP/S		IP	K/B	В	R/EF		WHIP	HBP/WP
2019	4-1	1/1/1	1.51	12/4/		5.2	34/	6	8/6	29/2	0.98	1/1
2021	5-3	7/9/7	4.12	35/0/2	23 4	3.2	64/1	14	26/20) 37/8	1.17	2/6
2022	0-5	2/4/1	5.40	33/0/		5.0	45/1	17	33/27			3/4
2023	0-2	0/0/3	3.04	18/0/		6.2	25/1	14	10/9	24/4	1.43	2/2
Career	9-11	10/14/12	3.70	98/4/4	44 15	51.0	168/	51	77/62	2 135/2	4 1.23	8/13
					High	າຣ						
	IP			R	ER		IR		K	BB	Pit	Stk
Season	3.1(1		x)	3(1x)	2(3x)		1x)		1x)	2(3x)	49(1x)	31(1x)
Season	6-2	1 7-2	2	7-2	7-2		25		28	6-18	6-28	6-28
Career	5.0(1			4(2x)	4(1x)	2()	2x)	6(2x)	2(9x)	65(1x)	43(1x)
Career	8-24-			5-2-22	6-2-22	4-2	<u>5-23</u>	8-2	9-19	6-18-23	7-31-19	7-31-19
		Scorele	ss Stre	eaks						Adv.		
Active									Str%	GB/FB	LD%	HR/FB
Longest	12.	0 4	<u>4/20-6</u>	/3	8H, 8	<u>BB, 1′</u>	1K	9.	5%	0.9	24.3%	0.1
					Quick	Hit:						

R/R | 6'2" | 190 LBS | 9/2/1997

TRADE - 2021 (PHI)

Quick Hit: Opponents hit. 388 against him with RISP in 2022. Finished final two months of the season with a 2.75 ERA in 16.11P but missed the last series of the 2022 season due to injury. Walked off in his first series against the Phillies' organization after being traded - Allowed a one-out two-RBI single in the 11th inning on 513, and a leadoff solo home run by Logan O'Hoope in the seventh inning on 5/15 @ Reading, // In 2021, appeared for four different Minor League teams between two organizations. He made nine appearances with Neoretaences with Aberdeen, eight appearances with Jersey Shore, (High-A, PHI) and 15 appearances with Clearwater (Low-A, PHI) // Traded to Baltimore on July 30, 2021, in exchange for SS Freddy Galvis, // In 2019, was the final pitcher for a combined no-hitter with the GCL Phillies West, throwing a perfect ninth inning to complete the 5-0 win against the GCL Phillies East, his own tearmmates. // Initially signed by the Phillies as a Non-Drafted Free Agent in 2019 out of Lewis-Clark State College in his home state of Idaho.

IGNAC	:10	FEL	Z									10/23/1999 - 2020 (SD)
	La	st Five G	ames	(^GS / 3	GF)					Splits ()	Nith BOV	N)
Date	Dec	IP(Pit)	R/ER	`H/H	RÍ	K/BB	IR/	S	Split	BAÀ	HR	΄ K/BB
6-11 v ASH	ND	1.0(9)	0/0	0/0)	2/0	0/0) (Hom	e .455	2	2
6-14 v BRK	ND	1.0(7)	0/0	0/0)	1/0	0/0	C	Awa	y .200	0	2
6-18 v BRK	L	1.0(37)	3/3	1/0)	2/3	0/0) C	VLH	⁵ .400	0	2
6-25 @ ALT	ND	1.1(24)	0/0	1/0)	2/1	1/0) C	vRH	⊃ .364	2	2
7-1 v SOM	L	2.0(32)	5/4	5/2	2	2/1	0/0) I	RISE	000. C	0	00
					Care	er Sta	ts					
Yr	W-L	Sv/O/H	ERA	GP/S		IP	K/E	BB	R/EF	R H/HR	WHIP	HBP/WP
2017	2-4	0/0/0	4.39	13/1:	3/0	55.1	42/4	41	36/2	7 47/4	1.59	4/5
2018	5-3	0/0/0	3.00	10/10		45.0	54/		22/1		1.07	5/6
2019	2-4	0/0/0	4.40	13/12		57.1	55/		38/2		1.47	4/4
2021	4-3	2/4/2	3.52	21/8		61.1	68/		30/24		1.37	6/7
2022	5-2	1/1/2	4.18	26/1		92.2	135/		47/4		1.27	11/8
2023	1-6	0/1/1	9.49	17/0		24.2	34/		28/20		1.62	4/5
Career	19-22	3/6/5	4.36	100/5		336.1				63 275/3		34/35
						ighs						
	IP	Н		R	ER		HR		К	BB	Pit	Stk
	2.1(1			5(2x)	4(3)		2(1x)		(1x)	3(1x)	45(1x)	29(1x)
Season	4-29			7-1	7-1		7-1	4	-19	6-18	6-7	6-7
	6.0(3			B(1x)	8(1)		2(3x))(3x)	6(1x)	86(1x)	57(1x)
Career	7-14-			-14-22	4-14-		7-1-23			7-16-19	6-27-19	
		Scorele					. 20	Ľ.	0 22	Adv.		0 10 22
Active		2 2 51 610	000					Sw	Str%	GB/FB	LD%	HR/FB
Longest									3.8%	1.2	29.3%	0.2
					Qui	ck Hit						

Began 2023 with High-A Aberdeen, where he only walked 10 batters compared to 30 strikeouts across 21.1 innings but held a staff-high 9.28 ERA. // Eighth-highest inning total across the Orioles' system in 2022. Pitched to a 3.10 ERA and held opponents to a 156 BA at home versus as 6.40 ERA and 228 BAA on the road. Bounced back from a tough month of April where he posted a 9.28 ERA, to manage an ERA under 3.00 three out of the final five months of the season. // Began the 2021 season in Single-A Delmara, where he pitched to a 1.05 ERA and held opponents to a 152 average across 43 innings, before being called up to High-A Aberdeen on July 20, where he struggled, allowing 19 earned runs in 14.1 innings to close the season. // Added by the Orioles via the Rule 5 draft on December 10, 2020, from the Padres organization. Joined San Diego organization in November 2018 after two seasons with the Cleveland organization, where he was originally signed as an international free agent from the Dominican Republic in 2016.

VEAC				C				R/	R 6′8″	255 LBS	1/27/1998
KEAG/	4N	GILL	. 1 E	3				Di	RAFT - 15T	H RD - 20	21 (TULANE)
	Las	st Five G	ames	(^GS /	*GF)				Splits (\	Nith BO	N)
Date	Dec	IP(Pit)	R/ER	` Н/Н	R ′K/I	3B IR/	S	Split	BAÀ	HR	K/BB
6-14 v BRK	ND*	1.0(13)	0/0	0/0) 2/	0 0/	0	Hom	e .000	0	2.5
6-17 v BRK	ND	1.0(20)	2/0	1/0) 1/	1 0/	0	Awa	y .000	0	2
6-22 @ ALT	Н	1.1(18)	0/0	0/0				VLH	.000	0	2
6-28 v SOM	ND*	1.0(29)	0/0	0/0) 3/	2 0/	0	vRHI	O00. <	0	2.5
7-1 v SOM	ND*	1.0(16)	0/0	0/0) 2/	0 0/	0	RISF	000. °	0	00
					Career S	Stats					
Yr	W-L	Sv/O/H	ERA	GP/S	S/F II	⊃ K/E	BB	R/EF	R H/HR	WHIP	HBP/WP
2021	0-0	0/0/0	0.00	1/1/	/0 1.	0 1/	0	0/0	0/0	0.00	0/0
2022	1-2	0/0/1	4.87	9/5/	/1 20	.1 22	/7	12/1	1 22/3	1.43	0/0
2023	3-0	2/2/1	0.45	18/0	/11 20	.0 34	/7	3/1	2/1	0.45	0/1
Career	4-2	2/2/2	2.61	28/6/	12 41	.1 57/	14	15/12	2 24/4	0.92	0/1
					High	5					
	IP	Н		R	ER	HR		K	BB	Pit	Stk
0	2.0(2	x) 1(2	x)	2(1x)	1(1x)	1(1x)	4	(1x)	2(1x)	29(1x)	17(1x)
Season	4-16			6-17	5-31	5-31		-16	6-28	6-28	4-16
0	3.0(2	x) 5(1)	x)	4(1x)	3(3x)	2(1x)	5	(1x)	2(3x)	46(1x)	28(3x)
Career	9-10-2			-10-22	9-10-22	9-10-22			6-28-23	5-10-22	
		Scorele							Adv.		
Active	3.1		6/22	-	0H, 3I	3B, 7K	Sw	Str%	GB/FB	LD%	HR/FB
Longest	3.1		6/22	-		3B, 7K	20	.8%	0.5	4.0%	0.1
Arsen	al:		4 Sea	m		ange		Cur			ider
					1.11						

Began 2023 with High-A Aberdeen, only allowing two hits and a single earned run across 16.2 innings, striking out 27 and walking four. // Began 2022 with Single-A Delmarva. Threw just four innings before beigning put on the 60-day injured list until 8/5, where he completed a rehab stint with the FCL Orioles, before rejoining the Shorebirds on 8/16. Limited to just 15.1 innings for the Shorebirds, allowing opponents to hit. 303 against him, including 20 hits and three home runs. // Pitched just a single inning for the FCL Orioles in 2021 – his inaugural professional season. // Pitched five seasons at Tulane University, where he was two-year teammates with former Baysox OF Hudson Haskin (2019, 2020). Posted 3.36 ERA through 80.1 innings as a starter in 2018. Broke out as a relief pitcher, with a 0.96 ERA with 5 saves in 24 innings in 2021. 5 saves in 28 innings in 2021

CONNOR GILLISPIE

R/R | 5'11" | 185 LBS | 11/10/1997 DRAFT - 9TH ROUND 2019 (VCU)

	La	st Five G	ames	(^GS / 3	*GF)						Splits (V	/ith BO\	V)
Date	Dec	IP(Pit)	R/ER	` H/H	RÍ	K/BI	B	IR/S		Split	' BAÀ	HR	΄ K/BΒ
6-2 v HBG	ND	4.0(57)	0/0	2/0)	7/2		0/0		Home	.233	6	2.5
6-8 @ ERI	ND	3.0(44)	2/2	3/0		3/1		0/0		Away	.191	1	2.4
6-14 v RIC	ND	3.2(68)	3/3	2/2	2	5/3	5	1/0		vLHP	.191	3	3.5
6-21 @ ALT	L^	6.0(70)	1/1	1/1		5/0		0/0		VRHP	.233	4	1.9
6-29 v SOM	ND	4.1(84)	6/5	5/2	2	5/1		0/0		RISP	.240	3	4.6
					Caree								
Yr	W-L	Sv/O/H	ERA	GP/S		IP		<td></td> <td>R/ER</td> <td></td> <td>WHIP</td> <td>HBP/WP</td>		R/ER		WHIP	HBP/WP
2019	0-0	4/5/0	1.77	14/0/		20.1		21/5		4/4	13/0	0.89	1/0
2021	4-8	2/3/1	4.97	21/12		79.2		78/29		46/44		1.24	2/4
2022	8-5	0/1/0	3.79	25/14		97. ⁻		13/4		47/41		1.23	8/6
2023	2-2	2/2/0	3.35	14/3		53.2		50/20		25/20		1.16	4/3
Career	14-15	8/11/1	3.91	74/29	/22	251.	0 26	62/10)2 1	22/10	9 197/41	1.19	15/13
						ghs							
	IP	н		R	ER		HR		K		BB	Pit	Stk
Season	6.0(1		x) (6(2x)	5(1)		2(2x		7(1		3(1x)	84(1x)	58(1x)
Jeason	6-21			6-29	6-2		6-29		6-		6-14	6-29	6-29
Career	6.0(6			7(2x)	7(1)		4(2x		8(2		6(1x)	91(1x)	58(2x)
Carcor	6-21-			20-21	6-20-	21	<u>6-29-</u>	<u>22 (</u>	<u>5-19</u>	<u>)-22 </u>	<u>5-31-22</u>	7-4-22	6-29-23
		Scorele	ss Stre	eaks					_		Adv. S		
Active								5			GB/FB	LD%	HR/FB
Longest	11.0) <u>5/23-</u>	6/2	61	I, 4BB				11.0	0%	0.9	16.8%	0.1
					Quio	ck Hi	it:						

Culck Hit: Uuck Hit: Third start of the season was in the back of a doubleheader against ALT on 6/20. Allowed a leadoff home run, but then retired every batter for the remainder, but Bowie lost 1-0. It was the first Complete Game One-Hitter for Bowie since 2009. If Sitch-most stirkeouts and innings across the Oriole's system in 2022, along with the third-most wins. Held opponents to a .183 average with runners in scoring position. // Threw four, one-hit, shutuon innings and picked up a save for Aberdeen in the South Atlantic League Division Series vs Brooklyn. (// Named South Atlantic League pitcher of the Week on May 15, after twirling six shutout innings with eight strikeouts against Hudson Valley. Part of a month where he pitched to a 1.64 EFA and held opponents to a .116 average. (Y Spent all three seasons in Aberdeen, but due to the reclassification of minor league baseball, advanced to High-A from Single-A short season in between 2019 and 2021. (Y Spent three seasons starting games for VCU. Was first-Leam all-conference as a senior, posting a 2.50 ERA through 20 starts and 86.1 innings. His 118 strikeouts in 2019 are fourth-most in program history.

NEDIEDV GOMEZ

R/R | 6'3 | 240 LBS | 7/6/1995

UFRIE	ν	GUI	VIE	4							MıL	B FA - 2022
	La	st Five G	ames	(^GS / *	GF)					Splits (Nith BO	N)
Date	Dec	IP(Pit)	R/ER	` H/HF	₹Ć	K/BB	IR/S		Spli	BAA	HR	K/BB
6-17 v RIC	ND	1.0(23)	0/0	2/0		1/1	0/0		Hom	e .500	0	1
6-20 @ ALT	Sv*	2.0(28)	0/0	2/0		2/1	0/0)	Awa			3
6-23 @ ALT	ND	2.2(46)	1/1	1/1		4/1	2/0		VLH		0	3 3 2
6-25 @ ALT	ND*	0.1(7)	0/0	0/0		1/1	1/0		vRH		1	
6-30 v SOM	Sv*	1.0(15)	2/2	2/0		0/0	0/0)	RISE	.222	0	00
				(Caree	er State	5					
Yr	W-L	Sv/O/H	ERA	GP/S		IP	K/B		R/EF			
2013	3-0	0/0/1	2.35	10/0/		23.0	17/1		13/6		1.26	6/6
2014	0-4	1/1/0	6.17	12/4/		35.0	35/2		33/2		1.57	6/15
2015	0-4	2/2/0	3.04	14/11		50.1	42/1		22/1		1.21	11/9
2016	5-4	0/0/0	5.20	12/12		55.1	44/2		35/3		1.32	8/9
2017	7-12	1/4/0	5.18	28/22		137.1	108/		92/7			13/19
2018	6-10	1/1/0	3.40	27/22		135.0	104/		65/5			11/13
2019	7-11	0/1/0	4.33	28/22		129.0	119/		72/6			16/11
2021	5-3	2/3/2	5.01	31/5/		50.1	59/3		28/2			8/11
2022	1-3	2/5/4	5.19	38/3/		43.1	55/3		30/2			4/17
2023	0-0	4/4/1	4.50	12/0/		16.0	14/1		10/8			2/1
Career	34-51	13/21/8	4.43	212/101		674.2	597/3	323	400/3	<u>32 657/5</u>	3 1.45	85/111
						ghs						
	IP			R	ER		HR		K	BB	Pit	Stk
Season	2.2(1	x) 2(4	X) -	4(1x)	4(1)	() 1	(2x)	- 4(1x)	5(1x)	56(1x)	29(1x)
Couson	6-2			6-2	6-2		5-23		-23	6-2	6-2	6-23
Career	8.0(1			8(2x)	8(2)		(6x)		(1x)	6(1x)	102(1x)	
Garcer	8-2-1			<u>3-8-17</u>	8-8-1	7-	7-22	9-	1-16	4-12-18	8-2-19	6-9-19
		Scorele	ss Str	eaks						Adv.		
Active	7.0					000	01/		Str%	GB/FB	LD%	HR/FB
Longest	7.0)	6/7-6/2	23	5H	, 2BB,	6K	10	.4%	1.5	17.9%	0.2
Arsen	al:											

Arsenal: Began season in Triple-A Norfolk. Did not make first appearance of the season until 5/20, due to an injured list stint that began on 3/31. Walked 5 batters on 6/2 against Gwinnett – the second-highest total of his 11-year professional career. // Signed by Baltimore as a minor league free agent in December of 2022. Elected free agency in November of 2022 after spending season in the Phillies organization. // Began 2022 with Double-A Reading, making his Philles' system debut on 5/10 against the Baysox. In total, pitched five innings across three appearances against Bowie that week, picking up the win on 5/15. Pitched to a 1.35 EFA across 20 innings (14 appearances) for Reading, before being promoted to Triple-A Lehigh Valley on 6/25. Posted an 8.49 EFR in 23.1 innings with Lehigh Valley to close the season. Returned to Tigres del Licey for a fourth campaign with the team in the Dominican Winter League (2021, 2019, 2018), tossing a scoreless 3.2 innings. Orginally signed with Philadelphia in April of 2022 as a minor league free agent after electing free agency from the White Sox organization in November of 2021. // Split 2021 season between Triple-A Charlotte (8.20 EFA in 18.2 innings) and Double-A Birmingham (3.13 EFA) in 3.1 innings 2019 between Triple-A Charlotte (8.40 EFA in 18.2 inning) signed builts of Tiple-A Omaka (6.75 EFA) in 3.1 innings after promotion to Triple-A on 8/10. Threw 135 innings for Advanced-A Willimington (3.40 EFA) in 2018, after 137.1 Inning of Full-A Lehigh LeAN in 2017. Spent 2013-2016 in nookie-level Bul - with the first three seasons spent in the Dominican Summer League, before pitching for rookie-level Burlington in 2016. // Signed by the Royals as an international free agent out of the Dominican Republic in November of 2021.

PITCHING INFORMATION

NOLAN HOFFMAN

La	st Five G	ames	(^GS / *C	F)				Splits (With BOV	N)	
Dec		R/ER					Split			K/BB	
ND	1.0(17)	2/1	3/0	0/	0 0/	0	Home	.241	1 1	4.6	
ND*	2.0(36)	1/1	2/0	2/	0 0/	0	Away	.455	5 0	5	
ND	2.1(31)	1/1	3/0	1/	0 1/	0	vLHP	.366	6 1	9	
ND	2.0(31)	0/0	1/0	3/	1 0/	0	vRHP	.283	3 0	3.3	
ND	1.2(41)	0/0	1/0	1/	3 0/	0	RISP	.391	1	4	
					Stats						
W-L	Sv/O/H	ERA	GP/S/F			BB	R/ER	H/HF	R WHIP	HBP/WP	
2-3	4/5/3	2.16					10/6			4/5	
0-1	4/4/0	1.08	9/0/7	8.	1 7/	4	2/1			0/0	
1-2	6/7/2	3.53	37/2/25	5 51	.0 55/	14	21/20			2/2	
2-2	0/2/1	3.62	20/0/6			6/9	15/11	28/1	1.35	3/1	
0-1	2/2/2	4.84	17/0/5	22	.1 20	17	14/12	29/1	1 1.61	2/3	
5-9	16/20/8	3.36	104/2/5	5 134	1.0 130	/42	62/50	121/-	4 1.22	11/11	
				Highs	3						
IP			R	ER	HR			BB	Pit	Stk	
2.1(1		x) (3(1x)	3(1x)	1(1x)	5(1x)	3(1x)	41(1x)	24(1x)	
6-23	3 4-2	21 4	4-21´	4-21	4-16			7-3´	7-3 ´	6-23	
		x) (5(1x)	1(4x)	5(2x)	3(1x)	41(2x)	29(1x)	
9-15-		-22 9	-7-22 9)-8-21	4-16-23	5-1	9-23		7-3-23	8-17-21	
						T					
				2H, 4E	3B, 4K				LD%	HR/FB	
4.0	j - 5	5/19-5/	31	1H, 1F	3B, 6K	10	.0%	2.0	19.4%	0.1	
								6-88 Slider/75-77 Cutter/83-85			
	Dec ND ND* ND ND ND ND ND ND ND V-L 2-3 0-1 1-2 2-2 0-1 1-2 2-2 0-1 5-9 IP 2.1(1 6-23 3.0(1 9-15-3 3.2	Dec IP(Pit) ND 1.0(17) ND* 2.0(36) ND 2.1(31) ND 2.0(31) ND 1.2(41) W-L Sv/O/H 2.3 4/5/3 0.1 4/4/0 1-2 6/7/2 2-2 0/2/1 0.1 2/2/2 5-9 16/20/8 IP H 2.1(1x) 4(1: 6-23 4-2 3.0(1x) 6(1) Scorele 3.2	Dec IP(Pit) R/ER ND 1.0(17) 2/1 ND* 2.0(36) 1/1 ND 2.1(31) 1/1 ND 2.1(31) 1/1 ND 2.0(31) 0/0 ND 1.2(41) 0/0 W-L Sv/O/H ERA 2.3 4/5/3 2.16 0.1 4/4/0 1.08 1.2 6/7/2 3.53 2.2 0/2/1 3.62 0.1 2/2/2 4.84 5-9 16/20/8 3.36 IP H 2.1(1x) 4(1x) 3 6-23 4-21 5 3.0(1x) 6(1x) 6 9.15-21 9-7-22 9 Scoreless Stre 3.2 6/28	Dec IP(Pit) R/ER H/HR ND 1.0(17) 2/1 3/0 ND* 2.0(36) 1/1 2/0 ND 2.1(31) 1/1 3/0 ND 2.1(31) 1/1 3/0 ND 2.1(31) 1/1 3/0 ND 2.1(31) 0/0 1/0 ND 1.2(41) 0/0 1/0 C W-L Sv/O/H ERA GP/S/F 2-3 4/5/3 2.16 21/0/12 0-1 4/4/0 1.08 9/0/7 1-2 6/7/2 3.53 37/2/22 2-2 0/2/1 3.62 20/0/6 0-1 2/2/2 4.84 17/0/5 5-9 16/20/8 3.36 104/2/5 IP H R 2.1(1x) 4(1x) 3(1x) 6-23 4-21 4-21 3.0(1x) 6(1x) 6(1x) 9-15-21 9-7-22 9 Scoreless Streaks 3.2 6/28-	ND 1.0(17) 2/1 3/0 0// ND 2.0(36) 1/1 2/0 2// ND 2.1(31) 1/1 3/0 1// ND 2.1(31) 1/1 3/0 1// ND 2.1(31) 0/0 1/0 3// ND 1.2(41) 0/0 1/0 1// W-L Sv/O/H ERA GP/S/F IF 2-3 4/5/3 2.16 21/0/12 25 0-1 4/4/0 1.08 9/0/7 8. 1-2 6/7/2 3.53 37/2/25 51 2-2 0/2/1 3.62 20/0/6 27 0-1 2/2/2 4.84 17/0/5 23 1-1 2/2/2 4.84 17/0/5 14/2/5 1-1 4/21 4-21 4-21 4-21 3.0(1x) 6(1x) 6(1x) 5(1x) 5(1x) 9-15-21 9-7-22 9-7-22 9-8-21	Dec IP(Pit) R/E H/HR K/BB IR, ND 1.0(17) 2/1 3/0 0/0 0/0 ND 1.0(17) 2/1 3/0 0/0 0/0 ND 2.0(36) 1/1 2/0 2/0 0/ ND 2.0(36) 1/1 2/0 2/0 0/ ND 2.0(31) 0/0 1/0 1/1 3/0 0/0 ND 2.0(31) 0/0 1/0 1/3 0/ Career Stats W-L Sv/0/H ERA GP/S/F IP K/E 2-3 4/5/3 2.16 21/0/12 25.0 23 0-1 4/4/0 1.08 9/0/7 8.1 7/1 2-6 6/7/2 3.53 37/2/25 51.0 55/2 2-2 0/2/1 3.62 20/0/6 27.1 25 2-3 4/2/1 3.63 104/2/55 134.0 130 IP H </td <td>$\begin{array}{c ccccccccccccccccccccccccccccccccccc$</td> <td>$\begin{array}{c ccccccccccccccccccccccccccccccccccc$</td> <td>$\begin{array}{c c c c c c c c c c c c c c c c c c c$</td> <td>$\begin{array}{c ccccccccccccccccccccccccccccccccccc$</td>	$\begin{array}{c ccccccccccccccccccccccccccccccccccc$	$ \begin{array}{c ccccccccccccccccccccccccccccccccccc$	$ \begin{array}{c c c c c c c c c c c c c c c c c c c $	$ \begin{array}{c ccccccccccccccccccccccccccccccccccc$	

R/R | 6'4" | 190 LBS | 8/9/1997

MILB RULE 5 DRAFT - 1ST ROUND 2021 (SEA)

Ariseriai. 4 Seaning on-the in team history on 5/19. Fired a perfect 6th and 7th innings, while striking out five batters. // Has missed 191 games between two seasons of injury. // Pitched for Scottadale in the 2022 Arizona Fall League. Allowed 5 Erk ni 12.11 P: with 17 strikeouts compared to just 2 walks. // Missed 71 games on the Injured List stint that began on May 31st. Activated on 8/23, finishing the season with scoreless performances in 5 of his final 6 outings, despite allowing 6 runs (4 ER) in an inning to Rkinomod on 9/7. Jbl on throw more than 10 innings in a month (May) all season. // Selected as the first overall pick in the Minor League portion of the Rule 5 draft in December 2021. // In 2021, appeared in 13 games for High-A Everett, and 24 games for Low-A Modesto. // His 37 appearances were the sixth-most in the Seatler organization, while his 25 games finished were the most in the system. // Only made nine appearances in 2019 before being shut down at the end of April and requiring Tommy John surgery. // Initially drafted by Seattle in the Sthround of the 2018 draft out of Texas A&M. University. // Played two seasons at Hutchison Valley CC prior to transferring to Texas A&M.

CONN	ER	LOE	PR	ICH						R,	/R	6'3"		9/13/1997 2020 (PIT)
		st Five G									S	nlite (V	Vith BO	
Date	Dec	IP(Pit)	R/ER			K/B	B	IR/S	8	Spli		BAA	HR	K/BB
6-17 v RIC	ND	1.2(30)	0/0	0/0		2/2		0/0		Hom		.250	2	2.6
6-20 @ ALT	Ŵ	2.2(20)	0/0	2/0		0/0		2/0		Awa		.214	ō	1.6
6-23 @ ALT	W*	2.0(24)	0/0	1/0		2/0		0/0		VLH		.161	1	1.5
6-29 v SOM	ND*	0.2(19)	1/1	2/0		1/0		0/0		VRH		.271	1	
7-2 v SOM	ND	2.0(27)	0/0	1/0		2/0		0/0		RIS		.207	1	3
7-2 V 301VI		2.0(27)	0/0		Care			0/0	, ,	NO	-	.201		5
Yr	W-L	Sv/O/H	ERA	GP/S		IP		K/B	B	R/EI	2	H/HR	WHIP	HBP/WP
2018	1-4	7/7/1	2.83	22/0		28.		31/1		12/9		18/1	1.12	1/2
2018	5-4	1/2/6	3.94	33/8		96.		95/2		51/4		112/6	1.43	5/10
2019	2-5	0/0/0	5.63	14/1		56.		57/1		35/3		61/11	1.43	1/9
2021	3-1	6/6/4	4.50	32/3		72.		77/2		36/3		73/10	1.30	0/10
2022	2-1	0/2/0	3.55	18/0		25.		28/1		15/1		22/2	1.39	3/4
Career		14/17/11	4.27	119/2		278		288/				286/30		10/35
Galeel	13-13	14/17/11	4.27	119/2				200/	94	149/1	32	200/30	1.37	10/35
	IP	Н		R	EF	ighs		IR		К		BB	Pit	Stk
	2.2(1			4(1x)	4(1)			2x)		(2x)		(3x)	43(1x)	
Season	6-2			4(1X) 6-3	4(1)			-3		-20		-17	43(1X) 6-3	30(1x) 6-3
				7(1x)	7(1)								91(1x)	
Career	6.0(3							1x)		(1x)		(1x)		62(1x)
	8-27-			- <u>16-21</u>	7-16	-21	4-1.	2-22	7-:	5-19	0-2		<u>9-15-21</u>	8-27-19
Active	2.0	Scorele	ss Stre 7/2-	eaks	11	I, 0B		N/	Cur	Str%	~	Adv. S 3/FB	LD%	HR/FB
Longest	6.1		/18-6/	23		I, 06 I, 28				0.7%).9	20.6%	0.1
4 Seam/s			ange/8			Curv				Slider/			-	r/87-90

4 Seam/92-95 Change/85-87 Curve/80 Silder/80-83 Cutter/87-90 Led the Baysox in saves last season while ranking 5th in the Orioles' system. Also had the 4th-most strikeouts and innings in Bowie. // Second pitch thrown in his Double-A career was a solo HR. Leeprich would go on to allow a career-high three home runs to the Rumble Ponies in a 9-4 Bowie loss on V12. Pitched Tour, one-hit, shutout Innings to pick up he save against Harrisburg on 67. After pitching to a 10.65 or 4712. Pitched Tour, one-hit, shutout Innings to pick up he save against Harrisburg on 67. After pitching to a 10.65 or 4712. Pitched Tour, one-hit, shutout Innings to pick up he save against Harrisburg on 67. After pitching to a 10.65 or 4712. Pitched Tour, one-hit, shutout Innings to pick up he save against Harrisburg on 67. After pitching to a 10.65 or 4712. Pitched Tour, one-hit, shutout Innings to pick up he save against Harrisburg on 67. After pitching to a 10.05 or 4712. Pitched Tour, one-hit, shutout Innings to pick up he save against limitor and the save against the Aberdeen, and three for FCL Droibes. // Made six appearances (four starts) with the Mesa Solar Sox in the Arizona Fail League in 2021. 2.11 & 38 ERA/ 15 K / 18 BS / 19.11P.// Traded to Baltimore on September 20.2020 from Pitsiburgh in exchange for cash and International borus pool capacity. // Torm meniscus in his left Knee kept him from making his start in 2021 tull late June // Return to High-A after recovering from his torm meniscus was tough, allowed in 7 earned runs over eight innings, including five home runs. Allowed only 18 earned runs over his following 38 innings to complete the season. // After initially being drafted as a reliever, began the transition into more starting roles in May 2019. Made 33 appearances out of the bullpen before making his first career start. // Initially drafted in the 20th round of the 2018 draft by Pittsburgh out of Samt Mary S. Collego of California // Part-time starter a Saint Mary's. made 11 starts in 38 career appearances. Played wi

R/R | 6'2" | 175 LBS | 1/7/1999 XAVIER MOORE TRADE - 2019 (TEX) Last Five Games (^GS / *GF) Dec IP(Pit) R/ER H/HR ND 1.1(15) 0/0 0/0 ND 1.0(30) 0/0 0/0 ND 0.2(18) 2/2 1/1 ND 2.1(57) 1/0 0/0 Splits (With BOW) K/BB Date K/BB IR/S Split BAA HR 6-6 @ ERI 6-11 @ ERI 6-17 v RIC 1/0 0/0 0/0 Home Away vLHP vRHP .238 2/0 0/3 0.8 2/1 .143 0 1.6 6-23 @ ALT 6-30 v SOM 258 4/60/0Н 1.0(20) 0/0 0/0 2/1 0/0 RISP 261 0.9 Career Stats SV/O/H ERA GP/S/F K/BB R/ER H/HR WHIP HBP/WF W-L 8/6 12/11 13/12 2017 0-0 0-1 2/2/0 0/1/0 3.60 5.30 12/0/6 13/0/6 15.0 17/8 15/0 20/2 2/3 1/4 1/4 2018 2019 18.2 21/10 1.61 2-1 2-4 5.59 9/4/0 19.1 16/11 18/1 1.50 5.97 1.36 5.89 2021 0/0/3 21/3/7 37.2 50/25 29/25 27/7 1.38 4/5 2022 2023 2-4 0-0 10/10/1 0/1/1 30/0/26 15/0/6 33.0 18.1 58/15 31/23 11/5 13/12 18/1 13/2 2/8 1/4 .00 1.96 Career 6-10 12/14/5 4.50 100/7/51 142.0 193/92 86/71 111/13 1.43 11/28 Stk IP Н R FF HR BB Dif 2.1(1x) 6-23 5(1x) 4-11 4(1x) 26(1x) 4(1x)4(1x)6(1x) 6-23 57(1x) 1(2x) 6-17 Season 4-18 4-18 6-23 6-23 4-11 4.0(4x) 6(1x) 5(3x) 5-20-21 7-15-19 7-20-21 Scoreless Streaks 3(1x) 7-20-2 7(1x) 6(1x) 66(1x) 39(2x) 5(2x) Career 7-20-21 6-23-23 5-26-21 Adv. Stats 5-26-21 5-14-21 10 Active 6/30-0H 1BB 2K SwStr% GB/FB LD% HR/FB 1H, 5BB, 7K 5.1 5/2-15.1% 0.9 14.3% 0.1 Longest Arsenal: 4 Seam/93-95 Change/80-83 Slider/80-83

Arsenal: 4 Seath/93-93 Critarige/RoU-53 Sinder/RoU-54 Sinder/RoU-55 Sind 2017 draft

R/R | 5'11" | 175 LBS | 1/9/2001 JEAN PINTO TRADE - 2020 (LAA) Splits (With BOW) GS / *GF Last Five Games (K/BB IR/S Split K/BB Date Dec ND[^] IP(Pit) R/ER H/HR BAÀ HR 6-7 v ASH 6-13 v BRK 6-20 @ ALT 6-25 @ ALT 7-2 v SOM 3.0(68) 5.0(72) 4.1(83) 4/3 2/2 1/1 Away vLHP vRHP 3/1 4/2 0/0 0/0 .360 .556 1/2 5/1 000 0.8 0.5 ND^ 7/0 4/3 0/0 .250 0 0.2 5/1 2/0 0/20/0 RISP .300 0.5 ND 1/ 0(61 4/0 Career Stats GP/S/F Sv/O/H ERA K/BB R/ER H/HR WHIP HBP/WF W-L Yr IP 2019 0/0/0 0/0/0 2.25 2.30 3/3/0 12.0 66.2 19/3 6/3 23/17 12/0 1/2 14/11/0 24/19/3 2021 2-2 4-6 84/17 40/3 2/5 0.86 91.2 103/46 48/39 2022 2023 2/2/0 0/1/0 3.83 2.93 79/11 1.36 2/8 1-2 15/13/0 58.1 79/23 24/1953/4 1.30 4/6 101/78 3.07 56/46/3 285/89 184/18 9/21 Caree 2/3/0 Highs IP н R ER HR BB Pit Stk 5.0(3x) 6-13 6.0(4x) 9(1x) 5-20 9(1x) 5-20-23 5(1x) 6-25 9(1x) 4(1x) 5-20 7(1x) 7-29-22 8(3x) 5-26 11(2x) 83(1x) 6-20 92(1x) 51(1x) 6-20 60(1x) 9-12-21 2(1x) 6-13 3(3x) 6-20 Seasor 3(1x) 7-29-2 Career 5(1x) 9-12-2 8-18-2 9-7 9-12-21 State Ċ, Δdv GB/FB SwStr% HR/FB Active Longest 17.2% 20.0% 0.1 1.5

Quick Hit:

Quick Hit: Began season in High-A Aberdeen, .206 opposing average was fifth lowest in the South Atlantic League at promotion. // Won Orioles Minor League Pitcher of the Month honors in April, posting a 2.50 ERA with 27 strikeouts across 18 innings. :// Promoted to Bowie alongside three other prospects on 6/20, started the very next Bowie game. // Ninth-most innings, sixth-most starts and tenth-most strikeouts among the Orioles' system in 2022. Had a very up-and-down season. Began by surrendering 20 ER in 29 innings through April and May, before bouncing back with a 1.35 ERA in June. Allowed 13 ER across 18.2 innings in July, followed up by allowing just 3 ER in his final 24 innings of the season, including a 0.90 ERA in August. Struck out 11 in five, one run innings on August 18 vs Asheville – one of four outings with 84 strikeouts last season. // Made two starts for Aberdeen in the 2022 postseason, where he allowed four runs across 9.2 innings. // Spent the first half of 2021 with the then-GCL Orioles. Accumulated a 1.80 ERA in 20 innings with 84 strikeouts to just 50 ur walks, before being promoted to Single-A Delmarva on July 27. Had a 2.51 ERA in Single-A after rine appearances which amassed to 46.2 innings. Won Low-A East League Pitcher of the Month in August with a 1.35 ERA. // Acquired by the Orioles in 2020 from the Angels in exchange for Jose Iglesias, alongside current Baysox arm Garrett Stallings. // Began his professional career in 2019, starting three games for the DSL Angels, where he allowed three earmed runs in 12 innings. // Originally signed by the Angels out of Venezuela in 2019. of Venezuela in 2019.

NICK F	RIC	НМ	ON	D				R/			4/2/1998 gent - 2022
	La	st Five G	ames	(^GS / *	GF)			1	Splits (\	Nith BO	N)
Date	Dec	IP(Pit)	R/ER	` H/HI	R ′K/I	3B IR/	S	Split			K/BB
5-19 @ WS	ND	0.2(8)	0/0	0/0	0/	'1 1/	0	Home	e .462	0	6
5-23 v JS	ND	0.1(8)	1/1	3/0				VLHF	.500	0	00
5-25 v JS	ND	1.2(34)	0/0	1/0	2	2 2/	2	VRH	.400	0	3
5-31 v HBG	ND	1.2(39)	2/2	3/0		1 1/	0	RISF	.286	0	4
7-1 v SOM	ND	1.0(18)	1/1	3/0	3/	0 0/	0				
					Career S	Stats					
Yr	W-L	Sv/O/H	ERA	GP/S				R/EF	R H/HR	WHIP	HBP/WP
2019	0-0	1/2/1	2.70	5/0/				3/2	8/1	1.35	0/0
2021	2-1	0/0/1	8.86	16/0/	2 21	.1 15/	19	30/21	26/4	2.11	6/10
2022	0-1	2/2/2	3.60	19/0/			11	12/10		1.12	4/2
2023	1-0	1/1/1	2.40	13/0				4/4	14/0	1.33	0/0
Career	3-2	4/5/5	4.90	53/0/	17 68	.0 66/	37	49/37	65/5	1.50	10/12
					High	6					
	IP			R	ER	HR		K	BB	Pit	Stk
Season	2.1(1			2(1x)	2(1x)	0(13x)	4	(1x)	2(1x)	39(1x)	26(1x)
Jeason	5-9			5-31	5 - 31	7-1		Ś-9´	5-25	5-31	5-31
Career	2.2(1			6(2x)	5(1x)	1(5x)		(1x)	3(1x)	53(1x)	34(1x)
Career	7-19-				8-31-21	9-15-21	5-	9-23	8-6-21	9-3-21	9-3-21
		Scorele	ss Stre	eaks					Adv.		
Active								vStr%	GB/FB	LD%	HR/FB
Longest							1	1.1%	3.0	15.8%	0.0
					Quick I	Hit:					

Began 2023 season with High-A Aberdeen, where he only surrendered a single earned run in 11 appearances, while also picking up a save and a hold. // Acquired by the Orioles as a free agent on 5/25/2022 after being released by the Tigers in December. // Assigned to Single-A Delmarva on 6/6, where he allowed two earned runs in three appearances across 4.2 innings, before promotion to High-A Aberdeen on 6/21. Pitched in 16 games the remainder of the season for the IronBirds, posting a 3.54 ERA across 20.1 innings, picking up a pair of saves. Threw 2.1 scoreless innings across the postseason for Aberdeen. Only allowed two earned runs through his last 11 appearances (13.2 IP) of the season. // Pitched for Scottsdale in Arizona Fall League following the season. // Pitched exclusively for the GCI. Tigers while with betroit from 2019-2021, registering a collective 7.39 ERA. // Was originally signed as an undrafted free agent by Detroit on 7/1/2019 out of Pfeiffer University, where he had a 1.82 ERA in his final season as junior. final season as a junior

KADE	ST	ROV	VD				I				9/17/1997 T Virginia)
	La	st Five G	iames	(^GS / 3	*GF)				Splits ()	Nith BO	N)
Date	Dec	IP(Pit)	R/ER	` Н/Н	R ′ K/I	BB IR	/S	Spli	t BAÀ	HR	K/BB
6-17 v RIC	W*	1.0(10)	0/0	0/0) 0,	/0 0/	0	Hom	e .302	2	1.2
6-22 @ ALT	Sv*	2.0(32)	2/0	2/0) 3,	/0 0/	0	Awa		2	1.2
6-25 @ ALT	ND	0.2(28)	3/3	2/1	1.	/1 0/	0	VLH	5 .288	3	1.1
6-30 v SOM	н	1.2(31)	0/0	1/0				VRH		1	1.3
7-3 v SOM	W*	1.1(22)	1/1	2/0		/0 2/	0	RISE	D .255	2	1.8
					Career S	Stats					
Yr	W-L	Sv/O/H	ERA	GP/S	S/F	P K/I	3B	R/EF	r H/Hr	WHIP	HBP/WP
2019	2-0	3/3/1	0.00	13/1/	'11 17	'.O 19	/7	1/0	11/0	1.06	0/3
2021	0-3	1/3/4	8.05	21/1	/4 38	3.0 45/	15	34/34	4 47/6	1.63	2/6
2022	2-1	1/1/2	1.06	13/1	/7 17	'.0 24	/6	6/2	10/2	0.94	1/1
2023	4-1	1/1/3	6.83	19/0			21	29/2	1 29/4	1.81	3/2
Career	8-5	6/8/10	5.15	66/3/	28 99	9.2 117	/49	70/5	7 97/12	1.46	6/12
					High	s					
	IP	H		R	ER	HR		K	BB	Pit	Stk
Season	3.0(1	x) 5(1	X)	5(2x)	5(2x)	1(4x)	4	(2x)	2(5x)	42(1x)	25(1x)
Season	4-18	3 Ś-	3	5-18	5-18	6-25	6	i-13	6-13	5-6	5-25
Career	3.0(3	x) 8(1	X)	6(1x)	6(1x)	2(1x)	5	(1x)	3(3x)	57(1x)	41(1x)
Career	4-18-	23 7-16	-21 7	-16-21	7-16-21	5-18-21	7-'	16-21	4-15-22	7-16-21	7-16-21
		Scorele	ss Str	eaks					Adv.		
Active								/Str%	GB/FB	LD%	HR/FB
Longest	5.0		6/9-6/	17	3H, 3	BB, 6K	9	.9%	2.0	18.4%	0.2
Arsen	al:		4 Sea	m	Cha	ange		Cur	ve	SI	ider

Arsenal. Arsenal. Allowed an earned run with four walks and two strikeouts in two-thirds of an inning against Detroit on 226. // Limited to 17 regular season innings in 2022 due to injury. Placed on the IL on 5/21 after eight innings and just one earned run allowed to start the season for High-AAberdeen. Sent on a rehab assignment on 8/12 to the FCL Orioles, before being sent back to Aberdeen four days later. Plitched 11 innings to close out the season for the IronBirds, including four innings of postseason action, which ended with him allowing three earned runs in the seventh inning of game three in the South Atlantic League Championship Series – a game the IronBirds would lose 4-0. // Saw 2021 season end in late August, also due to injury in Aberdeen. His EFA and BAA were both a team worst for any pitcher with at least 20 innings. // Pitched for the IronBirds in 2019 as the A-SS Bifliate for the Orioles in 2019. // Played three seasons for West Virginia – two as a full-time starter. His 36 career starts are eighth in school history. in school history

ATTING INFORMATION В

QUALIFIED BATTING LEADERS

Player	AVG	Player	HR	Player	RBI	Player	SB	Player	OPS
Cesar Prieto	.364	Coby Mayo	17	Coby Mayo	44	Billy Čook	16	Coby Mayo	1.059
Coby Mayo	.316	Heston Kjerstad	11	Billy Cook	33	Donta' Williams	10	Heston Kjerstad	.959
Heston Kjerstad	.310	Billy Cook	8	John Rhodes	33	Zach Watson	7	Cesar Prieto	.882
Billy Cook	.255	Zach Watson	8	Zach Watson	30	John Rhodes	6	John Rhodes	.774
John Rhodes	.252	TT Bowens	5	Cesar Prieto	29	Cesar Prieto	5	Billy Cook	.749
Player	2B	Player	3B	Player	XBH	Player	K	Player	BB
Coby Mayo	29	Heston Kjerstad	3	Coby Mayo	48	Coby Mayo	78	Coby Mayo	47
John Rhodes	15	John Rhodes	3	Heston Kjerstad	24	John Rhodes	71	Donta' Williams	30
Billy Cook	13	Coby Mayo	2	John Rhodes	23	Anthony Servideo	65	John Rhodes	28
Cesar Prieto	12	Billy Cook	1	Billy Cook	22	Billy Cook	63	Billy Cook	24
Heston Kjerstad	10	Cesar Prieto	1	Cesar Prieto	17	Donta' Williams	61	TT Bowens	19

BATTERS THIS SE	RIE	s				LAST	Series if (Opener
Player	GP	H-AB	HR	RBI	R	K/BB	SB-CS	LOB
TT Bowens	5	1-16	0	0	1	9/2	0-0	12
Billy Cook	5	3-17	0	1	2	3/4	3-0	10
Greg Cullen	5	4-19	0	0	1	7/1	0-0	6
Jud Fabian	6	5-24	1	3	2	11/6	2-0	11
Coby Mayo	6	9-26	3	5	4	6/3	1-0	12
James McCann	2	0-9	0	1	0	2/0	0-0	4
John Rhodes	4	3-15	1	3	2	5/1	0-0	8
Ramon Rodriguez	1	1-3	1	1	1	0/1	0-0	0
Joseph Rosa	5	5-18	0	2	2	3/2	1-0	8
Anthony Servideo	5	6-18	1	3	4	8/2	0-1	8
Tim Šusnara	4	3-9	0	2	2	2/2	0-0	4
Zach Watson	4	1-11	0	1	1	6/1	1-0	3
Donta' Williams	5	2-17	1	1	4	5/3	0-0	8

GAMES BY LINEUP POSITION (OPS)

MULTI-HIT G MULTI-RBI G HOME RUN TRACKER

Player	1st	2nd	3rd	4th	5th	6th	7th	8th	9th	2	3	4+ Tot	2	3	4+	Tot	Solo	2R	3R	GS	Tot	GA 1	īe Last
Isaac Bellony						2 (.661)	1 (1.000)			2		2				0					0		
TT Bowens				5 (.583)	7 (.579)	10 (.577)	13 (.938)	2 (.900)	1 (.000)	5	2	7	2	2		4	3	1	1		5	1	6/22 @ ALT
Billy Cook	6 (.507)			9 (.899)	9 (.725)	16 (.860)	15 (.704)	6 (.890)	4 (.321)	13	2	15	5	4		9	1	6	1		8	3	1 6/22 @ ALT
Greg Cullen			1 (1.000)	2 (.000)	2 (.661)					2		2				0					0		
Jud Fabian	8 (.840)	1 (.650)	3 (.773)							1	1	2	1			1	4				4		7/2 v SOM
Randy Florentino					1 (.000)	1 (1.000)	2 (.167)	6 (.581)	14 (.205)		1	1				0					0		
Shayne Fontana			2 (.500)	5 (1.017)	11 (.714)		2 (.873)	2 (1.167)		7		7		3		3	1	1			2	1	6/10 @ ERI
Maverick Handley						2 (.425)	1 (1.666)		1 (1.250)	1		1	1			1		1			1	1	6/6 @ ERI
Hudson Haskin			3 (.398)	2 (1.223)						1	1	2	1			1					0		
Heston Kjerstad	22 (.853)	17 (1.116)	7 (.922)							12	4	16	3	1		4	11				11	4	1 6/2 v HBG
Mark Kolozsvary			1 (.750)	1 (.500)	3 (.705)							0	1			1		1			1		1 5/16 v ALT
Gilbert Lara					1 (1.750)	1 (.000)	4 (.867)	2 (.250)	8 (.452)	4	1	5	2	1		3			1		1	1	5/7 v ERI
Coby Mayo	2 (.543)	56 (1.119)	14 (.952)	1 (.200)						18	9	27	9	3	1	13	11	6			17	8	1 7/2 v SOM
James McCann			2 (.000)									0				0					0		
Connor Pavolony								4 (.250)	1 (.000)			0				0					0		
Erison Placencia								1 (.500)	1 (.333)			0				0					0		
Cesar Prieto	16 (.781)	2 (.429)	28 (.952)	11 (.899)				1 (1.000)		12	9	2 23	2	2	2	6	2	1		1	4	2	5/18 v ALT
John Rhodes			11 (.911)	24 (.850)	19 (.574)	3 (.899)				11	4	15	6	2		8	2	3			5	2	1 6/30 v SOM
Ramon Rodriguez			1 (2.083)	1 (2.333)	3 (.091)		4 (.393)	7 (.850)	5 (.930)	2	1	3		1		1	1		1		2		1 6/29 v SOM
Noelberth Romero				1 (.000)			3 (.350)	2 (.286)	14 (.439)	1		1				0	1				1		5/13 @ HBG
Joseph Rosa	15 (.602)		1 (.250)	2 (.472)	2 (1.700)		2 (1.196)		1 (2.000)	4	1	5	1	1		2	2	1			3	1	6/23 @ ALT
Anthony Servideo						1 (.000)	4 (.364)	19 (.910)	16 (.283)	7	2	9	2		1	3	1				1		6/29 v SOM
Tim Susnara			1 (.000)				1 (.000)	10 (.656)	12 (.734)	3		3	1			1	1				1		6/3 v HBG
Jacob Teter				1 (1.000)		3 (.666)	9 (.268)	9 (.531)	1 (.500)	3		3				0					0		
Zach Watson	5 (.768)		1 (.250)	10 (.696)	8 (.764)	11 (.536)	6 (.754)	3 (.250)	2 (.875)	8		8	3	3	2	8	3	4		1	8	2	6/25 @ ALT
Donta' Williams	1 (.000)			3 (1.042)	10 (.647)	26 (.638)	9 (.794)	4 (.599)	1 (.000)	4	2	6	2	3	1	6	2	1	1		4	1	1 6/29 v SOM
Team Totals										121	40	2 163	42	26	7	75	46	26	5	2	79	27	7

Fielding Statistics		
LF	CF	RF
John Rhodes 28 28 4 1 Donta' Williams 14 13 0 1 Zach Watson 10 9 0 0 Billy Cook 8 7 1 0 Shayne Fontana 7 7 1 1 Jud Fabian 3 3 0 1 Heston Kjerstad 3 3 0 1 Isaac Bellony 2 2 1 0 T Bowens 1 1 0 0	Name G GS A E Fld% 977 Donta' Williams 33 32 0 2 973 957 Zach Watson 22 21 1 983 000 Billy Cook 12 12 1 0 1.000 933 Shayne Fontana 2 2 0 1.000 857 Hudson Haskin 1 1 0 1.000 000 Hudson Haskin 1 1 0 1.000 000 000 000 1 0 1.000	Name G GS A E Fld% Billy Cook 26 26 4 3 .939 John Rhodes 21 20 0 0 1.000 Heston Kjerstad 17 17 0 0 1.000 Zach Watson 7 7 0 0 1.000 Hudson Haskin 2 2 0 0 1.000 Donta' Williams 1 1 0 0.000 Shayne Fontana 1 1 0 1.000 TT Bowens 1 1 0 1.000
-1	Anthony Servideo 29 21 3 5 .944 Cesar Prieto 23 23 10 3 Cesar Prieto 18 18 3 .950 Noelberth Romero 18 17 8 6 Gilbert Lara 16 16 9 4 .938 Billy Cook 16 15 5 4 Joseph Rosa 12 1 .970 Joseph Rosa 8 5 2	Fid% .973 .909 .940 .976 .935 1.000
Coby Mayo 59 58 9 12 Cesar Prieto 13 12 1 0 Greg Cullen 3 3 0 0 Noelberth Romero 1 1 0 0	-1d% 912 .000 .000 .000 .000 C	1B Name G GS DP E Fld% TT Bowens 28 27 12 2 .989 Jacob Teter 20 19 13 1 .993 Heston Kjerstad 16 15 12 4 .965 Coby Mayo 8 8 2 0 1.000 Shayne Fontana 7 6 5 0 1.000
	Name G GS SB CS SB% PB E Fld% ERA CI Tim Susnara 24 22 20 1 .952 4 1 .996 3.87 0 Randy Florentino 23 20 32 3 .914 3 4 .982 5.68 0 Ramon Rodriguez 20 19 22 3 .880 1 1 .995 4.38 0 Connor Pavolony 5 5 3 .500 1 0 10.00 2.78 0 Mark Kolozsvary 4 4 1 .800 0 1 .000 2.78 0 James McCann 2 2 4 1 .800 0 1 .000 3.60 0	

BATTING INFORMATION

R/R | 6'4" | 235 LBS | 5/27/1998 **TT BOWENS** NDFA 2020 (CENTRAL CONNECTICUT STATE) Last Five Games Splits (With BOW) Date 6-28 v SOM 6-29 v SOM 6-30 v SOM RBI 0 Split H-AB HR AVG .217 K/BB RR SB 0-3 0 2 0 Home 3.1 0-4 0 0 0 Away .217 1.7 0-3 0 0 0 3 7-2 v SOM 7-3 v SOM VRHP .253 5.6 Caree State RBI 55 45 2B 17 20 G AV/G HR OPS BB SB Yr R K 93 106 18 .781 .768 2021 61 .244 .248 34 66 4 2022 51 126 2023 43 .218 6 16 706 23 51 19 0 8 Caree 242 241 116 45 135 291 Highs HR Adv. Stats Pull% 43 43.5% RBI BB SE 3(2x) 5-23 4(2x) 3(3x) 6-22 4(1x) 1(6x) 6-22 1(31x) 3(4x) 6-30 4(3x) 2(2x) 6-6 3(3x) 0(43x) 7-3 2(1x) Oppo% SwStr% GB/FB 28.3% 17.6% Season 1.1 Career 4-8-2 6-25. 6-22-23 5-19-22 7-24-2 8-4-2 Pit/PA 3.8 Streaks Active Hitting On -R 7/3-5/16-5/23 7/3-5/16-5/25 1-2 11-21 1-2 12-28 +6 +8 Longest 6/28-7/2 0-14 6/20-6/21 0-7-4 Quick Hit:

Began the season on the Bowie Injured List, and made his season debut with High-AAberdeen on a rehab assignment, going 3-for-16 at the plate with a home run and three RBI. // Entered 2023 with a career. 325 average against left-handed pitching. // Had the third-most triples and fourth-most strikeouts across the Orioles system in 2022. // Went 4-for-8 with a home run and four runs batted in last postseason after winning the first-half tille with High-AAberdeen. // Began 2021 season in Single-A Delmarva, where he slashed 237i.320 /466 in 64 games, with 13 home runs and 46 runs batted in. Made debut for Aberdeen on August 7, before returning to Delmarva for a week, then joining Aberdeen for the remainder of the season on August 7, before returning to Delmarva for a week, then joining Aberdeen for the remainder of the season on August 7, before returning to Delmarva for a week, then joining Aberdeen for the remainder of the season on August 7, before returning to Delmarva for a week, then joining Aberdeen for the remainder of the season on August 7, before returning to Delmarva for a week, then joining Aberdeen for the remainder of the season on August 7, before returning to Delmarva for a week of the shortened draft in 2020. // Worked out with current Orioles hitting coach and former minor league hitting coach Ryan Fuller in months leading up to his draft selection. //Played collegiately as Central Connecticut State, where he was part of two conference championship teams, coming back from ACL tears in both leag/ Named top por porspect in the New England Collegiate Baseball League in 2019, where he set a league record with 53 runs batted in, and led the league with 16 home runs.

BILLY	coo	K						6'1" 200		
		-					DRAFT - 10			
		Last Five 0					Sp	lits (With	I BOW)
Date	H-A		HR	K	BB	SB	Split	AVG	HR	K/BB
6-28 v SOM	Л 1-4	1 0	0	0	0	0	Home	.254	6	2.3
6-29 v SOM	Л 0-4	1 0	0	0	1	0	Away	.263	2	3.2
7-1 v SON	1 2-4	1 1	0	0	0	1	VLHP	.224	2	2.1
7-2 v SON	1 0-2	2 0	0	2	2	2	VRHP	.270	6	3
7-3 v SON	1 0-3	3 0	0	1	1	0	RISP	.292	5	2.7
			(Caree	r Stats		÷			
Yr	G	AVG	HR	RBI	OPS	5 2B	R	K	BB	SB
2021	29	.263	6	29	.819	8	20	41	9	10
2022	11	2 .221	15	65	.720	21	49	139	34	25
2023	66	.255	8	33	.749	13	34	63	24	16
Career	20	7.238	29	127	.744	42	103	243	67	51
			Highs					Ac	lv. Sta	ts
	н	RBI	HR		K	BB	SB	Pull%	3	8.0%
Conner	3(2x)	3(3x)	1(8x)	3	(4x)	2(2x)	2(2x)	Oppo%	6 3	1.0%
Season	6-25	Ś-7´	6-22	6	-11	7- 2′	7-2´	SwStr%	61	1.9%
0	4(1x)	9(1x)	3(1x)	4	(6x)	2(8x)	2(7x)	GB/FE	3	0.7
Career	9-4-21	9-4-21	9-4-21		1-22	7-2-23	7-2-23	Pit/PA		3.8
Streaks		Hitt	ing					-Base		
Active	-2	7/2-		0-5		+13	6/17-		17-50	
Longoot	+9	6/17-6/28	1	5-37		+13	6/17-		17-50	
Longest	-5	4/15-4/20	()-16		-3	4/23-4/25		0-12	
				Quic	k Hit [.]					

UIICK HII: Finished with the second-most triples, fourth-most stolen bases, and sixth most strikeouts across the Orioles' system in 2022. Also finished with the seventh-most extra-base hits, eighth-most home runs and RBI, and ninth-most doubles, all with the seventh-most games played across the system. // Had best month of the season in August, where he hit. 305 with five home runs, 21 RBI, seven stolen bases, and a .977 OPS. // Hit.263 (5-for-19) with a double, four RBI and three stolen bases in postseason action with High-A Aberdeen. // Began 2021 season with seven games in the Florida Complex League before being promoted to Single-A Delmarva on August 17. Batted .258 for the Shorebirds across 22 games with six home runs, 25 RBI and seven steals. Had a historic three home run, nine RBI performance, which included two grand slams, for the Shorebirds on September 4, 2021, against the Carolina Mudcats. // Regular starter all four years at Pepperdine, where he finished ninth in program history with 26 home runs, including a conference-leading 17 as a senior in 2021. Had a three-home run performance on May 22 against BYU.

L/R | 5'10" | 100 LBS | 11/12/1006

CDEC	СШІ	EN					L/K 5 /	1 190 5	b 3 11/	13/1990
GREG	CULL	.EN						TRA	DE - 20	20 (ATL)
		Last Five	Games				Sp	lits (With	BOW	()
Date	H-AI		HR	K	BB	SB	Split	AVG	HR	K/BB
6-28 v SOI			0	1	1	0	Home	.235	0	6
6-29 v SOI			0	0	0	0	VLHP	.500	0	0
7-1 v SON			0	2	0	0	VRHP	.200	0	00
7-2 v SON			0	3	0	0	RISP	.000	0	~~
7-3 v SON	1 0-2	0	0	1	0	0				
					r Stats					
Yr	G	AVG		RBI	OPS		R	K	BB	SB
2018	55	.280	2	33	.769		30	29	29	0
2019	130		9	58	.794		80	100	71	2
2021	38	.259	3	10	.827		19	30	31	0
2022	74	.272	7	25	.824		37	52	42	1
2023	24	.239	1	5	.703		7	16	14	2
Career	321			131	.793	51	173	227	187	5
			Highs						lv. Sta	
	н	RBI	HR		K	BB	SB	Pull%		8.1%
Season	2(4x)	2(1x)	1(1x)	3(1x)	2(4x)	1(2x)	Oppo%		25.0%
Ocason	6-29	4-15	4-9		-2	6-24	4-22	SwStr%		6.3%
Career	4(4x)	4(1x)	2(1x)		1x)	3(4x)	1(5x)	GB/FE		3.1
-	8-23-19	7-14-18	7-31-22	6-2	2-19	5-4-22	4-22-23	Pit/PA	·	3.8
Streaks		Hitt						-Base		
Active	-2	7/1-)-6		-2	7/1-		0-6	
Longest	+2	6/28-6/30	2	1-8		+2	6/28-6/30		4-8	


Quick Hit:

Quick Hit: Began season with Triple-A Norfolk, going 6-for-29 with a home run and two stolen bases in 10 games before hitting the injured list on 4/24. Rehabbed four games with the FCL Orioles and five games with Single-A Delmarva prior to joining Bowie. // Began 2022 season on injured list, seeing his first action of the season on 4/19 with Single-A Delmarva. Bounced between Bowie and Norfolk for most of 2022 season on hitting. 236 with five home runs and 15 RBI in 36 Double-A contests, while hitting. 317 with two home runs and seven RBI in 28 Triple-A contests. // Missed significant time in 2021 due to injury, including all of May and, later, all of August. // Played 15 games in the Arizona Fall League with the Mesa Solar Sox, hitting. 279 with three home runs and 14 RBI, as well as a. 335 OPS. // In Ital, played just 24 games with Bowie, 10 with Delmarva, and four games on a rehab trip to the Complex League. // Was named one of the two PTBNL from the Atlanta Braves in November of 2020 in exchange for LHP Tommy Milone. Full trade: Atlanta eraves Organization All-Star by MiLB.com, in 2018 and 2019. // Initially drafted by Atlanta in the 15th round of the 2018 draft out of Niagara, where he led the nation in hitting and on-base percentage as a junior in 2018.

R/L | 6'1" | 195 LBS | 9/27/2000 JUD FABIAN DRAFT - CB-B RD - 2022 (FLORIDA) Last Five Games Splits (With BOW) RBI 0 Date -29 v SOM H-AB BB Split AVG .238 K/BB HR SE HR 0 0 2.2 4.5 2 Home 6-30 v SOM 7-1 v SOM 0 Away 222 0-4 0 0 0 .222 0 7-2 v SOM 7-3 v SOM VRHP 3.5 5 0-3 areer Stats RBI 16 OPS 1.070 G AV/G HR 2B BB SB Yr R K 19 42 2022 2023 .333 .267 22 68 3 13 9 15 21 81 19 1 22 45 .868 Caree 90 283 16 66 917 24 61 102 64 23 Adv. Stat Pull% 5 lighs HR 51.8% RB BB SB 4(1x)1(13x) 7-2 5(2x) 4(1x) 4(1x) 6-13 4(1x) 5-19 Oppo% SwStr% 25.0% Season 6-1 6-11 6-28 14.6% 4(2x) 5(2x) 1(16x) 4(1x) 4(1x) 4(1x) 5-19-23 GB/FB Career 6-28-23 Pit/PA 6-11-23 6-11-23 7-2-23 6-13-23 Hitting Streaks On-Base Active 7/3 +9 6/23 9-35 9-35 1 0-3 6/23-6/30 8-24 +9 6/23-+6 Longest -2 6/21-6/22 0-8 -1 6/22 0-6

Quick Hit: Outick Hit: No. 15 Orioles prospect at the time of his promotion, per MLB Pipeline. // 19 stolen bases are second-most in Orioles' system, but six caught attempts are third-most in the system. South Atlantic League Player of the Week (6/6-6/11) when he went (11-for-19) (5/79) with three home nums and 11 RBI in a series against Asheville. 4X RBI with Aberdeen were fourth-most in the South Atlantic League. // Progressed through system quickly in 2022, beginning with four games for Hc2 Lorioles, before being called up to Single-A Defmarva just two weeks later on 8/16. Featured in 10 games for the CL Orioles, before promotion to High-A Aberdeen on 8/30. Finished season featuring in 14 games for the IronBirds, including six postseason contests, where he went 7-for-21 with two home runs and a double. // Played four seasons for the University of Florida, where he finished his career with the Boston Red Sort 2021 but returned to Florida for his final season after failing to agree with the club on a signing bonus. Only the second player in program history to have consecutive 20 home run seasons (2022, 2021). Was a third team All-American in 2021. // Was a switch-hitter until his sophomore year of high school.

Quick Hit:



Utick Hit: Has made 10 appearances this season across four different teams – GCL Orioles, Single-A Delmarva, High-A Aberdeen, and Triple-A Norfolk. Third consecutive season playing in at least four different levels. // Spent most of 2022 with Delmarva, making 35 appearances, hitting 198 with three doubles and a home run. Also had eight appearances at Aberdeen, and three with Bowle, going 1-for-11 at the plate with the Baysox. // In 2021, appeared in 29 games across four different atfiliates, mosity between the FCL Orioles Orange ond FCL Orioles Alseck. Also appeared in one game with High-A Aberdeen, going 2-for-3 with two singles and a run scored. Appeared as a pinch hitter for one plate appearance with Triple-A Norfolk on 8/8 white the Tides visited Jacksonville. He struck out. // Spent his first professional season in the Dominican Summer League. // Native of La Habana, Cuba

COBY	ΜΔ	0		Deve				5" 215 LI		
CODI)	DRAF	-1 - 41	H KD 2020	MARJORY			
Dete	H-A	Last Five (B RBI	James	K	DD	CD		lits (With		
Date				K	BB		Split	AVG	HR 7	K/BB
6-29 v SON			0	1	1	1	Home	.306		2.1
6-30 v SON			1	2	0	0	Away	.322	10	1.2
7-1 v SOM			1	0	1	0	VLHP	.219	3	2.5
7-2 v SOM			1	0	0	0	VRHP	.349	14	1.4
7-3 v SON	1 2-4	0	0	2	1	0	RISP	.345	2	1.5
	-			areer			_			
Yr	G	AVG		RBI	OPS		R	K	BB	SB
2021	53		9	41	.981		46	40	29	11
2022	104		19	69	.782		72	114	40	5
2023	73		17	44	1.05		46	78	47	2
Career	23	.285	45	154	.916	63	164	232	116	18
			Highs					Ad	v. Sta	ts
	н	RBI	HR	k	<	BB	SB	Pull%	4	7.8%
Cassan	3(5x)	4(1x)	1(17x)	3(5	5x)	2(10x)	1(2x)	Oppo%	6 2	26.6%
Season	7-2´	5-24́	`7-2 ´	Ġ-	·8´	6-25 [′]	6-29	SwStr%	61	0.3%
0	3(13x)	6(1x)	2(3x)	4(2	2x)	3(2x)	2(2x)	GB/FB	5	0.9
Career	7-2-23	9-15-22	5-19-22	9-8		9-11-22	8-6-21	Pit/PA		4.2
Streaks		Hitt					On	-Base		
Active	+5	6/29-		-22		+5	6/29-		9-22	
1	+9	6/11-6/20	13	3-31		+33	5/13-6/20	4	0-123	
Longest	-3	4/11-4/13	0-1-	4. 3K		-2	4/11-4/12		-9, 2K	
				Quick	Hit:				.,	

Quick Hit: S for 18 with 3 doubles for the Orioles in 2023 Spring Training, including multiple balls with an exit velo above 109 mph – one of only two Orioles to do so on record this spring. // Enters 2023 season as the 10th overall Orioles prospect and this this 3 third exit of the strain of the spring of the strain of

BATTING INFORMATION

JOSEPH ROSA

MILB FREE AGENT - 2023 Splits (With BOW) Last Five Games Date 6-28 v SOM 6-29 v SOM 6-30 v SOM K/BB H-AB RBI HR BB SB Split AÙG HR 0-3 0 0 0 Home .152 0 0 0 0 0-4 .132 .292 .107 0 Away vLHP 5 0 0 0 0 302 214 2-3 ň 7-3 v SOM ñ 0 0 RISE 0.6 Caree RBI Stats OPS G AVG HR 2B R BB SB Yr 69 47 54 114 .789 .789 .835 .584 10 7 17 63 19 35 61 2015 .310 .305 02 20 24 36 29 9 21 12 2016 2017 31 49 117 .276 .217 28 22 6 6 27 46 20 2018 2019 2021 118 .271 47 752 26 20 60 51 98 50 90 35 9 43 86 38 22 285 777 40 14 3 30 91 Caree 527 266 199 737 94 309 457 213 Highs HR Adv. Stat 51.1% 21.1% RB K 3(3x) BB SB Pull% 3(2x) 3(1x) 6-8 2(1x) 6-8 2(3x) 1(2x) 7-1 Oppo% SwStr% Season **6-8** 6-25 6-249.8% 4(1x) 6-15-18 GB/FB Pit/PA 4(1x) 4(1x) 2(1x) 3(5x) 4(1x) 0.8 Caree 8-13-16 7-4-15 7-15-16 6-8-23 7-11-21 4.2 Hitting Streaks On Base Active +3 6/30 5-11 +8 6/23 9-29 +6 6/6-6/11 6/13-6/16 9-27 0-14 +8 6/23-9-29 Longest 6/14-6/16 -4 -3

Quick Hit:

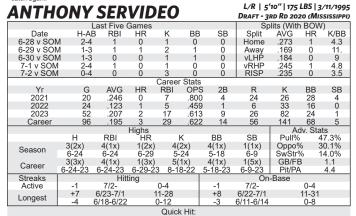
S/R | 5'10" | 165 LBS | 3/6/1997

 Quick Hit:

 Began 2023 season in Triple-A Norfolk, where he had six multi-hit games in his first 12 contests, including six doubles. If Signed by the Drioles on 5/24, after playing for two separate sides in the independent Mexican League (Olmecas de Tabasco and Mariachis de Guadalara) through April and Mary Hit a combined 269 with a pair of home runs in 23 Mexican League contests. If Played for Leones del Escogido in 2022-23 Dominican Winter League, atongside current Delmarva Shorebirds skipper Felipe Rojas, Jr., who was on the coaching staff, Hi. 1171 hit 308 in 123 Mexican League contests. If Played for Leones and Played II. Spent 2015-2021 seasons as a member of the Seattle Mariners organization. Spent majority of 2021 with High-A Everth, thiting 254 in 88 games with 20 doubles and 22 stolen bases, before Interising final five games of the season with Tighe-A Tacoma and electing free agency. If Split 2019 season between Full-A West Virginia (268 average in 80 games with 15 doubles) and Advanced-A Modesto (277 average in 38 games). Who spent all of 2018 season in Full-A Clinton. If Bounced between four levels in 2017, spending most of the season with Short-A Everett (269 average in 44 games), but also appeared at the Full-A. Double-A, and Triple-A Hevels. If Hit 305 in 43 games in Republic at 12.05 in 17.05 in 43 games in Republic at 2015. J Initially signed by 2014 season a international free agency uto the Dominican Republic at 2015. J Note 10.25 and 2016 average in 2016 with 12.25 lene hases. J 10 in 69 games for the Devest. J 41 and Republic Mariners in 2016 with 12.26 average in 14.4 games, with 12.5 lene hases. J 10 in 69 games for the Dominican Republic at 2015. J Initially signed by 5 seattle in July of 2014 as an international free agency uto the Dominican Republic at 2015. J Initially signed by 5 seattle in July of 2014 seattle and the eague Mariners in 2016 with 12.5 lene hases. J 10 in 69 games for the Dominican Republic at 2015. J Initital

		-	i giow up i		2011111100			o" 200 Li	3S 8/	/15/2000
JOHN	KHU	DES						3RD RD 20		
		Last Five C	Games					olits (With		
Date	H-A	B RBI	HR	Κ	BB	SB	Split	AÙG	HR	K/BB
6-25 @ AL	T 2-3		0	1	1	0	Home	.278	2	2.6
6-30 v SOM			1	1	0	0	Away	.235	3	2.2
7-1 v SON	1 0-3	6 0	0	0	1	0	VLHP	.281	2	2.3
7-2 v SON			0	2	0	0	VRHP	.248	3	2.5
7-3 v SON	1 0-4	0	0	2	0	0	RISP	.284	0	1.1
			(Caree	r Stats					
Yr	G	AVG	HR	RBI	OPS	S 2B	R	K	BB	SB
2021	29		2	23	.702	2 4	23	19	12	6
2022	83	.237	5	44	.737	' 18	55	72	47	16
2023	57	.252	5	33	.774		35	71	28	6
Career	169	.246	12	100	.743	3 37	113	162	87	28
			Highs						v. Sta	
	н	RBI	ЪНR		K	BB	SB	Pull%		17.8%
Season	3(4x)	3(2x)	1(5x)		1x)	2(2x)	2(1x)	Oppo%		28.7%
Jeason	6-30	6-30	6-30		-21	5-26	6-11	SwStr%		3.3%
Career	4(1x)	5(1x)	1(12x)		1x)	3(1x)	2(6x)	GB/FB		0.9
Career	7-31-22	8-19-21	6-30-23	4-2	1-23	5-13-22	6-11-23	Pit/PA		4
Streaks		Hitt	ing				On	-Base		
Active	-3	7/1-		-11		-2	7/2		0-8	
Longest	+6	5/18-5/24		-23		+29	4/27-6/13		0-105	j l
Longest	-4	4/19-4/23	0	-15		-3	4/20-		0-12	
				Quicl	k Hit:					

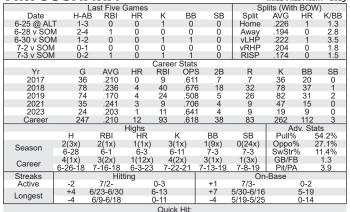
Quick Hit: Hit the Injured List over the first half of May after falling a ball off of his thigh. // Ranked as the No. 21 overall prospect in the Orioles' system entering the 2023 season, per MLB Pipeline. // Went 17-for-90 (189) with 9 RBI tor the Baysox in 25 games to close last season. First Double-A hit was an RBI triple. // Promoted from High-A Aberdeen haed of August after slashing. 259/389/428 in 58 games, hitting five homer uns, 35 RBI, and going 16-for-16 in stolen base attempts. // Roommates with Colton Cowser at High-A Aberdeen, nevealed to Orioles reporters that Cowser was taking up the entire kitchen table while constructing a Lego Millenium Flacton from Star Wars. // Spent two seasons at the University of Kentucky, and slashed. 294/4177.548 in 69 games with 12 home runs and 55 RBI. // Was eligible for the draft after just two collegiate seasons when MLB moved the 2021 Draft from June to July, allowing his birthday to come before the 8/27 cutoff point. // National Co-Freshman of the Yeagain.



Began season in Single-A Delmarva. // Last season, was promoted to Delmarva on 6/21/22 but was placed on injured list after just nine Single-A games on 7/16 with a groin strain. Activated on 8/9 but spent remainder of season with FCL Croices. // Spent all of 2021 with Single-A Delmarva but was limited to 20 games after being placed on the 7-day injured list on 6/5 and transferred to the 60-day injured list on 7/28 after being placed on the 7-day injured list on 6/5 and transferred to the 60-day injured list on 7/28 after aving sports hernia surgery - ending his season. // Drafted by the Orioles out of 00e Miss, where he was two-year collegiate teammates with Baysox pitcher Houston Roth. 2020 Second Team AlI-American after ranking top-10 nationally with 24 walks (2nd) and a. 575 on-base percentage (9th). 2018 SEC AlI-Freshman Team selection. // Played on 2019 Hyannis Harbor Hawks in the Cape Cod Collegiate Summer League with fellow Orioles prospect Jordan Westburg. // Grandfather, Curt Blefary, had 8-year NLB career that included a 1965 AL Rookie of the Year award and 1966 World Series championship with the Baltimore Orioles.

TIM SUSNARA

L/R | 5'10" | 185 LBS | 4/17/1996 MILB FREE AGENT - 2023



First game caught in Orioles organization (and first game nau horized to the second league free agent and finished out the season at Double-A Tennessee. Committed three errors and allowed five passed balls in 30 games, while catching 11 of 42 attempted steals against him. // Prior to signing with Chicago, spent three seasons with the Diamondbacks organization from 2017-2019. // Split time between Advanced-A Visalia and Full-A Kane County in 2019, hitting .172 with four home runs and 20 RBI in 61 Advanced-A contests. // Spent all of 2018 with Full-A Kane County and 2017 with Short-A Hillsboro. // Originally drafted by Arizona in the Short out of the 2017 draft out of Oregon. // Started the majority of his three seasons for the Ducks with a .248 career average with 25 doubles, seven home runs, and a .346 on-base percentage. // Was drafted in the 34th round of the 2014 draft by the San Francisco Giants. career average with 25 doubles, seven home runs, and a .346 on-base percentag round of the 2014 draft by the San Francisco Giants, but elected to attend Oregon

ZACH WATSON

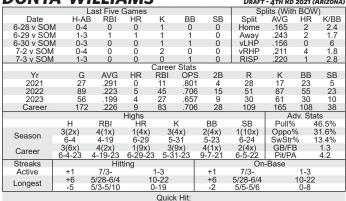
R/R | 6'0" | 160 LBS | 6/25/1997 DRAFT - 3RD RD 2019 (LSU)

		Last Five C	Games				Sp	lits (With	BOW	/)
Date	H-A	B RBI	HR	K	BB	SB	Split	AVG	HR	K/BB
6-25 @ AL	T 1-4	. 1	1	0	0	0	Home	.186	3	4
6-28 v SOM			0	0	0	0	Away	.238	5	5.2
6-30 v SOM	Л 0-4	0	0	2	0	0	VLHP	.120	1	5.6
7-1 v SON			0	3	0	0	VRHP	.250	7	4
7-3 v SON	1 0-3	0	0	1	1	1	RISP	.189	2	5.5
					r Stats					
Yr	G	AVG	HR	RBI	OPS		R	K	BB	SB
2019	36		5	17	.726		26	30	10	5
2021	105		21	66	.762		63	122	22	24
2022	95		8	32	.577		40	123	20	5 7
2023	47	.207	8	30	.669		22	50	12	
Career	283		42	145	.682	2 46	151	325	64	41
			Highs						lv. Sta	
	н	RBI	ЪНК		K	BB	SB	Pull%		55.8%
Season	2(8x)	5(1x)	2(1x)		(5x)	1(12x)	1(7x)	Oppo%		21.7%
Ocason	6-9	6-24	6-9		⁷ -1	7-3	7-3	SwStr%		15.7%
Career	3(9x)	6(1x)	2(3x)		21x)	2(2x)	3(1x)	GB/FB		0.9
	9-15-22	8-31-22	6-9-23	7-1	<u>1-23</u>	5-21-22	7-7-21	Pit/PA		3.5
Streaks		Hitt	ing					-Base		
Active	-1	7/3-		0-3		+2	7/1-		1-7	
Longest	+6	4/18-4/26		3, HR		+7	4/18-4/26		9-27	
20.19001	-4	5/13-5-17	()-11		-3	6/18-6/23		0-12	

Second-most strikeouts on the Baysox and the eighth-most across the Orioles' system in 2022. // Hit a season-high .290 in the month of September to close the season and hit .269 with a .333 OBP against left-handed pitching, versus a .186 average and .235 OBP vs right-handers. // Had a brief IL stint in late Maylearly June and a brief developmental list stint from 8/17-8/30. Went on an 0-for-21 skilf from 5/3 to 5/13, broke out of it on 5/13 when he began a stretch of five at bats where he hit for the cycle. Went 3-for-5 on 5/13 with the first three legs, including an RBI triple in the tenth inning of a Bowie loss, and hit a solo home run of his first at bat of the following game on 5/15. // Listed as the best defensive outling Vyels Stowers, Adley Rutschman, and Patrick Dorrian. Despite the high home run number, his .768 OPS was only good for 39th in the organization. // When combined with his 24 stolen bases, Watson was the only player in the system with a 20-20 season in 2021, the since DJ Stewart in 2017. // First selected by Boston in the 40th round of the 2018 draft but elected not the sign. // ABCA Coorgane Bowing SEC Altroberts. A Team Board Date SU, Altor AD and Date Coord College World Series All-Tournament Team, as he went 9-for-26 (.346) with LSU losing in the Finals to Florida. // Played infield before arriving at LSU and was heralded as the fastest player in the state of Louisiana in high school.

DONTA' WILLIAMS

L/L | 5'10" | 185 LBS | 6/30/1999 DRAFT - 4TH RD 2021 (ARIZONA)



Fifth-most steals across the Orioles' system in 2022. // Promoted to Bowie on September 16 from High-A Aberdeen. Homered to right-center field on the very first pitch he saw in Double-A and drew a season-high three walks in the same game. Also doubled the final game of the regular season. Spent his first 86 games with High-A Aberdeen, slashing. 222/349/342 with four home runs and 42 RBI. Also stole 23 bases in 28 attempts. // Appeared in 21 games with Single-A Delmarva in his draft year, slashing. 286/434/.364 // Three-year starter at the University of Arizona, named an ABCA First Team All-American in his final season after hitting. 342 in 62 games with eight home runs and 49 RBI, while also drawing 50 walks and striking out only 40 times. Two-time Pac-12 All-Defensive Team (2019, 2021).

SCELLANEOUS STATISTICS

SPLIT RECORDS

SINGLE-GAME HIGHS - TEAM

		Ovr	Home A	way					Bov	vie						0	ppone	ent					Tea	ams C	ombir	ned		
	<3R Scored		2-10 0					at l	PGS		Away			at	PGS				Awa	у		at	PGS			Aw	ay	
	3-9R Scored	27-18	13-14 1	4-4		Runs	12	(1x 5	-04 vERI)	15	(1x 6-24 v	ALT) 1	4 (1x 6	6-04 v	HBG	5)	8 (5x	6-25	vALT)	2	4 (2x 6	-04 vHI	3G)	18	(1x 6-	08 vE	ERI)
	>9R Scored	4-2	1-2	3-0		Hits	17	(1x 6-	-04 vHBG)	15	(1x 5-11 v	HBG	i) 1	16 (1x	5-18 \	/ALT)	11 (4)	6-20) vALT) 3	0 (1x 6	-04 vHI	3G)	24	(2x 6-	08 vE	ERI)
	<10 Hits	19-35	11-20 8	-15		Fewest Hits	3	(1x 6-	14 vRIC)	2	1x 5-14 vł	IBG)	0 (1x 5	5-19 v.	ALT)		1 (1x	6-21	vALT)		6 (2x 6	-16 vRI	C)	4 ((1x 6-2	21 vA	LT)
	≥10 Hits	14-7	5-6	9-1		Doubles	5 (2x 6-0	04 vHBG)	5	(2x 6-22 v	ALT)	5	5 (3x 6	-29 vS	SOM)	4 (1x	6-08	vERI)	9	9 (1x 6-	04 vHE	G)	8 ((1x 6-0)7 vE	RI)
SE	W/o a HR	5-20	4-11	1-9		Triples	2	(1x 6-	15 vRIC)	4	(1x 5-11 vł	HBG)) ·	1 (5x 5	-31 vł	HBG)	1 (2x	4-21	vALT)		2 (1x 6	-15 vRI	C)	4 (1x 5-1	1 vHE	BG)
EN	With a HR	28-22	12-15 1	6-7		Home Runs	3 (1x 6-2	29 vSOM)	4	(1x 6-08 v	ERI)	5	5 (2x 6	-29 vS	SOM)	4 (1x	6-07	vERI)	8	3 (1x 6-	29 vSC	M)	5 ((2x 6-0)9 vE	RI)
OFFENSE	<10 Strikeouts	14-26	9-15 5	5-11		GIDP	3	(1x 5-	-05 vERI)	2	(5x 6-06 v	ERI)		3 (1x 5	5-07 v	ERI)		3 (1x	5-13	vHBG)	3 (2x 5	-07 vEF	RI)	4 (1x 5-1	3 vHI	BG)
ō	≥10 Strikeouts	19-16	7-11 1	2-5		K, Batters	15	(1x 7-	02 vSOM)	15	(2x 6-11 v	(ERI)) 1	6 (3x 6	6-28 v	SON	1)	13 (3>	6-23	3 vALT) 2	9 (1x 6	-28 vS0	OM)	28	(1x 5-2	24 vA	AKR)
BOWIE	<5 Walks	17-34	10-19 7	-15	F	ewest K, Batters	3	(1x 5-	20 vALT)	3	(2x 5-25 v/	AKR)		3 (2x 6	6-14 v	RIC)		4 (1x	6-21	vALT)	1	10 (2x 6	6-14 vR	IC)	9 ((2x 6-2	21 vA	LT)
≧	≥5 Walks	16-8	6-7 1	0-1		BB, Batters	7 (6x 7-0	03 vSOM)	10	(1x 4-19 v	ALT) 1	10 (1x	6-13 v	/RIC)	9 (2x	6-23	vALT)	1	l6 (1x 6	6-13 vR	IC)	16	(1x 4-	19 vA	ALT)
8	W/o a SB	12-27	5-17 7	-10	F	ewest BB, Batters	0	(2x 6-	16 vRIC)	0	(1x 6-21 v	ALT)		0 (1x 6	6-15 v	RIC)		0 (1x	6-21	vALT)		1 (1x 6	-14 vRI	C)	2 ((1x 6-2	21 vA	LT)
	With a SB	21-15	11-9 1	0-6		HBP	1 (2	23x 7-	03 vSOM)	3	(1x 4-06 vł	HFD)) :	3 (1x 6	-03 vł	HBG)	2 (3x	6-10	vERI)	3	3 (2x 6-	28 vSC	M)	3 ((4x 6-2	25 vA	LT)
	W/o an E	15-14	8-8	7-6		Stolen Bases	5	(1x 6-	15 vRIC)	4	(1x 6-10 v	ERI)	4	4 (2x 6	-29 vS	SOM)	5 (2x	6-23	vALT)	5	5 (3x 7-	01 vSC	M)	7 ((1x 6-2	23 vA	LT)
	With an E	18-28	8-18 1	0-10		Caught Stealing	2	(4x 6-	17 vRIC)	1 (12x 6-25 v	ALT) 1	1 (4x 7-	-03 vS	SOM)	2 (1x	4-07	vHFD)) 1	2 (4x 6	-17 vRI	C)	2 (4	4x 5-0	9 vHI	BG)
	<3R Scored	18-3	9-1	9-2		Errors	5	(1x 4-	27 vRIC)	4	(1x 6-22 v	ALT)		3 (3x 6	6-18 v	RIC)		2 (7x	6-24	vALT)		5 (2x 4	-29 vRI	C)	6 ((1x 6-2	22 vA	LT)
	3-9R Scored	15-31	7-17 8	-14																								
	>9R Scored	0-8	0-8	0-0	Long	est Hit Streaks																						
OFFENSE	<10 Hits	28-24	16-12 1	2-12	G	PLAYER	DATES	6	STATS		RUNS B	v In	NING															
S	≥10 Hits	5-18	0-14	5-4	12	Heston Kjerstad	5/11-5/2	5 19	9-49/2 HR/7 R	BI	KONSE																	
E	W/o a HR	14-9	6-3	8-6	11	Cesar Prieto	4/7-4/2	0 20	0-45/1 HR/7 R	BI	Inning		1st	2nd	3r		4th	5t		6th	7th	8th			10th	11th		Total
ō	With a HR	19-33	10-23 9	-10	10	Cesar Prieto	5/2-5/1	2 20	0-40/2 HR/5 R	BI	Opp		43	30	4(42	50		65	40	31	2		4	3		361
5	<10 Strikeouts	12-25	4-13 8	-12	9	Coby Mayo	6/11-6/2	0 13	-31/4 HR/10 F	RBI	Bowie Diff	_	41 -2	34 4	-6		44	-1		53 -12	<u>33</u> -7	39 8	1		5	-2		334 -27
E	≥10 Strikeouts	21-17	12-13	9-4	7	Cesar Prieto	5/16-5/2	4 9	-19/1 HR/5 R	BI	DIII		-2	4	-0)	2	-1	1	-12	-1	0		>	1	-2		-27
5	<5 Walks	24-21	11-15 1	3-6																								
OPPONENT	≥5 Walks	9-21	5-11 4	-10																								
ö	W/o a SB	17-16	7-11 1	0-5	Lone	SEST SCORELESS S	TREAKS				STATIST	ics	ву Мо	ONTH														
	With a SB	16-26	9-15 7	'-11	IP	PLAYER	DA	TES	STATS			G	AVG	OPS	R	HR	К	BB	SB	Rec	Sv/O	EDA	WHIP	К	BB	HR	SB	BAA
	W/a an E	12-27	6-15 6	6-12				-			Overall	75	.250		340		676			33-42		4.29	1.37	728		94	85	.229
	With an E	21-15	10-11 1	1-4	14.0	Garrett Stallings	5/18	i-b/4	6H, 2BB, 18	SK	APR	19	.213	.637			162			6-13	4/7	3.43	1.25	171	73	20	18	.216
9	Outhit Opp	26-17	12-9 1	4-8	13.0	Chayce McDermo	ott 4/6-	4/18	4H, 7BB, 17	Ϋ́K	MAY	26	.255	.751	115	25	223	88	9	11-15	6/7	4.28	1.40	248	122	29	25	.229
OMBINED	Outhit by Opp	4-23	1-16	3-7	12.0	Tyler Burch	4/20	-6/9	8H, 8BB, 1 [,]	1K	JUN	27			144					15-12	7/9	4.79	1.41			39	38	.231
B	3R Games	2-4	1-2	1-2	11.0	Connor Gillispie			6H, 4BB, 12		JUL	3	.186	.615	14	3	35	14	6	1-2	0/0	5.28	1.48	33	10	6	4	.289
N	2R Games	5-9	1-9	4-0							AUG/22		.265	.790		32					9/14	4.16	1.27		105	32	22	.226
9	1D Comoo	14 12	10.2	10	90	Justin Armbruest	er 5/10	5/16	4H 1BB 6	K	SEP/22	10	.218	.692	76	18	171	72	5	6-10	3/6	4.48	1.27	155	45	21	12	.242

1R Games	14-12	10-3 4-9 9.0 Justin Armbrues	ter 5/10-5/16 4H, 1BB, 6	SEP/22 16 .218 .692 76	18 171 7	25	6-10 3/6 4.	48 1.27	155 45	21	12 .242
Comeback Wins	n Last	Two Innings	Shutouts		Single-	GAME	Higнs - Indivi	DUALS			
DATE OPP DOW	I FINA	HOW	DATE OPP W/L FINAL	PITCHERS (WP BOLD)		Sta	it F	Player	[Date	Орр
6/2 HBG 2-1/M	3 3-2	Kjerstad GT HR in 8th	4/6 HFD W/1 8-0	Armbruester, McDermott	Hits	4 (2	x) Ces	ar Prieto		6/8	ERI
		,	4/29 RIC W/2 1-0 (7)	Povich, Givens, Elliott	2B	2 (11	x) Col	oy Mayo		6/22	ALT
6/8 ERI 8-4/T	3 10-8	Rhodes GT HR in 9th, 2R in 10th	()		3B	1 (14	lx) Anthor	ny Servideo	(6/15	RIC
6/23 ALT 6-3/T	3 7-6	Down 5-0, 3R 8th, 1st Lead in 10th	5/14 HBG L/1 8-0	Rutledge, Pena	HR	2 (2	x) Zacl	n Watson		6/9	ERI
7/3 SOM 3-0/M	3 5-4	5 UER in 8th on E6. HBP. 1B. WP. PB	5/19 ALT W/3 4-0	McDermott, Hoffman, Lucas	BB	4 (1	x) Anthor	ny Servideo	:	5/18	ALT
			5/24 AKR W/4 9-0	Stallings, Van Loon	K	4 (5	x) Juc	l Fabian	(6/28	SOM
					SB	2 (3	x) Bil	ly Cook		7/2	SOM
			6/14 RIC L/2 2-0 (7)	Teng, Cruz	R	3 (8	x) Col	by Mayo	(6/24	ALT
			6/21 ALT L/3 1-0 (7)	Dombkowski, Cruz, Garcia	RBI	5 (2	x) Zacl	Watson	(6/24	ALT
BLOWN GAMES IN	LAST TI	vo Innings	WALK-OFF PLAYS		TB	9 (2	x) Jose	eph Rosa		6/8	ERI
DATE OPP LED	FINAL	HOW	DATE OPP W/L FINAL	Batter/Run Pitcher Play		Sta	it F	Player	[Date	Орр
						700		o Dovich		6/15	DIC

DAT	E OPP	LED	FINAL	HOW	DATE	OPP	W/L	FINAL	Batter/Run	Pitcher	Play	[
1/2		5 3/M8	6 5/10	2 UER in 8th. Walk-Off Loss in 10	1/8		1 /1	6-5/10	Palma/Goodman	Elliott	1B		IP
4/0		3-3/1010	0-5/10	2 OLK III OUI, Walk-OII LOSS III 10									BB
					4/23	ALT	L/2	5-4	Sanchez/Macias	Strowd	SF8		K
					5/13	HBG	L/3	3-2	Antuna/Cluff	Charles	E5		HR
					5/16	ALT	W/1	4-3	Rhodes/Prieto	Minaya	WP		Pitche
										,			Strikes
					6/2	HBG	VV/Z	3-Z	Romero/Cook	Sinclair	1B	Г	
					6/16	RIC	W/3	3-2	Mayo	Rivera	HR	ŀ	
					6/17	RIC	\ <i>\\\\</i> //	4-3	Rosa/Cook	Cruz	PH1B		Largest
					0/17	110	vv/4	0	1103a/000K	OIUZ	THID		Longes

	Stat	Player	Date	Орр
Hits	4 (2x)	Cesar Prieto	6/8	ERI
2B	2 (11x)	Coby Mayo	6/22	ALT
3B	1 (14x)	Anthony Servideo	6/15	RIC
HR	2 (2x)	Zach Watson	6/9	ERI
BB	4 (1x)	Anthony Servideo	5/18	ALT
K	4 (5x)	Jud Fabian	6/28	SOM
SB	2 (3x)	Billy Cook	7/2	SOM
R	3 (8x)	Coby Mayo	6/24	ALT
RBI	5 (2x)	Zach Watson	6/24	ALT
TB	9 (2x)	Joseph Rosa	6/8	ERI
	Stat	Player	Date	Орр
IP	Stat 7.0 (2x)	Player Cade Povich	Date 6/15	Opp RIC
IP BB				
	7.0 (2x)	Cade Povich	6/15	RIC
BB	7.0 (2x) 6 (2x)	Cade Povich Xavier Moore	6/15 6/23	RIC ALT
BB K	7.0 (2x) 6 (2x) 13 (1x)	Cade Povich Xavier Moore Cade Povich	6/15 6/23 6/15	RIC ALT RIC
BB K HR	7.0 (2x) 6 (2x) 13 (1x) 3 (4x)	Cade Povich Xavier Moore Cade Povich Peter Van Loon	6/15 6/23 6/15 6/29	RIC ALT RIC SOM
BB K HR Pitches	7.0 (2x) 6 (2x) 13 (1x) 3 (4x) 94 (1x) 64 (1x)	Cade Povich Xavier Moore Cade Povich Peter Van Loon Chayce McDermott Cade Povich	6/15 6/23 6/15 6/29 6/6	RIC ALT RIC SOM ERI
BB K HR Pitches Strikes	7.0 (2x) 6 (2x) 13 (1x) 3 (4x) 94 (1x) 64 (1x) Stat	Cade Povich Xavier Moore Cade Povich Peter Van Loon Chayce McDermott Cade Povich	6/15 6/23 6/15 6/29 6/6	RIC ALT RIC SOM ERI
BB K HR Pitches	7.0 (2x) 6 (2x) 13 (1x) 3 (4x) 94 (1x) 64 (1x) Stat rowd 9469	Cade Povich Xavier Moore Cade Povich Peter Van Loon Chayce McDermott Cade Povich	6/15 6/23 6/15 6/29 6/6	RIC ALT RIC SOM ERI

THE LAST TIME IT HAPPENED

Baysox Complete Game (9 innings)	Michael Baumann vs. RIC, 8/14/19	Opponent's Three Home Run Game	Tyler Hardman, SOM, 7/1/23
Opponent's Complete Game (9 innings)	Sean Brady (ALT), 8/23/19	Baysox Back-to-Back Home Runs	Anthony Servideo (Solo) and Ramon Rodiguez vs. SOM 6/29/23
Baysox CG Shutout	Michael Baumann vs. RIC, 8/14/19	Opponent's Back-to-Back Home Runs	TJ Rumfield (2R) and Josh Breaux, SOM 7/3/23
Opponent's CG Shutout	Chance Kirby (ERI), 5/27/22 (5 Innings)	Baysox Back-to-Back-to-Back Home Runs	Hudson Haskin (GS), Shayne Fontana, and Dylan Harris vs. AKR, 4/19/22
Both teams score 10+, Game	6/4/23 vs HBG (L, 14-10)	Baysox Walk-Off Home Run	Coby Mayo vs. RIC, 6/16/23
Baysox No-Hitter	Michael Baumann vs. Harrisburg, 7/16/19	Opponent's Walk-Off Home Run	Logan O'Hoppe @ REA, 5/15/22
Opponent's No-Hitter	Jimmy Journell (New Haven), 9/2/01 - G1	Baysox Leadoff Home Run	Joseph Rosa @ ERI, 6/8/23
Baysox No-Hitter, Combined	Chayce McDermott, Nolan Hoffman, Easton Lucas vs. ALT 5/19/23	Opponent's Leadoff Home Run	Liover Peguero, ALT, 6/21/23
Opponent's No-Hitter, Combined	L. Severino, S. Semple, R. Marinaccio @ SOM, 8/8/21	Baysox Pinch Hit Home Run	Malquin Canelo @ RIC, 7/30/21
Baysox CG One-Hitter	Connor Gillispie @ ALT, 6/20/23 G1	Opponent's Pinch Hit Home Run	Kevin Mahar (REA), 6/24/10
Opponent's CG One-Hitter	Mitch Keller (ALT), 9/7/17	Baysox Five-Hit Game	Cedric Mullins @ HBG, 9/7/19 (WDCS Game 4)
Baysox CG Two-Hitter	Terry Doyle @ AKR, 7/3/15	Opponent's Five-Hit Game	Joey Terdoslavich (BNG), 7/25/18
Opponent's CG Two-Hitter	Chance Kirby (ERI), 5/27/22 (5 Innings)	Baysox Triple Play	vs. HBG, 6/29/00 (7th)
Baysox Hit for the Cycle	Cedric Mullins @ HBG, 9/7/19 (WDCS Game 4)	Opponent's Triple Play	AKR, 7/3/09 (4th)
Opponent's Hit for the Cycle	Josh Satin (BNG), 6/24/11	Six-Game Sweep, Home	vs. REA, 5/11 - 5/16/21
Baysox Two Home Run Game	Zach Watson @ ERI, 6/9/23	Six-Game Sweep, Road	@ HBG 8/2 - 8/7/22
Opponent's Two Home Run Game	Tyler Hardman, SOM, 6/28/23	Opponent Six-Game Sweep, Home	None
Baysox Three Home Run Game	Hudson Haskin vs. RIC 4/10/22	Opponent Six-Game Sweep, Road	None

TEAM INFORMATION

					161 IN
Date 4/14 Add RHP	First Half Transactions Kyle Bradish (Major League Rehab Assignment)	# 74	Date 6/28	Second Half Transactions Add INF Greg Cullen from Triple-A Norfolk	
4/14 Add RHP 4/16 Add C Ra	ndy Elorentino from Single-A Delmanya	74	6/28	Remove OF Shayne Fontana (Triple-A Norfolk)	
4/16 Remove	ndy Florentino from Single-A Delmarva Connor Pavolony (Injured List)	75 76	6/29	Add C Ramon Rodriguez from Triple-A Norfolk	
4/18 Add INF	loelberth Romero from High-A Aberdeen	77	6/29	Remove C Randy Florentino (Single-A Delmarva)	
4/18 Remove	DF Shavne Fontana to Triple-A Norfolk	78	6/30	Remove RHP Houston Roth (Injured List)	
4/19 Remove	RHP Kyle Bradish (Rehab Returned to Baltimore Orioles)	79	6/30	Remove C Ramon Rodriguez (Baltimore Taxi Squad) Add C Michael Mantecon from Single-A Delmarva	
4/24 Remove	NF Gilbert Lara to Triple-A Norfolk	80	6/30	Add C Michael Mantecon from Single-A Delmarva	
4/24 Add INF	nthony Servideo from Single-A Delmarva	81	7/1	Add RHP Nick Richmond (Injured List)	
4/25 Remove	HP Antonio Velez (Development List)	82	7/1	Add C James McCann (ML Rehab Assignment)	
4/25 Add RHP 4/27 Add RHP	Wandisson Charles from the Development List Mychal_Givens (Major League Rehab Assignment)	83 84	7/3 7/3	Add C Ramon Rodriguez (Returned from Baltimore Taxi Squad) Remove C Ramon Rodriguez (Triple-A Norfolk)	
4/27 Add RHP	Dillon Tate (Major League Rehab Assignment)	04	115	Remove C Ramon Rounguez (mpie-A Nonoik)	
5/4 Add INF	Silbert Lara from Triple-A Norfolk				
5/4 Remove	DF John Rhodes (Injured List)				
5/9 Remove	DF John Rhodes (Injured List) NF Noelberth Romero to Single-A Delmarva				
5/9 Add INF	rison Placencia from High-A Aberdeen				
5/10 Add INF	loelberth Romero from Single-A Delmarva				
5/10 Remove	NF Gilbert Lara to Triple-A Norfolk				
5/10 Remove 5/11 Add C Ma	RHP Dillon Tate Rehab transferred to Triple-A Norfolk				
5/11 Add C Ma 5/11 Remove	rk Kolozsvary from Triple-A Norfolk C Ramon Rodriguez (Injured List)				
5/13 Remove	NF Erison Placencia (Triple-A Norfolk)				
5/13 Add OF J	ohn Rhodes from the Injured List				
5/16 Remove	RHP Mychal Givens (Rehab transferred to Triple-A Norfolk)				
5/16 Remove	NF Jacob Teter (High-A Aberdeen)				
5/16 Add INF	T Bowens from the Injured List				
5/18 Add C Tir	n Susnara (Signed MiLB FA Contract)				
5/18 Remove	C Mark Kolozsvary (Triple-A Norfolk) RHP Jensen Elliott (Injured List)				
5/19 Remove 5/19 Add LHP	Antonio Velez from the Development List				
5/20 Remove	F Zach Watson (Injured List)				
5/23 Add OF I	are Bellony from Triple-A Norfolk				
5/26 Remove	aac Bellony from Triple-A Norfolk NF Anthony Servideo (Temporary Inactive List)				
5/26 Add INF	Erinson Placencia from High-A Aberdeen				
5/30 Add RHP	Nick Richmond from High-A Aberdeen				
5/30 Add OF H	udson Haskin from Triple-A Norfolk				
5/30 Add INF /	nthony Servideo (Reinstated from Temporary Inactive)				
5/30 Remove	NF Erinson Placencia (Single-A Delmarva) F Isaac Bellony (Single-A Delmarva)				
5/30 Remove (HP Antonio Velez (High-A Aberdeen)				
5/30 Remove 6/2 Remove	RHP Nick Richmond (Injured List)				
6/6 Add C Ma	verick Handley from Triple-A Norfolk				
6/6 Add INF	oseph Rosa from Triple-A Norfolk				
6/6 Add OF 5	havne Fontana from Triple-A Norfolk				
6/6 Add RHP	Ofreidy Gomez from High-A Aberdeen				
6/6 Add OF 2	ach Watson from Injured List				
6/6 Add RHP	Jensen Elliott from İnjured List				
6/6 Remove 6/6 Remove	DF Heston Kjerstad (Ťriple-A Norfolk) .HP Easton Lucas (Triple-A Norfolk)				
6/6 Remove	THE Edition Lucas (Triple A Norfolk)				
6/6 Remove	DF Hudson Haskin (Triple-A Norfolk) RHP Nolan Hoffman (High-A Aberdeen)				
6/6 Remove	NF Noelberth Romero (Single-A Delmarva)				
6/10 Remove	RHP Connor Gillispie (High-A Aberdeen)				
6/10 Add RHP	RHP Connor Gillispie (High-A Aberdeen)				
6/13 Add C Ra	Control collisple front Ingli-A-Aberdeen Mawerick Handley (Triple-A Norfolk) Randy Florentino (Single-A Delmaraya) Mycarli (Givens (Major League Rehab Assignment) HYFA Mychal Givens (Rehab trasferred to Triple-A Norfolk)				
6/13 Remove	Maverick Handley (Triple-A Nortolk)				
6/13 Remove 6/14 Add RHP	J Kandy Florentino (Single-A Deimarva) Museh Ciuses (Major League Robeb Assignment)				
6/16 Remove	Wycdill Givens (Wajul Ledyue Reliab Assignment) RHP Mychal Givens (Rehab transferred to Triple-A Norfolk)				
6/17 Remove	RHP Jensen Elliott (Injured List)				
6/20 Add RHP	RHP Jensen Elliott (Injured List) Keagan Gillies from High-A Aberdeen (#24)				
6/20 Add RHP	Alex Pham from High-A Aberdeen (#45)				
6/20 Add RHP	Jean Pinto from High-A Aberdeen (#49)				
6/20 Add OF J	Jean Pinto from High-Aberdeen (#49) uf Fabian from High-Aberdeen (#12) ndy Florentino Single-A Delmarva				
6/20 Add C Ra	ndy Florentino Single-A Delmarva				
6/20 Remove	RHP Justin Armbruester (Triple-A Norfolk) RHP Wandisson Charles (Triple-A Norfolk)				
6/20 Remove	KHP wandisson Unaries (Triple-A Nortolk)				
6/20 Remvoe	NF Cesar Prieto (Triple-A Norfolk)				
6/20 Remove 6/20 Remove	R Romon Rodriguez (Triple-A Norfolk) DF Toby Welk (Reinstated from the Injured List and Released from Contract)				
6/24 Remove	RHP Garrett Stallings (Triple-A Norfolk)				
6/24 Add RHP	Ignacio Feliz from High-A Aberdeen				

PLAYER	AWARD	DATE	STATS	DATE	PERSONNEL	UMPIRE	REASON
Cade Povich	EL Pitcher OTW	4/24	5.0 IP / 1 H / 0 R / 2 BB / 10 K	4/21	Zach Watson	Willie Traynor	Arguing Called Strike Three
Heston Kjerstad Cade Povich	BAL MiLB Player OTM EL Pitcher OTW	April 5/8	.284/.392/.612 5.0 IP / 3 H / 0 R / 1 BB / 10 K	4/21	Kyle Moore	Willie Traynor	Arguing Watson Ejection
Carlos Tavera	EL Pitcher OTW	5/22	5.0 IP / 0 H / 0 R / 2 BB / 5 K	4/23	Kyle Moore	Willie Traynor	Arguing Out Call at First Base
Cade Povich Coby Mayo Coby Mayo	EL Pitcher OTW EL Player OTW EL Player OTW	6/12 6/12 6/19	7.0 IP / 1 H / 0 R / 0 BB / 13 K 10-24 / 3 HR / 8 RBI 12-26 / 3 HR / 5 RBI	5/7	Coby Mayo	Justin Juska	Arguing Balls and Strikes

EJECTIONS

COACHING STAFF

Manager -	Kyle	Moore
-----------	------	-------

2023 will be Kyle Moore's second season as the manager of the Baysox, and his 14th within the Orioles' organization. After leading Bowie to a division-best 41-28 through the back half of last season, Moore continues to display consistency at the helm of recent successful teams throughout the Orioles system. Moore led Class-A Delmarva to a minor leaguebest 90 wins as manager in 2019. The Shorebirds were named MiLB.com's Team of the Year and Moore won South Atlantic Manager of the Year honors. Moore's career managerial record sits at 254-216 (540) entering the 2023 season. Prior to his managerial career, Moore also spent three seasons as a player/coach in the Orioles system (2013 Frederick Keys, 2014 Bowie Baysox, 2015 Delmarva Shorebirds). He then took a position as the Shorebirds hitting coach in 2016, before joining the Keys in the same role in 2017. Moore played collegiately at Alabama, before signing with Baltimore as an undrafted free agent in 2010. He currently resides in Sarasota alongside his wife Whitney, and his two daughters, Madilyn and Cameron. Hitting Coach - Sherman Johnson

Sherman Johnson makes his coaching debut, as he joins the Baysox staff as the hitting coach in 2023. Johnson had a brief stint in the major leagues with the Los Angeles Angels back in 2018 and spent parts of nine minor league seasons across the Angels, Reds and Minnesota Twins organizations. Johnson's playing career most recently landed him in independent ball this past season with the Kane County Cougars. Johnson also played two seasons collegiately at Florida State. Pitching Coach - Forrest Herrmann

Forrest Hermann joins the Bowie Baysox coaching staff in his second season with the Orioles organization. He served as the pitching coach of the Aberdeen Iron-Birds during the 2022 season, helping Aberdeen clinch a first-half division title and make it all the way to game three of the South Atlantic League Championship Series. Hermann guided one of the best staffs in the SAL last season, which led the league in strikeouts. Prior to joining the Orioles organization, Hermann spent two seasons as a pitching coach within the Cincinnati Reds organization. Hermann also served as a pitching strategist in 2019 for the Seattle Mariners organization at their facility in Peoria. Hermann also worked with current Orioles' left-hander John Means at P3 Premier Pitching Performance center in Missouri. He pitched for three seasons at the University of Evansville prior to his coaching career. Fundamentals Coach - Tim DeJohn

Tim DeJohn returns to the Baysox in 2023 for a second season as Fundamentals coach. However, DeJohn also received a promotion this season and will also serve as the Minor League Infield Coordinator at all levels. DeJohn has been a part of the Orioles' staff since November 2019. Prior to joining the organization, DeJohn had an extensive background in the college ranks. He served as an assistant coach at the University of Martford the two seasons prior. DeJohn played at Western Connecticut State from 2003-2008.

Development Coach - Ryan Goll

Ryan Goll, much like pitching coach Forrest Herrmann, is making a jump from High-A in 2023. Goll serves as the Baysox development coach for his first season in Bowie, after filling the same role for Aberdeen last season. Goll has also been promoted to Offseason Camp Coordinator entering 2023. Goll first served as a Player Development Intern for the Orioles organization in 2020, before joining the minor league staff full-time in 2021. Goll attended the University of Minnesota, where he began as a bullen catcher and Head Student Manager from 2015-2018, before moving on to be a Student Undergraduate Assistant Coach in September of 2018.

GAME-BY-GAME

Date	Time	Орр	Final	WP	LP	SV	Rec	TOG	Att S	tk .5	00 PI	c GB	Note	Date	Time	Орр	Final	WP	LP	SV	Rec TOG Att Stk .500 Plc GB Note
4/6	7:10	@HFD	W/8-0	Armbruester	Williams	McDermott	1-0	2:37	5625 +	1 +	1 T1	1 +0.5	;	6/28	6:35	SOM	L/3-2	Barclay	Povich	Mauricio	31-39 2:57 2016 -2 -8 T4 1.0
4/7	7:10	@HFD	W/5-3	Lucas	Quezada	Hoffman	2-0		4413 +					6/29	6:35	SOM	L/11-3	Fitts	Van Loon		31-40 2:58 2683 -3 -9 T5 2.0
4/8	1:10	@HFD	L/6-5	Kitchen	Elliott		2-1		5706 -				10^	6/30	7:05	SOM	W/7-6	McDermott	Sauer	Gomez	32-40 2:46 1498 +1 -8 T4 2.0
4/11	6:35	AKR	L/7-4	Daniels	Velez	Smith	2-2		3504 -					7/1	6:35	SOM	L/9-5	Watson	Feliz		32-41 2:51 3314 -1 -9 T4 2.0
4/12 4/13	6:35 6:35	AKR AKR	W/2-1 L/3-2	McDermott Williams	Leftwich Armbruester	Hoffman Sharpe	3-2 3-3		1144 + 1322 -					7/2	6:35	SOM	L/6-4	Castano	Burch		32-42 3:01 3643 -2 -10 T5 3.0 11
	7:05	AKR	L/7-5	Hanner	Bradish	Smith	3-4		3885 -					7/3	6:05	SOM	W/5-4	Strowd	Santos		33-42 2:45 5470 +1 -9 T4 3.0
4/15	6:35	AKR	W/6-2	Povich	Stanley		4-4		4271 +					7/4	6:35	@RIC					
4/16	1:05	AKR	L/4-2	Hanner	Hoffman	Smith	4-5	2:27	3198 -	1 -	1 5	1.0	10	7/5	6:35 6:35	@RIC @RIC					
4/18	6:00	@ALT	L/6-1	Nicolas	McDermott		4-6	2:06	2474 -	2 -	2 T	5 2.0		7/7	6:35	@RIC					
4/19	11:00a	@ALT	W/9-3	Gillispie	Meis		5-6	2:35	2637 +	1 -	1 T3	3 2.0		7/8	6:05	@RIC					
4/20	6:00	@ALT	L/2-1	MacGregor	Loeprich	Toribio	5-7		3183 -						1:35	@RIC					
4/21	6:00	@ALT	L/8-1	Junker	Povich		5-8	2:25	4091 -	2 -	36	3.5	PPD	7/14	7:05	AKR					
4/22 4/23	4:00	@ALT @ALT	L/5-4	Thomas	Strowd		5-9	2.21	3432 -:		4 6	35		7/15	6:35	AKR					
	11:05a	RIC	L/4-2	Sanchez	Burch	Burgos	5-10		3573 -					7/16	1:05	AKR					
4/26	6:35	RIC	L/9-3	Frisbee	Gillispie		5-11		1309 -					7/18	6:35	HBG					
4/27	6:35	RIC	L/7-2	Rodriguez	Tate		5-12	2:28	1574 -	- 6	76	6.5		7/19	6:35	HBG					
4/28	7:05	RIC											PPD	7/20	6:35	HBG					
4/29	5:35	RIC	W/1-0	Povich	Teng	Elliott	6-12	1:33	0 +	1 -	66	5.5	7		7:05	HBG					
4/29	5:40	RIC	L/6-4	Sanchez	Stallings	Miller	6-13	2:08	9172 -	1 -	76	6.5			6:35	HBG					
4/30	1:05	RIC	1.10.0	Hereiter	M-D		0.11	0.01	5040	_	0 0		PPD			HBG					
5/2 5/3	11:05a 6:35	ERI ERI	L/6-2 L/12-7	Hurter Lescher	McDermott Tavera				5840 -: 1177 -:			7.5 7.5			7:05	@SOM @SOM					
5/3 5/4	6:35		W/12-4	Gillispie	Higginbotham				1306 +			6.5				@SOM					
5/5	7:05	ERI	L/7-4	Gipson-Long	Povich	De Jesus			5089 -						7:05	@SOM					
5/6	6:35	ERI	L/10-4	Flores	Stallings				9469 -					7/29		@SOM					
5/7	1:05	ERI	W/7-6	McDermott	Hurter	Charles	8-17	2:11	2884 +	1 -	96	7.5				@SOM					
5/9	6:30	@HBG	L/5-1	Rutledge	Roth	Willingham	8-18	2:34	1875 -	1 -1	0 6	7.5		8/1	6:35	POR					
5/10	6:05	@HBG	L/3-2	Parker	Givens	Ribalta			3858 -					8/2	12:05	POR					
		@HBG		Povich	Troop	Gillispie			6291 +					8/3	6:35	POR					
5/12 5/13	7:00 6:00	@HBG @HBG	L/3-2 L/3-2	Schaller Cate	Van Loon Charles	Willingham			6846 - 4965 -				104	8/4	7:05	POR					
	1:00	@HBG		Rutledge	Tavera	Pena			3256 -				10	8/5	6:35	POR					
5/16	6:35	ALT	W/4-3	Charles	Minaya	1 ond			1390 +				1	8/6	1:05	POR					
5/17	6:35	ALT	L/11-2	Sullivan	Povich		10-23	2:31	1254 -	1 -1	3 6	8.0		8/8	6:35	@RIC					
5/18	6:35	ALT	L/13-11	Shortridge	Van Loon	Garcia	10-24	3:01	1802 -	2 -'	4 6	8.0		8/9	6:35	@RIC					
5/19	7:05	ALT	W/4-0	McDermott	Nicolas		11-24	2:27	7883 +	1 -1	3 6	8.0			6:35 6:35	@RIC @RIC					
5/20	6:35	ALT	L/6-4	Meis	Roth				8094 -				6	8/12		@RIC					
5/21	1:05	ALT	W/5-2	Armbruester	Jones	Charles			3137 +					8/13		@RIC					
5/23	11:05a	@AKR @AKR	W/7-2	Povich Stallings	Leftwich Nikhazy	Gillispie Van Loon			7997 + 2065 +					8/15		ALT					
5/25		@AKR		Stanley	McDermott	Labaut			2202 -					8/16	6:35	ALT					
5/26		@AKR		Tavera	Arias	Roth			4137 +					8/17	6:35	ALT					
5/27	7:05	@AKR	W/3-1	Armbruester	Burns		16-26	2:31	5433 +	2 -	0 6	7.0		8/18	7:05	ALT					
5/28	6:35	@AKR	L/5-4	Leftwich	Povich	Smith	16-27	2:32	4588 -	1 -1	1 6	7.0		8/19	6:35	ALT					
5/30	6:35	HBG	W/3-2	Stallings	Cuevas				1462 +						1:05	ALT					
5/31	6:35	HBG	L/3-1	Hernandez	McDermott	Peguero			1657 -					8/22		@ERI					
6/1	6:35	HBG	L/6-5	Rutledge	Tavera	Peguero			2446 -				101	8/23		@ERI					
6/2 6/3	7:05 6:35	HBG HBG	W/3-2 L/13-4	Strowd Troop	Sinclair Povich	Javier			3184 + 7143 -				10!	1	6:05	@ERI					
6/4	1:05		L/13-4	Alston	Van Loon	Gavier			4288 -					8/25 8/26		@ERI @ERI					
6/6	6:05	@ERI	W/9-4	McDermott	Hurter				1532 +						1:35	@ERI					
6/7	6:05	@ERI	W/8-7	Roth	Montero	Gomez	20-31	3:01	2114 +	2 -	1 6	8.0			6:35	@AKR					
6/8	6:05	@ERI	W/10-8	Charles	Chentouf		21-31	3:09	3157 +	3 -	0 6	7.0	10		6:35	@AKR					
6/9	6:35	@ERI	W/7-5	Strowd	Gipson-Long	Gomez			2450 +					8/31		@AKR					
6/10		@ERI	W/6-2	Stallings	Flores				3754 +					9/1	7:05	@AKR					
6/11 6/13		@ERI RIC	L/5-2 W/7-5	Petit	McDermott Zwack	Magno			2012 -					9/2	7:05	@AKR					
6/13 6/14	6:35 5:35	RIC	vv/7-5 L/5-1	Roth Jensen	Zwack Givens	Charles			1479 +				7	9/3	6:05	@AKR					
6/14	5:40	RIC	L/2-0	Teng	Armbruester	Cruz			1504 -						6:35	NH					
	6:35	RIC	W/6-2	Povich	Murphy				1963 +					9/6	6:35	NH					
6/16		RIC	W/3-2	Van Loon	Rivera				3306 +				!	9/7	6:35	NH					
6/17	6:35	RIC	W/4-3	Strowd	Cruz		27-34	3:09	6371 +	3 -	75	5.5	10!		7:05	NH					
6/18	1:05	RIC	L/10-6	Zwack	Tavera		27-35	3:04	5214 -	1 -	86	6.5		9/9		NH					
6/20		@ALT		Loeprich	Shortridge	Gomez			4308 +						1:05	NH					
6/21		@ALT		Meis	Povich	Samaniego									6:30 6:30	@HBG @HBG					
6/21		@ALT	L/1-0	Cruz	Gillispie	Garcia			4113 -				7	1		@HBG @HBG					
6/22 6/23		@ALT @ALT		Van Loon Loeprich	Sullivan Thomas	Strowd			5040 + 4171 +				10	9/14		@HBG					
6/24		@ALT		Tavera	Case	Roth			4349 +				10			@HBG					
6/25		@ALT		Junker	Pinto				6260 -							@HBG					
					D - Postpone												^ _ \A/	alk-Off Loss			
a: = 111	miyə	i iayeu (- i osiponei		anoele	ing I	Jaill		Suihi	CiGu	டன்ற	1 : -	• •ain=	UN VVIII	1 - 1/2	ant-On LUSS			