OMAHA STORM CHASERS GAME NOTE

vs. GWINNETT STRIPERS

LHP Daniel Lynch IV (1-0, 4.50 ERA) vs. LHP Dylan Dodd (2-0, 1.54 ERA)

Thursday, April 11, 2024 | Game #12 | Home Game #6

6:35 p.m. CT First Pitch | Werner Park | Papillion, Nebraska Radio: News Talk 1290 KOIL | TV: Bally Live, MiLB.TV

RHP William Flemming vs. RHP Bryce Elder

RHP Jonathan Bowlan (1-1, 2.70 ERA) vs. TBD

Triple-A Affiliate of the Kansas City Royals | 12356 Ballpark Way, Papillion, Nebraska 68046 | (402) 738-5100 | omahastormchasers.com | @OMAStormChasers

UPCOMING SCHEDULE & PROBABLE PITCHERS

UPCOMING GAMES OPPONENT TIME (CT) Friday, April 12 **GWINNETT** 6:35 p.m. CT Saturday, April 13 **GWINNETT** 2:05 p.m. CT Sunday, April 14 **GWINNETT** 2:05 p.m. CT Monday, April 15 OFF THE MATCHUP (UNDERLINE = MiLB LEADER) (BOLD = TRIPLE-A LEADER) (ITALICS = TRIPLE-A WORST) .249 (9тн) **AVG** > .251 (8TH) 3.79 (6тн) ERA > 3.40 (3RD)52 (10_{TH}) 57 (T8TH) 1.39 (9тн) WHIP> 1.30 (3RD) R > 91 (7_{TH}) H > 93 (5_{TH}) .237 (9тн) **AVG** > .232 (7TH) 10 (^т9тн) 95.0 (9тн) IP > 98.0 (T3RD) HR > 11 (T6TH) 39 (18тн) **BB** > 40 (^T16TH) 83 (11тн) **< Н** 85 (^т12тн) K > 85 (5_{TH}) 40 (2ND) 42 (4_{TH}) 130 (20тн) < R 18 (3RD) SB > 20 (2_{ND}) 12 (15тн) **HR** > 10 ([™]9™) .328 (14тн) **OBP** > .329 (13TH)49 (13_{TH}) BB 42 (T7TH) 102 (9тн) K > 115 (3_{RD}) .413 (6тн) < SLG .404 (10тн) .741 (9TH) < OPS .733 (11_{TH}) 1 (T4TH) SHO > 2 (T1sT)4-9 (.308) All-Time vs. Gwinnett. in Omaha (Since 2005)3-5 (.375) in Gwinnett (Since 2005)......1-4 (.200) 2024 vs. Gwinnett 2-0 (1.000) in Omaha2-0 (1.000) in Gwnnett DATE H/R SCORE WIN LOSS SAVE 4/9 OMA W. 10-3 J. Bowlan H. Ynoa 4/10 OMA A. Hoffmann A. Smith-Shawver 4/11 OMA 4/12 OMA 4/13 OMA

RAISING ROYALTY

4/14 OMA

5 Omaha players appear on a Top-30 Royals prospects ranking

PLAYER (Position)	™ Pîpelîne	100 Baseball America
Tyler Gentry (OF)	Royals No. 10	Royals No. 13
Anthony Veneziano (LHP)	Royals No. 14	Royals No. 5
John McMillon (RHP)	Royals No. 18	Royals No. 17
Will Klein (RHP)	Royals No. 19	Royals No. 18
Jonathan Bowlan (RHP)	-	Royals No. 19

SCOUTING GWINNETT

4 Gwinnett players appear on a Top-30 Braves prospects ranking Paraball America

	PLAYER (POSITION)	MLB Pipeline	Basenan America
	AJ Smith-Shawver (RHP)	ATLNo.1/MLBNo.65	ATLNo.1/MLBNo.44
	Darius Vines (RHP)	Braves No. 14	Braves No. 13
	Dylan Dodd (LHP)	Braves No. 15	Braves No. 12
	Ray Kerr (LHP)	-	Braves No .15
	Ray Kerr (LHP)	-	Braves No .15

Ø	ОМАН	A'S FASTE	ST FASTB	ALLS
#	PLAYER	PITCH TYPE	AVG. VELO	MAX VELO
1.	Will Klein	4-Seam FB	97.6мрн	99.9мРН
2.	Steven Cruz	4-Seam FB	96.6мрн	99.6мРН
3.	Steven Cruz	Sinker	96.1мрн	97.9мРН
4.	Dan Altavilla	4-Seam FB	95.6мРН	97.2мРН
5.	John McMillon	4-Seam FB	94.9мрн	97.2мРН
6.	Andrew Hoffmann	4-Seam FB	94.4мрн	96.7мРН
7.	Jonathan Bowlan	Sinker	94.0мрн	97.6мРН
8.	Jonathan Bowlan	4-Seam FB	93.9мРН	95.5мРН

Ø **YESTERDAY'S GAME**

PROBABLE PITCHERS

TBD vs. RHP Darius Vines

		1	2	3	4	5	6	7	8	9	R	Н	Е	LO
100	Gwinnett	1	0	0	0	0	0	0	1	0	2	9	1	7
S.	Omaha	0	1	2	0	1	1	1	1	Х	7	10	0	10
	MINIA Amelyany Haffman	mm /1	1) []	OCC	- A L	C : 41	. Cha		· (O 1	\ LC	MIC.	Name		

MIN: Andrew Hoffmann (1-1) LOSS: AJ Smith-Shawver (0-1) SAVE: None

PAPILLION, NEB. — The Omaha Storm Chasers won their fourth consecutive game in game two of this week's series against the Gwinnett Stripers, 7-2 at Werner Park.

The Stripers jumped out the gate in the first inning on a Leury Garcia sacrifice fly, a 1-0 Gwinnett lead just a few batters into the game.

Omaha did not trail for long as Cam Devanney hammered his second home run of the season to left field in the bottom of the 2nd inning tie the score up 1-1.

The Chasers quickly took the lead for good in the 3rd inning, as rehabbing DH Michael Massey ripped his second double of the series to center field and brought John Rave home to give Omaha a 2-1 lead ... two batters later, CJ Alexander walked to load the bases, then Mike Brosseau was hit by a pitch to bring Tolbert home from third base and extended the lead 3-1.

Omaha scored single runs in the final four innings, to progressively pull away from the Stripers ... after Nick Pratto singled in the 5th inning, Alexander hit his teambest fifth double of the season to score Pratto from second base and grow the lead to 4-1 ... in the 6th inning, Devanney and Nate Eaton connected on back-to-back doubles, extending the lead to 5-1.

Catcher Brian O'Keefe kept the scoring going in the 7th inning, when he led off the frame with his first homer of the year and pushed to the lead 6-1 ... that long ball gave all nine Omaha starters at least one base hit for the second straight game.

The Stripers briefly cut into the Chasers lead as Garcia nailed his first homer of the year to right field in the top of the 8th inning and cut the score down 6-2 ... the Chasers loaded the bases with three straight walks in the bottom of the 8th inning and O'Keefe grounded into a force out that brought Rave home and added some insurance for a 7-2 score that held to be final.

With his best start of the season, Omaha starter Andrew Hoffman struck out five in 5.0 innings and allowed just the first inning run as he earned his fir

NOTES AND NUGGETS

ALEXANDER THE GREAT

Infielder **CJ Alexander** has been Omaha's top hitter through the first 10 games of the season, leading the team in nearly every offensive category.

Alexander leads the Storm Chasers in hits (14), doubles (5), home runs (3), runs batted in (10), extra-base hits (8), total bases (28) and is tied first in runs scored (7) ... among qualified Chasers hitters, he also leads the team in batting average (.333), slugging percentage (.667) and OPS (1.016). The left-handed hitter is tied 4th in the International League in extra-base hits, tied 7th in total bases and hits, and tied 8th in RBI.

CJ also tied for the team lead with 5 multi-hit games this season, with hits in 7 of 10 games he's played this year.

DAZZLING DEFENSE

While still early in the season, the Omaha Storm Chasers have established themselves at one of the best defensive teams in Minor League Baseball, with just 2 errors made in 390 total chances (league-best .995 fielding percentage).

The Chasers haven't made a throwing error, just a caught stealing error (interference) on March 30 vs. lowa and a fielding error yesterday.

Omaha did not made an error in 7 games, between March 31 and April 7 ... since 2011, the Storm Chasers have just 6 stretches of 7+ games without making an error.

Every other Triple-A team has made at least 4 errors and Omaha is the only Trople-A team with a fielding percentage above .990.

RELABLE RELIEVERS

The Storm Chasers bullpen is still of the best in the International League as Omaha's relievers have combined for a 3.65 ERA through the team's first 11 games.

A 3.65 ERA (20 ER in 49.1 IP) ranks 8th among the 30 Triple-A teams, while a .180 opponents' batting average (31-for-172) ranks 2nd at the Triple-A level.

The Storm Chasers bullpen has combined to hold opposing hitters to a .188 average (28-for-149), which is the second-best mark among Triple-A teams, trailing only Nashville (.145 average).

Three relievers have yet to allow a run this year: Walter Pennington (7.0 IP), Sam Long (6.2 IP) and Will Klein (5.0 IP) ... Pennington and Long have the most scoreless innings of any International League reliever, the 3rd and 4th-most scoreless innings pitched without allowing a run of any arm in the league, respectively.

THAT'S WHAT SPEED DO

While the team got off to a slow start on the basepaths, Omaha's stolen base has picked up as the year has gone on, with 18 steals in 21 tries.

7 18 steals ranks 3rd in the International League and 4th among all Triple-A teams.

7 The Storm Chasers have 2+ steals in 4 straight games and 5 of the last 6 games ... the Chasers are 11 for their last 11 in steals.

AT A GLANCE

W4

. W4

2-1

.0-0

..0-0

..0-0

STREAKS Current Streak

Longest Win Streak

Longest Loss Streak..

RECENT

Last 5 Games	4-1
Last 10 Games	6-4
Last 20 Games	7-4

SPLIT SEASON

1st Half	7-4
2nd Half	.0-0

HOME/AWAY

Home Games	
Away Games	3-3

TIME OF DAY

Night Games (5 p.m. or later)	
Day Games (Before 5 p.m.)	5-1

MONTH

March

ı	April 5-3
	May0-0
ı	June0-0
ı	July0-0
ı	August0-0
ı	September0-0
ı	

OPPONENT

VS. Columbus3-3	5
vs. Gwinnett 2-0)
vs. Indianapolis0-0	
vs. lowa2-1	ı
vs. Jacksonville0-0)
vs. Louisville0-0)
vs. Memphis0-0)
vs. Nashville0-0)

vs. Rochester...

vs. St. Paul.

vs. Toledo.

DAY OF THE WEEK

on Monday	0-0
on Tuesday	1-0
on Wednesday	
on Thursday	
on Friday	
on Saturday	
on Sunday	
,	

THIS WEEK'S SERIES

ı	Record2-0
	Batting Average(.333)
ı	Runs/Per Game17/8.5
ı	Home Runs4
ı	ERA2.50 (5 ER / 18.0 IP)
ı	Strikeouts (K/9) 20 (10.0)
ı	Saves/Opportunities0/0





TODAY'S STARTING PITCHER

									Danie	Llvncl	h IV - Pi	itchina	- Stat S	nlite - 1	2024	- Regul	ar Seas	on									
Split	Team	v	v	L	ERA	G	GS	CG	SHO	SV	IP .	Н	R	ER	HR	HB	BB	IBB	so	WHIP	AVG	AB	WP	вк	GIDP	TBF	NP-S
Home Games	OMA	C	-	0	7.20	1	1	0	0	0	5.0	9	4	4	1	0	1	0	3	2.00	.409	22	0	0	1	23	84 - 57
Away Games	OMA	1		0	1.80	1	1	0	0	0	5.0	6	1	1	1	0	2	0	2	1.60	.300	20	0	0	1	22	90 - 57
Day Games	OMA	1		0	1.80	1	1	0	0	0	5.0	6	1	1	1	0	2	0	2	1.60	.300	20	0	0	1	22	90 - 57
Night Games	OMA	C		0	7.20	1	1	0	0	0	5.0	9	4	4	1	0	1	0	3	2.00	.409	22	0	0	1	23	84 - 57
On Grass	OMA	1		0	4.50	2	2	0	0	0	10.0	15	5	5	2	0	3	0	5	1.80	.357	42	0	0	2	45	174 - 114
		_		0		1	1	0	0	0			4	4	1	0	1		3					0	1		
March	OMA	0			7.20					-	5.0	9	1	1	-	0	2	0		2.00	.409	22	0		1	23	84 - 57
April	OMA	1		0	1.80	1	1	0	0	0	5.0	6		4	1		1	0	2	1.60	.300	20	0	0	1	22	90 - 57
On Fridays	OMA	0		0	7.20	1		0	0	0	5.0	9	4		1	0		0	3	2.00	.409	22	0	0		23	84 - 57
On Saturdays	OMA	1		0	1.80	1	1		0	0	5.0	6	1	1	1	0	2	0	2	1.60	.300	20	0	0	1	22	90 - 57
In games following a loss	OMA	1		0	1.80	1	1	0	0	0	5.0	6	1	1	1	0	2	0	2	1.60	.300	20	0	0	1	22	90 - 57
Starter	OMA	1		0	4.50	2	2	0	0	0	10.0	15	5	5	2	0	3	0	5	1.80	.357	42	0	0	2	45	174 - 114
First Half	OMA	1		0	4.50	2	2	0	0	0	10.0	15	5	5	2	0	3	0	5	1.80	.357	42	0	0	2	45	174 - 114
									aniel Lyr				tting - St					Season									
Split	Team		AVC		G	AB	R			2B	3B	HR	RBI	BE		IBB	so	SB	CS			SLG	OPS	HBP	SAC	SF	
vs Left	OMA		.438	3	2	16			7	3	1	0	2	0		0	1			.43		.750	1.188	0	0	0	0
vs Right	OMA		.308	3	2	26			8	1	0	2	3	3		0	4			.37	79	.577	.956	0	0	0	2
Team is ahead	OMA		.300)	1	20			6	2	0	1	1	2		0	2			.36	64	.550	.914	0	0	0	1
Team is behind	OMA		.583	3	1	12			7	2	1	0	3	0		0	1			.58	33	.917	1.500	0	0	0	1
Score is tied	OMA		.200)	1	10			2	0	0	1	1	1		0	2			.27	73	.500	.773	0	0	0	0
Batting First	OMA		.200		2	5			1	0	1	0	1	1		0	2			.33		.600	.933	0	0	0	0
Batting Second	OMA		.800		2	5			4	1	0	1	2	1		0	1			.83		1.600	2.433	0	0	0	0
Batting Third	OMA		.667		2	6			4	2	0	0	0	0		0	0			.66		1.000	1.667	0	0	0	0
Batting Fourth	OMA		.600		2	5			3	1	0	0	1	1		0	0			.66		.800	1.467	0	0	0	1
	OMA		.200		2	5			1	0	0	0	0	0		0	0			.20		.200	.400	0	0	0	0
Batting Fifth					2	4			0	0		0	0			0	2							0			0
Batting Sixth	OMA		.000			4			-	-	0		-	0		-				.00		.000	.000	-	0	0	-
Batting Seventh	OMA		.000		2				0	0	0	0	0	0		0	0			.00		.000	.000	0	0	0	1
Batting Eighth	OMA		.500		2	4			2	0	0	1	1	0		0	0			.50		1.250	1.750	0	0	0	0
Batting Ninth	OMA		.000)	2	4			0	0	0	0	0	0		0	0			.00	00	.000	.000	0	0	0	0
Leading Off	OMA		.222	2	2	9			2	1	0	0	0	1		0	3			.30	00	.333	.633	0	0	0	0
First Inning	OMA		.250)	2	8	0		2	0	0	0	0	2		0	2	0	0	.40	00	.250	.650	0	0	0	0
Second Inning	OMA		.143	3	2	7	1		1	0	0	1	1	0		0	1	0	0	.14	13	.571	.714	0	0	0	0
Third Inning	OMA		.333	3	2	9	1		3	1	0	1	1	1		0	0	0	0	.40		.778	1.178	0	0	0	0
Fourth Inning	OMA		.286		2	7	0		2	1	0	0	0	0		0	1	0	0	.28		.429	.715	0	0	0	1
Fifth Inning	OMA		.636		2	11	3		7	2	1	0	3	0		0	1	0	0	.63		1.000	1.636	0	0	0	1
Bases Empty	OMA		.286		2	21			6	2	0	2	2	2		0	3			.34		.667	1.015	0	0	0	0
Runner at 1st	OMA		.556		2	9			5	2	1	0	1	0		0	1			.55		1.000	1.556	0	0	0	0
Runner at 2nd	OMA	-	1.00		2	2			2	0	0	0	0	0		0	0			1.0		1.000	2.000	0	0	0	0
										-																	
Runner at 3rd	OMA		1.00		1	2			2	0	0	0	2	0		0	0			1.0		1.000	2.000	0	0	0	0
Runners at 1st & 2nd	OMA		.000		1	1			0	0	0	0	0	0		0	0			.00		.000	.000	0	0	0	0
Runners at 1st & 3rd	OMA		.000		2	5			0	0	0	0	0	0		0	1			.00		.000	.000	0	0	0	2
Runners at 2nd & 3rd	OMA		.000		1	0			0	0	0	0	0	1		0	0			1.0		.000	1.000	0	0	0	0
Bases Loaded	OMA		.000		1	2			0	0	0	0	0	0		0	0			.00		.000	.000	0	0	0	0
Runners On	OMA		.429		2	21			9	2	1	0	3	1		0	2			.45		.619	1.074	0	0	0	2
Scoring Position	OMA		.333	3	2	12			4	0	0	0	2	1		0	1			.38	35	.333	.718	0	0	0	2
No Outs	OMA		.231	1	2	13			3	1	0	0	0	1		0	5			.28	36	.308	.594	0	0	0	0
One Out	OMA		.471	1	2	17			8	3	1	0	2	2		0	0			.52	26	.765	1.291	0	0	0	2
Two Outs	OMA		.333	3	2	12			4	0	0	2	3	0		0	0			.33		.833	1.166	0	0	0	0
Ahead in Count	OMA		.286		2	14			4	2	0	0	0	0		0	3			.28		.429	.715	0	0	0	0
Behind in Count	OMA		.364		2	11			4	1	0	0	1	3		0	1			.50		.455	.955	0	0	0	1
0-0 Count	OMA		.444		2	9			4	0	1	2	3	0		0	0			.44		1.333	1.777	0	0	0	1
0-1 Count	OMA		.600		2	5			3	2	0	0	0	0		0	0			.60		1.000	1.600	0	0	0	0
					2	2			•			0				•										0	
0-2 Count	OMA		.000						0	0	0		0	0		0	1			.00		.000	.000	0	0		0
1-0 Count	OMA		1.00		2	1			1	0	0	0	0	0		0	0			1.0		1.000	2.000	0	0	0	0
1-1 Count	OMA		.000		2	3			0	0	0	0	0	0		0	0			.00		.000	.000	0	0	0	0
1-2 Count	OMA		.143		2	7			1	0	0	0	0	0		0	2			.14		.143	.286	0	0	0	0
2-0 Count	OMA		.000		1	1			0	0	0	0	0	0		0	0			.00		.000	.000	0	0	0	0
2-1 Count	OMA		.000)	2	2			0	0	0	0	0	0		0	0			.00	00	.000	.000	0	0	0	1
2-2 Count	OMA		.600)	2	5			3	1	0	0	1	0		0	1			.60	00	.800	1.400	0	0	0	0
3-0 Count	OMA		.000)	1	0			0	0	0	0	0	0		0	0			.00	00	.000	.000	0	0	0	0
3-1 Count	OMA		.000		2	0			0	0	0	0	0	1		0	0			1.0		.000	1.000	0	0	0	0
3-2 Count	OMA		.429		2	7			3	1	0	0	1	2		0	1			.55		.571	1.127	0	0	0	0
Pitcher	OMA		.357		2	42			15	4	1	2	5	3		0	5			.40		.643	1.043	0	0	0	2
ritoriei	UNA		.351	,		42			ıΰ	4	1		5	3		U	Э			.40	JU	.043	1.043	U	U	U	









#41 DANIEL LYNCH IV

THROWS LEFT / HEIGHT 6'6" / WEIGHT 200 **BATS LEFT**

FULL NAME: Daniel Aloysius Lynch IV

BORN: November 17, 1996 in Richmond, Virginia (Age 27)

DRAFTED: Round 1 - 2018 (34th Overall, Kansas City Royals)

COLLEGE: University of Virginia (Charlottesville, Virginia)

HIGH SCHOOL: Douglas S. Freeman High School (Henrico, Virginia)

MLB DEBUT: May 3, 2021 (Kansas City) 3.0 IP, 4 H, 3 ER, 3 K vs. Cleveland

SEASON WITH STORM CHASERS: 4th Season

MLB SERVICE TIME (Entering 2024): 2.083

SCOUTING	REPORT (45	FB, CH, SL, I	KC) <u>2023 ML</u>	B GAMES
PITCHES	4-SEAM FB	CHANGEUP	SLIDER	KNUCKLE CURVE
USEAGE (TOTAL):	42.6%	27.8%	18.8%	8.5%
AVERAGE VELOCITY:	92.6мРН	84.1мрн	87.6мРН	80.7мрн
WHIFF RATE:	16.7%	34.7%	28.8%	22.7%
STRIKEOUTS:	11	13	10	0
HOME RUNS:	4	0	3	1
OPPONENT AVG:	.284 (23-for-81)	.125 (8-for-64)	.238 (10-for-42)	.417 (5-for-12)

TODAY'S START

- Lynch is making his 3rd start of the season after being optioned to Omaha on March 20 and starting Opening Day for the Chasers. ø
- Has improved his walk rate in each of his first three seasons in the Majors since debuting in 2021, lowering his BB% from 10.0% in 2021 to 8 7% in 2022 and 7 2% in 2023
- Added the 'IV' to his surname before his July 18, 2023 start vs. Detroit to honor his father, Daniel Lynch III, and grandfather, Daniel Lynch II.

LAST OUTING: Saturday, April 6 @ Columbus

Made his second start of the season and held the Clippers to one run over 5.0 innings to earn his first win of the year, surrendered a two-out solo homer to Bryan Lavastida in the 2nd inning ... allowed a hit in 4 of 5 innings, but threw a 1-2-3 4th inning in the middle of a stretch where he retired a game-high 6 straight hitters

2024 HIGHLIGHTS

Appeared in 5 Cactus League games (3 starts) and went 1-0 with a 2.77 ERA (4 ER in 13.0 IP), with 9 strikeouts ... held opponents to a .196 average (9-for-46).

CAREER NOTES

2023

- Limited to just 9 starts for the Royals around a pair of stints on the Injured List ... missed the first 53 games of the season due to a rotator cuff strain suffered in Spring Training, then missed the last 66 games of the season with a left shoulder strain.
 Made 5 rehab appearances (4 with Omaha) prior to his return to the Royals, during which he recorded a 3.38 ERA (9 ER in 20.1 IP) ... ended his first rehab assignment with 6.0 scoreless innings on 61 pitches May 23 at 5t. Paul (MIM), the highest strike % (77.05%) and fewest pitches/inning (10.17) of an Omaha starter in 2023, named the International League's Pitcher of the Week for his start.
- Threw at least 5.0 innings in all 9 of his starts with the Royals between May and July ... threw a team-best 31.0 innings over 5 June starts, named Royals Pitcher of the Month.
- Placed back on the Injured List July 19, made 1 rehab appearance on September 21 at Columbus (CLE) with Omaha ... made 1 start with the Surprise Saguaros of the Arizona Fall League in October (3.0 IP, 1 ER), then made 5 starts for Leones del Escogido of the Dominican Winter League (LIDOM) between November 5 and December 1, going 1-1 with a 2.66 ERA (6 ER in 20.1 IP) and 23 strikeouts.

2022

- Made 27 starts for Kansas City to tie **Kris Bubic** for the team lead, despite two Injured List stints with a blister on his left index finger, June 23 to July 11 and July 17 to August 1, during which he combined to miss 26 games ... made 2 rehab starts with Omaha. His 8.3 K/9 rate (122 K in 131.2 IP) ranked 10th among Major League left-handed starting pitchers (minimum 27 starts).
- 2021
- Spent April at the Alternate Training Site in Springdale, AR and was slated to start the year in Omaha ... had his contract selected on May 3 without having pitched in a game above the High-A level and went on to make 15 starts with the Royals over two stints.
- Allowed 15 runs in 8.0 innings over his first stint (3 starts) ... he was optioned to Omaha May 14 and made 12 appearances (11 starts) and returned to Kansas City on July 25 and went 4-1 over his next 7 starts with a 2.23 ERA (10 ER in 40.1 IP).

2019

Spent much of the season with Wilmington (A+) but had stints with Surprise (R) and Burlington (R) as well on rehab assignment, combined to go 6-2 over 20 starts, with a 2.99 ERA (32 ER in 96.1 IP) with 96 strikeouts ... named a Carolina League Midseason All-Star. Fired a career-best 22.0-inning scoreless streak from May 8 to 25, with 2 scoreless starts (13.0 IP) the week of May 20 to 27, to earn Carolina League Pitcher of the Week honors.

Split his first professional season between Burlington (R) and Lexington (A) and combined to go 5-1 over 12 starts with a 1.58 ERA (9 ER in 51.1 IP) with 61 strikeouts to 8 walks (7.63 K/BB) ... his ERA and 1.4 BB/9 were both second-best among Royals farmhands (min. 50.0 IP).

COLLEGE (2016-2018)

Pitched collegiately at the University of Virginia, where he went 12-12 over three years with a 4.56 ERA (104 ER in 205.1 IP) in 39 games (35 starts) ... as a Junior in 2018, went 4-4 with a 3.96 ERA (39 ER in 88.2 IP) with 105 strikeouts in 13 starts.

MISCELLANEOUS

2015: Graduated from Douglas Freeman High School ... named a Perfect Game Honorable Mention All-American following his senior year.

	SEA	SON & CAREER H	IGHS	
S	EASON		CAREE	R
Last: 4/6/2024 @ Columbus	5.0 (2x)	INNINGS PITCHED	8.0	7/25/2021 vs. DETROIT
3/29/2024 vs. lowa	9	HITS ALLOWED	12	9/4/2019 @ Salem (BOS)
3/29/2024 vs. lowa	4	RUNS ALLOWED	8 (2x)	Last: 7/8/2021 vs. Toledo (DET)
3/29/2024 vs. lowa	4	EARNED RUNS ALLOWED	8 (2x)	Last: 7/8/2021 vs. Toledo (DET)
Last: 4/6/2024 @ Columbus	1 (2x)	HOME RUNS ALLOWED	4	6/14/2023 vs. CINCINNATI
4/6/2024 @ Columbus	2	WALKS ALLOWED	5	6/22/2022 vs. LOS ANGELES (AL)
3/29/2024 vs. lowa	3	STRIKEOUTS	10	6/17/2022 @ OAKLAND
3/29/2024 vs. lowa	23	BATTERS FACED	26 (2x)	Last: 7/2/2021 @ St. Paul (DET)
4/6/2024 @ Columbus	90	PITCHES THROWN	108 (2x)	Last: 7/1/2023 vs. LOS ANGELES (NL)
<u>4/6/2024</u>	3.0 IP	SCORELESS STREAK	22.0 IP	5/8/2019 to 5/25/2019

	2024	4 Ru	n Su	PPOR'	т (Оі	MAHA	STA	rts C	NLY)		
RUNS SCORED	0	1	2	3	4	5	6	7	8	9	10+
GAMES	1									1	
PLAYER W-L	0-0									1-0	
Team W-L	1-0									1-0	

		20	24 GAME-B	Y-(GA	M	E							
		ON	MAHA STORM CH	ASEI	RS,	AA	Α							
DATE	OPPONENT	RESULT	LEFT GAME	DEC	IP	Н	R	ER	HR	HB	BB	SO	BF	NP-S
3/29	vs. lowa	W, 5-4 (11)	End 5th, losing 4-0	-	5.0	9	4	4	1	0	1	3	23	84 - 57
4/6	@ Colmbus	W, 11-5	Middle 6th, winning 9-1	-	5.0	6	1	1	1	0	2	2	22	90 - 57

(O) Indicates Quality Start

*Indicates Relief Appearance

			2024	BATT	ed Bai	ll S ta	TISTICS	;		
BABIP	GB/FB	LD%	GB%	FB%	IFFB%	HR/FB	Pull%	Cent%	Oppo%	SwStr%
.371	1.08	32.4%	35.1%	32.4%	25.0%	16.7%	35.1%	29.7%	35.1%	12.6%

vs. GWINNETT IN 2024

W L ERA G GS CG SHO GF HLD SV SVO IP H R ER HR HB BB IBB SO WHIP AVG

			vs.	G	WI	NN	ET"	۲ŀ	litters ii	v 20	24	4						
PLAYER	AVG AB	Н	2B :	3B	HR	RBI	BB	SO	PLAYER	AVG /	AB	Н	2B	3B	HR	RBI	BB	SO

	EASON TEAM W L ERA G GS CG SHO SV SVO IP VH R ER HR HB BB IBB SO WHIP AVG AB WP BK GIDP TBF NP-S 2018 Burlington Royals (R) 0 0 1.59 3 3 3 0 0 0 0 0 11.1 9 3 2 0 1 2 0 14 0.97 .209 43 0 0 2 47 113-92 Lexington Legends (A) 5 1 1.58 9 9 0 0 0 0 40.0 35 9 7 1 0 6 0 47 1.03 .243 144 2 1 4 153 548-368 2019 Burlington Royals (R) + 1 0 4.00 2 2 2 0 0 0 0 0 9.0 13 4 4 1 0 0 3 0 7 1.78 361 36 0 0 3 39 151-96 Surprise Royals (R) + 0 0 1.00 3 3 3 0 0 0 0 0 9.0 6 1 1 0 0 3 0 7 1.78 361 36 0 0 3 39 151-96 Surprise Royals (R) + 5 2 3.10 15 15 0 0 0 0 78.1 76 28 27 4 1 23 0 77 1.26 .252 301 6 1 5 327 1258-820 2020 2021 Omaha Storm Chasers (AAA) 4 3 5.84 12 11 0 0 0 0 57.0 74 39 37 10 3 18 0 62 1.61 318 233 4 0 6 257 1011-643 KANSAS CITY ROYALS 4 6 5.69 15 15 15 0 0 0 0 5 7.0 7 3 3 0 0 3 0 8 1.43 .259 27 0 0 1 30 117-67 2022 Omaha Storm Chasers (AAA) + 0 0 3.86 2 2 0 0 0 0 0 7.0 7 3 3 0 0 3 0 8 1.43 .259 27 0 0 1 30 117-67 KANSAS CITY ROYALS 4 13 5.13 27 27 0 0 0 0 0 131.2 155 79 75 21 5 52 2 122 1.57 .290 535 7 2 11 600 2435-1540 2031 WARRANSAS CITY ROYALS 4 13 5.13 27 27 0 0 0 0 0 131.2 155 79 75 21 5 52 2 124 5.15 .290 535 7 2 11 600 2435-1540 2032 WARRANSAS CITY ROYALS 4 13 5.13 27 77 1 1 1 0 0 0 0 0 131.2 155 79 75 21 5 52 2 124 5.15 .290 535 7 2 11 600 2435-1540 2033 WARRANSAS CITY ROYALS 4 13 5.13 27 77 1 1 1 0 0 0 0 0 131.2 155 79 75 21 5 52 2 124 5.17 .290 535 7 2 11 600 2435-1540 2031 WARRANSAS CITY ROYALS 4 13 5.13 27 77 1 1 1 0 0 0 0 0 131.2 155 79 75 21 5 52 2 124 5.17 .390 535 7 2 11 600 2435-1540 2031 WARRANSAS CITY ROYALS 4 0 0 7.71 1 1 0 0 0 0 0 131.2 155 79 75 21 5 52 2 124 5.14 .364 11 0 0 0 0 12 59-37																										
SEASOI	SEASON TEAM W L ERA G GS CG SHO SV SVO IP VH R ER HR HB BB IBB SO WHIP AVG AB WP BK GIDP TBF NP-S																										
2018	Burlington Royals (R)	0	0	1.59	3	3	0	0	0	0	11.1	9	3	2	0	1	2	0	14	0.97	.209	43	0	0	2	47	113 - 92
	Lexington Legends (A)	5	1	1.58	9	9	0	0	0	0	40.0	35	9	7	1	0	6	0	47	1.03	.243	144	2	1	4	153	
2019	Burlington Royals (R) +	1	0	4.00	2	2	0	0	0	0	9.0	13	4	4	1	0	3	0	7	1.78	.361	36	0	0	3	39	151 - 96
		0	0	1.00	3	3	0	0	0	0		6	1	1	0	0	3	0	12	1.00			0	0	2		
	Wilmington Blue Rocks (A+)	5	2	3.10	15	15	0	0	0	0				27	4	1	23	0	77	1.26	.252	301	6	1	5	327	1258 - 820
2020	Surprise Royals (R) + 0 0 0 1.00 3 3 3 0 0 0 0 9.0 6 1 1 0 0 3 0 12 1.00 200 30 0 0 2 33 75 - 59 Wilmington Blue Rocks (A+) 5 2 3.10 15 15 0 0 0 78.1 76 28 27 4 1 23 0 77 1.26 252 301 6 1 5 327 1258 - 820 2020 2021 Omaha Storm Chasers (AAA) 4 3 5.84 12 11 0 0 0 0 0 57.0 74 39 37 10 3 18 0 62 1.61 3.18 233 4 0 6 257 1011 - 643																										
2021	Omaha Storm Chasers (AAA)	4	3	5.84	12	11	0	0	0	0	57.0	74	39	37	10	3	18	0	62	1.61	.318	233	4	0	6	257	1011 - 643
	KANSAS CITY ROYALS	4	6	5.69	15	15	0	0	0	0	68.0	80	46	43	9	4	31	0	55	1.63	.295	271	4	1	8	311	1257 - 770
2022	Omaha Storm Chasers (AAA) +	0	0	3.86	2	2	0	0	0	0	7.0	7	3	3	0	0	3	0	8	1.43	.259	27	0	0	1	30	117 - 67
	KANSAS CITY ROYALS	4	13	5.13	27	27	0	0	0	0	131.2	155	79	75	21	5	52	2	122	1.57	.290	535	7	2	11	600	2435 - 1540
2023	NW Arkansas Naturals (AA) +	0	0	7.71	1	1	0	0	0	0	2.1	4	2	2	1	0	1	0	6	2.14	.364	11	0	0	0	12	59 - 37
	Omaha Storm Chasers (AAA) +	2	0	3.15	5	5	0	0	0	0	20.0	20	7	7	3	0	4	0	18	1.20	.256	78	1	0	1	82	313 - 208
	KANSAS CITY ROYALS	3	4	4.64	9	9	0	0	0	0	52.1	50	29	27	9	1	16	0	34	1.26	.245	204	1	1	1	223	808 - 509
2024	Omaha Storm Chasers (AAA)	_1_	0	4.50	2	2	0	0	0	0	10.0	15	5	5	2	0	3	0	5	1.80	.357	42	0	0	2	45	174 - 114
MAJOR	LEAGUE TOTALS (3 SEASONS)	11	23	5.18	51	51	0	0	0	0	252.0	285	154	145	39	10	99	2	211	1.52	.282	1010	12	4	20	1134	4500 - 2819
Mino	r League Totals (6 Seasons)	18	6	3.50	54	53	0	0	0	0	244.0	259	101	95	22	5	66	0	256	1.33	.274	945	13	2	26	1025	3819 - 2504





BULLPEN BRIEFS



Н

ER

K

BB

н

ER

PLAYER

DAN **ALTAVILLA**

RHP • R/R • 5'11" • 220 lbs • Born: 9/8/1992 (Age 31) Signed as a Minor League Free Agent — 12/7/2023 Drafted by Seattle — 2014, Round 5 (Mercyhurst) Born: McKeesport, Penn. • Resides: Bridgeville, Penn.

STEVEN CRUZ

RHP • R/R • 6'7" • 225 lbs • Born: 6/15/1999 (Age 24) Traded from Minnesota - 1/24/2023 Originally signed by Minnesota — 3/20/2017 Born/Resides: Tenares, Dominican Republic

JONAH DIPOTO

RHP • R/R • 6'1" • 225 lbs • Born: 9/3/1996 (Age 27) 2019 MLB Draft — Round 35 (UC San Diego)
Born: Queens, New York • Resides: San Diego, California

TYLER DUFFEY

RHP • R/R • 6′3″ • 220 lbs • Born: 12/27/1990 (Age 33) Signed as a Minor League Free Agent – 1/10/2024 Drafted by Minnesota – 2012, Round 5 (*Rice*)

WILL **KLEIN**

RHP • R/R • 6'5" • 230 lbs • Born: 11/28/1999 (Age 24) 2020 MLB Draft — Round 5 (*Eastern Illinois*) Born: Maryville, Tenn. • Resides: Bloomington, Indiana

SAM LONG

LHP - L/L - 6'1" - 185 lbs - Born: 7/8/1995 (Age 28) Signed as a Minor League Free Agent — 12/10/2023 Drafted by Tampa Bay — 2016, Round 18 (*Sacramento State*) Born: Fair Oaks, California - Resides: Scottsdale, Arizona

JOHN McMILLON

RHP • L/R • 6'3" • 230 lbs • Born: 1/27/1998 (Age 26) Signed as an Undrafted Free Agent — 6/23/2020 (*Texas Tech*) Born: Lufkin, Texas • Resides: Jasper, Texas

WALTER **PENNINGTON**

LHP • L/L • 6'2" • 205 lbs • Born: 4/14/1998 (Age 25) Signed as an Undrafted Free Agent — 8/19/2020 (Cola. School of Mines) Born: Englewood, Colo. • Resides: Broomfield, Colo.

COLIN **SELBY**

RHP • R/R • 6'2" • 220 lbs • Born: 10/24/1997 (Age 26) Traded from Pittsburgh – 4/7/2024
Drafted by Pittsburgh – 2018, Round 16 (Randolph-Macon) Born: Chésapeake, Virginia · Resides: Charlotte, N.C.

EVAN SISK

LHP • L/L • 6'2" • 209 lbs • Born: 4/23/1997 (Age 26) Traded from Minnesota — 1/24/2023 Drafted by St. Louis — 2018, Round 16 (College of Charleston) Born: Pineville, N.C. • Resides: Chester, S.C.

ANTHONY **VENEZIANO**

LHP • L/L • 6'5" • 205 lbs • Born: 9/1/1997 (Age 26) 2019 MLB Draft — Round 10 (Coastal Carolina) Born/Resides: Hackettstown, New Jersey

QUICK NOTES

2024: Appeared in 6 Cactus League games with the Royals, pitching to a 9.00 ERA (6 ER in 6.0 IP) with 6 hits, 4 walks and 5 strikeouts.

- Joins the Royals in 2024 to mark his 4th MLB organization ... spent parts of the first 7 seasons of his professional career from 2014-20 with Seattle before being traded to San Diego for two seasons (2020-21) and spending two season with Boston (2022-23) ... signed as a minor league free agent with the Royals last December.
- Over parts of 6 Major League seasons, he has appeared in 119 MLB games (all in relief) with a 8-7 record and 4.03 ERA (52 ER in 116 0 IP) and 129 strikeouts to 60 walks... his last MLB outing was on April 16, 2021 vs. Los Angeles (NL) ... has had five Injured List stints since reaching the Majors, including four for right arm injuries ... spent all of 2022 and most of 2023 rehabbing from Tommy John Surgery he underwent in April 2021, after pitching just two games that season with the Padres.
- In 2023, he made 8 rehab appearances between the FCL Red Sox (R) and Greenville Drive (A+), with 7 strikeouts in 12.0 innings during July and August.

4SFB (95-96), SL (88.7)

CONSECUTIVE BATTERS RETIRED: 1 (4/10)

SCORELESS STREAK: 0.1 IP (4/10)

- 2024: Appeared in 5 Cactus League games with the Royals, pitching to a 9.00 ERA (5 ER in 5.0 IP) with 6 hits, 3 walks and 6 strikeouts.

 Made his Major League debut with Kansas City on August 29, 2023 vs. Pittsburgh ... after giving up 4 runs on 2 hits and 3 walks in his debut, Cruz made 9 MLB appearances and pitched to a 2.25 ERA (3 ER in 12.0 IP) while holding opponents to a . 182 average (8-for-44) ... was an opener for the Royals 4 times in September.

 Acquired by the Royals on January 23, 2023 from Minnesota as part of the package for 0F Michael A. Taylor ... in his first season in the Royals organization in 2023, he recorded 9 saves in 43 appearances with a 3.81 ERA (21 ER in 49.2 IP) and 64 strikeouts (11.6 K/9) between INV Arkansas (AA) and Omaha ... pitched a career-high 67.1 innings, including 49.2 innings in the minors, 12.2 innings in the big leagues and 5.0 innings in the Dominical Winter League.

 Charging in page Leagues (2017-23): in the Twist and Royals extense het proceeded 323 tribeouts in the Dominical Winter League.
- Over six minor league seasons (2017-23) in the Twins and Royals systems, he's recorded 323 strikeouts in 242.0 innings (12.0 K/9) ... 9 of his 18 career saves came in 2023

4SFB (95-98), SL (89.6), SNK (97.2), CUT (93.4) CONSECUTIVE BATTERS RETIRED: 0

SCORELESS STREAK: 1.1 IP (4/4 to 4/7)

- 2024: Appeared in 8 Cactus League games with the Royals, pitching to a 1.50 ERA (1 ER in 6.0 IP) with 2 hits, 3 walks and 3 strikeouts.

 In 2023, went 3-2 with a 3.55 ERA (20 ER in 50.2 IP) and 60 strikeouts in 43 relief appearances between NW Arkansas (AA) and Omaha ... pitched to a 0.87 ERA (1 ER in 10.1 IP) in 7 outings in Double-A before he was promoted to Triple-A on May 3.
- In 2022, pitched in 42 games for NW Arkansas (AA) and worked a 3.68 ERA (26 ER in 63.2 IP) with 84 strikeouts (11.9 K/9) ... after the Minor League regular season, pitched for the Surprise Saguaros in the Arizona Fall League and allowed 2 runs over 9.1 innings (1.93 ERA) with 14 strikeouts and 1 walk (40.0% strikeout rate).
- 🎜 Is the son of Seattle Mariners President of Baseball Operations, Jerry Dipoto ... Jonah's first Cactus League outings in 2022 and 2023 were scoreless innings against Seattle.

SNK (92-93), SL (80.9), CUT (86.8)

CONSECUTIVE BATTERS RETIRED: 3 (4/5

SCORELESS STREAK: 1.0 IP (4/5)

2024: Appeared in 2 Cactus League games with the Royals with 2.0 scoreless innings ... his last spring was on February 26, missed time remove a cancerous mole from his back.

- Joins the Royals in 2024 to mark his 5th MLB organization ... spent the first 11 years of his professional career from 2012-22 with the Twins before being released in August 2022 and signing minor league deals with the Rangers (2022), Yankees (2022) and Cubs (2023).
 Over parts of 8 Major League seasons, with the Twins (2015-22) and Cubs (2023), he has appeared in 296 MLB games (37 starts) with a 4.57 ERA (242 ER in 477.0 IP) and 469 strikeouts to 137 walks ... since converting to the bullpen in 2017, his 3.49 K/BB rate ranks 15th among 52 MLB pitches that have appeared in at least 200 games with 0 starts. 🏮 In 2023, pitched 39 games in the Minors, including 36 with the lowa Cubs (AAA), combined for a 3.47 ERA (19 ER in 49.1 IP) ... pitched 1 big league game, October 1 for the Cubs.

4SFB (89-91), KNC (80.4), SL (80.6), SNK (92.1), CH (83.2) CONSECUTIVE BATTERS RETIRED: 7 (4/5 to 4/7)

nked by MLB Pipeline as the No. 19 Royals prospect ... Ranked by Baseball America as the No. 18 Royals prospect

- 2024: Appeared in S Cactus League games with the Royals, pitching to a 3.86 ERA (2 ER in 4.2 IP) HZ bits, 3 walks and 8 strikeouts.

 Was added to Kansas City's 40-man roster on November 14, 2023 ... in the 2023 season, he made 49 appearances between NW Arkansas (AA) and Omaha, with a 4.62 ERA (33 ER in 64.1 IP) and 93 strikeouts ... his 13.01 K/9 led all Royals Minor Leaguers (min. 60.0 IP) ... represented the Royals organization at the 2023 Sirius/XM All-Star Futures Game.

 Did not allow a run over his first 12 outings (13.2 IP) with Omaha ... over a stretch from May 20 to July 26, he pitched to a 1.01 ERA (3 ER in 26.2 IP).
- Following the 2021 season, was recognized as the Royals' Pitching Prospect of the Year by MLB Pipeline ... his 121 strikeouts were the most in MiLB by pitchers with no starts.
- 4SFB (97-99), CUT (88 3), CB (81.1)

CONSECUTIVE BATTERS RETIRED: 3 (4/10)

SCORELESS STREAK: 5 0 IP (3/29 to 4/10)

2024: Appeared in 7 Cactus League games with the Royals, pitching to a 1.04 ERA (1 ER in 8.2 IP) with 5 hits, 1 walk and 15 strikeouts (48.3% strikeout rate). 2024. Appeared in 7 Cactus League gaines with the Noyals, pitching to a 1.04 EART (1 EA in 3.2 ir) with 3 in 3.2 ir) with 3 in 3 Structure (4.3.5 is structure) and 5 in 1.05 in 1.

Over parts of 3 Major League seasons with the Giants (2021-22) and Athletics (2023), he has pitched in 80 MLB games (12 starts) with a 4.92 ERA (70 ER in 128.0 IP) ... in 2023, he appeared in 40 games with Oakland and went 0-1 with 2 saves, 5 holds, a 5.60 ERA (28 ER in 45.0 IP) and 32 strikeouts ... in 2022 with San Francisco, he went 1-3 with a 3.61 ERA (17 ER in 42.1 IP) and 33 strikeouts in 28 games ... in his MLB debut on June 9, 2021 @ Texas, he struck out 7 batters over 4.0 relief innings.

4SFB (93-95), **CB** (77.1), **SL** (84.7), **SPL** (86.8), **CH** (83.9) **CONSECUTIVE BATTERS RETIRED:** 6 (4/6 to 4/10 SCORELESS STREAK: 6.2 IP (3/29 to 4/10)

Ranked by MLB Pipeline as the No. 18 Royals prospect ... Ranked by Baseball America as the No. 17 Royals prospect

2024: Appeared in 2 Cactus League games with the Royals, pitching to a 0.00 ERA (0 ER in 2.0 IP) with 2 hits, 1 walk and 1 strikeout.

- Pitched at four different levels in 2023, starting at Columbia (A) before stops in Quad Cities (A+) and NW Arkansas (AA) led to his Major League debut on August 17 vs. Seattle, just 103 days after his final game in Low-A ... in 37 outings across three Minor League levels, worked a 2.10 ERA (12 ER in 51.1 IP) with 91 strikeouts (15.95 K/9).
- In 39 Minor League games between 2021 and 2022, worked a 6.56 ERA (35 ER in 48.0 IP), with 51 walks and 77 strikeouts (9.56 BB/9 and 14.44 K/9)

 Attended Texas Tech University, where he recorded a 3.41 ERA (55 ER in 145.1 IP) over four seasons in Lubbock and signed with the Royals as an undrafted free agent in 2020 ... was twice previously drafted, by the Tigers in 2019 (11th round) after his Junior year of college and by the Rays in 2016 (21st round) after his senior year of high school.

CONSECUTIVE BATTERS RETIRED: 2 (4/9)

SCORELESS STREAK: 1.0 IP (4/9)

2024: Appeared in 9 Cactus League games with the Royals, pitching to a 1.23 ERA (1 ER in 7.1 IP) with 16 strikeouts of 31 batters faced (51.6% strikeout rate).

- Began the 2023 season with NW Arkanasa (AA), where he made 8 scoreless appearances with 11 strikeouts in 9.2 innings. promoted to Omaha on May 3, where he made 41 appearances and went 7-2 with a 3.69 ERA (25 ER in 61.0 IP) ... led Omaha's pitching staff in wins (7), ranked 2nd in appearances (41), tied 4th in strikeouts (64) and tied 6th in innings pitched (61.0 IP) ... worked a 4-strikeout 8th inning on August 22, 2023 vs. St. Paul, the third Omaha pitcher since 2005 to record a 4-strikeout finning.
 In 2022, pitched in 36 games between Quad Cities (A+) and NW Arkansas (AA) with a 3.18 ERA (25 ER in 70.2 IP) ... after the Minor League regular season, pitched 8 games for the Surprise Saguaros in the Arizona Fall League and struck out 10 batters over 9.1 innings for the AFL Champions, with 6 scoreless outings.
- 🍠 Graduated from the Colorado School of Mines with a mechanical engineering degree ... worked a 4.73 ERA (118 ER in 224.2 IP) and hit .288 with a 1.142 OPS as an outfielder.

SNK (91-93)**, SL** (83.4)**, CH** (85.8)

CONSECUTIVE BATTERS RETIRED: 2 (4/7)

SCORELESS STREAK: 7.0 IP (3/29 to 4/7)

- 2024: Appeared in 4 Grapefruit League games with Pittsburgh, optioned to Indianapolis (AAA) on March 12 ... appeared in 2 games with Indy and threw a pair of scoreless outings ... designated for assignment by the Pirates on April 2, traded to Kansas City on April 7 in exchange for for LHP Connor Oliver.

 Began 2023 season with Indianapolis (AAA), where he went 0-0 with six saves, a 3.86 ERA (13 ER in 30.11P) and 41 strikeouts in 28 relief appearances ... recalled from Triple-A on August 8, made his MLB deubt the next day and ended the year in the Majors, pitching 21 games for the Pirates, with 30 strikeouts in 24.0 innings (11.25 K/9).

 Split the 2022 season between Altoona (AA) and Indianapolis (AAA), finished 4th among Pirates minor leaguers with 8 saves, added to their 40-man roster in Nov. 2020.

 Began his career as a starter before transitioning from starting to relieving in 2021, as he came back from a March 2020 Tommy John surgery.

Played 3 years of college baseball at D3 Randolph-Macon (VA) College ... Led the nation in strikeouts (126) in 2018 and helped lead his school to the 2018 Division III CWS.

SNK (94-96), SL (87.0), CB (81.3)

CONSECUTIVE BATTERS RETIRED: 0

SCORELESS STREAK: 0.0 IF

2024: Appeared in 8 Cactus League games with the Royals, pitching to a 2.57 ERA (2 ER in 7.0 IP) with 6 hits, 2 walks and 8 strikeouts.

Since being drafted in 2018, Sisk's 208 appearances are tied for the 4th-most of any Minor League pitcher.

- Acquired by the Royals on January 23, 2023 from Minnesota as part of the package for 0F Michael A. Taylor... spent all of the 2023 season with Omaha and went 2-4 with a 6.34 ERA (43 ER in 61.0 IP) and 62 strikeouts in a team-leading 58 outings (3 starts) ... ranked 4th in MiLB in appearances, the only to pitch in 50+ games without a save.

 Drafted by 5t. Louis and traded to Minnesota on July 30, 2021, he earned Twins MiLB.com Organization All-Star honors as a reliever in his first full season with Minnesota in 2022, going 5-1 with a 1.57 ERA (11ER in 63.0 IP) over 50 games with Wichtia (Ala) and 5t. Paul (AAR) among all Minor League relievers that made 50 or more appearances and threw a minimum of 60.0 innings in 2022, Sisk had the lowest ERA (1.57), while holding lefties to a .085 batting average (9-for-106).

SNK (90-92, SL (79.5), CH (84.2), CUT (89.2), 4SFB (91.1) CONSECUTIVE BATTERS RETIRED: 0

SCORFLESS STREAK: 0.0 IP

Ranked by MLB Pipeline as the No. 14 Royals prospect ... Ranked by Baseball America as the No. 15 Royals prospect
2024: Appeared in 2 Cactus League games with the Royals, pitching to a 9.95 ERA (7 ER in 6.1 IP) with 5 hits, 4 walks and 7 strikeouts ... optioned to 0 maha
March 22 and made two 3.0 ninning starts for the Chasers before moving to the bullpen this week.

Between 2019 and 2023, he leads all Royals minor league pitchers in innings (395.0), wins (25), strikeouts (427) and starts (83), with only 4 relief appearances.

- Began 2023 season with NW Arkansas (AA) and worked a 2.13 ERA (10 ER in 42. IP) over 8 starts before being promoted to Omaha, where he made 17 starts ... ranked among Kansas City's minor league leaders in in wins (T-2nd, 10), ERA (4th, 3.55) and strikeouts (5th, 127) ... made his Major League debut on September 26 at Detroit.
- Recorded 129 strikeouts in the 2022 season, which ranked 3rd among Royals farmhands behind Alec Marsh (156) and Adrian Alcantara (130).

4SFB (92-94), **SL** (83.6), **CH** (86.0)

CONSECUTIVE BATTERS RETIRED: 2 (4/9)

SCORELESS STREAK: 1.2 IP (4/9)

(3x) Last: 5/14/21 vs. Clearwater (2x) Last: 8/10/23 vs. lowa 6 NP 50 (2x) Last: 8/25/19 vs. Danville

CAREER HIGHS (RELIEF) **IP** 3.0 (2x) Last: 8/27/17 @ NEW YORK (AL)

K 4 (9x) Last: 5/3/19 @ Frisco

4 (7x) Last: 8/25/18 vs. El Paso

4 (2x) Last: 8/26/19 @ Fresno

IP 3.1 (2x) Last: 6/17/21 vs. Lakeland

6 (2x) Last: 8/25/19 vs. Danville

4 (2x) Last: 7/18/21 vs. Jupiter

NP 45 8/27/17 @ NEW YORK (AL)

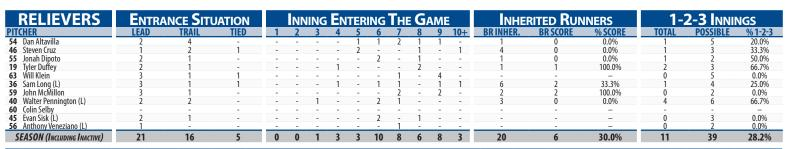
BB 4 5/12/19@BOSTON

- IP 3.0 (6x) Last: 8/24/23 vs. St. Paul K 6 5/16/21 vs. Cedar Rapids
- BB 4 (2x) Last: 4/8/22 @ Springfield
- 6 8/24/23 vs. St. Paul н
- ER 4 (3x) Last: 8/11/23 vs. lowa NP 50 8/24/22 vs. Springfield
 - **IP 4.0** 6/24/18 vs. Scranton/WB
 - K 6 (2x) Last: 5/26/19 vs. CHICAGO (AL)
 - ВВ 4/6/23 @ St. Paul
- Н 4 (13x) Last: 8/4/22 vs. TORONTO ER 5 4/6/23 @ St. Paul
- NP 55 5/4/18 vs. Lehigh Valley
- IP 3.0 (5x) Last: 8/12/21 vs. Beloit (6x) Last: 9/25/21 vs. Cedar Rapids K
- BB 6/2/22 vs. Corpus Christi
- 6 Н 8/24/22 vs. Springfield ER 8/24/22 vs. Springfield
- NP 56 7/1/21 vs. Cedar Rapids IP 5.0 6/15/21 vs. ARIZONA
- K 7 6/9/21@TEXAS BB 3 (3x) Last: 9/5/23 vs. TORONTO
- H 6 8/29/21@ATLANTA
- ER 6 8/29/21@ATLANTA NP 90 8/29/21@ATLANTA
- IP 2.0 (21x) Last: 8/13/23 vs. Wichita
- K 5 (4x) Last: 5/27/23 vs. Beloit BB 5 5/18/22 vs. Myrtle Beach
- Н 5 7/31/21 vs. ACL Royals Blue
- 4 7/31/21 vs. ACL Royals Blue ER
- NP 48 4/30/23 vs. Augusta IP 3.2 7/16/21 @ Myrtle Beach
- K (3x) Last: 9/6/23 @ lowa BB 4 (3x) Last: 8/17/22 vs. San Antonio
- Н 5 (4x) Last: 8/13/22 @ Arkansas
- ER 6 8/17/22 vs. San Antonio NP 56 (2x) Last: 9/2/23 vs. Louisville
- IP 3.0 (7x) Last: 8/27/21 @ Asheville K 6 8/27/21@Asheville
- BB 4 (3x) Last: 7/25/23 vs. Louisville
- н (2x) Last: 8/11/23 vs. CINCINATTI ER 4 (4x) Last: 9/29/23 vs. MIAMI
- NP 56 (2x) Lat: 6/24/21 vs. Greenville
- IP 3.0 (4x) Last: 6/18/21 @ Wichita
- K (4x) Last: 8/20/21 @ Springfield BB (5x) Last: 6/28/23 vs. lowa
- Н (3x) Last: 8/12/21 @ Tulsa
- ER (4x) Last: 8/9/23 vs. lowa
- NP 55 8/20/21@Springfield IP 4.2 5/14/22 vs. Wichita
- K 5 (2xx) Last: 5/14/22 vs. Wichita
- BB 3 7/5/23 @ Gwinnett H 5 5/14/22 vs. Wichita
- ER 2 (2x) Last: 7/5/23 @ Gwinnett
- NP 70 5/14/22 vs. Wichita





BULLPEN BRIEFS



		ST	ORM	CH	ASEF	RS BU	JLLF	EN U	JSAC	iE (P	ітсн (COUNT	, Las	T Two Weeks)						
DAY OF WEEK	TUE	WED	THU	FRI	SAT	SUN		TUE	WED	THU	FRI	SAT	SUN	LAST OMAHA	RELIEF A	NPPE	AR/	NCE		
DATE	4/2	4/3	4/4	4/5	4/6	4/7		4/9	4/10	4/11	4/12	4/13	4/14	GAME	IP H	R	ER	BB S	ОН	R BF
54 Dan Altavilla		22		18		19			16					Wednesday, 4/10 vs. Gwinnett	1.0 1	1	1	0	0 1	1 4
46 Steven Cruz			31			31								Sunday, 4/7 @ Columbus	1.0 1	0	0	1	2 () 5
55 Jonah Dipoto			23	20										Friday, 4/5 @ Columbus	1.0 0	0	0	1	2 () 4
19 Tyler Duffey		22		32		12								Sunday, 4/7 @ Columbus	1.0 0	0	0	0	0 () 3
63 Will Klein			15		27				14					Wednesday, 4/10 vs. Gwinnett	1.0 1	0	0	0	0 () 4
36 Sam Long (L)			32		22				15					Wednesday, 4/10 vs. Gwinnett	2.0 0	0	0	0	2 () 5
59 John McMillon		18			22			20						Tuesday, 4/9 vs. Gwinnett	1.0 0	0	0	1	2 (0 4
40 Walter Pennington (L)			43			17								Sunday, 4/7 @ Columbus	1.1 1	0	0	0	2 () 5
60 Colin Selby	15 (IND)																			
45 Evan Sisk (L)		15			42									Saturday, 4/6 @ Columbus	1.2 4	3	3	1	1 (0 10
56 Anthony Veneziano (L)			46 (START)					35						Tuesday, 4/9 vs. Gwinnett	2.0 1	1	1	2	1 '	1 9

	OMAHA!	STA	RTIN	NG PITC	HER SP	LITS	1 sт Р	тсн S т	TRIKES	1-2	2-3 I NNI	NGS
	PITCHER	GS	W-L	TEAM W-L	R SUPPORT	SUPPORT/GS	FPS	TBF	% FPS	TOTAL	POSSIBLE	% 1-2-3
57	Andrew Hoffmann	3	1-1	1-2	9	3.00	39	59	66.1%	4	13	30.8%
56	Anthony Veneziano	2	0-1	1-1	0	0.00	17	26	65.4%	3	6	50.0%
41	Daniel Lynch IV	2	1-1	2-1	9	4.50	32	45	71.1%	2	10	20.0%
62	Jonathan Bowlan	2	1-1	1-1	10	5.00	26	31	83.9%	3	10	30.0%
52	Luis Cessa	1	0-0	1-0	2	2.00	5	11	45.5%	0	2	0.0%
48	William Fleming	1	0-0	1-0	2	2.00	8	17	47.1%	3	4	75.0%
		11			32	2.91	127	189	67.2%	15	45	33.3%

ιι	2.0		2 1 1 9
	Омана St.	ARTERS VS.	Relievers
	STARTERS		RELIEVERS
	3-3	W-L	4-1
	3.94	ERA	3.65
	45.2	INNINGS	49.1
	52 (6)	HITS (HR)	31 (6)
	20 (20)	R (ER)	20 (20)
	15 (2.96)	BB (BB/9)	34 (6.20)
	46 (9.07)	K (K/9)	56 (10.22)
	1.47	WHIP	1.32
	.292	AVG	.180

						DM	IA	HΑ	\S'	TAF	RTI	NG	iΡ	IT	CH	IER	R/C/	AT (H	ER	N	MATCI	HUI	PS									
			LOGAN	N POR						BRIAN		EFE					AUST	IN NO	LA										T0	TALS			
PITCHER	GS	W-L	ERA	<u>IP</u>	ER	BB	<u>SO</u>	GS 1	<u> W - L</u>	ERA	<u>IP</u>	ER	BB	SO	GS 1	W - L	ERA	<u>IP</u>	ER	BB :	<u>SO</u>	GS W-L	ERA	<u>IP</u>	ER	BB SO	GS	W - L	ERA	IP	ER	BB	50
57 Andrew Hoffmann	1	0 - 1	3.60	5.0	2	1	5	2	1-0	6.75	8.0	6	3	9													3	0 - 1	5.54	13.0	8	4	14
56 Anthony Veneziano	1	0 - 0	3.00	3.0	1	2	3	1	0 - 1	6.00	3.0	2	0	1													2	0 - 1	4.50	6.0	3	2	4
41 Daniel Lynch IV	1	1 - 0	1.80	5.0	1	2	2								1	0 - 0	7.20	5.0	4	1	3						2	1 - 0	4.50	10.0	5	3	5
62 Jonathan Bowlan	2	1-1	2.70	10.0	3	3	13																				2	1 - 1	2.70	10.0	3	3	13
52 Luis Cessa	1	0 - 0	4.50	2.0	1	3	4																				1	0 - 0	4.50	2.0	1	3	4
48 William Fleming								1	0 - 0	0.00	4.2	0	0	6													1	0 - 0	0.00	4.2	0	0	6
	Ĺ																										İ						
																											i						
Relievers	i i	2-0	5.14	28.0	16	24	33		1 - 1	2.35	15.3	4	8	15	-	1 - 0	0.00	6.0	0	2	8						i i	4 - 1	3.65	49.1	20	34	56
TOTALS	6	4-2	4.08	53.0	24	35	60	4	2-2	3.48	31.0	12	11	31	1	1-0	3.27	11.0	4	3	11						11	7 - 4	3.79	95.0	40	49	102
	C	S/ATT	5/	/10	PCT	50.	0%	CS	/ATT	0	/0	PCT	0.0	1%	cs	/ATT	0,	/1	PCT	0.09	%	CS/ATT	/		PCT	0.0%	C	/ATT	5/	11	PCT	45.4	5%

							C	MA	NHA	CA	TCH	HER	PI	ГСН	INC	STA	NTS								
	CATCHERS	W	L	ERA	GS	SV	IP	Н	R	ER	HR	HB	BB	IBB	S0	WHIP	AVG	WP	GDP	TBF	SB	CS	ATT	%CS	PB
16	Logan Porter	4	2	4.08	6	1	53.0	46	24	24	9	3	35	0	60	1.53	.237	6	7	234	5	5	19	50.0%	0
33	Brian O'Keefe	2	2	3.48	4	1	31.0	26	12	12	2	2	11	0	31	1.19	.224	4	1	132					
14	Austin Nola	1	0	3.27	1	0	11.0	11	4	4	1	0	3	0	11	1.27	.275	0	1	45	1	0	1	0.0%	0

			PITCH TIMER VIOLATIONS CALLED ON OMAHA PITCHERS (1)											
R (# In '24) INNING	UMPIRE	COUNT AT CALL	BATTER RESULT (COUNT)	DATE	Pitcher (# In '24)	NNING	UMPIRE	COUNT AT CALL	BATTER RESULT (COUNT)					
Long (1) ▼ 5	Jhonatan Biarreta	2-0	Walk (3-0)											
1	n Long (1) NNING. ▼ 5		TO IN E 1) INNING SIMILE COOK A CALL	THE ETY THE COUNTY OF THE COUNTY										





PLAYER

ALEXANDER

NF/OF - L/R - 6'3" - 215 - Born: 7/17/1996 (Age 27) Traded from Atlanta — 7/11/2022 Drafted by Atlanta — 2018, Round 20 (*State College of Florida*) Born: Mérrillville, Indiana • Resides: Surprise, Arizona

BROSSEAU

INFIELDER • R/R • 5'11" • 203 • Born: 3/15/1994 (Age 30) Signed 12/7/23 as a Minor League Free Agent Originally signed by Tampa Bay — 6/23/2016 (Oakland) Born: Munster, Indiana • Resides: Scottsdale, Arizona

CAM DEVANNEY

INFIELDER - R/R - 6'1" - 195 - Born: 4/13/1997 (Age 26) Traded from Milwaukee — 12/14/2023 Drafted by Milwaukee — 2019, Round 15 *(Elon)* Born: Nashua, NH - Resides: Hudson, NH

NATE **EATON**

INF/OF • R/R • 5'11" • 200 • Born: 12/22/1996 (Age 27) 2018 MLB Draft — Round 21 (*Virginia Military Institute*) Born/Resides: Chester, Virginia

RYAN FITZGERALD

INF/OF - L/R - 6'0" - 186 - Born: 6/17/1994 (Age 29) Selected in Minor League Rule 5 Draft - 12/6/2023 Originally signed by Böston - 5/8/2018 (MiLB F.A.) Born: Hinsdale, Illinois - Resides: Burr Ridge, Illinois

TYLER **GENTRY**

OUTFIELDER • R/R • 6′2″ • 215 • Born 2/1/1999 (Age 25) 2020 MLB Draft — Round 3 (*Alabama*) Born: Memphis, Tennessee • Resides: Arlington, Tennessee

DEVIN 34 MANN

INF/OF - R/R - 6'3" - 210 - Born 2/11/1997 (Age 27) Traded from Los Angeles (NL) – 8/1/2023 Drafted by Los Angeles (NL) – 2018, Round 5 (*Louisville*) Born/Resides: Columbus, Indiana

MICHAEL MI R RFHAR **MASSEY**

INFIELDER • L/R • 6'0" • 195 • Born 3/22/1998 (Age 26) 2019 MLB Draft — Round 4 (Illinois) Born: Hazelcrest, Illinois • Resides: Palos Park, Ilinois

BRIAN O'KEEFE

CATCHER• R/R•6'0"•210 • Born 7/15/1993 (Age 30) Signed as a Minor League Free Agent — 4/1/2024 Drafted by St. Louis — 2014, Round 7 (St. Joseph's) Born/Resides: Albany, New York

LOGAN PORTER

CATCHER • R/R • 6'0" • 200 • Born 7/12/1995 (Age 28) Signed as a Minor League Free Agent — 11/18/2023 Orginallysigneds an Undrafted free Agent — 6/18/2018 (*Divie State*) Born/Resides: Surprise, Arizona

NICK **PRATTO**

1B/OF - L/L • 6'1" • 225 • Born 10/6/1998 (Age 25) 2017 MLB Draft —Round 1/141# (*Huntington Beach HS*) Born/Resides: Huntington Beach, California

JOHN **RAVE**

OUTFIELDER • L/L • 6'0" • 200 • Born 12/30/1997 (Age 26) 2019 MLB Draft —Round 5 (Illinois State) Born: Canton, Illinois • Resides: Bloomington, Illinois

TYLER TOLBERT

INF/OF • R/R • 6'0" • 160 • Born 1/27/1998 (Age 26) 2019 MLB Draft —Round 13 (Alabama-Birmingham) Born: Birmingham, Alabama • Resides: Trussville, Alabama

DREW **WATERS**

OUTFIELDER - S/R - 6'0" - 185 - Born 12/30/1998 (Age 25) Traded from Atlanta — 7/11/2022 Drafted by Atlanta — 2017, Round 2/41sr (Etowah HS) Born: Atlanta, Georgia - Resides: Marietta, Georgia

OUICK NOTES

2024: Appeared in 17 Cactus League games with the Royals and hit .241 (7-for-29) with 3 RBI and a .655 OPS ... led the Chasers with 8 total bases and 4 RBI last weekend vs. lowa.

last weekend vs. lowa.

Began his career in the Braves system before being acquired by the Royals on July 11, 2022 with Andrew Hoffmann and Drew Waters for the 35th pick in the 2022 MLB Draft.

Depend the 2023 season with Omaha and played 44 of the first 60 games but landed on the Injured List 67/17 and at the time, led the feam with 10 home runs..., activated 77/14, after hitting, 412 on rehab in 6 games with the ACL Royals, 41R, 15 RBI and a 1,835 OPS..., had 3 of Omahas 10 hardest-hit base hits, Induding the highest single gat velocity. Younger brother, Blaze Alexander, currently plays for the Arroran Diamondads... father, Churck Alexander the rethred they evers in Clevelands of System..., unde, Dan Plesac, pitched 18 MLB seasons and is an MLB Network analyst ... second cousin, Zach Pleasac, has pitched 5 years in the Major Leagues and is currently in Triple-A with the Angels.

HIT STREAK: 5 Games (4/4 to 4/10) .476 (10-for-21), 42B, 2 HR

ON-BASE BASE STREAK: 5 Games (4/4 to 4/10) .476 (10-for-21), 1 BB

2024; Appeared in 12 Cactus League games with the Royals and hit ,156 (5-for-32) with 2 RBI and a ,362 OPS.

Joins the Royals for mark his 3rd MIB organization after spending the last 2 seasons in the big leagues with Milwaukee (2022-23) and 3 MLB seasons with Tampa Bay (2019-21), as well as four years in the Rays mijnor league system (2016-19)...as loo layed in Japan in 2023, for the Chiba Lotte Marines of Nippon Professional Baseball (NPB).

Broke camp in 2023 with Milwaukee (his 4th Straight MIB Opening Day roster) but with a 2.05 ayerage (15-for-73) over 29 games, optioned to Nashville (AAA) for a month before being designated for assignment on July 5 and outling the doff the 40-man roster July 9 ... the Drewell Leagues thin or July 21 to pursue an opportunity in Japan.

In the Major Leagues, has made 10 appearances on the mound as a position player pitching, with a 2.79 ERA (3 ER in 9.2 IP) with 1 strikeout.

2024: Appeared in 15 Cactus League games with the Royals and hit .208 (5-for-24) with 5 RBI and a .602 OPS.

Solids the Royals for his 2nd MLB drgantzation, after being acquired via trade with Ryan Brady from Milwaukee for laylor Clarke in December 2023.

Opened the 2023 season on the 7-Day Injured List for Nathille (AAA) but was activated April 20 and pales 103 games, Stashed .271(.363). 461 (91-for-336) ... led the Sounds in games and runs scored (57), while tied 6th among Brewers Minor League players in extra-base hits (40) ... made a start at every spot in the batting order except leadoff.

Between 2019 and 2023, he had the most doubles (81) of any Brewers Minor League hitter, while he ranked 2nd in games played (379), 3rd in hits (324) and tied 4th in runs batted in (179) ... his .766 OPS since being drafted rains 5th among Milwaukee Minor Leaguers with at least 1,000 plate appearances.

ON-BASE BASE STREAK:

HIT STREAK: 4 Games (4/6 to 4/10) .429 (6-for-14), 2 2B, 2 HR

ON-BASE BASE STREAK: 4 Games (4/6 to 4/10) .429 (6-for-14), 1 BB, 1 HBP

2024: Appeared in 17 Cactus League games with the Royals and hit .258 (8-for-31) with 5 RBI and a .851 OPS.

Made his first Openin Day roster with Royals in 2023, but hit .075 (4-for-53) in 28 games over 4 stints with 16 ... had his his first 12 AB's with 0 maha and homered in his first that appearance of this first stint on 4/72 Most Natile, again to open his third stint on 6/17 vs. Columbus ..., 7 of 15 Hb, the kins in first 2 AB's with 0 maha and homered in his first plate appearance of this first stint in 4/27 Most Natile, again to open his third stint on 6/17 vs. Columbus ..., 7 of 15 Hb, the kins in first 2 AB's with 0 maha and homered in his first plate appearance of this first stint in 4/27 Most Nation 1 his plate of 11/8.

There was correct, with the largest portion of his playing time at third base (2017, 2 innings) ... has also played RF, Cr, 28, LF and SS ..., drafted as a catcher, hasn't played there professionally. Since he was drafted in 2018, Laton's 452 hits are the second-most of any Koyals Minor League hitter ... 278 vuns scored, and 1,337 plate appearances and third.

HIT STREAK: 4 Games (4/4 to 4/10) .429 (6-for-14), 2 2B

ON-BASE BASE STREAK: 5 Games (3/31 to 4/10) .429 (6-for-14), 2 BB

2024; Appeared in 12 Cactus League games with the Royals and hit .308 (4-for-13) with 3 RBI and 1.092 (PS.

2024; Appeared in 12 Cactus League games with the Royals and hit .308 (4-for-13) with 3 RBI and 1.092 (PS.

5 pent most of the 20.23 season with Worcester (AAA) but missed 25 games on the Huller List and had a 4-game rehab stint with the FCL Red Sox (R) ... combined to slash .268/348/91 (90-for-350) with 25 qouldes; 7 triples, 17 bome runs and 60 runs batted in ... and 60 runs batted ... and 60 runs HIT STREAK-

ON-RASE RASE STREAK-

Ranked by MLB Pipeline as the No. 10 Royals prospect ... Ranked by Baseball America as the No. 13 Royals prospect

2024; Appeared in 10 Cactus League games with the Royals and hit .118 (2-for-17) with 3 RBI and a .505 OPS ... optioned to Omaha on March 12.

Added to Kansas City's 40-man roster on November 14, 2023 ... named an Mills Droganization All-Star each of the least two years, a stretch where his 251 hits, 50 doubles and 157 runs batted in are the most of any koyals Minor League intier ... 37 home runs are titled for the organization lead since 2022.

Spent the entire 2023 season in Omaha and led the team in most offensive categories, including home runs (16), runs batted in and practical many and walks (81). ... ranked 3rd among Royals farmhands in 2023 into patted in and parked 4th in home runs.

Named Kansas City's George Brett Hitter of the Year in 2022, as well as the Double-A Player of the Year with NW Arkansas (AA) and a 2nd leam Baseball America Mills All-Star.

HIT STREAK: 2 Games (4/7 to 4/9) .286 (2-for-7), 12B ON-BASE BASE STREAK: 2 Games (4/7 to 4/9) .286 (2-for-7), 1 BB

2024: Appeared in 15 Cactus League games with the Royals and hit .250 (6-for-24) with 1 RBJ and a .625 QPS.

Joins the Royals for his 2nd MLB organization, after being acquired via trade with 0F Derlin Figueroa for LHP Ryan Yarbrough from the Dodgers on August 1, 2023.

Opened the year with the Oklahoma City Dodgers (AAA) and played 89 games 10 KK, Stashed 307/402/,541 (101-67-227, 943 OPS) with 33 doubles, 14 homers and 50 walks before being traded ... between the Dodgers and Chasers, was 1st among AL I riple-A hitters with 42 doubles, tied 3rd with 63 extras-base hits and tied 15th with 69 walks. Reached base in a career-best 30 straight games with OK in 2023, between May 2 and June 13, a stretch where he slashed 318/500/.695 (40-for-105) with 8 homers, 34 RBI and 24 BB. .. reached base in 31 or 37 games with OMA 100 and 187% in 1023, including 13 straight games from August 22 to September 7.

Has played 7 positions in the field in his career, with the latest portion of time at second base (175.12 innings) and at least 5 different positions each of the last 3 seasons.

HIT STREAK: 4 Games (4/4 to 4/9) .357 (5-for-14), 2 2B, 1 HR

ON-BASE BASE STREAK: 4 Games (4/4 to 4/9) .357 (5-for-14), 1 BB, 1 HBP

2024: Appeared in 11 Cactus League games with the Royals and hit. 233 (7-for-30) with a .766 OPS ... missed the final 7 spring games, placed on KCs 10-Day II. with back tightness on March 25 ... sent to NW Arkansas (AA) for rehab on April 5, went 0-for-4, assigned to Omaha to continue rehab on April 8.

Made his first Opening Day roster in 2023 and appeared in 129 games with the Royals, with 104 starts at second base, missed 17 games while no the 10-Day Injured List with a left hand laceration, out from June 15 to July 3 ... his .993 fielding percentage tied Mamis Lius Arraze for the Major League lead at second base.

Opened 2022 at NW Arkansas (AA), promoted to Omaha after just 54 Double-A games ... played in only 24 Inple-A games before making his Major League debut with the Royals as a pinch-hitter on July 15, 2022 and in the season with the Royals.

Who the 2021 Minor League Rawlings Gold Glove Award at second base, with a .989 fielding percentage in 284 total chances, the best of all Mills Second basemen.

HIT STREAK: 2 Games (4/9 to 4/10) .375 (3-for-8), 2 2B

ON-BASE BASE STREAK: 2 Games (4/9 to 4/10) .375 (3-for-8), 1 BB

2024: Signed with Minnesota as a Minor League free agent on February 6 and appeared in 15 Greptiful League games with the Twins, hitting .368 (7-for-19) with a .876 OPS ... reelased by Minnesota on March 27, signed with Kansas City April 1 and assigned to Omaha.

Joins the Royals in 2024 to mark his 4th MLB organization ... spent the first 7 years of his professional career from 2014–20 with the Cardinals, reaching as high as Double-A over 6 seasons in the Minors with 5L Louis ... spent the last 3 years [2021-23] with the Manneson and layed 10 games in the Majors with Seattle and 230 games at finple-A lacoma.

Spent most of 2022 in [riple-A and made his MLB debut on 10/1/22 vs, Oakland, oning 1-for-Z with one walk ... re-signed a Minor League deal for 2023 and again spent the bulk of the season with ladoma, but has his contract purchased by the Manneson of August 16 and played in games for Seattle from Adgust 17 to September 11, 2023.

Mamed the Pacific Coast League Player of the Week August 1-6 after batting .357 (10-for-28) with 5 doubles, 3 home runs and 12 RBI with a 1.236 OPS in 6 games.

HIT STREAK:

ON-BASE BASE STREAK:

2024: Appeared in 16 Cactus League games with the Royals and hit .190 (4-for-21) with 1 RBI and a .482 OPS.

Opened the 2023 season with Omaha and reached base in 87 of 108 games played (80.6%) for the Chasers ... contract was selected by the Royals on September 11 and ended the year in the big leagues ... appeared in 11 of Kansas Citys final 18 games with 9 starts at catcher, including his MLB debut on September 12 @ Chicago (AL), where he went 2-for-4 with 2 RBI ... hit his 1st MLB homer in his 2nd game on September 16 vs. Houston ... DFAd when the season ended, re-signed to an MiLB deal in November.

Among qualified full-season Minor League hitters in 2022, ranked third in on-base percentage (.442 ...). his 87 walks were the most in the Royals system that season.

Since reaching full-season ball in 2021, his 192 walks are the most of any Royals Milor League hitter ... his 80 BP is the 2nd-highest among players with at least 500 PA.

Grew up down the street from Surprise Stadium, was a dubbie for the AZL Royals the summer of 2011 while in high school, also caught bullpens for the team.

HIT STREAK: 3 Games (4/4 to 4/9) .357 (5-for-14), 1 2B, 1 3B, 2 HR

ON-BASE BASE STREAK: 3 Games (4/4 to 4/9) .357 (5-for-14)

2024: Appeared in 13 Cactus League games with the Royals and hit. 412 (16-for-38) with 13 RBI and a 1.292 0PS ... led the Royals in Spring Training RBI and tied for the team lead in home runs (4) ... optioned to Omaha on March 22 ... led the Chasers with 5 hits last weekend vs. lowa.

After making his MIB deput with the Royals in 2023 and appeared in 49 games that season, appeared in 95 games with the Royals in 2023 ... opened the year with Omaha and was recalled on April 5, optioned two days later ... recalled for his second stitu on April 128 and landed on the 10-day injured List in July with a left groin Strain in ... appeared in 12 games over two rehab stints with Omaha before being reinstated on September 7 to end the season with Kansas City.

Since being drafted in 2017, his 2,289 plate appearances in the Minor Leagues agre the 2nd-most of anyong the Royals or granization (behind Brewer Hicklen's 2,323) ... in that timespan, he ranks 2nd in the organization in doubles (111), 3rd in hits (472) and 3rd in runs scored (278).

HIT STREAK: 2 Games (4/9 to 4/10) .222 (2-for-9)

ON-BASE BASE STREAK: 2 Games (4/9 to 4/10) .222 (2-for-9)

ON-BASE BASE STREAK, 20d miles (4/9 to 4/10), 222 (2-10-9)

ON-BASE BASE STREAK, 20d miles (4/9 to 4/10), 222 (2-10-9)

ON-BASE BASE STREAK, 20d miles (4/9 to 4/10), 222 (2-10-9)

ON-BASE BASE STREAK, 20d miles (4/9 to 4/10), 222 (2-10-9)

ON-BASE BASE STREAK, 20d miles (4/9 to 4/10), 222 (2-10-9)

ON-BASE BASE STREAK, 20d miles (4/9 to 4/10), 222 (2-10-9)

ON-BASE BASE STREAK, 20d miles (4/9 to 4/10), 222 (2-10-9)

ON-BASE BASE STREAK, 20d miles (4/9 to 4/10), 222 (2-10-9)

ON-BASE BASE STREAK, 20d miles (4/9 to 4/10), 222 (2-10-9)

ON-BASE BASE STREAK, 20d miles (4/9 to 4/10), 222 (2-10-9)

ON-BASE BASE STREAK, 20d miles (4/9 to 4/10), 222 (2-10-9)

ON-BASE BASE STREAK, 20d miles (4/9 to 4/10), 222 (2-10-9)

ON-BASE BASE STREAK, 20d miles (4/9 to 4/10), 222 (2-10-9)

ON-BASE BASE STREAK, 20d miles (4/9 to 4/10), 222 (2-10-9)

ON-BASE BASE STREAK, 20d miles (4/9 to 4/10), 222 (2-10-9)

ON-BASE BASE STREAK, 20d miles (4/9 to 4/10), 222 (2-10-9)

ON-BASE BASE STREAK, 20d miles (4/9 to 4/10), 222 (2-10-9)

ON-BASE BASE STREAK, 20d miles (4/9 to 4/10), 222 (2-10-9)

ON-BASE BASE STREAK, 20d miles (4/9 to 4/10), 222 (2-10-9)

ON-BASE BASE STREAK, 20d miles (4/9 to 4/10), 222 (2-10-9)

ON-BASE BASE STREAK, 20d miles (4/9 to 4/10), 222 (2-10-9)

ON-BASE BASE STREAK, 20d miles (4/9 to 4/10), 222 (2-10-9)

ON-BASE BASE STREAK, 20d miles (4/9 to 4/10), 222 (2-10-9)

ON-BASE BASE STREAK, 20d miles (4/9 to 4/10), 222 (2-10-9)

ON-BASE BASE STREAK, 20d miles (4/9 to 4/10), 222 (2-10-9)

ON-BASE BASE STREAK, 20d miles (4/9 to 4/10), 222 (2-10-9)

ON-BASE BASE STREAK, 20d miles (4/9 to 4/10), 222 (2-10-9)

ON-BASE BASE STREAK, 20d miles (4/9 to 4/10), 222 (2-10-9)

ON-BASE BASE STREAK, 20d miles (4/9 to 4/10), 222 (2-10-9)

ON-BASE BASE STREAK, 20d miles (4/9 to 4/10), 222 (2-10-9)

ON-BASE BASE STREAK, 20d miles (4/9 to 4/10), 222 (2-10-9)

ON-BASE BASE STREAK, 20d miles (4/9 to 4/10), 222 (2-10-9)

ON-BASE BASE STREAK, 20d miles (4/9 to 4/10), 222 (2-10-9)

ON-BASE BASE STREAK, 20d miles (4/9 to 4/10), 222 (2-10-9)

ON-BAS

HIT STREAK: 2 Games (4/9 to 4/10) .333 (2-for-6) ON-BASE BASE STREAK: 2 Games (4/9 to 4/10) .333 (2-for-6), 2 BB

2024: Appeared in 15 Cactus League games with the Royals and hit .241 (7-for-29) with 3 RBI and a .618 OPS.

Spent the entire 2023 season with NW Arkansas (AA), appearing in 126 games with the Naturals, where he was named Kansas City's George Brett Hitter of the Year produced a .276/336/419 (143-for-1818) slashline, with In abstraing average, slugging percentage and OPS .1750 ..., raised his average \$2 points from 2022 (224).

As a professional, he is 193-for-204 (94.6% success rate) in stolen base attempts ... 193 steals is that most of ANV player in Mild since 2019 and 27nd in that time among ALI players. ... he has the most steals in that span of any Royals Minort League player, while 31 triples and 275 runs scored also rank as the most of any player in KC's system.

Has two cousins in the NFL: quarterback Joshua Dobbs, whose 9,360 yards at Tennessee rank third in school history and wide receiver Parker Washington.

HIT STREAK:

ON-BASE BASE STREAK: 3 Games (4/6 to 4/10) .333 (4-for-12), 3 BB

2024: Appeared in 12 Cactus League games with the Royals and hit .276 (8-for-29) with 1 RBI and a .792 OPS ... optioned to Omaha on March 22.

Spent the first 4 ½ seasons of his Career in the Atlanta Brave's organization and opened 2022 with Gwinnett (AAA) before being acquired by the Royals on July 11 with Andrew Hoffmann and CJ Ajexander for the 35th pick in the 2022 MLB Draft ... reported to Omaha be fore making his MLB deplut with Kansas City in August 2022.

Dened 2023 on the Injuried List with a fert oblique strain and played rehabl 13 games with Omaha (AAA) before being reinstated on May 26 to high the year in Kr. played 98 games in the big leagues ... in In the first 6 games of his rehab assignment with Omaha, went 1-for-22 (.045) ... over his last 7 games, hit .533 (16-for-30) with a 1.603 OPS.

In 2023, ranked tied cighthin the American League in triples (5), trailing teammate Bobby Witt Jr.'s MLB-leading 11... 6 assists as a right fielder were tied 8th most in the AL, while he tied third among MLB center fielders with a 92.8mph arm strength

ON-BASE BASE STREAK: 4 Games (4/5 to 4/9) .400 (6-for-14), 3 BB, 1 HBP

CAREER HIGHS

- 3 (21x) Last: 4/9/24 vs. Gwinnett 4 8/17/22 vs. San Antonio
- HR 2 (5x) Last: 8/11/22 @ Arkansas
- 7 7/6/23 @ ACL Cubs 3 (3x) Last: 7/6/23 @ ACL Cubs RBI BB
- 2 (2x) Last: 5/26/22 @ Pensacola SB
- 4 (2x) Last: 5/10/19 @ Rochester 4 5/28/19 vs. Louisville R
- 2 (4x) Last: 8/24/21 @ Charlotte HR
- RBI 5 (2x) Last: 8/24/21 @ Charlotte
- 3 (3x) Last: 5/26/21 vs. KANSAS CITY
- SB 2 (4x) Last: 7/25/18 @ Jacksonville
- H 4 6/17/23 vs. Gwinnett R 3 (3x) Last: 6/26/21 vs. Montgomery
- HR 2 (4x) Last: 6/29/23 @ Memphis
- 4 (5x) Last: 6/29/23 @ Memphis 3 (5x) Last: 7/22/23 vs. Jacksonville RBI
 - SB 3 7/22/19 vs. AZL Athletics Gold
 - 4 (8x) Last: 9/3/22 @ DETROIT 3 (21x) Last: 6/17/23 vs. Columbus R
- 2 (3x) Last: 6/17/23 vs. Columbus HR
- RBI
 4
 (6x) Last: 6/22/22 vs. Columbus

 BB
 4
 7/29/18 @ Ogden

 SB
 3
 (2x) Last: 5/26/23 @ St. Paul
- 4 (3x) Last: 7/21/21 vs. Harrisburg 3 (4x) Last: 8/3/23 @ Syracuse R
- HR 2 (2x) Last: 6/14/23 @ Norfolk RRI
- 5 4/9/19 @ Lynchburg 3 (3x) Last: 8/19/23 vs. Scranton/WB
- SR 2 (2x) Last: 7/17/23 vs. FCL Orioles
- H 4 (4x) Last: 9/16/23 vs. Indianapolis R 4 (2x) Last: 7/17/22 @ Corpus Christi
- HR
- 2 (2x) Last: 6/29/22 @ Amarillo RBI 6 6/2/21 vs. Beloit
- BB 3 (8x) Last: 9/12/23 vs. Indianapolis
 SB 2 9/17/23 vs. Indianapolis
- H 4 (3x) Last: 5/16/19@ Lansing R 4 9/11/22 vs. Tacoma
- 2 (6x) Last: 6/17/23 vs. Salt Lake HR RRI
- 5 (3x) Last: 6/17/23 vs. Salt Lake 3 (6x) Last: 8/27/23 vs. St. Paul 2 (2x) Last: 9/10/21 @ Amarillo
- H 5 6/26/21@ Beloit R 4 (2x) Last: 7/29/21@ Wisconsin
- HR 3 7/14/21 @ Beloit RBI 5 (4x) Last: 7/2/22 @ St. Paul
- 3 (2x) Last: 6/10/22 @ Tulsa 1 (38x) Last: 8/20/23 @ CHICAGO (NL)
- 4 (4x) Last: 4/2/23 vs. Oklahoma City 4 6/28/18 vs. Bradenton R HR 3 7/2/22 vs. Salt Lake
- RBI 6 6/9/21@Springfield 4 8/19/21 @ Sacramento
- 1 (18x) 6/28/23 vs. Salt Lake SΒ 4 8/6/19 @ Johnson City
- 3 (6x) Last: 8/22/23 vs. St. Paul HR 2 (3x) Last: 4/5/23 vs. Toledo
- 4 (2x) Last: 8/10/21 vs. Beloit RRI 3 (8x) Last: 6/14/23 vs. Columbus
- SB 1 (2x) Last: 6/18/23 vs. Columbus
- 4 (3x) Last: 8/30/22 @ CHICAGO (AL) R 4 (3x) Last: 4/30/22 vs. Toledo
- 3 5/21/21 @ Springfield HR
- RBI 6 5/21/21@Springfield BB 3 (12x) Last: 9/26/22@St. Paul SB 2 (4x) Last: 7/1/22@St. Paul
- H R 4 (4x) Last: 6/18/23 vs. Columbus 5 4/18/23 vs. Amarillo HR 3 4/18/23 vs Amarillo
- RBI 6 4/18/23 vs. Amarillo 3 (3x) Last: 9/10/22 @ Wichita 3 8/22/21 @ South Bend
- 4 6/2/22 vs. Beloit 4 6/21/22 @ Wisconsin
- HR 1 (20x) Last: 9/1/23 vs. Springfield RBI 4 (5x) Last: 7/2/23 @ Wichita BB 3 (3x) Last: 7/17/22 vs. Great Lakes SB 4 8/16/22 @ Peoria
- H 4 (12x) Last: 5/23/2023 @ St. Paul R 4 7/8/2017 @ GCL Tigers West
- HR 2 (3x) Last: 5/21/2023 vs. Toledo
- RBI 5 (3x) Last: 10/3/2022 @ CLEVELAND BB 3 8/4/2021 vs. Charlotte
- SB 3 7/27/2022 @ Syracuse





HITTER HIGHLIGHTS

So NICE, THEY DID IT	Μu	LTI-	Ніт	GAI	MES	Μu	ILTI-İ	Run	GA	MES	Mu	ILTI-	RBI	GAI	MES	Μι	JLTI-	ВВ	Gar	MES	M	ULTI	-K (J AM	ES	Μι	JLTI-	SB	GAN	MES
Twice (Or More)	2	3	4	5+	T	2	3	4	5+	T	2	3	4	5+	T	2	3	4	5+	T	2	3	4	5+	T	2	3	4	5+	T
47 CJ Alexander	3	2	-	-	5	1	1	-	-	2	-	1	1	-	2	-	-	-	-	-	4	1	-	-	5	-	-	-	-	-
25 Mike Brosseau	-	-	-	-	-	-	-	-	-	-	-	-	-	-	-	-	-	-	-	-	1	-	-	-	1	-	-	-	-	-
24 Cam Devanney	3	-	-	-	3	2	-	-	-	2	-	1	-	-	1	-	-	-	-	-	2	2	-	-	4	-	-	-	-	-
18 Nate Eaton	2	-	-	-	2	-	-	-	-	-	2	-	-	-	2	1	-	-	-	1	2	-	-	-	2	-	-	-	-	-
22 Ryan Fitzgerald	-	-	-	-	-	-	-	-	-	-	-	-	-	-	-	-	-	-	-	-	2	-	-	-	2	-	-	-	-	-
28 Tyler Gentry	1	-	-	-	1	-	-	-	-	-	-	-	-	-	-	-	-	-	-	-	2	1	-	-	3	-	-	-	-	-
26 Kyle Hayes	-	-	-	-	-	-	-	-	-	-	-	-	-	-	-	-	-	-	-	-	-	-	-	-	-	-	-	-	-	-
34 Devin Mann	1	-	-	-	1	-	-	-	-	-	1	-	-	-	1	-	-	-	-	-	1	1	1	-	3	-	-	-	-	-
9 Michael Massey	1	-	-	-	1	-	-	-	-	-	-	1	-	-	1	-	-	-	-	-	-	-	-	-	-	-	-	-	-	-
14 Austin Nola	-	-	-	-	-	-	-	-	-	-	-	-	-	-	-	-	-	-	-	-	-	1	-	-	1	-	-	-	-	-
33 Brian O'Keefe	1	-	-	-	1	-	-	-	-	-	1	-	-	-	1	-	-	-	-	-	2	-	-	-	2	-	-	-	-	-
16 Logan Porter	3	-	-	-	3	-	-	-	-	-	3	-	-	-	3	-	-	-	-	-	2	-	-	-	2	-	-	-	-	-
32 Nick Pratto	3	-	-	-	3	2	-	-	-	2	-	-	-	-	-	1	-	-	-	1	4	1	-	-	5	-	-	-	-	-
2 John Rave	2	-	-	-	2	2	-	-	-	2	1	-	-	-	1	1	-	-	-	1	2	1	-	-	3	-	-	-	-	-
3 Tyler Tolbert	-	1	-	-	1	-	-	-	-	-	-	-	-	-	-	2	-	-	-	2	3	1	-	-	4	-	-	-	-	-
6 Drew Waters	5	-	-	-	5	1	-	-	-	1	1	-	-	-	1	1	-	-	-	1	2	1	-	-	3	-	-	-	-	-
	25	3	0	0	28	8	1	0	0	9	9	3	1	0	13	6	0	0	0	6	29	10	1	0	40	0	0	0	0	0

			Нітті	NG S	TREAKS							(Dn-B	ASE	Sti	REAKS					
PLAYER	CURRENT	LONGEST	START	D/ END	ATES/RESULTS AVG	(OF 2B	LONG 3B	EST) HR	RBI	OPS	CURRENT	LONGEST	START	D/ END	ATES/	RESULTS (OF LO 2B	ONGE:	ST) BB	НВР	OBP
47 CJ Alexander	5	5	4/4	4/10	.476 (10-21)	4	0	2	6	1.452	5	5	4/4	4/10	.476	(10 - 21)	4	2	1	0	.500
25 Mike Brosseau																					
24 Cam Devanney	4	4	4/6	4/10	.429 (6 - 14)	2	0	2	5	1.471	4	4	4/6	4/10	.429	(6 - 14)	2	2	1	1	.471
18 Nate Eaton	4	4	4/4	4/10	.429 (6 - 14)	2	0	0	5	1.000	5	5	3/31	4/10	.429	(6 - 14)	2	0	2	0	.500
22 Ryan Fitzgerald											-	2	4/4	4/5	.200	(1 - 5)	0	0	1	0	.333
28 Tyler Gentry	2	2	4/7	4/9	.286 (2 - 7)	1	0	0	0	.804	2	5	3/29	4/4	.167	(3 - 18)	0	0	4	0	.318
34 Devin Mann	4	4	4/4	4/9	.357 (5 - 14)	2	0	1	4	1.152	4	4	4/4	4/9	.357	(5 - 14)	2	1	1	1	.438
9 Michael Massey	2	2	4/9	4/10	.375 (3 - 8)	2	0	0	4	1.069	2	2	4/9	4/10	.375	(3 - 8)	2	0	1	0	.444
33 Brian O'Keefe											-	2	4/4	4/5	.400	(2 - 5)	2	0	1	0	.500
16 Logan Porter	3	3	4/4	4/9	.357 (5 - 14)	1	1	2	6	1.357	3	3	4/4	4/9	.357	(5 - 14)	1	2	0	0	.357
32 Nick Pratto	2	3	3/29	3/31	.417 (5 - 12)	2	0	0	1	1.083	2	4	3/29	4/3	.333	(5 - 15)	2	0	3	0	.444
2 John Rave	2	2 (3x)	4/9	4/10	.333 (2 - 6)	0	0	0	1	.833	2	2 (3x)	4/9	4/10	.333	(2 - 6)	0	0	2	0	.500
3 Tyler Tolbert											3	3	4/6	4/10	.333	(4 - 12)	0	0	3	0	.467
6 Drew Waters	-	2 (2x)	4/5	4/6	.500 (4 - 8)	1	0	0	0	1.225	4	4	4/5	4/9	.400	(6 - 15)	2	0	3	1	.526

BOLD indicates longest streak in 2024 among active players

Italics indicates longest personal streak in 2024 is active

Gold indicates career-best streak

PITCHTI	MER VIOL	ATIONS	CALLED	ON OMAH	A HITTERS (0)
Date	Inning	UMPIRE	HITTER	COUNT AT CALL	BATTER RESULT (COUNT)

Pinch-Hitting Log (3)										
#	DATE	Inning	PINCH HITTER	HITTING FOR	RESULT					
1.	3/30 vs. lowa	▼ 8	Nate Eaton	Drew Waters	Lineout, L9					
2.	3/31 vs. lowa	▼ 6	Nate Eaton	Drew Waters	Walk					
3.	4/5 @ Columbus	▲ 9	Mike Brosseau	Ryan Fitzgerald	Walk					
		Omaha Pir	nch Hitters: 0-	for-2, BB						
	Most-Used Pinch Hitter: Most Frequently Pinch-Hit For: Nate Eaton (2x) Drew Waters (2x)									





HIGHS AND LOWS

vs. Left-Handed Starter 6-3 WTH Left-Handed Starter 3-1 WTH Right-Handed Starter 4-3 0-4 strikeouts 3-2 10+ strikeouts 4-2 0 runs of support 2-0 1-2 runs of support 1-0 3-9 runs of support 1-1 10+ runs of support 1-0 5-9 runs of support 1-1 10+ runs of support 1-0 5-9 runs of support 1-1 10+ runs of support 1-0 5-9 runs of support 1-1 10+ runs of support 1-0 5-9 runs of support 1-1 10+ runs of support 1-0 5-8 CORING 3-0 1-Run Games 3-0 2-Run Games 3-1 3-4 Run Games 3-0 2-Run Games 3-0 2-Run Games 1-1 (15 Fur) Scoring O-2 Runs 2-1 3-5 Runs 2-1 4-9 Runs 2-0 10+ Runs 2-0 Opponent O-2 Runs	DITCHING
WITH Left-Handed Starter 3-1 WITH Right-Handed Starter 4-3 0-4 strikeouts 3-2 10+ strikeouts 4-2 0 runs of support 2-0 3-4 runs of support 1-0 5-9 runs of support 1-1 10+ runs of support 1-1 5-9 runs of support 1-1 10+ runs of support 1-1 5-9 runs of support 1-0 5-9 runs of support 1-1 10+ runs of support 1-1 2-0 runs 1-1 3-4 Run Games 3-0 2-Run Games 3-0 Extra Innings 2-0 Shutouts 1-3 Doubleheaders 1-1 (1 Spur) Scoring 0-2 Runs 1-3 3-5 Runs 2-1 6-9 Runs 2-0 10+ Runs 2-0 Opponent 0-2 Runs 2-1 3-5 Runs 2-1 4-1 Runs 0-0 Opponent scored in 1st 2-1 5cored in 1st Inning 2-0	PITCHING vs. Left-Handed Starter
0-4 strikeouts	WITH Left-Handed Starter 3-1
0 runs of support 2-3 1-2 runs of support 1-0 3-4 runs of support 1-0 5-9 runs of support 1-1 10+ runs of support 1-1 10+ runs of support 1-1 1-1 (10+ runs of support 1-0 SCORING 1-Run Games 3-0 2-Run Games 3-0 5+ Run Games 3-0 5+ Run Games 3-0 5-Run Games 1-1 13-4-Run Games 1-1 5-Run Games 1-1 10-Storing O-2 Runs 1-1 3-5 Runs 2-1 6-9 Runs 2-0 10+ Runs 0-0 10+ Runs 0-0 10+ Runs 0-0 10-9 Runs 1-1 10+ Runs 0-0 <t< td=""><td>0-4 strikeouts</td></t<>	0-4 strikeouts
1-1	Oruns of support 2-3
1-Run Games	1-2 runs of support2-0 3-4 runs of support1-0
1-Run Games	
1-Run Games	SCORING
5+ Run Games 3-0 Extra Innings 2-0 Shutouts 1-3 Doubleheaders 1-1 (I Spur) Scoring 0-2 Runs 1-3 3-5 Runs 2-0 10+ Runs 2-0 Opponent 0-2 Runs 2-1 3-5 Runs 4-2 6-9 Runs 1-1 10+ Runs 0-0 Scored in 1st Inning 2-0 Opponent scored in 1st 2-1 Scored in 1st Inning 2-0 Opponent scores first 3-3 HITTING Omaha 0-5 hits 1-2 6-9 hits 3-2 10+ hits 2-0 Opponent 0-5 hits 2-1 6-9 hits 3-2 10+ hits 2-0 Opponent 0-5 hits 2-1 6-9 hits 3-2 10+ hits 2-0 Opponent 0-5 hits 2-1 6-9 hits 3-2 10+ hits 3-0 Out-hit opponent 4-0	2-Run Games1-1
Shutouts	
Scoring 0-2 Runs	Shutouts1-3
6-9 Runs	Scoring 0-2 Runs1-3
Opponent 0-2 Runs 2-1 3-5 Runs 4-2 6-9 Runs 1-1 10+ Runs 0-0 Scored in 1st Inning 2-0 Opponent scored in 1st 2-1 Scores first 4-1 Opponent scores first 3-3 HITTING Omaha 0-5 hits 1-2 6-9 hits 3-2 10+ hits 2-0 Opponent 0-5 hits 2-1 6-9 hits 2-3 10+ hits 3-0 Out-hit opponent 4-0 Out-hit by opponent 2-4 4 hits are tied 1-0 Hit 0 home runs 1-4 1 home run 2-0 2 home runs 4-0 3 home runs 0-0 Opponent lide on the runs 1-1 1 home run 1-0 3 home runs 1-0 1 home run 1-0 3 home runs 1-0 1 home run 1-0 3 home runs 1-0	6-9 Runs2-0
6-9 Runs	Opponent 0-2 Runs2-1
10+ Runs	3-5 Runs4-2 6-9 Runs1-1
HITTING Omaha 0-5 hits 1-2 6-9 hits 2-0 10-9 hits 2-1 6-9 hits 2-3 10+ hits 3-0 Out-hit by opponent 4-0 4-1 hits are tied 1-0 Hit 0 home runs 1-4 1 home run 2-0 2 home runs 4-0 3+ home runs 0-0 Opponent hit 0 home runs 1-1 1 home runs 1-0 2 home runs 1-0 3 home runs 1-0 Leave 0-5 runners on base 1-2 6-9 on base 3-2 10+ on base 3-0 Opponent leaves 0-5 runners on base 0-1 6-9 on base 3-1 10+ on base 3-1 5teals 0 bases 1-3 1 base 2-0 3 + bases 1-0 Opponent steals 0 bases 4-2 1 base 2-2 2 bases 1-0 3 + bases 0-0 <td>10+ Runs0-0</td>	10+ Runs0-0
HITTING Omaha 0-5 hits 1-2 6-9 hits 2-0 10-9 hits 2-1 6-9 hits 2-3 10+ hits 3-0 Out-hit by opponent 4-0 4-1 hits are tied 1-0 Hit 0 home runs 1-4 1 home run 2-0 2 home runs 4-0 3+ home runs 0-0 Opponent hit 0 home runs 1-1 1 home runs 1-0 2 home runs 1-0 3 home runs 1-0 Leave 0-5 runners on base 1-2 6-9 on base 3-2 10+ on base 3-0 Opponent leaves 0-5 runners on base 0-1 6-9 on base 3-1 10+ on base 3-1 5teals 0 bases 1-3 1 base 2-0 3 + bases 1-0 Opponent steals 0 bases 4-2 1 base 2-2 2 bases 1-0 3 + bases 0-0 <td>Scored in 1st Inning2-0 Opponent scored in 1st2-1</td>	Scored in 1st Inning2-0 Opponent scored in 1st2-1
HITTING Omaha 0-5 hits 1-2 6-9 hits 2-0 10-9 hits 2-1 6-9 hits 2-3 10+ hits 3-0 Out-hit by opponent 4-0 4-1 hits are tied 1-0 Hit 0 home runs 1-4 1 home run 2-0 2 home runs 4-0 3+ home runs 0-0 Opponent hit 0 home runs 1-1 1 home runs 1-0 2 home runs 1-0 3 home runs 1-0 Leave 0-5 runners on base 1-2 6-9 on base 3-2 10+ on base 3-0 Opponent leaves 0-5 runners on base 0-1 6-9 on base 3-1 10+ on base 3-1 5teals 0 bases 1-3 1 base 2-0 3 + bases 1-0 Opponent steals 0 bases 4-2 1 base 2-2 2 bases 1-0 3 + bases 0-0 <td>Scores first 4-1</td>	Scores first 4-1
Omaha 0-5 hits. 1-2 6-9 hits. 3-2 10+ hits. 2-0 Opponent 0-5 hits. 2-1 6-9 hits. 3-3 10+ hits. 3-0 Out-hit opponent. 4-0 Out-hit by opponent. 2-4 Hits are tied. 1-0 Hit 0 home runs. 1-4 1 home run. 2-0 2 home runs. 4-0 3+ home runs. 0-0 Opponent hit 0 home runs. 1-1 1 home runs. 1-0 3+ home runs. 1-0 Leave 0-5 runners on base. 3-2 10+ on base. 3-2 10+ on base. 3-2 10+ on base. 3-1 Steals 0 bases. 4-2 10+ on base. 3-1 Steals 0 bases. 1-3 1 base. 2-0 3+ bases. 4-0 Opponent steals 0 bases. 4-2 1 base. 2-1 2 bases. 1-0 3+ bases.	HITTING
10+ hits	Omaha 0-5 hits1-2
Opponent 0-5 hits 2-1 6-9 hits 2-3 10+ hits 3-0 Out-hit opponent 4-0 Out-hit by opponent 2-4 Hits are tied 1-0 Hit 0 home runs 1-4 1 home runs 4-0 2 home runs 4-0 3 + home runs 1-1 1 home run 4-3 2 home runs 1-0 1 home runs 1-0 2 home runs 1-0 2 home runs 1-0 3 home runs 1-0 4 home runs 1-0 4 home runs 1-0 4 home runs 1-0 4 home runs 1-0 5 home runs 1-0 4 home runs 1-0 5 home runs 1-0 6 home runs 1-1 1 home runs 1-0 6 home runs 1-0 6 home runs 1-1 1 home runs 1-1 1 home runs 1-1 1	6-9 hits3-2 10+ hits2-0
10+ hits	Opponent 0-5 hits2-1
Out-hit opponent 4-0 Out-hit by opponent 2-4 Hits are tied 1-0 Hit 0 home runs 1-4 1 home run 2-0 2 home runs 4-0 3 home runs 0-0 Opponent hit 0 home runs 1-1 1 home run 4-3 2 home runs 1-0 3 home runs 1-0 Leave 0-5 runners on base 1-2 6-9 on base 3-2 10+ on base 3-2 10+ on base 3-1 Steals 0 bases 1-3 1 base 2-0 3 bases 4-0 Opponent steals 0 bases 4-0 Opponent steals 0 bases 4-0 1 base 2-2 2 bases 1-0 3 + bases 0-0 FIELDING Turned 0 double plays 2-3 1 double plays 2-1 3 + double plays 2-1 1 error 2-0 2 errors 0-0	6-9 hits2-3 10+ hits3-0
Hit 0 home runs 1-4 1 home run 2-0 2 home runs 4-0 3+ home runs 0-0 Opponent hit 0 home runs 1-1 1 home run 4-3 2 home runs 1-0 3 home runs 1-0 3 home runs 1-0 Leave 0-5 runners on base 3-2 10+ on base 3-0 Opponent leaves 0-5 runners on base 4-2 10+ on base 3-1 Steals 0 bases 1-3 1 base 2-1 1 base 2-1 2 bases 2-2 3 hases 4-0 Opponent steals 0 bases 4-2 1 base 2-2 1 base 3-1 Steals 0 double play 2-0 3 hases 0-0 FIELDING Turned 0 double plays 3-3 1 double play 2-0 2 double plays 2-1 3 double plays 2-1 3 double plays 2-1 3 double plays 2-1 3 double plays 2-0 2 double plays 2-0 2 double plays 2-0 2 degrees 3-1 3 double plays 2-0 2 degrees 3-1 3 double plays 2-0 2 degrees 3-1 3 double plays 2-0 2 degrees 3-1 3 double plays 3-3 1 double plays 3-3 3 double plays 3-3	Out-hit opponent
1 home run. 2-0 2 home runs. 4-0 3 home runs. 4-0 3 home runs. 0-0 Opponent hit 0 home runs. 1-1 1 home run. 4-3 2 home runs. 1-0 3 home runs. 1-0 Eave 0-5 runners on base. 3-2 10+ on base. 3-2 10+ on base. 3-2 10+ on base. 3-1 Steals 0 bases. 1-3 1 base. 0-1 2 bases. 2-0 3 hases. 4-0 Opponent steals 0 bases. 4-2 2 bases. 1-0 3 hases. 0-0 Turned 0 double plays 2-2 2 bases. 1-0 3 houble plays 2-0 2 double plays 2-1 3 double plays 0-0 Made 0 errors. 5-4 1 error 2-0 Opponent made 0 errors. 4-2 Errors. 0-0 Opponent made 0 errors. 4-2 Error 3-2	
Opponent hit 0 home runs 1-1 1 home run 4-3 2 home runs 1-0 3+ home runs 1-0 6-9 on base 3-2 10+ on base 3-0 Opponent leaves 0-5 runners on base 0-1 6-9 on base 4-2 10+ on base 3-1 Steals 0 bases 1-3 1 base 0-1 2 bases 2-0 3+ bases 4-0 Opponent steals 0 bases 4-2 1 base 2-2 2 bases 1-0 3+ bases 0-0 FIELDING Turned 0 double plays 3-3 1 double play 2-0 2 double plays 2-1 3+ double plays 0-0 Made 0 errors 5-4 1 error 2-0 2 errors 0-0 Opponent made 0 errors 4-2	1 home run2-0 2 home runs4-0
2 home runs	
Leave 0-5 runners on base	1 home runs
6-9 on base	Leave 0-5 runners on base1-2
16-9 on base	6-9 on base3-2
10+ on base	6-9 on base4-2
1 base	10+ on base3-1
3+ bases. 4-0 Opponent steals 0 bases. 4-2 1 base 2-2 2 bases. 1-0 3+ bases. 0-0 FIELDING Turned 0 double plays 3-3 1 double plays 2-0 2 double plays 2-1 3+ double plays 0-0 Made 0 errors. 5-4 1 error 2-0 2 errors. 0-0 3+ errors. 0-0 Opponent made 0 errors 4-2 1 error 3-2	1 base0-1
Opponent steals 0 bases 4-2 1 base 2-2 2 bases 1-0 3+ bases 0-0 FIELDING Turned 0 double plays 3-3 1 double plays 2-0 2 double plays 2-1 3+ double plays 0-0 Made 0 errors 5-4 1 error 2-0 2 errors 0-0 3+ errors 0-0 Opponent made 0 errors 4-2 1 error 3-2	2 bases2-0 3+ bases4-0
2 bases	Opponent steals 0 bases4-2
3+ bases	1 base2-2
Turned 0 double plays	3+ bases0-0
1 double play 2-0 2 double plays 2-1 3+ double plays	Turned 0 double plays 3-3
Made 0 errors 5-4 1 error 2-0 2 errors 0-0 3+ errors 0-0 Opponent made 0 errors 4-2 1 error 3-2	1 double play2-0 2 double plays2-1 3+ double plays2-0
2 errors	Made 0 errors5-4
Opponent made 0 errors4-2 1 error3-2	2 errors0-0
1 error3-2	Opponent made 0 errors4-2
2 errors0-0	2 errors0-0
3+ errors0-0	3+ errors0-0

TEAM HIGHS ONGEST WIN STREAK 4 Games April 6 - 10 ONGEST LOSING STREAK 3 Games March 31 - April 4 [G1]								
LONGEST LOSING STREAK	4 Games							
LONGEST HOME LOSING STREAK LONGEST ROAD WINNING STREAK LONGEST ROAD LOSING STREAK LONGEST ROAD LOSING STREAK LARGEST MARGIN OF VICTORY LARGEST MARGIN OF DEFEAT	2 Games	April 6 - 7						
LONGEST ROAD LOSING STREAK	2 Games							
LARGEST MARGIN OF VICTORYLARGEST MARGIN OF DEFEAT	7 Runs	4/9 vs. Gwinnett (10-3 Win) 4/3 @ Columbus (3-0 Loss)						
LONGEST GAME, INNINGS	11 Innings	3/29 vs. Iowa (5-4 Win, 11 Innings)						
LONGEST GAME, TIME	3:13	4/6 @ Columbus (11-5 Win) 4/6 @ Columbus (11-5 Win)						
SHORTEST 9-INNING GAME, TIME	2:27	3/31 vs. lowa (2-0 Loss)						
SHORTEST GAME, TIME	4 Runs After Rottom 5th Inni							
LARGEST MARGIN OF LEAD SURRENDERED (LOSS	5)5 Runs, After Top 4th Inning	4/5/2024 @ Columbus (8-5 Loss)						
MOST ERRORS, TEAM	1 (2x)	Last: 4/9 vs. Gwinnett (10-3 Win) ast: Anthony Veneziano, 4/9 vs. Gwinnett (10-3 Win)						
LARGEST CROWD, HOME	4,035	3/29 vs. lowa (5-4 Win, 11 Innings)						
WARMEST FIRST PITCH	4,546	3/29 vs. Jowa (5-4 Win, 11 Innings)						
COLDEST FIRST PITCH	42 Degrees (2x)							
LONGEST GAME, INNINGS LONGEST GAME, TIME LONGEST 9-INNING GAME, TIME SHORTEST 9-INNING GAME, TIME SHORTEST GAME, TIME LARGEST COMEBACK WIN LARGEST MARGIN OF LEAD SURRENDERED (LOSS MOST ERRORS, TEAM MOST ERRORS, TEAM MOST ERRORS, TEAM MOST ERRORS, TEAM MOST ERRORS, TEAM MOST ERRORS, TEAM MOST ERRORS, TEAM MOST ERRORS, PLAYER LARGEST CROWD, HOME LARGEST CROWD, ROAD WARMEST FIRST PITCH STORM CHASERS 4/6 @ Columbus (11-5 Win) 11	SINGLE-GAME TEAM HIGHS	OPPONENT						
1/0 @ Coldinada (11 a Will)	MOST NONS SCONES, CAME	3 1/3 @ Coldinibus (6 3 2033)						
Last: 4/4 @ Columbus, G1 (3-0 Loss, 7 Inn.) 3 (2x) 4/6 @ Columbus (11-5 Win) 17	FEWEST HITS, GAME MOST HITS, GAME	3 4/4 @ Columbus, G2 (5-4 Win, 7 Inn.) 13 4/6 @ Columbus (11-5 Win)						
Last: 4/10 vs. Gwinnett (7-2 Win) 5 (2x)	MOST DOUBLES, GAME	4 (2x) Last: 4/6 @ Columbus (11-5 Win)						
4/9 vs. Gwinnett (10-3 Win) 2	MOST TRIPLES, GAME	1 (2x) Last: 4/4 @ Columbus, G2 (5-4 Win, 7 Inn.)						
Last: 4/10 vs. Gwinnett (7-2 Win) 2 (4x)	MOST HOME RUNS, GAME	3 4/9 vs. Gwinnett (10-3 Win) 20 4/6 @ Columbus (11-5 Win)						
4/6 @ Columbus (11-5 Win) 28 Last: 4/10 vs. Gwinnett (7-2 Win) 7 (3x)	MOST TOTAL BASES, GAME MOST EXTRA-BASE HITS, GAME	20 4/6 @ Columbus (11-5 Win) 5 (2x) Last: 4/6 @ Columbus (11-5 Win)						
Last: 4/9 vs. Gwinnett (10-3 Win) 10 (2x)	MOST RBI, GAME	8 4/5 @ Columbus (8-5 Loss)						
Last: 4/6 @ Columbus (11-5 Win) 10 (2x)	MOST RUNNERS LOB, GAME	14 4/6 @ Columbus (11-5 Win)						
4/6 @ Columbus (11-5 Win) 7 4/3 @ Columbus (3-0 Loss) 18	MOST WALKS, GAME MOST STRIKEOUTS, GAME	8 4/4 @ Columbus, G2 (5-4 Win, 7 Inn.) 13 4/9 vs. Gwinnett (10-3 Win)						
4/6 @ Columbus (11-5 Win) 8	FEWEST STRIKEOUTS, GAME	5 4/4 @ Columbus, G1 (3-0 Loss, 7 Inn.)						
Last: 4/6 @ Columbus (11-5 Win) 1 (2x)	MOST SACRIFICE FLIES, GAME	2 4/4 @ Columbus, G1 (3-0 Loss, 7 Inn.)						
4/6 @ Columbus (11-5 Win) 4	MOST STOLEN BASES, GAME MOST HIT BY PITCHES	2 4/4 @ Columbus, G2 (5-4 Win, 7 Inn.)						
Last: 4/10 vs. Gwinnett (7-2 Win) 1 (5x)	MOST HIT BY PITCHES MOST DOUBLE PLAYS GROUNDED INTO, GAME	2 4/4 @ Columbus, G1 (3-0 Loss, 7 Inn.) 2 (3x) 1 _{AST} : 4/6 @ Columbus (11-5 Win)						
STORM CHASERS	SINGLE-INNING TEAM HIGHS	OPPONENT						
2nd Inning: 4/9 vs. Gwinnett (10-3 Win) 6	MOST RUNS SCORED, INNING	6 4th Inning: 4/5 @ Columbus (8-5 Loss)						
5th to 8th Innings, /10 vs. Gwinnett (7-2 Win) 4	MOST CONSECUTIVE INNINGS SCORED	1						
2nd Inning: 4/9 vs. Gwinnett (10-3 Win) 7 4/9 vs. Gwinnett (10-3 Win) 12	MOST HITS, INNING MOST TOTAL BASES, INNING	6 4th Inning: 4/5 @ Columbus (8-5 Loss) 11 4th Inning: 4/5 @ Columbus (8-5 Loss)						
Last: 2nd Inning, 4/9 vs. Gwinnett (10-3 Win) 3 (2x)	MOST EXTRA-BASE HITS, INNING	3 (2x) Last: 4th Inning: 4/5 @ Columbus (8-5 Loss)						
6th Inning: 3/30 vs. Iowa (7-6 Win, 10 Inn.) 4	MOST WALKS, INNING	4 7th Inning: 4/6 @ Columbus (11-5 Win)						
STORM CHASERS	INDIVIDUAL OFFENSIVE HIGHS							
Last: Three on 4/6 @ Columbus (11-5 Win) 6 (3x) Last: Two on 4/10 vs. Gwinnett (7-2 Win) 2 (8x)	MOST PLATE APPEARANCES, GAME	6 Myles Straw, 4/6 @ Columbus (11-5 Win) 2 (5x) Last: Two on 4/5 @ Columbus (8-5 Loss)						
Last: Two on 4/10 vs. Gwifflett (7-2 Wiff) 2 (8x)	MOST RUNS SCORED, GAME MOST HITS, GAME	2 (5x) Last: Two on 4/5 @ Columbus (8-5 Loss) 3 (3x) Last: Johnathan Rodriguez, 4/6 @ Columbus (11-5 Win)						
Last: CJ Alexander, 4/7 @ Columbus (2-0 Win) 2 (3x)	MOST DOUBLES, GAME	2 Jhonkensy Noel, 4/3 @ Columbus (3-0 Loss)						
Last: Two on 4/9 vs. Gwinnett (10-3 Win) 1 (2x)	MOST TRIPLES, GAME	1 (2x) Last. Micah Pries, 4/4@ Columbus, G2 (5-4Win, 7 Inn.)						
Last: Two on 4/10 vs. Gwinnett (7-2 Win) 1 (10x) Last: Logan Porter, 4/9 vs. Gwinnett (10-3 Win) 7 (2x)	MOST HOME RUNS, GAME MOST TOTAL BASES, GAME	2 Sandy León, 4/9 vs. Gwinnett (10-3 Win) 8 Sandy León, 4/9 vs. Gwinnett (10-3 Win)						
Last: Logan Porter, 4/9 vs. Gwinnett (10-3 Win) 2 (6x)	MOST EXTRA-BASE HITS, GAME	2 (3x) Last: Sandy León, 4/9 vs. Gwinnett (10-3 Win)						
CJ Alexander, 3/29 vs. lowa (5-4 Win, 11 Inn.) 4	MOST RBI, GAME	3 (2x) Last: <u>Dom Nuñez</u> , 4/5 @ Columbus (8-5 Loss)						
Last: Tyler Tolbert, 4/10 vs. Gwinnett (7-2 Win) 2 (4x) Devin Mann, 4/3 @ Columbus (3-0 Loss) 4	MOST WALKS, GAME MOST STRIKEOUTS, GAME	2 (8x) Last: Daniel Schneemann, 4/6@Columbus (11-5Win) 4 BJ Murray Jr., 3/29 vs. lowa (5-4 Win, 11 Inn.)						
Last: Three on 4/10 vs. Gwinnett (7-2 Win) 1 (18x)	MOST STOLEN BASES, GAME	1 (6x) Last: Two on 4/4 @ Columbus, G2 (5-4 Win, 7 Inn.)						
Last: Cam Devanney, 4/6 @ Columbus (11-5 Win) 1 (2x)	MOST SACRIFICE FLIES, GAME	1 (4x) Last: Two on 4/4 @ Columbus, G1 (3-0 Loss, 7 Inn.)						
Last: Mike Brosseau, 4/10 vs. Gwinnett (7-2 Win) 1 (5x)	MOST HIT BY PITCHES, GAME	1 (5x) Last: Micah Pries, 4/7 @ Columbus (2-0 Win)						
Last: Mike Brosseau, 4/6 @ Columbus (11-5 Win) 1 (2x) STORM CHASERS	INDIVIDUAL PITCHING HIGHS	OPPONENT						
Andrew Hoffmann, 4/5 @ Columbus (8-5 Loss) 5	MOST RUNS ALLOWED, GAME	6 Huascar Ynoa, 4/9 vs. Gwinnett (10-3 Win)						
Andrew Hoffmann, 4/5 @ Columbus (8-5 Loss) 5	MOST EARNED RUNS ALLOWED, GAME	6 Huascar Ynoa, 4/9 vs. Gwinnett (10-3 Win)						
	FEWEST HITS ALLOWED, GAME (STARTER)							
Daniel Lynch IV, 3/29 vs. Iowa (5-4 Win, 11 Inn.) 9 Jonathan Bowlan, 4/9 vs. Gwinnett (10-3 Win) 2	MOST HOME PLINS ALLOWED, GAME	8 <u>Huascar Ynoa</u> , 4/9 vs. Gwinnett (10-3 Win) 1 (8x) Last: Two on 4/9 vs. Gwinnett (10-3 Win)						
Jonathan Bowlan, 4/9 vs. Gwinnett (10-3 Win) Jonathan Bowlan, 4/9 vs. Gwinnett (10-3 Win) 10	MOST HOME RUNS ALLOWED, GAME MOST STRIKEOUTS	7 (2x) Last: Will Dion, 4/5 @ Columbus (8-5 Loss)						
Jonathan Bowlan, 4/9 vs. Gwinnett (10-3 Win) 4	MOST CONSECUTIVE STRIKEOUTS	4 (3x) Last: Zak Kent, 4/7 @ Columbus (2-0 Win)						
John McMillon, 4/6 @ Columbus (11-5 Win) 4	MOST WALKS ALLOWED, GAME	3 (2x) Last: Ken Giles, 4/10 vs. Gwinnett (7-2 Win)						
Last: <u>William Fleming</u> , 4/7 @ Columbus (2-0 Win) 1 (5x) Last: <u>Steven Cruz</u> , 4/7 @ Columbus (2-0 Win) 2 (2x)	MOST HIT BATTERS, GAME MOST WILD PITCHES, GAME	1 (45) Last: Brian Moran, 4/10 vs. Gwinnett (7-2 Win) 1 (5x) Last: Taylor Widener, 4/9 vs. Gwinnett (10-3 Win)						
Jonathan Bowlan, 4/9 vs. Gwinnett (10-3 Win) 6.0	MOST INNINGS PITCHED (STARTER)	5.0 Thomas Pannone, 3/29 vs. Iowa (5-4 Win, 11 Inn.)						
Daniel Lynch IV, 4/6 @ Columbus (11-5 Win) 90	MOST PITCHES THROWN (STARTER)	76 Connor Gillispie, 4/6 @ Columbus (11-5 Win)						
Walter Pennington, 4/4@Columbus, G2 (5-4Win, 7lnn) 3.0 Luis Cessa, 3/30 vs. Iowa (7-6 Win, 10 Inn.) 49	MOST INNINGS PITCHED (RELIEVER) MOST PITCHES THROWN (RELIEVER)	3.1 Taylor Widener, 4/9 vs. Gwinnett (10-3 Win) 72 Taylor Widener, 4/9 vs. Gwinnett (10-3 Win)						
^ Indicates Storm Chasers Re		tes Storm Chasers Record Set						
	ove is Win/Loss Result for Storm Chasers, even in							

STATCAST LEADERS (Top 10)

							(10. 10)				
LONGE	ST MEASURED HOMER DI	STANCE	HIGHE	ST BATTED BALL EXIT VE	LOCITY		HIGHEST PITCH VELOCITY			HIGHEST PITCH SPIN RATE	
Player	Distance (Pitch, Pitcher)	Date	Player	Exit Velo (Batted Ball Type)	Date	Player	Pitch Velo (Pitch Result)	Date	Player	Spin Rate (Pitch Type)	Date
Logan Porter	427 (4-Seam FB vs. Huascar Ynoa)	4/9 vs. GWN	CJ Alexander	109.7 (Home Run vs. Keegan Thompso	n) 3/29 vs. IOW	Will Klein	99.9 (4-Seam FB, Called Ball)	4/4 @ COL	Jacob Wallace	3,281 (Cutter, Swinging Strike)	4/5 @ COL
CJ Alexander	401 (Slider vs. Taylor Widener)	4/9 vs. GWN	Drew Waters	109.7 (Single vs. Hayden Wesneski)	3/31 vs. IOW	Steven Cruz	99.6 (4-Seam FB, Strikeout Swinging)	4/7 @ COL	Dan Altavilla	3,273 (4-seam FB, Called Strike)	4/5 @ COL
John Rave	399 (Sweeper vs. Sam McWilliams)	3/30 vs. IOW	CJ Alexander	109.0 (Single vs. Hayden Wesneski)	3/31 vs. IOW	Will Klein	99.4 (4-Seam FB, Strikeout)	4/4 @ COL	Dan Altavilla	3,007 (4-seam FB, Called Ball)	4/5 @ COL
Cam Devanney	375 (Changeup vs. John Doxakis)	4/6 @ COL	CJ Alexander	108.6 (Home Run vs. Taylor Widene	r) 4/9 vs. GWN	Will Klein	99.4 (4-Seam FB, Fielders Choice)	4/4 @ COL	Dan Altavilla	3,004 (4-seam FB, Swining Strike)	4/5 @ COL
Logan Porter	374 (Sinker vs. Franco Aleman)	4/4@COL[G2]	CJ Alexander	108.4 (Lineout vs. Edwin Escobar)	3/29 vs. IOW	Will Klein	99.4 (4-Seam FB, Called Ball)	4/6 @ COL	Jacob Wallace	3,001 (Slider, Swinging Strike)	4/5 @ COL
CJ Alexander	361 (Curveball vs. Connor Gillispie)	4/6 @ COL	CJ Alexander	107.8 (Single vs. Huascar Ynoa)	4/9 vs. GWN	Will Klein	99.3 (4-Seam FB, Called Ball)	4/6 @ COL	Jacob Wallace	2,995 (Slider, Strikeout Swinging)	4/5 @ COL
			Cam Devanney	107.3 (Double vs. Erik Sabrowski)	4/6 @ COL	Will Klein	99.2 (4-Seam FB, Foul Ball)	4/4 @ COL	Dan Altavilla	2,991 (4-seam FB, Called Ball)	4/5 @ COL
			John Rave	107.0 (Home Run vs. Sam McWilliam	s) 3/30 vs. IOW	Steven Cruz	98.7 (4-Seam FB, Foul Ball)	4/7 @ COL	Jonah Dipoto	2,969 (Slider, Called Strike)	4/5 @ COL
			Devin Mann	106.7 (Flyout vs. Thomas Pannone)	3/29 vs. IOW	Will Klein	98.7 (4-Seam FB, Single)	4/6 @ COL	Jacob Wallace	2,965 (Slider, Called Strike)	3/30 vs. IOW
			Tyler Tolbert	106.7 (Groundout vs. Zak Kent)	4/3 @ COL	Will Klein	98.7 (4-Seam FB, Swinging Strike)	3/31 vs. IOW	Jacob Wallace	2,960 (Slider, Swinging Strike)	3/30 vs. IOW



THE LAST TIME OMAHA... June 13 to June 18, 2023 vs. Columbus June 6 to June 10, 2023 @ Indianapolis July 4 to July 7, 2019 vs. Nashville March 31 to April 2, 2023 @ Indianapolis August 28, 2022 vs. Scranton/Wilkes-Barre HAD 6 HITS IN ONE GAME

THREW A PERFECT GAME

THREW A 9-INNING NO-HITTER

6/20/1988 vs. Columbus (Luis Aquino, 2-0 win)

THREW A 7-INNING NO-HITTER

7/13/1990 @ lowa [G1] (Gene Walter, 3-0 win)

THREW A COMBINED NO-HITTER

4/17/1997 vs. Oklahoma City (Jim Converse and Allen McDill, 2-0 win)

THREW A COMBINED 1-HITTER (7 Innings)

Pitchers: Arnaldo Hernandez (8.0 IP), Gabe Speier (1.0 Ir)

THREW A COMBINED 1-HITTER (7 Innings)

Pitchers: Arnaldo Hernandez (8.0 IP), Gabe Speier (1.0 Ir)

THREW A COMBINED 2-HITTER (9 Innings)

Pitchers: Anthony Veneziano (5.0 IP), James McArthur (2.2 IP) & Walter Pennington (1.1 IP)

THREW A COMBINED 2-HITTER (7 Innings)

Pitchers: Danny Duffy (5.0 IP), Buddy Baumann (1.0 IP), Donnie Joseph (1.0 IP)

GOT NO-HIT (9 INNINGS)

Pitchers: Chris Smith, Sean Doolittle, Iuced Healy and Simon Castro,

GOT NO-HIT (LESS THAN 9 INNINGS)

Pitchers: Chris Smith, Sean Doolittle, Iuced Healy and Simon Castro,

GOT 1-HIT.

9/14/2023 vs. Indianapolis (4-1 Loss)

THREW A COMBINED 9-INNING SHUTOUT

#17/2024 @ Columbus (2-0 Win)

#17/2024 @ Columbus (2-0 Win)

#17/2024 @ Columbus (2-0 Win)

#18/2018 vs. Salt Lake and 8/9 and 8/10/2018 @ Round Rock(5-0.90,2-0)

#18/2018 vs. Salt Lake and 8/9 and 8/10/2018 @ Round Rock(5-0.90,2-0)

#18/2018 vs. Salt Lake and 8/9 and 8/10/2018 @ Round Rock(9-0 Win & 2-0 Win)

#18/2018 vs. Salt Lake and 8/9 and 8/10/2018 @ Round Rock(9-0 Win & 2-0 Win)

#18/2018 vs. Salt Lake and 8/9 and 8/10/2018 @ Round Rock(9-0 Win & 2-0 Win)

#18/2018 vs. Salt Lake and 8/9 and 8/10/2018 @ Round Rock(9-0 Win & 2-0 Win)

#18/2018 vs. Salt Lake and 8/9 and 8/10/2018 @ Round Rock(9-0 Win & 2-0 Win)

#18/2018 vs. Salt Lake and 8/9 and 8/10/2018 @ Round Rock(9-0 Win & 2-0 Win)

#18/2018 vs. Salt Lake and 8/9 and 8/10/2018 @ Round Rock(9-0 Win & 2-0 Win)

#18/2018 vs. Salt Lake and 8/9 and 8/10/2018 @ Round Rock(9-0 Win & 2-0 Win)

#18/2018 vs. Salt Lake and 8/9 and 8/10/2018 @ Round Rock(9-0 Win & 2-0 Win)

#18/2018 vs. Salt Lake and 8/9 and 8/10/2018 @ Round Rock(9-0 Win & 2-0 Win)

#18/2018 vs. Salt Lake and 8/9 and 8/10/2018 @ Round Rock(9-0 Win & 2-0 Win)

#18/2018 vs. Salt Lake and 8/9 and 8/10/2018 @ Round Rock(9-0 Win & 2-0 Win)

#18/2018 vs. Salt Lake and 8/9 and 8/10/2018 @ Round Rock(9-0 Win & 2-0 Win)

#18/2018 vs. Salt Lake and 8/9 and 8/10/2018 @ Round Rock(9-0 Win & 2-0 Win)

#18/2018 vs. Salt Lake and 8/9 and 8/10/2018 @ Round Rock(9-0 Win & 2-0 Win)

#18/2018 vs. Salt Lake and 8/9 and 8/10/2018 @ Round Rock(9-0 Win & 2-0 Win)

#18/2018 vs. Salt Lake and 8/9 and 8/10/2018 @ Round Rock(9-0 Win & 2-0 Win)

#18/2018 vs. Salt Lake and 8/9 and 8/10/2018 @ Round Rock(9-0 Win & 2-0 Win)

#18/2018 vs. Salt Lake and 8/9 and 8/10/2018 @ Round Rock(9-0 Win & 2-0 Win)

#18/2018 vs. Salt Lake and 8/9 and 8/10/2018 @ Round Rock(9-0 Win & 2-0 Win)

#18/2018 vs. Salt Lake and 8/9 and 8/10/2018 @ Round Rock(9-0 Win & 2-0 Win)

#18/2018 vs. Salt Lake and 8/9 and 8/10/2018 @ Round Rock(9-0 Win & 2-0 Win)

#18/2018 vs. Salt Lake and 8/9 and 8/10/2018 & Round Rock(9-

HAD A 11-GAME WINNING STREAK... HAD A 10-GAME WINNING STREAK... HAD A 9-GAME WINNING STREAK... HAD A 8-GAME WINNING STREAK... June 6 to June 18, 2023 June 5 to June 16, 2012 May 22 to June 1, 2021 May 23 to May 30, 2010 July 21 to July 26, 2015 August 25 to August 31, 2021

August 1 to August 12, 2023 August 6 to August 16, 2006April 28 to May 5, 2003June 6 to June 14, 2016April 20 to April 28, 2019May 4 to May 9, 2018

STRUCK OUT 19+ OPPOSING HITTERS STRUCK OUT 17+ OPPOSING HITTERS STRUCK OUT 15+ OPPOSING HITTERS STRUCK OUT 10+ OPPOSING HITTERS

7/4/2022 vs. Toledo (27)
7/4/2022 vs. Toledo (27)
7/4/2022 vs. Toledo (27)
7/4/2022 vs. Toledo (27)
4/6/2024 © Columbus (17)
4/10/2024 vs. Gwinnett (10)
8/7/2019 @ Reno (23)
8/7/2019 @ Reno (24)
9/1/2023 vs. Louisville (19)
9/1/2023 vs. Louisville (19)
4/6/2024 @ Columbus (13)

.....4/14/2022 vs. Louisville (14)9/6/2023 @ lowa (10)9/21/2023 @ Columbus (8) ...5/8/2007 vs. Sacramento (13) ...8/9/2023 vs. lowa (11) 4/4/2024 @ Columbus [G2] (8) WALKED 14+ TIMES IN ONE GAME

7/3/2022 vs. Toledo (9) 7/30/2022 vs. Toledo (9) 7/30/2023 @ Columbus (5) 9/23/2023 @ Columbus (3) 8/9/2023 vs. lowa (7) 9/1/2023 vs. Louisville (5) 9/9/2023 @ lowa (3)

SCORED 10+ RUNS IN AN INNING SCORED 3+ RUNS IN AN INNING SCORED 3+ RUNS IN AN INNING ALLOWED 10+ RUNS IN AN INNING ALLOWED 7+ RUNS IN AN INNING ALLOWED 3+ RUNS IN AN INNING ALLOWED 3+ RUNS IN AN EXTRA INNING

14 Runs -7/4/2023 vs. Toledo (20-6 win) 10 Runs - 8/22/2023 vs. St. Paul (14-4 win) 19 Runs - 8/9/2023 vs. Iowa (20-1 loss) 19 Runs - 8/9/2023 vs. Iowa (20-1 loss)

9/25/2021 and 9/26/2021 vs. Indianapolis (12-3 Win & 17-12 loss)
9/6/2023 @ lowa & 9/7/2023 @ lowa (11-7 win, 10-2 win)
5/4/2019 vs. Iowa (6-1 loss)
4/30/2018 @ lowa (10-3 loss)
8/22/2023 vs. St. Paul (14-4 win, 14 runs on 13 hits)

TURNED 6 DOUBLE PLAYS IN ONE GAME
TURNED 5 DOUBLE PLAYS IN ONE GAME
TURNED 4 DOUBLE PLAYS IN ONE GAME
TURNED 3+ DOUBLE PLAYS IN ONE GAME
5/9/2023 @ Scranton/Wilkes-Barre
TURNED 3+ DOUBLE PLAYS IN ONE GAME
9/1/2023 × Louisville 31
TURNED A TRIPLE PLAY
TURNED A TRIPLE PLAY
7/9/2023 @ Granton/Wilkes-Barre
7/9/2023 @ Granton/Wilkes-Barre
7/9/2023 @ Granton/Wilkes-Barre
7/9/2023 @ Granton/Wilkes-Barre
7/9/2023 @ Granton/Wilkes-Barre
7/9/2023 @ Granton/Wilkes-Barre
7/9/2023 @ Granton/Wilkes-Barre
7/9/2023 @ Granton/Wilkes-Barre
7/9/2023 @ Granton/Wilkes-Barre
7/9/2023 @ Granton/Wilkes-Barre
7/9/2023 @ Granton/Wilkes-Barre
7/9/2023 @ Granton/Wilkes-Barre
7/9/2023 @ Granton/Wilkes-Barre
7/9/2023 @ Granton/Wilkes-Barre
7/9/2023 @ Granton/Wilkes-Barre
7/9/2023 @ Granton/Wilkes-Barre
7/9/2023 @ Granton/Wilkes-Barre
7/9/2023 @ Granton/Wilkes-Barre
7/9/2023 @ Granton/Wilkes-Barre
7/9/2023 @ Granton/Wilkes-Barre
7/9/2023 @ Granton/Wilkes-Barre
7/9/2023 @ Granton/Wilkes-Barre
7/9/2023 @ Granton/Wilkes-Barre
7/9/2023 @ Granton/Wilkes-Barre
7/9/2023 @ Granton/Wilkes-Barre
7/9/2023 @ Granton/Wilkes-Barre
7/9/2023 @ Granton/Wilkes-Barre
7/9/2023 @ Granton/Wilkes-Barre
7/9/2023 @ Granton/Wilkes-Barre
7/9/2023 @ Granton/Wilkes-Barre
7/9/2023 @ Granton/Wilkes-Barre
7/9/2023 @ Granton/Wilkes-Barre
7/9/2023 @ Granton/Wilkes-Barre
7/9/2023 @ Granton/Wilkes-Barre
7/9/2023 @ Granton/Wilkes-Barre
7/9/2023 @ Granton/Wilkes-Barre
7/9/2023 @ Granton/Wilkes-Barre
7/9/2023 @ Granton/Wilkes-Barre
7/9/2023 @ Granton/Wilkes-Barre
7/9/2023 @ Granton/Wilkes-Barre
7/9/2023 @ Granton/Wilkes-Barre
7/9/2023 @ Granton/Wilkes-Barre
7/9/2023 @ Granton/Wilkes-Barre
7/9/2023 @ Granton/Wilkes-Barre
7/9/2023 @ Granton/Wilkes-Barre
7/9/2023 @ Granton/Wilkes-Barre
7/9/2023 @ Granton/Wilkes-Barre
7/9/2023 @ Granton/Wilkes-Barre
7/9/2023 @ Granton/Wilkes-Barre
7/9/2023 @ Granton/Wilkes-Barre
7/9/2023 @ Granton/Wilkes-Barre
7/9/2023 @ Granton/Wilkes-Barre
7/9/2023 @ Granton/Wilkes-Barre
7/9/2023 @ Granton/Wilkes-Barre
7/9/2023 @ Granton/Wilkes-Barre
7/9/2023 @ Gra

...Christian Encarnacion-Strand, 5/4/2023 vs. LouisvilleMatt McClain, 5/4/2023 vs. Louisville OPPOSING HITTER HAD A 3-HOMER GAME.....OPPOSING HITTER HIT FOR THE A CYCLE.....

THE LACT TI	BAE ABLOR	MAHA HITTER
IRFIASIII	NIF AN UN	IAHA HILIFK.

	Tyler Gentry, 9/16/2023 vs. İndianapolis CJ Alexander, 4/9/2024 vs. Gwinnett
HIT 2 HOME RUNS IN ONE GAME	Ryan McBroom, 6/13/2021 @ St. Paul Nick Pratto, 9/1/2023 vs. Louisville
HIT 2 TRIPLES IN ONE GAME	Angel Franco, 5/6/2016 @ lowa

HIT A GRAND SLAM
HIT AN INSIDE-THE PARK HOME RUN
LED OFF A HOME GAME WITH A HOME RUN
LED OFF A ROAD GAME WITH A HOME RUN
HIT A PINCH-HIT HOME RUN
HIT A WALK-OFF HOME RUN
HIT A WALK-OFF GRAND SLAM
HIT A WALK-OFF HOME HOME Adeiny Hechavarría, 6/22/2023 @ Rochester
John Rave, 6/18/2023 vs. Columbus
Nate Eaton, 6/17/2023 vs. Columbus
Drew Waters, 8/16/2022 @ Louisville
Elier Hernández, 5/22/2019 vs. lowa
Nate Eaton, 5/31/2022 vs. Indianapolis
Jimmy Govern, 5/7/2022 Vs. Columbus
Chad Santos, 8/23/2005 vs. New Orleans
Jimmy Paredes, 5/12/2014 vs. New Orleans

Mike Moustakas, 8/30/2010 vs. Round Rock Brett Eibner, 4/9/2014 vs. Memphis Jimmy Paredes, 5/12/2014 vs. New Orleans Brett Hayes, 4/14/2013 vs. Nashville Freddy Fermin, 4/8/2023 vs. Toledo Edward Olivares, 8/15/2023 @ Toledo CJ Alexander, 3/29/2024 vs. Iowa

..Brett Eibner, 5/12/2014 vs. New OrleansMaikel Garcia, 9/15/2022 @ Columbus CJ Alexander, 4/9/2024 vs. Gwinnett

STOLE 4 BASES IN ONE GAME. STOLE 3 BASES IN ONE GAME. STOLE 2 BASES IN ONE GAME. STOLE HOME.....

STRUCK OUT 5 TIMES IN ONE GAME STRUCK OUT 4 TIMES IN ONE GAME STRUCK OUT 3 TIMES IN ONE GAMEDrew Waters, 8/10/2022 @ ToledoDevin Mann, 4/3/2024 @ Columbus Pratto & Cam Devanney, 4/9/2024 vs. Gwinnett

......Nicky Lopez, 7/27/2018 @ FresnoTyler Gentry, 9/6/2023 @ lowa ..Drew Waters, 4/6/2024 @ Columbus

REACHED BASE IN EVERY TRIP TO THE PLATE (6 PA) REACHED BASE IN EVERY TRIP TO THE PLATE (5 PA) REACHED BASE IN EVERY TRIP TO THE PLATE (4 PA) REACHED BASE IN EVERY TRIP TO THE PLATE (3 PA) Brett Eibner, 4/9/2014 vs. Memphis ——Tyler Gentry, 9/6/2023 @ lowa ——John Rave, 7/28/2023 @ Columbus Angelo Castellano, 9/20/2023 @ Columbus

Brett Eibner: 5th inning, 5/12/2015 vs. Memphis Clay Dungan: 6th inning, 6/26/2022 vs. Columbus Angelo Castellano: 3rd Inning, 7/2/2023 vs. Jowa [61] Samad Taylor: 5th Inning, 6/8/2033 @ Indianapolis Angelo Castellano: 3rd Inning, 7/2/2023 vs. Jowa [61] ... Dairon Blanco & Samad Taylor: 5th Inning, 6/8/2023 @ Indianapolis

HIT HOME RUNS IN 6 STRAIGHT GAMES.
HIT HOME RUNS IN 6 STRAIGHT GAMES.
HIT HOME RUNS IN 6 STRAIGHT GAMES.
HIT HOME RUNS IN 8 STRAIGHT GAMES.
HIT HOME RUNS IN 3 STRAIGHT GAMES.
HIT HOME RUNS IN BOX CATO-BACK GAMES.
HIT HOME RUNS IN BOX CATO-BACK GAMES.
HIT HOME RUNS IN BOX HOME OF A DOUBLEHEADER.
HIT HOME RUNS FROM BOTH SIDES OF THE PLATE, GAME.
HIT HOME RUNS FROM BOTH SIDES OF THE PLATE, GAME.
HIT HOME RUNS FROM SONSECUTIVE INNINGS.
HIT HOME RUNS IN THREE CONSECUTIVE AT-BATS.

Frank Schwindel, 20 Games: July 22 to August 13, 2018 Frank Schwindel, 20 Games: July 22 to August 13, 2018 Frank Schwindel, 20 Games: July 22 to August 13, 2018 Dairon Blanco, 15 Games: May 15 to July 10, 2022 "Nick Loftin, 12 Games: May 16 to May 30, 2023 "Samad Taylor, 11 Games: June 1 to June 15 2023

HAD A 40+ GAME REACHED BASE STREAK HAD A 35 TO 39 GAME REACHED BASE STREAK. HAD A 30 TO 34 GAME REACHED BASE STREAK. HAD A 25 TO 29 GAME REACHED BASE STREAK HAD A 25 TO 24 GAME REACHED BASE STREAK HAD A 20 TO 24 GAME REACHED BASE STREAK

THE LAST TIME AN OMAHA PITCHER.

THREW A 1-HITTER (9 Innings)THREW A 1-HITTER (7 Innings)	Luis Mendoza, 7/18/2011 @ Memphis
THREW A 2-HITTER (9 Innings) THREW A 2-HITTER (7 Innings)	Jeff Suppan, 6/21/2011 @ Nashville Arnaldo Hernandez, 7/21/2018 vs. Round Rock [G1'
THREW A Q-INNING COMPLETE GAME SHUTOUT	Luis Mendoza 7/18/2011 @ Memphis

.......Luis Mendoza, 7/18/2011 @ MemphisJake Kalish, 7/2/2018 vs. Nashville [G1] .Anthony Lerew, 8/31/2010 vs. Round Rock

Arnaldo Hernandez, 8/15/2018 vs. Oklahoma City John Lannan, 6/16/2016 @ Oklahoma City — Austin Cox, 8/28/2022 vs. Scranton/WB [61] — Matt Wright, 8/8/2008 @ Nashyille [62] — Trevor Oaks, 8/6/2018 vs. Salt Lake THREW A 9-INNING COMPLETE GAME THREW AN 8-INNING COMPLETE GAM THREW A 7-INNING COMPLETE GAME THREW A 6-INNING COMPLETE GAME THREW A 5-INNING COMPLETE GAME

STRUCK OUT 12 IN A GAME STRUCK OUT 11 IN A GAME STRUCK OUT 10 IN A GAMEJakob Junis, 5/26/2017 @ NashvilleJohn Lamb, 7/9/2014 vs. Iowa .Jonathan Bowlan, 4/9/2024 vs. Gwinnett WALKED 7 IN A GAME .. Josh Staumont, 5/24/2017 @ Nashville

.Andrew Hoffmann, 8/20/2023 @ Toledo Drew Parrish, 8/3/2023 @ LouisvilleMatt Wright, 8/18/2007 vs. AlbuquerqueAusfin Cox, 5/31/2023 vs. Memphis .Andrew Hoffmann, 9/1/2023 vs. LouisvilleMax Castillo, 7/28/2023 @ ColumbusJonathan Bowlan, 4/9/2024 vs. Gwinnett ALLOWED 6 HOME RUNS IN A GAME ALLOWED 5 HOME RUNS IN A GAME ALLOWED 4 HOME RUNS IN A GAME ALLOWED 3 HOME RUNS IN A GAME ALLOWED 2 HOME RUNS IN A GAME

.....Brett Tomko, 5/8/2014 @ Round Rock (127)Luke Farrell, 6/8/2017 vs. Nashville (116)Christian Binford, 9/3/2017 vs. lowa (110) .Anthony Veneziano, 8/10/2023 vs. lowa (104) ...Jonathan Bowlan, 9/10/2023 @ lowa (95)Daniel Lynch IV, 4/6/2024 @ Columbus (90)

THREW A QUALITY START
WON HIS OMAHA DEBUT
STRUCK OUT 4 IN AN INNING
THREW A AN IMMACULATE INNING.
WAS A POSITION PLAYER. Jonathan Bowlan, 4/9/2024 vs. Gwinnett Jacob Wallace, 3/30/2024 vs. Iowa Walter Pennington, 8th Inning – 8/22/2023 vs. St. Paul Anthony Swarzak, 9th Inning – 6/3/2021 vs. Iowa Angelo Castellano, 8/9/023 vs. Iowa





GAMES SUMMARY

After-Inning Records										
	LEADING	TRAILING	TIED							
After 1 Inning	2-0	2-1	3-3							
AFTER 2 INNINGS	4-0	1-1	2-3							
AFTER 3 INNINGS	5-0	1-3	0-1							
AFTER 4 INNINGS	5-0	1-4	0-0							
AFTER 5 INNINGS	6-0	1-4	0-0							
After 6 Innings	5-0	2-4	0-0							
AFTER 7 INNINGS	5-0	1-3	0-0							
AFTER 8 INNINGS	5-0	0-3	1-0							

	LEADING	TRAILING	TIED
AFTER 1 INNING	2-0	2-1	3-3
After 2 Innings	4-0	1-1	2-3
AFTER 3 INNINGS	5-0	1-3	0-1
AFTER 4 INNINGS	5-0	1-4	0-0
AFTER 5 INNINGS	6-0	1-4	0-0
After 6 Innings	5-0	2-4	0-0
After 7 Innings	5-0	1-3	0-0
After 8 Innings	5-0	0-3	1-0

	STORM CHASERS	BIG Inn	IINGS
	DATE	INNING	RUNS
,	4/9 vs. Gwinnett	▼ 2	6
,	4/5 @ Columbus	4	5

Score By Innings												
	1	2	3	4	5	6	7	8	9	10	11+	TOTAL
Storm Chasers	4	10	6	7	7	9	5	2	0	1	1	52
<u>Opponents</u>	4	2	5	6	7	6	5	1	4	0	0	40
Difference	0	8	1	1	0	3	0	1	-4	1	1	12
Score by Innings v. Gwinnett	1	2	3	4	5	6	7	8	9	10	11+	TOTAL
Omaha	0	7	5	1	1	1	1	1	0	0	0	17
Gwinnett	1	0	1	0	1	0	1	1	0	0	0	5
vs. Gwinnett Difference	-1	7	4	1	0	1	0	0	0	0	0	12

	_	-	-	-	_	-	-	-	-		
Multi-Run Innings											
	2	3	4	5	6	7	8	9	10+	TOTAL	
Storm Chasers	5	6	-	1	1	-	-	-	-	13	
Opponents	4	2	2	-	1	-	-	-	-	9	

RECORD BY RUNS SCORED/ALLOWED														
RUNS	0	1	2	3	4	5	6	7	8	9	10	11	12	13+
Scored	0 - 3	0 - 0	1 - 0	0 - 0	0 - 0	2 - 1	0 - 0	2 - 0	0 - 0	0 - 0	1 - 0	1 - 0	0 - 0	0 - 0
ALLOWED	1 - 0	0 - 0	1 - 1	1 - 2	2 - 0	1 - 0	1 - 0	0 - 0	0 - 1	0 - 0	0 - 0	0 - 0	0 - 0	0 - 0

Record By Margin of Victory/Defeat											
1 Run	2 Runs	3 Runs	4 Runs	5 Runs	6 Runs	7 Runs	8 Runs	9 Runs	10+ Runs		
3-0	1-1	0-3	0-0	1-0	0-0	1-0	1-0	0-0	0-0		

2024 STORM CHASERS MONTH BY MONTH

										ŀ	{ TT	NG											
MONTH	AVG	G	AB	R	Н	TB	2B	3B	HR	RBI	BB	IBB	SO	SB	CS	OBP	SLG	OPS	SAC	SF	HBP	GIDP	LOB
March	.215	3	107	12	23	33	4	0	2	11	12	0	30	3	0	.298	.308	.606	1	1	1	1	26
APRIL	.263	8	259	40	68	118	22	2	8	39	27	0	100	15	3	.340	.456	.796	1	1	4	1	54
MAY																							
JUNE																							
JULY AUGUST																							
SEPTEMBER																							
TOTAL	.249	11	366	52	91	151	26	2	10	50	39	0	130	18	3	.328	.413	.741	2	2	5	2	80
										P	ITCHI	ING											
MONTH	W	L	ERA	G	GS	CG	SH0	GF	HLD	SV	SVO	IP	Н	R	ER	HR	НВ	BB	SO	WP	BK	WHIP	AVG
March	2	1	3.60	3	3	0	0	3	1	0	1	30.0	28	12	12	4	1	12	33	2	0	1.33	.259
APRIL	5	3	3.88	8	8	0	1	8	2	2	3	65.0	55	28	28	8	4	37	69	8	1	1.42	.227
MAY																							
JUNE																							
JULY																							
AUGUST SEPTEMBER																							

2024 WALK-OFF TRACKER (2 FOR, 0 AGAINST) **GAME**# DATE **OPPONENT** FINAL (INN.) **PLAYER WINNING RUN** PITCHER (# IN '24) HOW OUTS W, 5-4 (11) W, 7-6 (10) Passed ball by Joe Hudson Sacrifice fly to CF, Mann scores Riley Martin March 29 vs. lowa **Cam Devanney Cam Devanney** March 30 vs. Iowa Mike Brosseau **Devin Mann** Colten Brewer

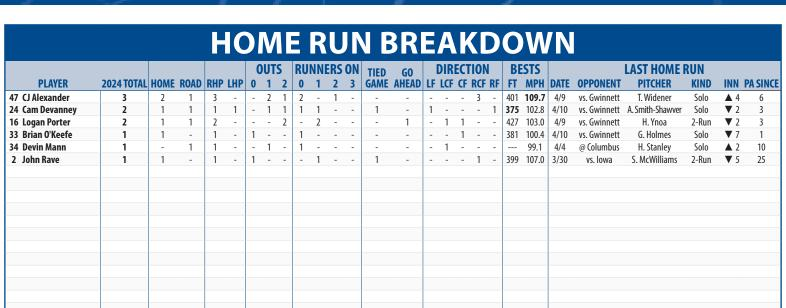
Bold Indicates Omaha Walk-Off Win

2024 STORM CHASERS EJECTIONS (4

WHO (Position) / # IN 2021 CJ Alexander (First Base) / 1st UMPIRE (Position)
Ray Valero (First Base Umpire) INNING WHY DATE Saturday, March 30 vs. Iowa Safe/Out Call at first base (5-3 groundout)

10





				Innin	IG D ISTRIE	BUTION				
1st Inning	2nd Inning	3rd Inning	4th Inning	5th Inning	6th Inning	7th Inning	8th Inning	9th Inning	10th Inning	11th Inning
-	1	1	1	1	1	1	-	-	-	-

	Notable Storm Chasers Home Runs												
BACK-TO-B	ACK HOMERS (0)	2-HOMER G	AMES (0)	3-HOMER GA	AMES (0)	GRAND SLAMS (0)							
PLAYERS	DATE/OPPONENT (INN.)	PLAYER (CAREER NO.)	DATE/OPPONENT	PLAYER (CAREER NO.)	DATE/OPPONENT	PLAYER (CAREER NO.)	DATE/OPPONENT (INN.)						

LEADOFF HO	MERS (0)	INSIDE-THE PA	RK HOMERS (0)	PINCH-HIT I	HOMERS (0)	WALK-OFF	HOMERS (0)
PLAYER (CAREER NO.)	DATE/OPPONENT	PLAYER (CAREER NO.)	DATE/OPPONENT (INN.)	PLAYER (CAREER NO.)	DATE/OPPONENT (INN.)	PLAYER	DATE/OPPONENT

HOME RUN SITUATION	# OF	DATE OF LAST	BATTER ('24 HR #)	PITCHER	COUNT	RUNNERS ON	OUTS	INNING	SCORE @ HR	FINAL				
GO-AHEAD HOME RUN	1	April 4 @ Columbus	Logan Porter (1)	Franco Aleman	1-0	1	2	A 7	5-4	W, 5-4 (7)				
GAME-TYING HOME RUN	1	April 10 vs. Gwinnett	Cam Devanney (2)	AJ Smith-Shawver	0-1	0	2	▼ 2	1-1	W, 7-2				
	Notable Opposing Home Runs													
RACK-TO-RACK I	IOMERS (O)	2-HOMER GAMES (1)	3-H(OMER GAME	S (n)		GRA	ND SLAMS (0)					

BACK-T	O-BACK HOMERS (0)	2-HOMER G	AMES (1)	3-HOMER GA	AMES (0)	GRAND	SLAMS (0)
PLAYERS	DATE/OPPONENT (INN.)	PLAYER (CAREER NO.)	DATE/OPPONENT	PLAYER (CAREER NO.)	DATE/OPPONENT	PLAYER	DATE/OPPONENT (INN.)
		Sandy León (2nd)	4/9 vs. Gwinnett	-			

LEADOFF	HOMERS (0)	INSIDE-THE I	PARK HOMERS (0)	PINCH-H	IT HOMERS (0)	WALK-OF	F HOMERS (0)
PLAYER	DATE/OPPONENT	PLAYER	DATE/OPPONENT (INN.)	PLAYER	DATE/OPPONENT (INN.)	PLAYER	DATE/OPPONENT





GAME-BY-GAME RESULTS



1	GM#	MARCH	O PPONENT	Score	Record	STANDINGS, DIV	Win	Loss	Save	Темр.	1sт Р ітсн	Тіме	Атт.	Номе Атт.	R	Н	HASERS E LO	_	Н		LO
Mile April	2.	3/30	IOWA	W, 7-6 (10	2 - 0	^T 1st +0.5	J. Wallace (1-0)	C. Brewer (0-1)	-	52°	2:08 PM	3:11	2,024	6,059	7	9	1 8	6	10	0	10
Section Property	3.	3/31													3 WHI	P, .259 <i>I</i>	WG	2			5
Second Control 1.5	GM#	APRIL	O PPONENT	Score	RECORD	Standings, div	Win	Loss	Save	TEMP.	1sт Р ітсн	TIME	Атт.	Номе Атт.				R			LO
5. 4942 Columbia								J. Bowlan (0-1)	N. Enright (1)	49°		2:30	2.598		0	3	0 7	3	6	1	10
7. 1. 1. 1. 1. 1. 1. 1.	5.	4/4 G1	@ Columbus	L, 3-0 (7)	2 - 3	т12тн -2.0	J. Barria (1-0)	A. Veneziano (0-1)	T. Burns (1)	42°	6:42 PM	1:50 (2:20)	-		0	3	0 3	3	4	0	6
19																		_			
18. 698 General 18. 19. 6-14 2n - 1.5 Learlain 6 R. Rana 6 1.5 1.0									- D. Altavilla (1)												
1.	10.	4/9	GWINNETT	W, 10-3	6 - 4	^т 4тн -1.5	J. Bowlan (1-0)	H. Ynoa (0-1)	-	56°	12:07 PM	2:29	1,432		10	14	1 5	3	7	1	6
15				W, 7-2	7 - 4	^T 2ND -0.5	A. Hoffmann (1-1)	A. Smith-Shawver (0-1)	-	69°		2:34	2,048	11,369	7	10	0 10	2	9	1	7
1-	13.	4/12	GWINNETT								6:35 PM CT										
17.																					
13.			-																		
20			-																		
17.			-															\perp			
11	21.	4/21	@ Nashville								2:05 PM CT										
24 475 ROMANPICES S.S.P. H.C. S.S.																		+			
26	24.																				
APRIL Initial Results ID		4/27																			
## APRIL Hitting Results IBO / APRIL Priching																		-			
MAY Orwant Sout Room Stammon, and Win Lock Sout Tare Tare Nov. Room	20.	1750	@ IOWG				API	RIL Hitting Results: TBD // A	APRIL Pitching Resu	ults: TBD	0.50 T W CT				CT	ODM C	HACEDO		ODD	ONENT	
130 572 # # # # # # # # #			O PPONENT	Score	RECORD	Standings, div	Win	Loss	Save	TEMP.		Тіме	Атт.	Номе Атт.				R			LO
131 5/3 #																		-			
33	31.	5/3	@ lowa								7:08 PM CT										
34 577 MCCSOMMILE 126 PMCT 126 PMC																		+			
MGSSWMILE	34.	5/7	JACKSONVILLE								6:35 PM CT										
38 571																		+			
39, 5/12 MCKSMMLE	37.	5/10	JACKSONVILLE								7:05 PM CT										
41. 5/15 @ St. Paul																					
42			-																		
44. 5/18 63.5 Paul 2.07 PM CT 46. 5/21 COLUMBUS 6.35 PM CT 47. 5/22 COLUMBUS 6.35 PM CT 48. 5/23 COLUMBUS 6.35 PM CT 48. 5/23 COLUMBUS 6.35 PM CT 48. 5/23 COLUMBUS 6.35 PM CT 49. 5/24 COLUMBUS 5.35 PM CT 5/24 COLUMBUS 5/35 PM CT	42.	5/16	@ St. Paul								6:37 PM CT										
45																		+			
48,	45.	5/19	@ St. Paul								2:07 PM CT										
49, 5/24 COLUMBUS 6.35 PM.CT																		+			
50. 5/25 COLUMBUS CASE											6:35 PM CT										
S.15 PM CT S.1	50.	5/25	COLUMBUS								6:05 PM CT										
5.3 5/29 @ Indianapolis																					
STORM CHASENS STANDINGS, DIV LOSS SAVE TEMP. TIME ATT. HOME ATT. R H E LO	53.	5/29	@ Indianapolis								5:35 PM CT										
STORM CHASERS OPPONENT SCORE RECORD STANDINGS, DIV WIN LOSS SAVE TEMP. TST PITCH TIME ATT. HOME ATT. R H E LO R H E LO S SS SP MICT STANDINGS STANDI																		+			
Company Comp							M	AY Hitting Results: TBD // A	MAY Pitching Resul	ts: TBD					ÇT	ORM C	HASERS		OPP	ONENT	
57. 6/2 @ Indianapolis 1235 PMCT 58. 6/4 MEMPHIS 7:05 PM CT 59. 6/5 MEMPHIS 7:05 PM CT 60. 6/6 MEMPHIS 7:05 PM CT 61. 6/7 MEMPHIS 6:05 PM CT 62. 6/8 MEMPHIS 6:05 PM CT 63. 6/9 MEMPHIS 6:05 PM CT 64. 6/11 © Toledo 6:05 PM CT 65. 6/12 @ Toledo 6:05 PM CT 66. 6/13 © Toledo 6:05 PM CT 67. 6/14 @ Toledo 6:05 PM CT 68. 6/15 @ Toledo 6:05 PM CT 69. 6/16 @ Toledo 6:05 PM CT 70. 6/18 LOUISVILLE 1:05 PM CT 72. 6/20 LOUISVILLE <td></td> <td></td> <td></td> <td>Score</td> <td>RECORD</td> <td>Standings, div</td> <td>Win</td> <td>Loss</td> <td>Save</td> <td>TEMP.</td> <td></td> <td>Тіме</td> <td>Атт.</td> <td>Номе Атт.</td> <td></td> <td></td> <td></td> <td>R</td> <td></td> <td></td> <td>LO</td>				Score	RECORD	Standings, div	Win	Loss	Save	TEMP.		Тіме	Атт.	Номе Атт.				R			LO
58. 6/4 MEMPHIS 7:05 PM CT 59. 6/5 MEMPHIS 7:05 PM CT 60. 6/6 MEMPHIS 7:05 PM CT 61. 6/7 MEMPHIS 6:05 PM CT 62. 6/8 MEMPHIS 6:05 PM CT 63. 6/9 MEMPHIS 5:05 PM CT 64. 6/11 @ Toledo 6:05 PM CT 65. 6/12 @ Toledo 6:05 PM CT 66. 6/13 @ Toledo 6:05 PM CT 68. 6/15 @ Toledo 6:05 PM CT 68. 6/15 @ Toledo 6:05 PM CT 69. 6/16 @ Toledo 6:05 PM CT 69. 6/16 @ Toledo 6:05 PM CT 69. 6/16 @ Toledo 6:05 PM CT 70. 6/18 LOUISVILLE 1:05 PM CT 72. 6/20 LOUISVILLE 7:05 PM CT 74. 6/22 LOUISVILLE 6:05 PM CT 75. 6/23 LOUISVILLE <td></td> <td></td> <td></td> <td></td> <td></td> <td></td> <td></td> <td></td> <td></td> <td></td> <td></td> <td></td> <td></td> <td></td> <td></td> <td></td> <td></td> <td></td> <td></td> <td></td> <td></td>																					
60. 6/6 MEMPHIS 7:05 PM CT 61. 6/7 MEMPHIS 7:05 PM CT 62. 6/8 MEMPHIS 6:05 PM CT 63. 6/9 MEMPHIS 6:05 PM CT 64. 6/11 @ Toledo 6:05 PM CT 65. 6/12 @ Toledo 6:05 PM CT 66. 6/13 @ Toledo 6:05 PM CT 67. 6/14 @ Toledo 6:05 PM CT 68. 6/15 @ Toledo 6:05 PM CT 69. 6/16 @ Toledo 6:05 PM CT 70. 6/18 LOUISVILLE 12:05 PM CT 71. 6/19 LOUISVILLE 7:05 PM CT 72. 6/20 LOUISVILLE 7:05 PM CT 73. 6/21 LOUISVILLE 7:05 PM CT 74. 6/22 LOUISVILLE 7:05 PM CT 75. 6/23 LOUISVILLE 5:05 PM CT	58.	6/4	MEMPHIS								7:05 PM CT										
62. 6/8 MEMPHIS 63. 6/9 MEMPHIS 64. 6/11 @ Toledo 65. 6/12 @ Toledo 66. 6/13 @ Toledo 66. 6/13 @ Toledo 67. 6/14 @ Toledo 68. 6/15 @ Toledo 69. 6/16 @ Toled																					
63. 6/9 MEMPHIS 64. 6/11 @ Toledo 65. 6/12 @ Toledo 66. 6/33 @ Toledo 67. 6/14 @ Toledo 68. 6/15 @ Toledo 69. 6/16 @ Toledo 69. 6/16 @ Toledo 69. 6/16 @ Toledo 69. 6/16 @ Toledo 69. 6/18 LOUISVILLE 7.05 PM CT 71. 6/19 LOUISVILLE 7.05 PM CT 72. 6/20 LOUISVILLE 73. 6/21 LOUISVILLE 74. 6/22 LOUISVILLE 75. 6/23 LOUISVILLE 75. 6/23 LOUISVILLE 75. 6/23 LOUISVILLE 75. 6/23 LOUISVILLE																					
65. 6/12 @ Toledo 6:05 PM CT 66. 6/13 @ Toledo 6:05 PM CT 67. 6/14 @ Toledo 6:05 PM CT 68. 6/15 @ Toledo 6:05 PM CT 69. 6/16 @ Toledo 6:05 PM CT 70. 6/18 LOUISVILLE 12:05 PM CT 71. 6/19 LOUISVILLE 7:05 PM CT 72. 6/20 LOUISVILLE 7:05 PM CT 73. 6/21 LOUISVILLE 7:05 PM CT 74. 6/22 LOUISVILLE 6:05 PM CT 75. 6/23 LOUISVILLE 5:05 PM CT	63.	6/9	MEMPHIS								5:05 PM CT										
66. 6/13 @ Toledo 6:05 PM CT 67. 6/14 @ Toledo 6:05 PM CT 68. 6/15 @ Toledo 6:05 PM CT 69. 6/16 @ Toledo 6:05 PM CT 70. 6/18 LOUISVILLE 12:05 PM CT 71. 6/19 LOUISVILLE 7:05 PM CT 72. 6/20 LOUISVILLE 7:05 PM CT 73. 6/21 LOUISVILLE 7:05 PM CT 74. 6/22 LOUISVILLE 6:05 PM CT 75. 6/23 LOUISVILLE 5:05 PM CT																					
68. 6/15 @ Toledo 6:05 PM CT 69. 6/16 @ Toledo 1:05 PM CT 70. 6/18 LOUISVILLE 12:05 PM CT 71. 6/19 LOUISVILLE 7:05 PM CT 72. 6/20 LOUISVILLE 7:05 PM CT 73. 6/21 LOUISVILLE 6:05 PM CT 74. 6/22 LOUISVILLE 6:05 PM CT 75. 6/23 LOUISVILLE 5:05 PM CT	66.	6/13	@ Toledo								6:05 PM CT										
69. 6/16 @ Toledo 1:05 PM CT 70. 6/18 LOUISVILLE 12:05 PM CT 71. 6/19 LOUISVILLE 7:05 PM CT 72. 6/20 LOUISVILLE 7:05 PM CT 73. 6/21 LOUISVILLE 6:05 PM CT 74. 6/22 LOUISVILLE 6:05 PM CT 75. 6/23 LOUISVILLE 5:05 PM CT																					
71. 6/19 LOUISVILLE 7:05 PM CT 72. 6/20 LOUISVILLE 7:05 PM CT 73. 6/21 LOUISVILLE 7:05 PM CT 74. 6/22 LOUISVILLE 6:05 PM CT 75. 6/23 LOUISVILLE 5:05 PM CT	69.	6/16	@ Toledo								1:05 PM CT										
73. 6/21 LOUISVILLE 7:05 PM CT 74. 6/22 LOUISVILLE 6:05 PM CT 75. 6/23 LOUISVILLE 5:05 PM CT	71.	6/19	LOUISVILLE								7:05 PM CT										
74. 6/22 LOUISVILLE 6:05 PM CT 75. 6/23 LOUISVILLE 5:05 PM CT																					
	74.	6/22	LOUISVILLE								6:05 PM CT										
Defined intended resource (1997) Defined a resource (1997)	75.	6/23	LOUISVILLE				1st HA	LEF Hitting Results: TBD // 1	st HALF Pitchina R	esul <u>ts: TBD</u>											





GAME-BY-GAME RESULTS



														STORM CHASERS		OPPONENT
GM#	JUNE	O PPONENT	Score	RECORD	Standings, div	Win	Loss	Save	TEMP.	1 т Рітсн	TIME	Атт.	Номе Атт.	R H E LO	R	H E LO
76. 77.	6/25 6/26	@ Columbus @ Columbus								6:05 PM CT 6:05 PM CT						
78.	6/27	@ Columbus								11:05 AM CT						
79.	6/28	@ Columbus								6:05 PM CT						
80.	6/29	@ Columbus								6:05 PM CT						
81.	6/30	@ Columbus				JU	NE Hitting Results: TBD //	JUNE Pitching Resu	ults: TBD	12:05 PM CT						
611 "		•								4.5	_			STORM CHASERS		OPPONENT
GM # 82.	JULY 7/1	OPPONENT IOWA	Score	RECORD	Standings, div	Win	Loss	Save	TEMP.	1sт Рітсн 7:05 РМ СТ	TIME	Att.	Home Att.	R H E LO	R	H E LO
83.	7/2	IOWA								7:05 PM CT						
84.	7/3	IOWA								7:05 PM CT						
85.	7/4	@ lowa								7:08 PM CT						
86. 87.	7/5 7/6	@ lowa @ lowa								7:08 PM CT 6:08 PM CT						
88.	7/9	TOLEDO								7:05 PM CT						
89.	7/10	TOLEDO								12:05 PM CT						
90.	7/11	TOLEDO								7:05 PM CT						
91. 92.	7/12 7/13	TOLEDO TOLEDO								7:05 PM CT 6:05 PM CT						
93.	7/14	TOLEDO								5:05 PM CT						
	7/40	INDIANADOLIS					ALL-STAR BREAK (J	ULY 15-18)		7.05.014.67						
94. 95.	7/19 7/20	INDIANAPOLIS INDIANAPOLIS								7:05 PM CT 6:05 PM CT						
96.	7/21	INDIANAPOLIS								5:05 PM CT						
97.	7/23	@ St. Paul								7:07 PM CT						
98.	7/24	@ St. Paul								1:07 PM CT						
99. 100.	7/25 7/26	@ St. Paul @ St. Paul								7:07 PM CT 7:07 PM CT						
100.	7/27	@ St. Paul								6:37 PM CT						
102.	7/28	@ St. Paul								2:07 PM CT						
103. 104.	7/30	@ Rochester								5:45 PM CT						
104.	7/31	@ Rochester				J	JLY Hitting Results: TBD //	JULY Pitching Resu	l ts: TBD	12:05 PM CT						
611 "		•								4.5	_			STORM CHASERS		OPPONENT
GM # 105.	AUGUST 8/1	OPPONENT @ Rochester	Score	RECORD	Standings, div	Win	Loss	Save	Темр.	1sт Рітсн 5:45 РМ СТ	TIME	Атт.	Номе Атт.	R H E LO	R	H E LO
106.	8/2	@ Rochester								5:45 PM CT						
107.	8/3	@ Rochester								5:45 PM CT						
108. 109.	8/4 8/6	@ Rochester IOWA								12:05 PM CT 7:05 PM CT						
110.	8/7	IOWA								7:05 PM CT						
111.	8/8	IOWA								7:05 PM CT						
112.	8/9	IOWA								7:05 PM CT						
113. 114.	8/10 8/11	IOWA								6:05 PM CT 5:05 PM CT						
115.	8/13	LOUISVILLE								6:35 PM CT						
116.	8/14	LOUISVILLE								6:35 PM CT						
117.	8/15	LOUISVILLE								6:35 PM CT						
118. 119.	8/16 8/17	LOUISVILLE LOUISVILLE								6:35 PM CT 6:05 PM CT						
120.	8/18	LOUISVILLE								5:05 PM CT						
121.	8/20	@ Buffalo								5:35 PM CT						
122. 123.	8/21 8/22	@ Buffalo @ Buffalo								12:05 PM CT 5:35 PM CT						
123.	8/23	@ Buffalo								6:05 PM CT						
125.	8/24	@ Buffalo								5:35 PM CT						
126.	8/25	@ Buffalo								12:05 PM CT						
127. 128.	8/27 8/28	ST. PAUL ST. PAUL								6:35 PM CT 6:35 PM CT						
120.	8/29	ST. PAUL								6:35 PM CT						
130.	8/30	ST. PAUL								6:35 PM CT						
131.	8/31	ST. PAUL				AUGI	JST Hitting Results: TBD //	AUGUST Pitching R	esults: TRD	6:05 PM CT						
														STORM CHASERS		OPPONENT
			-		Carrier and	Win	Loss	Save	TEMP.	1 т Рпсн	TIME	Атт.	HOME ATT.	R H E LO	D	H E LO
	PTEMBER 9/1		Score	RECORD	STANDINGS, DIV	WIN				2.0€ DW CT					n	
GM # SE 132. 133.	9/1 9/3	ST. PAUL @ Memphis	Score	RECORD	STANDINGS, DIV	VVIN				2:05 PM CT 6:45 PM CT					n	
132. 133. 134.	9/1 9/3 9/4	ST. PAUL @ Memphis @ Memphis	Score	RECORD	STANDINGS, DIV	VVIN				6:45 PM CT 6:45 PM CT					n	
132. 133. 134. 135.	9/1 9/3 9/4 9/5	ST. PAUL @ Memphis @ Memphis @ Memphis	Score	RECORD	STANDINGS, DIV	VVIN				6:45 PM CT 6:45 PM CT 6:45 PM CT					n	
132. 133. 134. 135. 136.	9/1 9/3 9/4 9/5 9/6	ST. PAUL @ Memphis @ Memphis @ Memphis @ Memphis	Score	RECORD	STANDINGS, DIV	VIN				6:45 PM CT 6:45 PM CT 6:45 PM CT 7:05 PM CT					N.	
132. 133. 134. 135.	9/1 9/3 9/4 9/5	ST. PAUL @ Memphis @ Memphis @ Memphis	Score	RECORD	SIANUINGS, UIV	VIN				6:45 PM CT 6:45 PM CT 6:45 PM CT					n	
132. 133. 134. 135. 136. 137. 138.	9/1 9/3 9/4 9/5 9/6 9/7 9/8 9/10	ST. PAUL @ Memphis @ Memphis @ Memphis @ Memphis @ Memphis @ Memphis TOLEDO	Score	RECORD	SIANUINGS, UIV	VIII				6:45 PM CT 6:45 PM CT 6:45 PM CT 7:05 PM CT 6:05 PM CT 1:05 PM CT 12:05 PM CT					n	
132. 133. 134. 135. 136. 137. 138. 139.	9/1 9/3 9/4 9/5 9/6 9/7 9/8 9/10 9/11	ST. PAUL @ Memphis @ Memphis @ Memphis @ Memphis @ Memphis @ Memphis TOLEDO	Score	RECORD	SIANUINGS, UIV	VIII				6:45 PM CT 6:45 PM CT 6:45 PM CT 7:05 PM CT 6:05 PM CT 1:05 PM CT 12:05 PM CT 6:35 PM CT					N.	
132. 133. 134. 135. 136. 137. 138. 139. 140.	9/1 9/3 9/4 9/5 9/6 9/7 9/8 9/10 9/11 9/12	ST. PAUL @ Memphis @ Memphis @ Memphis @ Memphis @ Memphis TOLEDO TOLEDO	Score	RECORD	SIANUINGS, UIV	VIII				6:45 PM CT 6:45 PM CT 6:45 PM CT 7:05 PM CT 6:05 PM CT 1:05 PM CT 12:05 PM CT 6:35 PM CT 6:35 PM CT					K	
132. 133. 134. 135. 136. 137. 138. 139.	9/1 9/3 9/4 9/5 9/6 9/7 9/8 9/10 9/11	ST. PAUL @ Memphis @ Memphis @ Memphis @ Memphis @ Memphis @ Memphis TOLEDO	Score	RECORD	SIANUINGS, UIV	VIII				6:45 PM CT 6:45 PM CT 6:45 PM CT 7:05 PM CT 6:05 PM CT 1:05 PM CT 12:05 PM CT 6:35 PM CT					K	
132. 133. 134. 135. 136. 137. 138. 139. 140. 141. 142. 143.	9/1 9/3 9/4 9/5 9/6 9/7 9/8 9/10 9/11 9/12 9/13 9/14 9/15	ST. PAUL @ Memphis @ Memphis @ Memphis @ Memphis @ Memphis TOLEDO TOLEDO TOLEDO TOLEDO TOLEDO TOLEDO TOLEDO TOLEDO	Score	RECORD	SIANUINGS, UIV	VIII				6:45 PM CT 6:45 PM CT 6:45 PM CT 7:05 PM CT 1:05 PM CT 1:05 PM CT 12:05 PM CT 6:35 PM CT 6:35 PM CT 6:35 PM CT 6:35 PM CT 6:35 PM CT 6:35 PM CT						
132. 133. 134. 135. 136. 137. 138. 139. 140. 141. 142. 143. 144.	9/1 9/3 9/4 9/5 9/6 9/7 9/8 9/10 9/11 9/12 9/13 9/14 9/15	ST. PAUL @ Memphis @ Memphis @ Memphis @ Memphis @ Memphis TOLEDO OLEDO O	Score	RECORD	SIANUINGS, UIV	VIII				6:45 PM CT 6:45 PM CT 6:45 PM CT 7:05 PM CT 1:05 PM CT 1:05 PM CT 12:05 PM CT 6:35 PM CT 6:35 PM CT 6:35 PM CT 6:35 PM CT 6:35 PM CT 2:05 PM CT 2:05 PM CT						
132. 133. 134. 135. 136. 137. 138. 139. 140. 141. 142. 143. 144. 145.	9/1 9/3 9/4 9/5 9/6 9/7 9/8 9/10 9/11 9/12 9/13 9/14 9/15 9/17	ST. PAUL @ Memphis @ Memphis @ Memphis @ Memphis @ Memphis @ Memphis TOLEDO TOLEDO TOLEDO TOLEDO TOLEDO TOLEDO TOLEDO TOLEDO TOLEDO TOLEDO TOLEDO COLUSIVIIIE @ Louisville	Score	RECORD	SIANUINGS, UIV	VIII				6:45 PM CT 6:45 PM CT 6:45 PM CT 7:05 PM CT 7:05 PM CT 1:05 PM CT 12:05 PM CT 6:35 PM CT 6:35 PM CT 6:35 PM CT 6:35 PM CT 6:35 PM CT 6:35 PM CT 6:35 PM CT 1:05 PM CT 1:05 PM CT						
132. 133. 134. 135. 136. 137. 138. 139. 140. 141. 142. 143. 144.	9/1 9/3 9/4 9/5 9/6 9/7 9/8 9/10 9/11 9/12 9/13 9/14 9/15 9/17 9/18 9/19	ST. PAUL @ Memphis @ Memphis @ Memphis @ Memphis @ Memphis TOLEDO OLEDO O	Score	RECORD	SIANUINGS, UIV	VIII				6:45 PM CT 6:45 PM CT 6:45 PM CT 7:05 PM CT 1:05 PM CT 1:205 PM CT 1:205 PM CT 6:35 PM CT						
132. 133. 134. 135. 136. 137. 138. 139. 140. 141. 142. 143. 144. 145. 146. 147.	9/1 9/3 9/4 9/5 9/6 9/7 9/8 9/10 9/11 9/12 9/13 9/14 9/15 9/17 9/18	ST. PAUL @ Memphis @ Memphis @ Memphis @ Memphis @ Memphis TOLEDO TOLEDO TOLEDO TOLEDO TOLEDO TOLEDO TOLEDO TOLEDO TOLEDO UEDO TOLEDO Louisville Louisville	Score	RECORD	SIANUINGS, UIV	VIII				6:45 PM CT 6:45 PM CT 6:45 PM CT 7:05 PM CT 1:05 PM CT 1:05 PM CT 1:05 PM CT 1:205 PM CT 6:35 PM CT 6:35 PM CT 6:35 PM CT 6:35 PM CT 6:35 PM CT 1:05 AM CT 5:35 PM CT 5:35 PM CT 5:35 PM CT 5:35 PM CT 5:35 PM CT						





STARTER SUMMARY

LF

John Rave, 5 (3-2) Tyler Gentry, 2 (2-0) Nate Eaton, 2 (1-1) Nick Pratto, 2 (1-1) CF

Drew Waters, 6 (3-3) Tyler Tolbert, 3 (2-1) Nate Eaton, 1 (1-0) John Rave, 1 (1-0) RF

Tyler Gentry, 5 (3-2) John Rave, 2 (2-0) Nate Eaton, 2 (1-1) Drew Waters, 2 (1-1)

SS

Cam Devanney, 10 (6-4) Ryan Fitzgerald, 1 (1-0) **2B**

Tyler Tolbert, 5 (3-2) Ryan Fitzgerald, 2 (1-1) Devin Mann, 2 (1-1) Mike Brosseau, 1 (1-0) Michael Massey, 1 (1-0)

3B

CJ Alexander, 6 (4-2) Mike Brosseau, 4 (3-1) Ryan Fitzgerald, 1 (0-1) SP

Andrew Hoffmann, 3 (1-2) Daniel Lynch IV, 2 (2-0) Jonathan Bowlan, 2 (1-1) Anthony Veneziano, 2 (1-1) Luis Cessa, 1 (1-0) William Fleming, 1 (1-0) 1B

Nick Pratto, 7 (4-3) CJ Alexander, 4 (3-1)

DH

Devin Mann, 5 (3-2) Nick Pratto, 2 (2-0) John Rave, 2 (1-1) Michael Massey, 1 (1-0) Tyler Gentry, 1 (0-1)

C

Logan Porter, 6 (4-2) Brian O'Keefe, 4 (2-2) Austin Nola, 1 (1-0)

1	2	3	4	5	6	7	8	9
TylerTolbert, 8 (5-3) Drew Waters, 3 (2-1)	Drew Waters, 5 (2-3) Michael Massey, 2 (2-0) Nate Eaton, 1 (1-0) Ryan Fitzgerald, 1 (1-0) Nick Patto, 1 (1-0) Cam Devanney, 1 (0-1)	Nick Pratto, 9 (5-4) Tyler Gentry, 1 (1-0) Logan Porter, 1 (1-0)	Tyler Gentry, 6 (3-3) CJ Alexander, 2 (1-1) Brian O'Keefe, 1 (1-0) Logan Porter, 1 (1-0) Nick Pratto, 1 (1-0)	CJ Alexander, 7 (5-2) Tyler Gentry, 1 (1-0) Logan Porter, 1 (1-0) Mike Brosseau, 1 (0-1) Nate Eaton, 1 (0-1)	Mike Brosseau, 3 (3-0) Cam Devanney, 3 (2-1) Devin Mann, 3 (1-2) CJ Alexander, 1 (1-0) Ryan Fitzgerald, 1 (0-1)	Cam Devanney, 6 (4-2) Nate Eaton, 2 (1-1) Devin Mann, 2 (1-1) Tyler Fitzgerald, 1 (1-0)	Brian O'Keefe, 3 (1-2) Logan Porter, 3 (1-2) Devin Mann, 2 (2-0) Mike Brosseau, 1 (1-0) Nate Eaton, 1 (1-0) Austin Nola, 1 (1-0)	John Rave, 10 (7-3) Ryan Fitzgerald, 1 (0-1)





STARTER SUMMARY

			POSITION									В	AT	TIN	IG	OR	DE	R		
PLAYER	GS	С	1B	2B	3B	SS	LF	CF	RF	OF	DH	1 st	2 ND	3 _{RD}	4 тн	5 тн	6 тн	7 тн	8 тн	9 тн
Nick Pratto	11		7				2			2	2		1	9	1					
CJ Alexander	10		4		6										2	7	1			
John Rave	10						5	1	2	8	2									10
Cam Devanney	10					10							1				3	6		
Tyler Gentry	8						2		5	7	1			1	6	1				
Drew Waters	8							6	2	8		3	5							
Tyler Tolbert	8			5				3		3		8								
Devin Mann	7			2							5						3	2	2	
Logan Porter	6	6												1	1	1			3	
Mike Brosseau	5			1	4											1	3		1	
Nate Eaton	5						2	1	2	5			1			1		2	1	
Ryan Fitzgerald	4			2	1	1							1				1	1		1
Brian O'Keefe	4	4													1				3	
Michael Massey	2			1							1		2							
Austin Nola	1	1																	1	

OF LINEUP COMBOS

11 Games

10 Unique Lineup Combinations Used

N	Nost Used Lineu	P (2x)
	PLAYER	Pos.
1.	Tyler Tolbert	2B
2.	Drew Waters	CF
3.	Nick Pratto	1B
4.	Tyler Gentry	RF
5.	CJ Alexander	3B
6.	Devin Mann	DH
7.	Cam Devanney	SS
8.	Logan Porter	C
9.	John Rave	LF

		S	ΤΟΙ	RM	Сн	AS	ERS	P	OSI'	TIO	ΝР	RO	DU	CTIC	О		
	AVG	AB	Н	TB	2B	3B	HR	RBI	BB	SO	OBP	SLG	OPS	SAC	SF	HBP	GIDP
C	.262	42	11	25	3	1	3	9	2	14	.295	.595	.890	1	0	0	0
1B	.205	44	9	15	3	0	1	4	3	19	.255	.341	.596	0	0	0	0
2B	.209	43	9	16	4	0	1	9	2	17	.277	.372	.649	0	0	2	0
3B	.256	43	11	21	4	0	2	7	2	12	.283	.488	.771	0	1	0	2
SS	.289	38	11	21	4	0	2	6	4	17	.364	.553	.917	0	1	1	0
LF	.256	39	10	16	3	0	1	6	5	14	.341	.410	.751	0	0	0	0
CF	.205	39	8	11	1	1	0	2	7	11	.340	.282	.622	0	0	1	0
RF	.342	38	13	15	2	0	0	3	7	9	.444	.395	.839	0	0	0	0
DH	.231	39	9	11	2	0	0	4	5	17	.333	.282	.615	1	0	1	0

	St	OR	М	Сн	ASE	RS	B	ATT I	NG	0	RDE	R F	RO	DU	CT	ION	
	AVG	AB	Н	TB	2B	3B	HR	RBI	BB	SO	OBP	SLG	OPS	SAC	SF	HBP	GIDP
1st	.209	43	9	13	2	1	0	3	5	16	.320	.302	.622	0	0	2	0
2nd	.275	40	11	14	3	0	0	6	9	11	.408	.350	.758	0	0	0	0
3rd	.233	43	10	17	2	1	1	3	6	16	.327	.395	.722	0	0	0	0
4th	.190	42	8	12	1	0	1	6	5	16	.277	.286	.563	0	0	0	0
5th	.304	46	14	29	6	0	3	12	1	17	.319	.630	.949	0	0	0	1
6th	.225	40	9	17	2	0	2	6	2	17	.283	.425	.708	0	2	2	0
7th	.333	39	13	22	6	0	1	8	3	14	.395	.564	.959	0	0	1	0
8th	.205	39	8	14	3	0	1	3	2	14	.244	.359	.603	1	0	0	1
9th	.265	34	9	13	1	0	1	3	6	9	.375	.382	.757	1	0	0	0

				OU	TFIELD AS	SSISTL	OG (1)		BY PL	AYER
# OUTFIELDER	Pos.	ARM (MPH	1) G AME	Inning	BASE PITCHER	BATTER	RUNNER OUT	PLAY	JOHN RAVE	<i>LF</i> 1
1. John Rave	LF	0.0	3/29 vs. lowa	▲ 5	Home Daniel Lynch IV	Owen Caissie	Alexander Canario	Caissie double, Canario out at home (9-6-2)		
2. 3.										
4.										
5.										






GAME-BY-GAME PITCHING

Second S	SVO ERA (SEASON) 0 3.27 1 4.29 0 3.60 0 3.55 0 3.68 2 3.88 0 4.58 0 4.63 1 4.09 0 3.98 0 3.79
$ \begin{array}{cccccccccccccccccccccccccccccccccccc$	0 3.58 2 3.88 0 4.58 0 4.63 1 4.09 0 3.98
4/6 © Columbus 1/27-5 9.0 13 8 8 7 1. 4 0 1 20 1.342 12.33 1 1 1 2 0 46 0	0 4.58 0 4.63 1 4.09 0 3.98
4/7 @ Columbus W, 2-0, 9.0 5 0 0 2 10 2 0 0 7 (.156) (0.78) 2 0 1 0 0 35 1	0 3.98
4/9 GWINNETT W 70-3 9.0 7 3 3 3 13 1 0 3 17 (2172) (1-11) 0 0 0 1 0 36 0 4/10 GWINNETT W 7-2 9.0 9 2 2 1 7 1 0 1 13 (265) (1-11) 0 0 0 1 0 36 0 4/10 GWINNETT	0 3.79
4/12 GWINNETT 4/13 GWINNETT 4/14 GWINNETT	
4/16 @ Nashville 4/17 @ Nashville 4/18 @ Nashville	
4/19 @ Nashville 4/20 @ Nashville 4/21 @ Nashville	
4/73 INDIANAPOLIS 4/74 INDIANAPOLIS 4/75 INDIANAPOLIS	
4/26 INDIANAPOLIS 4/27 INDIANAPOLIS 4/28 INDIANAPOLIS	
430 @ lowa 51 @ lowa 572 @ lowa	
5/3 @ lowa 5/4 @ lowa 5/5 @ lowa	
5/7 JACKSONVILLE 5/8 JACKSONVILLE 5/9 JACKSONVILLE	
5/10	
5/14	
5/17	
5/21 (OLUMBUS 5/22 (OLUMBUS 5/23 (QLUMBUS	
5/24 COLUMBUS 5/25 COLUMBUS 5/26 COLUMBUS	
5/1/ @ Indianapolis 5/30 @ Indianapolis 2/30 @ Indianapolis	
6/5 MEMPHIS 6/6 MEMPHIS	
6/8 MEMPHS 6/9 MEMPHS 6/10 MEMPHS 6/10 MEMPHS 6/11 MEM	
0/11 @ Dictor 6/12 @ Toledo 6/13 @ Toledo	
9/14 © DICTU 6/15 © Dictu 6/16 © Dictu	
6/19 LOUISVILLE 6/20 LOUISVILLE 6/21 LOUISVILLE	
6/22	
6/26 @ Columbus 6/27 @ Columbus 6/28 @ Columbus	
6/29 @ Golumbus 6/30 @ Golumbus 7/1 IDWA	
7/2 IOWA 7/3 IOWA 7/4 @ IOwa	
//5 @ lowa 7/9 TOLEO 7/9 TOLEO	
7/10 TOLEDO 7/12 TOLEDO 7/12 TOLEDO	
7/14 TOLEDO 7/19 INDIANAPOLIS 7/70 INDIANAPOLIS	
7/21 INDIANAPOLIS 7/23 @ \$t. Paul 7/24 & \$t. Paul	
7/25 @ \$1. Paul 7/26 @ \$1. Paul	
7/7.8	
8/1 @ Rochester 8/2 @ Rochester 8/3 @ Rochester	
8/4 @ Rochester 8/6 DWA 8/7 IDWA	
8/8 IUWA 8/9 IUWA 8/10 IUWA	
8/11	
8/15 LOUISVILLE 8/16 LOUISVILLE 8/17 LOUISVILLE	
8/10 LUUSYILE 8/21 @ Buffalo 8/21 @ Buffalo	
0/12	
0/25	
871 Rochester 882 Rochester 883 Rochester 884 Rochester 885 Rochester 886 Rochester 887 OWA 887 OWA 887 OWA 888 OWA 888 OWA 889 OWA 889 OWA 881 OWA 882 OWA 883 OWA 884 OWA 885 OWA 88	
9/3 @ Memphis 9/4 @ Memphis 9/5 @ Memphis	
9/6 Memphis 9/7 Memphis 9/8 Memphis	
9/10 TOLEDO 9/11 TOLEDO 9/12 T	
9/13 TOLEDO 9/14 TOLEDO 9/15 TOLEDO	
9/17 @ Louisville 9/18 @ Louisville 9/19 @ Louisville 9/20 @ Louisville 9/20 @ Louisville 9/21 @ Louisville	
97.0 @ Louisville 97.21 @ Louisville 97.22 @ Louisville	





GAME-BY-GAME HITTING







SERIES-BY-SERIES STATS



HITTING

SERIES	OPPONENT	DATES	AVG	G	AB	<u>R</u>	H	TB	2B	3B	HR	RBI	BB	IBB	SO	SB	CS	OBP	SLG	OPS	PA	SAC	SF	HBP	GIDP
Series 1	IOWA	3/29 - 3/31	.215	3	107	12	23	33	4	0	2	11	12	0	30	3	0	.298	.308	.606	122	1	1	1	1
Series 2	@ Columbus	4/2 - 4/7	.235	6	187	23	44	70	14	0	4	22	21	0	76	10	3	.318	.374	.692	212	1	1	2	1
Series 3	GWINNETT	4/9 - 4/14																							
Series 4	@ Nashville	4/16 - 4/21																							
Series 5	INDIANAPOLIS	4/23 - 4/28																							
Series 6	@ lowa	4/30 - 5/5																							
Series 7	JACKSONVILLE	5/7 - 5/12																							
Series 8	@ St. Paul	5/14 - 5/19																							
Series 9	COLUMBUS	5/21 - 5/26																							
Series 10	@ Indianapolis	5/27 - 6/2																							
Series 11	MEMPHIS	6/4 - 6/9																							
Series 12	@ Toledo	6/11 - 6/16																							
Series 13	LOUISVILLE	6/18 - 6/23																							
Series 14	@ Columbus	6/25 - 6/30																							
Series 15	IOWA	7/1 - 7/3																							
Series 16	@ lowa	7/4 - 7/6																							
Series 17	TOLEDO	7/9 - 7/14																							
Series 18	INDIANAPOLIS	7/19 - 7/21																							
Series 19	@ St. Paul	7/23 - 7/28																							
Series 20	@ Rochester	7/30 - 8/4																							
Series 21	IOWA	8/6 - 8/11																							
Series 22	LOUISVILLE	8/13 - 8/18																							
Series 23	@ Buffalo	8/20 - 8/25																							
Series 24	ST. PAUL	8/27 - 9/1																							
Series 25	@ Memphis	9/3 - 9/8																							
Series 26	TOLEDO	9/10 - 9/15																							
Series 27	@ Louisville	9/17 - 9/22																							

PITCHING

											СП	ING	1													
SERIES	OPPONENT	DATES	W	L	ERA	G	GS	CG	SHO	GF	HLD	SV	SV0	IP	Н	R	ER	HR	HB	BB	IBB	SO	AVG	WP	BK	GIDP
Series 1	IOWA	3/29 - 3/31	2	1	3.60	3	3	0	0	3	1	0	1	30.0	28	12	12	4	1	12	0	33	.259	2	0	5
Series 2	@ Columbus	4/2 - 4/7	3	3	4.40	6	6	0	1	6	1	2	3	47.0	39	23	23	4	4	33	0	49	.223	8	1	2
Series 3	GWINNETT	4/9 - 4/14																								
Series 4	@ Nashville	4/16 - 4/21																								
Series 5	INDIANAPOLIS	4/23 - 4/28																								
Series 6	@ lowa	4/30 - 5/5																								
Series 7	JACKSONVILLE	5/7 - 5/12																								
Series 8	@ St. Paul	5/14 - 5/19																								
Series 9	COLUMBUS	5/21 - 5/26																								
Series 10	@ Indianapolis	5/27 - 6/2																								
Series 11	MEMPHIS	6/4 - 6/9																								
Series 12	@ Toledo	6/11 - 6/16																								
Series 13	LOUISVILLE	6/18 - 6/23																								
Series 14	@ Columbus	6/25 - 6/30																								
Series 15	IOWA	7/1 - 7/3																								
Series 16	@ lowa	7/4 - 7/6																								
Series 17	TOLEDO	7/9 - 7/14																								
Series 18	INDIANAPOLIS	7/19 - 7/21																								
Series 19	@ St. Paul	7/23 - 7/28																								
Series 20	@ Rochester	7/30 - 8/4																								
Series 21	IOWA	8/6 - 8/11																								
Series 22	LOUISVILLE	8/13 - 8/18																								
Series 23	@ Buffalo	8/20 - 8/25																								
Series 24	ST. PAUL	8/27 - 9/1																								
Series 25	@ Memphis	9/3 - 9/8																								
Series 26	TOLEDO	9/10 - 9/15																								
Series 27	@ Louisville	9/17 - 9/22																								







STARTING PITCHERS

SERIES	OPPONENT	DATES	W	L	ERA	G	CG	SHO	IP	Н	R	ER	2B	3B	HR	TB	BB	IBB	SO	WHIP	AVG	HBP	WP	BK	GDF	K/BB	NP	NS	TBF
Series 1	IOWA	3/29 - 3/31	0	1	4.85	3	0	0	13.0	17	7	7	2	1	2	27	4	0	11	1.62	.327	0	0	0	3	2.75	205	137	56
Series 2	@ Columbus	4/2 - 4/7	1	2	4.15	6	0	0	21.2	22	10	10	6	0	2	34	10	0	20	1.48	.268	2	1	0	1	2.00	407	245	97
Series 3	GWINNETT	4/9 - 4/14																											
Series 4	@ Nashville	4/16 - 4/21																											
Series 5	INDIANAPOLIS	4/23 - 4/28																											
Series 6	@ lowa	4/30 - 5/5																											
Series 7	JACKSONVILLE	5/7 - 5/12																											
Series 8	@ St. Paul	5/14 - 5/19																											
Series 9	COLUMBUS	5/21 - 5/26																											
Series 10	@ Indianapolis	5/27 - 6/2																											
Series 11	MEMPHIS	6/4 - 6/9																											
Series 12	@ Toledo	6/11 - 6/16																											
Series 13	LOUISVILLE	6/18 - 6/23																											
Series 14	@ Columbus	6/25 - 6/30																											
Series 15	IOWA	7/1 - 7/3																											
Series 16	@ lowa	7/4 - 7/6																											
Series 17	TOLEDO	7/9 - 7/14																											
Series 18	INDIANAPOLIS	7/19 - 7/21																											
Series 19	@ St. Paul	7/23 - 7/28																											
Series 20	@ Rochester	7/30 - 8/4																											
Series 21	IOWA	8/6 - 8/11																											
Series 22	LOUISVILLE	8/13 - 8/18																											
Series 23	@ Buffalo	8/20 - 8/25																											
Series 24	ST. PAUL	8/27 - 9/1																											
Series 25	@ Memphis	9/3 - 9/8																											
Series 26	TOLEDO	9/10 - 9/15																											
Series 27	@ Louisville	9/17 - 9/22																											
											DI	C I I I	CVE	DC															

RELIEVERS

SERIES	OPPONENT	DATES	W	L	ERA	G I	I LD	SV	SV0	IP	Н	R	ER	2B	3B	HR	TB	BB	IBB	SO	WHIP	AVG	HBP	WP	BK	GDP	K/BB	NP	NS	TBF	IR	IRS
Series 1	IOWA	3/29 - 3/31	2	0	2.65	3	1	0	1	17.0	11	5	5	3	0	2	20	8	0	22	1.12	.196	1	2	0	2	2.75	289	172	68	5	2
Series 2	@ Columbus	4/2 - 4/7	2	1	4.62	6	1	2	3	25.1	17	13	13	6	1	2	31	23	0	29	1.58	.183	2	7	1	1	1.26	511	302	118	14	4
Series 3	GWINNETT	4/9 - 4/14																														
Series 4	@ Nashville	4/16 - 4/21																														
Series 5	INDIANAPOLIS	4/23 - 4/28																														
Series 6	@ lowa	4/30 - 5/5																														
Series 7	JACKSONVILLE	5/7 - 5/12																														
Series 8	@ St. Paul	5/14 - 5/19																														
Series 9	COLUMBUS	5/21 - 5/26																														
Series 10	@ Indianapolis	5/27 - 6/2																														
Series 11	MEMPHIS	6/4 - 6/9																														
Series 12	@ Toledo	6/11 - 6/16																														
Series 13	LOUISVILLE	6/18 - 6/23																														
Series 14	@ Columbus	6/25 - 6/30																														
Series 15	IOWA	7/1 - 7/3																														
Series 16	@ lowa	7/4 - 7/6																														
Series 17	TOLEDO	7/9 - 7/14																														
Series 18	INDIANAPOLIS	7/19 - 7/21																														
Series 19	@ St. Paul	7/23 - 7/28																														
Series 20	@ Rochester	7/30 - 8/4																														
Series 21	IOWA	8/6 - 8/11																														
Series 22	LOUISVILLE	8/13 - 8/18																														
Series 23	@ Buffalo	8/20 - 8/25																														
Series 24	ST. PAUL	8/27 - 9/1																														
Series 25	@ Memphis	9/3 - 9/8																														
Series 26	TOLEDO	9/10 - 9/15																														
Series 27	@ Louisville	9/17 - 9/22																														





MISCELLANEOUS STATS



				20)2 4	l Si	ΤOI	RM	CH	IAS	SER	Q	UA	LIT	Y Si	ΓAR	TS (1)						
	STARTER (# IN 2024	I) GAME	DEC	IP	Н	R	ER	HR	НВ	BB	IBB	SO	WP	BK	GIDP	TBF	% K/BF	NP-S	S %	FPS	FPS%	P/IP	CATCHER
1.	Jonathan Bowlan (1)	4/9 vs. Gwinnett	W	6.0	6	2	2	2	0	0	0	10	0	0	0	23	43.5%	87 - 61	70.11%	18	78.26%	14.50	Porter
2.																							
3.																							
4.																							
5.																							

PLAYER INURY DATES AVG G AB R H TB 2B 3B HR RBI BB IBB SO SB CS OBP SLG OPS PA SAC SF HBP GI Michael Massey Back tightness April 9 - Present .375 2 8 1 3 5 2 0 0 4 1 0 1 0 0 .444 .625 1.069 9 0 0 0 PITCHING PLAYER INURY DATES W L ERA G GS CG SHO GF HLD SV SVO IP H R ER HR HB BB IBB SO AVG WP BK GIDP TI	PLAYER INURY DATES AVG G AB R H TB 2B 3B HR RBI BB IBB SO SB CS OBP SLG OPS PA SAC SF Michael Massey Back tightness April 9 - Present .375 2 8 1 3 5 2 0 0 4 1 0 1 0 .444 .625 1.069 9 0 0 PITCHING														IG	TIN	HIT								
PITCHING	PITCHING	C SF HBP C	SAC	PA	OPS	SLG	OBP	CS	SB	SO	IBB	BB	RBI	HR	3B	2B	TB	Н	R	AB	G	AVG	DATES	INJURY	PLAYER
		0 0	0	9	1.069	.625	.444	0	0	1	0	1	4	0	0	2	5	3	1	8	2	.375	April 9 - Present	Back tightness	Michael Massey
															NG	'UI	DIT								
		P BK GIDP 1	i WP	AVG	SO	BIBB	B BE	HR H	ER	R	Н	IP.	SVO	D SV					G	ERA	W L		DATES	INJURY	PLAYER





Active Players in Bold

2024 SEASON ROSTER

Rehab Assignments in Red

#	PITCHERS	ACTIVE DATES	CURRENT TEAM (IF NOT OMAHA)
54	Dan Altavilla	3/29-	
62	Jonathan Bowlan	3/29-	
52	Luis Cessa	3/29-4/4	Omaha Development List
46	Steven Cruz	3/29-	
55	Jonah Dipoto	3/29-	
19	Tyler Duffey	3/29-	
48	William Fleming	4/5-	
57	Andrew Hoffmann	3/29-	
63	Will Klein	3/29-	
36	Sam Long	3/29-	
41	Daniel Lynch IV	3/29-	
59	John McMillon	3/29-	
40	Walter Pennington	3/29-	
60	Colin Selby	4/9-	
45	Evan Sisk	3/29-	
56	Anthony Veneziano	3/29-	
43	Jacob Wallace	3/29-4/7	Northwest Arkansas (AA)
#	CATCHERS	ACTIVE DATES	CURRENT TEAM (IF NOT OMAHA)
26	Kyle Hayes	3/30-4/1	Omaha Development List
33	Brian O'Keefe	4/3-	
14	Austin Nola	3/29-3/29	Omaha Injured List
16	Logan Porter	3/29-	
#	INFIELDERS	ACTIVE DATES	CURRENT TEAM (IF NOT OMAHA)
31, 47	CJ Alexander	3/29-	
25	Mike Brosseau	3/29-	
24	Cam Devanney	3/29-	
22	Ryan Fitzgerald	3/29-	
34	Devin Mann	3/29-	
9	Michael Massey	4/9-	
32	Nick Pratto	3/29-	
3	Tyler Tolbert	3/29-	
#	OUTFIELDERS	ACTIVE DATES	CURRENT TEAM (IF NOT OMAHA)
18	Nate Eaton	3/29-	
28	Tyler Gentry	3/29-	
2	John Rave	3/29-	
6	Drew Waters	3/29-	







OUICK FACTS Location . Papillion, Nebraska Founded Colors.... **Ownership** President **TEAM INFORMATION** 68-77 (.469 / 16th in IL))38-34 (.528 / 7th in IL) ..30-43 (.411 / 18th in IL) 2023 Overall Record . 2023 1st Half Record 2023 2nd Half Reco Overall Franchise Record.....Triple-A East/International League Record ('21-Pres.) 3.834-3.832 (501 Home Record (Werner Park) 454-409 (.525) **STADIUM INFORMATION** .. Werner Park (Since November 11, 2010) Year Opened First Storm Chasers Game . April 16, 2011 vs. Nashville Sounds . 9,023 (6,254 Fixed Seats Capacity. Dimensions ..LF 310, CF 402, RF 315 FIELD AND SUPPORT STAFF ..#99 Bijan Rac Athletic Trainer....... Asst. Athletic Trainer Strength & Conditioning. Clubhouse Operations. .Mike Brown (16th Year in Omaha, 16th with KC)

	Ø ROSTER BREAKDOWN	PRO-NUN-SEE-AY-SHUNS
	Age 24	PLAYERS
ı	Age 26	24 CAM DEVANNEY(duh-VAY-
ı	Age 276	25 MIKE BROSSEAU(<i>BRAH</i> -
ı	Age 28	32 NICK PRATTO(praw-
ı	Age 302	35 LUIS CESSA(SESS
ı	Age 31	54 DAN ALTAVILLA(ahl-tuh-VILL
ı	Average Age 27 Years 286 Days	
ı	Median Age27	55 JONAH DIPOTO(dih-POF
ı	Native of Dominican Republic1	56 ANTHONY VENEZIANO(vuh-NEE-zee-ah
ı	Native of United States27	62 JONATHAN BOWLAN(boh
ı	Acquired by Royals via Free Agency8	
ı	(Major League)	
	Acquired by Royals via Trade9	COACHES
ı	Acquired by Royals via Rule 5 Draft1	4 DAVID NOWORYTA(Nova-REE-
ı	Acquired by Royals via First Year Player Draft10	17 TRIPP KEISTER(KEY-s
ı	(High School)	23 MIKE JIRSCHELE(jursh-
ı	(2nd Year/College)0 (Rounds 6-10)1 (2018 Draft)	94 DAVID LUNDQUIST(LUND-ki
	(3rd Year/College)8 (Rounds 11-20)1 (2019 Draft)4	1
	(4th+ Year/College)1 (Rounds 21-40)2 (2020 Draft)2	99 BIJAN RADEMACHER(bee-ZHON RAH-de-moch

	PRO-INDIN-3	EE-AI-JHUNJ
.3 .6	PLA	YERS
.6	24 CAM DEVANNEY	(duh-VAY-nee)
.6 .2	25 MIKE BROSSEAU	(BRAH-soh)
.1	32 NICK PRATTO	(praw-toh)
.2 .1	35 LUIS CESSA	(SESS-uh)
.1	54 DAN ALTAVILLA	(ahl-tuh-VILL-uh)
ys 27	55 JONAH DIPOTO	(dih-POH-to)
1	56 ANTHONY VENEZIANO	(vuh-NEE-zee-ah-no)
7	62 JONATHAN BOWLAN	(boh-lin)
8		
.3 9	COA	CHES
1	4 DAVID NOWORYTA	(Nova-REE-tah)
0	17 TRIPP KEISTER	(KEY-sterr)
1	23 MIKE JIRSCHELE	(jursh-LEE)
3	94 DAVID LUNDQUIST	(LUND-kwist)
4	99 BIJAN RADEMACHER	(bee-ZHON RAH-de-moch-err)



Road Grey

Home: 0-0

Road: 2-1

Home White

Home: 1-0

Road: 0-0



Road: 0-0

\$

Road: 0-0









Ø

Patriotic

Home: 0-0



Road: 0-0

SPECIALTY/THEME NIGHT UNIFORMS (0-0)

Throwback

0



Home: 0-0

Road: 0-0





Golden Spikes

Road: 0-0



Road: 0-0

0

Rockets



Road: 0-

9

Marvel

Home: 0-0

RECENT **TRANSACTIONS**

2024 UNIFORM RECORDS

Black O-Bolt

Home: 0-0

3/30 C Austin Nola placed on the 10-Day Injured List Kyle Hayes activated from the Development List Brian O'Keefe assigned to Omaha 2. 3. 4. 5. 6. 7. 8. C Kyle Hayes transferred to the Development List
RHP Luis Cessa transferred to the Development List
RHP William Fleming transferred from NW Arkansas (AA)
RHP Colin Selby acquired in trade with PITTSBURGH and assigned to Omaha
RHP Jacob Wallace transferred to NW Arkansas (AA) 4/2 4/5 4/7 4/8 2B Michael Massey's MLB Rehab transferred to Omaha

Blue O-Bolt

Home: 1-0

Road: 1-2

31 DIFFERENT PLAYERS HAVE APPEARED IN A GAME FOR OMAHA IN 2024: 15 HITTERS, 16 PITCHERS

2024 BREAKING ROSTER

Pitchers (15): RHP Dan Altavilla, RHP Jonathan Bowlan, RHP Luis Cessa, RHP Steven Cruz, RHP Jonah Dipoto, RHP Tyler Duffey, RHP Andrew Hoffmann, RHP Will Klein, LHP Sam Long, LHP Daniel Lynch IV, RHP John McMillon, LHP Walter Pennington, LHP Evan Sisk, LHP Anthony Veneziano, RHP Jacob Wallace

Catchers (2): Austin Nola, Logan Porter

Infielders (7): CJ Alexander, Mike Brosseau, Cam Devanney, Ryan Fitzgerald, Devin Mann, Nick Pratto, Tyler Tolbert Outfielders (4): Nate Eaton, Tyler Gentry, John Rave, Drew Waters