
A

(O)



## BOWIE BAYSOX (22-31) VS. ERIE SEAWOLVES (29-26)

RHP PETER VAN LOON (0-3, 8.00 ERA) VS. RHP WILMER FLORES (3-2, 4.37 ERA)

### JUNE 10, 2023 • 6:05 P.M. • UPMC PARK • ERIE, PA GAME #54 • ROAD GAME #25 • WNAV 1430AM • BAYSOX.COM/LISTEN • BALLY LIVE • MILB.TV

#### STANDINGS

**QUICK COMP.** 

Stats BOW

100

1 37 1 4 4

506 523

231 218

68

12 5

16

464.1 494.2

56

11

AVG .250 .253

OPS .736

R 238 324

HR 50 69

2B

3B 10

SO 468 514

BB 196 268

SB 34 54

LOB 369 421

ERA 4.36 4.71

WHIP IP

Κ

K/BB 2.19 2.40

BB

HR

SV

Opp

ERI

.779

93 12

Sou	THWEST					Splits	
Rk	Tm	W-L	GB	Stk	%		W-L
1	ALT	29-24	-	W1	.547	Home	10-19
2	ERI	29-26	1.0	L4	.527	Road	12-12
3	HBG	27-26	2.0	W1	.509	Vs. LH SP	5-9
4	AKR	27-27	2.5	W1	.500	Vs. RH SP	17-22
5	RIC	24-30	5.5	L1	.444	L10	6-4
6	BOW	22-31	7.0	W4	.415	Extras	2-3
Nor	THEAST					One Run	8-9
Rk	Turn	W-L	GB	Stk	%	vs. W Rec	19-26
			GD			Day	5-7
1		34-21	-	L1	.618	Night	17-24
2	SOM	32-22	1.5	W2	.593	. ugu	
3	NH	28-25	5.0	L1	.528		
4	BNG	25-28	8.0	L1	.472		
5	HFD	24-30	9.5	L2	.444		
6	REA	21-32	12.0	W1	.396		

### UPCOMING SCHEDULE AND PROBABLE STARTERS

-	6/11	@ ERI	1:35 PM	RHP Chayce McDermott (4-4, 2.59 ERA) vs. LHP Brant Hurter (2-2, 2.65 ERA)
_ 1				RHP Houston Roth (1-2, 6.38 ERA) vs. LHP Carson Whisenhunt (0-0, 0.00 ERA)
l	6/13	vs. RIC	5:35 PM	RHP Carlos Tavera (1-3, 5.24 ERA) vs. RHP Mason Black (0-4, 5.31 ERA)

#### LAST GAME

#

.365

959

.927

11

74

19

59

69

32

12

LEAGUE BATTING LEADERS

Player

Prieto

Kjerstad

Mavo

Kjerstad

Prieto

Mavo

Mayo

LEAGUE PITCHING LEADERS

ERA 2 Armbruester 2.45 ERA 3 McDermott 2.59

Povich

Povich

McDermott

Roth

IP 3 Armbruester 55.0

K 5 McDermott 60

Stat Rk Player

Stat Rk

OPS 4

HR 3

2B 1

5

AVG

OPS

н

Κ 3

Κ

BB 2

HR 1

1

The Bowie Baysox are winners of four-consecutive games for the first time all season, as they took down the Erie SeaWolves 7-5 on Friday night. Zach Watson and Shavne Fontana paved the way for Bowie, as each player homered in the top of the second inning - a solo blast for Fontana. before a two-run shot for Watson - to give the Baysox an early 3-0 lead. Starter Cade Povich would go four frames for Bowie, allowing Erie to score four unanswered runs in its next two trips to the plate to take a 4-3 lead. Povich allowed six hits on the evening and walked a season-high five batters. Watson restored the Baysox lead in the sixth with his second two-run home run of the night and Fontana added on insurance with his two-run double in the seventh to give Bowie it's 7-4 edge. The Baysox bullpen allowed just one run in the final six frames, on a solo home run to Colt Keith, as Kade Strowd (2 IP, 0 R) and Tyler Burch (1.2 IP, 1 ER) bridged the gap to Ofreidy Gomez (1.1 IP, 0 R) to pick up his second save with the Baysox.

### TODAY'S OPPONENT

The Erie SeaWolves enter tonight with a record of 29-26 - one game behind the Altoona Curve atop the Eastern League Southwest division. The Double-A affiliate of the Detroit Tigers, last night's loss solidifies Erie's first series loss since April. The SeaWolves had won or split each of their last five series, including take four of six from the Baysox in Bowie at the beginning of May, and were 21-9 in their last 30 games entering action this week. No. 2 Tigers No. 84 overall prospect (via MLB Pipeline) Colt Keith leads a SeaWolves offense that collectively paces the league in OPS (.779) and slugging (.424). Keith ranks second in the league in average (.329) and hits (68), while leading the league in OPS (.983) and slugging (.580). He was also named the Eastern League's Player of the Month for May on Monday. Keith joins RHPs Wilmer Flores (No. 4 DET), Ty Mad-den (No. 5 DET), and Dylan Smith (No. 15 DET), alongside LHP Brant Hurter (No. 21 DET), as well as INF Wenceel Perez (No. 8 DET) and Gage Workman (No. 28 DET) as other notable prospects on the Erie roster.

### TODAY'S OPPOSING STARTER

Right-hander Wilmer Flores is set to get the ball tonight for Erie. Flores has been consistent for the SeaWolves, allowing just four home runs across 45.1 innings, while striking out twice as many (41) as he's walked (20). After allowing 13 ER in his first three starts (8.1 innings), Flores has only allowed nine earned runs in his last nine starts, while not allowing more than two earned runs in any single outing. Flores is coming off four innings against Richmond on Sunday, where he allowed one run on a single hit, walking none and striking out six. The right-hander faced the Baysox back on 5/6, taking the win after allowing a pair of earned runs on four hits through five innings, walking two and striking out three. In three starts against Bowie last season, Flores allowed six earned runs across 14.1 innings (3.77 ERA), striking out seven batters in each of his three outings. He is the brother of 11-year big league vet Wilmer Flores and was originally signed by the Tigers as a free agent in July of 2020. His arsenal features a mid-90s fastball, high-70s curveball, and a mid-80s cutter.

## **DOUBLE THE MAYO!**

INF Coby Mayo has been a balanced mix of power, patience, and run production at the plate for the Baysox. Mayo leads the Double-A level with 19 doubles and is second with 28 extra-base hits. The No. 8 Orioles'/ No. 99 overall prospect, per MLB Pipeline, hit his eighth home run of the season last night, giving him an extra-base hit in nine of his last 12 games, to go along with seven walks in his last six contests. Mayo leads the Baysox with 32 walks and a .927 OPS. He is in the midst of a 23-game on-base streak - third-longest by a member of the Baysox this season (John Rhodes - 25 [Active], Heston Kjerstad - 29) and the third-longest such streak in the Eastern League.

### HAIL CESAR

INF Cesar Prieto continues to pace the Eastern League with 74 hits and a .365 average. Prieto has been on fire this week. The No. 16 Orioles' prospect is 10-for-19 on the week with 8 RBI, with at least three-hits in all three of the four games this week, including his second four-hit performance of 2023 on Thursday. Prieto has nine contests on the season with at least three knocks through his first 51 games. Overall, Prieto has feasted on Erie pitching in 2023, batting .452 (19-for-42) against the SeaWolves with four doubles, a home run, and six multi-hit performances in 10 games. In addition, Prieto sits third in the Eastern League with his .414 on-base percentage.

### GETTING BACK TO WINNING WAYS

Friday night's 7-5 victory over Erie clinched the first four-game winning streak of the season for Bowie. The Baysox were the last team in the Eastern League to win three-straight games this season when they did so from 5/21-24, with a victory over Altoona and two wins over Akron. Bowie's last winning streak of at least four games came back on 7/30-8/7 of 2022, when the Baysox won eight-straight games (two against Altoona, six against Harrisburg). That marks a span of 90 games across both seasons between the last two winning streaks of at least four games for the Baysox.

#### **HEAD-TO-HEAD RESULTS**

-				
Date	Time	Орр	Final	H2H Rec
5/2	11:05AM	ERI	L/6-2	0-1
5/3	6:35PM	ERI	L/12-7	0-2
5/4	6:35PM	ERI	W / 12-4	1-2
5/5	7:05PM	ERI	L/7-4	1-3
5/6	6:35PM	ERI	L/10-4	1-4
5/7	1:05PM	ERI	W / 7-6	2-4
6/6	6:05PM	@ ERI	W / 9-4	3-4
6/7	6:05PM	@ ERI	W / 8-7	4-4
6/8	6:05PM	@ ERI	W / 10-8	5-4
6/9	6:35PM	@ ERI	W / 7-5	6-4
6/10	6:05PM	@ ERI		
6/11	1:35PM	@ ERI		
8/22	6:05PM	@ ERI		
8/23	6:05PM	@ ERI		
8/24	6:05PM	@ ERI		
8/25	6:35PM	@ ERI		
8/26	6:05PM	@ ERI		
8/27	1:35PM	@ ERI		

# **TODAY'S STARTING PITCHER**

## **PETER VAN LOON**

GAME LOGS *RELIEF APPEARANCE	R/R   6'5"   210 LBS   2/18/1999
Game         Dec         IP         H         R         R         BB         K         HR         WP         Pit/Stk         BF         ERA         Res           4/8 @         HFD*         2.0         2         1         1         0         0         26/21         7         4.50         L	DRAFT - 16TH ROUND 2021 (UC IRVINE)
4/29 v RIC         2.0         1         0         0         3         0         0         34/22         7         2.25         L           5/6 v ERI         2.0         2         1         1         2         3         1         0         40/24         9         3.00         L           5/12 @ HBG*         L         1.1         3         3         3         2         1         0         51/25         11         6.14         L           5/18 v ALT         L         2.2         6         4         4         2         5         0         0         60/35         15         8.10         L           5/12 @ AKR*         Sv         4.0         1         0         2         6         0         0         66/44         15         5.79         W           5/30 v HBG         3.1         3         2         2         4         3         0         0         74/41         17         5.71         W	Was a part of a combined no-hitter with Daniel Lloyd and Xavier 1 Moore on June 18, 2022, where he started and contributed five scoreless frames.
Yr         Tm         G/S         W-L         Sv/O         ERA         IP         H         R         ER         K         BB         HR         WHIP           2021         DEL         6/2         0-1         0/1         3.46         13.0         11         5         5         16         0         1         0.85           2022         ABD         24/14         11-4         0/0         3.25         88.2         80         37         32         97         32         7         1.26           2023         BOW         8/4         0-3         1/2         8.00         18.0         21         16         16         25         15         4         2.00	<ul> <li>2 Most wins and tenth most innings across Orioles' system in 2022.</li> <li>3 Struck by a line drive on his forearm in his Double-A debut on 4/8 in Hartford and missed three weeks.</li> </ul>
CAREER 38/20 11-8 1/3 3.99 119.2 112 58 53 138 47 12 1.33	4 SEAM (93-97)   SPLITTER (84-87)   SLIDER (78-80)   CUTTER (86-88) Active Scoreless Streak ´ Longest Scoreless Streak ´
Date         Gm         W-L         IP         H         R         ER         K         BB         HR           5/6/2023         BOW vs. ERI         2.0         2         1         1         3         2         1	4.0 4/8-5/6 2H, 2BB, 4K
Career vs. This Team	CAREER NOTES
Player         H         AB         2B         3B         HR         RBI         K         BB         GIDP           Dillon Dingler         1         1         0	<ul> <li>Pitched to a 0.96 ERA in the month of June, allowing just three runs across 28 innings, while striking out 32 compared to just 10 walks. Also held opponents to .188 average in the month of June.</li> <li>Went four or more scoreless innings seven times on the season.</li> <li>Started two postseason contests for the IronBirds, allowing a single run over nine innings, including going four scoreless frames in the South Atlantic League Championship Series.</li> <li>Pitched two seasons at UC Irvine, where he posted a 4.03 career ERA in 19 opportunity of the posted of the posted of the posted of the posted a 4.03 career ERA in 19 opportunes.</li> </ul>
Split Statistics	<ul> <li>appearances (18 starts) across 96 innings.</li> <li>Transferred to UC Irvine in 2020 after spending two seasons at Ohlone College,</li> </ul>
Split         GP/S         Rec         ERA         IP         K         BBHRWHIP         Split         BAA         WHIP         K         BBHR           Home Games         5/4         0-2         10.13         10.2         16         10         3         2.34         Scoring Position         .364         1.76         5         2         2         10         3         2.34         Scoring Position         .364         1.76         5         2         2         10         10         3         2.34         Scoring Position         .364         1.76         5         2         2         10         10         2.01         10         2.01         10         2.01         10         2.01         10         2.01         10         2.01         10         10         4.76         5         2         2         11         10         2.01         10         10         4.76         5         2         2         10         10         10         1.63         10         10         1.76         5         2         10         10         10         1.20         10         10         10         10         10         10         10         10         10 <th>walking just 33 in 119 innings.</th>	walking just 33 in 119 innings.
	4/8 Double-A debut. Pitched in tandem to Cade Povich's start. Third pitch thrown went for a double, and an error that should have ended the inning allowed the runner to score.
STATISTICS BY INNING <sup>^</sup>	Across a 1-2-3 inning in the next frame, was struck by a line drive on the forearm before assisting on the out at first. Left the game.
Split         1         2         3         4         5         6         7         8         9           R/ER         0/0         1/1         5/5         2/2         5/5         2/2         1/1         0/0         0/0	4/29 Second game of a doubleheader, only baserunner allowed was a double with two outs in the first. 22 pithes in the first, just 12 in the second.
ERA         0.00         2.25         27.00         13.50         27.00         9.00         6.75         0.00         0.00           WHIP         1.50         0.75         5.40         3.00         3.00         2.00         2.25         2.00         0.00           HR         0         1         0         0         2         1         0         0	5/6 Walked two batters in the first, but a caught stealing kept inning scoreless. Allowed a solo home run to lead off the second.
	5/12 Relieved Garrett Stallings with Bowie up 2-0. Allowed double to first batter, and two-run home run to fourth. Walked first two batters in next inning and allowed go-ahead single.
Advanced Statistics (per fangraphs)	5/18 Thanks to a double play, faced the minimum in the first two innings, and struck out the side in the second. Allowed the first four batters to reach in the third inning, allowing five
BABIP         GB/FB         HR/FB         LD%         Pull%         Cent%         Oppo%         SwStr%         Pitches/IP           .316         0.97         0.07         16.0%         44.0%         21.4%         34.6%         14.0%         16.6	total hits and two walks in the frame before being pulled. 5/24 Pitched in relief of Garrett Stallings. Walked the first batter he saw, then retired next six
	to open a scoreless outing. 6/4 Relieved Garrett Stallings. Struck out the first two batters, but then allowed a home run,
Season Highs Career Highs	loaded the bases, and then a grand slam before being lifted
Stat         Game         Dec/Res         Stat         Game         Dec/Res           IP         4.0         5/24 @ AKR         ND / W         6.0         6/30/22 v WS         W / W           H         6         5/18 v ALT         L / L         6         6/30/22 v WS         W / W           R         5         6/4 v HBG         L / L         5         6/4/23 v HBG         L / L           HR         2         6/4 v HBG         L / L         5         6/4/23 v HBG         L / L           HR         2         6/4 v HBG         L / L         2         6/4/23 v HBG         L / L           HR         2         6/4 v HBG         L / L         2         6/4/23 v HBG         L / L           BB         4         5/30 v HBG         ND / W         8         5/19/22 v ROM         W / W           Pitches         74         5/30 v HBG         ND / W         87         9/1/22 v HIC         W / W           Strikes         44         5/24 @ AKR         ND / W         55         6/30/22 v WS         W / W	Reliever Miscellaneous^
	Pitcher         1st Batter Faced/Retired (HR/K/BB)         Sv SVO         Sv%         IR         RS         %           Tyler Burch         13/8 (1/1/3)         0         0         4         2         50%           Wandisson Charles         10/9 (0/7/1)         2         2         100%         6         0         9%
	Variation         Oracle         Orac
Pitcher         W L         ERA WHIP G GS         IP         ER         K         BB HR BAAGIDP HBP WP PO           Justin Armbruester         3         1         2.45         1.15         11         15.0         15         19         40         18         5         .221         5         2         2         1           Chayce McDermott         4         4         2.59         1.17         11         9         48.2         14         15         60         32         5         1.50         4         0         2         1           Cade Povich         4         5         5.55         1.53         11         14         47.0         29         31         69         24         5         262         3         2         1         2           Carlos Tavera         1         3         5.24         1.54         10         5         34.1         20         26         38         2         7         1           Peter Van Loon         0         3         8.00         2.00         8         4         18.0         16         16         14         3.00         1         0         0         0         0         0	Wardingson Failings         10/9         0/7/17         2         2         10/26         0         0.3%           Jensen Elliott         97         (0/2/2)         1         1         100%         5         0         0%           Connor Gillispie         11/7         (0/2/2)         2         2         100%         5         0         0%           Nolan Hoffman         11/6         (0/3/0)         2         2         100%         6         3         50%           Conner Loeprich         12/9         (0/4/3)         0         2         0%         7         3         43%           Xavier Moore         11/6         (0/4/2)         0         0         6         4         67%           Houston Roth         10/4         (1/1/1)         1         1         100%         0         0         6           Garrett Stallings         10/9         (0/2/0)         0
Qualified Pitching Leaders	Splits
Player         W         Player         L         Player         SV           Chayce McDermott         4         Cade Povich         5         Wandisson Charles         2           Cade Povich         4         Chayce McDermott         4         Connor Gillispie         2           Justin Armbruester         3         Carlos Tavera         3         Ofreidy Gomez         2           Wandisson Charles         2         Peter Van Loon         3         Nolan Hoffman         2           Connor Gillispie         2         Houston Roth         2         Jensen Elliott         1           Player         WHIP         Player         K         Player         BB           Justin Armbruester         1.15         Cade Povich         69         Chayce McDermott         32           Chayce McDermott         1.17         Charce McDermott         60         Cade Povich         24           Garrett Stallings         1.17         Garrett Stallings         43         Carlos Tavera         22           Cade Povich         1.53         Justin Armbruester         40         Houston Roth         19	PlayerERAPlayerIPJustin Armbruester2.45Justin Armbruester55.0Chayce McDermott2.59Chayce McDermott48.2Garrett Stallings4.64Cade Povich47.0Cade Povich5.55Garrett Stallings42.2Consor Gillispie39.2201PlayerHRPlayerHHouston Roth12Cade Povich48Garrett Stallings7Justin Armbruester5.10Garrett Stallings7Garrett Stallings4.24Garrett Stallings7Garrett Stallings4.24Garrett Stallings7Garrett Stallings4.1Justin Armbruester5Houston Roth35Justin Armbruester5Houston Roth35Chayce McDermott5Connor Gillispie34Justin Armbruester5Houston Roth352.39K/BB2.08Chayce McDermott5Connor Gillispie347.03H/98.50
Houston Roth 38 Justin Armbruester 18  STATISTICS WITH BOWIE ONLY	Chayce McDermott 5 Connor Gillispie 34 7.03 H/9 8.50

## PITCHING INFORMATION

## **TYLER BURCH**

La	st Five G	ames	(^GS / *0	GF)				Splits (V	Vith BOV	V)
Dec	IP(Pit)	R/ER	` H/HR	: ´ K/I	3B IR	/S	Split	' BAÀ	HR	΄ K/BΒ
Н	0.1(11)	0/0	0/0	1/			Home	.205	3	1.4
ND	0.2(5)	0/0	2/0	0/	0 2	/2	Away	.214	0	3
ND*	1.0(21)	0/0	1/0	1/	0 0	/0	VLHÝ	.292	3	1.3
ND	2.0(36)	0/0	0/0	2	1 0	/0	VRHF	.138	0	1.8
Н	1.2(45)	1/1	3/1	3	2 0	/0	RISP	.118	0	3.5
W-L	Sv/O/H	ERA	GP/S/	F II	⊃ K/	BB	R/ER	H/HR	WHIP	HBP/WP
4-1	1/1/1	1.51	12/4/2	2 35	.2 34	1/6	8/6	29/2	0.98	1/1
5-3	7/9/7	4.12	35/0/2	3 43	.2 64	/14	26/20	37/8	1.17	2/6
0-5	2/4/1	5.40	33/0/1	2 45	.0 45	/17	33/27	45/10	1.38	3/4
0-1	0/0/3	2.87	13/0/4	1 15	.2 16	/10	5/5	14/4	1.53	1/0
9-10	10/14/12	3.73	93/4/4	1 14	0.0 159	9/47	72/58	125/24	1.23	7/11
				High	5					
IP	Н		R	ER	HR		K	BB	Pit	Stk
2.0(2	2x) 3(1)	<) :	2(2x)	2(2x)	2(1x)	3	(2x)	2(2x)	45(1x)	25(1x)
		)´	4 <b>`</b> -25́	4-25	4-25			6-9´	6-9	6-9
5.0(*	1x) 5(1)	<) 4	4(2x)	4(1x)	2(2x)	6	(2x)	2(8x)	65(1x)	43(1x)
8-2À-	-19 5-26-	·22 6	-2-22	6-2-22	4-25-23	8-2	29-19	6-9-23	7-31-19	7-31-19
	Scorele	ss Stre	eaks					Adv. S	Stats	
						Sw	/Str%	GB/FB	LD%	HR/FB
12.	0	4/20-		8H, 8E	3B, 11K	9	.2%	1.3	28.9%	0.3
	Dec H ND* ND* H 4-1 5-3 0-5 0-1 9-10 IP 2.0(2 6-2 5.0(' 8-24	Dec IP(Pfi) H 0.1(11) ND 0.2(5) ND* 1.0(21) ND 2.0(36) H 1.2(45) W-L Sw/0/H 4-1 11/1/ 5-3 7/9/7 0-5 2/4/1 0-1 0/0/3 9-10 10/14/12 IP H 2.0(2x) 3(1) 6-3 6-5 5.0(1x) 5(1) 8-24-19 5-26	Dec         IP(Pit)         R/ER           H         0.1(11)         0/0           ND         0.2(5)         0/0           ND         1.0(21)         0/0           ND         2.0(36)         0/0           H         1.2(45)         1/1           W-L         SV/O/H         ERA           4-1         1/1/1         1.51           5-3         7/97         4.12           0-5         2/4/1         5.40           0-1         0/0/3         2.87           9-10         10/14/12         3.73           IP         H         2.0(2x)         3(1x)           6-3         6-9         5.0(1x)         51(x)           5.0(1x)         5(1x)         5(1x)         5(1x)           8-24-19         5-26-22         6         Scoreless Stresstresstresstresstresstresstresstres	Dec         IP(Fit)         RY(ER)         H/HR           H         0.1(11)         0/0         0/0         0/0           ND         0.2(5)         0/0         2/0         ND*         1.0(21)         0/0         1/0           ND         2.0(36)         0/0         0/0         H         1.2(45)         1/1         3/1           W-L         SV/O/H         ERA         GP/S/         4-1         12/4/         5/3         7/9/7         4.12         35/0/2           0-5         2/4/1         5.40         33/0/1         0-5         2/3/1         5/40         33/0/1         0-10         10/13/2         3.73         93/4/4           9-10         10/14/12         3.73         93/4/4         93/4/4         5.0(1x)         2(2x)         6-3         6-9         4-25         5.0(1x)         5.1(x)         4(2x)         8-24-19         5-26-22         6-2-22         Scoreless Streaks	H         0.1(11)         0/0         0/0         11           ND         0.2(5)         0/0         2/0         0/0           ND*         1.0(21)         0/0         1/0         1/1           ND         2.0(36)         0/0         0/0         2/2           H         1.2(45)         1/1         3/1         3/3           W-L         Sv/O/H         ERA         GP/S/F         II           4-1         1/1/1         1.51         12/4/2         35           0-5         2/4/1         5.40         3/0/12         45           0-1         10/13/12         3/3/0/12         45           0-1         10/13/12         3/3/0/14         15           9-10         10/14/12         3/3         9/3/4/1         144           IP         H         R         ER         2(2x)           6-3         6-9         4.25         4.25         5.0(1x)         5(1x)         4(2x)         4(1x)           8-24-19         5-26-22         2-22         Scoreless         Streaks         12.0         4/20-         8H, 8E	Dec         IP(Pit)         R/ER         H/IR         K/BB         IR           H         0.1(11)         0/0         0/0         1/1         2           ND         0.2(5)         0/0         2/0         0/0         2           ND         0.2(5)         0/0         2/0         0/0         2           ND         1.0(21)         0/0         1/0         1/0         0           ND         2.0(36)         0/0         0/0         2/1         0           H         1.2(45)         1/1         3/1         3/2         0           W-L         SV/0/H         ERA         GP/S/F         IP         K/           4-1         1/1/1         1.51         12/4/2         35.2         34           5-3         7/9/7         4.12         35/0/23         43.2         64           0-5         2/4/1         5.40         33/0/12         45.0         45.0           0-10         0/0/3         2.87         13/0/4         15.2         16           9-10         10/14/12         3.73         93/4/41         14.0.0         15           1P         H         R         ER         HR <td>Dec         IP(Pit)         R/ER         H/IR         K/BB         IR/S           H         0.1(11)         0/0         0/0         1/1         2/0           ND         0.2(5)         0/0         2/0         0/0         2/2           ND*         1.0(21)         0/0         1/0         1/0         0/0           ND         2.0(36)         0/0         0/0         2/2         0/0           H         1.10(21)         0/0         1/0         1/0         0/0           H         1.2(45)         1/1         3/1         3/2         0/0           Carreer Stats        </td> <td>Dec         IP(Pit)         R/ER         H/HR         K/BB         IR/S         Split           H         0.1(11)         0/0         0/0         1/1         2/0         Hom           ND         0.2(5)         0/0         2/0         0/0         2/2         Away           ND*         1.0(21)         0/0         1/0         1/0         0/0         VLHF           ND         2.0(36)         0/0         0/0         2/1         0/0         VRHF           H         1.2(45)         1/1         3/1         3/2         0/0         VRHF           W-L         Sv/0/H         ERA         GP/S/F         IP         K/BB         R/ER           4-1         1/1/1         1.51         12/4/2         35.2         34/6         8/6           5-3         7/9/7         4.12         35/0/23         43.2         64/14         26/02           0-1         0/03         2.87         13/0/4         15.2         16/10         5/5           9-10         10/14/12         3.73         93/4/41         140.0         159/47         72/58           0-1         0/03         2.87         13/04         152         16/10<td>Dec         IP(Pit)         R/ER         H/HR         K/BB         IR/S         Split         BAA           H         0.1(11)         0/0         0/0         1/1         2/0         Home         205           ND         0.2(5)         0/0         2/0         0/0         2/2         Away         .214           ND*         1.0(21)         0/0         1/0         1/0         0/0         VLHP         .292           ND         2.0(36)         0/0         0/0         2/1         0/0         VLHP         .138           H         1.2(45)         1/1         3/1         3/2         0/0         RISP         .118           W-L         Sw/0/H         ERA         GP/S/F         IP         K/BB         R/ER         H/H           4-1         1/1/1         1.51         12/4/2         35.2         34/6         8/6         29/2           5-3         7/9/7         4.12         35/0/23         43.2         64/14         26/20         37/8           0-5         2/4/1         5.40         33/0/12         45.2         64/14         26/20         37/8           0-1         0/0/3         2.87         13/0/4</td><td>Dec         IP(Pit)         R/ER         H/HR         K/BB         IR/S         Split         BAÅ         HR           H         0.1(11)         0/0         0/0         1/1         2/0         Home         205         3           ND         0.2(5)         0/0         2/0         0/0         2/2         Away         2.14         0           ND*         1.0(21)         0/0         1/0         1/0         0/0         VLHP         2.92         3           ND         2.0(36)         0/0         0/0         2/1         0/0         VRHP         1.138         0           H         1.2(45)         1/1         3/1         3/2         0/0         RISP         1.18         0           Career Stats         IR         Stats         5/0/23         43.2         64/14         26/20         37/8         1.17           0-5         2/9/7         4.12         35/0/23         43.2         64/14         26/20         37/8         1.17           0-5         2/4/1         5.40         33/01/12         45.0         45/17         33/27         45/10         1.53           0-1         0/0/3         2.87         13/0/4</td></td>	Dec         IP(Pit)         R/ER         H/IR         K/BB         IR/S           H         0.1(11)         0/0         0/0         1/1         2/0           ND         0.2(5)         0/0         2/0         0/0         2/2           ND*         1.0(21)         0/0         1/0         1/0         0/0           ND         2.0(36)         0/0         0/0         2/2         0/0           H         1.10(21)         0/0         1/0         1/0         0/0           H         1.2(45)         1/1         3/1         3/2         0/0           Carreer Stats	Dec         IP(Pit)         R/ER         H/HR         K/BB         IR/S         Split           H         0.1(11)         0/0         0/0         1/1         2/0         Hom           ND         0.2(5)         0/0         2/0         0/0         2/2         Away           ND*         1.0(21)         0/0         1/0         1/0         0/0         VLHF           ND         2.0(36)         0/0         0/0         2/1         0/0         VRHF           H         1.2(45)         1/1         3/1         3/2         0/0         VRHF           W-L         Sv/0/H         ERA         GP/S/F         IP         K/BB         R/ER           4-1         1/1/1         1.51         12/4/2         35.2         34/6         8/6           5-3         7/9/7         4.12         35/0/23         43.2         64/14         26/02           0-1         0/03         2.87         13/0/4         15.2         16/10         5/5           9-10         10/14/12         3.73         93/4/41         140.0         159/47         72/58           0-1         0/03         2.87         13/04         152         16/10 <td>Dec         IP(Pit)         R/ER         H/HR         K/BB         IR/S         Split         BAA           H         0.1(11)         0/0         0/0         1/1         2/0         Home         205           ND         0.2(5)         0/0         2/0         0/0         2/2         Away         .214           ND*         1.0(21)         0/0         1/0         1/0         0/0         VLHP         .292           ND         2.0(36)         0/0         0/0         2/1         0/0         VLHP         .138           H         1.2(45)         1/1         3/1         3/2         0/0         RISP         .118           W-L         Sw/0/H         ERA         GP/S/F         IP         K/BB         R/ER         H/H           4-1         1/1/1         1.51         12/4/2         35.2         34/6         8/6         29/2           5-3         7/9/7         4.12         35/0/23         43.2         64/14         26/20         37/8           0-5         2/4/1         5.40         33/0/12         45.2         64/14         26/20         37/8           0-1         0/0/3         2.87         13/0/4</td> <td>Dec         IP(Pit)         R/ER         H/HR         K/BB         IR/S         Split         BAÅ         HR           H         0.1(11)         0/0         0/0         1/1         2/0         Home         205         3           ND         0.2(5)         0/0         2/0         0/0         2/2         Away         2.14         0           ND*         1.0(21)         0/0         1/0         1/0         0/0         VLHP         2.92         3           ND         2.0(36)         0/0         0/0         2/1         0/0         VRHP         1.138         0           H         1.2(45)         1/1         3/1         3/2         0/0         RISP         1.18         0           Career Stats         IR         Stats         5/0/23         43.2         64/14         26/20         37/8         1.17           0-5         2/9/7         4.12         35/0/23         43.2         64/14         26/20         37/8         1.17           0-5         2/4/1         5.40         33/01/12         45.0         45/17         33/27         45/10         1.53           0-1         0/0/3         2.87         13/0/4</td>	Dec         IP(Pit)         R/ER         H/HR         K/BB         IR/S         Split         BAA           H         0.1(11)         0/0         0/0         1/1         2/0         Home         205           ND         0.2(5)         0/0         2/0         0/0         2/2         Away         .214           ND*         1.0(21)         0/0         1/0         1/0         0/0         VLHP         .292           ND         2.0(36)         0/0         0/0         2/1         0/0         VLHP         .138           H         1.2(45)         1/1         3/1         3/2         0/0         RISP         .118           W-L         Sw/0/H         ERA         GP/S/F         IP         K/BB         R/ER         H/H           4-1         1/1/1         1.51         12/4/2         35.2         34/6         8/6         29/2           5-3         7/9/7         4.12         35/0/23         43.2         64/14         26/20         37/8           0-5         2/4/1         5.40         33/0/12         45.2         64/14         26/20         37/8           0-1         0/0/3         2.87         13/0/4	Dec         IP(Pit)         R/ER         H/HR         K/BB         IR/S         Split         BAÅ         HR           H         0.1(11)         0/0         0/0         1/1         2/0         Home         205         3           ND         0.2(5)         0/0         2/0         0/0         2/2         Away         2.14         0           ND*         1.0(21)         0/0         1/0         1/0         0/0         VLHP         2.92         3           ND         2.0(36)         0/0         0/0         2/1         0/0         VRHP         1.138         0           H         1.2(45)         1/1         3/1         3/2         0/0         RISP         1.18         0           Career Stats         IR         Stats         5/0/23         43.2         64/14         26/20         37/8         1.17           0-5         2/9/7         4.12         35/0/23         43.2         64/14         26/20         37/8         1.17           0-5         2/4/1         5.40         33/01/12         45.0         45/17         33/27         45/10         1.53           0-1         0/0/3         2.87         13/0/4

R/R | 6'2" | 190 LBS | 9/2/1997

TRADE - 2021 (PHI)

Quick Hit: Opponents hit. 388 against him with RISP in 2022. Finished final two months of the season with a 2.75 ERA in 16.11P but missed the last series of the 2022 season due to injury. Walked off in his first series against the Phillies' organization after being traded - Allowed a one-out two-RBI single in the 11th inning on 5/13, and a leadoff solo home run by Logan O'Hoope in the seventh inning on 5/15 @ Reading, // In 2021, appeared for four different Minor League teams between two organizations. He made nine appearances with Nowie, three appearances with Aderdeen, eight appearances with Jersey Shore, (High-A, PHI) and 15 appearances with Clearwater (Low-A, PHI) // Traded to Baltimore on July 30, 2021, in exchange for SS Freddy Galvis, // In 2019, was the final pitcher for a combined no-hitter with the GCL Phillies West, throwing a perfect ninth inning to complete the 5-0 win against the GCL Phillies East, his own tearmmates. // Initially signed by the Phillies as a Non-Drafted Free Agent in 2019 out of Lewis-Clark State College in his home state of Idaho.

WAND	)IS	SON	Ch	IAR	RLE	S			1	R/R   6'4		9/7/1996 B FA - 2022
	La	st Five G	ames	(^GS / 1	GF)					Splits (W	/ith BO\	N)
Date	Dec	IP(Pit)	R/ER	H/H		K/BE	IR/	S	Split		HR	K/BB
5-16 v ALT	W*	1.1(22)	0/0	1/0	)	1/0	2/0	C	Home	e .192	2	3
5-21 v ALT	Sv*	1.0(11)	0/0	0/0	)	1/0	0/0	C	Away	.105	0	4
5-27 @ AKR	ND*	0.2(10)	1/1	1/0	)	0/1	0/0	C	VLHÉ	P .143	1	2.2
6-4 v HBG	ND	2.0(39)	3/3	3/2	2	2/1	0/0	C	VRHF	P.167	1	8
6-8 @ ERI	W*	2.0(21)	0/0	0/0	)	3/0	0/0	)	RISF	.059	1	00
					Care	er Sta						
Yr	W-L	Sv/O/H	ERA	GP/S		IP	K/E		R/EF		WHIP	HBP/WP
2015	1-5	0/0/0	4.12	12/12		39.1	37/3		23/18		1.75	3/11
2016	5-1	2/4/1	7.12	14/0		36.2			31/29		1.96	1/19
2017	2-0	5/6/0	3.43	15/0		21.0			10/8		1.57	1/8
2018	0-0	0/1/2	4.91	12/1		11.0			7/6	6/1	2.27	1/4
2019	4-0	2/4/5	2.89	40/0		62.1	93/4		28/20		1.25	4/15
2022	2-0	0/1/4	11.43	30/0/		37.0			51/47		2.57	1/5
2023	2-1	2/2/0	2.92	10/0		12.1	17/		5/4	7/2	0.97	1/1
Career	16-7	11/18/12	5.41	133/13	3/45	219.2	2 277/	194	155/13	<u>32 190/13</u>	1.75	12/63
					H	lighs						
	IP			R	E		HR		K	BB	Pit	Stk
Season	2.0(2			3(1x)	3(1		2(1x)		(3x)	1(5x)	39(1x)	24(1x)
Ocason	6-8			6-4	6-		6-4		5-8	6-4	6-4	6-4
Career	5.0(3			6(1x)	6(1		2(1x)		(4x)		50(1x)	31(1x)
Oarcor	7-22			21-22	4-21	-22 (	6-4-23	8-2	8-16		<u>5-9-19</u>	6-23-16
		Scorele		eaks					-	Adv. S		
Active	2.0		6/8-			1, 0BE			Str%	GB/FB	LD%	HR/FB
Longest	4.2		/26-5/		21	H, 3BE		15	5.5%	1.0	16.7%	0.2
Arsena	al:		4 Sear	n		Splitt	er		Sink	er	SI	ider

 Arsenal:
 4 Seam
 Splitter
 Sinker
 Slider

 Signed by the Orioles as an MiLB free agent on 12/19/22 after electing free agency from the Oakland Athletics organization on 11/10/22. // Highest ERA in the A's system with at least 30 innings last season. Oposing average was also second highest in the A's system with at least 30 innings last season. A Waked 18.8% of batters faced. // Had not pitched in MiLB in previous two seasons due to injury (2021) and the COVID cancelled season (2020). Threw 2.1 innings combined in the Dominican Winter League across those two seasons for foros del Este. // Split time eventy in 2019 between Advanced-A Stockton and Single-A Beloit, before being called up to Double-A Midland on 7/27/19, allowing just three earned runs in 14.1 innings. // Pitched 11 innings season. // Signed by the A's as an international free agent on 4/24/15, pitching his first professional season in the Dominican Summer League. Worked primarily as a starter in the DSL before transitioning to a relief role beginning in 2016.

JENSE	N F		דר	r							-	4/8/1997
		st Five G			GE		L	KAP	1 - 1911	Splits (V		AHOMA ST.
Date	Dec	IP(Pit)	R/ER	H/H	R,	K/BB	IR/	S	Split		HR	K/BB
4-29 v RIC	Sv*	1.0(9)	0/0	0/0		0/0	0/0		Home		0	3
5-4 v ERI	ND	0.1(6)	0/0	0/0	)	1/0	1/0	)	Away	.192	1	1
5-6 v ERI	ND*	2.1(38)	0/0	1/0	)	1/1	1/0	)	VLHÉ	P .125	0	1.3
5-13 @ HBG	ND	2.0(35)	0/0	0/0		0/2	0/0	)	VRH	P.160	1	1.5
6-6 @ ERI	ND*	1.0(21)	1/1	1/1		1/0	0/0	)	RISF	.300	0	0.5
						er State						
Yr	W-L	Sv/O/H	ERA	GP/S		IP	K/B		R/EF			HBP/WP
2019	0-0	0/0/2	1.40	10/7		25.2	25/1		4/4	16/0	1.01	0/3
2021	4-2	0/1/0	4.65	22/6		50.1	39/1		35/26		1.55	4/5
2022	7-3	2/7/6	4.26	36/0/		63.1	48/1		35/30		1.50	3/3
2023	0-1	1/1/0	0.68	9/0/		13.1	7/5		2/1	6/1	0.83	0/1
Career	11-6	3/9/8	3.60	77/13	/20	152.2	119/	43	76/61	167/14	1.38	7/12
						ghs						
	IP			R	ER		HR		K	BB	Pit	Stk
Season	3.0(1			I(2x)	1(1x		(1x)		(1x)	2(1x)	38(1x)	24(1x)
ocason	4-2			6-6	6-6		6-6		-21	5-13	5-6	4-21
Career	5.0(1			5(1x)	4(3x		(1x)		(3x)	3(2x)	69(1x)	42(1x)
Carcer	9-14-			-4-22	5-4-2	2 9-	18-22	4-1	5-22		9-14-21	9-14-21
		Scorele	ss Stre	aks						Adv. S		
Active									Str%	GB/FB	LD%	HR/FB
Longest	10.	2 4	/15-5/	13	4H	, 4BB,	5K	11	.3%	1.7	11.8%	0.1
4 Seam/9			nker/91		Cha	inge/80	)-83		Slider/7			r/86-88
Third-most appe	earance	s across O	rioles' s	/stem in	2022./	/ Joined	Bowie	on 5	/4 after	starting the	season w	ith High-A
Aberdeen. // Ma work. while thre	ae four	appearance	es with	the inst o	siras, go	oing 1-0	while a	NOIN	ing tour	earned runs	s in 12 inr	ings of

work, while three earned runs were limited to just one outing. Also struck out 12 batters and walked one. // In 2021, made most of his appearances with Low-A Delmarva. but missed most of June with injury before a short rehab stint in the Florida Complex League. // With Delmarva in 2021, he went 4-1 with a 4.37 ERA, striking out 34 and only walking nine in 45.1 innings. // Spent four seasons pitching at Oklahoma State University but missed the majority of two seasons due to Tommy John Surgery. // Brother Jake was drafted by the Chicago White Sox, and most recently played in the Toronto organization, appeared with New Hampshire in 2022. Had signed to play with Atlanta in 2023, but alected retirement but elected retirement

### **CONNOR GILLISPIE**

R/R | 5'11" | 185 LBS | 11/10/1997 DRAFT - 9TH ROUND 2019 (VCU)

	La	st Five G	ames	(^GS / 1	'GF)			1	Splits (V	Vith BO	N)
Date	Dec	IP(Pit)	R/ER	` Н/Н	R ′ K/		R/S	Split		HR	K/BB
5-17 v ALT	ND	3.0(63)	6/3	6/0			0/0	Hom		2	2.5
5-23 @ AKR	Sv*	4.0(56)	0/0	2/0			0/0	Away	.227	0	1.8
5-28 @ AKR	ND*	3.0(41)	0/0	2/0			0/0	VLHF		2	3
6-2 v HBG	ND	4.0(57)	0/0	2/0			0/0	VRH		0	1.7
6-8 @ ERI	ND	3.0(44)	2/2	3/0			0/0	RISF	.214	1	4
					Career S	Stats					
Yr	W-L	Sv/O/H	ERA				(/BB	R/EF		WHIP	HBP/WP
2019	0-0	4/5/0	1.77	14/0/			21/5	4/4	13/0	0.89	1/0
2021	4-8	2/3/1	4.97	21/12			8/29	46/44		1.24	2/4
2022	8-5	0/1/0	3.79	25/14			3/48	47/4′		1.23	8/6
2023	2-1	2/2/0	2.50	11/2			5/16	15/1		1.26	3/1
Career	14-14	8/11/1	3.80	71/28			17/98	112/10	0 189/36	5 1.21	14/11
					High						
	IP	H		R	ER	HR		K	BB	Pit	Stk
Season	4.0(6			6(1x)	4(1x)	1(2x)		'(1x)	2(6x)	67(1x)	42(1x)
ocason	6-2			5-17	4-26	4-26		6-2	6-2	5-11	5-17
Career	6.0(5			7(2x)	7(1x)	4(2x)		(2x)	6(1x)	91(1x)	58(1x)
Carcor	7-4-2			-20-21	6-20-21	6-29-2	<u>2 5-</u>	19-22	<u>5-31-22</u>	7-4-22	6-29-22
		Scorele	ss Str	eaks					Adv. S		
Active								vStr%	GB/FB	LD%	HR/FB
Longest	11.0	) 5/23-	6/2	61	<u>I, 4BB, 1</u>	2K	10	0.6%	1.1	20.6%	0.1
					Quick I	Hit:					

Suth-most strikeouts and innings across the Orioles' system in 2022, along with the third-most wins. Held opponents to a. 183 average with runners in scoring position. // Threw four, one-hit, shutout innings and picked up a save for Aberdeen in the South Atlantic League Division Series vs Brocklyn. // Named South Atlantic League picher of the Week on May 15, after twirling six shutout innings with eight strikeouts against Hudson Valley. Part of a month where he pitched to a 1.64 ERA and held opponents to a. 116 average. // Spent all three seasons in Aberdeen, but due to the reclassification of minor league baseball, advanced to High-A from Single-A short season in between 2019 and 2021. // Spent three seasons starting games for VCU. Was first-leam all-conference as a senior, posting a 2.50 ERA through 20 starts and 86.1 innings. His 118 strikeouts in 2019 are fourth-most in program history.

AEDIE	DV	COL		7					R/	⁄R 6′3	240 LBS	7/6/1995
OFRIE	ν	GUI	VIE	<b>_</b>							MiLl	8 FA - 2022
	La	st Five G	ames	(^GS /	*GF)					Splits (V	Vith BOV	V)
Date	Dec	IP(Pit)	R/ER			K/BB	IR/		Split	BAA	HR	K/BB
5-26 @ MEM	ND	0.2(31)	2/0	1/0		1/3	0/0		Away	.143	0	00
5-31 v GWN	ND*	1.0(14)	1/1	1/1		0/0	0/0		vLHÞ	.333	0	0
6-2 v GWN	ND	1.1(56)	4/4	2/0		2/5	0/0		vRHP	.000	0	00
6-7 @ ERI	Sv*	2.0(32)	0/0	1/0		1/0	0/0	)	RISP	.000	0	00
6-9 @ ERI	Sv*	1.1(18)	0/0	0/0	)	1/0	2/0	)				
_						er Stat						
Yr	W-L	Sv/O/H	ERA	GP/S	S/F	IP	K/B	В	R/ER	H/HR	WHIP	HBP/WP
2013	3-0	0/0/1	2.35	10/0		23.0	17/1		13/6	15/0	1.26	6/6
2014	0-4	1/1/0	6.17	12/4		35.0	35/2		33/24	35/1	1.57	6/15
2015	0-4	2/2/0	3.04	14/1	1/2	50.1	42/1	17	22/17	44/1	1.21	11/9
2016	5-4	0/0/0	5.20	12/12	2/0	55.1	44/2		35/32	46/4	1.32	8/9
2017	7-12	1/4/0	5.18	28/22	2/4	137.1	108/	46	92/79	162/12	1.51	13/19
2018	6-10	1/1/0	3.40	27/22	2/2	135.0	104/	61	65/51	134/13	1.44	11/13
2019	7-11	0/1/0	4.33	28/22	2/1	129.0	119/	58	72/62	131/14	1.47	16/11
2021	5-3	2/3/2	5.01	31/5	/6	50.1	59/3	32	28/28	34/3	1.31	8/11
2022	1-3	2/5/4	5.19	38/3	/8	43.1	55/3	33	30/25	43/3	1.75	4/17
2023	0-0	2/2/1	5.00	7/0/	3	9.0	6/1	1	7/5	6/1	1.89	1/1
Career	34-51	11/19/8	4.43	207/10	1/31	667.2	589/3	319 3	397/329	650/52	1.45	84/111
					H	lighs						
	IP	Н		R	E		HR		K	BB	Pit	Stk
Season	2.0(2	x) 2(1)	x)	4(1x)	4(1	x)	1(1x)	2(	1x) 5	5(1x)	56(1x)	27(1x)
Season	6-7	6-2	2	6-2´	-6		5 <b>`</b> -31´	6	-2	6-2	6 <b>`</b> 2 ´	6-2
Career	8.0(1	x) 12(1	x)	8(2x)	8(2	(x)	2(6x)	10	(1x) 6	6(1x)	102(1x)	67(1x)
Caleer	8-2-1	9 7-16	-17 8	8-8-17	8-8-	-17 7	-7-22	9-1		12-18	8-2-19	6-9-19
		Scorele	ss Stre	eaks						Adv. S	Stats	
Active	3.1		6/7-		11	H, 0BB	2K			B/FB	LD%	HR/FB
Longest								8.	6%	1.6	12.5%	0.1

Arsenal:

Arsenal: Began season in Triple-A Norfolk. Did not make first appearance of the season until 5/20, due to an injured list stint that began on 3/31. Valked 5 batters on 6/2 against Gwinnett – the second-highest total of his 11-year professional career. // Signed by Baltimore as a minor league free agent in December of 2022. Elected free agency in November of 2022 after spending season in the Philles organization. // Began 2022 with Double-A Reading, making his Philles' system debut on 5/10 against the Baysox. In total, pitched five innings across three appearances against Bowie that week, picking up the win on 5/15. Pitched to a 1.35 ERA across 20 inning (14 appearances) for Reading, before being promoted to Triple-A Lehigh Valley on 6/25. Posted an 8.49 ERA in 23.1 innings with Lehigh Valley to close the season. Returned to Tiples del Licey for a fourth campaign with the team in the Dominican Winter League (2021, 2019, 2018), tossing a scoreless 3.2 innings. Orginally signed with Philadelphia in April of 2022 as a minor league free agent after electing free agency from the White Sox organization in November of 2021. // Split 2021 season between Triple-A Charlotte (8.20 ERA in 18.2 innings) and Double-A Birmingham (3.13 ERA in 31.2 innings, including release from the Kansas City Koyals organization. // Spent serven seasons as a Royals fam hand, splitting 2019 between Double-A Northwest Arkansas (4.65 ERA in 115.1 IP) and Tiple-A Omana (6.75 ERA in 13.1 innings) after promotion to Triple-A on 8/10. Threw 135 innings for Advanced-A Willimington (3.40 ERA) in 2018, after 137.1 innings of Full-A Lenking to 6.51 ERA in 3.2016 in rookie-level Burlington (3.40 ERA) in 2018, after 137.1 innings of Full-A Lenkington (5.61 ERA) in 2017. Spent 2013-2016 in rookie-level Burlington in 2016. // Signed by the Royals as an international free agent out of the Dominican Republic in November of 2022.

## PITCHING INFORMATION

## **CONNER LOEPRICH**

CONN	ED	INE	DD	$\Gamma \Box$						1.021		3/ .3/ .331
CONN	ER	LUE	F K I	СП							TRADE -	2020 (PIT)
	La	st Five G	ames	(^GS /	*GF)					Splits (V	Vith BO	N)
Date	Dec	IP(Pit)	R/ER	` H/H	R	K/BE			Split	BAÀ	HR	΄ K/BB
5-17 v ALT	ND*	2.0(32)	2/0	4/0	)	3/0	0/0		Home	.256	2	3.2
5-20 v ALT	ND*	1.1(30)	2/1	2/1		3/1	0/0		Away	.190	0	1.4
5-30 v HBG	ND	0.2(8)	0/0	0/0		0/0	1/0		vLHÞ	.105	1	2
6-3 v HBG	ND	2.0(43)	4/4	3/1	1	1/0	2/0	)	vRHP	.293	1	2.4
6-6 @ ERI	ND	1.2(39)	2/2	1/0	)	2/2	0/0		RISP	.273	1	2
						er Sta						
Yr	W-L	Sv/O/H	ERA	GP/S		IP	K/B		R/ER	H/HR	WHIP	HBP/WP
2018	1-4	7/7/1	2.83	22/0/		28.2			12/9	18/1	1.12	1/2
2019	5-4	1/2/6	3.94	33/8		96.0			51/42	112/6	1.43	5/10
2021	2-5	0/0/0	5.63	14/12		56.0			35/35	61/11	1.38	1/9
2022	3-1	6/6/4	4.50	32/3/		72.0			36/36	73/10	1.39	0/10
2023	0-1	0/2/0	4.20	12/0		15.0			12/7	14/2	1.53	2/3
Career	11-15	14/17/11	4.34	113/23		267.2	2 280/	<u>91 1</u>	46/129	278/30	1.38	9/34
						ighs						
	IP			R	EF		HR	K		BB	Pit	Stk
Season	2.0(3	3x) 4(1)		4(1x)	4(1)		1(2x)	3(2		2(2x)	43(1x)	30(1x)
0003011	6-3			6-3	6-3		6-3	5-2		6-6	6-3	6-3
Career	6.0(3			7(1x)	7(1)		3(1x)	10(*		4(1x)	91(1x)	62(1x)
Carcer	8-27-			16-21	7-16	<u>-21 4</u>	-12-22	7-5-	<u>19 8-</u>		<u>9-15-21</u>	8-27-19
		Scorele	ss Stre	eaks						Adv. S		
Active								SwS		B/FB	LD%	HR/FB
Longest	4.2		4/27-5			I, 3BE		10.2		0.7	25.6%	0.1
4 Seam/	92-95	Cha	ange/8	5-87	0	Curve	/80	SI	ider/80	-83	Cutte	r/87-90

4 Seam/92-95 Change/85-87 Curve/80 Slider/80-83 Cutter/87-90 Led the Baysox in saves last season while ranking 5th in the Orioles' system. Also had the 4th-most strikeouts and innings in Bowie. // Second pitch thrown in his Double-A career was a solo HR. Loeprich would go no ho allow a career-high three home runs to the Rumble Ponies in a 9-4 Bowie loss on 4/12. Pitched four, one-hit, shutout innings to pick up the save against Harrisburg on 67. After pitching to a 10.01 ERA in April and May, rebounded with a 1.71 ERA through the month of August. Pitched to a 0.90 ERA in 20 IP during day games, as opposed to a 5.88 ERA in 52 IP during night games. // In 2021, made 11 appearances for High-A Aberdeen, and three for FCL Orioles. // Made six appearances (four starts) with the Messa Solar Sox in the Arizona Fall League in 2021. 2-17 / 8.38 ERA/ 15 K / 18 BB / 19.1 IP // Traded to Baltimore on September 20, 2020 from Pittsburgh in exchange for CCL Orioles. // Made source (apacity. // form meniscus in his left knee kept him from making his start in 2021 until late June // Return to High-A after recovering from his torn meniscus was tough, allowed 17 earned runs over eight innings, including the bolipe holfore must runs over his following 38 innings to complete the season. // After initially being drafted as a reliever, began the transition into more starting roles in May 2019. Made 33 appearances out of the bulgen before making his first career start. // Initig/ drafted in the 20th round of the 2018 draft by Pittsburgh out of Saint Mary's College of California // Only a part-time starter at Saint Mary's. made 11 starts in 38 career appearances. Played with 2021 NL Cy Young Award Winner Corbin Burnes during his freshman season at Saint Mary's.

ΥΛΥΙΕ	DA	INO	DE						K	R/R   6′2		S   1/7/1999
XAVIE	КЛ		RE								TRADE	- 2019 (TEX
	La	st Five G	ames	(^GS /	*GF)			1		Splits	(With BC	OW)
Date	Dec	IP(Pit)	R/ER			BB	IR/S		Split			
5-18 v ALT	ND	0.1(8)	0/0	0/0		/0	0/0		Hom			2
5-25 @ AKR	ND*	1.0(10)	0/0	0/0		/0	0/0		Away			1.7
5-31 v HBG	ND*	1.0(14)	0/0	0/0		2/1	0/0		VLHĖ			2.4
6-3 v HBG	ND*	2.0(42)	3/3	2/0		/2	0/0		vRH			1.5
6-6 @ ERI	ND	1.1(15)	0/0	0/0		/0	1/0		RISF	.333	3 1	1
					Career \$							
Yr	W-L	Sv/O/H	ERA	GP/S		P	K/B		R/EF			
2017	0-0	2/2/0	3.60	12/0		5.0	17/8		8/6			
2018	0-1	0/1/0	5.30	13/0		8.2	21/1		12/11			
2019	2-1	0/0/0	5.59	9/4		9.1	16/1		13/12			
2021	2-4	0/0/3	5.97	21/3		7.2	50/2		29/25			
2022	2-4	10/10/1	1.36	30/0		3.0	58/1		11/5			
2023	0-0	0/0/0	6.75	11/0		3.1	23/1		10/10			
Career	6-10	12/13/4	4.53	96/7		7.0	185/8	81	83/69	<u>9 110/1001 9 110/1000 9 9 9 9 9 9 9 9 9 9 9 9 9 9 9 9 9 9</u>	12 1.39	11/28
				-	High		_					
	IP			R	ER		R		K	BB	Pit	Stk
Season	2.0(2			4(1x)	4(1x)		1x)		(4x)	3(2x)	42(1x	
oodoon	6-3			4-18	4-18		18		5-3	5-14	6-3	4-11
Career	4.0(4			5(3x)	5(2x)	_3(			(1x)	_5(1x)	66(1x	
	5-20-		<u>-19_7-</u>		7-20-21	7-20	<u>J-21</u>	5-1	4-21	7-25-21		1 5-26-21
A		Scorele		eaks	011.0			0	01-0/		Stats	
Active	1.1		6/6-			BB, 2			Str%	GB/FB	LD%	
Longest	5.1		5/2-			BB, 7			<u>i.5%</u>	1.1	17.9%	<u> </u>
Arsen	al:	4 S	eam/9	3-95	Chang	ge/80-	83		Slider/8	80-83		

 Arsenal:
 4 Seam/93-95
 Change/80-83
 Slider/80-83

 ERA and BAA was lowest, and 15.82 K/9 was highest through Orioles' system. "I Was a part of a combined no-hitter with Daniel 1002, Had the second-most saves across the Orioles' system." I Was a part of a combined no-hitter with Daniel Lloyd and Peter Van Loon on 6/18/2022 where he contributed a scoreless ninth inning. Did not allow an earned run in 6 of final 17 appearances (18.1 inning) in 2022, Had the second-mission on 6/18/2022 where he contributed a scoreless ninth inning. Did not allow an earned run in 6 of final 17 appearances (18.1 inning). Did 22.2 inter recording two shutout innings and a save in postseason action for first-half champion High-A Aberdeen. Named SAL 2022 Postseason All-Star. // Began 2021 with Single-A Delmarva, posting a 2.89 ERA through 18.2 innings, hefore promotion to Aberdeen on 6/25/2021. Allowed 19 earned runs in as many innings for the IronBirds. // Pitched to a 5.59 ERA through 19.1 innings in 2019 for the GCL Orioles. Never appeared for Twins organization but pitched in 25 games in the Texas Rangers organization across the Arizona Complex League and Single-A short season Spokane after being selected by Texas in the 16th round in the 2017 draft.

ΗΟ	JSTO	<b>DN</b>	RO	ГΗ
----	------	-----------	----	----

R/R | 6'3" | 220 LBS | 3/9/1998 DRAFT - 29TH ROUND 2019 (MISSISSIPPI)

R/R | 6'3" | 215 LBS | 9/13/1997

D (D | 6/o// | err | DC | e (r (rooo)

								D 2019 (1	115515517717			
	La	st Five G									Vith BO	
Date	Dec	IP(Pit)	R/ER	` H/H		K/BE			Split	BAÁ	HR	΄ Κ/BB
5-14 @ HBG		3.0(54)	4/4	3/1		3/3	0/		Home		5	2.1
5-20 v ALT	L^	4.0(75)	4/4	5/2		6/3	0/		Away		7	1.8
5-26 @ AKR	Sv*	4.0(69)	2/2	4/1	1	7/2	0/0	0	vLHP	.268	6	1.4
6-1 v HBG	ND^	4.0(81)	2/2	4/0	)	4/2	0/	0	vRHP		6	3
6-7 @ ERI	W	3.0(63)	4/4	5/3	3	3/1	0/	0	RISP	.133	3	2.2
-					Care	er Sta	ats					
Yr	W-L	Sv/O/H	ERA	GP/S	S/F	IP	K/E	BB	R/ER	H/HR	WHIP	HBP/WP
2019	4-0	0/0/1	1.42	10/4	/0	31.2	39/	13	5/5	19/1	1.01	0/0
2021	8-4	2/2/0	4.54	23/1	0/5	81.1	77/	31	48/41	69/8	1.23	4/7
2022	10-5	0/0/0	4.49 26		6/1	100.1	1 108	/42	53/50	93/10	1.35	4/5
2023	1-2	1/1/1	6.38	10/4	/1	36.2			26/26	35/12		2/2
Career	23-11	3/3/2	4.39	69/3	4/7	250.0	) 262/	105	132/12	2 216/31	1 1.28	10/14
						lighs						
	IP	н		R	EF		HR		K	BB	Pit	Stk
Season	4.0(7	'x) 5(2	x) 4	4(3x)	4(3	x)	3(1x)	7	(1x)	3(3x)	81(1x)	47(1x)
Season	6-1	6-1	7	6-7	6-1	7	6-7´	5	-26	5-20	6-1	6-1
Career	5.2(1	<li>x) 7(2)</li>	x) (	6(4x)	6(4	x)	3(1x)	8	(1x)	4(2x)	86(1x)	54(1x)
Career	5-11-			21-22	6-21	-22	<u>6-7-2'3</u>	6-1	5-22 8		<u>5-17-22</u>	5-17-22
	Scoreless Streaks									Adv. S		
Active										GB/FB	LD%	HR/FB
Longest								13	.0%	0.9	14.1%	0.3
4 Seam/9	4 Seam/90-93 Change/78-8						0-73	;	Slider/8	0-82	Cutte	r/83-86

One of two violes' minor league arms to throw over 80 innings each of the past two seasons. // Fifth most innings, eighth most strikeouts and second most wins across the Orioles' system in 2022. // Struck out a career-high eight in four shutout, one-hit innings against Jersey Shore on June 15. Allowed only one earned run across his last 29.2 innings of the season, including four scoreless innings across two postseason outings. // Also spent 2019 in Aberdeen when it was the Single-A short season affiliate of the Orioles, before spending 2020 in Single-A Delmarva. // Pitched in both a starting and relief role for three seasons at 01e Miss after growing up and attending high school in Oxford. Named a Freshman All-American in 2017, with a staff low 1.57 ERA. // Had a 20-strikeout complete game for Elmira in the Perfect Game Collegiate Baseball League in the summer of 2017.

GARR	ET1	r st	ALI	IN	GS				R/	R   6'2"	•	8/8/1997 2020 (LAA)	
	La	st Five G	ames	(^GS / 3	GF)					Splits (	With BO	N)	
Date	Dec	IP(Pit)	R/ER			BB	IR/S	S	Split	BAA	HR	K/BB	
5-12 @ HBG	ND <sup>^</sup>	5.0(74)	0/0	2/0	) 5	5/1	0/0	)	Home		5	5.4	
5-18 v ALT	ND*	5.0(91)	4/4	6/1	8	3/1	0/0	)	Away	.185		4	
5-24 @ AKR	W^	5.0(71)	0/0	5/0		/1	0/0		VLHE			7.3	
5-30 v HBG	W*	5.0(59)	0/0	1/0		/0	0/0		VRHF			3.5	
6-4 v HBG	ND <sup>^</sup>	4.0(77)	3/3	5/1		5/2	0/0		RISF	.333		2.6	
0 1 1 1 1 2 0	Career Stats												
Yr	W-L	Sv/O/H	ERA	GP/S		P	K/B	B	R/EF	R H/H	R WHIP	HBP/WP	
2021	10-6	0/1/0	4.67	23/19			96/2		59/55			3/2	
2022	6-10	0/0/0	6.28	26/22		9.0	124/		90/83			3/7	
2023	2-2	0/0/0	4.64	10/6		2.2	43/		22/22			0/4	
Career	18-18	0/1/0	5.38	59/4		57.2	263/			50 292/5		6/13	
					High								
	IP	Н		R	ER		IR		К	BB	Pit	Stk	
-	6.0(1			6(1x)	6(1x)		(1x)		(1x)	2(3x)	91(1x)	58(1x)	
Season	4-10			5-6	5-6		-23		-18	6-4	5-18	5-18	
~	7.0(2			0(1x)	10(1x)		(4x)		)(1x)	4(2x)	98(1x)	66(1x)	
Career	9-16-		-22 6	26-22	6-26-22	6-2	6-22	7-		8-21-22	9-16-22		
	0 10	Scorele					Stats	0 10 22					
Active		0001010	00 000					Sw	/Str%	GB/FB	LD%	HR/FB	
Longest	14.0	0 5/18	-6/4	6F	I, 2BB, 1	8K			3.2%	1.4	23.1%	0.2	
		0/10			Quick								

Quick Hit: Set a franchise record in 2022 for most home runs allowed (27). // Record the fifth-most strikeouts and the second-most starts in the Orioles' system in 2022, all while throwing the second-most innings and giving up the most hits. Also gave up the second-highest batting average and slugging percentage amongst Baysox arms with at least 30 innings. // Stats told the story of a very mixed bag in 2022. Was a part of the 11th no-hitter in Baysox franchise history on 5/8 against Harrisburg, alongside Morgan McSweeney – pitched six of the seven innings in what was the front end of a doubleheader, allowing just two walks. Shifted to the bullpen in July from the rotation after allowing 43 runs in 17 innings from 5/27-8/26. Proceed to win Orioles Minor League Pitcher of the Month in July, pitching to a 1.46 ERA in 5 appearances (1 start), which included a career-high 10 strikeouts in 4 innings against Richmond on 7/2. // Held right-hander hitters to a .236 average, as opposed to a .345 average for right-handers. Held opponents to a .176 average in 19 innings as a reliever. // Began 2021 season in High-A Aberdeen with a 4.39 ERA in 80 innings before being promoted to Bowie on 8/17. // Traded to the Orioles in December of 2020 in the Jose Iglesias deal alongside fellow Baysox arm Jaen Pinto. // Never made an appearance for the Angels' organization after being draft but was taken earlier by the Angels. // Threw two complete game subtouts in his junior season af Tennessee. He earned two SEC Pitcher of the Week awards, and was also named to the 2019 SEC All-Defensive team

KADE	ST	ROV	VD				I				9/17/1997 t Virginia)	
	La	st Five G	ames	(^GS / )	*GF)				Splits ()	Nith BO	V)	
Date	Dec	IP(Pit)	R/ER	H/H	IR K/I	3B IR	/S	Split		HR	K/BB	
5-18 v ALT	ND	1.0(34)	5/5	4/1	1 0/	1 3/	0	Hom	e .378	2	1	
5-25 @ AKR	ND	1.1(41)	2/2	4/1	1 2/	/1 0/	0	Awa	.167	1	0.7	
6-2 v HBG	W*	1.0(17)	0/0	0/0	) 2/	/1 0/	0	VLH	.324	2	0.6	
6-4 v HBG	ND	1.1(27)	3/3	2/0	0 1/	1 0/	0	VRH	242	1	1.5	
6-9 @ ERI	W	2.0(30)	0/0	2/0	) 2	1 0/	0	RISF	.310	1	1	
Career Stats												
Yr	W-L	Sv/O/H	ERA	GP/S	S/F II	⊃ K/E	BB	R/EF	R H/HR	WHIP	HBP/WP	
2019	2-0	3/3/1	0.00	13/1/	/11 17	.0 19	/7	1/0	11/0	1.06	0/3	
2021	0-3	1/3/4	8.05	21/1	/4 38	.0 45/	15	34/34	47/6	1.63	2/6	
2022	2-1	1/1/2	1.06	13/1	/7 17	.0 24	/6	6/2	10/2	0.94	1/1	
2023	2-1	0/0/1	8.05	13/0	)/3 19	0.0 16/	17	23/17	7 21/3	2.00	1/1	
Career	6-5	5/7/8	5.24	60/3/	/25 91	.0 104	/45	64/53	3 89/11	1.47	4/11	
					High	S						
	IP	Н		R	ER	HR		K	BB	Pit	Stk	
Connen	3.0(1	x) 5(1	x) :	5(2x)	5(2x)	1(3x)	4	(1x)	2(4x)	42(1x)	25(1x)	
Season	4-1	8´ Š∹		5`-18́	5-18	5-25	1	Ś-6´	5-13	5 <b>`</b> -6 ´	5-25	
Corror	3.0(3	3x) 8(1	x) (	6(1x)	6(1x)	2(1x)	5	(1x)	3(3x)	57(1x)	41(1x)	
Career	4-18-	23 7-16	-21 7-	16-21	7-16-21	5-18-21	7-1	Ì6-21	4-15-22	7-16-21	7-16-21	
	Scoreless Streaks						Τ		Adv.	Stats		
Active	2.0	)	6/9-		2H, 1I	BB, 2K	Sw	/Str%	GB/FB	LD%	HR/FB	
Longest	5.0	) 4	/13-4/	23	0H, 3I	BB, 2K	7	.7%	2.1	17.3%	0.2	
Arsenal: 4 Seam Change Curve Slider												

 ALSETTAIL
 4 Seam
 Change
 Curve
 Slider

 2023 Spring Training NRI – Allowed an earned run with four walks and two strikeouts in two-thirds of an inning against Detroit on 2/26. // Limited to 17 regular season innings in 2022 due to injury. Placed on the IL on 5/21 after eight innings and just one earned run allowed to start the season for High-A Aberdeen. Sent on a rehab assignment on 8/12 to the FOL Orioles, before being sent back to Aberdeen four days later. Pitched 11 innings to close out the season for the ironBirds, including four innings of postseason action, which ended with him allowing three earned runs in the seventh inning of game three in the South Atlantic League Championship Series – game the IronBirds would lose 4-0. // Saw 2021 season end in late August, also due to injury in Aberdeen. His ERA and BAA were both a team worst for any pitcher with at least 20 innings. // Pitched for the IronBirds in 2019 as the A-SS affiliate for the Orioles in 2019. // Ruyed three seasons for West Virginia – two as a full-time starter. His 36 career starts are eighth in school history.

### **BOWIE BAYSOX GAME NOTES**

## TING INFORMATION

#### QUALIFIED BATTING LEADERS

- 1	Player	AVG	Player	HR	Player	RBI	Player	SB	Player	OPS
	Cesar Prieto	.365	Heston Kjerstad	11	Cesar Prieto	27	Billy Čook	7	Heston Kjerstad	.959
	Heston Kjerstad	.310	Coby Mayo	8	Coby Mayo	26	Donta' Williams	7	Coby Mayo	.927
	Coby Mayo	.283	Zach Watson	6	John Rhodes	26	Zach Watson	5	Cesar Prieto	.902
	John Rhodes	.238	Billy Cook	4	Heston Kjerstad	23	Cesar Prieto	4	John Rhodes	.736
	Billy Cook	.218	Cesar Prieto	4	Donta' Williams	23	Heston Kjerstad	3	Billy Cook	.655
	Player	2B	Player	3B	Player	XBH	Player	K	Player	BB
	Coby Mayo	19	Heston Kjerstad	3	Coby Mayo	28	Coby Mayo	59	Coby Mayo	32
	Cesar Prieto	11	Billy Cook	1	Heston Kjerstad	24	John Rhodes	52	Donta' Williams	23
	Heston Kjerstad	10	Coby Mayo	1	Cesar Prieto	16	Billy Cook	49	John Rhodes	19
	John Rhodes	10	Cesar Prieto	1	John Rhodes	15	Donta' Williams	49	Billy Cook	17
	Billy Cook	9	John Rhodes	1	Zach Watson	15	Anthony Servideo	45	Heston Kjerstad	15

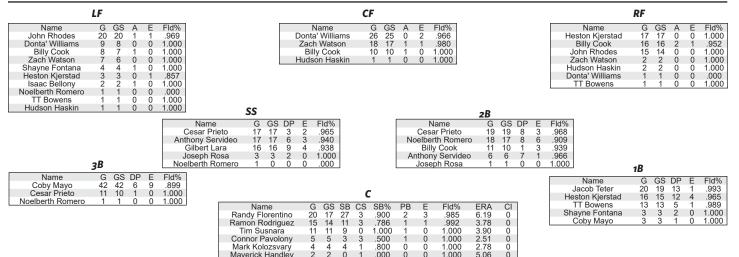
BATTERS THIS SI	ERIE	s				LAST	Series if C	DPENER
Player	GP	H-AB	HR	RBI	R	K/BB	SB-CS	LOB
TT Bowens	2	1-5	0	0	2	3/3	0-0	2
Billy Cook	4	5-18	0	2	4	4/1	1-0	7
Randy Florentino	1	0-1	0	0	0	0/0	0-0	0
Shayne Fontana	4	5-18	1	6	2	2/1	1-0	6
Maverick Handley	2	1-7	1	2	1	4/2	0-0	5
Coby Mayo	3	5-12	1	1	4	5/4	0-0	4
Cesar Prieto	4	10-19	0	8	3	3/2	1-0	7
John Rhodes	4	5-20	1	4	4	10/1	0-0	13
Joseph Rosa	4	6-17	2	4	5	4/3	0-0	6
Anthony Servideo	2	2-9	0	1	2	2/0	1-1	4
Tim Šusnara	2	1-6	0	1	1	2/2	0-0	3
Zach Watson	3	3-10	2	4	5	3/2	1-0	5
Donta' Williams	2	1-8	0	0	1	3/1	0-1	3

#### GAMES BY LINEUP POSITION (OPS)

MULTI-HIT G MULTI-RBI G HOME RUN TRACKER

Player	1st	2nd	3rd	4th	5th	6th	7th	8th	9th	2	3	4+	Tot	2	3	4+	Tot	Solo	2R	3R	GS	Tot	GA Ti	e Last
Isaac Bellony						2 (.661)	1 (1.000)			2			2				0					0		
TT Bowens				3 (.595)	5 (.616)	3 (1.288)	4 (1.329)	2 (.900)	1 (.000)	2	2		4	1	1		2	2	1			3	1	5/27 @ AKR
Billy Cook	6 (.507)			3 (.808)	4 (.435)	11 (.811)	13 (.738)	5 (.600)	4 (.321)	6	1		7	3	3		6		3	1		4	2	5/19 v ALT
Randy Florentino	· · · /			. ,	1 (.000)	1 (1.000)	2 (.167)	6 (.581)	11 (.188)		1		1				0					0		
Shavne Fontana				2 (1.143)	6 (.625)	· /	2 (.873)	1 (1.000)	` '	4			4		2		2	1				1	1	6/9 @ ERI
Maverick Handley					. ,	1 (.333)	1 (1.666)	. ,					0	1			1		1			1	1	6/6 @ ERI
Hudson Haskin			3 (.398)	2 (1.223)		· · /	` '			1	1		2	1			1					0		Ũ
Heston Kjerstad	22 (.853)	17 (1.116)		( - /						12	4		16	3	1		4	11				11	4 1	6/2 v HBG
Mark Kolozsvary	( ,	( - /	1 (.750)	1 (.500)	3 (.705)								0	1			1		1			1	1	5/16 v ALT
Gilbert Lara			( /	( )	1 (1.750)	1 (.000)	4 (.867)	2 (.250)	8 (.452)	4	1		5	2	1		3			1		1	1	5/7 v ERI
Coby Mayo	1 (.400)	35 (.952)	14 (.952)	1 (.200)	( /	( /	( /	( /	- ( - /	11	6		17	3	2	1	6	5	3			8	3	6/8 @ ERI
Connor Pavolony	· · · /	. ,	. ,	. ,				4 (.250)	1 (.000)				0				0					0		U
Erison Placencia								1 (.500)	1 (.333)				0				0					0		
Cesar Prieto	14 (.763)	2 (.429)	23 (1.007)	11 (.899)				1 (1.000)	( /	12	7	2	21	2	2	2	6	2	1		1	4	2	5/18 v ALT
John Rhodes		( - )	3 (.424)	16 (.910)	18 (.606)	3 (.899)		(,		6	2		8	6	1		7	1	3			4	2 1	6/8 @ ERI
Ramon Rodriguez			1 (2.083)	1 (2.333)	3 (.091)	,	4 (.393)	5 (.801)	2 (1.000)	2	1		3				0					0		
Noelberth Romero			(	1 (.000)	,		3 (.350)	2 (.286)	14 (.439)	1			1				0	1				1		5/13 @ HBG
Joseph Rosa	4 (1.253)			. ,			. ,	. ,	. ,		1		1		1		1	1	1			2	1	6/8 @ ERI
Anthony Servideo	L ` ´					1 (.000)	4 (.364)	8 (.787)	10 (.370)	5			5	1			1					0		Ū
Tim Śusnara						( )	1 (.000)	6 (.411)	4 (.857)	1			1	1			1	1				1		6/3 v HBG
Jacob Teter				1 (1.000)		3 (.666)	9 (.268)	9 (.531)	1 (.500)	3			3				0					0		
Zach Watson	5 (.768)		1 (.250)	10 (.696)	4 (1.305)	7 (.344)	2 (1.786)	2 (.334)	1 (1.250)	8			8	3	2	1	6	2	4			6	2	6/9 @ ERI
Donta' Williams	1 (.000)		, ,	3 (1.042)	9 (.702)	21 (.587)	4 (.795)	2 (.536)	, ,	2	2		4	1	3	1	5		1	1		2	1	5/28 @ AKR
Team Totals										82	29	2	113	29	19	5	53	27	19	3	1	50	21 3	3

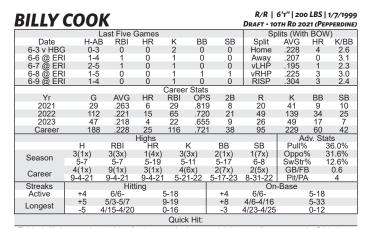
#### **FIELDING STATISTICS**



TT BO	WEN	IS				NDFA -	R/R   6'. 2020 (Cent	4"   235 L RAL CONN		
		Last Five (	Games				Sp	lits (With	BOW	)
Date	H-A	B RBI	HR	К	BB	SB	Split	AVG	HR	K/BB
6-1 v HBG	i 0-1	0	0	1	0	0	Home	.353	1	2.2
6-2 v HBG	i 0-3	3 0	0	2	2	0	Away	.222	2	1.8
6-3 v HBG		0	0	2	0	0	VLHP	.222	1	3.5
6-6 @ ERI			0	1	2	0	VRHP	.326	2	1.6
6-7 @ ER	1-3	3 0	0	2	1	0	RISP	.200	0	3.5
				areer St						
Yr	G	AVG			DPS		R	K	BB	SB
2021	93 .244		18		781	17	61	114	34	4
2022	106		7		768	20	51	126	66	3
2023	23		4		883	7	14	26	10	0
Career	222			<u>109</u> .	787	44	126	266	110	7
			Highs						v. Sta	
	Н	RBI	HR	K		BB	SB	Pull%		5.1%
Season	3(2x)	3(2x)	1(4x)	2(9x)		2(2x)	0(23x)	Oppo%		7.5%
oodoon	5-23	5-18	5-27	6-7		6-6	6-7	SwStr%		8.4%
Career	4(2x)	4(1x)	1(29x)	4(3x)		3(3x)	2(1x)	GB/FB		1.2
01	4-8-22	6-25-21	5-27-23	5-19-2	2	7-24-22	8-4-21	Pit/PA		3.6
Streaks		Hitt	Hitting 1-3					-Base	0.40	
Active	+1	6/7-				+4	6/2-		2-13	
Longest	+6 -2	5/16-5/23 6/1-6/3		-21 -4		+8 -1	5/16-5/25 6/1		12-28	
Ů	-2	0/1-0/3	U	1-4		-1	0/1		U-1	

Quick Hit: Began the season on the Bowie Injured List, and made his season debut with High-AAberdeen on a rehab assignment, going 3-for-16 at the plate with a home run and three RBI. // Entered 2023 with a career .325 average against left-handed pitching. // Had the third-most triples and fourth-most strikeouts across the Orioles system in 2022. // Went 4-for-8 with a home run and four runs batted in last postseason after winning the first-half tille with High-AAberdeen. // Began 2021 season in Single-A Delmarva, where he slashed .237/.320/.466 in 64 games, with 1 home runs and 46 runs batted in. Made debut for Aberdeen on August 7, before returning to Delmarva for a week, then joining Aberdeen for the remainder of the season on August 7, before returning to and slashed .259/.325/.446 with five home runs and ine runs batted in for the IronBirds. // Signed for Orioles as an undrafted free agent after the shortened draft in 2020. // Worked out with current Orioles hitting coach and former minor league hitting coach Ryan Fuller in months leading up to his draft selection. //Played collegiately as Central Connecticut State, where he was part of two conference championship teams, coming back from ACL tears in both leag/ 1 Name dto ppr porspect in the New England Collegiate Baseball League in 2019, where he set a league record with 53 runs batted in, and led the league with 16 home runs.

Quick Hit:



Quick Hit: Finished with the second-most triples, fourth-most stolen bases, and sixth most strikeouts across the Orioles' system in 2022, Also finished with the seventh-most extra-base hits, eighth-most home runs and RBI, and ninth-most doubles, all with the seventh-most games played across the system. // Had best month of the season in August, where he hit .305 with five home runs, 21 RBI, seven stolen bases, and a .977 OPS. // Hit .263 (5-for-19) with a double, four RBI and three stolen bases in postseason action with High-A Aberdeen. // Began 2021 season with seven games in the Florida Complex League before being promoted to Single-A Delmarva on August 17. Batted .258 for the Shorebirds across 22 games with six home runs, 25 RBI and seven steals. Had a historic three home run, nine RBI performance, which included two grand slams, for the Shorebirds on September 4, 2021, against the Carolina Mudcats. // Regular starter all four years at Pepperdine, where he finished ninth in program history with 26 home runs, including a conference-leading 17 as a senior in 2021. Had a three-home run performance on May 22 against BYU.

#### **BOWIE BAYSOX GAME NOTES**

## **BATTING INFORMATION**

### **RANDY FLORENTINO**

	L	ast Five	Games			Sp	lits (With	n BOW	/)				
Date	H-AE	B RBI	HR	K	BB	SB	Split	AVG	HR	K/BB			
5-26 @ AKI		0	0	1	0	0	Home	.083	0	1.7			
5-31 v HBC		0	0	1	0	0	Away	.160	0	1			
6-2 v HBG		0	0	1	0	0	VLHP	.115	0	8			
6-4 v HBG		0	0	0	0	0	VRHP	.114	0	0.3			
6-6 @ ERI	l 0-1	0	0	0	0	0	RISP	.067	0	2			
					r Stats								
Yr	G	AVG	HR	RBI	OPS		R	K	BB	SB			
2018	60	.309	6	35	1.00		48	51	53	8			
2019	40	.243	2	21	.677		18	41	25	0 2 2			
2021	52	.148	3	12	.491		19	54	20	2			
2022	51	.242	4	25	.684		24	44	21				
2023	23	.154	0 4		.428		3	10	7	0			
Career	226	.232	15	97	.709	32	112	200	126	12			
			Highs						dv. Sta				
	н	RBI	ЪНR		K	BB	SB	Pull%		50.0%			
Season	3(2x)	2(1x)	0(23x)	2	(2x)	2(1x)	0(23x)	Oppo?		30.4%			
Season	5-26	4-14	6-6		-24	5-3	6-6	SwStr		9.5%			
Career	3(10x)	4(1x)	2(1x)		(2x)	3(6x)	1(12x)	GB/FE		1.4			
Career	5-26-23	6-9-18	6-9-18	9-	3-22	8-20-22	8-20-22	Pit/PA	۱	3.3			
Streaks		Hit	ting					-Base					
Active	-2	6/4-	0-6			-2	6/4-		0-6				
Longest		5/26-6/3		5-11		+4	5/24-6/3		5-15				
Longest	-9	5/7-5/24		)-26		-2	5/18-5/20		0-7				
				Quic	k Hit:								

Began 2023 in Single-A Delmarva, where he went 3-for-4 at the plate with a double and 2 RBI in a single game of action or 4/14. // Claimed by the Orioles' organization off waivers from the Texas Rangers' system on 12/7/22. // Spent all of 2022 at High-A Hickory, where he hit. 242 in 51 games with four home runs and 25 runs batted in. // Spent 2021 at Single-A Down East. Hit. 148 in 52 games, with just three home runs and 12 runs batted in. // The majority of his 2019 season was played with the AL Rangers, where he hit. 243 in 39 games, and was promoted to Short-A Spokane at the end of the season, where he only featured in one contest. // Was a DSL All-Star in 2018, when he hit. 309 in 60 games, with 29 of his 59 hits going for extra bases. // Signed by the Rangers as an international free agent in July of 2017 out of San Juan De La Manguana in the Dominican Republic.

SHAYI	NE FC	)NT/	ANA		D	RAFT - 23	L/L   RD ROUND			/21/1997 VERSITY)			
	L	ast Five	Games				Sp	lits (With	n BOW	)			
Date	H-AE	B RBI	HR	K	BB	SB	Split	AÙG	HR	K/BB			
6-4 v GWN		1	0	2	1	0	Home	.231	0	0			
6-6 @ ER	I 0-4	0	0	1	0	0	Away	.238	0	2			
6-7 @ ER	l 2-5	3	0	0	0	0	VLHÝ	.200	0	3			
6-8 @ ER		0	0	0	1	1	VRHP	.250	0	0.2			
6-9 @ ER	2-4	3	1	1	0	0	RISP	.333	0	0.2			
Career Stats													
Yr	G	AVG	HR	RBI	OP		R	K	BB	SB			
2019	51	.275	2	19	.78		34	33	21	15			
2021	96	.227	8	37	.71	7 15	54	99	53	6			
2022	72	.247	10	39	.78		42	81	39	5			
2023	43	.262	3	23	.77		21	30	20	10			
Career	262	.247	23	118	.75	7 38	151	243	133	36			
			Highs						dv. Sta				
	Н	RBI	THR		K	BB	SB	Pull%		8.1%			
Season	2(10x)	3(5x)	1(3x)	2(	5x)	2(2x)	2(1x)	Oppo?	62	25.9%			
Season	6-9	6-9	6-9		-4	6-1	5-9	SwStr		7.7%			
Career	4(1x)	5(1x)	2(1x)	3(*	12x)	3(3x)	2(4x)	GB/FE	3	1.3			
Career	6-6-21	7-2-22	7-2-22	7-2	4-22	4-27-22	5-9-23	Pit/PA	۱	3.8			
Streaks		Hit	ting					-Base					
Active	+3	6/7-	5	5-14		+4	6/6-		5-18				
Longest	+3	6/7-		5-14		+6	4/6-4/14		5-17				
Longest	-3	4/13-6/6	0	)-10		-1	4/15		0-3				
				Quic	k Hit:								

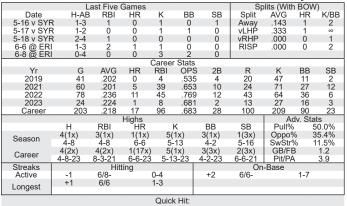
Made 2023 season debut on 4/1 for Triple-A Norfolk before joining Bowie. // Played for RA12 in the 2022-23 Puerto Rican Winter League. Hit .222 in 18 games. // Played between four different levels in 2022, starting in Bowie for the first two months of the season, where he hit .294 with four home runs, before missing 45 games on the L after fracturing his wrist making a leaping catch in center field. Had a successful rehab stint from late June to early July between the FCL Orioles and High-A Aberdeen, then rejoined Bowie for 14 games before being promoted to Norfolk at the beginning of August. Returned to the injured list on 8/30 through the remainder of the season for the Tides. // 6 thiples in 2021 were tied for the most in the Orioles organization. Began 2021 with 76 games in Aberdeen before promotion to Bowie on 8/10. Hit just .158 in 20 games for the Baysox, but three of his nine hits were home runs. // Sported an .857 OPS in home games, but just a .582 mark in road games. // Played 17 games for Low-A Delmarva in 2019, as well as 19 games for Short-Season Aberdeen, and 15 games for the ScL Orioles. // Began collegiate career at Kean University as a freshman, before joining County College of Morris his sophomore year, and spending his final two years at Lynn University.

### MAVERICK HANDLEY

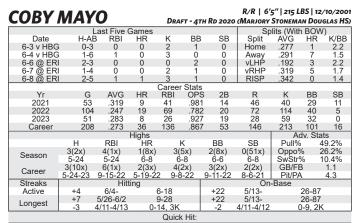
R/R | 5'10" | 210 LBS | 3/10/1998 Draft - 6тн RD 2019 (Stanford)

L/R | 5'11" | 182 LBS | 7/5/2000

MILB FREE AGENT - 2023



Quick Hit: Began 2023 season in Triple-A Norfolk. Matched a career best with four hits, including a pair of doubles, on 48 vs Gwinnett. // 4-for-15 with an RBI for the Orioles in 2023 Spring Training action. // HR and RBI were both secondmost by a catcher in the Orioles organization, and 5th-best on the Baysox in 2022. Bounced back from a 3-for-31 start to the season in April, by hitting. 300 across May and June with a .408 OBF. First hit of the season was a two-run home run on 4/19 v AKR, part of an eight-run first inning for Bowie. Had a short IL sint from 8/24-9/2. // 2023 and 2022 NRI. // Spent 2021 splitling the catching duties at High-A Aberdeen, never playing more than 17 games in a single month. Had a tough June, hitting only. 158 with a .566 OPS and nine RBI, but followed with a July where he hit .314 with an .898 OPS and 14 RBI. // Pac-12 Co-Defensive Player of the Year at Stanford in his final season (2019), alongside former Baysox catcher and current Orioles catcher Adleg Mtschman. In 2019, only conceded 3 PB in 59 games, while throwing out 13/20 attempted sease. // College teammates with former Baysox infielder Andrew Daschach, along with former Baysox OF and current Orioles Catcher Adleg Mtschman. In 2019, are the first tino of Orioles draft picks to be from the same class and the same school since 2010. Also played with Stowers on the Falmouth Commodores in the Cape Cod collegitae summer league in 2018 and with Daschbach on the PUF Caps in the Golden State Collegitae league during the summer of 2016.



Quick Hit: Stor 18 with 3 doubles for the Orioles in 2023 Spring Training, including multiple balls with an exit velo above 109 mph – one of only two Orioles to do so on record this spring, // Enters 2023 beson as the fullh overall Orioles how one of only two Orioles to do so on record this spring, // Enters 2023 beson as the fullh overall Orioles how one runs across the Orioles' system, along with the sixth-most RBI and the eighth-most 2022 lied or the third-most brone runs across the Orioles' system, along with the sixth-most RBI and the eighth-most 2028 the Orioles' system. His 7 errors for Bowie were third-most on the Baysox. // Promoted to Bowie on 6/28, but only featured in three games before being put on the IL on 7/11 through 8/9 due to back spasms. Had a career-high 6 RBI against Akron on 9/15 – had two hits on the night, including a grand slam. // Began the season with High-A Aberdeen, slashing .250/326/479 in 63 games with 13 home runs and 42 RBI. Half of his hits (32 of 64) were for extra bases. // Split time in 2021 between the FCL Orioles and Single-A Delmarva. Earned promotion to the Shorebirds on 8/17 after hitting .329 in 26 games between the FCL Orioles and Single A Delmarva. Earned promotion to Deulga HS in Florid, the same school that three-time All-Star Anthrony Rizzo attended, in addition to Marlins starting pitcher Jesus Luzardo. Mayo was originally committed to play at the University of Florida before signing.

CESAR	R PRI	ΕΤΟ					L/R   5 INTERNAT	'9"   175 L IONAL FRE		
	L	ast Five (	Games				Sp	lits (With	n BOW	)
Date	H-AE	B RBI	HR	K	BB	SB	Split	AÙG	HR	K/BB
6-4 v HBG	2-5	0	0	1	0	0	Home	.309	3	0.7
6-6 @ ERI	I 3-5	4	0	0	0	0	Away	.455	1	0.7
6-7 @ ERI	3-4	1	0	0	1	0	VLHÝ	.315	2	0.7
6-8 @ ER		3	0	0	1	1	VRHP	.396	2	0.7
6-9 @ ERI	0-5	0	0	3	0	0	RISP	.375	2	1
			(	Career St	tats		•			
Yr	G	AVG	HR	RBI (	OPS	5 2B	R	K	BB	SB
2022	115	.273	11	57.	718	28	57	74	20	5
2023	51	.365	4	27 .	902	11	30	14	15	4
Career	166	.301	15	84 .	775	39	87	88	35	9
			Highs					Ac	dv. Sta	ts
	Н	RBI	HR	K		BB	SB	Pull%	4	4.9%
Casaa	4(2x)	5(1x)	1(4x)	3(1x)	)	2(1x)	1(4x)	Oppo%	6 3	4.2%
Season	6-8´	5-18	5-18	6-9 <sup>′</sup>		4-19	6-8´	SwStr?	%	5.6%
Carross	4(4x)	5(2x)	2(1x)	3(1x)	)	2(2x)	1(9x)	GB/FE	3	1.9
Career	6-8-23	5-18-23	4-22-22	6-9-2	3	4-19-23	6-8-23	Pit/PA	۱.	3.3
Streaks		Hitt	ing				On	-Base		
Active	-1	6/9-	Č (	)-5		-1	6/9-		0-5	
Longoot	+11	4/7-4/20	20-4	15, HR		+12	5/26-6/8		18-45	
Longest	-1	5/30	(	)-3		-1	5/25		0-4	

Enters the 2023 season as the No. 18 overall prospect in the Orioles' system, per MLB Pipeline. // 2023 NRI – 3-for-14 in game action. // Hit .189 in 10 games for Scottsdale in the 2022 Arizona Fall League, with five of his ten hits being for extra bases. // Tenth in Orioles' system in overall average and fifth in doubles. // 22 doubles for Bowie was thind-highest total on Baysox in 2022. // Hit.221 overall vs LHP and .255 vs RHP // Spent nine days on the Injured List in early May with a Grade 1 Hamstring Sprain. // 2022 was his professional season in America. Opened the year with High-A Aberdeen, and slashed. 340/ 381/.619 with seven home runs and 20 RBI in 25 games. Finished his stint in High-A with a 10-game hit streak. Upon promotion, saw his average drop each of his four months in Bowie starting in June, going from. 281 to hitting. 163 in September, but maintained steady power numbers, despite being heralded as more of a contact hitter prior to signing with the Orioles. // Played for parts of four seasons in the Cuban National Series, the primary professional league in the country. He played most of his career with Elefantes de Clenfuegos in his hometown. In his complete foreign career, he slashed .370/.433/.520 with 11 home runs and 93 runs driven in over 157 games. He was amid a league-eccord 44-game hitting streak when his career in Cuba ended upon defecting. // Played with the Cuban National Team for four seasons, before defecting on May 27th, 2021, when the Cuban National Team arrived in Miami to complete the 2021 Olympic Baseball Qualifiers. // Upon arriving in the United States, trained with 10-year MLB vet Andres Blanco as a fielding coach.

### **BOWIE BAYSOX GAME NOTES**

## BATTING INFORMATION

### JOSEPH ROSA

							MILED I K			
		ast Five						olits (Wit		
Date	H-AE	B RBI	HR	K	BB	SB	Split	AVG	HR	K/BB
6-4 v GWN		1	0	2	1	0	Away	.385	2	2
6-6 @ ERI	l 1-4	1	0	2	0	0	VLHP	.143	0	00
6-7 @ ERI	I 1-5	0	0	1	0	0	VRHP	.667	2	1
6-8 @ ER	I 3-4	3	2	1	2	0	RISP	.000	0	0
6-9 @ ERI	1-4	0	0	0	1	0				
					r Stats					
Yr	G	AVG	HR	RBI	OPS		R	K	BB	SB
2015	69	.310	0	20	.789		63	36	29	21
2016	47	.305	2	24	.789		19	31	9	12
2017	54	.276	6	28	.835		35	49	27	7
2018	114	.217	6	22	.584		61	117	46	20
2019	118	.271	4	47	.752		60	98	50	7
2021	90	.253	9	43	.770		51	86	38	22
2023	16	.355	2	9	.972		11	16	5	1
Career	508	.268	29	193	.742	2 93	300	433	204	90
			Highs						dv. Sta	
	Н	RBI	HR		K	BB	SB	Pull%		5.6%
Season	3(2x)	3(1x)	2(1x)		(4x)	2(1x)	1(1x)	Oppo		7.8%
ocason	6-8	6-8	6-8		6-6	6-8	6-1	SwStr		9.2%
Career	4(1x)	4(1x)	2(1x)		(1x)	3(5x)	4(1x)	GB/F		1.5
-	7-15-16	8-13-16	6-8-23	6-1	5-18	7-11-21	7-4-15	Pit/P/	۹	3.7
Streaks		Hit	ting				On	-Base		
Active	+4	6/6-		6-17		+4	6/6-		6-17	
Longest										

S/R | 5'10" | 165 LBS | 3/6/1997

MILB FREE AGENT - 2023

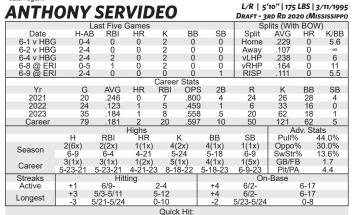
Quick Hit:

 Quick Hit:


 Began 2023 season in Triple-A Norfolk, where he had six multi-hit games in his first 12 contests, including six doubles. // Signed by the Drioles on 5/24, after playing for two separate sides in the independent Mexican League (Otnecas de Tabasco and Mariachis de Guadajara) through April and Mary Hit a combined 269 with a pair of home runs in 23 Mexican League contests. // Played for Leones del Escogido to 2022-23 Dominican Winter 12 Mexican Usague contests. // Played for Leones del Escogido to 2022-23 Dominican Winter 14 and 14 agames, in the sate of the design of the desin design of the design of the design of the design of

JOHN	рнл	DES						0"   200 L		
<u> </u>								3RD RD 20		
		Last Five C						lits (With		
Date	H-A	B RBI	HR	Κ	BB		Split	AVG	HR	K/BB
6-4 v HBG			0	0	1	0	Home	.289	1	2.6
6-6 @ ER	I 1-5		0	2	0	0	Away	.194	3	2.7
6-7 @ ER	I 3-5	5 2	0	2	0	0	VLHP	.300	2	2.6
6-8 @ ER	I 1-6		1	3	0	0	VRHP	.223	2	2.7
6-9 @ ER	l 0-4	0	0	3	1	0	RISP	.283	0	1
			(	Career						
Yr	G	AVG	HR	RBI	OP	S 2B	R	K	BB	SB
2021	29		2	23	.70		23	19	12	6
2022	83	.237	5	44	.73	7 18	55	72	47	16
2023	40		4	26	.73		23	52	19	2
Career	152	2 .242	11	93	.73	0 32	101	143	78	24
			Highs					Ad	v. Sta	ts
	н	RBI	THR		ĸ	BB	SB	Pull%	4	9.5%
Season	3(2x)	3(1x)	1(4x)	4(	1x)	2(2x)	1(2x)	Oppo%		0.5%
Season	6-7	4-14	6-8	4-	21	5-26	5-19	SwStr%	61	2.6%
Career	4(1x)	5(1x)	1(11x)	4(	1x)	3(1x)	2(5x)	GB/FB		1.2
Galeel	7-31-22	8-19-21	6-8-23	4-2	1-23	5-13-22	7-31-22	Pit/PA		4
Streaks		Hitt	ing				On	-Base		
Active	-1	6/9-		0-4		+26	4/27-		25-9	
Longest	+6	5/18-5/24		-23		+26	4/27-		25-9	
Longest	-4	4/19-4/23	0	)-15		-3	4/20-		0-12	
				Quick	K Hit:					

Quick Hit: Hit the Injured List over the first half of May after falling a ball off of his thigh. // Ranked as the No. 21 overall prospect in the Orioles' system entering the 2023 season, per MLB Pipeline. // Went 17-for-90 (189) with 9 RBI tor the Baysox in 25 games to close last season. First Double-A hit was an RBI triple. // Promoted from High-A Aberdeen haed of August after slashing. 259/389/428 in 58 games, hitting five homer uns, 35 RBI, and going 16-for-16 in stolen base attempts. // Roommates with Colton Cowser at High-A Aberdeen, nevealed to Orioles reporters that Cowser was taking up the entire kitchen table while constructing a Lego Millenium Flacton from Star Wars. // Spent two seasons at the University of Kentucky, and slashed. 294/4177.548 in 69 games with 12 home runs and 55 RBI. // Was eligible for the draft after just two collegiate seasons when MLB moved the 2021 Draft from June to July, allowing his birthday to come before the 8/27 cutoff point. // National Co-Freshman of the Yeagain.



Began season in Single-A Delmarva. // Last season, was promoted to Delmarva on 6/21/22 but was placed on injured list after just nine Single-A games on 7/16 with a groin strain. Activated on 8/9 but spent remainder of season with FCL Croices. // Spent all of 2021 with Single-A Delmarva but was limited to 20 games after being placed on the 7-day injured list on 6/5 and transferred to the 60-day injured list on 7/28 after being placed on the 7-day injured list on 6/5 and transferred to the 60-day injured list on 7/28 after aving sports hernia surgery - ending his season. // Drafted by the Orioles out of 00e Miss, where he was two-year collegiate teammates with Baysox pitcher Houston Roth. 2020 Second Team AlI-American after ranking top-10 nationally with 24 walks (2nd) and a. 575 on-base percentage (9th). 2018 SEC AlI-Freshman Team selection. // Played on 2019 Hyannis Harbor Hawks in the Cape Cod Collegiate Summer League with fellow Orioles prospect Jordan Westburg. // Grandfather, Curt Blefary, had 8-year NLB career that included a 1965 AL Rookie of the Year award and 1966 World Series championship with the Baltimore Orioles.



First game caught in Orioles organization (and first game caught since 2021) was Bowie's 12th no-hitter. // Had not played in MiLB since a stint with the Cubs organization, when he was signed in June of 2021 as a minor league free agent and finished out the season at Double-A Tennessee. Committed three errors and allowed five passed balls in 30 games, while catching 11 of 42 attempted steals against him. // Prior to signing with Chicago, spent three seasons with the Diamondbacks organization from 2017-2019. // Split time between Advanced-A Visalia and Full-A Kane County in 2019, hitting. 172 with four home runs and 20 RBI in 61 Advanced-A contests. // Spent all of 2018 with Full-A Kane County and 2017 with Short-A Hillsborr. // Originally drafted by Arzona in th 8th round of the 2017 draft out of Oregon. // Started the majority of his three seasons for the Ducks with a .248 career average with 25 doubles, seven home runs, and a .346 on-base percentage. // Was drafted in the 34th round of the 2014 draft by the San Francisco Giants, but elected to attend Oregon.

### ZACH WATSON

R/R | 6'0" | 160 LBS | 6/25/1997 DRAFT - 3RD RD 2019 (LSU)

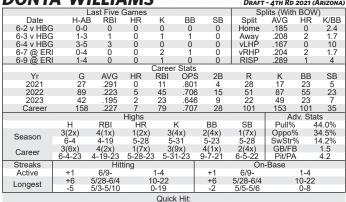
		Last Five C		Splits (With BOW)								
Date	H-A	B RBI	HR	K	BB		Split	AVG	HR	K/BB		
5-18 v ALT			0	1	1	0	Home	.183	3	3.8		
5-19 v ALT			0	1	0	0	Away	.283	1	6		
6-6 @ ERI	l 0-2		0	2	1	0	VLHP	.161	1	10		
6-8 @ ERI	l 1-5		0	1	0	0	VRHP	.256	3	3.5		
6-9 @ ER	2-3	4	2	0	1	1	RISP	.214	0	5		
Career Stats												
Yr	G	AVG	HR	RBI	OPS		R	K	BB	SB		
2019	36		5	17	.726		26	30	10	5		
2021	105		21	66	.762		63	122	22	24		
2022	95		8	32	.57		40	123	20	5		
2023	32		6	20	.77		17	31	8	5		
Career	268		40	135	.69	5 46	146	306	60	39		
			Highs			Adv. Stats						
	н	RBI	ЪНR		K	BB	SB	Pull%		60.7%		
Season	2(8x)	4(1x)	2(1x)	3(	1x)	1(8x)	1(5x)	Oppo%		20.2%		
Couson	6-9	6-9	6-9		-17	6-9	6-9	SwStr <sup>9</sup>		15.8%		
Career	3(9x)	6(1x)	2(3x)		17x)	2(2x)	3(1x)	GB/FE		0.9		
-	9-15-22	8-31-22	6-9-23	5-1	7-23	5-21-22	7-7-21	Pit/PA	۱ <u> </u>	3.5		
Streaks		Hitti						-Base				
Active	+2	6/8-		3-8		+3	6/6-	3-10				
Longest	+6	4/18-4/26		3, HR		+7	4/18-4/26					
201.9001	-4	5/13-5-17		)-11		-1		5/17 0-4				

Quick Hit: 34% K Rate in 2022, 25% so far in 2023

Quick Hit: 34% K Rate in 2022, 25% so far in 2023 Second-most strikeouts on the Baysox and the eighth-most across the Orioles' system in 2022. // Hit a season-high. 290 in the month of September to close the season and hit. 269 with a .333 OBP against left-handed pitching, versus a .186 average and .235 OBP vs right-handers. // Had a brief IL stirt In late Maylearly June and a brief developmental list stirt from 8/17-8/30. Went on an 0-for-21 skid from 5/3 to 5/13, broke out of it on 5/13 when he began a stretch of five at bats where he hit for the cycle. Went 3-for-5 on 5/13 with the first three legs, including an RBI tripie in the tenh timing of a Bowle loss, and hit a solo home run of his first abt of the following game on 5/15. // Listed as the best defensive outfielder in the Orioles' organization and Paritot. Domer runs in 2021 ranked fourth in the Orioles system, behind only Kyle Stowers, Aldey Rutschman, and Paritot. Dorinan. Despite the high home run number, his .766 OPS was only good for 38th in the organization. //When one first since Di Sewart 10217. // First selected to Bohorn in e 40th roum of the 2016 sent but elocted not to sign. // Played 40 games in Bowle, 56 in Aberdeen. In 2019, played 16 games in Delmarat, 20 in Aberdeen. // Two-time ABCA Gold Glove Team and ESC All-Defensive Team (2018, 2019) at LSU. Also was named to 2017 College World Series All-Tournament Team, as he went 9-for-26 (.346) with LSU losing in the Finals to Florida. // Played infield before arriving at LSU and was heralded as the fastest player in the state of Louisiana in high school.

DONTA' WILLIAMS

L/L | 5'10" | 185 LBS | 6/30/1999 DRAFT - 4TH RD 2021 (ARIZONA)



Fifth-most steals across the Orioles' system in 2022. // Promoted to Bowie on September 16 from High-A Aberdeen. Homered to right-center field on the very first pitch he saw in Double-A and drev a season-high three walks in the same game. Also doubled the final game of the regular season. Spent his first 86 games with High-A Aberdeen, slashing. 222/349/342 with four home runs and 42 RBI. Also stole 23 bases in 28 attempts. // Appeared in 21 games with Single-A Deimarva in his draft year, slashing. 286/343/364 // Three-year starter at the University of Arizona, named an ABCA First Team All-American in his final season after hitting. 342 in 62 games with eight home runs and 49 RBI, while also drawing 50 walks and striking out only 40 times. Two-time Pac-12 All-Defensive Team (2019, 2021).

## CELLANEOUS STATISTICS

#### SPLIT RECORDS

#### SINGLE-GAME HIGHS - TEAM

6/2 HBG W/2 3-2

		Ovr	Home	Away				Bowi	e						Oppo	nent					Теа	ms Co	ombin	ned		
	<3R Scored	2-16	2-7	0-9			at	PGS		Away			at	PGS			Awa	iy		at	PGS			Aw	ay	
	3-9R Scored	17-13	7-10	10-3		Runs	12 (1x	5-04 vERI)	11 (1	x 5-11 vł	HBG)	) 1	4 (1x 6	-04 vH	BG)	8 (3	x 6-08	3 vERI)	2	4 (2x 6	-04 vHE	3G)	18	(1x 6-	08 vE	RI)
	>9R Scored	3-2	1-2	2-0		Hits	17 (1x 6	6-04 vHBG)	15 (1	x 5-11 vł	HBG)	)   1	6 (1x 5	5-18 vA	LT)	11 (3	x 6-0	9 vERI	) 3	0 (1x 6	-04 vHE	3G)	24	(2x 6-	08 vE	RI)
	<10 Hits	14-26	7-14	7-12		Fewest Hits	4 (2x 4-29 vRIC)		2 (1)	c 5-14 vH	IBG)		0 (1x 5	-19 vA	LT)	4 (3x 5-26 vAKR)		)	6 (1x 4	-29 vRI	C)	8 (	1x 4-1	8 vA	LT)	
	≥10 Hits	8-5	3-5	5-0		Doubles	5 (2x 6	5 (2x 6-04 vHBG)		5 (1x 6-07 vERI)			5 (2x 5-17 vALT)		4 (1x 6-08 vERI)			9	9 (1x 6-04 vHBG)			8 (1x 6-07 v		)7 vE	RI)	
OFFENSE	W/o a HR	4-16	3-9	1-7		Triples	1	5-16 vALT)	4 (1)	< 5-11 vH	IBG)	1	l (5x 5-	31 vHI	3G)			l vALT)			-31 vHB		4 (1x 5-11 vł		1 vHE	3G)
S		18-15		11-5		Home Runs		-02 vHBG)	· ·	x 6-08 vE			5 (1x 6-		'	· ·		7 vERI)			-04 vHB		,	2x 6-0		/
E	<10 Strikeouts		6-11	3-8		GIDP		5-05 vERI)		x 6-06 vE			3 (1x 5		/	3 (1×	5-13	vHBG		- ( -	-07 vEF	/		1x 5-1		
ō	≥10 Strikeouts			9-4		K, Batters		,	· ·	x 5-24 v/		· .	5 (1x 6		- /	· ·		4 vAKR	/	. ( .	6-01 vHE	- /	,	1x 5-2		/
BOWIE	<5 Walks	13-25		5-11	F	ewest K, Batters	3 (1x 5	5-20 vALT)	3 (2)	k 5-25 vA	(KR)		3 (1x 5	-16 vA	LT)	5 (1:	x 4-20	) vALT)	1	10 (1x ł	5-04 vEl	RI)	9 (	1x 4-2	3 vA	LT)
N S	≥5 Walks	9-6	2-5	7-1		BB, Batters		-02 vHBG)		lx 4-19 v			9 (1x 5		/			vHBG	/	· ·	-04 vHE	/		(1x 4-		
BC	W/o a SB	9-23		5-8	Fe	ewest BB, Batters		-31 vHBG)	,	c 5-13 vH			1 (3x 5		/	,		I vALT)		,	-11 vAK	'	,	1x 4-2		/
	With a SB	13-8	6-4	7-4		HBP		6-04 vHBG)	3 (1)	k 4-06 v⊦	IFD)		3 (1x 6-			· ·		7 vERI)		· ·	-03 vHB	'		2x 4-0		
		11-10		7-5		Stolen Bases		I-25 vRIC)		x 6-08 vE			4 (1x 6-			,		vHBG			-04 vHB			1x 4-2		
		11-21		5-7		Caught Stealing		-01 vHBG)	· ·	x 6-09 vE			1 (2x 5		'	· ·		vHFD)	· .	· ·	-01 vHB	/		1x 5-0		
	<3R Scored	13-1	7-0	6-1		Errors	5 (1x 4	I-27 vRIC)	3 (1:	x 4-20 v/	ALT)		3 (2x 5	-02 vE	RI)	2 (4	x 6-08	3 vERI)		5 (2x 4	-29 vRI	C)	4 (*	1x 5-2	4 vAł	KR)
	3-9R Scored	9-24		6-11	1																					
	>9R Scored	0-6	0-6	0-0		EST HIT STREAKS																				
OFFENSE	<10 Hits			DATES	STATS		RUNS BY	r Ini	NING																	
E	≥10 Hits	3-13		3-3	12	12 Heston Kjerstad 5/1		11-5/25 19-49/2 HR/7 RB						Out de Outd		4th 5th 6th			741. 041.		Oth		4.041			
	W/o a HR		5-2	5-4	11	Cesar Prieto		20-45/1 HR/7 RE		Inning 1st Opp 24			2nd 3rd				5th 39	6t		7th 8th		9th 1 12				otal
		12-25		7-8	10			20-40/2 HR/5 RE		Opp Bowie	34		25 27	29 17		30 32	39 24	48 47		31 24	23 24	1:		4 3		261
Ξ	<10 Strikeouts			5-8	7			9-19/1 HR/5 RB		Diff	10		2	-12		2	-15	-7		-7	1	0		-1		-26
Ä	≥10 Strikeouts			7-4	6	Zach Watson 4	/18-4/25	9-23/1 HR/7 RB								-								· ·		20
õ		18-15		9-4																						
OPPONENT	≥5 Walks	4-16		3-8						TATIST																
0	W/o a SB	12-11		8-2		EST SCORELESS STR				TATIST	ICS E															
	With a SB W/a an E	10-20 8-21		4-10 4-10	IP	PLAYER	DATES	STATS				AVG	OPS		IR K		SB		Sv/O	ERA	WHIP	К	BB		SB	BAA
		14-10		8-2	14.0	Garrett Stallings	5/18-6/4	6H, 2BB, 18k	$\langle \rangle$		53	.250			50 46			22-31		4.36	1.37		231	68	54	.231
0		18-14		0-2 10-6	13.0	0		4H. 7BB. 17k			19 26	.213			14 16		19	6-13	4/7	3.43	1.25		73		18	.216
E	Outhit by Opp			2-6				, ,		MAY JUN	26	.255	.751 .889		25 22 8 7:		9 4	11-15 4-3	6/7 1/1	4.28 6.92	1.40 1.48	248 76	122 28	29 17	25 11	.229
Sec. 1	3R Games	1-3	1-2	0-1	12.0	Tyler Burch	4/20-6/9 8H, 8BB, 11K		ĸ		23	.247			31 21		7	15-8	8/10	3.21	1.13	226	60	26	17	.220
ME	2R Games	4-7	0-7	4-0	11.0	Connor Gillispie	5/13-6/2	6H, 4BB, 12I		AUG/22		.265			32 26		12	17-10	9/14	4.16	1.27		105	32	22	.226
COMBINED	1R Games	4-7 8-9	6-2	4-0 2-7	9.0	Justin Armbruester	5/10-5/16	4H, 1BB, 6K	: 1	SEP/22	16	.218	.692	76	18 17	1 72	5	6-10	3/6	4.48	1.27	155	45	21	12	.242
0	I to dames	0-9	0-2	2-1			2	, 100, 01	_																	

COMEBACK WINS IN LAST	Two Innings	SHUTOUTS				Single-Game Highs - Individuals							
DATE OPP DOWN FINAL		DATE OPP W/L FINAL	PITCHERS (	NP BOLD)			Stat	Player	Date	Орр			
6/2 HBG 2-1/M8 3-2	Kierstad GT HR in 8th	4/6 HFD W/1 8-0	Armbruester	McDermott	t	Hits	4 (2x)	Cesar Prieto	6/8	ERI			
	,	4/29 RIC W/2 1-0	Povich, Giv	ens Elliott		2B	2 (9x)	John Rhodes	6/7	ERI			
6/8 ERI 8-4/T8 10-8	Rhodes GT HR in 9th, 2R in 10th			,		3B	1 (10x)	Joseph Rosa	6/9	ERI			
		5/14 HBG L/1 8-0	Rutledge	, Pena		HR	2 (2x)	Zach Watson	6/9	ERI			
		5/19 ALT W/3 4-0	McDermott, Ho	offman, Luca	as	BB	4 (1x)	Anthony Servideo	5/18	ALT			
		5/24 AKR W/4 9-0	Stallings,		K	4 (4x)	Anthony Servideo	5/24	AKR				
		0/21 / 4/4 ( 1/) 1 0 0	otannigo,	an Loon		SB	1 (34x)	Zach Watson	6/9	ERI			
						R	3 (6x)	Joseph Rosa	6/8	ERI			
						RBI	5 (1x)	Cesar Prieto	5/18	ALT			
BLOWN GAMES IN LAST TH	o Innings	WALK-OFF PLAYS				TB	9 (2x)	Joseph Rosa	6/8	ERI			
DATE OPP LED FINAL	HOW	DATE OPP W/L FINAL	Batter/Run	Pitcher	Play		Stat	Player	Date	Орр			
1/8 HED 5 3/M8 6 5/10	2 UER in 8th. Walk-Off Loss in 10	4/8 HFD L/1 6-5/10	Palma/Goodman	Elliott	1B	IP	6.0 (2x)	Justin Armbruester	5/16	ALT			
4/0 111 D 5-5/100 0-5/10					. –	BB	6 (1x)	Chayce McDermott	5/25	AKR			
		4/23 ALT L/2 5-4	Sanchez/Macias	Strowd	SF8	K	10 (3x)	Carlos Tavera	6/1	HBG			
		5/13 HBG L/3 3-2	Antuna/Cluff	Charles	E5	HR	3 (2x)	Houston Roth	6/7	ERI			
		5/16 ALT W/1 4-3	Rhodes/Prieto	Minaya	WP	Pitches	94 (1x)	Chayce McDermott	6/6	ERI			
		0/10 /\LI W/I 4-0	TTTOGGS/TTTELU	wiinaya	***	Strikes	59 (1x)	Carlos Tavera	6/1	HBG			

Romero/Cook

Sinclair

1B

Strikes	59	(1x)	Carlos Tavera								
		Stat	qqQ	Date							
Largest C	rowd	9469	ERI	5/6							
Longest G	ame	3:14	HBG	6/2							

#### THE LAST TIME IT HAPPENED

Baysox Complete Game (9 innings)	Michael Baumann vs. RIC, 8/14/19	Opponent's Three Home Run Game	Dylan Cozens (REA), 8/3/16
Opponent's Complete Game (9 innings)	Sean Brady (ALT), 8/23/19	Baysox Back-to-Back Home Runs	Joseph Rosa (Solo) and Coby Mayo @ ERI, 6/8/23
Baysox CG Shutout	Michael Baumann vs. RIC, 8/14/19	Opponent's Back-to-Back Home Runs	Elehuris Montero and Coco Montes vs. HFD, 7/25/21
Opponent's CG Shutout	Chance Kirby (ERI), 5/27/22 (5 Innings)	Baysox Back-to-Back-to-Back Home Runs	Hudson Haskin (GS), Shayne Fontana, and Dylan Harris vs. AKR, 4/19/22
Both teams score 10+, Game	6/4/23 vs HBG (L, 14-10)	Baysox Walk-Off Home Run	Colton Cowser vs. Altoona, 8/28/22
Baysox No-Hitter	Michael Baumann vs. Harrisburg, 7/16/19	Opponent's Walk-Off Home Run	Logan O'Hoppe @ REA, 5/15/22
Opponent's No-Hitter	Jimmy Journell (New Haven), 9/2/01 - G1	Baysox Leadoff Home Run	Joseph Rosa @ ERI, 6/8/23
Baysox No-Hitter, Combined	Chayce McDermott, Nolan Hoffman, Easton Lucas vs. ALT 5/19/23	Opponent's Leadoff Home Run	Liover Peguero (ALT), 5/20/23
Opponent's No-Hitter, Combined	L. Severino, S. Semple, R. Marinaccio @ SOM, 8/8/21	Baysox Pinch Hit Home Run	Malquin Canelo @ RIC, 7/30/21
Baysox CG One-Hitter	Brandon Erbe vs. HBG, 9/5/09 - G1	Opponent's Pinch Hit Home Run	Kevin Mahar (REA), 6/24/10
Opponent's CG One-Hitter	Mitch Keller (ALT), 9/7/17	Baysox Five-Hit Game	Cedric Mullins @ HBG, 9/7/19 (WDCS Game 4)
Baysox CG Two-Hitter	Terry Doyle @ AKR, 7/3/15	Opponent's Five-Hit Game	Joey Terdoslavich (BNG), 7/25/18
Opponent's CG Two-Hitter	Chance Kirby (ERI), 5/27/22 (5 Innings)	Baysox Triple Play	vs. HBG, 6/29/00 (7th)
Baysox Hit for the Cycle	Cedric Mullins @ HBG, 9/7/19 (WDCS Game 4)	Opponent's Triple Play	AKR, 7/3/09 (4th)
Opponent's Hit for the Cycle	Josh Satin (BNG), 6/24/11	Six-Game Sweep, Home	vs. REA, 5/11 - 5/16/21
Baysox Two Home Run Game	Zach Watson @ ERI, 6/9/23	Six-Game Sweep, Road	@ HBG 8/2 - 8/7/22
Opponent's Two Home Run Game	Julio Rodriguez (ERI), 5/3/23	Opponent Six-Game Sweep, Home	None
Baysox Three Home Run Game	Hudson Haskin vs. RIC 4/10/22	Opponent Six-Game Sweep, Road	None

HBG

6/1

## **TEAM INFORMATION**

Award Winners				EJECTION	IS		
PLAYER	AWARD	DATE	STATS	DATE	PERSONNEL	UMPIRE	REASON
Cade Povich	EL Pitcher OTW	4/24	5.0 IP / 1 H / 0 R / 2 BB / 10 K	4/21	Zach Watson	Willie Traynor	Arguing Called Strike Three
Heston Kjerstad	BAL MiLB Player OTM	April	.284/.392/.612	4/21	Kyle Moore	Willie Traynor	Arguing Watson Ejection
Cade Povich	EL Pitcher OTW	5/8	5.0 IP / 3 H / 0 R / 1 BB / 10 K	4/23	Kyle Moore	Willie Traynor	Arguing Out Call at First Base
Carlos Tavera	EL Pitcher OTW	5/22	5.0 IP / 0 H / 0 R / 2 BB / 5 K	5/7	Coby Mayo	Justin Juska	Arguing Balls and Strikes

#### **COACHING STAFF**

#### Manager - Kyle Moore

2023 will be Kyle Moore's second season as the manager of the Baysox, and his 14th within the Orioles' organization. After leading Bowie to a division-best 14-28 through the back half of last season, Moore continues to display consistency at the heim of recent successful teams throughout the Orioles sys-tem. Moore led Class-A Delmarva to a minor league-best 90 wins as manager in 2019. The Shorebirds were named MiLB.com's Team of the Year and Moore won South Atlanic Manager of the Year honors. Moore's career managerial record sits at 254-216 (.540) entering the 2023 season. Prior to his managerial career, Moore also spent three seasons as a player/coach in the Orioles managerial career, Moore also spent three seasons as a player/coach in the Orioles system (2013 Frederick Keys, 2014 Bowie Baysox, 2015 Delmarva Shorebirds). He then took a position as the Shorebirds hitting coach in 2016, before joining the Keys in the same role in 2017. Moore played collegiately at Alabama, before signing with Baltimore as an undrafted free agent in 2010. He currently resides in Sarasota alongside his wife Whitney, and his two daughters, Madilyn and Cameron. Hitting Coach - Sherman Johnson

Sherman Johnson makes his coaching debut, as he joins the Baysox staff as the hitting coach in 2023. Johnson had a brief stint in the major leagues with the Los Angeles Angels back in 2018 and spent parts of nine minor league seasons across the Angels, Reds and Minnesota Twins organizations. Johnson's Japaing career most recently landed him in independent ball this past season with the Kane County Cougars. Johnson also played two seasons collegiately at Florida State.

Pitching Coach - Forrest Herrmann

Priching Coach - Forrest Herrmann Forrest Hermann joins the Bowie Baysox coaching staff in his second season with the Orioles organization. He served as the pitch-ing coach of the Aberdeen IronBirds during the 2022 season, helping Aberdeen clinch a first-half division title and make it all the way to game three of the South Atlantic League Championship Series. Hermann guided one of the best staffs in the SAL last season, which led the league in strikeouts. Prior to joining the Orioles organization, Hermann spent two seasons as a pltching coach within the Cincinnati Reds organization. Hermann also served as a pltching strategist in 2019 for the Seattle Mariners organization at their facility in Peoria. Hermann also worked with current Orioles left-hander John Means at P3 Premier Pltching Performance center in Missouri. He pltched for three seasons at the University of Evansville prior to his coaching career.

Fundamentals Coach - Tim DeJohn

Tim DeJohn returns to the Baysox in 2023 for a second season as Fundamentals coach. However, DeJohn also received a promotion this season and will also serve as the Minor League Infield Coordinator at all levels. DeJohn has been a part of the Orioles' staff since November 2019. Prior to joining the organization, DeJohn had an extensive background in the college ranks. He served as an assistant coach at the University of Memphis between 2017 and 2019 and was an assistant at the University of Hartford the two seasons prior. DeJohn played at Western Connecticut State from 2003-2008.

Development Coach - Ryan Goll

Ryan Goll, much like pitching coach Forrest Hermann, is making a jump from High-A in 2023. Goll serves as the Baysox develo-other filling the same role for Aberdean last season. Goll has also been promoted to Offseason Camp Coordinator entering 2023. Goll first served as a Player Development Intern for the Orioles organization in 2020, before joining the minor league staff full-time n 2021. Goll attended the University of Minnesota, where he began as a bullpen catcher and Head Student Manager from 2015-2018, before moving on to be a Student Undergraduate Assistant Coach in September of 2018.

## **GAME-BY-GAME**

Date	Time	Орр	Final	WP	LP	SV	Rec	TOG	Att St	k .50	0 Plc	GB	Note	Date	Time	Орр	Final	WP	LP	SV	Rec TOG Att Stk .500 Plc GB Note
4/6	7:10	@HFD	W/8-0	Armbruester	Williams	McDermott	1-0		5625 +					6/28		SOM					
4/7	7:10	@HFD	W/5-3	Lucas	Quezada	Hoffman	2-0	2:50	4413 +	2 +2	2 1	+1.0		6/29	6:35	SOM					
4/8	1:10	@HFD	L/6-5	Kitchen	Elliott		2-1		5706 -				10^	6/30	7:05	SOM					
4/11	6:35	AKR	L/7-4	Daniels	Velez	Smith	2-2		3504 -2					7/1	6:35	SOM					
4/12 4/13	6:35 6:35	AKR AKR	W/2-1 L/3-2	McDermott Williams	Leftwich Armbruester	Hoffman Sharpe	3-2 3-3		1144 + 1322 -					7/2	6:35	SOM					
	7:05	AKR	L/7-5	Hanner	Bradish	Smith	3-4		3885 -2					7/3	6:05	SOM					
4/15	6:35	AKR	W/6-2	Povich	Stanley		4-4		4271 +					7/4	6:35 6:35	@RIC @RIC					
4/16	1:05	AKR	L/4-2	Hanner	Hoffman	Smith	4-5	2:27	3198 -	I -1	5	1.0	10	7/6	6:35	@RIC					
	6:00	@ALT	L/6-1	Nicolas	McDermott		4-6		2474 -2					7/7		@RIC					
	11:00a	0	W/9-3	Gillispie	Meis	Tasihia	5-6		2637 +					7/8	6:05	@RIC					
4/20 4/21	6:00	@ALT @ALT	L/2-1 L/8-1	MacGregor Junker	Loeprich Povich	Toribio	5-7 5-8		3183 - 4091 -2					7/9	1:35	@RIC					
4/22		@ALT	201	Garmon	1 0 1011		00	2.20		_ 0	0		PPD	7/14	7:05	AKR					
4/23	1:00	@ALT	L/5-4	Thomas	Strowd		5-9	2:21	3432 -:	3 -4	6	3.5	^	7/15		AKR					
4/25	11:05a	RIC	L/4-2	Sanchez	Burch	Burgos	5-10	2:20	3573 -4	4 -5	6	4.5		7/16		AKR					
	6:35	RIC	L/9-3	Frisbee	Gillispie				1309 -					7/18 7/19		HBG HBG					
4/27	6:35	RIC	L/7-2	Rodriguez	Tate		5-12	2:28	1574 -6	5 -7	6			7/20		HBG					
4/28 4/29	7:05 5:35	RIC RIC	W/1-0	Povich	Teng	Elliott	6-12	1.33	0 +	1 -6	6		7	7/21		HBG					
4/29	5:40	RIC	L/6-4	Sanchez	Stallings	Miller			9172 -				7	7/22	6:35	HBG					
4/30	1:05	RIC			-								PPD	7/23	1:05	HBG					
5/2	11:05a	ERI	L/6-2	Hurter	McDermott		6-14	2:21	5840 -2	2 -8	6	7.5		7/25	12:05	@SOM					
5/3	6:35	ERI	L/12-7	Lescher	Tavera				1177 -:			7.5		7/26		@SOM					
5/4	6:35		W/12-4	Gillispie	Higginbotham				1306 +			6.5		7/27		@SOM					
5/5 5/6	7:05 6:35	ERI ERI	L/7-4 L/10-4	Gipson-Long Flores	Povich Stallings	De Jesus			5089 - 9469 -2					7/28		@SOM					
5/7	1:05	ERI	W/7-6	McDermott	Hurter	Charles			2884 +					7/29 7/30		@SOM @SOM					
5/9	6:30	@HBG	L/5-1	Rutledge	Roth	Willingham			1875 -					8/1	6:35	POR					
5/10	6:05	@HBG	L/3-2	Parker	Givens	Ribalta	8-19	2:39	3858 -2	2 -11	16	7.5			12:05	POR					
5/11	11:00a	@HBG	W/11-2	Povich	Troop	Gillispie	9-19	2:40	6291 +	1 -10	6	6.5		8/3	6:35	POR					
	7:00	@HBG		Schaller	Van Loon	Willingham			6846 -					8/4	7:05	POR					
5/13 5/14	6:00 1:00	@HBG @HBG	L/3-2 L/8-0	Cate Rutledge	Charles Tavera	Pena			4965 -2 3256 -3				10^	8/5	6:35	POR					
5/16	6:35	ALT	W/4-3	Charles	Minaya	rena			1390 +				1	8/6	1:05	POR					
5/17	6:35	ALT	L/11-2	Sullivan	Povich		10-23	2:31	1254 -	I -13	36	8.0		8/8		@RIC					
5/18	6:35	ALT	L/13-11	Shortridge	Van Loon	Garcia	10-24	3:01	1802 -2	2 -14	46	8.0		8/9 8/10	6:35	@RIC @RIC					
	7:05	ALT	W/4-0	McDermott	Nicolas				7883 +					8/11		@RIC					
5/20	6:35	ALT	L/6-4	Meis	Roth	Charles			8094 -					8/12		@RIC					
	1:05	ALT @AKR	W/5-2 W/7-2	Armbruester Povich	Jones Leftwich	Charles Gillispie			3137 + 7997 +					8/13	1:35	@RIC					
5/24	6:35	@AKR		Stallings	Nikhazy	Van Loon			2065 +					8/15	6:35	ALT					
5/25	6:35		L/4-1	Stanley	McDermott	Labaut	14-26	2:05	2202 -	I -12	2 6	7.5		8/16	6:35	ALT					
5/26	7:05	@AKR	W/3-2	Tavera	Arias	Roth	15-26	2:34	4137 +	1 -11	16	7.0		8/17		ALT					
5/27		@AKR			Burns				5433 +					8/18		ALT					
5/28	6:35	@AKR	L/5-4	Leftwich	Povich	Smith			4588 -					8/19 8/20		ALT ALT					
5/30 5/31	6:35 6:35	HBG HBG	W/3-2 L/3-1	Stallings Hernandez	Cuevas McDermott	Peguero			1462 + 1657 -					8/22		@ERI					
6/1	6:35	HBG	L/6-5	Rutledge	Tavera	Peguero			2446 -2					8/23		@ERI					
6/2	7:05	HBG	W/3-2	Strowd	Sinclair		18-29	3:14	3184 +	1 -11	16	8.0	10!	8/24	6:05	@ERI					
6/3	6:35	HBG	L/13-4	Troop	Povich	Javier			7143 -					8/25	6:35	@ERI					
6/4	1:05		L/14-10	Alston	Van Loon				4288 -2					8/26		@ERI					
6/6	6:05 6:05	@ERI @ERI	W/9-4 W/8-7	McDermott Roth	Hurter	Gomez			1532 + 2114 +					8/27		@ERI					
6/7 6/8	6:05	@ERI		Roth Charles	Montero Chentouf	Gomez			3157 +					8/29		@AKR					
6/9	6:35	@ERI	W/7-5	Strowd	Gipson-Long	Gomez			2450 +					8/30 8/31		@AKR @AKR					
6/10	6:05	@ERI														@AKR @AKR					
	1:35	@ERI													7:05	@AKR					
6/13	6:35	RIC													6:05	@AKR					
6/14 6/14	5:35 5:40	RIC RIC												9/5	6:35	NH					
6/14		RIC												9/6	6:35	NH					
	7:05	RIC													6:35	NH					
6/17	6:35	RIC													7:05	NH					
6/18	1:05	RIC													6:35	NH					
	6:00	@ALT												9/10 9/12		NH @HBG					
6/21		@ALT												9/12		@HBG					
6/21 6/22		@ALT @ALT												9/14		@HBG					
6/23		@ALT												9/15		@HBG					
6/24		@ALT												9/16	1:00	@HBG					
6/25	6:00	@ALT												9/17	1:00	@HBG					
# - In	ninas	Played (	Other T	han Q   PPF	D - Postpone		ancele	h h	- Gam	- Co	mnla	eted F	arly	1.1-1	Nalk-(	Off Win	^ _ \//alk	Offloss			

# - Innings Played Other Than 9 | PPD - Postponed | CLD - Canceled | \* - Game Completed Early | ! - Walk-Off Win | ^ - Walk-Off Loss