

# 2024 MEDIA GUIDE

Ś

Share

ters 16

(P)

8

B





# 2024 BILOXI SHUCKERS MEDIA GUIDE

Front Office		Shuckers History	D 40
Front Office Directory		All-Time Roster	
Front Office Staff Bios	Pg. 5-12	All-Time Coaching Staff	
		Single-Season Records	0
2024 Shuckers	D 11.15	Career Records	
Manager Joe Ayrault		Single-Game Franchise Records	
Coaching Staff		Last Time it Happened	
2024 Shuckers Players	Pg. 21-86	Year-by-Year Results & Attendance	
		Shuckers & Shuckers Ballpark Top-10 Crown	
Media Information	De: 00	Year-by-Year Leaders Year-by-Year Player Stats	
Credential Information	0		
Media Regulations Bilesi Churcherry Barlia Naturaly		All-Time Opening Day Lineups	
Biloxi Shuckers Radio Network		All-Time Home Opener Lineups	
Media Outlet Information	0	Month-by-Month Breakdown	
Social Media Information		All-Time Miscellaneous Stats & Records	
Biloxi Shuckers Pregame Schedule		Southern League All-Star Game Selections.	
Shuckers Ballpark Ground Rules	0	Year-by-Year Award Winners	0
Baseball Terms of Interest		Shuckers Robin Yount Award Honorees	
2024 Pace of Game Regulations	Pg. 97	Shuckers Postseason History & Records	
		Creating the Shuckers Brand	
Milwaukee Brewers		Shuckers Brand Guide	
Milwaukee Brewers Staff Directory		Shuckers Ballpark	
Milwaukee Brewers Affiliate History		Shuckers Ballpark Firsts	
2023 Brewers Organization Leaders	0	Shuckers Firsts	
Brewers Minor League Stats & Coaches		The Road to Shuckers Ballpark	Pg. 18
Robin Yount Award Honorees			
2023 Minor League Individual Awards	0	Biloxi Pro Baseball History	<b>D</b> 4
Brewers 2023 Draft in Review		Biloxi/Gulfport Baseball History	
Brewers Top-30 Prospects		Players of Note	
Brewers All-Time Minor League Records	Pg. 113	1908 Gulfport-Biloxi Sandcrabs	
0000 in Deview		1953 Jackie Robinson Barnstorming Tour	
2023 in Review	D- 11C 117	Biloxi Dodgers (Southern Negro League)	
Year in Review		Biloxi/Gulfport Spring Training	F
2023 Day-by-Day			
2023 Southern League Standings			
2023 Miscellaneous Stats			
2023 Transactions	Pg. 127-128		
Southern League Opponents	D 400		
Birmingham Barons	0		
Chattanooga Lookouts			
Mississippi Braves			
Montgomery Biscuits			
Pensacola Blue Wahoos	0		
Rocket City Trash Pandas			
Tennessee Smokies	Pg. 136		
The 2024 Biloxi Shuckers Media and Information G	uide was designed,	written, and edited by the Shuckers media relations de	epartmen
Spanial thanks to the Milwaukan Prowers front of		ations department and the 2024 Brewers Media Guide	forvital

TABLE OF CONTENTS

Statistical information provided by Major League Baseball Advanced Media, Baseball-Reference, FanGraphs, The Baseball Cube and the Elias Sports Bureau. Photos provided by Sierra Gatz, Mike Krebs, Brian Pearse, AJ Williams, Stephen Mauthe, Benton Reed, Tim Isbell (Sun Herald), Erin Claybaugh, Getty Images, WLOX, Southern League, Southern League teams, ESPN Digital Media, Pensacola News Journal, the Pensacola Blue Wahoos, Blackfoot Media, the Evansville Otters, the Carolina Mudcats and the Wisconsin Timber Rattlers. Archival photos courtesy Gary Higginbotham, Paul Jermyn and Ray Bellande.

The 2024 Shuckers Media and Information Guide was published with all information current through March 25, 2024. For updates and additional information, please contact Javik Blake at jblake@biloxishuckers.com.



#### kers History

Snuckers History
All-Time RosterPg. 138-143
All-Time Coaching Staff Pg. 144
Single-Season Records Pg. 145-147
Career Records Pg. 148
Single-Game Franchise Records Pg. 149
Last Time it Happened Pg. 150
Year-by-Year Results & Attendance Pg. 151
Shuckers & Shuckers Ballpark Top-10 Crowds Pg. 151
Year-by-Year Leaders Pg. 152
Year-by-Year Player StatsPg. 153-160
All-Time Opening Day LineupsPg. 161
All-Time Home Opener Lineups Pg. 162
Month-by-Month Breakdown Pg. 163
All-Time Miscellaneous Stats & Records
Southern League All-Star Game Selections Pg. 167
Year-by-Year Award WinnersPg. 168-169
Shuckers Robin Yount Award HonoreesPg. 170-171
Shuckers Postseason History & Records Pg. 172-178
Creating the Shuckers Brand Pg. 179
Shuckers Brand GuidePg. 180-181
Shuckers BallparkPg. 182-183
Shuckers Ballpark FirstsPg. 184-185
Shuckers FirstsPg. 186-187
The Road to Shuckers BallparkPg. 188-189

#### i Pro Baseball History

Biloxi/Gulfport Baseball History	Pg. 191-192
Players of Note	Pg. 192
1908 Gulfport-Biloxi Sandcrabs	Pg. 193
1953 Jackie Robinson Barnstorming Tour	Pg. 194
Biloxi Dodgers (Southern Negro League)	Pg. 195
Biloxi/Gulfport Spring Training	Pg. 196

## FRONT

2024 Shuckers

MEDIA INFORMATION

**AILWAUKEE** Brewers

2023 N REVIEW

**DPPONENTS** 

SHUCKERS HISTORY

BILOXI PRO Baseball



# FRONT OFFICE DIRECTORY

Ownership President	
President General Manager	
General Manager Assistant General Manager	
Assistant General Manager	Irevor Math
Accounting/Administrative Director of Accounting and Human Resources	
Director of Accounting and Human Resources	Pam Hendricks
Sales	
Ticket Operations Manager	
Corporate Partnerships Manager	
Senior Account Executive	Mason Fitzpatr
Account Executive	Zach Carder
Account Executive	Macon McCar
Membership Services Executive	Elliott Walkingt
Community	
Community Relations Manager	David Blackw
Team Ambassador	Barry Lyc
Promotions and Special Events Manager	
Promotions and Special Events Manager Media Relations & Broadcasting	Kenny Floi
Promotions and Special Events Manager Media Relations & Broadcasting Media Relations Manager and Broadcaster	Kenny Floi
Promotions and Special Events Manager Media Relations & Broadcasting Media Relations Manager and Broadcaster Marketing, Social Media & Creative	Kenny Floi
Promotions and Special Events Manager Media Relations & Broadcasting Media Relations Manager and Broadcaster Marketing, Social Media & Creative Director of Marketing and Social Media	
Promotions and Special Events Manager Media Relations & Broadcasting Media Relations Manager and Broadcaster Marketing, Social Media & Creative Director of Marketing and Social Media Content Marketing Assistant	
Promotions and Special Events Manager Media Relations & Broadcasting Media Relations Manager and Broadcaster Marketing, Social Media & Creative Director of Marketing and Social Media Content Marketing Assistant Marketing Consultant	
Promotions and Special Events Manager Media Relations & Broadcasting Media Relations Manager and Broadcaster Marketing, Social Media & Creative Director of Marketing and Social Media Content Marketing Assistant	Kenny Flo
Promotions and Special Events Manager Media Relations & Broadcasting Media Relations Manager and Broadcaster Marketing, Social Media & Creative Director of Marketing and Social Media Content Marketing Assistant Marketing Consultant Production Manager Retail	Kenny Flo
Promotions and Special Events Manager Media Relations & Broadcasting Media Relations Manager and Broadcaster Marketing, Social Media & Creative Director of Marketing and Social Media Content Marketing Assistant Marketing Consultant Production Manager Retail	Kenny Flo
Promotions and Special Events Manager Media Relations & Broadcasting Media Relations Manager and Broadcaster Marketing, Social Media & Creative Director of Marketing and Social Media Content Marketing Assistant Marketing Consultant Production Manager Retail Retail Manager Stadium/Field Operations	
Promotions and Special Events Manager Media Relations & Broadcasting Media Relations Manager and Broadcaster Marketing, Social Media & Creative Director of Marketing and Social Media Content Marketing Assistant Marketing Consultant Production Manager Retail Retail Manager Stadium/Field Operations Stadium Operations Manager	Kenny Flo
Promotions and Special Events Manager	Kenny Flo
Promotions and Special Events Manager	Kenny Flo
Promotions and Special Events Manager Media Relations & Broadcasting Media Relations Manager and Broadcaster Marketing, Social Media & Creative Director of Marketing and Social Media Content Marketing Assistant Marketing Consultant Production Manager Retail Retail Manager Stadium Operations Manager Head Groundskeeper Assistant Groundskeeper Stadium Operations Trainee	
Promotions and Special Events Manager	Kenny Flo Javik Bla Makenzie Crampi Joshua Sum Dani Po Billy Ada Veronica Wrig Vandy Mitch Trey Bowr Jaxon Rair Wesley Tay Jeff Sas
Promotions and Special Events Manager	Kenny Flo Javik Bla Makenzie Cramp Joshua Sum Dani Po Billy Ada Veronica Writcl Trey Bown Jaxon Rai Wesley Tay Jeff Sas
Promotions and Special Events Manager	
Promotions and Special Events Manager	

# SHUCKERS TEAM STORE

ADDRESS 105 Caillavet Street, Biloxi, MS 39530

HOURS OF OPERATION M-F, 10:00 am - 5:00 pm during offseason... Open select Saturdays and all Shuckers' home games. PHONE 228-271-3471 | EMAIL vwright@biloxishuckers.com | WEB www.shuckers.milbstore.com



ADDRESS 105 Caillavet Street, Biloxi, MS 39530 (Northeast corner of Shuckers Ballpark) HOURS OF OPERATION M-F, 10:00 am - 5:00 pm during offseason... Open select Saturdays and all Shuckers' home games. PHONE 228-233-3465 | EMAIL tickets@biloxishuckers.com | WEB www.biloxishuckers.com/tickets



- 2024 SHUCKERS
- MEDIA INFORMATION

MILWAUKEE Brewers

SHUCKERS HISTORY

BILOXI PRO BASEBALL



#### OWNER

# JOHN TRACY

John Tracy is the primary owner and operator of Shuckers Baseball, LLC, which purchased the Biloxi Shuckers in February of 2023.

Tracy is also the Executive Chairman and CEO of DOT Foods Inc. An avid baseball fan, John had the opportunity to visit many Minor League ballparks following his son's playing career in the New York Yankees, Miami Marlins, Minnesota Twins and Toronto Blue Jays systems.



#### **GENERAL MANAGER**

# HUNTER REED

Hunter enters his eighth season with the Shuckers in 2024 and seventh as the team's General Manager. Prior to joining the Shuckers, he worked 12 seasons for the Appalachian

League's Greeneville Astros and ten as the Assistant General Manager. Previously, Hunter served as the Director of Marketing and Media Relations for the Astros during 2006 and worked as an operations assistant during the 2005 season. Hunter's experience also included the classroom, serving as adjunct faculty at East Tennessee State University, teaching sports marketing and public relations courses.

Hunter received his B.S. (2001) and M.A. (2005) in Sport Management from East Tennessee State University in Johnson City, TN. He was active in the community and served as the President of the Kiwanis Club of Greeneville and is part a member of the club here in Biloxi. He is also part of the Gulf Coast Business Council and Emerging Executive Initiative. Hunter and his wife Sabrina are both natives of east Tennessee and proud parents to their daughter, Delaney. The Reed family lives in Ocean Springs.



#### ASSISTANT GENERAL MANAGER

# TREVOR MATIFES

Trevor begins his 10th season with the Shuckers in 2024 and his seventh as Assistant General Manager. In his first three seasons with the Shuckers, Trevor served as the Director

of Stadium Operations. Prior to the Shuckers, Trevor served as the Stadium Operations Assistant with the Pensacola Blue Wahoos. He also spent a year with the Kansas City T-Bones of the American Association.

Trevor graduated from the University of Saint Mary with a Sport Management degree and is originally from Alton, Illinois. In his free time, he enjoys watching St. Louis Cardinals baseball and Blues hockey.





FRONT

2024 Shuckers

HISTORY

BILOXI PRO BASEBALL



#### DIRECTOR OF ACCOUNTING AND HUMAN RESOURCES

# PAM **Hendrickson**

Pam comes to Biloxi from Sarasota, FL where she worked as the VP of Accounting in the Property Management business. Pam graduated from Vincennes University in Indiana

with a degree in Accounting and Business Administration. Her love of baseball started with being a Chicago White Sox fan from a young age, and her three daughters played fast pitch softball for the Sarasota Obsessed that her and her husband, Carl, coached and managed. Pam's children are grown now and she is blessed to be the grandparent of Wesley, Jade, Bella, Camden and Jordan, which are now her obsession.



#### TICKET OPERATIONS MANAGER

# SYDNEY **VADNEY**

Sydney enters her first season with the Shuckers as the Ticket Operations Manager. Prior to joining the Shuckers, Sydney spent time with the Columbus River Dragons of the Federal Prospects Hockey League and Columbus Chatt-a-Hoots of the Sunbelt Baseball League as the Ticket Manager.

Before working in tickets, Sydney played two years as a professional soccer player in the National Indoor Soccer League with the Columbus Rapids after a year collegiately at Columbus State University.

A 2019 graduate of the University of Georgia, Sydney enjoys being outdoors, traveling and taking her dog on hikes and walks. She also supports UGA football, the Nashville Predators and the Atlanta Braves.



#### **CORPORATE PARTNERSHIPS MANAGER**

# CHRIS PHARIS

Chris begins his third year with the Shuckers organization as the Corporate Partnerships Coordinator.

Prior to his time on the coast, Pharis served as the Assistant Director of Athletic Communications at West Virginia University. At West Virginia, Pharis was the primary media contact for the WVU women's soccer and wrestling teams. Additionally, he assisted in the communication and promotion efforts of the Mountaineer football program.

Pharis has also served as the Assistant Director of Media Relations at USA Baseball, where he led all communication efforts for the 12U, 15U, and 18U Baseball National Teams. He was the primary media contact for the record-breaking 18U National Team at the 2018 COPABE Pan-American Championships and the 12U National Team at the 2019 WBSC U-12 World Cup. Pharis also oversaw all publicity efforts for USA Baseball's identification events, including the National Team Championships in Arizona and Florida and the Futures Invitational.

The Mill Creek, West Virginia, native graduated from WVU in 2016 with a bachelor's degree in sport management and minors in business administration and communication studies. He obtained his master's degree in communication studies with an emphasis in corporate and organizational communication from West Virginia University in 2018.

SHUCKERS HISTORY



2024 HUCKERS

MEDIA FORMATION

**MILWAUKEE** BREWERS

2023 N REVIEW

**DPDONENTS** 



#### SENIOR ACCOUNT EXECUTIVE

# MASON FITZPATRICK

Mason enters his third year with the Shuckers and his first as a Senior Account Executive after joining the front office as an Account Executive for the 2022 season. He is a 2021

graduate of Central Michigan University with a B.A. in Sports Management and a Minor in Business Administration. Originally from Fowler, Michigan, Mason enjoys watching sports and spending time outdoors in his free time. He's a fan of the Michigan Wolverines, Detroit Tigers and Detroit Lions.



#### ACCOUNT EXECUTIVE



2024 is Zachary's third season with the Shuckers. He graduated from the University of Southern Mississippi with a B.A. in Communications and a minor in Spanish in December

2021. Born and raised in Biloxi, Mississippi, Zachary has spent time in New York City working for multiple fashion houses as a design intern. His favorite sports teams are the Atlanta Braves, the New Orleans Saints, and whoever Odell Beckham Jr. is playing for. In his free time, he enjoys designing clothes, painting, watching sports, and going to concerts with his friends.



#### ACCOUNT EXECUTIVE

# MACON McCARTER

Macon begins his third year with Biloxi after joining the Shuckers staff in 2022 as an Account Executive following his time as a Sales Trainee. Macon graduated from the University of West Florida in May 2022 with a B.A. in Sport Management and a minor in finance.

Originally from Dallas, he enjoys watching sports, the outdoors, and trying new foods. He's a fan of the 2019 Division II champion West Florida Argonauts, Dallas Cowboys, Dallas Mavericks, Dallas Stars, and Texas Rangers.



#### MEMBERSHIP SERVICES EXECUTIVE

ELLIOTT WALKINGTON

Elliott begins his second season with the Shuckers and his first as the team's Membership Services Executive. He graduated from the University of Mississippi with a B.S. in Integrated

Marketing Communications and a minor in Business Administration in May of 2020. After graduating from Ole Miss, he attended the University of Southern Mississippi and received my Master's in Business Administration in May of 2022. Elliott is originally from St. Louis, Missouri and in his free time he likes to play golf, watch sports, and spend time with my family and friends. Elliott's favorite sports teams are the Ole Miss Rebels, St. Louis Cardinals, and New Orleans Pelicans. 2024 Shuckers

FRONT

BILOXI PRI BASEBALI







#### COMMUNITY RELATIONS MANAGER

# DAVID **BLACKWELL**

David enters his third season with the Shuckers and his second as the team's Community Relations Manager. In his role, David oversees all community efforts, including the Heart of enterthisted in 2023

a Shucker Community Fund, established in 2023.

Prior to joining the Shuckers, David has spent time in numerous roles across industries, including working with nonprofits, the New Orleans VooDoo of the Arena Football League and the Greater New Orleans Sports Foundation. He is also a published singer/songwriter and spent over a decade in the industry in Birmingham and Nashville. He is currently a member of the Mississippi Songwriter's Alliance. Outside of the ballpark, David has run creative design services since 2016. David's passion is to truly make a difference in people's lives. His personal mantra is 'People helping people, helps more people'. David also enjoys rooting on the Alabama Crimson Tide in all sports.

The former Mississippi College Choctaw with the baseball team was born in Mobile, Alabama and grew up in New Orleans. He currently resides with his wife Keri Beth in South Mississippi.



#### TEAM AMBASSADOR

# BARRY LYONS

Barry returns to the front office after spending the 2023 season as the manager of the Lexington Counter Clocks in the Atlantic League. He previously served as the team

ambassador from 2017 until 2022. Lyons, a former seven-year MLB veteran with the Los Angeles Dodgers, California Angels, Chicago White Sox and New York Mets, will serve as a team ambassador throughout the community and assist in community relations efforts.

Lyons was born and raised in Biloxi, Mississippi, is a 1978 graduate of Biloxi High School and a 1984 graduate of Delta State University. Lyons was drafted by the Mets in 1982 and enjoyed a fourteen-year professional baseball career as a catcher and first baseman. He played a total of seven seasons in Major League Baseball.

After retiring in 1996, Lyons was a manager for three years in Minor League Baseball, two of which were with the Charleston Alley Cats, a Cincinnati Reds Class-A affiliate in Charleston, WV. He later served as a television and radio broadcaster for three years with the Nashville Sounds, Triple-A affiliate of the Pittsburgh Pirates in Nashville, TN.

Lyons moved back to Biloxi in 2002 and began an effort to bring Minor League Baseball to his beloved hometown of Biloxi and the Mississippi Gulf Coast. Over the past thirty years, he has organized, coached, and directed numerous instructional clinics, camps, teams, and leagues, as well as taught individual private hitting and catching lessons.



#### PROMOTIONS AND SPECIAL EVENTS MANAGER

# KENNY FLORES

Kenny is entering his first season with the Shuckers as the new Promotions & Special Events Manager.

The 2024 season will be his 5th season in Minor League Baseball, previously working for the Gwinnett Stripers, Richmond Flying Squirrels, and the Montgomery Biscuits. Aside from baseball, Kenny also finished his second season working in the NFL for the New Orleans Saints as part of their Game Experience staff for Saints home games.

Originally from Northeast Georgia, Kenny received his Bachelor's Degree in Sport Management with a Minor in Business Administration from Georgia Southern University



MEDIA NFORMATION

SHUCKERS HISTORY

BILOXI PRO BASEBALL



#### MEDIA RELATIONS MANAGER AND BROADCASTER

# JAVIK BLAKE

Javik enters his second season with the Shuckers as the Media Relations Manager and Broadcaster. Blake will serve as the "Voice of the Shuckers" for all 138 games during the

2024 season on the Biloxi Shuckers Radio Network. He also will direct all media relations efforts, including game notes, press releases, stat packs, credentials and the 2024 Shuckers media guide.

Prior to joining the Shuckers, Blake served as the Broadcaster and Director of Media Relations for the Fond du Lac Dock Spiders in the Northwoods League where he spearheaded all game notes, press releases, the creation of the first-ever Dock Spiders media guide and the first virtual press box in the league. Blake's previous stops have included two years with the High Point Rockers in the independent Atlantic League and two years with the Wareham Gatemen in the Cape Cod Baseball League.

The Norton, Massachusetts native graduated from Elon University in North Carolina in January of 2023 with a degree in journalism. During his time at Elon, Blake was a part of the broadcast teams for Elon Phoenix baseball, men's and women's basketball and men's and women's soccer on Learfield, Elon Sports Vision and WSOE 89.3FM.

Outside the ballpark, Blake enjoys cooking, listening to music and watching any baseball he can.



#### DIRECTOR OF MARKETING AND SOCIAL MEDIA

# MAKEN7IE CRAMPTON

Makenzie enters her second season with the Shuckers' front office as the Director of Marketing and Social Media. She completed her academic career at her hometown

university, Southern Miss, with a Master of Business Administration and a Graduate Certificate in Sport Security Management in 2022. Makenzie also fulfilled her undergraduate degree with a Bachelor of Liberal Studies and a minor in Marketing from Southern Miss in 2020.

Before joining the Shuckers, Makenzie was a graduate assistant for the Southern Miss College of Business and Economic Development, a Gameday Property Assistant for Southern Miss Athletics and a marketing coordinator for Word Out Digital Marketing. Her professional passions revolve around digital content, specifically digital media and communications.

Outside of the office, Makenzie loves coffee, reading, listening to podcasts and cheering on the Packers, Nets and 76ers.



#### CONTENT MARKETING ASSISTANT

# JOSHUA SUMBALL

Joshua enters his second year with the Shuckers and first as the team's Content Marketing Assistant. His passion for design started at a young age, when he saw the opportunities

Pg. 9 / 2024 BILOXI SHUCKERS MEDIA GUIDE

and creativity it had to offer. Growing up, he played multiple sports including football, tennis, and baseball.

Joshua is currently obtaining his Bachelor's Degree in Marketing from the University of Southern Mississippi with an associate degree in Business Administration. He is a huge Phoenix Suns fan, mainly Devin Booker, and the NBA as a whole. In his free time, Joshua enjoys watching sports, concerts, the beach, and spending time with his girlfriend and family.

HISTORY



FRONT OFFICE

2024 Shuckers

MEDIA INFORMATION

BREWERS

OPPONENTS



#### MARKETING CONSULTANT

# DANI POLEN

Dani continues with the Shuckers as a Marketing Consultant for the 2024 season. Dani began her career with the Shuckers organization in 2016, having served in various

marketing, design and administrative roles. Currently, Dani oversees marketing strategy with an emphasis in creative services and paid media. Prior to joining the team, she has over a decade of marketing and design experience across multiple industries, including managing her own creative studio.

Dani graduated from the University of Mississippi with a Bachelor of Business Administration in Marketing and Minor in Graphic Design, and went on to pursue and receive a Master of Business Administration. She grew up in Brandon, MS, but has called Ocean Springs home for nearly seven years. In her free time, Dani enjoys art, live music, sporting events, traveling, and spending time with her husband, Neil, and their two precious kiddos, Louise and Phoebe.



#### **PRODUCTION MANAGER**

# BILLY ADAMS

Billy enters his first season with the Shuckers as the team's Production Manager for the 2024 season. In 2022, Adams graduated with a degree in broadcasting from Southeastern

University and is currently finishing up his MBA at Florida Southern College. Recently, Billy worked for the Lakeland Flying Tigers of the Detroit Tigers organization, as the team's full-time game day producer.



#### **RETAIL MANAGER**

# VERONICA **WRIGHT**

2024 will be Veronica's third season with the Shuckers. Prior to coming to the Shuckers she interned at Roger Dean Chevrolet Stadium (Spring Training site for the Miami Marlins

and St. Louis Cardinals) and Coca-Cola park (home of the Triple-A affiliate for the Philladelphia Phillies) as part of their merchandise team. She then moved on to become the Team Store Manager for the Kansas City Mavericks, the ECHL affiliate of the Seattle Kraken.

Veronica graduated from East Stroudsburg University of Pennsylvania with a B.S in Sport Management and minor in Business Management in 2019 and an M.S. in Sport Management in 2021. In her free time she enjoys reading, cooking, and watching Whelen Modified races. Her favorite sports teams to follow are the New York Mets, Washington Capitals, Cincinnati Bengals, Boston Celtics, and the Philadelphia Union.



#### STADIUM OPERATIONS MANAGER

# VANDY MITCHELL

Vandy enters his second season with the Shuckers as the team's Stadium Operations Manager and sixth year with the Shuckers. In his role, Vandy oversees all aspects of the

ballpark, including ushers, security and fan safety. Prior to joining the front office in a full-time role, Vandy served as an usher and front gate supervisor for the Shuckers as a gameday staff member.

Vandy is a retired member of the Harrison County Sheriff's Office and the Mississippi Department of Marine Resources, spending over 20 years in the office. Vandy is also a proud graduate of the University of South Alabama and enjoys rooting on the Jaguars in his free time.



FRONT

2024 HUCKERS

MEDIA NFORMATION

**MILWAUKEE** BREWERS

2023 N REVIEW

**DPPONENTS** 

SHUCKERS HISTORY

BILOXI PRO BASEBALL



#### STADIUM OPERATIONS TRAINEE

# WESLEY TAYLOR

Wesley enters his first season with the Biloxi Shuckers as the Stadium Operations Assistant. He graduated from the University of South Alabama in 2023 with a degree in

Sport Management.

Prior to joining the Shuckers, Wesley gained valuable experience at his internship with the Mobile Tennis Center while in college. In his leisure time, he is an avid supporter of LSU, the New Orleans Saints, and the New Orleans Pelicans. He also enjoys outdoor activities such as fishing, hunting, and golfing.



#### HEAD GROUNDSKEEPER

# TREY **Bowman**

Trey enters his third season as the head groundskeeper for the Shuckers and his 13th year in sports turf. In his role, Trey oversees all field maintenance and preparation.

Prior to joining the Shuckers, Trey spent time with Pennington Seed, Grand Bear Golf Course, The Preserve Golf Club and owned and managed Envirotech Pipeline Services.

Trey resides in Pass Christian with his wife, Lara, and son Bo. Outside of the ballpark, Trey enjoys hunting and watching sports. He is also a proud graduate of Mississippi State.



#### ASSISTANT GROUNDSKEEPER

# JAXON RAINEY

Jaxon enters his fourth year with the Shuckers and his third as the Assistant Groundskeeper. Jaxon assists Heads Groundskeeper Trey Bowman with all field maintenance and game

preparation. He is currently finishing his Associate's Degree in Agricultural Science at Mississippi Gulf Coast Community College.

Prior to his time with the Shuckers, Jaxon graduated from Gautier High School in 2022. At Gautier, Jaxon played soccer and ran track, helping the Gators to a third-place finish in track during the 2022 season. Outside the ballpark, Jaxon enjoys reading books and bowling.



#### HOME CLUBHOUSE MANAGER

JEFF SASSER

Jeff enters his second season as the Home Clubhouse Manager after previously serving as the team's Visiting Clubhouse Manger during the start of the 2023 season. In his role,

Jeff oversees all clubhouse operations and finds joy in serving Shuckers players and coaches throughout the season.

Prior to working with the Shuckers, Jeff spent 10 years with Northrup Grumman Aerospace as an aircraft inspector and 10 years as a teacher in electronics technology at Mississippi Gulf Coast Community College's Jackson County Campus. Jeff is also a retired Air Force service member, serving for 22 years, including eight years at Keesler Air Force Base as a communications electronics instructor.

Outside of the ballpark, Jeff enjoys gardening and handcrafting furniture in his workshop.

FRONT

2024 Shuckers





#### VISITING CLUBHOUSE MANAGER

# CRAIG THOMAS

Craig enters his first season as the Visiting Clubhouse Manager with the Biloxi Shuckers and his 23rd year in baseball. Throughout his career, Craig has worked at almost every level of baseball, including time with the Myrtle Beach Pelicans of the Carolina League and the Atlanta Braves.

of baseball, including time with the wylite beach relicans of the carolina league and the Atlanta Draves.

Craig is a proud graduate of the University of Georgia. He also lists his dream job as working in the Brewers organization and with the Brewers. Outside of the ballpark, Craig enjoys fishing, hunting, playing with his English bulldog Chubb and spending time with his fiancé Nicole.



#### MASCOT

# SCHOONER THE SEAGULL

Born on Deer Island on June 6, 2015, was a seagull named Schooner. Schooner was a bird that loved MGM Park. His first ever flying experience was an event at MGM Park. He and his was the bill and defined and the school school and the school and

family constantly flew over the ballpark during games, watching the Shuckers win in exciting fashion.

Schooner became friends with the members of the Biloxi Shuckers front office staff and expressed his concerns with the team. He said he couldn't always fly over to inspire comebacks. Following his talk with the staff, Schooner began vigorous training all over the Mississippi Gulf Coast to become the Shuckers official mascot; he never wanted to miss a home game again!

Schooner starts each and every day with a balanced breakfast of blue wahoo and biscuits before taking on the most fun job in baseball, hanging out with his favorite fans to cheer on the team and dancing with his Schooners squad!

#### 0VG 360 0VG360

0VG360 is a full-service venue management company specializing in sports, live entertainment, and hospitality. Their portfolio of 300+ client-partners spans arenas, stadiums, convention centers, performing arts centers, cultural institutions, and state fairs around the globe. Service-oriented and driven by social responsibility, 0VG360 helps facilities drive value through excellence and innovation in food services.

At Shuckers Ballpark, OVG360 is led by General Manager Toni McQuilling, Office Manager Debbie Woodham and Head Chef Brian Mount. Along with their staff, the trio leads all food and beverage operations at the ballpark.

2024 HUCKERS

FRONT

2023 N REVIEW

BILOXI PRO Baseball



# MAUGIALDUN CHOURIO

# 2023 Co-Brewers Minor League Player of the Year

1st 20/40 Season in Double-A since 2005

11

Franchise Record 89 RBI in 2023

Southern League All-Star

# 2024 Shuckers

Photo via Mike Krebs



OPENING DAY AGE 52 BORN 10/8/1971 in Rochester, MI

#### COACHING CAREER TIMELINE

2010-Pres. Manager, Milwaukee Brewers Organization 2007-2009 Manager, Cincinnati Reds Organization 2004-2006 Coach, Cincinnati Reds Organization 2001-2003 Coach, Texas Rangers Organization

#### SHUCK FACTS

- Is the third manager in Biloxi Shuckers franchise history after Mike Guerrero (2016-2023) and Carlos Subero (2015).
- Resides in Sarasota. Florida... He has two children. Haley and Cole.

#### COACHING CAREER

- Enters the season with 965 career wins, 826 at the High-A level.
- Appointed as manager of the Wisconsin Timber Rattlers in 2022.
- Earned 800th career managerial win on July 10, 2021 with Carolina
- Continued as the High-A manager in 2017 with the Carolina Mudcats in the Carolina League... Tied career-best with 73 wins in first season in Zebulon.
- Spent from 2012 to 2016 as the manager of the High-A Brevard County Manatees in the Florida State League.
- Named the 2010 Pioneer League Manager of the Year
- Won the 2010 Pioneer League championship in first season... Defeated Ogden 2-0 in the Pioneer League Championship Series... Defeated Great Falls 2-1 in **Divisional Series.**
- Joined the Brewers organization in 2010 as the manager of the Helena Brewers.
- Made managerial debut in 2007 with the Sarasota Reds of the Florida State League... Reached the Florida State League Division Series.
- Served as a coach in the Cincinnati Reds organization from 2004 to 2006... Served as the hitting coach for the High-A Sarasota Reds in 2006... Served as the hitting coach for the Rookie-level GCL Reds in 2004 and 2005.
- Spent the first three years of coaching career with the Texas Rangers organization from 2001 to 2003.
- Spent 2003 as the hitting coach with the High-A Stockton Ports of the California League.
- Was the bench coach for the Single-A Savannah Sand Gnats of the South Atlantic League in 2002.
- Made coaching debut in 2001 as a coach with the GCL Rangers.

#### RESIDES Sarasota, FL NAMED TO POSITION 1/25/24

#### AWARDS/HONORS

2010 Pioneer League Manager of the Year 2010 Pioneer League Champion

#### PLAYING CAREER

- Played for eight seasons.... Appeared in 619 professional games, all in the Atlanta Braves organization.
- Spent three seasons in the Southern League as a player with the Greenville Braves in 1994, 1995 and 1997
- Appeared in seven games with the Atlanta Braves during the 1996 season... Added to the Braves postseason roster after five at-bats at the major league level... Part of the Braves team that reached the 1996 World Series against the New York Yankees.
- Made MLB debut on September 1, 1996 against Chicago (NL)... Tallied first hit on September 2 at Florida
- Set career-high with 119 games played in 1993 with High-A Durham.
- Drafted in the fifth round of the 1990 Draft by the Atlanta Braves out of Sarasota High School in Sarasota, Florida,

#### ALL-TIME SHUCKERS MANAGERS

Mike Guerrero	2016-2023	492-449 (.523)
Carlos Subero	2015	78-59 (.569)





MEDIA NFORMATION

**MILWAUKEE** BREWERS

2023 Review

**DPPONENT** 

SHUCKERS HISTORY

31LOXI PRO BASEBALL

ΜΔΝ	AGERIAL RECORD																	
YEAR	TEAM (LEVEL)	LEAG	SUE			AFFILIATI	:	G	W		L	W-L%	PI A	YOFFS				
2007	Sarasota (A+)			te Leac		Cincinn		140	8		59	.579			/isional	Series	\$	
2008	Sarasota (A+)			te Leag		Cincinn		138	60		78	.435			1010110	oonot	,	
2009	Sarasota (A+)			te Leac		Cincinn		137	54	-	83	.394						
2010	Helena (Rk)		neer Le			Milwau		75	4		34	.547		noorl	eague (	hamn	ione	
011	Helena (Rk)		neer Le			Milwau		76	30		46	.395			ouguo	onump	10115	
2012	Brevard County (A+)			te Leag		Milwau		135	63		72	.467						
013	Brevard County (A+)			te Leag		Milwau		134	66		68	.493						
014	Brevard County (A+)			te Leag		Milwau		135	73	-	62	.541						
015	Brevard County (A+)			te Leac		Milwau		137	55	-	80	.407						
016	Brevard County (A+)			te Leag		Milwau		138	40		97	.292						
2017	Carolina (A+)		olina Le		,	Milwau		138	73	-	65	.529						
018	Carolina (A+)		olina Le			Milwau		138	65	-	73	.471						
019	Carolina (A+)		olina Le		Í	Milwau	kee	139	65	5	74	.468						
021	Carolina (A)		-A East			Milwau		120	68		52	.567						
022	Wisconsin (A+)	Mid	west Le	eague	Í	Milwau	kee	129	69	9	60	.535						
023	Wisconsin (A+)	Mid	west Le	eague	1	Milwau	kee	130	62	2	68	.477						
DTAL	.S (16 yrs.)							2039	96	5	1071	.474	2 A	ppeara	ances,	1 Leag	ue Title	е
IGH-	A TOTALS (13 yrs.)							1768	82	6	939	.468	1A	opeara	nce			
NGL	E-A TOTALS (1 yr.)							120	68	3	52	.567	'					
ООК	E TOTALS (2 yrs.)							151	71	1	80	.470	1 A	opeara	nce, 1	League	e Title	
OSTS	SEASON TOTALS							8	5		3	.625						
CAR	EER BATTING																	
EAR	TEAM (LEVEL)	G	PA	AB	R	Н	2B	ЗB	HR	RBI	SB	CS	BB	SO	AVG	OBP	SLG	OPS
990	GCL Braves (Rk)	30	99	87	8	24	2	2	0	12	1	0	9	15	.276	.351	.345	.695
991	Pulaski (Rk)	55	217	202	22	52	12	0	3	27	0	0	13	49	.257	.302	.361	.664
992	Macon (A)	90	328	297	24	77	12	0	6	24	1	1	24	68	.259	.322	.360	.682
93	Durham (A+)	119	431	390	45	99	21	0	6	52	1	4	23	103	.254	.305	.354	.659
994	Greenville (AA)	107	386	350	38	80	24	0	6	40	2	2	19	74	.229	.279	.349	.628
995	Greenville (AA)	89	328	302	27	74	20	0	7	42	2	4	13	70	.245	.280	.381	.661
996	ATLANTA (MLB)	7	6	5	0	1	0	0	0	0	0	0	0	1	.200	.333	.200	.533
	Richmond (AAA)	98	349	314	23	72	15	0	5	34	1	1	26	57	.229	.291	.325	.616
997	Richmond (AAA)	18	61	56	11	16	2	0	3	5	0	0	4	17	.286	.333	.482	.815
	Greenville (AA)	13	41	33	6	8	2	0	2	4	0	0	6	8	.242	.350	.485	.835
	.S (8 yrs.)	626	2246		204	503	110	2	38	240		12	137	462	.247	.301	.359	.660
	'OTALS (1 yr.)	7	6	5	0	1	0	0	0	0	0	0	0	1	.200	.333	.200	.533
MiLB	TOTALS (8 yrs.)	619	2240	2031	204	502	110	2	38	240	8	12	137	461	.247	.301	.359	.660



2023 In Review

OPPONENTS

SHUCKERS HISTORY

BILOXI PRO Baseball





OPENING DAY AGE 32

BORN 7/19/1991 in Santo Domingo, Dominican Republic

#### SHUCK FACTS

 Resides in West Santo Domingo, Dominican Republic with his daughters, Brianna and Caelah.

#### **COACHING CAREER**

MANAGERIAI RECORD

- Enters his eighth season in the Brewers organization and his first as a bench coach.
- Previously managed between 2020 and 2023 in the Dominican Republic with the Brewers Dominican Summer League affiliates.
- Has spent time as a coach in the Columbian Winter League (Liga Profesional de Béisbol Colombia) with the Caimanes de Barranquilla and Toros de Sincelejo.
- Spent the 2023/24 season as the quality control and third base coach with Caimanes de Barranquilla.
- Served as the Brewers Dominican Summer League field coordinator during the 2022 and 2023 seasons.
- Led DSL Brewers 1 in 2022 and 2023... Managed DSL Brewers 2 in 2021... Was slated to manage a DSL Brewers team in 2020 prior to the season being canceled due to the COVID-19 pandemic.
- Served as the first and third base coach for Team Colombia in the 2022 Caribbean Series, helping Colombia win its first-ever title.
- Served as Jackson Chourio's manager during the 2021 Dominican Summer League season.
- Spent the 2019 season with the Carolina Mudcats as a coach... Worked under Shuckers manager Joe Ayrault.
- Spent the 2017 and 2018 seasons with the Wisconsin Timber Rattlers as a coach.

#### PLAYING CAREER

NAMED TO POSITION 1/25/24

- Played every position except pitcher over an eight-year minor league career with the Arizona Diamondbacks and Brewers organization.
- Appeared in 634 games at the Rookie, Single-A and High-A levels.
- Spent his final professional season with the Brewers in 2016 with the High-A Brevard County Manatees, managed by Joe Ayrault.
- Signed as an International Free Agent by the Diamondbacks in 2009 out of the Dominican Republic.

IVIAIN																		
YEAR	TEAM (LEVEL)	LEAG	UE			AFFILIAT	E	G	V	1	L	W-L%	PLA	YOFFS				
2021	DSL Brewers 2 (Rk)	Dom	ninican	Summ	er Lg. I	Milwau	kee	59	2	9	30	.492						
2022	DSL Brewers 1 (Rk)	Dom	ninican	Summ	er Lg. I	Milwau	kee	59	2	2	37	.373						
2023	DSL Brewers 1 (Rk)	Dom	ninican	Summ	er Lg. I	Milwau	kee	53	2	5	27	.481						
TOTAL	S (3 yrs.)							171	7	6	94	.447						
CAR	EER BATTING																	
YEAR	TEAM (LEVEL)	G	PA	AB	R	Н	2B	3B	HR	RBI	SB	CS	BB	SO	AVG	OBP	SLG	OPS
2009	DSL Diamondbacks (R	k) 51	238	202	38	54	6	2	1	26	5	3	26	33	.267	.356	.332	.688
2010	Missoula (Rk)	33	115	103	12	28	2	2	1	16	1	2	9	15	.272	.336	.359	.696
2011	Missoula (Rk)	61	263	240	35	74	10	6	5	34	12	2	16	50	.308	.359	.463	.822
2012	South Bend (A)	72	296	264	33	69	14	1	2	24	9	3	23	57	.261	.335	.345	.679
2013	South Bend (A)	129	585	540	73	138	33	6	10	75	18	7	29	93	.256	.296	.394	.690
2014	Visalia (A+)	64	250	233	36	55	5	1	7	27	10	2	10	39	.236	.271	.356	.628
	South Bend (A)	43	163	154	19	40	5	5	2	20	2	5	7	24	.260	.290	.396	.686
2015	Visalia (A)	93	375	342	49	94	21	7	3	21	13	6	23	79	.275	.324	.404	.728
2016	Brevard County (A+)	88	327	304	31	75	7	2	4	32	3	6	19	67	.247	.291	.322	.614
TOTAL	S (8 yrs.)	634	2612	2382	326	627	103	32	35	275	73	36	162	457	.263	.315	.377	.692



2024 SHUCKERS

MEDIA Formation

2023 IN REVIEW

**DPPONENTS** 

SHUCKERS HISTORY

31LOXI PRO BASEBALL



OPENING DAY AGE 30 BORN 5/15/1993 in Dubuque, IA

#### SHUCK FACTS

- Sister, Sam, played softball at Northern Iowa.

#### COACHING CAREER

- Enters his third season with Brewers organization, second season in Biloxi and his first as the Shuckers hitting coach.
- Named the Shuckers hitting coach on January 25, 2024.
- Served as the hitting coach for the Surprise Saguaros in the 2023 Arizona Fall League... Worked with 2023 Shuckers Wes Clarke and Eric Brown Jr.
- Helped the Saguaros to the 2023 Arizona Fall League title.
- Was Wes Clarke's pitcher during the 2023 Arizona Fall League Home Run Derby.
- Served as the hitting coach for the Single-A Carolina Mudcats in 2023... Helped the Mudcats reach the playoffs for the first time since 2008, when they reached the Southern League Championship Series as the Double-A affiliate of the Florida Marlins.

- Coached a lineup that finished in the top-five in the Carolina League in doubles (1st, 220), average (.250), on-base percentage (2nd, .348), OPS (2nd, .711), slugging percentage (4th, .363) and runs per game (4th, 4.98) as the second-youngest lineup in the league.
- Spent the 2022 season as the Development Coach with the Shuckers.
- Spent two years as an assistant coach with the softball program at the University of Northern Iowa.

#### PLAYING CAREER

- Played in 2014 and 2015 with Western Illinois University.
- Earned Second-Team All-Summit League honors as a junior in 2015.
- Spent two years at Ellsworth Community College... Named a Third-Team All-American in 2013.







OPENING DAY AGE 31 BORN 5/28/1992 in St. Louis, MO

#### SHUCK FACTS

- Enters his second season with the Shuckers and his third season in the Brewers organization.
- Was a quarterback with Butler football during the 2010 and 2011 seasons... Named an All-Conference Quarterback at MICDS High School during the 2009 season.

#### COACHING CAREER

- Worked with Brewers' top prospects Carlos F.
   Rodriguez, Jacob Misiorowski and Abner Uribe during the 2023 season in Biloxi.
- Served as the pitching coach in 2022 with the Wisconsin Timber Rattlers alongside current Shuckers' manager Joe Ayrault.
- Worked as an assistant coach for St. Louis University (NCAA DI, Atlantic-10) from 2018 to 2021.
- Served as the Volunteer Assistant for the 2018 season... Promoted to Assistant Coach in 2019.
- In 2018, helped mentor one of the top pitching staffs in the country, including the program's highest draft pick, Miller Hogan... Staff was ranked in the top-25 in the country in shutouts, hits allowed per nine and ERA.

- Reached the NCAA Tournament in 2018 after winning the A-10 Tournament title... Played in Oxford, MS as part of the Oxford Regional hosted by Ole Miss.
- Served as the Volunteer Assistant at Miami (OH) during the 2017 season... Worked with pitchers, outfielders and coached first base.
- Worked with Jefferson College (NJCAA) as an Assistant Coach during the 2016 season... Helped the team to a 41-18 record and a national top-25 ranking.

#### PLAYING CAREER

NAMED TO POSITION 1/31/23

- Played for two seasons professionally with the River City Rascals in the Frontier League... Made 79 appearances, one start.
- Led the MAC in appearances as a senior at Miami (OH).
- Transferred to Miami (OH) after two years at Butler University.
- In 2014, led Butler in ERA (3.03), appearances (26) and wins (5).

CAR	EER PITCHING																	
YEAR	TEAM (LEVEL)	W	L	ERA	G	GS	GF	CG	SHO	SV	IP	Н	R	ER	HR	BB	SO	HBP
2015	River City (INDY - FL)	3	2	2.68	44	1	8	0	0	2	43.2	39	17	13	3	11	38	2
2016	River City (INDY - FL)	4	1	3.46	35	0	11	0	0	1	39.0	46	20	15	6	13	29	0
TOTAL	.S (2 yrs.)	7	3	3.05	79	1	19	0	0	3	82.2	85	37	28	9	24	67	2





2024 SHUCKERS

MEDIA INFORMATION

**MILWAUKEE** BREWERS

2023 IN REVIEW

BILOXI PRO Baseball



BORN 1/31/1990 in Boulder, CO

#### SHUCK FACTS

 Played football, basketball and baseball at Folsom High School.

#### COACHING CARFER

- Enters his first full season with the Shuckers as the bullpen coach... Joined the team mid-season during 2023.
- Served as the pitching coach for the ACL Brewers in 2023 before being promoted to Biloxi... Worked with the staff that won the 2023 Arizona Complex League title, the Brewers organization's first MiLB championship since the Wisconsin Timber Rattlers in 2012
- Worked alongside 2023 Southern League Pitcher of the Year Carlos F. Rodriguez and 2023 Arizona Complex League Pitcher of the year Gerson Calzadilla.
- Served as the pitching coach for the ACL Brewers Gold in 2022 and DSL Brewers 2 in 2021... Coached alongside bench coach Fidel Peña.

- Originally slated to serve as the development coach with the Shuckers in 2020 before the COVID-19 pandemic canceled the season.
- Spent the 2019/20 off-season as a volunteer assistant with Santa Clara University at the NCAA DI level
- Served as a volunteer assistant coach with San Francisco State in 2019 at the NCAA DII level.
- Spent seven years with the Walbeck Baseball Academy as an instructor, director of training, membership manager and sales manager

#### PLAYING CAREER

- Pitched for three years at the NCAA level, including two with the University of Pacific in the Big West and San Francisco in the California Collegiate Athletic Conference.
- Limited to 32.1 innings over three years due to injury.



OPENING DAY AGE 26 BORN 7/13/1997 in Mahtomedi. MN NAMED TO POSITION 1/25/24

#### SHUCK FACTS

- Enters his first season as a coach in professional baseball.

#### **COACHING CAREER**

- Served as the hitting coach with Iowa Central Community College for the 2023 season... Helped the Tritons to a 46-win season and a trip to the 2023 NJCAA DII Region 11 Championship.
- Served as the hitting coach, recruiting coordinator and assistant coach with North Iowa Area Community College during the 2021 and 2022 seasons.
- Spent time with Pitch 2 Pitch in Minnesota as the operations, sales and marketing director from 2019 to 2024.
- Served as the head varsity coach with North St. Paul High School (2019-21), as an assistant with Irondale Senior High School (2018) and as the freshman team coach at St. Thomas Academy (2017).

BILOXI PRI BASEBALI

**OPPONENT** 

2024

MEDIA INFORMATION

BREWERS

2023 IN REVIEV





Kastelan enters his third season with Biloxi. He joined the Brewers' staff after spending four years at Appalachian State University working as a strength coach for baseball, women's basketball and women's tennis. He completed a graduate assistant position at Lindenwood University where he worked with multiple sports including baseball. Kastelan has completed internships with the University of Notre Dame football program, the Ohio State University Olympic strength and conditioning, and Pepperdine University.



Staehling enters his second season with the Shuckers and his sixth season in the Brewers' organization. He previously served as the athletic trainer for the High-A Wisconsin Timber Rattlers during the 2022 season. Staehling rejoined the Brewers organization in 2019 after spending a year and a half as a Graduate Assistant Athletic Trainer at Stephen F. Austin State University in Texas. He originally joined the Brewers in 2017 as an Athletic Training Intern while attending Marquette University. He graduated from Marquette University with a degree in Athletic Training in 2018 and from Stephen F. Austin in 2020 with a master's degree in kinesiology and exercise science.



2024 Shuckers

FRONT

SHUCKERS HISTORY

BILOXI PRO Baseball





# LUKE ADAMS

THROWS RIGHT

HEIGHT 6'4"

WEIGHT 210

OPENING DAY AGE 19 BORN 4/24/2004 in Hinsdale, IL HIGH SCHOOL Hinsdale Central (IL) HOMETOWN Hinsdale, IL ACQUIRED 12th Round (372nd Overall), 2022 Draft

#### CAREER HIGHS

HITS 3. 2x. Last - 7/18/23 vs. KAN HOME BUINS 1, 12x, Last - 8/12/23 vs. DEL RRI 4, 5/16/23 vs. KAN HIT STREAK 8,6/14-6/24/23

RUNS 3. 2x. Last - 5/17/23 @ KAN MULTI-HR GAMES None STOLEN BASES 2, 3x, Last - 7/18/23 vs. KAN ON-BASE STREAK 17,7/4-8/2/23



Baseball America, MLB Pipeline No. 16 Brewers Prospect 2023 Carolina League All-Star July 23, 2023 Carolina League Player of the Week

FRON

HISTORY

BILOXI PRO BASEBALL

CAR	EER BATTING																	
YEAR	TEAM (LEVEL)	G	PA	AB	R	Н	2B	3B	HR	RBI	SB	CS	BB	SO	AVG	OBP	SLG	OPS
2022	ACL Brewers Gold (Rk)	11	41	32	9	12	3	0	1	7	9	1	7	8	.375	.512	.563	1.075
2023	Carolina (A)	99	440	339	74	79	18	3	11	54	30	10	76	99	.233	.400	.401	.801
TOTAL	S (2 yrs.)	110	481	371	83	91	21	3	12	61	39	11	83	107	.245	.410	.415	.825

18 HB. 55 SB.....

11 HR, 30 SB ..



- SHUCK FACTS Named the 16th-ranked prospect in the Brewers
  - organization by Baseball America and MLB Pipeline. Highest drafted player out of Hinsdale Central High
  - School... First since Scott Hadley in 1977. - Originally committed to Michigan State prior to
  - signing with the Brewers.

#### TRANSACTIONS

 Selected by the Brewers in the 12th round of the 2022 Draft out of Hinsdale Central High School in Hinsdale, Illinois.

#### 2023

- Appeared in 99 games with Single-A Carolina in first full-season of professional baseball... Helped Mudcats reach playoffs for the first time since 2008
- One of two Mudcats named to the Carolina League All-Star team.
- Among the Carolina League leaders in runs (1st, 74), walks (2nd, 76), on-base percentage (3rd, .400), walk percentage (3rd, 17%), OPS (5th, .801) and extra-base hits (8th, 32).
- Tied for ninth out of all gualified hitters in Single-A with a 135 wRC+.
- One of nine players in the Brewers organization with at least 30 stolen bases... One of three with at least 30 stolen bases and at least 10 home runs.
- Tallied three hits, two extra base hits in Carolina League Division Series against Down East.
- Hit three-run walk-off home run on August 12, 2023 against Delmarva.
- Named the Carolina League Player of the Week on July 23, 2023 after going 10-17 with three doubles, two home runs and eight RBI against Kannapolis.

Set season-high with four RBI on May 16, 2023 at Kannapolis.

#### 2022

- Appeared in 11 games with the ACL Brewers after signing with the Brewers.
- Collected multiple hits in five of 11 games.
- Hit first professional home run on August 15, 2022 in game two of a doubleheader at the ACL Cubs.
- Made professional debut on August 8, 2022 at the ACL Athletics.

#### AMATEUR

- · Named the eighth-best third-base prospect in the country by Perfect Game ... Named the seventh-best overall prospect in Illinois.
- Appeared in 16 games with the Illinois Valley Pistol Shrimp (Prospect League) as a graduated high school senior prior to being drafted... Slashed .404/.478/.737 with a 1.214 OPS and 11 extra base hits (seven doubles, four home runs).
- Invited to the 2021 Perfect Game National Showcase and the 2020 Perfect Game Underclass All-American Games
- Teammates with Red Sox 2022 Competitive Balance Round B pick, Roman Anthony, at the National Showcase.

2023 BREWERS ORGANIZATION: 10+ HR. 30+ SB 22 HR, 44 SB. Jackson Chourio (AA, AAA)

..... Tyler Black (AA, AAA)

Luke Adams (A)

### **LEFT-HANDED PITCHER**

# NICK BENNETT

#### BATS LEFT

THROWS LEFT

HEIGHT 6'4"

OPENING DAY AGE 26 BORN 9/01/1997 in Cincinnati, OH COLLEGE Louisville (NCAA DI. ACC)

#### **CAREER HIGHS**

IP (START)	IP (RELIEF)
7.0, 2x, Last - 9/17/22 at PNS	5.0, 6/10/21 vs. MIS
PITCHES	STRIKEOUTS
100, 9/17/22 at PNS	11, 9/17/22 at PNS
10+ K GAMES	WALKS
1, 9/17/22 at PNS	6, 7/22/21 at MIS
RUNS ALLOWED	HITS ALLOWED
6, 6/24/21 at MTG	8, 5/22/21 vs. WM

#### SHUCK FACTS

- Went to the same high school as Hall of Famers Ken Griffey Jr. and Barry Larkin, former 12-year big leaguer David Bell and former Brewer Brent Suter.
- Was college teammates with Henry Davis, the first overall pick in 2021 MLB Draft, Reid Detmers (LAA) and Brendan McKay (TB).
- Dad, Mike, played college football at the University of Cincinnati.
- Helped Archbishop Moeller win the 2015 Ohio State Baseball Championship.
- Mom, Vicky, battled breast cancer and was declared cancer-free on September 14, 2021.
- Majored in Sports Administration at Louisville.

#### TRANSACTIONS

- Drafted by the Brewers in the sixth round of the 2019 Draft out of Louisville.
- Originally selected by the Giants in the 40th Round of the 2016 Draft out of Archbishop Moeller High School.

#### 2023

- Made 33 appearances, three starts in first full season as a reliever.
- Allowed four earned runs, struck out 16 in 16.0 innings over final 10 appearances.
- Promoted to Triple-A Nashville on July 5, 2023... Transferred to Biloxi on July 15.
- Set season-high with seven strikeouts over four scoreless innings on May 23, 2023 against Montgomery.

#### 2022

- Led all Southern League pitchers in ERA (4.79) and opponent's average (.253)... Ranked second in WHIP (1.34), third in innings (124.0) and starts (24) and fourth in strikeouts (125).
- 126 total strikeouts between Biloxi and Nashville (Triple-A) were the fifth-most in the Brewers system.
- Ended the season with a career-high 11 strikeouts on September 17, 2022 at Pensacola.
- Named the Brewers Organization Pitcher of the



Pg. 22 / 2024 BILOXI SHUCKERS MEDIA GUIDE 2024 SHUCKERS

HIGH SCHOOL Archbishop Moeller (OH) HOMETOWN Cincinnati, OH ACOUIRED 6th Round (193rd Overall), 2019 Draft

#### AWARDS/HONORS/RANKINGS

WEIGHT 210

July 2022 Brewers Minor League Pitcher of the Month

#### PITCH MIX

FASTBALL / SLIDER / CHANGE-UP / CUTTER

Month for July after posting an organization-best 1.38 ERA over that span.

Made lone Triple-A appearance on June 1, 2022 at Durham.

#### 2021

- Split time between Wisconsin (High-A) and Biloxi (Double-A).
- Transferred to Wisconsin on August 1, 2021.
- Made 10 appearances, 6 starts in rotation after promotion.
- Promoted to the Shuckers on May 29, 2021.
- Allowed just five runs over his final 16.1 innings in Appleton... Struck out 20 and walked five over that span.

#### 2019

- Picked up first professional win vs Quad City in second career outing in Wisconsin on August 12, 2019.
- Promoted to Wisconsin on August 7, 2019.

#### COLLEGE/AMATEUR

- Started game three of the College World Series against Mississippi State... Louisville went on to win 4-3 to knock the Bulldogs out of the MCWS.
- Struck out a Louisville-high eight batters against fourth-ranked N.C. State on April 7, 2018.
- Named to five different Freshman All-American teams after his freshman year... Finished the season with a 3.18 ERA over 13 starts.
- Made three starts with the Bourne Braves of the Cape Cod Baseball League in 2017.
- Ranked as the fourth-best player in Ohio and top left-handed pitching prospect in Ohio by Perfect Game.

2023 REVIEV

**DPPONENT** 

SHUCKERS HISTORY

FFICE

2024 SHUCKERS

ILWAUKEE

CAR	EER PITCHING																	
YEAR	TEAM (LEVEL)	W	L	ERA	G	GS	GF	CG	SHO	SV	IP	Н	R	ER	HR	BB	SO	HBP
2019	Wisconsin (A)	1	0	2.21	5	3	0	0	0	0	20.1	15	7	5	1	4	24	0
	Rocky Mountain (Rk)	0	0	1.42	6	3	1	0	0	0	12.2	13	4	2	0	6	19	0
2021	Biloxi (AA)	1	4	4.66	10	6	0	0	0	0	46.1	37	29	24	10	24	43	7
	Wisconsin (A+)	3	4	4.31	12	11	0	0	0	0	56.1	59	32	27	7	19	72	4
2022	Nashville (AAA)	0	1	81.00	1	0	0	0	0	0	0.2	2	6	6	0	4	1	0
	Biloxi (AA)	7	11	4.79	25	24	0	0	0	0	124.0	122	72	66	20	44	125	14
2023	Nashville (AAA)	1	0	27.00	1	0	1	0	0	0	1.0	4	4	3	0	0	1	1
	Biloxi (AA)	3	3	4.08	32	3	6	0	0	0	64.0	61	34	29	9	25	63	5
TOTAL	.S (4 yrs.)	16	23	4.48	92	50	8	0	0	0	325.1	313	188	162	47	126	348	31



FRONT

2024 Shuckers

MEDIA INFORMATION

MILWAUKEE BREWERS

2023 In Review



#### FRONT OFFICE

#### RIGHT-HANDED PITCHER

### BRADLEY **BLALOCK**

BATS **RIGHT** 

THROWS RIGHT

HEIGHT 6'2"

OPENING DAY AGE 23 BORN 12/25/2000 in Conyers, GA HIGH SCHOOL Grayson (GA) HOMETOWN Grayson, GA ACQUIRED Trade with Boston, 8/1/23

AWARDS/HONORS/RANKINGS MLB Pipeline No. 18 Brewers Prospect Baseball America No. 20 Brewers Prospect

FASTBALL / SPLITTER / CURVEBALL / SLIDER

WEIGHT 200

#### CAREER HIGHS

IP (START) 6.0, 2x, Last - 7/9/23 vs. ROM	IP (RELIEF) 1.2, 8/26/19 at ORI
PITCHES	STRIKEOUTS
86, 2x, Last - 7/9/23 vs. ROM	8, 2x, Last - 7/9/23 vs. ROM
10+ K GAMES	WALKS
None	5, 8/14/21 at FBG
RUNS ALLOWED	HITS ALLOWED
6, 7/10/21 at DEL	7, 2x, Last - 6/22/23 at BG

#### SHUCK FACTS

- Named the 18th-ranked prospect in the Brewers organization by *MLB Pipeline*, 20th by *Baseball America*.
- Committed to Kennesaw State prior to signing with Boston.
- Splitter was inspired by Blue Jays pitcher Kevin Gausman.
- One of seven players drafted out of Grayson High School... One of three players to sign directly out of Grayson High School.
- Attended same high school as current MLB outfielders Austin and Parker Meadows.

#### TRANSACTIONS

- Added to the Brewers 40-Man Roster on November 13, 2023.
- Traded to the Brewers on August 1, 2023 from Boston for infielder Luis Urías.
- Selected by the Red Sox in the 32nd round of the 2019 Draft out of Grayson High School in Loganville, GA.

#### 2023

- Placed on 7-Day Injured List on August 29... Missed remainder of season.
- Made Brewers organizational debut on August
   6, 2023 at South Bend... Struck out six over four innings.
- Tied career-high with eight strikeouts over six innings on July 8, 2023 against Rome... Struck out 26 in 25 innings in July with a 1.75 ERA.
- Set career-high with six innings on June 29, 2023 at Asheville... Tied career-best on July 8 against Rome.
- Made four starts with Single-A Salem before being promoted to High-A Greenville.

#### 2022

PITCH MIX

Underwent Tommy John Surgery on May 17, 2022...
 Missed the entire 2022 season.

#### 2021

- Made career-high 23 starts, all with Single-A Salem.
   Set career-high with eight strikeouts over five
- innings on August 3, 2021 against Lynchburg.
  Made full-season debut on May 8, 2021 at Delmarva... Struck out five over three innings.

#### 2019

- Threw 6.2 innings with the GCL Red Sox after signing.
- Made professional debut on August 6, 2019 against the GCL Rays... Threw an inning, struck out one.

#### AMATEUR

- Named a 2019 Perfect Game Southeast Region Preseason All-American Honorable Mention.
- Participated in the 2017 Perfect Game Underclass All-American Games at the University of San Diego... Teammates with current Yankees infielder Anthony Volpe.

#### FROM BOSTON TO MILWAUKEE

Prior to the Blalock trade, the Red Sox and Brewers had been partners in just four trades since 2000. Before the 2023 deadline deal, the most recent trade came in 2021, when the Brewers sent a package of three players to Boston for Hunter Renfroe.

CA	БΕ	ΕБ	ы	тο	- 11	
ĿА	nc	EП	гι	IЬ	- 111	٧U

GAN																		
YEAR	TEAM (LEVEL)	W	L	ERA	G	GS	GF	CG	SHO	SV	IP	Н	R	ER	HR	BB	SO	HBP
2019	GCL Red Sox (Rk)	0	2	6.75	4	3	0	0	0	0	6.2	5	6	5	0	4	4	0
2021	Salem (A)	3	6	4.27	23	23	0	0	0	0	86.1	96	49	41	5	36	85	5
2022							INJUR	ED - DI	D NOT F	PLAY								
2023	Greenville (A+)	5	1	2.55	7	7	0	0	0	0	35.1	31	12	10	3	9	36	1
	Wisconsin (A+)	0	0	5.27	4	4	0	0	0	0	13.2	13	8	8	3	7	17	0
	Salem (A)	1	0	1.50	4	4	0	0	0	0	18.0	10	3	3	1	4	22	1
TOTAL	S (3 yrs.)	9	9	3.77	42	41	0	0	0	0	160.0	155	78	67	12	60	164	7



Pg. 24 / 2024 BILOXI SHUCKERS MEDIA GUIDE 2024 Shuckers

N

2024 SHUCKERS

> MEDIA INFORMATION

MILWAUKEE Brewers

2023 N REVIE

**OPPONENT** 

HUCKERS

**BASEBALL** 



## MIKE BOEVE (BO-vee)

BATS LEFT

THROWS RIGHT

HEIGHT 6'2"

WEIGHT **210** 

OPENING DAY AGE 21 BORN 5/5/2002 in Hastings, NE COLLEGE Nebraska-Omaha (NCAA DI, Summit)

#### CAREER HIGHS

HITS **3, 8/4/23 vs. MRN** HOME RUNS **2, 8/7/23 at RAN** RBI **6, 8/7/23 at RAN** HIT STREAK **8, 7/28-8/7/23**  RUNS 2, 3x, Last - 8/9/23 vs. DAY MULT-HR CAMES 1, 8/7/23 at RAN STOLEN BASES 1, 8/24/23 vs. QC ON-BASE STREAK

10,8/9-8/19/23

HIGH SCHOOL Hastings (NE) HOMETOWN Hastings, NE ACQUIRED 2nd Round (54th Overall), 2023 Draft

#### AWARDS/HONORS/RANKINGS

MLB Pipeline No. 15 Brewers Prospect Baseball America No. 18 Brewers Prospect



MEDIA INFORMATION

BREWERS

2023 IN REVIEW

#### SHUCK FACTS

- Named the 15th-ranked prospect in the Brewers organization by *MLB Pipeline*, 18th by *Baseball America*.
- One of two players in the Brewers system with a 60-grade hit tool by *MLB Pipeline*.
- Highest draft pick in Nebraska-Omaha history, surpassing Bruce Benedict (99th overall, 1976)...
   Fourth-highest draft pick in Summit League history.
- Mom, Traci, played tennis and volleyball at Hastings College... Dad, Jim, played baseball and basketball at Northwestern (Iowa).

#### TRANSACTIONS

- Selected by the Brewers in the second round of the 2023 Draft out of Nebraska-Omaha.

#### 2023

CARE

YEAR 2023 TOTALS

- Went 2-4 with a home run in High-A debut against Dayton on August 9, 2023.
- Tallied multiple hits in six of nine games in the Arizona Complex League before being promoted to High-A Wisconsin on August 9, 2023.
- Set career-high with two home runs, six RBI on August 7, 2023 at the ACL Rangers.
- Made professional debut on July 28, 2023 at the ACL Dodgers.

#### COLLEGE/AMATEUR

- Is Nebraska-Omaha's all-time Division I leader in doubles (54) and on-base percentage (.469).
- Spent the 2022 summer with the Yarmouth-Dennis Red Sox of the Cape Cod Baseball League.
- Named First-Team All-Summit League during each of his three years at Nebraska-Omaha.
- 2022 Summit League Player of the Year... Led Summit League with a .491 on-base percentage, three doubles.
- Named a Northwoods League All-Star in 2021 with the Duluth Huskies... Hit .342 in 67 games.
- Top-ranked third baseman, seventh-ranked overall prospect in Nebraska by *Prep Baseball Report*.

#### **NEBRASKA-OMAHA TOP DRAFT PICKS**

Mike Boeve	
Bruce Benedict	
Rich Shefte	Rd. 4, No. 141 Overall (1979)
Gary Girouard	Rd. 9, No. 168 Overall (1965)
Joe Benes	Rd. 10, No. 242 Overall (1981)

EER BATTING																	
TEAM (LEVEL)	G	PA	AB	R	Н	2B	3B	HR	RBI	SB	CS	BB	SO	AVG	OBP	SLG	OPS
Wisconsin (A+)	19	84	72	11	18	3	0	1	18	1	0	10	19	.250	.333	.333	.667
ACL Brewers (Rk)	9	36	30	8	15	3	0	4	12	0	0	4	6	.500	.556	1.000	1.556
S (1 yr.)	28	120	102	19	33	6	0	5	30	1	0	14	25	.324	.400	.529	.929



OPPONENTS

#### FRONT OFFICE

#### RIGHT-HANDED PITCHER

# KALEB **BOWMAN**

BATS **RIGHT** 

THROWS **RIGHT** 

HEIGHT 6'1"

WEIGHT 195

ACOUIRED Signed as a Free Agent, 10/2/22

2022 1. Baseball-Bundesliga Most Valuable Player

20211. Baseball-Bundesliga Pitcher of the Year

HIGH SCHOOL Woodgrove (VA)

AWARDS/HONORS/RANKINGS 2022 1. Baseball-Bundesliga Pitcher of the Year

FASTBALL / SLIDER / SPLITTER

HOMETOWN Round Hill, VA

PITCH MIX

2024 SHUCKERS

OPENING DAY AGE **26** BORN **5/22/1997 in Round Hill, VA** COLLEGE **Appalachian State (NCAA DI, SBC) Spartanburg Methodist (NJCAA)** 

#### CAREER HIGHS

IP (START) IP (RELIEF) 3.0, 7/8/23 at PNS None in MiLB Career PITCHES STRIKEOUTS 55, 7/8/23 at PNS 5, 5/28/23 vs. MTG 10+ K GAMES WALKS None 2, 2x, Last - 7/8/23 at PNS RUNS ALLOWED HITS ALLOWED 5, 5/25/23 vs. MTG 4, 5/25/23 vs. MTG

#### SHUCK FACTS

- Made two appearances with Tiburones de la Guira (Venezuela) during the 2023/24 off-season.
- Pitched professionally in the United States, Germany, Canada and Australia.
- Spends time in the offseason as a special education teacher.
- Donated 72 inches of hair to Wigs for Kids on September 19, 2023... Previously donated 24 inches on June 4, 2019 to Children With Hair Loss... Donates to honor his mother, a two-time cancer survivor.

#### TRANSACTIONS

- Signed by the Brewers on October 2, 2022 as a free agent.

#### 2023

- Made 29 appearances between Double-A Biloxi and High-A Wisconsin... Used as a full-time reliever for the first since college.
- Placed on the 7-Day Injured List on July 13, 2023... Activated on August 26, 2023... Made three appearances over the final month of the season.
- Threw season-high three innings on July 8, 2023 at Pensacola, earned the win.
- Promoted to Double-A Biloxi on May 24, 2024 after throwing a scoreless outing in 10 of 13 appearances with Wisconsin.
- Made first appearance in affiliated baseball on April 7, 2023 at Beloit... Struck out two in a perfect inning to earn the save.

#### 2022

- Split the season between the Gastonia Honey Hunters (Atlantic League) and Guggenberger Legionäre (1. Baseball-Bundesliga).
- Named the 2022 Bundesliga Pitcher of the Year and Most Valuable Player.
- Made seven appearances with Gastonia, all in September.
- Made Atlantic League debut on September 2, 2022, his first appearance in the United States since 2016.

- Made 11 starts with Guggenberger during the regular season, struck out 32 in 20 postseason innings...
   Helped Guggenberger to the 1. BaseballBundesliga Southern League title.
- Led the German Bundesliga with a 0.81 ERA and 105 strikeouts.
- Struck out a season-best 15 batters over eight innings on April 23, 2022 against the Stuttgart Reds.

#### 2021

- Named the 1. Baseball-Bundesliga Pitcher of the Year with the Guggenberger Legionäre after going 9-0 with a 2.52 ERA and 124 strikeouts in 93 innings between the regular season and playoffs.
- Tossed a 126-pitch complete game shutout on May 30, 2021 against Mannheim Tornados.
- Made 1. Baseball-Bundesliga debut on April 4, 2023 against the Tübingen Hawks, struck out six over four scoreless innings.

#### 2019

- Spent the Australian summer with Surfers Paradise in the Greater Brisbane League... Set the singleseason record with 160 strikeouts in 95.2 innings.
- Made deliveries for his host family's cabinet shop as a side-job while playing for Surfers Paradise.
- Made 24 appearances, eight starts with Surfers Paradise.
- Made five starts for the Fredericton Royals in the New Brunswick Senior Baseball League.

#### COLLEGE/AMATEUR

- In 2019, became the Sun Belt's first full-time reliever to win the ERA title since 2014.
- Set the Appalachian State single-season record with 62.0 innings from a reliever in 2019.
- Transferred to Appalachian State after two years at Spartanburg Methodist.

ILWAUKEE Brewers

FORMATIO

ZUZ3 IN REVII

**DPPONENTS** 

SHUCKERS HISTORY

**ILOXI PRO** 

CAR	EER PITCHING																	
YEAR	TEAM (LEVEL)	W	L	ERA	G	GS	GF	CG	SHO	SV	IP	Н	R	ER	HR	BB	SO	HBP
2019	Frederickton (INDY - NE	3BL) 1	3	3.80	5						27.2	30		15		14	27	
	Surfers Paradise (INDY - I	GBL) 6	5	2.82	24	8		0	0	2	95.2	73	39	30	2	38	160	4
2021	Guggenberger (INDY - (	GER) 7	0	1.80	11	10	0	3		0	65.0	40	16	13	3	14	89	5
2022	Guggenberger (INDY - (	GER) 8	1	0.81	12	11	1	0		0	66.2	29	7	6	3	10	105	4
	Gastonia (INDY - ALP	B) O	0	1.28	6	0	0	0	0	0	7.0	4	1	1	0	0	10	0
2023	Biloxi (AA)	2	0	7.97	16	0	6	0	0	0	20.1	26	19	18	4	8	26	3
	Wisconsin (A+)	0	1	2.77	13	0	13	0	0	6	13.0	9	5	4	0	3	15	1
CAREE	R TOTALS (2 yrs.)	24	10	2.65	87	29	20	3	0	8	295.1	211	87	87	12	87	432	17
MILB TOTALS (1 yr.) 2			1	5.94	29	0	19	0	0	6	33.1	35	24	22	4	11	41	4
INDY 1	"OTALS (3 yrs)*	22	9	2.23	58	29	1	3	0	2	262.0	176	63	65	8	76	391	13

\*Complete statistics are not available for Frederickton and Surfers Paradise.

#### THEY SAID IT

"A special memory for me and my mom is, you see me and my long hair, I grow it out in honor of her. She had cancer twice, and what it means to me to be able to donate to a kid or someone who needs hair is just an honor to me. I just love her and want to be able to tell her that."



2024 Shuckers



# 

# ERIC BROWN JR.

BATS **RIGHT** 

THROWS RIGHT

HEIGHT 5'10"

2024 Shuckers

OPENING DAY AGE 23 BORN 12/19/2000 in Bossier City, LA

COLLEGE Coastal Carolina (NCAA DI, Sun Belt)

#### CAREER HIGHS

HITS	RUNS
4, 3x, Last - 9/2/23 at BEL	3, 5x, Last - 8/19/23 vs. GUA
HOME RUNS	MULTI-HR GAMES
1, 9x, Last - 9/2/23 at BEL	None
<sup>RBI</sup>	STOLEN BASES
3, 5x, Last - 9/2/23 at BEL	3, 5/14/23 vs. SB
HIT STREAK	ON-BASE STREAK
8, 5/10-5/19/23	17, 4/23-5/19/23

#### SHUCK FACTS

- Named the 12th-ranked prospect in the Brewers organization by *MLB Pipeline*, 27th by *Baseball America*.
- Was one of eight Brewers prospects selected to play in the 2023 Arizona Fall League with the Surprise Saguaros... Selected for the AFL Fall Stars Game alongside 2023 Shucker Wes Clarke.
- Won the 2023 Arizona Fall League with the Saguaros.
- Highest-ever draft pick out of Coastal Carolina.... First-ever Chanticleer to be selected in the first round.

#### TRANSACTIONS

- Drafted by the Brewers 17th overall in the first round of the 2022 Draft out of Coastal Carolina.

#### 2023

- Promoted to Biloxi on September 12, 2023... Made Double-A debut as a pinch-runner on September 13.
   Finished fifth in the Midwest League with 37 stolen
- Initiated intrinin the widwest League with 37 stolen bases.
   Limited to 63 games with High-A Wisconsin after
- Limited to 63 games with High-A Wisconsin after missing from July 6-August 22, 2023 on the Injured List.
- Reached base in 17 consecutive games from April 23 to May 19, 2023, a career-high.
- Set career-high with three stolen bases on May 14, 2023 against South Bend.

#### 2022

- Smashed first career home run on August 9, 2022 during first game at Class-A at Delmarva.... Set career-high with three RBI.

WEIGHT 190

ACOUIRED 1st Round (27th Overall). 2022 Draft

HIGH SCHOOL Parkway (LA)

AWARDS/HONORS/RANKINGS MLB Pipeline No. 12 Brewers Prospect

2023 Arizona Fall League Champion 2023 Arizona Fall League Fall Star

Baseball America No. 27 Brewers Prospect

HOMETOWN Tucson, AZ

- Promoted to Class-A Carolina on August 8, 2022.
- Tallied first career hit with Rookie-level ACL Brewers Gold on August 4, 2022 against ACL Guardians.

#### COLLEGE/AMATEUR

- Named the 2022 *Perfect Game* and *D1Baseball* Sun Belt Preseason Player of the Year.
- Appeared in 33 games with the Cotuit Kettleers in the Cape Cod Baseball League... Named a CCBL All-Star.
- Named the second-best shortstop and 10th-best overall prospect in Louisiana by *Perfect Game*.
- Named a 2019 Perfect Game/Rawlings Preseason All-American... Selected to the 2018 Perfect Game/ Rawlings Underclassmen High Honorable Mention All-American.
- Appeared in the 2018 Perfect Game National Showcase alongside Padres prospect CJ Adrams, Giants prospect Hunter Barco and Diamondbacks outfielder Corbin Carroll... Named to the National Showcase Top Prospect Team.

CAR	EER BATTING																	
YEAR	TEAM (LEVEL)	G	PA	AB	R	Н	2B	3B	HR	RBI	SB	CS	BB	SO	AVG	OBP	SLG	OPS
2022	Carolina (A)	23	100	84	16	22	4	1	3	7	15	2	11	17	.262	.370	.441	.811
	ACL Brewers Gold (Rk)	4	17	13	7	4	3	0	0	1	4	0	4	4	.308	.471	.539	1.009
2023	Biloxi (AA)	5	8	7	1	0	0	0	0	0	1	0	1	3	.000	.125	.000	.125
	Wisconsin (A+)	63	287	245	48	65	8	0	4	25	37	5	32	48	.265	.362	.347	.709
	Brewers (Rk)	4	15	11	5	2	0	0	2	2	1	0	3	3	.182	.400	.727	1.12
TOTAL	S (2 yrs.)	99	427	360	77	93	15	1	9	35	58	7	51	75	.258	.365	.381	.746



FRONT OFFICE

> Media Formation

IILWAUKEE Brewers

2023 In reviev

**DPPONENT** 

SHUCKERS HISTORY

31LOXI PRO BASEBALL



OPENING DAY AGE 25 BORN 12/3/1998 in Savage, MN HIGH SCHOOL Burnsville (MN)

#### **CAREER HIGHS**

IP (START)	IP (RELIEF)
7.0, 2x, Last - 8/9/22 vs. VIS	<b>2.2, 5/28/23 at EUG</b>
PITCHES	STRIKEOUTS
105, 7/2/21 at VIS	9, 2x, Last - 9/18/21 at STK
10+ K GAMES	WALKS
None	6, 2x, Last - 7/9/21 vs. STK
RUNS ALLOWED	HITS ALLOWED
8, 3x, Last - 8/28/21 at FRE	10, 8/28/21 at FRE

#### PITCH MIX

FASTBALL / CHANGEUP / SLIDER

ACQUIRED Free Agent, 11/29/23

2024

#### SHUCK FACTS

- Has over 800.000 followers on TikTok (@samcarlson33).
- Brother, Max, signed with the Red Sox in 2023 as an Undrafted Free Agent out of North Carolina.
- Took classes in business management at Arizoa State University while being sidelined with Tommy John surgery.
- Committed to the University of Florida prior to signing with the Mariners.
- Highest drafted player to attend Burnsville High School... One of two alumnus drafted directly out of high school.

#### TRANSACTIONS

- Signed by the Brewers as a free agent on November 29.2023.
- Drafted in the second round of the 2017 Draft out of Burnsville High School in Burnsville, MN by the Mariners.

#### 2023

- Made 39 appearances, one start with High-A Everett... Moved to the bullpen for the first time in his career
- Helped the AquaSox reach the Northwest League Championship Series for the first time since 2016.
- Limited left-handed batters to a .169 average (12-71) with a 36% strikeout rate.
- Threw 23 scoreless appearances over his final 26 starting on June 15, 2023... Struck out 43, walked four over 28.1 innings.
- Between August 1, 2023 and the end of the season. had a 2.77 ERA, .159 average and a 71% groundball rate... Struck out 20, walked two in 12 appearances.
- Allowed two hits, no runs, struck out 17 in August, 2023 over 9.1 innings.
- Tallied first professional save on June 15, 2023 at Tri-City.

#### 2022

 Made 16 appearances, 11 starts with Single-A Modesto... Limited to 56.2 innings due to injury.

- Placed on 7-Day Injured List on September 4, 2022... Missed rest of the season.
- Set career-high with seven shutout innings on August 9, 2022 against Visalia.
- Set season-high with eight strikeouts in 5.1 innings on August 3, 2022 at Stockton.
- Made season debut on May 11, 2022 against Inland Empire... Struck out two in first career relief appearance.
- Placed on 7-Day Injured List on April 8, 2022... Activated on May 4.

#### 2021

- Among the Low-A West leaders in innings pitched (4th, 100.0), starts (5th, 19) and strikeouts (6th, 1121.
- Struck out at least eight in five of 19 starts.
- Tied career-high with nine strikeouts in final start of the season on September 18, 2021 at Stockton.
- Set career-high with nine strikeouts over six innings on May 29, 2021 against Visalia.
- Made season debut on May 8, 2021 against Stockton, his first appearance in 1,390 days... Struck out seven, allowed unearned run over four innings.

#### 2019

- Missed entire season due to Tommy John surgery.
- Named the 14<sup>th</sup>-ranked prospect in the Mariners organization by Baseball America.

#### 2018

- Missed entire season due to Tommy John surgery. Underwent surgery on July 2, 2018.
- Named the third-ranked prospect in the Mariners organization by Baseball America.

#### 2017

- Shut down due to minor elbow discomfort after two starts
- Made professional debut on July 13, 2017 at the AZL Royals... Threw a scoreless inning.



#### COLLEGE/AMATEUR

- Selected by Baseball America as the 21<sup>st</sup>-ranked prospect in the 2017 Draft.
- 2017 Minnesota Gatorade High School Player of the Year selection.
- Named Minnesota Mr. Baseball after 53 strikeouts in 34 innings during his senior year... Hit .532 with four home runs.
- Named the top prospect in Minnesota and the fifth-ranked right-handed pitcher in the nation by *Perfect Game*.
- Named a *Perfect Game* Central Region Preseason All-American in 2017.

CAR	EER PITCHING																	
YEAR	TEAM (LEVEL)	W	L	ERA	G	GS	GF	CG	SHO	SV	IP	Н	R	ER	HR	BB	SO	HBP
2017	AZL Mariners (Rk)	0	0	3.00	2	2	0	0	0	0	3.0	4	1	1	0	0	3	1
2018					[	DID NOT	APPE	AR, TOI	MMY JO	HN SU	IRGERY -	-						
2019					[	DID NOT	APPE	AR, TOI	MMY JO	HN SU	IRGERY -	-						
2021	Modesto (A)	6	4	4.77	19	19	0	0	0	0	100.0	107	69	53	7	44	112	13
2022	Modesto (A)	3	3	4.61	16	11	0	0	0	0	56.2	57	31	29	4	24	60	10
2023	Everett (A+)	0	2	5.25	39	1	14	0	0	6	48.0	38	30	28	3	20	61	3
TOTAL	.S (4 yrs.)	9	9	4.81	76	33	14	0	0	6	207.2	206	131	111	14	88	236	27

#### THEY SAID IT

"I just started using social media more back during Covid. I like TikTok, so I started making videos there. Our season was canceled so I wanted to do something fun on the side. At times, it felt a little weird because I was sharing a lot of my life but at the end of the day, it brings kids out to the ballpark now and it makes them excited to meet me. It really is one of the best feelings in the world, to be honest with you."



2024 Shuckers

MILWAUKEE Brewers





# NOAH CAMPBELL

BATS LEFT

THROWS RIGHT

HEIGHT 5'11"

WEIGHT 200

HIGH SCHOOL Cardinal Gibbons (NC)

FROM COLUMBIA TO THE PROS

University of South Carolina.

ACOUIRED Signed as an Undrafted FA on July 9, 2020

Noah Campbell, TJ Shook and Wes Clarke were not only all

teammates with the Biloxi Shuckers during the 2023 season.

the trio also spent their college careers as teammates at the

HOMETOWN Raleigh, NC

OPENING DAY AGE 24 BORN 6/06/1999 in Raleigh, NC COLLEGE South Carolina (SEC)

#### CAREER HIGHS

HITS 3, 10x, last - 7/20/23 at MTG HOME RUNS 2, 6/7/23 at JAX RBI 6,6/7/23 at JAX HIT STREAK 10. 9/3-9/17/21 RUNS 4, 8/21/21 vs. AUG MULTI-HR GAMES 1, 6/7/23 at JAX STOLEN BASES

2, 2x, 7/12/22 at TNS

**ON-BASE STREAK** 

12,8/27-9/17/22

#### SHUCK FACTS

- Played alongside college teammates TJ Shook and Wes Clarke in Biloxi during the 2023 season.
- Has appeared at every position while with the Brewers.
   Eather Daria, played college baceball for North
- Father, Darin, played college baseball for North Carolina from 1986-88 and spent a year with the GCL Indians in 1988.

#### TRANSACTIONS

- Signed by the Brewers as an Undrafted free agent on July 9, 2020 after three years at the University of South Carolina.
- Drafted by the Brewers in the 19th round of the 2017 Draft.... Did not sign and elected to play at South Carolina.

#### 2023

- Appeared in 87 games between Double-A Biloxi and Triple-A Nashville.
- Set career-high with eight home runs... Hit all eight on the road.
- Appeared at four different positions; 1B (13g), 2B (5g), RF (20g), LF (29g).
- One of four Shuckers players to bat leadoff in at least 20 games during the 2023 season.
- Placed on 7-Day Injured List on September 7, 2023... Activated on September 25.
- Promoted to Triple-A Nashville on July 22, 2023 after 22 games back in Biloxi.
- Set career-highs with two home runs, six RBI on June 7, 2023 at Jacksonville.
- Tallied first Triple-A hit on June 3, 2023 at Charlotte.
- Promoted to Triple-A Nashville on May 30, 2023...
- Transferred to Double-A Biloxi on June 12.

#### 2022

- Limited to 60 games in his first full season in Biloxi due to injuries... Missed the final two months of the season on the Injured List with a should injury.
- Strung together a career-high 14-game hit streak from June 7 to June 26.
- Smashed first career home run at Double-A on June 7, 2022 vs. Tennessee.

#### 2021

- Spent the entire season at Class-A Carolina after signing with the Brewers during the COVID-cancelled 2020 MiLB season.
- Finished 2021 in the Top-10 in the Brewers organization in doubles (21), runs (71), on-base percentage (.388), hits (92) and walks (58).
- Along with making 100 appearances as a hitter, made four appearances as a reliver.
- Played all nine positions in on September 19, 2021 against Fayetteville... Earned the save in a 5-2 win.

#### COLLEGE/AMATEUR

- 2019 and 2020 Preseason Third-Team AllAmerican selection by Baseball America.
- Back-to-back Cape Cod Baseball League All-Star with the Yarmouth-Dennis Red Sox... Slashed .365/.456/.636 with a 1.092 OPS over 32 games in 2018... Returned to the Cape and hit .324/.442/.431 with more walks (23) than strikeouts (19) in 2019.
- Represented Team USA at the WBSC U15 World Cup in Mazatlán, Sinaloa, Mexico... Helped Team USA reach the Gold Medal Game against Cuba... Went 6-23 at the World Cup with two stolen bases.
- Played alongside 2022 Shucker Brice Turang, current Reds pitcher Hunter Greene, current Twins outfielder Royce Lewis and former Ole Miss star Doug Nikhazy with Team USA.
- Hit .461 with 67 stolen bases over four years at Cardinal Gibbons HS.
- Invited to the 2016 *Perfect Game* National Showcase and the 2015 *Perfect Game* Junior National Showcase.

OPPONENTS

BILOXI PRO BASEBALL



OFFICE

2024 Shuckers

MEDIA INFORMATION

MILWAUKE BREWERS

2023 IN REVIEW

CAR	EER BATTING																	
YEAR	TEAM (LEVEL)	G	PA	AB	R	Н	2B	3B	HR	RBI	SB	CS	BB	SO	AVG	OBP	SLG	OPS
2021	Carolina (A+)	100	412	341	71	92	21	2	5	53	20	3	58	94	.270	.388	.387	.775
2022	Biloxi (AA)	60	229	195	30	51	15	1	2	22	6	3	31	58	.262	.364	.380	.744
2023	Nashville (AA)	32	90	83	7	18	1	0	2	12	0	1	6	22	.217	.278	.301	.579
	Biloxi (AA)	55	232	188	38	48	9	3	6	28	6	3	40	55	.255	.394	.431	.825
TOTALS	S (3 yrs.)	247	963	807	146	209	46	6	15	115	32	10	135	229	.259	.374	.387	.760



2023 In review

MILWAUKEE Brewers

FRONT OFFICE

2024 Shuckers

MEDIA INFORMATION

OPPONENTS

SHUCKERS HISTORY

BILOXI PRO Baseball





OPENING DAY AGE 22 BORN 7/27/2001 in Bachaquero, Venezuela HOMETOWN Bachaquero, Venezuela ACQUIRED Signed as an International Free Agent, 7/31/17

#### CAREER HIGHS

HTS 4, 6/15/18 vs. DSL TIG HOME RUNS 2, 2x, Last - 8/4/22 vs. KAN RBI 4, 7x, Last - 9/2/23 vs. DE HIT STREAK 9, 7/18-7/29/23 RUNS 3, 3x, Last - 8/4/22 vs. KAN MULTI-HR GAMES 2, Last - 8/4/22 vs. KAN STOLEN BASES 1, 7x, Last - 7/21/23 vs. KAN ON-BASE STREAK 24, 8/10-9/11/22

#### AWARDS/HONORS/RANKINGS

July, 2023 Carolina League Player of the Month July 11, 2021 Arizona Complex League Player of the Week

SHUCKERS

2024

FRON

# SHUCKERS

BILOXI PRO Baseball

#### SHUCK FACTS

- Played with the Aguilas del Zulia in the Venezuelan Winter League during the 2022/23 and 23/24 seasons... Teammates with Brewers' prospect Jackson Chourio.
- One of three players from Bachquero to play professional baseball... Yonny Chirinos is the only player to have reached the majors from Bachquero.

#### TRANSACTIONS

- Signed by the Brewers as an International free agent on July 31, 2017.

#### 2023

- Appeared in 86 games between High-A Wisconsin and Single-A Carolina.
- Finished the year among the Carolina League leaders in BB% (1st, 19.9%), on-base percentage (1st, .438), OPS (2nd, .898), slugging percentage (6th, .460) and average (7th, .291).
- Starting on July 1, 2023, had a .338/.495/.559 slash line with seven home runs, 43 walks and 17 extra base hits over his final 46 games.
- Named the Carolina League Player of the Month in July, 2023 after hitting .429 (21-49) in 17 games with a 1.233 OPS.
- Transferred to Single-A Carolina after 19 games with Wisconsin to start season.

#### 2022

- Reached base in 24 straight games from August 10 to September 11, 2022, a career-high and the longest streak by any 2022 Mudcats player... Had three different on-base streaks of at least 10 games.
- Ended 2022 third in the Carolina League in games played (117) and fifth in walks (69).
- Led the Mudcats in hits (96), runs (60) and walks.

#### 2021

- Split the season between the ACL Brewers Blue and ACL Brewers Gold in the Arizona Complex League.
- Hit safely in eight straight games from July 16 to 29, 2021... Went 12-26 (.462) at the plate over that stretch.
- Named the ACL Player of the Week on July 11, 2021.
- Finished the season fourth among all ACL hitters in walks (30) and ninth in RBI (29).

#### 2019

- Spent 31 games with AZL Brewers Gold in the Arizona League.
- Made 27 of 28 starts at first base... Made one appearance at catcher.

#### 2018

- Appeared in 58 games with the DSL Brewers 1 in the Dominican Summer League.
- Threw out 30% of baserunners (8-27).

CAR	EER BATTING																	
YEAR	TEAM (LEVEL)	G	PA	AB	R	Н	2B	3B	HR	RBI	SB	CS	BB	SO	AVG	OBP	SLG	OPS
2018	DSL Brewers (Rk)	58	218	173	20	44	17	0	2	26	0	0	39	52	.254	.395	.387	.782
2019	AZL Brewers Gold (Rk)	31	128	118	13	24	3	1	1	10	1	0	8	41	.203	.266	.271	.537
2021	ACL Brewers Blue (Rk)	3	13	11	4	5	0	1	3	5	0	0	2	2	.455	.539	1.455	1.993
	ACL Brewers Gold (Rk)	42	159	131	26	37	8	0	2	24	0	0	28	41	.282	.409	.389	.798
2022	Carolina (A)	117	480	405	60	96	13	0	12	55	3	1	69	152	.237	.344	.358	.702
2023	Wisconsin (A+)	19	71	62	7	11	4	0	2	5	1	0	9	24	.177	.282	.339	.620
	Carolina (A)	67	276	213	37	62	13	1	7	34	2	1	55	78	.291	.438	.460	.899
TOTAL	S (5 yrs.)	337	1345	1113	167	279	58	3	29	159	7	2	210	390	.251	.370	.386	.757





OPENING DAY AGE 25 BORN 1/12/1998 in Pueblo Nuevo, Venezuela

HOMETOWN Pueblo Nuevo, Venezuela ACQUIRED Signed as an Intl. Free Agent, 11/11/15

#### CAREER HIGHS

FFICE

2024 SHUCKERS

**FORMATION** 

ILWAUKEE

2023 Review

**DPPONENT** 

SHUCKERS HISTORY

**ILOXI PRO** 

BASEBALI

IP (START)	IP (RELIEF)
8.0, 2x, Last - 8/23/16 at DSL ROC	3.1, 7/5/17 at BIL
PITCHES	STRIKEOUTS
89, 7/10/17 vs. MIS	8, 8/23/16 at DSL ROC
10+ K GAMES	WALKS
None	<b>7, 6/20/17 vs. GTF</b>
RUNS ALLOWED	HITS ALLOWED
8, 8/2/16 at DSL CAR	<b>8, 3x, Last - 9/16/17 at BIL</b>

#### SHUCK FACTS

- One of eight Venezuelan players to appear in a game for the Shuckers in 2023, the most of any country outside the United States.
- Teammates with former Brewer Orlando Arcia's brother Oswaldo and Asdrubal Cabrera with Caribes de Anzoategui in the Venezuelan Winter League during the 2021/22 season.
- Pitched for Venezuela during the 2021 WBSC Olympic Qualifying Tournament.

#### TRANSACTIONS

- Signed by the Brewers as an International free agent on November 11, 2015 out of Venezuela.

#### 2023

- Limited to 11 scoreless appearances due to injury.
   Allowed seven hits over 14 scoreless innings prior to
- injury... Struck out 46% of batters faced. - Limited right-handed hitters to a .136 average (3-22)
- with 13 strikeouts and no walks. One of three Shuckers' pitchers with a strikeout rate above 40% (min. 13.0 IP)... Abner Uribe (46%), Chirino (46%), and Darrell Thompson (43%) ranked second, third and fourth among Southern League pitchers.
- Transferred to the 60-Day Injured List on July 15, 2023... Missed the rest of the season with bruised ribs and a lat strain.
- Struck out five in four innings, three appearances before being placed on the 7-Day Injured List on May 24, 2023.
- Placed on 7-Day Injured List on May 4, 2023... Activated on May 11, 2023.
- Struck out four over two shutout innings at Mississippi in season debut on April 8, 2023.
- Made two appearances with the Brewers during Spring Training.

#### 2022

- Spent entire season with the Shuckers.
- Sixth in the Southern League with 44 appearances.
- Allowed three runs over his first 16 appearances (22.2 innings) with the Shuckers... Started the season with a 12.1 inning scoreless streak... Finished April with a 0.93 ERA in 9.2 innings.
- Pg. 34 / 2024 BILOXI SHUCKERS MEDIA GUIDE 2024 Shuckers

- Limited right-handed batters to a .187 average.
- Threw multiple innings in 15 of 44 appearances.
- Missed two weeks from June 7 to June 21, 2022 on the Injured List.

#### 2021

PITCH MIX

FASTBALL / CURVEBALL / SLIDER

- Made 35 appearances out of the bullpen for High-A Wisconsin.
- Threw multiple innings in 13 of 35 appearances.
- Ended the season 10th in the High-A Central with seven saves.
- In 15 appearances at Neuroscience Group Field at Fox Cities Stadium, owned a 3.13 ERA.
- Struck out a season-high five over 1.2 innings on August 3, 2021 at Beloit.

#### 2019

- Appeared in 22 games between Rookie-level affiliates in the Arizona and Pioneer League.
- Assigned to Rocky Mountain on August 27, 2019... Held opponents scoreless over six innings.
- Limited opponents to a 2.63 ERA over seven appearances in July, 2019.
- Ranked eighth in the AZL with 19 appearances.

#### 2018

- Did not pitch due to an injury.

#### 2017

- Spent season as a reliever and starter for the Helena Brewers in the Pioneer League... Made 11 relief appearances, five starts.
- Made most recent professional start on September
- 6, 2017 at Billings.

#### 2016

- Started 11 games for the DSL Brewers.
- Over the final three starts of the year, allowed three runs over 23.0 innings... Struck out 19 over that span.
- Made professional debut on June 7, 2016 against the DSL Nationals... Struck out six and allowed one run over five innings.

CAR	EER PITCHING																		FRONT
YEAR	TEAM (LEVEL)	W	L	ERA	G	GS	GF	CG	SHO	SV	IP	Н	R	ER	HR	BB	SO	HBP	
2016	DSL Brewers (Rk)	4	4	3.12	11	11	0	0	0	0	57.2	58	25	20	1	14	40	8	-
2017	Helena (Rk)	1	6	6.94	16	11	2	0	0	0	46.2	54	39	36	6	29	44	6	
2018							DID NC	JT APP	EAR, INJ	JURY -									
2019	AZL Brewers Blue (Rk)	2	0	3.74	19	0	1	0	0	0	33.2	32	15	14	0	15	41	4	
	Rocky Mountain (Rk)	0	0	0.00	3	0	1	0	0	0	6.0	2	1	0	0	3	6	0	
2021	Wisconsin (A+)	6	5	3.88	35	0	17	0	0	7	51.0	51	30	22	9	23	75	8	
2022	Biloxi (AA)	3	3	3.29	44	0	15	0	0	3	52.0	44	24	19	4	25	50	9	SH
2023	Biloxi (AA)	0	0	0.00	11	0	9	0	0	0	14.0	7	0	0	0	3	22	0	2024
CAREE	R TOTALS (7 yrs.)	16	18	3.83	139	22	45	0	0	10	261.0	248	134	111	20	112	278	35	2024 Shuckers
			_					_											RS



MEDIA INFORMATION

MILWAUKEE BREWERS

2023 IN REVIEW







BATS **RIGHT** 

THROWS RIGHT

HEIGHT 6'0"

WEIGHT 228

AWARDS/HONORS/RANKINGS

Baseball America No. 19 Brewers Prospect

MLB Pipeline No. 25 Brewers Prospect 2023 MiLB.com Brewers Organizational All-Star 2023 Arizona Fall League Champion 2023 Arizona Fall League Fall Star

OPENING DAY AGE 24 BORN 10/13/1999 in Richmond, VA COLLEGE South Carolina (SEC)

WFS CLARKE

HIGH SCHOOL Liberty Christian Academy (VA) HOMETOWN Richmond, VA ACQUIRED 10th Round (297th Overall), 2021 Draft

August 6, 2023 Southern League Player of the Week

### CAREER HIGHS

HITS	RUNS
4, 9/10/22 vs. MIS	<b>3, 2x, Last - 9/7/23 at BIR</b>
HOME RUNS 3, 9/10/22 vs. MIS	MULTI-HR GAMES 3, Last - 8/2/23 at PNS
RBI	STOLEN BASES
6, 2x, Last - 8/2/23 at PNS	1, 6x, Last - 9/6/23 at BIR
HIT STREAK	ON-BASE STREAK
6, 3x, Last - 9/7-9/13/23	30, 8/10-9/15/23

### SHUCK FACTS

- 2024 Brewers Non-Roster Invite to Spring Training...
   Hit two home runs in debut on February 24, 2024 at San Diego.
- Named the 19th-ranked prospect in the Brewers organization by Baseball America.
- Named the 25th-ranked prospect in the Brewers organization by *MLB Pipeline*.
- Won the 2023 Arizona Fall League championship with the Surprise Saguaros.
- Selected to the 2023 Arizona Fall League Fall Stars Home Run Derby... Current Shuckers hitting coach J.J. Reimer served as the pitcher.
- Spent the 2022/23 offseason training at Powerhouse Sports Training Facility in Lynchburg, Virginia.
- Four of the top 19 picks in 2021 were pitchers Clarke faced in the SEC; Jack Leiter, Kumar Rocker, Will Bednar and Gunnar Hoagland.
- Sister, Madi, played softball at Liberty University.

### TRANSACTIONS

- Selected in the 10th round of the 2021 Draft by the Brewers out of South Carolina.
- Originally selected by the Brewers in the 40th round of the 2018 Draft out of high school.

### 2023

- Appeared in a career-high 118 games with Double-A Biloxi.
- Set career-highs in games played, hits (96), doubles (24), home runs (26), extra-base hits (50), RBI (80), walks (89), on-base percentage (.392), slugging percentage (.498) and OPS (.889).
- Led the Southern League with 26 home runs, one shy of the Shuckers franchise record set by Corey Ray (27) in 2019.
- After the All-Star Break (July 14, 2023), hit 17 home runs, the most in Double-A and tied for the thirdmost in Minor League Baseball... Finished with the second-most in Double-A.
- One of five players in Shuckers franchise history to hit at least 20 home runs in a season.

- Led the Southern League and Double-A, set the Shuckers franchise record with 89 walks.
- Hit eight home runs against the Montgomery Biscuits, tied for the most by any Southern League player since 2005.
- Starting on July 14, 2023, slashed .280/.429/.614 with a 1.042 OPS, a 18.1% BB% and a 173 wRC+ over his final 56 games.
- Reached base in 30 consecutive games from August 10 to September 15, 2023, the second-longest in franchise history (since 2015) and the third-longest this year in the Southern League.
- Named the Southern League Player of the Week on August 7, 2023 after seven extra-base hits in a series against Pensacola.
- Tallied third-career multi-home run game, tied career-high with 6 RBI on August 2, 2023 at Pensacola.

### 2022

- Made a 27 starts at catcher between Biloxi and Wisconsin, the most in his professional and college career.
- Spent final 16 games with Biloxi after being promoted on August 30, 2022.
- Hit five home runs in 67 plate appearances after being promoted to Biloxi.
- Recorded the only three-home run game by a Shucker in 2022 in a 4-4 day with three home runs and 4 RBI on September 10, 2022 against Mississippi... Hit four of his five home runs over a two-day stretch against the M-Braves.
- Smashed his first Double-A home run in his first game at the level at Rocket City on August 31, 2022.
- Recorded a hit in each of his final six games with Wisconsin.
- Hit two grand slams with the Timber Rattlers.
- Missed eight days on the Injured List from July 2-10, 2022.



FFICE

MEDIA ORMATION

2024 SHUCKERS

**AILWAUKEE** Brewers

ZUZ3

OPPONENTS

SHUCKERS HISTORY

ILOXI PRO

### 2021

- Promoted to Single-A Carolina on August 9, 2021 after spending three games with the ACL Brewers Blue.
- Recorded first career hit in professional debut on August 3, 2021 at the ACL Athletics.

### COLLEGE/AMATEUR

- Named to five different 2021 All-American teams... Also named the DH for the All-SEC second team and a Dick Howser Trophy Finalist.
- Tied Florida State's Mat Nelson for the NCAA DI lead with 23 home runs in 57 games as a junior... Nelson was later selected in the same draft as Clarke... 23 home runs were tied for the second-most in a single season with the Gamecocks... Was the ninth Gamecock ever to hit at least 20, and the first since 2009.
- Played summer collegiate baseball with the Lexington County Blowfish in 2020 (Coastal Plain League) and the Waynesboro Generals in 2019 (Valley League).
- Led the Gamecocks with eight home runs during the COVID-shortened 2020 season. -Named the 2018 USA TODAY High School Sports Virginia Player of the Year.
- Won the Virginia 4A state title in 2017 with Liberty Christian Academy.

																		_
CAR	EER BATTING																	
YEAR	TEAM (LEVEL)	G	PA	AB	R	Н	2B	3B	HR	RBI	SB	CS	BB	SO	AVG	OBP	SLG	OPS
2021	Carolina (A)	21	95	68	13	14	3	0	4	19	0	1	21	21	.206	.411	.427	.837
	Brewers Blue (Rk)	3	8	8	1	2	0	0	1	2	0	0	0	0	.250	.250	.625	.875
2022	Biloxi (AA)	16	67	59	9	15	2	0	5	9	0	0	7	21	.254	.328	.542	.871
	Wisconsin (A+)	83	338	273	27	61	19	0	9	52	0	1	57	83	.223	.361	.392	.753
2023	Biloxi (AA)	118	503	398	68	96	24	0	26	80	6	1	89	147	.241	.392	.498	.889
TOTAL	.S (3 vrs.)	241	1011	806	118	188	48	0	45	162	6	3	174	272	.233	.378	.460	.838





### FRONT OFFICE

## RIGHT-HANDED PITCHER

## COLEMAN CROW

BATS RIGHT

THROWS **RIGHT** 

HEIGHT 6'0"

OPENING DAY AGE 23 BORN 12/30/2000 in Concord, GA HIGH SCHOOL Pike County (GA) HOMETOWN Concord, GA ACQUIRED Trade with New York - NL, 12/20/23

WEIGHT 175

### CAREER HIGHS

IP (START) 8.0, 6/25/22 at BIR PITCHES 105, 8/14/21 vs. RC 10+ K GAMES 2, Last - 4/20/23 vs. BLX RUINS ALLOWED 8, 7/16/21 at RC IP (RELIEF) 3.0, 2x, Last - 9/11/22 at MTG STRIKEDUTS 12, 4/20/23 vs. BLX WALKS 4, 4x, Last - 6/25/22 at BIR HITS ALLOWED 11, 8/2/22 vs. TNS

### SHUCK FACTS

- Named the 26th-ranked Brewers prospect by *MLB Pipeline*.
- One of two Brewers prospect with a 60-grade curveball by MLB Pipeline.
- Posted a 1.59 ERA as the youngest pitcher in the 2021 Arizona Fall League.
- Committed to Kennesaw State prior to signing with the Angels.
- One of two Pike County players selected in the 2019 Draft alongside Tristin English.
- First Pike County player since Hunter Strickland in 2007 to be drafted out of high school.

### TRANSACTIONS

- Acquired by the Brewers on December 20, 2023 from the Mets in exchange for Adrian Houser and Tyrone Taylor.
- Acquired by the Mets along with Landon Marceaux on June 24, 2023 from the Angels in exchange for Eduardo Escobar and cash considerations.
- Selected in the 28th Round of the 2019 Draft by the Angels out of Pike County High School (GA).

### 2023

- Placed on the 7-Day Injured List on May 12, 2023... Missed the rest of the season with Tommy John surgery.
- Allowed five runs in 24.0 innings over four starts with Double-A Rocket City.
- Set career-high with 12 strikeouts over six innings on April 20, 2023 against Biloxi.
- Earned a non-roster invite to Spring Training with the Angels... Made four relief appearances.

### AWARDS/HONORS/RANKINGS

MLB Pipeline No. 26 Brewers Prospect June, 2022 Southern League Pitcher of the Month June 26, 2022 Southern League Pitcher of the Week June 12, 2022 Southern League Pitcher of the Week May 22, 2022 Southern League Pitcher of the Week 2021 Arizona Fall League Fall Star

### PITCH MIX

FASTBALL / CURVEBALL / SLIDER / CHANGEUP

### 2022

- Made 23 starts, 24 appearances with Double-A Rocket City... Threw at least six innings in seven starts.
- Ranked among the Southern League leaders in wins (1st, 9), innings (1st, 128.0), strikeouts (2nd, 128), starts (4th, 23) and WHIP (6th, 1.31).
- Named the Southern League Pitcher of the Month for June after a 1.33 ERA in 27.0 innings over four starts.
- Named the Southern League Pitcher of the Week on May 22, June 12 and June 26, 2022.
- Set season-high with eight shutout innings on June 25, 2022 at Birmingham.
- Tossed 7.2 shutout innings on May 22, 2022 at Birmingham with a season-high 97 pitches.

### 2021

- Started 10 games, made three relief appearances in first professional season.
- Set season-high with 10 strikeouts on July 10, 2021 against Visalia.
- Made professional debut on June 27, 2021 with Inland Empire.

### AMATEUR

- Named a 2019 *Perfect Game* Southeast Region Preseason All-America Honorable Mention.

CAR	EER PITCHING																	
YEAR	TEAM (LEVEL)	W	L	ERA	G	GS	GF	CG	SHO	SV	IP	Н	R	ER	HR	BB	SO	HBP
2021	Inland Empire (A)	4	3	4.19	13	10	0	0	0	0	62.1	68	39	29	7	29	62	4
2022	Rocket City (AA)	9	3	4.85	24	23	0	0	0	0	128.0	133	72	69	20	35	128	9
2023	Rocket City (AA)	2	0	1.88	4	4	0	0	0	0	24.0	9	5	5	3	6	31	0
TOTAL	S (3 yrs.)	15	6	4.33	41	37	0	0	0	0	214.1	210	116	103	30	70	221	13



2024 SHUCKERS

> MEDIA Formatioi

**ILWAUKEE** BRFWFRS

> ZUZ: IN REVI

**DPPONENTS** 

SHUCKERS

BILOXI PRO BASEBALL

TS

NOI



## TERENCE **doston**

BATS LEFT

THROWS RIGHT

HEIGHT 5'10"

WEIGHT 160

HOMETOWN Tampa, FL

**ON THE FOOTBALL FIELD** 

OPENING DAY AGE 23 BORN 9/22/2000 in Tampa, FL HIGH SCHOOL Hillsborough (FL)

**CAREER HIGHS** 

HITS	RUNS
3. 4x. Last - 9/8/22 vs. MIS	3, 8/2/21 vs. CUB
HOME RUNS	MULTI-HR GAMES
2, 9/8/22 vs. MIS	1, 9/8/22 vs. MIS
RBI	STOLEN BASES
4, 9/8/22 vs. MIS	4, 6/30/19 at ANG
HIT STREAK	ON-BASE STREAK
10, 9/3-9/17/21	12, 8/27-9/17/22

### SHUCK FACTS

- Originally committed to play football and baseball at West Virginia on scholarship prior to signing with the Brewers.
- Was a three-star wide receiver out of high school ... Had offers from Cincinnati, Maryland, Minnesota, North Carolina and Stanford.

### TRANSACTIONS

Selected in the 22nd round of the 2019 Draft by the Brewers out of Hillsborough High School in Tampa, Florida.

### 2023

- Appeared in a career-high 63 games with High-A Wisconsin... Set career-highs in stolen bases (16), RBI (21) and extra-base hits (8).
- Placed on the 7-Day Injured List on August 25, 2023... Activated on September 1.
- Hit .375 over 15 games in July... Stole seven bases.

### 2022

- After hitting one home run in his previous 101 games, hit two on September 8, 2022 against Mississippi... Hit an eighth inning home run off Justin Yeager, who the Brewers later acquired in a three-team trade that saw them also acquire William Contreras.
- Promoted back to Biloxi on August 2, 2022 after just seven games with the Timber Rattlers.
- Assigned to High-A Wisconsin on July 11, 2022
- Scored the game winning run after entering the game as a pinch-runner on June 12, 2022 against Tennessee
- Hit a walk-off single on May 26, 2022 against Montgomery in the tenth inning for his first Double-A hit.
- Promoted to Biloxi on May 19, 2022 from the ACL Brewers Gold

### CAREER BATTING YFAR TEAM (LEVEL) PΔ ΔR SO ORF OPS G 2B 3B HR RRI SB CS. RR AVG SI G R 2019 Brewers Blue (Rk) 13 55 45 8 10 3 0 3 12 3 7 19 222 .364 .289 653 2020 Nerds (INDY - CHAMP) 15 53 45 6 5 n n Λ 3 4 Λ 6 14 111 231 111 342 2021 Brewers Blue (Rk) 16 54 39 10 9 2 0 1 5 1 9 9 .231 .434 .282 716 Brewers Gold (Rk) 25 92 75 17 22 1 0 1 7 4 3 14 17 293 .424 .347 .771 2022 Biloxi (AA) 47 130 116 17 32 2 0 2 13 5 2 11 35 .276 349 345 694 Wisconsin (A+) 7 23 22 3 4 0 0 0 0 0 0 1 6 .182 .217 .182 399 Wisconsin (A+) 191 28 48 16 3 16 35 .251 319 309 186 130 48 244 296 TOTALS (5 yrs.) 618 533 89 14 Δ 46 12 64 135 344 640 1 MILB TOTALS (4 yrs.) 171 565 488 83 125 14 1 4 45 42 12 58 121 256 .354 .314 .668 INDY TOTALS (1 yr.) 0 0 0 3 6 15 53 45 6 5 4 п 14 111 231 342 111

SHUCKERS 2024

OPPONENTS



Pg. 39 / 2024 BILOXI SHUCKERS MEDIA GUIDE
2024 SHUCKERS

2021 Split time between both Brewers Arizona Complex League affiliates.

Coming out of high school, Doston received 18 different offers from NCAA DI FBS programs, including six Power Five programs.

ACQUIRED 22nd Round (673rd Overall), 2019 Draft

- Finished the season by slashing .417/.475/.528 with a 1.003 OPS over his final 10 games.
- Hit first professional home run on September 6, 2021 at the ACL Rangers.

### 2020

Appeared in 15 games with the Nerds™ Herd in the City of Champions Cup, an independent league put on by the Frontier League's Joilet Slammers.

### 2019

- Made 13 appearances with the AZL Brewers Blue after being selected by the Brewers. Only player on the AZL Brewers Blue with 10-plus
- stolen bases in less than 20 games... Stole 12 bases in 13 games
- Tallied first professional hit on June 20, 2019 against the AZL Nationals.

### AMATEUR

- Played baseball, football and ran track at Hillsborough High School... Competed in the long and triple jump competitions.
- Named a 2019 Perfect Game Honorable Mention Preseason All-American.
- Had five receiving touchdowns and two kickoff return touchdowns during his senior year.

## OUTFIELDER





2024 SHUCKERS

FRONT

FORMATIO

**DPPONENT** 

# SHUCKERS HISTORY

BILOXI PRO BASEBALL



Pg. 40 / 2024 BILOXI SHUCKERS MEDIA GUIDE 2024 SHUCKERS

OPENING DAY AGE 22

BORN 11/20/2001 in Santo Domingo, Dominican Republic

### CAREER HIGHS 4, 7/21/22 vs. ATH

3, 7/23/19 vs. DSL CARR

6, 6/18/22 vs. BRWG

HITS

RRI

HOME BUNS

HIT STREAK

RUNS 3, 3x, Last - 8/19/21 vs. ROYB MULTI-HR GAMES 1, 7/23/19 vs. DSL CARR STOLEN BASES 3, 2x, Last - 8/6/21 vs. ANG ON-BASE STREAK 12,8/24-9/9/22

### SHUCK FACTS

8,7/18-7/26/19

Part of the same international signing class as Abner Uribe, who became the first 2023 Shuckers player to reach MLB.

### TRANSACTIONS

Signed as an International Free Agent on June 3, 2022.

### 2023

- Split time between High-A Wisconsin, Single-A Carolina and Rookie-level ACL Brewers... Appeared in 71 games, the most in a season since 72 with the DSL Brewers in 2019.
- Hit .263 (10-38) with five walks and five stolen bases in final 12 games after being activated from the Injured List.
- Placed on 7-Day Injured List on July 27, 2023... Sent on a rehab assignment to ACL Brewers on August 17... Activated on August 22.
- Placed on 7-Day Injured List on June 30, 2023... Activated on July 26, 2023.
- Hit walk-off single on May 31, 2023 against Peoria to cap off a six-run comeback win.
- Promoted to High-A Wisconsin on May 2, 2023 after 17 games with Single-A Carolina.
- Appeared in four games, went 1-3 with two walks during Brewers Spring Training.

## ACQUIRED Signed as an Intl. Free Agent, 7/2/18 WINNING A TITLE!

HOMETOWN Santo Domingo Este, Dominican Republic

Fernández appeared in the final four games of the regular season for the ACL Brewers on rehab assignment. The ACL Brewers went on to win the 2023 Arizona Complex League Championship, the organization's first AZL/ACL title since 2010.

### 2022

- Appeared in 65 games between Rookie-level ACL Brewers Blue and Single-A Carolina.
- Finished the Arizona Complex League season eighth in isolated power (.239).
- Promoted to Carolina on July 26, 2022... Tallied two hits in debut on July 27 at Fayetteville.
- Set career-high with six RBI on June 18, 2022 against ACL Brewers gold.

### 2021

Spent season with ACL Brewers Gold... Appeared in 40 games.

### 2019

- Played in a career-high 72 games with the DSL Brewers.
- Led the Dominican Summer League with 11 home runs, a career-best.
- Set career-high with three home runs on July 23, 2019 against DSL Cardinals Red... One of 10 DSL players since 2005 to hit three home runs in a game.

CAR	EER BATTING																	
YEAR	TEAM (LEVEL)	G	PA	AB	R	Н	2B	3B	HR	RBI	SB	CS	BB	SO	AVG	OBP	SLG	OPS
2019	DSL Brewers (Rk)	72	302	266	48	57	9	0	11	31	15	5	29	98	.214	.301	.372	.674
2021	ACL Brewers Gold (Rk)	40	153	130	25	27	1	1	6	19	11	4	21	58	.208	.327	.369	.696
2022	Carolina (A)	34	139	123	16	31	5	2	3	13	6	3	12	52	.252	.331	.398	.729
	ACL Brewers Blue (Rk)	31	124	113	21	29	10	1	5	17	4	0	11	51	.257	.323	.496	.818
2023	Wisconsin (A+)	50	183	165	23	38	8	1	3	19	9	2	16	71	.230	.306	.346	.652
	Carolina (A)	17	65	52	11	12	3	0	1	1	2	2	12	22	.231	.385	.346	.731
	ACL Brewers (Rk)	4	15	12	1	3	1	0	0	2	2	0	2	3	.250	.333	.333	.667
TOTAL	OTALS (4 yrs.)		981	861	145	197	37	5	29	102	49	16	103	355	.229	.319	.384	.704



## DAVID GARCÍA

BATS SWITCH

THROWS RIGHT

HEIGHT 5'10"



OPENING DAY AGE 24 BORN 2/6/2000 in Caracas, Venezuela

### CAREER HIGHS

HITS 5, 8/10/18 at A-BRW HOME RUNS 2, 2x, Last - 5/19/22 vs. CC 4. 5x. Last - 8/18/23 vs. TUL HIT STREAK 7, 2x, Last - 5/22-6/1/21

RUNS 4, 6/17/22 vs. A-PAD MULTI-HR GAMES 2, Last - 5/19/22 vs. CC STOLEN BASES 1, 5x, Last - 7/21/23 vs. SA **ON-BASE STREAK** 23, 7/18-8/20/19

### SHUCK FACTS

- Teammates with 2023 Shucker Carlos D. Rodriguez in 23/24 with Navegantes del Magallanes in the Venezuelan Winter League... Appeared in five games.
- Did not start catching until six months after signing first professional contract with Texas in 2016.

### TRANSACTIONS

- Signed by the Brewers as an free agent on December 26, 2023.
- Re-signed with Texas on December 1, 2021.
- Added to the 40-Man roster on February 24, 2020.
- Signed with Texas as an International free agent on July 2, 2016.

### 2023

- Appeared in 48 games between Double-A Frisco and Rookie-level ACL Rangers.
- Threw out 41% (13-32) of baserunners with Frisco in 36 games at catcher.
- Sent on a rehab assignment with ACL Rangers on July 3, 2023... Activated from Injured List on July 14.
- Placed on the 7-Day Injured List on April 29, 2023.
- Earned a non-roster invite to Spring Training.

### 2022

- Appeared in 70 games between Double-A Frisco and Rookie-level ACL Rangers... Appeared in 66 games with Frisco.
- Helped Frisco win second Texas League title in franchise history, first since 2004.
- Sent on a rehab assignment with ACL Rangers on June 16, 2022... Activated from Injured List on June 21.
- Placed on the 7-Day Injured List on May 31, 2022.

- Smashed two home runs on May 19, 2022 against Corpus Christi.
- Set season-high with four RBI on April 9, 2022 against Arkansas... Tied mark on June 24 at Arkansas.

### 2021

- Appeared in a career-high 83 games with High-A Hickory... Started 70 games at catcher. - Threw out 35% (27-77) of baserunners.

WEIGHT 201

ACQUIRED Signed as a Free Agent, 12/26/23

2019 Northwest League Post-Season All-Star 2019 Northwest League Mid-Season All-Star

HOMETOWN Caracas, Venezuela

AWARDS/HONORS/RANKINGS

2022 Texas League Champion

### 2019

- Appeared in 48 games with Short Season-A Spokane Indians
- Named a 2019 Northwest League Post-Season and Mid-Season All-Star.
- Finished the season eighth in the Northwest League with 14 doubles.
- Reached base in 23 straight games between July 18 and August 20, 2019.
- Set career-high with two home runs on July 19, 2019 against Vancouver.

### 2018

- Appeared in 34 games with the AZL Rangers in first professional season in the United States.
- . Set career-high with five hits on August 10, 2018 at the AZL Brewers.

### 2017

- Appeared in 58 games with the DSL Rangers 2.
- Threw out 41% (26-64) of baserunners Made professional debut o June 3, 2017 against DSL Phillies White... Went 2-5 with a double and home run.

CAREER BATTING
----------------

CAR	EER BATTING																	
YEAR	TEAM (LEVEL)	G	PA	AB	R	Н	2B	3B	HR	RBI	SB	CS	BB	SO	AVG	OBP	SLG	OPS
2017	DSL Rangers 2 (Rk)	58	222	186	27	40	7	1	1	26	1	0	25	49	.215	.321	.280	.601
2018	AZL Rangers (Rk)	34	129	119	10	32	8	0	1	20	0	1	9	26	.269	.320	.361	.682
2019	Spokane (A-)	48	208	184	33	51	14	0	5	29	1	1	21	42	.277	.351	.435	.786
2021	Hickory (A+)	83	325	301	36	77	13	0	5	40	0	0	18	78	.256	.299	.349	.647
2022	Frisco (AA)	66	262	237	26	54	11	1	5	36	0	1	18	66	.228	.295	.346	.641
	ACL Rangers (Rk)	4	17	12	5	3	2	0	0	3	0	0	4	3	.250	.471	.417	.887
2023	Frisco (AA)	42	150	122	22	24	3	0	2	15	1	0	23	49	.197	.340	.271	.611
	ACL Rangers (Rk)	6	25	17	9	7	1	1	0	3	2	0	3	1	.412	.600	.588	1.188
TOTAL	S (6 yrs.)	341	1338	1178	168	288	59	3	19	172	5	3	121	314	.245	.324	.348	.672



FRON

SHUCKERS

MEDIA INFORMATION

BREWERS

2024

**OPPONENT** 

BILOXI PRO BASEBALL



OPENING DAY AGE 21 BORN 7/10/2002 in Duaca, Venezuela HOMETOWN Duaca, Venezuela ACQUIRED Signed as an Intl. Free Agent, 7/10/18

### THE YOUNG AND RESTLESS

Garcia is one of 98 players since the start of the 2019 season to record at least 40 plate appearances in the Dominican Summer League at the age of 16.

SHUCK FACTS

CAREER HIGHS

2, 9/9/22 vs. BEL

6.7/19/21 vs. PAD

8,6/10-6/19/22

4, 3x, Last - 4/17/22 at FBG

HITS

RBI

HOME RUNS

HIT STREAK

Appeared in three games with Cardenales de Lara during the 2023/24 offseason in the Venezuelan Winter League.

RUNS

MULTI-HR GAMES

STOLEN BASES

**ON-BASE STREAK** 

2.7/13/22 vs. DEL

11, 6/10-6/23/22

3, 6x, Last - 8/24/22 vs. LAN

1, Last - 9/9/22 vs. BEL

- Spent time during the 2020 season at the Brewers Alternate Training Site in Appleton, Wisconsin.
- Was a Non-Roster Invite to Brewers Spring Training in 2020.
- Made professional debut in the Dominican Summer League at 16 years-old.

### TRANSACTIONS

Signed by the Brewers as an International free agent on July 10, 2018 out of Venezuela.

### 2023

- Appeared in 80 games with High-A Wisconsin.
- Had a .252/.314/.419 slash line with a .733 OPS at Neuroscience Group Field at Fox Cities Stadium, the home of the Wisconsin Timber Rattlers.
- Hit .310 (9-29) in final seven games after being activated from the 7-Day Injured List.
- Placed on the 7-Day Injured List on August 9, 2023... Activated on August 25.
- Placed on the 7-Day Injured List on July 19, 2023... Activated on July 26.
- Set season-high with three RBI on April 12, 2023 against Peoria... Tied on May 12 against South Bend.
- Entered season as the 23rd-ranked Brewers prospect by MLB Pipeline, 29th by Baseball America.

### 2022

Set career-high with 111 games played between Single-A Carolina and High-A Wisconsin... Played over 50 games for first time in career.

- Promoted to High-A Wisconsin on August 5, 2022 after 85 games at Single-A Carolina.
- Set career-highs in games played (111), hits (117), runs (54), home runs (15), extra-base hits (34), RBI (65) and stolen bases (15).
- Was fourth on the Mudcats with 10 home runs.
- Tallied his first career multi-home run game in the final game of the Timber Rattlers season on September 9, 2022 against Beloit.
- Over his final 29 games (after August 1, 2022), did not draw a walk over his final 120 plate appearances.
- Tallied a hit in eight straight games, a career-high, from June 10 to 19, 2022.

### 2021

- Appeared in 46 games between Rookie-level ACL Brewers Blue and Gold and Single-A Carolina.
- Promoted to Single-A Carolina on September 7, 2021. Set career-high with six RBI on July 19, 2021 against
- the ACL Padres. Collected a hit in nine of his first 11 games to start the year in the Arizona Complex League.

### 2019

- Limited to 10 games due to an ankle injury
- Placed on the 60-Day Injured List on July 10, 2019... Activated off the Injured List on September 8, 2019.
- Collected a hit in seven of his first eight career games.
- Made professional debut on June 1, 2019 against DSL Cardinals Red

CAR	EER BATTING																	
YEAR	TEAM (LEVEL)	G	PA	AB	R	Н	2B	ЗB	HR	RBI	SB	CS	BB	SO	AVG	OBP	SLG	OPS
2019	DSL Brewers (Rk)	10	40	32	6	10	2	0	1	3	1	1	6	9	.313	.450	.469	.919
2021	Carolina (A)	10	42	33	8	11	4	0	0	7	1	0	6	13	.333	.452	.455	.907
	ACL Brewers Blue (Rk)	3	14	13	3	5	2	0	1	3	0	1	1	2	.385	.429	.769	1.198
	ACL Brewers Gold (Rk)	33	136	122	24	29	10	3	3	24	2	2	9	40	.238	.316	.443	.759
2022	Wisconsin (A+)	26	108	105	11	26	3	0	5	17	1	0	0	40	.248	.269	.419	.688
	Carolina (A)	85	372	347	43	91	13	3	10	48	14	2	19	122	.262	.309	.404	.713
2023	Wisconsin (A+)	80	329	298	36	62	13	5	4	29	10	2	26	106	.208	.280	.326	.605
TOTAL	S (4 yrs.)	247	1041	950	131	234	47	11	24	131	29	8	67	332	.246	.309	.395	.704



Pg. 42 / 2024 BILOXI SHUCKERS MEDIA GUIDE 2024 SHUCKERS

ILWAUKEE

**FORMATIO** 

REVIEV 2023

**DPPONENT** 

SHUCKERS HISTORY

BASEBALL



OPENING DAY AGE 27 BORN 1/4/1997 in Murfreesboro, TN COLLEGE Murray State (NCAA DI, OVC), Alabama (NCAA DI, SEC), Walters State (NJCAA)

### **CAREER HIGHS**

IP (START) IP (BELIEF) No MiLB Starts 4.0. 8/12/23 vs. DAY PITCHES STRIKEDUTS 70. 8/12/23 vs. DAY 6. 2x. Last - 9/9/23 vs. CR 10+ K GAMES WALKS None in MiLB 4, 8/8/23 vs. DAY PLING ALLOWED LITS ALLOWED 2, 5x, Last - 8/23/23 vs. QC 5, 8/12/23 vs. DAY

### AWARDS/HONORS/RANKINGS

ACOUIRED Signed as a Free Agent. 6/2/23

HIGH SCHOOL Cascade (TN)

HOMETOWN Shelbyville, TN

2023/24 Australian Baseball League Relief Pitcher of the Year

### PITCH MIX

FASTBALL / CURVEBALL

- One of 13 former Walters State pitchers active in MiLB... Includes current Angels' reliver Ben Joyce.
- Spent the 2023/24 offseason with the Brisbane Bandits in the Australian Baseball League... Struck out 50, allowed one earned run in 22.2 innings... Led the ABL with a 62% strikeout rate (min. 20 IP)... Named the 23/24 ABL Relief Pitcher of the Year.

### TRANSACTIONS

 Signed by the Brewers as a free agent on June 2, 2023 from the Gateway Grizzlies (Froniter League).

### 2023

- Made 21 appearances with High-A Wisconsin in first season in affiliated ball.
- Limited right-handed batters to a .183 AVG, .560 OPS and a 33% strikeout rate.
- Set season-high with six strikeouts over 3.1 scoreless innings on August 18, 2023 at Cedar Rapids... Tied season-high on September 9 against Cedar Rapids.
- Allowed one earned run, struck out 17 over 14.1 innings, 7 appearances in July.
- Earned first MiLB save on June 28 against Quad Cities with two strikeouts over three scoreless innings.
- Earned the win on June 7, 2023 in Brewers' organizational debut against West Michigan.
- Made four scoreless appearances with Gateway prior to being signed by the Brewers.

### 2022

- Split time between the rotation and the bullpen with Gateway... Made 26 relief appearances, six starts.

- Second among all qualified pitchers in the Frontier League with 12.7 strikeouts per nine.
- Set career-high with 97 strikeouts in 68.2 innings.
   Held a 2.67 ERA with 67 strikeouts over 29.2 innings in 26 relief appearances.
- in 26 relief appearances.
  Set season-high with 7.2 innings on May 28, 2022 at Ottawa.

### 2021

- Struck out at least 10 in three starts, including backto-back on August 7 at Florence and August 14, 2022 against Schaumburg.
- Earned complete game win on August 7, 2021 at Florence... Struck out 11 over seven innings in a 7-2 win.
- Made professional debut on July 3, 2022 against Evansville.
- Signed with Gateway after finishing his college career at Murray State.

### COLLEGE/AMATEUR

- Spent time at Murray State, Alabama and Walters State Community College.
- Led the Ohio Valley Conference with two complete games in 2021 as a graduate student... Threw a nine-inning complete game shutout on April 18, 2021 at Belmont.
- Transferred to Murray State after 18 appearances, seven starts at Alabama in 2018.
- Earned First Team All-TCCAA honors at Walters State in 2017... Went 9-0 with 72 strikeouts in 45.0 innings.

	'OTALS (1 yr.) 'OTALS (3 yrs.)	3 11	1 5	2.22 4.35	21 48	0 18	5 0	0	0	3	44.2 142 2	34 130	14 74	11 69	3 28	25 43	59 175	0
	R TOTALS (3 yrs.)	14	6	3.84	69	18	5	1	0	9	187.1	164	88	80	31	68	234	3
	Gateway (FL - INDY)	0	0	0.00	4	0	0	0	0	2	4.0	0	0	0	0	1	6	0
2023	Wisconsin (A+)	3	1	2.22	21	0	5	0	0	3	44.2	34	14	11	3	25	59	0
2022	Gateway (FL - INDY)	6	2	4.72	32	6	0	0	0	4	68.2	56	37	36	14	19	97	1
2021	Gateway (FL - INDY)	5	3	4.24	12	12	0	1	0	0	70.0	74	37	33	14	23	72	3
YEAR	TEAM (LEVEL)	W	L	ERA	G	GS	GF	CG	SHO	SV	IP	Н	R	ER	HR	BB	SO	HBF



2023 IN REVIEW

FRON

SHUCKERS

MEDIA INFORMATION

BREWERS

2024

HISTORY

BILOXI PRO BASEBALL

## FFICE

### **RIGHT-HANDED PITCHER**

## LOGAN HENDERSON

BATS RIGHT

THROWS RIGHT

HEIGHT 5'11"

2024 SHUCKERS

FORMATIO

OPENING DAY AGE 22 BORN 3/2/2002 in Houston, TX COLLEGE McLennan Community College (NJCAA)

### **CAREER HIGHS**

IP (START)	IP (RELIEF)
6.0, 3x, Last - 9/2/23 vs. DE	No Relief Appearances
PITCHES	STRIKEOUTS
96, 7/15/23 at MB	10, 9/2/23 vs. DE
10+ K GAMES	WALKS
1, 9/2/23 vs. DE	4, 3x, Last - 8/19/23 at KAN
RUNS ALLOWED	HITS ALLOWED
<b>5, 6/14/23 at AUG</b>	<b>5, 2x, Last - 8/26/23 vs. COL</b>

### SHUCK FACTS

- Named the 17th-ranked prospect in the Brewers organization by MLB Pipeline. 21st by Baseball America.
- Named by Baseball America and MLB Pipeline as the Brewers prospect with the Best Control and Best Changeup.
- Attended McLennan Community College, the same junior college as former MLB outfielder Jay Buhner and former fourth overall pick Craig McMurty.
- Won the 2021 NJCAA DI World Series with McLennan Community College over Central Arizona.
- One of eight Cinco Ranch alumni to be selected in the MLB Draft.

### TRANSACTIONS

 Selected by Brewers in the fourth round of the 2021 Draft out of McLennan Community College.

### 2023

- Made 18 starts with Single-A Carolina... Helped Mudcats reach the Carolina League Playoffs for the first time in franchise history.
- Struck out at least eight in seven of his final 12 starts... Posted a 2.29 ERA.
- Limited right-handed batters to a .168 average (22-131) and a 41% strikeout rate.
- Struck out 10 on September 2, 2023 against Down East... Became the first Mudcats pitcher in 2023 to reach 10-plus strikeouts in an outing.
- Set career-high with six innings on July 22, 2023 against Kannnapolis... Tied mark on August 5 at Fayetteville and September 2 against Down East.

### HIGH SCHOOL Cinco Ranch (TX) HOMETOWN Houston, TX ACOUIRED 4th Round (116th Overall), 2021 Draft

### AWARDS/HONORS/RANKINGS

WEIGHT 194

MLB Pipeline No. 17 Brewers Prospect Baseball America No. 21 Brewers Prospect Baseball America, MLB Pipeline Brewers System Best Control Baseball America, MLB Pipeline Brewers System Best Changeup

### PITCH MIX

### FASTBALL / SLIDER / CHANGEUP

### 2022

- Limited to seven starts after non-Tommy John elbow surgery prior to the season.
- Set career-highs in pitches (63) in his final start of the year at Myrtle Beach.
- Promoted to Single-A Carolina on August 16, 2022.
- Made professional debut on August 6, 2022 at ACL Brewers Gold.
- Sent to ACL Brewers Blue on a rehab assignment on August 6, 2022.
- Placed on the 60-day Injured List on June 1, 2022.

### COLLEGE/AMATEUR

- Struck out 169 batters in 97.2 innings in 2021 with McLennan CC.
- Led all NJCAA DI pitchers in innings pitches (97.2) and strikeouts (169).
- Over his final seven starts, struck out 90 batters in 48.1 innings (16.8 K/9).
- In two starts at the 2021 NJCAA DI World Series, allowed one run over 16 innings with 31 strikeouts.
- Struck out 17 over eight innings on June 4, 2022 against Central Arizona in the NJCAA DI World Series Championship game.
- Named the 14th-best shortstop in Texas out of high school by Perfect Game.
- Selected by Perfect Game as a 2020 Preseason All-American.

CAR	EER PITCHING	

CAR	EER PITCHING																	
YEAR	TEAM (LEVEL)	W	L	ERA	G	GS	GF	CG	SHO	SV	IP	Н	R	ER	HR	BB	SO	HBP
2022	Carolina (A)	0	1	4.63	5	5	0	0	0	0	11.2	14	6	6	0	6	18	1
	ACL Brewers Blue (Rk)	0	0	0.00	2	2	0	0	0	0	2.0	1	0	0	0	0	5	1
2023	Carolina (A)	4	3	2.75	18	18	0	0	0	0	78.2	50	25	24	8	26	106	2
CAREE	R TOTALS (2 yrs.)	4	4	2.92	25	25	0	0	0	0	92.1	65	31	30	8	32	129	4



2023 Review

**DPPONENTS** 

SHUCKERS HISTORY

BASEBALL



**RIGHT-HANDED PITCHER** 

## JOSEPH HERNANDEZ

BATS RIGHT

THROWS RIGHT

HEIGHT 5'11"

WEIGHT 150

OPENING DAY AGE 23 BORN 6/15/2000 in Cotui, Dominican Republic

### CAREER HIGHS

IP (START) 6.0, 8/5/22 at STK PITCHES 95, 8/2/22 at STK 10+ K GAMES 3. Last - 8/23/22 vs. SJ BUINS ALLOWED 7, 8/17/22 at RC

IP (RELIFE) 4.1, 5/12/22 vs. IE STRIKEOUTS 12.6/28/22 at SJ WAI KS 5. 2x. Last - 5/29/23 vs. 0C HITS ALLOWED 7, 2x, Last - 8/17/22 at RC

### SHUCK FACTS

- Won the 2023 Arizona Fall League championship with the Surprise Saguaros... Made five appearances, two starts.

### TRANSACTIONS

- Acquired by the Brewers on January 7, 2023 from Seattle in exchange for Justin Topa.
- Signed by the Mariners as an International free agent on July 2, 2017 out of the Dominican Republic.

### 2023

- Made 12 appearances, 10 starts with High-A Wisconsin during first season in Brewers organization.
- Limited right-handed batters to a .141 average (14-99) with 23 strikeouts.
- Activated on August 23, 2023 after three appearances, 7.1 innings with the ACL Brewers.
- Placed on the 7-Day Injured List on June 1, 2023... Sent on a rehab assignment to the ACL Brewers on August 8.
- Set season-high with six shutout innings on April 19, 2023 at Ouad Cities.
- Made Brewers organizational debut on April 7, 2023 at Beloit ... Struck out six in four innings.

### 2022

Named the 2022 California League Pitcher of the Year after leading the league in strikeouts (143) and WHIP (1.14), second in wins (9) and starts (22), third in ERA (3.39) and fourth in innings pitched (116.2).

CAR	EER PITCHING																	l .
YEAR	TEAM (LEVEL)	W	L	ERA	G	GS	GF	CG	SHO	SV	IP	Н	R	ER	HR	BB	SO	HBP
2018	DSL Mariners (Rk)	3	2	4.62	15	6	2	0	0	1	39.0	38	29	20	4	22	42	6
2019	DSL Mariners (Rk)	0	1	6.00	4	0	1	0	0	0	6.0	8	8	4	0	6	5	1
2021	Arkansas (AA)	0	1	13.50	1	1	0	0	0	0	4.0	7	6	6	2	1	4	2
	ACL Mariners (Rk)	4	0	4.35	10	4	2	0	0	0	31.0	25	18	15	2	18	49	3
2022	Modesto (A)	9	5	3.39	24	22	1	0	0	0	116.2	79	47	44	10	54	143	21
2023	Wisconsin (A+)	2	3	4.02	12	10	0	0	0	0	47.0	34	24	21	4	30	34	7
	ACLBrewers (Rk)	1	0	4.91	3	1	0	0	0	0	7.1	6	4	4	1	5	7	0
CAREE	ER TOTALS (5 yrs.)	19	12	4.09	69	44	6	0	0	1	251.0	197	136	114	23	136	284	40

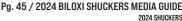
SHUCKERS 2024

MEDIA INFORMATION

BREWERS

HISTORY

BILOXI PRI BASEBALI





HOMETOWN Cotui, Dominican Republic ACQUIRED Trade with Seattle, 1/7/23

### AWARDS/HONORS/RANKINGS

2023 Arizona Fall League Champion 2022 California League Pitcher of the Year 2022 California League Postseason All-Star August 28, 2022 California League Pitcher of the Week

### PITCH MIX

FASTBALL / CHANGEUP / SLIDER

- Second in the Mariners' organization in wins and strikeouts, ninth in innings pitched.
- Named to the 2022 California League Postseason All-Star Team.
- Allowed two runs or less in 18 of 22 starts (82%).
- Struck out a career-high 12 batters over five innings on June 28, 2022 at San Jose.
- Entered the year as the 30th-ranked prospect in the Mariners system.

### 2021

- Made final start of the year on September 12, 2021 at Springfield.
- Promoted to Double-A Arkansas on September 12, 2021.
- Made nine appearances and three starts with the ACL Mariners.
- With the ACL Mariners, allowed two runs or less in all four starts.

### 2019

Appeared in four games out of the bullpen with the DSL Mariners.

### 2018

- Split time in starter and relief roles with the DSL Mariners.
- Made his first career start on June 18. 2018 at the DSL Royals 2.
- Made his professional debut on June 6, 2018 at the DSL Rovals 2. allowed one run over 3.2 innings.



OPENING DAY AGE 25 BORN 10/23/1998 in Houston, TX COLLEGE St. Edward's (NCAA DII. Lone Star)

### **CAREER HIGHS**

IP (START)	IP (RELIEF)
4.0, 2x, Last - 5/29/22 vs. TAM	2.2, 2x, Last - 8/23/22 at FTM
PITCHES	STRIKEOUTS
71, 4/17/22 at BRD	6, 8/23/22 at FTM
10+ K GAMES	WALKS
None	6, 5/8/22 vs. FTM
RUNS ALLOWED	HITS ALLOWED
6, 2x, Last - 5/22/22 vs. JUP	<b>7, 4/17/22 at BRD</b>

### HIGH SCHOOL Klein Collins (TX) HOMETOWN Spring, TX ACOUIRED Trade with Detroit. 11/4/23

### PITCH MIX

FASTBALL / SLIDER / SPLITTER

### SHUCK FACTS

Won the 2023 Eastern League championship with the Erie SeaWolves, the first in franchise history.

### TRANSACTIONS

- Acquired on November 4, 2023 from Detroit in exchange for Mark Canha.
- Selected in the 15th round by the Tigers in the 2021 Draft out of St. Edward's University.

### 2023

- Split season between high-A West Michigan and Double-A Erie... Made 48 appearances.
- Held right-handed batters to a .209 average with a 37% strikeout rate.
- Finished the year eighth in the Eastern League with seven saves.
- Struck out 18, walked four, held a 1.93 ERA over 14.0 innings in August with Erie.
- Earned first Double-A save on June 21, 2023 at Hartford... Tied season-high with four strikeouts.
- Promoted to Double-A Erie on June 6, 2023.
- Went scoreless in 14 of 18 outings with West -Michigan.

### 2022

- Made 32 appearances between Single-A Lakeland and High-A West Michigan in first professional season.
- Seventh in the Florida State League with six saves.
- Promoted to High-A West Michigan on August 25, 2022.
- Set career-high with six strikeouts over 2.2 innings in final Single-A appearance on August 23, 2022 at Fort Myers.
- Allowed one run, one hit over final eight appearances with Lakeland.
- Set career-high with four innings on May 15, 2022 at St. Lucie... Tied mark on May 29 against Tampa.

### COLLEGE/AMATEUR

- Two-way player with St. Edwards... Led team as a pitcher in strikeouts (77) and as a hitter in doubles (13) during final season.
- Finished career amongst the Top-10 in program history with 181 strikeouts (9th) and a 3.10 ERA (7th).
- 2021 ABCA and NCBWA Second Team All-Region selection
- Won the 2018 Heartland Conference Tournament, reached the NCAA DII Regionals during freshman season.
- Named a 2016 Perfect Game Preseason Underclassmen All American Honorable Mention.

CAR	EER PITCHING																	
YEAR	TEAM (LEVEL)	W	L	ERA	G	GS	GF	CG	SHO	SV	IP	Н	R	ER	HR	BB	SO	HBP
2022	West Michigan (A+)	0	0	5.68	6	0	2	0	0	0	6.1	7	4	4	0	4	7	0
	Lakeland (A)	2	1	6.31	26	4	9	0	0	6	45.2	44	34	32	5	27	61	2
2023	Erie (AA)	1	3	3.79	30	0	14	0	0	7	40.1	36	19	17	6	13	44	2
	West Michigan (A+)	5	1	1.80	18	0	3	0	0	1	25.0	17	6	5	3	4	32	1
CAREE	R TOTALS (2 yrs.)	8	5	4.45	80	4	28	0	0	14	117.1	104	63	58	14	48	144	5



ILWAUKEE BREWERS

**ORMATIO** 

2023 REVIEV

**DPPONENT** 

SHUCKERS HISTORY



## NICK KAHLE

THROWS RIGHT

HEIGHT 5'8"

weight **210** 

HIGH SCHOOL Chaminade Prep (CA)

ACOUIRED 4th Round (133rd Overall), 2019 Draft

by one or with the potential tying run on deck.

Kahle went 4-7 with two walks, two doubles and six RBI in 2023 in

the seventh inning or later with the Shuckers up by one, trailing

HOMETOWN Simi Valley, CA

THE CLUTCH GENE

OPENING DAY AGE 25 BORN 2/28/1998 in Simi Valley, CA COLLEGE Washington (NCAA DI, Pac 12)

### CAREER HIGHS

HITS 3, 3x, Last - 4/12/22 vs. MIS HOME RUNS 1, 17x, Last - 7/25/23 vs. BIR RBI 4, 4x, Last - 7/8/23 at PNS HIT STREAK 4, 6/22-6/29/21 RUNS 4, 8/23/19 vs. ORM MULTI-HR GAMES None STOLEN BASES 1, 4x, Last - 9/8/21 vs. CR ON-BASE STREAK 10, 7/1-7/20/21

### SHUCK FACTS

- Played against Tim Dillard, a former Brewer and current member of the Bally Sports Wisconsin Brewers broadcast crew, in the 2020 American Association season.
- Named a Brewers Top Prospect by Baseball America in 2020 (No. 7) and 2021 (No. 18).
- Spent the 2020/21 winter with the Brisbane Bandits in the Australian Baseball League.

### TRANSACTIONS

- Selected by the Brewers in the fourth round of the 2019 Draft out of the University of Washington.

### 2023

- Appeared in 27 games, all with Double-A Biloxi.
- Went 6-13 (.462) with 11 RBI with runners in scoring position and two outs.
- Placed on the 7-Day Injured List on July 27, 2023... Activated on September 12.
- Smashed a bases-clearing double on July 22, 2023 at Montgomery as part of a 10-run top of the ninth inning in a 12-7 Shuckers win.
- Lined the game-winning double on July 8, 2023 to take a 10-9 lead in a win over Pensacola after a 420-foot home run earlier in the game.
- Transferred to the Development List on June 28, 2023... Activated on July 7.
- Made first Double-A pitching appearance on May 25, 2023 against the Montgomery.

### 2022

- Split the season between Double-A Biloxi and Triple-A Nashville... Promoted and transferred between the two affiliates four different times.
- Ended the season with a multi-hit game in four of his final five games, included the season finale on September 24, 2022 with Nashville at Louisville.
- With the Shuckers, hit a 449-foot home run to center at Riverwalk Stadium in Montgomery on August 19, 2022.
- Went 3-4 with an RBI double in his season debut on April 12, 2022 against the M-Braves.

### 2021

- Spent the full season at High-A Wisconsin.
- Finished the season with a hit in each of his final three games.
- Tallied four multi-hit games in July... Collected a season-high four RBI at Beloit on July 3, 2021.

### 2020

- Appeared in 21 games for the Fargo-Moorhead RedHawks in the American Association.
- Teammates with all-time American Association strikeout leader Kevin McGovern.
- Managed by former Brewers farmhand Chris Coste, who spent a season at Triple-A Indianapolis in 2004.

### 2019

- Appeared in 40 games with Rookie-level Rocky Mountain... Made two appearances at High-A Carolina.
- Smashed his first professional home run on July 2, 2019 at Grand Junction.
- Made professional debut on June 15, 2019 at Orem.

### AMATEUR

- Semifinalist for the 2019 Buster Posey Award awarded to the best catcher in college baseball.
- In 2019, set the single-season walk record at Washington... Tallied a 25% walk rate, the highest among DI hitters not named Adley Rutschman.
- Named to the All-Pac 12 First Team in 2018 and 2019.... Reached base in 49 of 52 games.
- Spent 2018 with the Chatham Anglers... Was teammates with Spencer Torkelson, Alek Manoah and 2022 Shucker Ashton McGee.
- Played summer collegiate baseball with the La Crosse Loggers (Northwoods League) and the Corvallis Knights (West Coast League).

FRON

2023 In Review

OPPONENTS

HISTORY



CARE	EER BATTING																	
YEAR	TEAM (LEVEL)	G	PA	AB	R	Н	2B	3B	HR	RBI	SB	CS	BB	SO	AVG	OBP	SLG	OP
2019	Carolina (A+)	2	6	5	0	0	0	0	0	0	0	0	1	2	.000	.167	.000	.16
	Rocky Mountain (Rk)	40	163	141	25	36	11	1	6	25	2	1	20	36	.255	.350	.475	.82
2020	Fargo-Moorhead (INDY - AA)	21	61	56	6	13	3	0	1	2	0	1	4	16	.232	.279	.339	.61
2021	Wisconsin (A+)	70	265	231	23	43	11	0	4	26	2	0	26	81	.186	.279	.286	.56
2022	Nashville (AA)	4	8	8	1	3	1	0	0	1	0	0	0	2	.375	.375	.500	.87
	Biloxi (AA)	22	82	72	11	17	4	0	4	15	0	0	7	23	.236	.309	.458	.76
2023	Biloxi (AA)	27	74	59	7	10	2	0	3	17	0	0	13	15	.170	.329	.356	.68
CAREE	R TOTALS (5 yrs.)	186	659	576	73	122	32	1	18	86	4	1	71	175	.211	.305	.364	.66
MiLB T	'OTALS (4 yrs.)	165	598	516	67	109	29	1	17	84	4	1	67	159	.211	.309	.370	.67
INDY T	OTALS (1 yr.)	21	61	56	6	13	3	0	1	2	0	1	4	16	.232	.279	.339	.61



FRONT OFFICE

2024 Shuckers

MEDIA Information

MILWAUKEE Brewers

2023 In review





JUSTIN **King** 



BATS LEFT

THROWS LEFT

HEIGHT 6'1"

WEIGHT **210** 

HIGH SCHOOL Foothills Composite (AB)

HOMETOWN Okotoks, Alberta, Canada

ACOUIRED Signed as a Free Agent. 6/5/22

OPENING DAY AGE 26

BORN 12/19/1997 in Lloydminster, Alberta, Canada COLLEGE Alabama (NCAA DI, SEC), Indian Hills CC (NJCAA), Louisiana-Monroe (NCAA DI, SBC)

### CAREER HIGHS

IP (START) 6.0, 3x, Last - 9/2/23 vs. DE PITCHES 96, 7/15/23 at MB 10+ K GAMES 1, 9/2/23 vs. DE RUNS ALLOWED 5, 6/14/23 at AUG IP (RELIEF) No Relief Appearances STRIKEOUTS 10, 9/2/23 vs. DE WALKS 4, 3x, Last - 8/19/23 at KAN HITS ALLOWED 5, 2x, Last - 8/26/23 vs. COL

### SHUCK FACTS

- Won the 2023 Arizona Fall League with the Surprise Saguaros... Made seven relief appearances.
- Spent the 2022/23 offseason with the Brisbane Bandits in the Australian Baseball League... Made 13 relief appearances and two starts for the Bandits.

### TRANSACTIONS

- Signed by the Brewers as a Free Agent on June 5, 2022 from the Florence Y'alls (Frontier League).

### 2023

- Made 28 relief appearances with High-A Wisconsin... Threw 18 scoreless outings.
- Struck out 39% of batters faced, 44% of lefthanded batters.
- Placed on 7-Day Injured List on August 18, 2023... Activated on September 1, 2023.
- Placed on the 7-Day Injured List on June 8, 2023... Activated on July 6.
- Earned first professional save on June 3, 2023 against Peoria.
- Struck out career-high five over two shutout innings on May 19, 2023 against Quad Cities.
- Allowed two earned runs over first 14 appearances, a 1.32 ERA.

### AWARDS/HONORS/RANKINGS

### 2023 Arizona Fall League Champion

### PITCH MIX

FASTBALL / SLIDER

### 2022

- Sent to the ACL Brewers Blue on a rehab assignment on August 23, 2022... Activated by the Timber Rattlers on August 25, 2022.
- Made five appearances with the Timber Rattlers before being placed on the Injured List on July 11, 2022.
- Promoted to Wisconsin on June 21, 2022.
- Made his affiliated ball debut on June 6, 2022 against the ACL Athletics.
- Made five appearances with the Y'alls... Struck out 11 batters in eight innings.
- Signed with the Florence Y'alls of the Frontier League.

### COLLEGE/AMATEUR

- Spent the 2021 summer with the Battle Creek Bombers in the Northwoods League.
- Used as a two-way player at Louisiana-Monroe... Made nine pitching appearances and tallied 22 plate appearances with the Warhawks as the only twoway player on the roster in 2021.
- Transferred to ULM after two seasons at Alabama.
   Used full-time as a hitter with Indian Hills CC in 2017
   and 2019. Ulit 12 here rune during the 2019 access
- and 2018... Hit 13 home runs during the 2018 season en route to being named to the All-Region XI First Team.

CAREER	PITCHING																	
YEAR TEAM	M (LEVEL)	W	L	ERA	G	GS	GF	CG	SHO	SV	IP	Н	R	ER	HR	BB	SO	HBP
2022 Wise	consin (A+)	1	1	12.27	5	0	0	0	0	0	3.2	6	5	5	0	3	4	1
ACL	Brewers Gold (Rk)	1	1	0.00	4	0	3	0	0	0	3.2	3	1	0	0	1	4	1
ACL	Brewers Blue (Rk)	0	0	0.00	1	0	0	0	0	0	1.0	1	0	0	0	1	3	0
Flor	rence (INDY - FL)	0	0	3.68	5	0	0	0	0	0	7.1	4	5	3	1	2	11	0
2023 Wise	consin (A+)	1	2	2.93	28	0	15	0	0	1	30.2	23	14	10	1	25	54	1
CAREER TO	TALS (2 yrs.)	3	4	3.50	43	0	18	0	0	1	46.1	37	25	18	2	32	76	3
MILB TOTAL	LS (2 yrs.)	3	4	3.46	38	0	18	0	0	1	39.0	33	20	15	1	30	65	3
INDY TOTAL	.S (1 yr.)	0	0	3.68	5	0	0	0	0	0	7.1	4	5	3	1	2	11	0
CAREER	BATTING																	
YEAR TEAM	M (LEVEL)	G	PA	AB	R	Н	2B	ЗB	HR	RBI	SB	CS	BB	SO	AVG	OBP	SLG	OPS
2022 Flor	rence (INDY - FL)	6	5	4	0	0	0	0	0	0	0	0	0	2	.000	.200	.000	.200
TOTALS (1 y	/r.)	6	5	4	0	0	0	0	0	0	0	0	0	2	.000	.200	.000	.200



FRONT

2024 SHUCKERS

2023 In Review

OPPONENTS

HISTORY

BILOXI PRI BASEBALI

### FRONT OFFICE

## RIGHT-HANDED PITCHER

## BRANDON KNARR

BATS RIGHT

THROWS LEFT

HEIGHT 5'10"

2024 SHUCKERS

FORMATIO

ILWAUKEE

OPENING DAY AGE 25 BORN 6/2/98 in York, PA COLLEGE Notre Dame (NCAA DI, ACC), Coll. of Central

Florida (NJCAA), Univ. of Tampa (NCAA DI, SSC)

### CAREER HIGHS

IP (START) 7.0, 2x, Last - 9/2/22 at RCT PITCHES 103, 9/2/22 at RCT 10+ K GAMES 3, Last - 5/15/22 at QC RUNS ALLOWED 7, 7/23/22 vs. PNS IP (RELIFF) 5.2, 7/24/21 at DE STRIKEOUTS 11, 2x, Last - 7/31/21 at LYN WALKS 5, 4x, Last - 8/4/22 at MIS HITS ALLOWED 9, 6/14/22 at CHA

### SHUCK FACTS

- Born in the same town as the independent York Revolution of the Atlantic League.
- One of two members of the 2020 Tampa Spartans to reach Double-A... Jordan Leasure reached Double-A in the Dodgers organization in 2022.
- Was taught how to throw a sinker from Roy Holladay during a Phillies Phestival meet and greet event in York.

### TRANSACTIONS

- Signed by the Brewers as an undrafted free agent from the University of Tampa on July 17, 2020.

### 2023

- Made five appearances prior to being placed on the Injured List on May 23, 2023... Missed rest of season.

### 2022

- Named a 2022 MiLB.com Brewers Organizational All-Star.
- Led Brewers farmhands in ERA (2.82), strikeouts (152), innings pitched (146.1), second in starts (26), tied for second in wins (11), third in WHIP (1.22) and fifth in opponent's AVG (.234).
- Allowed two runs or less in 16 of 26 starts (62%).
   Threw at least 96 pitched in each of his final four
- starts... Allowed five earned runs and struck out 27 over 25.1 innings over that span, a 1.78 ERA.
- Reached Double-A Biloxi for the first time in his career on June 7, 2022 after 10 starts at Wisconsin.
   Prior to his promotion, had a 1.57 ERA and 65
- strikeouts over 57.1 innings.

 Named the Midwest League Pitcher of the Week on May 23, 2022 after seven strikeouts over six scoreless innings on May 21, 2022 against South Bend.

WEIGHT 217

ACOUIRED Undrafted Free Agent. 7/17/20

HIGH SCHOOL Eastern York (PA)

AWARDS/HONORS/RANKINGS

2022 MiLB.com Organizational All-Star

May 22, 2022 Midwest League Pitcher of the Week

FASTBALL / CURVEBALL / SLIDER / CHANGEUP

HOMETOWN York, PA

PITCH MIX

### 2021

- Struck out five over 3.2 innings in his first start with the Timber Rattlers.
- Promoted to High-A Wisconsin on August 14, 2021.
- Named the Brewers Co-Minor League Pitcher of the Month in July after a 3.10 ERA between four starts and one relief appearance... Over that span, struck out 45 in 29.0 innings.
- Tied his career high on July 31, 2021 with 11 strikeouts over 6.2 innings at Lynchburg... Set his career-high on July 4, 2021 at Fayetteville over six innings.

### COLLEGE/AMATEUR

- In 2020, was second nationally among NCAA DII pitchers with 64 strikeouts over 35.1 innings pitched.
- Tied the program record with 15 strikeouts over seven innings against Florida Southern on February 21, 2020...Struck out 14 in his next start against Florida Tech.
- Transferred to Tampa after one year at the College of Central Florida... Attended Notre Dame during his freshman year.
- Holds the Eastern York HS record with 289 strikeouts.
- Invited to the 2015 *Perfect Game* Junior National Showcase.

CAREER PITCHING
UANLENTTTUINNU

UAII																		
YEAR	TEAM (LEVEL)	W	L	ERA	G	GS	GF	CG	SHO	SV	IP	Н	R	ER	HR	BB	SO	HBP
2021	Wisconsin (A+)	1	1	6.04	5	5	0	0	0	0	22.1	21	18	15	4	14	25	0
	Carolina (A)	7	2	3.84	16	13	1	0	0	0	75.0	61	35	32	8	35	103	6
2022	Biloxi (AA)	4	6	3.64	16	16	0	0	0	0	89.0	88	45	36	10	34	87	2
	Wisconsin (A+)	7	2	1.57	10	10	0	0	0	0	57.1	43	10	10	4	13	65	0
2023	Biloxi (AA)	0	2	8.25	5	3	0	0	0	0	13.0	17	12	11	2	9	19	0
TOTAL	S (3 yrs.)	19	13	3.81	52	48	1	0	0	0	245.2	230	125	104	28	105	298	8



Pg. 50 / 2024 BILOXI SHUCKERS MEDIA GUIDE 2024 Shuckers

2023 In reviev

S

**DPPONENT** 

shuckers History

BILOXI PRO BASEBALL



OPENING DAY AGE 19 BORN 11/17/2004 in San Felipe, Venezuela

### **CAREER HIGHS**

HITS 4. 4x, Last - 6/16/23 at AUG HOME RUNS 1. 4x, Last - 6/25/23 vs. LYN RBI 3. 2x, Last - 8/18/22 vs. DSL TEXR HIT STREAK 6. 6/6-6.713/22

RUNS 5, 8/18/22 vs. DSL TEXR MULTI-HR GAMES None STOLEN BASES 2, 5x, Last - 8/26/23 vs. QC ON-BASE STREAK 16, 5/2-5/19/23

### SHUCK FACTS

- Named the ninth-ranked prospect in the Brewers system by Baseball America and MLB Pipeline.
- Joined Hendry Mendez and Jackson Chourio as one of three teenagers in the Brewers organization to appear in High-A, Double-A or Triple-A in 2023.

### TRANSACTIONS

- Signed as an International Free Agent on June 3, 2022.

### 2023

- Appeared in 87 games between Single-A Carolina and High-A Wisconsin in first season in the United States... Was the youngest player on the Mudcats roster.
- Posted the sixth-best strikeout to walk ratio (1.18) and the seventh-lowest strikeout rate (14.5%) in the Carolina League.
- One of nine Brewers farmhands to tally at least 30 stolen bases.
- Posted a 90% contact rate on pitches in the zone, would have been top-25 among qualified MLB hitters.

- Hit .307/.399/.371 against right-handed pitchers.
- Tallied a hit in 14 of 17 games after promotion.

HOMETOWN Independecia, Venezuela

AWARDS/HONORS/RANKINGS

ACQUIRED Signed as an Intl. Free Agent, 6/3/22

Baseball America, MLB Pipeline No. 9 Brewers Prospect

2023 Brewers MiLB.com Organizational All-Star 2022 Dominican Summer League Mid-Season All-Star

- Promoted to High-A Wisconsin on August 14, 2023
- Set career-best with a 16-game on-base streak from May 2 to 19, 2023.
- Set season-high, tied career-high with four hits on May 16, 2023 at Kannapolis.
- Made full-season debut on May 2, 2023 at Delmarva... Went 1-3 with two walks.

### 2022

- Named a Dominican Summer League Mid-Season All-Star.
- Hit .338 (25-74) over his first 19 professional games.
- Smashed first professional home run on June 13, 2022 against the DSL Phillies Red.
- Made professional debut on June 6, 2022 against the DSL Phillies Red, three days after signing with the Brewers.

CAR	EER BATTING																	
YEAR	TEAM (LEVEL)	G	PA	AB	R	Н	2B	3B	HR	RBI	SB	CS	BB	SO	AVG	OBP	SLG	OPS
2022	DSL Brewers 1 (Rk)	58	229	200	39	52	11	4	2	21	7	7	21	28	.260	.341	.385	.726
2023	Wisconsin (A+)	17	79	69	13	20	2	2	0	8	8	1	5	15	.290	.351	.377	.727
	Carolina (A)	70	318	274	55	78	11	1	2	21	22	9	39	46	.285	.379	.354	.733
TOTAL	S (2 yrs.)	145	626	543	107	150	24	7	4	50	37	17	65	89	.276	.361	.368	.730



2023 IN REVIEW

FRON

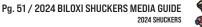
SHUCKERS

MEDIA INFORMATION

BREWERS

2024

BILOXI PRO Baseball





## FIRST BASEMAN

## ERNESTO MARTÍNEZ

### BATS LEFT

THROWS LEFT

HEIGHT 6'5"

OPENING DAY AGE **24** BORN **6/20/1999 in Holguin, Cuba**  HOMETOWN Holguin, Cuba ACQUIRED Signed as an Intl. Free Agent, 5/27/17

WEIGHT 250

ON THE INTERNATIONAL STAGE

hosted by the Czech Republic.

CAREER HIGHS

HITS RUNS 4, 3x, Last - 7/19/23 at DAY 3, 4x, Last - 7/5/23 vs. BEL HOME BUNS MULTI-HR GAMES 2, 8/7/17 vs. DSL TIG 1, 8/7/17 vs. DSL TIG RRI STOLEN BASES 4, 2x, Last - 9/3/23 at TNS 2, 8x, Last - 6/2/23 vs. PEO HIT STREAK ON-BASE STREAK 16, 7/25-9/2/21 19,6/6-7/21/17

### SHUCK FACTS

- Speaks four languages; English, French, Spanish and Haitian Creole.
- Played with France in the 2017 World Baseball Classic Qualifiers, the youngest player on the team.
- Prior to being signed, was a two-way player who pitched, played first base and played the outfield.
- Trained in the Dominican Republic prior to signing with the Brewers.
- Represented France at the 2016 U-18 European Championships and the 2023 European Championships.
- Born in Cuba, moved to France to live with his father, who played baseball professionally in France.
- Played with the Cuban National Team at the 2014 WBSC U15 Baseball World Cup... Helped lead Cuba to a gold medal finish.
- Dad, Ernesto Martinez Sr., played in 522 games across 10 seasons with Holguin in the Cuban National Series.

### TRANSACTIONS

- Signed by the Brewers as an International free agent on May 27, 2017 out of Cuba.

### 2023

- Appeared in 98 games between High-A Wisconsin and Double-A Biloxi... Appeared in 31 with Biloxi after promotion.
- Hit a 416' home run with a 109 MPH exit velocity on September 15, 2023 against Montgomery, his first home run in Biloxi.
- Smashed grand slam on September 3, 2023 at Tennessee for first Dobule-A home run.
- Reached in each of his first 11 games in Double-A (9-30, 11 BB, 4 K).
- Tallied first Double-A hit and RBI on August 8, 2023 against Tennessee.
- Promoted to Double-A Biloxi on August 7, 2023.
- Slashed .347/.402/.551 with a .953 OPS and five home runs over his final 25 games with High-A Wisconsin... Collected a hit in 21 of 25 games, multiple hits in 10.

### 2022

- Limited to 27 games between High-A Wisconsin and Rookie-level ACL Brewers Blue due to injuries.

Martínez appeared in six games for Team France as they finished

seventh in the 2023 WBSC Baseball European Championships

- Placed on the Injured List on August 23, 2022...
   Activated off the Injured List on September 4, 2022.
- Activated off the Injured List on August 16, 2022.
- Appeared in seven games on a minor league rehab assignment with the ACL Brewers Blue.
- Placed on the Injured List on May 8, 2022...
   Transferred to the 60-day Injured List on June 1, 2022.
- Smashed his first home run at High-A on April 12, 2022 at Beloit.

### 2021

- Set career-high in stolen bases (30), home runs (11), extra-base hits (31), hits (73) and games (79).
- Third among Brewers farmhands with 30 stolen bases... One of four players in the system to tally at least 30 stolen bases.
- Third on the Mudcats with 11 home runs.
- Recorded a hit in 16 straight games from July 25 to September 2, 2021, the second-longest hit streak by a Mudcat in 2021.
- Placed on the Injured List on August 7, 2021... Activated off the Injured List on August 18, 2021.
- Tallied three home runs, 21 RBI, 11 stolen bases and a .947 OPS in July, 2021.
- Smashed his way to a 1.024 OPS over his first 21 games at the Single-A level.

### 2019

- Made 48 appearances at Rookie-level Rocky Mountain.
- Tallied a hit in five of his final six games of the year, included two multi-hit performances against Ogden.

### 2018

- Appeared in 35 games with the AZL Brewers.
- Collected a hit in 13 of his final 21 games.



2024 SHUCKERS

FRONT

**AILWAUKEE** BREWERS

> 2023 N Review

OPPONENTS

shuckers History

ILOXI PRO BASEBALL

### 2017

- Appeared in 49 games between the DSL and AZL Brewers.
- Made his U.S. complex debut on August 15, 2017... Tallied two hits at the AZL Giants.
- Promoted to the AZL Brewers on May 31, 2017.
  Reached base in 36 of 38 games with the DSL
- Brewers.
  Made professional debut on June 6, 2017 at the DSL Cubs 2.

CAR	EER BATTING																	
YEAR	TEAM (LEVEL)	G	PA	AB	R	Н	2B	3B	HR	RBI	SB	CS	BB	SO	AVG	OBP	SLG	OPS
2017	AZL Brewers (Rk)	11	48	42	3	7	1	0	0	0	0	0	6	19	.167	.271	.191	.461
	DSL Brewers (Rk)	38	148	113	14	29	9	1	3	17	2	3	30	31	.257	.419	.434	.853
2018	AZL Brewers (Rk)	35	146	125	15	28	5	1	0	10	5	3	16	48	.224	.336	.280	.616
2019	Rocky Mountain (Rk)	48	188	164	25	43	10	1	6	25	4	5	21	54	.262	.356	.445	.802
2021	Carolina (A)	79	311	266	52	73	15	5	11	48	30	4	32	84	.274	.370	.493	.862
2022	Wisconsin (A+)	21	77	59	10	14	3	0	2	9	8	1	16	21	.237	.403	.390	.792
	ACL Brewers Blue (Rk)	7	25	19	4	5	0	0	3	8	0	0	6	7	.263	.440	.737	1.177
2023	Biloxi (AA)	31	125	106	17	26	5	0	2	14	3	2	17	22	.245	.355	.349	.704
_	Wisconsin (A+)	67	272	243	33	65	11	1	10	30	13	4	23	57	.268	.341	.444	.785
TOTAL	S (6 yrs.)	337	1340	1137	173	290	59	9	37	161	65	22	167	343	.255	.362	.420	.782



FRONT





OPENING DAY AGE 25 BORN 7/03/1998 in Spokane, WA COLLEGE Central Methodist (NAIA, Heart of America). Spokane Community Coll. (NJCAA)

### CAREER HIGHS

IP (START) 3.2, 8/19/22 at ANG	IP (RELIEF) 4.0, 7/20/23 at DAY
PITCHES	STRIKEOUTS
61, 7/16/23 at PE0	7, 5/12/23 vs. FBG
10+ K GAMES	WALKS
None in MiLB	4, 7/16/23 at PEO
RUNS ALLOWED	HITS ALLOWED
5, 8/19/22 at ANG	5, 2x, Last - 7/2/23 at QC

### SHUCK FACTS

- Earned nickname "The Big Mammal" while playing at Spokane Community College.
- Teammates with 2023 Shuckers outfielder Lamar Sparks with the Missoula Paddleheads.
- One of six former Central Methodist players to play in Minor League Baseball.

### TRANSACTIONS

 Signed with the Brewers as a free agent on July 27. 2022 from the Missoula Paddleheads (Pioneer).

### 2023

- Made 34 appearances between Single-A Carolina and High-A Wisconsin in first full season in MiLB.
- Allowed one run over final seven innings with Wisconsin.
- Earned first High-A save on September 2, 2023 at Beloit with three scoreless innings.
- Promoted to High-A Wisconsin on June 20, 2023.
- Set career-high with seven strikeouts over three innings in save against Fredericksburg on May 12, 2023.

### 2022

- Made Brewers' organizational debut on August 4, 2022 at the ACL Athletics.

HOMETOWN Spokane, WA

### PITCH MIX

### FASTBALL / KNUCKLE-CURVE / SLIDER

ACOUIRED Signed as a Free Agent. 7/27/22

### THE BIG MAMMAL

Merkel was one of four players in the Brewers organization in 2023 to measure at 6'7" or taller.

- Started seven games with Missoula prior to being signed by the Brewers.
- Finished season fifth in Pioneer League with five wins.
- Struck out season-high eight over six innings on June 15, 2022 against Great Falls.
- Made professional debut on June 9, 2022 against Billings.

### COLLEGE/AMATEUR

- 2022 NAIA All-American Honorable Mention... First Team All-Conference.
- Holds Central Methodist single-season records in strikeouts (136, 2022), innings (106, 2022) and complete games (9, 2022)... Tied single-season record in wins (14, 2021).
- Holds Central Methodist program record for strikeouts (285) and wins (29).
- 2021 NAIA Second Team All-American... Heart of America Conference Pitcher of the Year... First Team All-Conference.
- Earned two wins in the 2021 Avista NAIA Baseball World Series against IU Southeast and Lewis Clark State.
- Helped Central Methodist reach the Avista NAIA Baseball World Series in 2021 for the first time in program history.

CAR	EER PITCHING																	
YEAR	TEAM (LEVEL)	W	L	ERA	G	GS	GF	CG	SHO	SV	IP	Н	R	ER	HR	BB	SO	HBP
2022	ACL Brewers Blue (Rk)	0	2	3.52	3	3	0	0	0	0	7.2	8	6	3	0	2	4	0
	Missoula (INDY - PIO)	5	1	2.68	7	7	0	0	0	0	40.1	36	16	12	2	13	33	2
2023	Wisconsin (A+)	3	3	3.88	19	0	5	0	0	2	48.2	41	24	21	5	13	53	1
	Carolina (A)	1	0	3.62	15	0	5	0	0	2	27.1	22	12	11	4	6	41	1
CAREE	R TOTALS (2 yrs.)	9	6	3.41	44	10	10	0	0	4	124.0	107	58	47	11	34	131	4
MiLB T	TOTALS (1 yr.)	4	5	3.76	37	3	10	0	0	4	83.2	71	42	35	9	21	98	2
INDY T	'OTALS (1 yr.)	5	1	2.68	7	7	0	0	0	0	40.1	36	16	12	2	13	33	2





2024 SHUCKERS

**CRMATIO** 

ILWAUKEE

2023 Reviev

**DPPONENT** 

SHUCKERS HISTORY



## DARRIEN **MILLER**

BATS LEFT

THROWS RIGHT

HEIGHT 5'10"

WEIGHT **186** 

OPENING DAY AGE 22 BORN 3/10/2001 in Scottsdale, AZ HIGH SCHOOL Clovis (CA)

### CAREER HIGHS

HITS 4, 5/13/22 at QC HOME RUNS 3, 9/1/22 vs. DE RBI 8, 9/1/21 vs. DE HIT STREAK 8, 6/30-7/12/22 RUNS **3, 6x, Last - 7/5/23 vs. BEL** MULTI-HR GAMES **1, 9/1/21 vs. DE** STOLEN BASES **1, 77x, Last - 8/13/23 vs. DAY** ON-BASE STREAK **14, 2x, Last - 5/2-5/27/23** 

### A PAINFUL RECORD

HOMETOWN Clovis. CA

Miller was hit by a pitch 24 times in 2022, the sixth-most by a player in the Midwest League since 2005.

ACQUIRED 9th Round (283rd Overall), 2019 Draft

SHUCKERS

FRON

MEDIA INFORMATION

BREWERS

### SHUCK FACTS

- Spent the 2022/23 winter with the Brisbane
- Bandits in the Australian Baseball League...
- Appeared in 35 games.
- Donated \$85 to the Valley Children's Hospital for each home run hit during his 2022 season, donated \$870 total.
- Committed to the University of New Mexico prior to signing with the Brewers.
- Is the oldest of nine siblings.
- Dad, Corey, pitched three seasons in the Oakland A's organization... Spent time as the bullpen catcher for the Chicago Cubs.

### TRANSACTIONS

 Drafted by the Brewers in the ninth round of the 2019 Draft out of Clovis High School in Clovis, California.

### 2023

- Appeared in 89 games with High-A Appleton... Split time at catcher and DH with Matt Wood and Alex Hall.
- Led all catchers on the Timber Rattlers with 59 appearances behind the plate.
- Set season-high with three hits on May 5, 2023 at Peoria.

### 2022

- Spent the season at High-A Wisconsin... Split time at catcher and DH with Jeferson Quero.
- Hit by a pitch 24 times, a Timber Rattlers record... Led the Midwest League.
- Made 19 appearances in the lead-off spot... First time he had hit lead off since high school.

- Set the Timber Rattlers record for the most lead-off starts by a catcher since becoming a Brewers' affiliate.
- Smashed a grand slam on July 1, 2022 against Cedar Rapids.

### 2021

- Made 52 appearances at Single-A Carolina.
- Set the Mudcats franchise record with a walkoff grand slam on September 5, 2021 against Delmarva, the 10th of the year... Was one of four Mudcats to hit multiple grand slams in 2021.
- Set single-game career-highs in home runs (3) and RBI (8) in a 3-4 day against Delmarva on September 1, 2021... Was the first Mudcats player to tally a three home run game since Jai Miller in 2007.
- Slashed .324/.452/.529 with a .991 OPS over 10 games in July.

### 2019

- Joined the AZL Brewers Blue after signing... Appeared in 23 games.
- Made professional debut on July 3, 2019 at the AZL Rangers... Went 1-3 with a double and walk.

### AMATEUR

- Named a 2019 *Perfect Game* Preseason California Regional Honorable Mention All-American.
- Named to the 2019 Cal-Hi Sports First Team All-State... Hit .398 during his senior year.
- Selected alongside Cubs prospect Pete Crow-Armstrong to the 2019 All-PBR California First Team by *Prep Baseball Report*.
- Won the 2019 CIF Division I State Title in the final year of head coach James Patrick's 35-year career.

### CAREER BATTING

UAIII																		
YEAR	TEAM (LEVEL)	G	PA	AB	R	Н	2B	3B	HR	RBI	SB	CS	BB	SO	AVG	OBP	SLG	OPS
2019	AZL Brewers Blue (Rk)	23	96	80	7	14	3	0	0	4	3	2	9	16	.175	.313	.213	.525
2021	Carolina (A)	52	204	160	37	42	4	0	7	31	4	0	33	45	.263	.419	.419	.838
2022	Wisconsin (A+)	89	381	304	58	68	12	1	12	40	6	1	49	84	.224	.372	.388	.760
2023	Wisconsin (A+)	89	372	316	45	72	20	1	7	47	4	1	43	76	.228	.336	.364	.700
TOTAL	S (4 yrs.)	253	1053	860	147	196	39	2	26	122	17	4	134	221	.228	.363	.369	.732



2023 In Review

OPPONENTS

HISTORY

BILOXI PRO BASEBALL



## **RIGHT-HANDED PITCHER**

JACOB MISIOROWSKI (MIZZ-uh-rau-ski)



BATS RIGHT

THROWS RIGHT

HEIGHT 6'7"

2024 SHUCKERS

FORMATIO

ILWAUKEE

OPENING DAY AGE 22 BORN 4/3/2002 in Blue Springs, MO COLLEGE Crowder Coll. (NJCAA)

HIGH SCHOOL Grain Valley (MO) HOMETOWN Blue Springs, MO ACOUIRED 2nd Round (63rd Overall), 2023 Draft

### CAREER HIGHS

IP (START) 6.0. 8/15/23 at MIS PITCHES 97, 8/15/23 at MIS 10+ K GAMES 1, 8/15/23 at MIS BUNS ALLOWED 5, 7/28/23 vs. BIR

IP (BELIEF) No Relief Appearances STRIKEDUTS 12, 8/15/23 at MIS WALKS 4, 5x, Last - 8/9/23 vs. TNS HITS ALLOWED 5, 8/3/23 at PNS

### AWARDS/HONORS/RANKINGS

WEIGHT 190

Baseball America No. 2 Brewers Prospect (No. 32 Overall) MLB Pipeline No. 2 Brewers Prospect (No. 33 Overall) Baseball America, MLB Pipeline Brewers System Best Fastball Baseball America, MLB Pipeline Brewers System Best Slider 2023 Futures Game Selection (Seattle, WA) August 21, 2023 Southern League Pitcher of the Week May 28, 2023 Carolina League Pitcher of the Week

### PITCH MIX

### FASTBALL / CURVEBALL / SLIDER / CHANGEUP

### SHUCK FACTS

- Named the second-ranked Brewers prospect by Baseball America and MLB Pipeline.
- Named a Top-100 Prospect by Baseball America (No. 32) and MLB Pipeline (No. 33).
- One of eight Brewers prospects to receive an nonroster invite to 2024 Spring Training.
- Named by Baseball America and MLB Pipeline as the Brewers prospect with the Best Fastball and Best Slider... Slider and Fastball rated as 70-grade by MLB Pipeline.
- Named the fifth-best right-handed pitching prospect by MLB Pipeline.
- Attended same college as current Brewers' starter Aaron Ashby.
- Committed to Louisiana State University prior to signing with the Brewers.
- Invited to the 2023 MLB Draft Combine at Petco Park in San Diego, California.

### TRANSACTIONS

 Drafted by the Brewers in the second round of the 2022 Draft out of Crowder College.

### 2023

- Named by Baseball America as having the Best Fastball in the Southern League.
- Over five starts in Double-A, struck out 36 batters in 21.0 innings, a 34% rate.
- Placed on the 7-Day Injured List on August 26, 2023 with arm fatique.
- Named the Southern League Pitcher of the Week on August 21, 2023 after 12-strikeout performance.

- Tied Biloxi single-game record with 12 strikeouts on August 15, 2023 at Mississippi.
- Promoted to Double-A Biloxi on July 22, 2023.
- One of three Brewers prospects selected to the 2023 SiriusXM All-Star Futures Game in Seattle, WA.
- Promoted to High-A Wisconsin on June 6, 2023... Struck out seven over 5.2 innings in his High-A debut at West Michigan.
- Named the Carolina League Pitcher of the Week on May 28, 2023.
- Set career-high with nine strikeouts on May 25, 2023 against Down East.

### 2022

- Struck out a career-high three on September 8. 2022 at Myrtle Beach.
- Made professional debut on September 1, 2022 against Columbia.

### COLLEGE/AMATEUR

- Spent one year at Crowder College.
- Helped Crowder reach the 2022 NJCAA DI World Series
- Struck out 136 batters in 76.0 innings during the 2022 season
- Struck out 18 batters over 7.2 innings on May 13, 2022 against Jefferson.
- Named the sixth-best right-handed pitcher in Missouri by Perfect Game.
- Named a 2020 Perfect Game Preseason Central Region Honorable Mention All-American.
- Named a 2018 and 2019 Perfect Game Honorable Mention Underclassmen Preseason All-American.

### CAREER DITCHING

U.A.I	EEntrinoninto																	
YEAR	TEAM (LEVEL)	W	L	ERA	G	GS	GF	CG	SHO	SV	IP	Н	R	ER	HR	BB	SO	HBP
2022	Carolina (A)	0	0	5.40	2	2	0	0	0	0	1.2	1	1	1	0	7	3	1
2023	Biloxi (AA)	2	1	5.57	5	5	0	0	0	0	21.0	17	13	13	2	16	36	11
	Wisconsin (A+)	1	0	1.90	6	6	0	0	0	0	23.2	15	7	5	0	14	28	5
	Carolina (A)	1	1	3.04	9	9	0	0	0	0	26.2	10	9	9	0	12	46	2
TOTAL	TOTALS (2 yrs.)		2	3.45	22	22	0	0	0	0	73.0	43	30	28	2	49	113	19





Pg. 56 / 2024 BILOXI SHUCKERS MEDIA GUIDE 2024 SHUCKERS

**DPPONENTS** 

SHUCKERS HISTORY

BASEBALL



## ETHAN MURRAY

BATS RIGHT

THROWS RIGHT

HEIGHT 5'10"

WEIGHT 201

OPENING DAY AGE 23 BORN 5/13/2000 in Prince Frederick, MD COLLEGE Duke (NCAA DI. ACC)

### CAREER HIGHS

HITS 4, 9/7/23 at BIR HOME BLINS 1, 15x, Last - 8/4/23 at PNS RRI 5, 8/24/22 vs. LAN HIT STREAK 8,9/6-9/14/23

RUNS 3. 2x. Last - 9/14/22 at PNS MULTI-HR GAMES None STOLEN BASES 2, 2x, Last - 6/11/23 at MIS ON-BASE STREAK 17,8/29-9/18/21

HIGH SCHOOL Miller School of Albemarle (VA) HOMETOWN Crozet, VA ACOUIRED 5th Round (147th Overall), 2021 Draft

### EMURALD GLOVES

Murray owns and operates his own baseball equipment company, Emurald Gloves, which makes custom gloves and batting gloves for players.

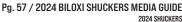
SHUCKERS

2024

## HISTORY

BILOXI PRO BASEBALL

TEAM (L2VEL)         6         PA         AB         R         H         2B         3B         HR         RBI         SB         CS         BB         S0         AVG         OBP           Carolina (A)         28         132         112         19         26         3         2         3         14         3         1         17         29         .232         .341         .           Brewers Blue (Rk)         8         25         22         1         5         1         0         0         3         0         0         3         2         .227         .320         .341           Biloxi (AA)         10         42         35         8         9         3         0         1         2         2         0         7         9         .257         .381         .           Biloxi (AA)         104         413         351         52         90         16         3         6         48         10         5         53         93         .256         .359         .           S (3 yrs.)         244         972         835         116         197         42         6         15         100	
Carolina (A)         28         132         112         19         26         3         2         3         14         3         1         17         29         .232         .341         .3           Brewers Blue (Rk)         8         25         22         1         5         1         0         0         3         0         0         3         2         .227         .320         .341         .           Biloxi (AA)         10         42         35         8         9         3         0         1         2         2         0         7         9         .257         .381         .           Wisconsin (A+)         94         360         315         36         67         19         1         5         33         14         4         34         97         .213         .298         .	(3 yrs.)
Carolina (A)         28         132         112         19         26         3         2         3         14         3         1         17         29         .232         .341         .3           Brewers Blue (Rk)         8         25         22         1         5         1         0         0         3         0         0         3         2         .227         .320         .3           Biloxi (AA)         10         42         35         8         9         3         0         1         2         2         0         7         9         .257         .381	Biloxi (AA)
Carolina (Å)         28         132         112         19         26         3         2         3         14         3         1         17         29         .232         .341         .           Brewers Blue (Rk)         8         25         22         1         5         1         0         3         0         0         3         2         .227         .320         .	Wisconsin (A+)
Carolina (A) 28 132 112 19 26 3 2 3 14 3 1 17 29 .232 .341 .	Biloxi (AA)
	Brewers Blue (Rk)
TEAM (LEVEL) G PA AB R H 2B 3B HR RBI SB CS BB SO AVG OBP	Carolina (A)
	TEAM (LEVEL)





FRON

### SHUCK FACTS

- Part of the 2021 Duke team that won their first ACC Baseball Championship title in program history... Team also won 12 straight, the longest Blue Devil win streak since 1998.
- One of 16 Blue Devils in program history to be selected in the top five rounds.
- Was the highest selection out of the five Blue Devils selected in the 2021 Draft.
- Coached in high school by former All-Star Billy Wagner.
- Father, Kevin, played baseball at St. Mary's College.

### TRANSACTIONS

 Drafted by the Brewers in the fifth round of the 2021 Draft out of Duke University.

### 2023

- Tied career-high with 104 games with Double-A Biloxi.
- One of seven Shuckers to steal at least 10 bases... Helped Biloxi become the ninth team since 1980 in the Southern League to reach 200 stolen bases in a season.
- Placed on 7-Day Injured List on September 17, 2023... Activated on September 24.
- Set career-high with four hits on September 7, 2023 at Birmingham in an 18-1, the franchise-record for runs scored in a game.
- Hit the first Shuckers' grand slam of 2023 on April 22 at Rocket City, his first Double-A home run.

### 2022

YFAR

2021

CAREER BATTING

Br 2022

Wi 2023 Bil TOTALS (3

- Split time between second base, shortstop and third base... Made all 10 Double-A appearances at short.

- Collected his first home run at Double-A on September 14, 2022 at Pensacola.
- Promoted to Biloxi on September 6, 2022 after 94 games with High-A Wisconsin.
- Hit a home run on his final at-bat before promotion on September 4, 2022 at Peoria.
- Was the 30th-ranked prospect in the Brewers system entering 2022 by Baseball America.

### 2021

- Reached base in 17 straight from August 29 to September 18, 2021.
- Smashed first professional home run on September 8, 2021 against Down East.
- Promoted to Single-A Carolina on August 16, 2021 after eight games in the Arizona Complex League.
- Made professional debut on August 3, 2021 at the ACL Athletics.

### AMATEUR

- Became the ninth player in NCAA DI history with two triples in the same inning, did so against Campbell on April 13, 2021.
- Named a National Collegiate Baseball Writers Association and Perfect Game/Rawlings™ Freshman All-American in 2019, the 12th Blue Devil in program history to be named to the list.
- Led the Miller School of Albermarle to state championships in 2017 and 2018
- Named the 2017 VISAA Division II Player of the Year after hitting .470 with six home runs while putting up a 0.47 ERA with 76 strikeouts on the mound.
- 2017 Perfect Game Underclass High Honorable Mention.

## INFIELDER

## DYLAN O'RAE

### BATS LEFT

THROWS RIGHT

HEIGHT 5'10"

OPENING DAY AGE 20

BORN 2/14/2004 in Sarnia, Ontario, Canada HIGH SCHOOL Northern Collegiate (ON)

HOMETOWN Sarnia, Ontario, Canada ACQUIRED 3rd Round (102nd Overall), 2022 Draft

WEIGHT 186

AWARDS/HONORS/RANKINGS

MLB Pipeline No. 21 Brewers Prospect

Baseball America No. 23 Brewers Prospect

2023 Brewers MiLB.com Organizational All-Star

July, 2023 Brewers Complex Player of the Month

### CAREER HIGHS

HITS RUNS 3. 5x. Last - 9/3/23 vs. DE 3. 3x. Last - 8/18/23 at KAN HOME BLINS MULTI-HR GAMES No Professional Home Runs None RRI STOLEN BASES 5, 7/24/23 at ATH 4, 6/9/23 at PAD HIT STREAK ON-BASE STREAK 9,7/3-7/18/23 23, 8/12-9/8/23

### SHUCK FACTS

- Named the 21st-ranked prospect in the Brewers system by MLB Pipeline, 23rd by Baseball America.
- One of two prospects in the Brewers system with a 70-grade run tool by MLB Pipeline.
- Has tallied a hit in 55 of 68 professional games (81%)... Has reached base in 65 of 68 games (96%).
- Represented Canada in the 2022 WBSC U18 World Cup held in Ed Smith Stadium in Sarasota, Florida.
- First played drafted out of Northern Collegiete High School.

### TRANSACTIONS

Drafted by the Brewers in the third round of the 2022 Draft out of Northern Collegiate High School in Sarnia, Ontario, Canada.

### 2023

- Split season between Rookie-level ACL Brewers and Single-A Carolina... Appeared in 60 games in first full professional season.
- Combined to tally 44 stolen bases, tied for the second-most in the Brewers organization... Second in Minor League Baseball among players who appeared in no more than 60 games.
- Hit .373 (66-177) against right-handed pitchers between the two levels.
- Led the Arizona Complex League in on-base percentage (.522).
- Among the Arizona Complex League leaders in stolen bases (2nd, 28), average (3rd, .362), walks (40) and walk percentage (5th, 22%).

- Reached base in all 23 games after promotion to Single-A Carolina... Had a .439 on-base percentage with more walks (17) than strikeouts (14).
- Promoted to Single-A Carolina on August 11, 2023.
- Named the Brewers Complex Player of the Month in July, 2023 after a .561 on-base percentage and 10 stolen bases.
- Set career-high with four stolen bases on June 9, 2023 at the ACL Padres.

### 2022

- Made eight appearances with the ACL Brewers Gold after signing with the brewers.
- Made professional debut on August 9, 2022 against the ACL Reds.

### AMATEUR

Played for the Canadian Junior National Team... Participated in three training camps in Florida and the Dominican Republic.

BREWERS PROSPECT	TS WITH 40+ SB IN 2023
55	Tyler Black (AA, AAA)
44	Jackson Chourio (AA, AAA)
44	Dylan O'Rae (Rk, A)

CAR	EER BATTING																	
YEAR	TEAM (LEVEL)	G	PA	AB	R	Н	2B	3B	HR	RBI	SB	CS	BB	SO	AVG	OBP	SLG	OPS
2022	ACL Brewers Gold (Rk)	8	33	26	6	8	0	0	0	3	4	1	6	7	.308	.424	.308	.732
2023	Carolina (A)	23	107	88	14	29	4	0	0	8	16	4	17	14	.330	.439	.375	.814
	ACL Brewers (Rk)	37	178	130	44	47	4	1	0	15	28	2	40	23	.362	.523	.408	.930
TOTAL	S (2 yrs.)	68	318	244	64	84	8	1	0	26	48	7	63	44	.344	.484	.385	.870



2024 SHUCKERS

FRONT

FORMATIO

ILWAUKEE

2023 Reviev

**DPPONENT** 

SHUCKERS HISTORY

BILOXI PRO BASEBALL



IP (START] 7.0, 5/27/23 at SA PITCHES 103, 8/5/23 at FRI 10+ K GAMES None RUNS ALLOWED 7, 4/28/23 vs. FRI IP (RELIEF) 4.0, 8/24/23 at TAC STRIKEOUTS 8, 2x, Last - 8/5/23 at FRI WALKS 6, 8/18/23 at RNO HITS ALLOWED 11, 8/5/23 at FRI

### PITCH MIX

FASTBALL / CUTTER / SINKER / CHANGEUP / SLIDER

- SHUCK FACTS
  - Spent the 2022 offseason with the Salt River Rafters of the Arizona Fall League.
  - First player ever drafted out of Purdue Northwest...
     Highest Division II player selected in 2021.

### TRANSACTIONS

- Acquired by the Brewers on November 15, 2023 from Oakland in exchange for Abraham Toro.
- Acquired by Oakland on July 31, 2023 from Arizona in exchange for Jace Peterson and cash considerations.
- Selected by Arizona in the fourth round of the 2021 Draft out of Purdue University Northwest.

### 2023

- Made 27 appearances, 26 starts split between Double-A Amarillo, Double-A Midland and Triple-A Las Vegas.
- Promoted to Triple-A Las Vegas on August 17, 2023 after 21 starts in Double-A.
- Struck out nine in 4.2 innings on August 5, 2023 in A's organizational debut at Frisco... Set season-high with 103 pitches.
- Sixth in the Texas League with a 2.05 ERA over five starts in May.
- Named the Texas League Pitcher of the Week on May 28, 2023 after six strikeouts over seven shutout innings at San Antonio.

### 2022

 Made 13 appearances, 10 starts between Single-A Visalia, High-A Hillsboro and Rookie-level ACL D-backs Black in first full professional season.

- Set career-high with nine strikeouts over five innings on August 31, 2022 against Tri-City.
- Struck out seven in High-A debut on August 14, 2022 against Spokane.

INFORMATION

BREWERS

2023 In Review

**OPPONENT** 

HISTORY

BILOXI PRO BASEBALL

MEDIA

- Activated from the 60-Day Injured List on July 22, 2022 after three relief appearances with the ACL D-backs Black.
- Placed on the 7-Day Injured List on April 8, 2022... Sent on a rehab assignment with the ACL D-backs Black on July 8, 2022.

### 2021

- Made two relief appearances with Single-A Visalia after signing with the Diamondbacks.
- Struck out four, allowed one run in three innings on September 9, 2023 against Lake Elsinore in professional debut.

### COLLEGE/AMATEUR

- Holds the Purdue Northwest program record with 13 career complete games... Only pitcher with more than three.
- Only pitcher in Purdue Northwest history with over 200 career strikeouts (211)... One of two with 100+.
- 2021 Great Lakes Intercollegiate Athletic Conference Pitcher of the Year.
- Became the first player in program history to be named an All-American... Named to three All-America teams in 2021.
- In 2021, set Purdue Northwest program records in ERA (1.81), opponent's average (.180), complete games (7) and strikeouts (97).
- Spent two summers with the Traverse City Pit Spitters of the Northwoods League... Won the 2019 Northwoods League Championship.

### CAREER PITCHING

GAN	EEN FITCHING																	
YEAR	TEAM (LEVEL)	W	L	ERA	G	GS	GF	CG	SHO	SV	IP	Н	R	ER	HR	BB	SO	HBP
2021	Visalia (A)	0	0	4.76	2	0	0	0	0	0	5.2	11	3	3	0	1	6	1
2022	Hillsboro (A+)	3	0	3.77	6	6	0	0	0	0	28.2	26	14	12	1	10	30	0
	Visalia (A)	0	2	3.46	4	4	0	0	0	0	13.0	12	6	5	2	5	17	0
	ACL D-backs Black (Rk)	2	0	0.00	3	0	0	0	0	0	4.2	3	1	0	0	2	7	0
2023	Las Vegas (AAA)	0	3	7.89	6	5	0	0	0	0	21.2	35	20	19	3	15	25	3
	Amarillo (AA)	4	7	4.71	19	19	0	0	0	0	91.2	91	49	48	11	36	90	3
	Midland (AA)	0	1	8.44	2	2	0	0	0	0	10.2	21	11	10	6	2	14	0
TOTAL	\$ (3 vrs.)	9	13	4.96	42	36	0	0	0	0	176.0	199	104	97	23	71	189	7



## LEFT-HANDED PITCHER

## NATE **PETERSON**

BATS LEFT

FRONT

2024 SHUCKERS

ORMATION

MEDIA

**MILWAUKEE** BREWERS

2023 Reviev

**DPPONENTS** 

THROWS LEFT

HEIGHT 5'10"

OPENING DAY AGE **24** BORN **2/15/2000 in Phoenix, AZ** College Illinois-Chicago (NCAA DI, Horizon)

### CAREER HIGHS

IP (START) 6.0, 8/22/23 vs. QC	IP (RELIEF) 5.0, 5/13/23 vs. FBG
PITCHES	STRIKEOUTS
89, 8/29/23 at BEL	7, 2x, Last - 5/5/23 at DEL
10+ K GAMES	WALKS
None	4, 2x, Last - 9/5/23 vs. CR
RUNS ALLOWED 6, 2x, Last - 9/5/23 vs. CR	HITS ALLOWED 8, 8/1/23 at SB

### SHUCK FACTS

- Threw three consecutive no-hitters while in high school at Lakeville North in Minnesota.
- Struck out 20 hitters in a seven-inning complete game at Lakeville North... Allowed three balls in play.

### TRANSACTIONS

- Selected in the eighth round by the Brewers out of the University of Illinois-Chicago (UIC).

### 2023

- Made 19 appearances, 12 starts in first professional season between Single-A Carolina and High-A Wisconsin.
- Over 12 starts, held a 3.28 ERA over 49.1 innings.
- Allowed one run over four innings in High-A debut on July 25, 2023 against Cedar Rapids.
- Promoted to High-A Wisconsin on July 19, 2023.
- Set career-high with seven strikeouts over four shutout innings on April 21, 2023 at Down East in first professional start... Tied mark on May 5 at Delmarva.
- Made professional debut on April 9, 2023 at Fayetteville.

### HIGH SCHOOL Lakeville North (MN) HOMETOWN Lakeville, MN ACQUIRED 8th Round (252nd Overall), 2022 Draft

### PITCH MIX

FASTBALL / SLIDER / CHANGEUP / CURVEBALL

### FROM UIC TO THE CREW!

Peterson became the first Flames player selected by the Brewers when he was drafted in 2022. Nate Orf, also a UIC program alumnus, appeared in 38 games with Biloxi during the 2016 season after signing as an undrafted free agent in 2013.

### COLLEGE/AMATEUR

- Became the second player in Illinois-Chicago program history to record at least 100 strikeouts in a season, struck out 102 in 88.0 innings in 2022.
- Led the Horizon League in 2022 with 102 strikeouts.
- Named to the 2022 Åll-Horizon League First Team.
   Transferred to Illinois-Chicago after three years at
- Oklahoma State. - Made 11 appearances for the Savannah Bananas in
- the Coastal Plain League during the 2019 season. - Struck out 87 batters with a 0.49 ERA in 42.0 innings
- Struck out 87 batters with a 0.49 ERA in 42.0 innings as a senior at Lakeville North,.

CAR	EER PITCHING																	
YEAR	TEAM (LEVEL)	W	L	ERA	G	GS	GF	CG	SHO	SV	IP	Н	R	ER	HR	BB	SO	HBP
2023	Wisconsin (A+)	2	3	4.94	7	7	0	0	0	0	31.0	32	18	17	6	13	23	0
	Carolina (A)	4	1	2.91	12	5	3	0	0	0	43.1	32	16	14	1	18	55	3
TOTAL	S (1 yr.)	6	4	3.75	19	12	3	0	0	0	74.1	64	34	31	7	31	78	3

SHUCKERS HISTORY



WEIGHT **180** 



OPENING DAY AGE 25 BORN 6/8/1998 in Langley, BC, Canada HIGH SCHOOL Yale Secondary School (BC)

### CAREER HIGHS

IP (START) <b>5.0, 8/30/17 at A-ATH</b>	IP (RELIEF) 5.0, 2x, Last - 8/15/17 vs. A-IND
PITCHES	STRIKEOUTS
49, 2x, Last - 8/30/18 vs. BIL	9, 8/10/17 vs. A-CUB
10+ K GAMES None	WALKS <b>3, 7x, Last - 6/20/19 at TRI</b>
RUNS ALLOWED <b>6, 3x, Last - 8/30/18 vs. BIL</b>	HITS ALLOWED 9, 7/31/17 at A-BRW

Highest drafted alumni from Yale Secondary

School... One of three alumni drafted in school

Represented Team Canada in the 2023 WBSC

### PITCH MIX

### FASTBALL / SLIDER

HOMETOWN Langley, BC, Canada

ACQUIRED Signed as a Free Agent, 12/19/23

SHUCKERS

2024

FRON

### Argentina. TRANSACTIONS

history.

SHUCK FACTS

- Signed by the Brewers as a free agent on December 19, 2023.

Americas Pan Am Games Qualifiers in Buenos Aires.

 Selected by the Diamondbacks in the 11th Round of the 2016 Draft out of Yale Secondary School in Langley, British Columbia.

### 2023

- Made 32 relief appearances with the independent Evansville Otters in the Frontier League.
- Finished the season third in the Frontier League with 17 saves.
- Held opponents to a 1.19 ERA at home with 34 strikeouts over 22.2 innings.
- Earned save on May 13, 2023 against Washington, his first in professional baseball since August 11, 2018 at Orem with the Missoula Osprey.

### 2022

- Made 39 appearances with the Evansville Otters, all in relief.
- Ended the season with 14 straight scoreless appearances.
- Made Frontier League debut on May 13, 2022 with two scoreless innings against New Jersey.

### 2021

- Appeared in 17 games between the Winnipeg Goldeyes in the American Association and the Welland Jackfish of the Intercounty Baseball League.
- Struck out season-high nine over eight innings on August 11, 2021 against Hamilton.

### 2019

- Allowed two runs over 20 appearances with Short-Season A Hillsboro, a 0.92 ERA.
- Limited right-handed hitters to a .106 average and a .446 OPS.

 Held opponents scoreless over his first 13 appearances.

### 2018

- Made 20 relief appearances between Rookie-level Missoula, the AZL Diamondbacks and Short-Season A Hillsboro.
- Transferred to Missoula on July 25, 2018... Did not allow a run in nine of his final 11 appearances.
- Promoted to Short-Season A Hillsboro on July 17, 2018 after two scoreless appearances with three strikeouts.
- Promoted to Missoula on July 12, 2018 after five appearances with the AZL Diamondbacks.

### 2017

- Made 13 appearances, five starts with the AZL Diamondbacks.
- Set season-high with nine strikeouts in 4.2 innings on August 10, 2017 against the AZL Cubs.

### 2016

- Made four starts, two relief appearances after signing with the Diamondbacks.
- Threw a scoreless innings on August 3, 2016 against the AZL Athletics in professional debut.

### AMATEUR

- Named a 2016 *Perfect Game* Canada/Puerto Rico Preseason Honorable Mention.
- Invited to the Tournament 12 at the Rogers Centre in 2015 as one of the top amateur prospects in Canada.

YALE SECONDAR	Y SCHOOL ALL-TIME DRAFTEES
Jake Polancic	2016, 11th Rd. (No. 329) - Arizona
Kurtis Kostuk	2013, 38th Rd. (No. 1,140) - Arizona
Carter Loewe	2016, 40th Rd. (No. 1,212) - Toronto

HISTORY



CAR	EER PITCHING																	
YEAR	TEAM (LEVEL)	W	L	ERA	G	GS	GF	CG	SHO	SV	IP	Н	R	ER	HR	BB	SO	HBP
2016	AZL Diamondbacks (Rk)	0	3	7.59	6	4	0	0	0	0	10.2	17	9	9	2	1	6	0
2017	AZL Diamondbacks (Rk)	2	5	7.38	13	5	0	0	0	0	46.1	62	44	38	4	24	54	8
2018	Hillsboro (A-)	0	0	0.00	2	0	0	0	0	0	1.2	0	0	0	0	3	2	0
	Missoula (Rk)	2	1	5.65	13	0	3	0	0	2	14.1	10	10	9	1	9	11	1
	AZL Diamondbacks (Rk)	0	0	4.26	5	0	1	0	0	0	6.1	5	3	3	0	6	12	1
2019	Hillsboro (A-)	2	0	0.92	20	0	5	0	0	0	19.2	10	2	2	0	15	16	2
2021	Winnipeg (INDY - AA)	0	1	13.50	9	0	3	0	0	0	8.2	14	18	13	1	10	6	1
	Welland (INDY - IBL)	1	1	4.20	8	8	0	0	0	0	45.0	42	23	21	4	21	40	9
2022	Evansville (INDY - FL)	5	3	2.66	37	0		0	0	0	47.1	21	19	14	3	20	71	8
2023	Evansville (INDY - FL)	1	5	2.16	32	0		0		17	33.1	21	14	8	3	18	48	
CAREE	R TOTALS (7 yrs.)	13	19	4.51	145	17	12	0	0	19	233.1	202	142	117	18	127	266	21
MiLB 1	TOTALS (4 yrs.)	6	9	5.55	59	9	9	0	0	2	99.0	104	68	61	7	58	101	12
INDY 1	"OTALS (3 yrs.)**	7	10	3.75	86	8	3	0	0	17	134.1	98	74	56	11	69	165	9
	• •														** Inco	nolete Da	ta for 202	2 and





SHUCKERS HISTORY

FRONT OFFICE

2024 Shuckers

MEDIA INFORMATION

MILWAUKEE Brewers

2023 In review

OPPONENTS





## CARLOS RODRÍGUEZ

BATS LEFT

CAREER HIGHS

2, 8/26/19 at OGD

4, 6x, Last - 9/7/23 at BIR

3, 8x, Last - 8/10/23 vs. TNS

HITS

RRI

HOME BLINS

HIT STREAK

THROWS LEFT

BUNS

MULTI-HR GAMES

STOLEN BASES

**ON-BASE STREAK** 

18,7/30-8/23/23

1, 8/26/19 at OGD

2, 4x, 6/10/23 at MIS

3, 5x, Last - 8/19/23 vs. GUA

HEIGHT 5'8"

WEIGHT **186** 

OPENING DAY AGE 23 BORN 12/07/2000 in Valencia, Venezuela HOMETOWN Valencia, Venezuela ACQUIRED International Free Agent, 7/2/17

### AWARDS/HONORS/RANKINGS

2023 Brewers MiLB.com Organizational All-Star May 29, 2022 Midwest League Player of the Week 2019 Brewers MiLB.com Organization All-Star 2018 DSL Mid-Season All-Star

SHUCK FACTS

11.8/4-8/19/19

- Played for Navegantes del Magallanes in the Liga Venezolana de Béisbol Profesionale during the 2023/24 off-season... Navegantes alumni include José Altuve, Elvia Andrus, Johan Santana and Luis Arráez.
- Finished one point behind Andrés Chaparro in the 2023/24 LVPB Rookie of the Year voting... Slashed .354/.442/.449 in 36 games.
- One of eight Venezuelan players to play for the Shuckers in 2023.
- Named a Brewers Top-30 prospect by MLB Pipeline every year from 2018-22... Reached as high as 12th-best in the system prior to the canceled 2020 season.
- Spent the 2020 season at the Brewers Alternate Training Site in Appleton, Wisconsin.
- Received the second-largest bonus in the Brewers 2017 International signing class.

### TRANSACTIONS

- Signed with the Brewers as an International free agent on July 1, 2017 out of Venezuela.

### 2023

- Appeared in 115 games, a new career-high.
- Tied for fifth in the Southern League with nine outfield assists.
- Finished the season with a .291 average, the thirdhighest in the Southern League and the third-best in franchise history.
- Among the Double-A leaders in K% (11.5%, 3rd), SwStr% (6.9%, T-9th).
- Slashed .324/.378/.427 with an 11% K% over the final 37 games of the year starting on August 1.
- Tallied three different on-base steaks of at least 17 games (18g: 7/30-8/23, 17g: 6/28-7/27, 17g: 4/9-5/3)... Reached base in first 17 games in Double-A.
- Tied career-high with four hits on September 7, 2023 at Birmingham.
- Hit only home run of year on August 5, 2023 at Pensacola.

### 2022

- Limited to 42 games with High-A Wisconsin after suffering an ACL injury in late May.

- Prior to injury, reached base in his final 10 games, tallied a hit in the last six.
- Named the Midwest League Player of the Week on May 29, 2022.
- Slashed .305/.396/.500 with 11 extra-base hits, six stolen bases over 24 games in May.
- Went 4-12 with a double in five appearances during Brewers Spring Training.
- Entered the season as the 23rd-best prospect in the Brewers system by MLB Pipeline and Baseball America.

### 2021

- Appeared in a career-high 94 games with High-A Wisconsin.
- Tied single-game career-high for hits and RBI in a 4-5, three RBI performance on September 5, 2021 against Beloit.

### 2019

- Named a 2019 MiLB.com Brewers Organizational All-Star.
- Appeared in 43 games between Rookie-level Rocky Mountain and AZL Brewers Gold.
- Sixth in the Pioneer league in average (.331) and strikeout percentage (13%).
- Collected a hit in 31 of 36 games after joining the Vibes... Collected a hit in 12 of the last 13 games.
- Set single-game career-high with two home runs on August 26, 2019 at Ogden... Smashed all three home runs in the season between August 26-27, 2019.
- Assigned to Rocky Mountain on July 25, 2019 after seven games in the Arizona League.

### 2018

- Named a Dominican Summer League Mid-Season All-Star.
- Appeared in 61 games between the AZL Brewers and DSL Brewers.
- Promoted to the AZL Brewers on July 6, 2019.
- Slashed .414/.446/.483 with a .929 OPS over his first 20 career games... Collected a hit in 18 of 20.
- Made professional debut in a 2-5 performance on June 2, 2018 at the DSL Rangers 2.



OPPONENTS

HISTORY

BILOXI PRO BASEBALL

## 2024 Shuckers

MEDIA INFORMATION

BREWERS

FRON

CAR	EER BATTING																	
YEAR	TEAM (LEVEL)	G	PA	AB	R	Н	2B	3B	HR	RBI	SB	CS	BB	SO	AVG	OBP	SLG	OPS
2018	AZL Brewers (Rk)	5	22	20	4	7	0	0	0	1	2	1	2	1	.350	.409	.350	.759
	DSL Brewers (Rk)	56	230	217	38	70	13	1	2	32	12	8	7	19	.323	.358	.419	.778
2019	Rocky Mountain (Rk)	36	157	151	20	50	3	1	3	12	4	6	4	20	.331	.350	.424	.774
	AZL Brewers Gold (Rk)	7	22	22	5	7	1	0	0	1	1	1	0	2	.318	.318	.364	.682
2021	Wisconsin (A+)	94	382	345	43	92	17	4	1	38	15	6	35	75	.267	.336	.348	.684
2022	Wisconsin (A+)	42	166	142	23	38	10	1	3	21	10	3	18	35	.268	.355	.416	.771
2023	Biloxi (AA)	115	436	392	51	114	21	3	1	43	14	8	40	50	.291	.359	.367	.726
TOTAL	S (5 yrs.)	355	1415	1289	184	378	65	10	10	148	58	33	106	202	.293	.351	.383	.734

### SHUCKERS SINGLE-SEASON AVERAGE LEADERS

.307	Orlando Arcia, 2015
.301	Patrick Leonard, 2019
.291	Carlos Rodriguez, 2023
.280	Jackson Chourio, 2023
	CJ Hinojosa, 2019



FRONT OFFICE





## RAMÓN **RODRÍGUEZ**



BATS RIGHT

CAREER HIGHS

4. 7/2/18 vs. IDF

2, 7/24/21 vs. HV

4, 3x, Last - 7/9/22 at BRK

HOME RUNS

HIT STREAK

HITS

RRI

THROWS RIGHT

RUNS

MULTI-HR GAMES

STOLEN BASES

1, 7/24/21 vs. HV

2, 5/10/22 at HV

ON-BASE STREAK

10,7/4-7/30/17

3. 2x. Last - 8/3/23 vs. POR

HEIGHT **6'0"** 

WEIGHT **210** 

OPENING DAY AGE 25 BORN 10/30/1998 in Ponce, Puerto Rico HIGH SCHOOL Puerto Rico Baseball Academy (PR) HOMETOWN Ponce, Puerto Rico ACQUIRED Signed as a Free Agent on 12/26/23

### AWARDS/HONORS/RANKINGS

2017 Pioneer League Champion

FRON

2023 In Review

HISTORY

SHUCK FACTS

8,7/27-8/19/19

- Has spent the last three winters with Mayaguez in the Liga de Béisbol Profesional Roberto Clemente in Puerto Rico... Appeared in seven games during the 2023/24 season.
- Has split time between three levels in each of the last three years.
- Has made 273 of his 281 career starts at catcher.
- Appeared in three games with the Mesa Solar Sox in the Arizona Fall League during the 2021 season.

### TRANSACTIONS

- Signed as a free agent by the Brewers on December 26, 2023.
- Signed as a free agent with Baltimore on March 23, 2021.
- Selected by Los Angeles (NL) in the 30th Round of the 2016 Draft out of Puerto Rico Baseball Academy.

### 2023

- Appeared in 54 games between Single-A Delmarva, Double-A Bowie and Triple-A Norfolk... Started 46 games at catcher.
- Appeared at three different levels in the same season for the fourth time in his career.
- Promoted to Triple-A Norfolk on August 12, 2023... Placed on the Development List on September 12.
- Transferred to Double-A Bowie on July 14, 2023.
   Transferred to Double-A Bowie on June 29, 2023... Promoted back to Norfolk on June 3, 2023.
- Promoted back to Norfolk on June 3, 2023.
   Promoted to Triple-A Norfolk on June 20, 2023.
- Placed on the 7-Day Injured List on May 11, 2023... Set to Single-A Delmarva on a rehab assignment on June 6... Activated on June 13.
- Tallied season-high three hits on May 5, 2023 against Erie... Tied mark on June 25 at Nashville.
- Earned a non-roster invite to 2023 Spring Training with Baltimore.

### 2022

- Appeared in 64 games split between High-A Aberdeen, Double-A Bowie and Triple-A Norfolk.
- Promoted to Double-A Bowie on September 16, 2022.

- Transferred to High-A Aberdeen on September 13, 2022.
- Tallied three three-hit games in first four Triple-A games.
- Made Triple-A debut on September 3, 2022 against Lehigh Valley, tallied three hits and a home run.
- Promoted to Triple-A Norfolk on September 2, 2022.
   Placed on the 7-Day Injured List on July 21, 2022...
- Activated on August 23.
- Transferred to High-A Aberdeen on June 17, 2022.
- Promoted to Double-A Bowie on June 13, 2022.

### 2021

- Appeared in 54 games between Single-A Delmarva, High-A Aberdeen and Double-A Bowie during first season in the Baltimore organization.
- Hit .357 (10-28) with an /816 OPS over eight games in September.
- Transferred to High-A Aberdeen on September 7, 2021.
- Promoted to Double-A Bowie on September 3, 2021.
- Transferred to High-A Aberdeen on August 5, 2021.
- Promoted to Double-A Bowie on July 29, 2021.
- Smashed two home runs, tallied four RBI on July 24, 2021 against Hudson Valley.
- Transferred to High-A Aberdeen on July 20, 2021.
- Promoted to Double-A Bowie on July 16, 2021.

### 2019

- Appeared in 36 games split between Rookie-level Ogden and High-A Rancho Cucamonga.
- Made High-A debut on June 20, 2019 against Lancaster.
- Promoted to High-A Rancho Cucamonga on July 8, 2019.

### 2018

- Appeared in 70 games between Single-A Great Lakes and Rookie-level Ogden.
- Set career-high with four hits on July 2, 2018 against Idaho Falls.
- Transferred to Rookie-level Ogden on June 14, 2018.



## FRONT

2024 Shuckers

MEDIA INFORMATION

2017

YEAR

2016

2017

2018

- Appeared in 32 games between Single-A Great Lakes, Rookie-level Ogden and Rookie-level AZL Dodgers.
- Helped Ogden win the Pioneer League Championship Series, the first in franchise history... Tallied five hits in five games during the playoff run.
- Promoted to Rookie-level Ogden on August 1, 2017. - Transferred to Rookie-level AZL Dodgers on July

### 19, 2017.

### CAREER BATTING TEAM (LEVEL) PA AB R Н 2B 3B HR RBI SB CS BB SO AVG OBP AZL Dodgers (Rk) 1 1 1 0 0 0 0 0 0 0 0 0 0 .000 .000 Great Lakes (A) 3 3 0 0 0 0 0 0 0 0 2 .000. .000. 1 0 Ogden (Rk) 17 66 58 7 16 3 1 2 13 0 0 4 10 .276 .333 47 5 0 11 AZL Dodgers (Rk) 14 54 10 18 0 0 0 6 5 .383 .444 Great Lakes (A) 33 120 110 7 23 4 0 1 13 0 0 8 17 .209 .269



BILOXI PRO Baseball



### 2016

- Made professional debut on August 28, 2016 against the AZL Giants... Only appearance of the season.

OPS

SLG

.000 .000

.000 .000

.466 .799

.489 .934

.273 .542

IOLES

ASEBA -/6

	Ogden (Rk)	37	132	116	15	29	5	0	0	13	0	1	14	13	.250	.326	.293	.619	
2019	Rancho Cucamonga (A+)		9	9	0	3	1	Ő	0	0	0	0	0	2	.333	.333	.444	.778	
2010	Ogden (Rk)	33	118	104	11	29	8	Õ	3	16	Õ	Ő	12	23	.279	.350	.442	.793	
2021	Bowie (AA)	6	19	17	0	3	1	Ő	Ő	1	Ő	Ő	2	7	.177	.263	.235	.499	
	Aberdeen (A+)	22	86	82	10	25	4	0	4	13	Ō	Ō	3	14	.305	.326	.500	.826	
	Delmarva (A)	26	102	91	10	20	5	0	1	15	0	0	8	18	.220	.294	.308	.602	
2022	Norfolk (AAA)	5	17	17	4	10	1	0	1	6	0	0	0	2	.588	.588	.824	1.412	
	Bowie (AA)	2	7	7	1	2	2	0	0	0	0	0	0	0	.286	.286	.571	.857	
	Aberdeen (A+)	57	204	182	21	44	2	1	2	21	7	1	15	25	.242	.305	.297	.602	
2023	Norfolk (AAA)	12	48	39	4	11	2	0	0	3	1	0	7	3	.282	.383	.333	.716	
	Bowie (AA)	37	137	114	13	25	5	0	3	11	1	1	19	14	.219	.324	.342	.666	
	Delmarva (A)	5	19	19	3	5	1	0	0	2	0	0	0	2	.263	.263	.316	.579	
TOTAL	.S (7 yrs.)	311	1142	1016	116	263	49	2	17	138	9	3	98	157	.259	.325	.361	.686	
									A Charles			and the second		1		8			



### LEFT-HANDED PITCHER

## ADAM SEMINARIS

BATS RIGHT

THROWS LEFT

HEIGHT 6'0"

WEIGHT **191** 

ACOUIRED Trade with Los Angeles (AL), 11/23/22

August 29, 2021 High-A West Pitcher of the Week

HIGH SCHOOL Ayala (CA)

HOMETOWN Pomona, CA



OPENING DAY AGE 25 BORN 10/19/1998 in Pomona, CA COLLEGE Long Beach State (NCAA DI, Big West)

### **CAREER HIGHS**

IP (START) 7.0, 2x, Last - 5/17/23 at CHA PITCHES 101, 5/17/23 at CHA 10+ K GAMES 1, 4/22/22 at EVE RUNS ALLOWED 7. 7/16/21 at RC IP (RELIEF) 4.0, 2x, Last - 5/6/22 at SPO STRIKEOUTS 10, 4/22/22 at EVE WALKS 5, 7/10/22 vs. CHA HITS ALLOWED 9, 6/26/22 at BIR

PITCH MIX Fastball / Changeup / Slider / Curveball

AWARDS/HONORS/RANKINGS

2023 Arizona Fall League Champion

### SHUCK FACTS

- Made six appearances, two starts with the Surprise Saguaros in the 2023 Arizona Fall League... Won the AFL title with Surprise.
- Brother, Anthony, played baseball at the University of Arkansas-Fort Smith (NCAA DIII).
- Was the first pitcher selected in a run that saw the Angels select a pitcher with 21 straight picks between the 2020 and 2021 Draft.
- Spent the 2020 season at the Angels' Alternate Training Site, held at Long Beach State.
- First Long Beach State player drafted by the Angels since Jered Weaver in 2004.

### TRANSACTIONS

- Traded to the Brewers from Los Angeles (AL) on November 23, 2022 with Janson Junk and Elvis Peguero in exchange for Hunter Renfroe.
- Selected by Los Angeles (AL) in the fifth round of the 2020 Draft out of Long Beach State University.

### 2023

- Limited to 16 starts between Double-A, Triple-A and Rookie-level.
- Promoted to Triple-A Nashville on September 22, 2023... Threw three innings in debut on September 23 against Jacksonville.
- Sent on a rehab assignment with the ACL Brewers on August 1, 2023... Made three starts prior to activation on August 22.
- Placed on the 7-Day Injured List on May 23, 2023... Transferred to the 60-Day Injured List on July 22.
- Tied career-high with seven innings on May 17, 2023 at Chattanooga... Set career-high with 101 pitches.
- Made Brewers organizational debut on April 13, 2023 against Pensacola... Struck out six in 4.2 innings.

### 2022

- Made 21 starts between High-A Tri-City, Double-A Rocket City and Triple-A Salt Lake.
- One of five pitchers in the Angels organization to pitch at three different minor league levels in 2022.
- Promoted to Salt Lake on August 2, 2022.
- Made seven starts with Rocket City before being promoted... Spent 56 days in Double-A before promotion to Salt Lake.
- Promoted to Rocket City on June 7, 2022.
- Allowed four earned runs over 36.2 innings with Tri-City, a 0.98 ERA.
- Struck out career-high 10 batters in four innings on April 22, 2022 at Everett.
- Named the 29th-best Angels prospect by *Baseball America* prior to the season.

### 2021

- Made 18 starts in first professional season between Single-A Inland Empire and High-A Tri-City.
- Named the High-A West Pitcher of the Week on August 29, 2021 after six shutout innings against Eugene.
- Promoted on August 18, 2021 after 14 starts with Inland Empire.
- Made professional debut on May 8, 2021 against Rancho Cucamonga.

### COLLEGE/AMATEUR

- Made seven starts for the Orleans Firebirds during the 2019 Cape Cod Baseball League season.
- Named a 2019 All-Big West Honorable Mention after spending the season as the Dirtbags' Friday night starter.
- Led the Alaska Baseball League with a 0.38 ERA over 47.0 innings in 2018 with the Anchorage Bucs... Named the All-League First Team Starting Pitcher.

HISTORY



FRONT

2024 SHUCKERS

MEDIA INFORMATION

BREWERS

2023 In Review

OPPONENTS

CAR	EER PITCHING																	
YEAR	TEAM (LEVEL)	W	L	ERA	G	GS	GF	CG	SHO	SV	IP	Н	R	ER	HR	BB	SO	HBP
2021	Tri-City (A+)	2	0	2.84	4	4	0	0	0	0	19.0	15	6	6	0	7	18	0
	Inland Empire (A)	4	5	5.46	16	14	0	0	0	0	64.1	73	47	39	9	19	94	5
2022	Salt Lake (AAA)	2	5	5.24	9	9	0	0	0	0	34.1	43	20	20	5	16	27	1
	Rocket City (AA)	3	4	4.70	8	7	0	0	0	0	30.2	37	17	16	0	14	27	1
	Tri-City (A+)	2	2	0.98	7	5	0	0	0	0	36.2	27	8	4	2	8	43	2
2023	Nashville (AAA)	0	0	15.00	1	1	0	0	0	0	3.0	7	5	5	1	2	1	0
	Biloxi (AA)	2	5	5.70	12	12	0	0	0	0	53.2	60	35	34	5	21	57	2
	ACL Brewers (Rk)	0	1	3.38	3	3	0	0	0	0	5.1	9	2	2	0	2	6	0
CAREE	R TOTALS (3 yrs.)	15	22	4.59	60	55	0	0	0	0	247.0	271	140	126	22	89	273	11



FRONT OFFICE

SHUCKERS HISTORY

BILOXI PRO Baseball





### **RIGHT-HANDED PITCHER**

## TANNFR **Shears**

BATS RIGHT

THROWS RIGHT

HEIGHT 6'3"

WEIGHT 205

ACOUIRED Signed as a Free Agent, 1/21/23

2023 Brewers MiLB.com Organizational All-Star

HIGH SCHOOL Enochs (CA)

HOMETOWN Riverbank, CA

PITCH MIX

AWARDS/HONORS/RANKINGS

FASTBALL / SPLITTER / SLIDER



OPENING DAY AGE 24

BORN 6/20/1999 in Modesto, CA

COLLEGE Illinois-Chicago (NCAA DI. Horizon). Modesto Junior Coll. (CCCAA), Sacramento State (NCAA DI, WAC)

### **CAREER HIGHS**

IP (START) No Milb Starts	IP (RELIEF) 2.1, 4x, Last - 7/4/23 vs. BEL
PITCHES	STRIKEOUTS
50, 6/18/23 at GL	4, 5x, Last - 9/7/23 vs. CR
10+ K GAMES	WALKS
None in MiLB	3, 3x, Last - 9/3/23 at BEL
RUNS ALLOWED	HITS ALLOWED
2, 2x, Last - 7/23/23 at DAY	2, 7x, Last - 7/23/23 at DAY

### SHUCK FACTS

- One of three members of the 2022 Schaumburg Boomers pitching staff to sign with the Brewers (Ryan Middendorf, Darrell Thompson).
- First player in Enochs High School history to play in full-season minor league baseball ... One of three to play professional baseball.

### TRANSACTIONS

- Signed with the Brewers as a free agent on January 1,2023
- Traded to the Schaumburg Boomers (Frontier League) on June 15, 2022 for a player to be named later.
- Signed with the Chicago Dogs (American Association) on June 12, 2022.

### 2023

- Made 41 appearances between Single-A Carolina and High-A Wisconsin in first season in MiLB... Combined for 10 saves.
- Led Wisconsin with seven saves... Five of seven saves came between July 9 and August 6, 2023.
- Limited right-handed batters to a .099 average, the fourth-lowest among pitchers in Class-A (min. 40.0 IP)... Right-handed batters had a 39% strikeout rate.
- Allowed three hits over final 12 appearances with Wisconsin. (3-40, 20 K).
- Promoted to High-A Wisconsin on June 10, 2023.

- Earned first MiLB save on April 27, 2023 at Kannapolis with two scoreless innings, four strikeouts.
- Made Brewers' organizational debut on April 9, 2023 at Fayetteville.

### 2022

- Split time with the Chicago Dogs and Schaumburg Boomers after finishing college career at UIC.
- Helped the Boomers reach second straight Frontier League Championship Series.
- Struck out multiple batters in 16 of 21 appearances with Schaumburg.
- Set season-high with 3.2 scoreless innings on
- August 18, 2022 at Lake Erie. Traded to Schaumburg on June 15, 2022.
- Made professional debut on June 11, 2022 against
- Kansas City with the Chicago Dogs.

### COLLEGE/AMATEUR

- Split college career between Illinois-Chicago (UIC), Sacramento State and Modesto Junior College.
- Made 70 career collegiate appearances, 64 out of the bullpen.
- Tallied seven saves over 29.0 innings during senior season.
- Transferred to UIC before appearing in a game with Sacramento State.

CAR	CAREER PITCHING																	
YEAR	TEAM (LEVEL)	W	L	ERA	G	GS	GF	CG	SHO	SV	IP	Н	R	ER	HR	BB	SO	HBP
2022	Schaumburg (FL - INDY)	2	0	1.07	21	0	0	0	0	0	33.2	23	9	4	2	16	44	6
	Chicago (AA - INDY)	0	0	16.20	1	0	1	0	0	0	1.2	3	3	3	1	0	1	0
2023	Wisconsin (A+)	3	1	1.52	26	0	21	0	0	7	29.2	14	6	5	2	25	44	9
	Carolina (A)	1	1	1.35	15	0	9	0	0	3	20.0	12	4	3	1	17	33	2
CAREE	R TOTALS (2 yrs.)	6	2	1.58	63	0	31	0	0	10	85.0	52	22	15	6	58	122	17
MiLB T	TOTALS (1 yr.)	4	2	1.45	41	0	30	0	0	10	49.2	26	10	8	3	42	77	11
INDY T	'OTALS (1 yr.)	2	0	1.78	22	0	1	0	0	0	35.1	26	12	7	3	16	45	6



BREWERS

FRON

SHUCKERS

MEDIA INFORMATION

OPPONENTS

HISTORY

BILOXI PRI BASEBALI



BATS RIGHT

HEIGHT 6'4"

WEIGHT 217

HIGH SCHOOL Dutch Fork (SC)

AWARDS/HONORS/RANKINGS

HOMETOWN Columbia, SC

PITCH MIX

OPENING DAY AGE 25 BORN 5/29/1998 in Columbia, SC COLLEGE South Carolina (NCAA DI. SEC)

### CAREER HIGHS

IP (START) 6.1, 7/27/22 vs. MTG PITCHES 97, 8/30/22 @ RCT 10+ K GAMES 2, Last - 7/3/23 vs. MIS RUNS ALLOWED 8. 2x. Last - 7/8/23 at PNS IP (RELIEF) 5.0, 4/15/22 @ BEL STRIKEDUTS 11, 7/3/23 vs. MIS WAI KS 5, 5x, Last - 8/30/23 at TNS HITS ALLOWED 9.6/2/22@PNS

SHUCK FACTS

- College teammates with Brewers farmhands Noah Campbell and Wes Clarke.
- Serves as the Brewers Minor League Player Representative in the MLBPA.

### TRANSACTIONS

Signed with the Brewers on July 24, 2020 as an Undrafted free agent.

### 2023

- Split season between bullpen and rotation with Double-A Biloxi... Made 12 starts, 13 relief appearances.
- Limited opponents to a .587 OPS with a 2.76 ERA over his final three starts (16.1 IP. 5 ER. 12 K).
- Tied season-best with six shutout innings on September 5, 2023 at Birmingham.
- Set career-high with 11 strikeouts over six shutout innings in front of a sellout crowd on July 3, 2023 against Mississippi.
- Allowed three earned runs over 15.0 innings in May, 2023

### 2022

- Split the season between the Shuckers and High-A Wisconsin.
- -Eighth in the Brewers organization in starts (21), ninth in strikeouts (118), 10th in innings (114.0).
- Pitched into the sixth inning in five of 17 starts with the Shuckers.
- Set career-high on July 27, 2022 with 6.1 innings against Montgomery
- Promoted to Biloxi on May 17, 2022 after seven appearances with the Timber Rattlers.

Named the May, 2022 Brewers Co-Minor League Pitcher of the Month... Went 1-1 with a 1.37 ERA and 27 strikeouts over 19.2 innings.

ACOUIRED Signed as an Undrafted Free Agent, 7/24/20

May, 2022 Brewers Minor League Co-Pitcher of the Month

FASTBALL / CHANGEUP / CUTTER / CURVEBALL

- Recorded first career 10-strikeout performance on April 15, 2022 at Beloit.
- Entered the season as the 28th-best prospect in the system by Baseball America.

### 2021

- Made 13 starts between Rookie-level, Single-A and High-A.
- Promoted to High-A Wisconsin on August 17, 2021.
- Placed on the Injured List on June 3, 2021... Sent on a rehab assignment to the ACL on July 22, 2021... Activated off the Injured List on July 30, 2021.
- Struck out seven in 2.2 innings with the ACL Brewers Blue on July 27, 2021 against the ACL Padres.
- Set season-high with nine strikeouts in professional debut on May 9, 2021 against Fayetteville.

### COLLEGE/AMATEUR

- Primarily used as a reliever at South Carolina... Made all nine career starts at college in 2019.
- Collected two saves during the 2020 season, struck out 16 in 8.2 innings.
- Made 21 relief appearances in 2018 as a redshirt freshman.
- Used a redshirt during the 2017 season... Did not play.
- Named the 10th-best right-handed high school pitcher in South Carolina by Perfect Game.
- 2015 and 2016 South Carolina Class-AAAA All-State selection

### CAREER PITCHING

UAII																		
YEAR	TEAM (LEVEL)	W	L	ERA	G	GS	GF	CG	SHO	SV	IP	Н	R	ER	HR	BB	SO	HBP
2021	Wisconsin (A+)	1	1	7.20	5	5	0	0	0	0	20.0	22	16	16	3	14	25	2
	Carolina (A)	4	1	3.86	6	6	0	0	0	0	28.0	21	12	12	3	11	36	5
	Brewers Gold (Rk)	0	0	1.93	2	2	0	0	0	0	4.2	1	1	1	1	3	10	0
2022	Biloxi (AA)	4	2	5.71	18	17	1	0	0	0	80.1	88	53	51	18	46	75	10
	Wisconsin (A+)	2	1	2.41	7	4	1	0	0	0	33.2	23	10	9	4	11	43	2
2023	Biloxi (AA)	7	5	4.62	25	12	4	0	0	1	97.1	83	59	50	13	36	107	9
CAREE	R TOTALS (3 yrs.)	18	10	4.74	63	46	6	0	0	1	264.0	238	151	139	42	121	296	28



Pg. 70 / 2024 BILOXI SHUCKERS MEDIA GUIDE 2024 SHUCKERS

**DPPONENT** 

SHUCKERS

**ILOXI PRC** BASEBALI

**IILWAUKEE** 

FORMATIO

FFICE

2024 SHUCKERS



#### LEFT-HANDED PITCHER

## RUSSELL SMITH

BATS LEFT

THROWS LEFT

HEIGHT 6'7'



WEIGHT 255

ACOUIRED 2nd Round (51st Overall), 2021 Draft

HIGH SCHOOL Midlothian (TX)

FASTBALL / CHANGEUP / SLIDER

DRAFTING THE FROGS

round pick, Brayden Taylor.

HOMETOWN Midlothian, TX

PITCH MIX

OPENING DAY AGE 25 BORN 9/10/1998 in Midlothian, TX COLLEGE TCU (NCAA DI, Big 12)

#### CAREER HIGHS

IP (START) IP (RELIEF) 6.0. 3x. Last - 7/26/22 vs. CR 3.0. 5x. Last - 9/14/23 vs. MTG PITCHES STRIKEOUTS 96, 7/8/22 at SB 9, 7/8/22 at SB 10+ K GAMES WALKS None 5, 2x, Last - 7/14/22 at WM RUNS ALLOWED HITS ALLOWED 7, 4/20/22 vs. QC 7, 4x, Last - 7/8/22 at SB

- SHUCK FACTS

   Highest-drafted player to attend Midlothian
   High School... One of three players drafted from
   Midlothian.
  - Had never made a relief appearance in professional baseball prior to the 2023 season.
  - Made six starts in 2022 with the Glendale Desert Dogs in the Arizona Fall League (19 K, 18.2 IP).

#### TRANSACTIONS

- Selected in the second round of the 2021 Draft out of Texas Christian University (TCU).
- Drafted in the 38th round by the Cubs out of Midlothian High School... Elected to enroll at TCU.

#### 2023

- Allowed three runs over his final 13 appearances (17.1 IP, 6 BB, 23 K, 1.56 ERA, .197 AVG).
- Went multiple innings in 20 of his 29 appearances.
- Missed from July 23-30, 2023 on the Injured List.
- Promoted to Biloxi on May 23, 2023 after eight appearances at High-A Wisconsin.

#### 2022

- Made 15 appearances at High-A Wisconsin in his first professional season.
- Missed the final six week of the year after being placed on the Injured List on August 4, 2022.
- Set career-high with nine strikeouts over five innings on July 8, 2022 at South Bend.
- Threw four scoreless innings on April 14, 2022 at Beloit in his professional debut.

#### COLLEGE/AMATEUR

- Struck out eight in his final college start on June 5, 2021 in the NCAA Fort Worth Regional against Dallas Baptist.

Smith was one of 13 different players on the 2021 TCU Horned

Frogs roster to be selected in the MLB Draft, including 2023 first-

- Named to the Second-Team All-Big 12 in 2021.
- Limited to four starts in 2020 as the Sunday starter.
- Missed all of 2019 with Tommy John surgery.
- Made 11 starts as a freshman in 2018.
- Named a Rawlings-*Perfect Game* second-team All-American as a senior.
- Named the second-best left-handed high school pitcher, eight-best overall prospect in Texas by Perfect Game.
- Invited to the 2016 Perfect Game National Showcase at Jet Blue Park in Fort Myers, Florida... Teammates with 2021 and 2022 Shucker Gabe Holt and 2023 Shucker teammates Freddy Zamora and Lamar Sparks.

CAR	CAREER PITCHING																	
YEAR	TEAM (LEVEL)	W	L	ERA	G	GS	GF	CG	SHO	SV	IP	Н	R	ER	HR	BB	SO	HBP
2022	Wisconsin (A+)	2	5	4.87	15	15	0	0	0	0	68.1	63	44	37	8	27	62	2
2023	2023 Biloxi (AA)		3	5.11	21	1	6	0	0	0	37.0	37	22	21	8	18	47	5
	Wisconsin (A+)	1	2	4.15	8	1	0	0	0	0	17.1	21	10	8	2	11	27	1
TOTAL	TOTALS (2 yrs.)		10	4.84	44	17	6	0	0	0	122.2	121	76	66	18	56	136	8



## OFFICE

2024 Shuckers

MEDIA INFORMATION

BREWERS

2023 In Review

BILOXI PRO Baseball

## OUTFIELDER

## LAMAR SPARKS

BATS RIGHT

THROWS RIGHT

HEIGHT 6'1"

OPENING DAY AGE 25 BORN 9/26/1998 in Beaumont, TX HIGH SCHOOL Sevan Lakes (TX)

HOMETOWN Katy, TX ACQUIRED Signed as a Free Agent, 1/11/23

WEIGHT 170

#### **CAREER HIGHS**

HITS	RUNS
5, 8/17/17 at RSX	<b>3, 4x, Last - 9/7/23 at BIR</b>
HOME RUNS 2, 9/2/23 at TNS	MULTI-HR GAMES 1. Last - 9/2/23 at TNS
RBI	STOLEN BASES
4, 3x, Last - 9/2/23 at TNS	2, 8x, Last - 8/10/23 vs. TNS
HIT STREAK	ON-BASE STREAK
11, 8/20-9/2/21	20, 7/18-8/18/17

#### SHUCK FACTS

- Born in Beaumont, Texas, home to NCAA DI Lamar University.
- Committed to McLennan Community College prior to signing with the Orioles.
- Played for the Missoula Paddleheads of the Pioneer League, the former Rookie-league affiliate of the Arizona Diamondbacks... The Paddleheads became an independent Partner League member after the reorganization of MiLB in 2020.

#### TRANSACTIONS

- Signed with the Brewers as a free agent on January 11, 2023.
- Released by the Orioles on April 2, 2022.
- Selected by the Orioles in the fifth round of the 2017 Draft out of Seven Lakes High School in Katy, Texas.

#### 2023

- Appeared in a career-high 90 games... Set careerhigh with 19 stolen bases... Was one of five Shuckers to record at least 15 stolen bases.
- Tied for eighth in the Southern League with seven outfield assists.
- Tallied first MiLB multi-home run game on September 2 at Tennessee... Led off the game with a home run to right.
- Hit home runs in back-to-back games on May 24 and May 25, his first home runs in affiliated-ball since 2021.
- Missed from April 29-May 16, June 17-25 on the 7-Day Injured List.
- Scored the game-winning run on a wild pitch for a 4-3 walk-off win on April 25, 2023 against Mississippi.

#### 2022

- Set career-highs in every offensive category outside of strikeouts.
- Helped lead the Paddleheads to their second straight Pioneer League Championship Series.
- Fifth in the Pioneer league in average (.399), sixth in hits (138), eighth in home runs (18), ninth in RBI



#### AWARDS/HONORS/RANKINGS

2022 Pioneer League Postseason All-Star

#### BREWER CONNECTIONS

The Pioneer League features the Rocky Mountain Vibes, the former Rookie-league affiliate of the Brewers. Colorado Springs was also home to the Colorado Springs Sky Sox, the Brewers Triple-A affiliate from 2015-18.

- Named a 2022 Pioneer League Post-Season All-Star.
- Between July 1 and August 31, 2022, hit 13 home runs, drove in 50 runs, smashed 34 extra base hits, stole nine bases.
- Tallied two home runs, eight RBI on July 17, 2021 in a 21-8 win at Great Falls.

#### 2021

- Appeared in 72 games between Single-A Delmarva and High-A Aberdeen.
- Tallied a hit in 11 of his first 12 games with the IronBirds.
- Promoted to Aberdeen on August 17, 2021.

#### 2019

- Appeared in 36 games with the GCL Orioles.
- Tallied a season-high three hits and three RBI on July 22, 2019 at the GCL Braves
- Hit in the face with a 94 MPH fastball during a game in July, sustained multiple facial fractures.

#### 2018

- Missed the entire season with an injury.
- Placed on the 60-day injured List on June 18, 2018.

#### 2017

- Appeared in 42 games with the GCL Orioles after signing.
- Reached base in 20 straight games, a career-high, from July 18 to August 18, 2017.
- Set single-game career highs in hits and RBI in a 5-6, four RBI performance on August 17, 2017 at the GCL Red Sox... Was a home run shy of the cycle.
- Made professional debut on July 8, 2018 at the GCL Rays.

#### AMATEUR

- Named the 10th-best high school outfielder in Texas by Perfect Game.
- Named to the 2017 Perfect Game Preseason Texas All-Region First Team.



2024 SHUCKERS

FRONT

ILWAUKEE

2023 Review

SHUCKERS HISTORY

**ILOXI PRO** BASEBALI

**DPPONENT** 

CAR	EER BATTING																		FRONT
YEAR	TEAM (LEVEL)	G	PA	AB	R	Н	2B	3B	HR	RBI	SB	CS	BB	SO	AVG	OBP	SLG	OPS	
2017	GCL Orioles (Rk)	42	181	145	31	35	7	2	0	9	11	3	33	39	.241	.386	.317	.703	-
2018							INJUR	ED - DIC	D NOT F	PLAY									
2019	GCL Orioles (Rk)	36	120	104	14	25	4	0	0	5	14	5	14	31	.240	.342	.279	.621	
2021	Aberdeen (A+)	27	119	104	14	25	3	4	2	12	3	1	14	36	.240	.336	.404	.740	
	Delmarva (A)	45	183	160	20	41	5	2	4	22	6	4	22	43	.256	.344	.388	.732	
2022	Missoula (PIO - INDY)	88	406	346	108	138	28	5	18	85	16	4	49	60	.399	.461	.665	1.125	
2023	Biloxi (AA)	90	343	292	57	74	16	3	9	47	19	7	48	120	.253	.364	.421	.786	우
CAREE	ER TOTALS (6 yrs.)	328	1352	1151	244	338	63	16	33	180	69	24	180	329	.294	.389	.462	.851	. <u>5</u> 2
MiLB 1	TOTALS (5 yrs.)	240	946	805	136	200	35	11	15	95	53	20	131	269	.248	.358	.375	.733	. KE 22
INDY T	TOTALS (1 yr.)	88	406	346	108	138	28	5	18	85	16	4	49	60	.399	.461	.665	1.125	2024 Shuckers

#### 2023 SOUTHERN LEAGUE OF ASSIST LEADERS

14	
	Reece Hinds (CHA)
11	Victor Mesa Jr. (PNS)
10	Owen Caissie (TNS)
9	Carlos Rodriguez (BLX)
	Tristan Peter (MTG)
8	Dalvy Rosario (PNS)
7	Lamar Sparks (BLX)
	Diego Infante (MTG)
	Tyler Neslony (BIR)





BILOXI PRO Baseball

MEDIA INFORMATION

## INFIELDER

## FELIX VALERIO

BORN 12/26/2000 in Bonao, Dominican Republic

BATS RIGHT

OPENING DAY AGE 23

CAREER HIGHS

4, 7x, Last - 9/7/22 vs. MIS

2, 2x, Last - 8/18/23 at MIS

HITS

RBI

HOME BUNS

HIT STREAK

THROWS RIGHT

HEIGHT 5'8"

2024 SHUCKERS

FFICE

# **FORMATIO**

ILWAUKEE

RUNS 3, 4x, Last - 9/7/23 at BIR MULTI-HR GAMES 2, Last - 8/18/23 at MIS STOLEN BASES 3, 2x, Last - 5/13/22 vs. BIR ON-BASE STREAK 26, 6/4-7/3/21

#### SHUCK FACTS

12.6/4-6/17/21

8, 6/10/22 vs. TNS

Born in the same town as LIDOM all-time home run leader Juan Francisco.

#### TRANSACTIONS

- Acquired in a trade with the New York Mets on January 5, 2019 along with pitchers Adam Hill and Bobby Wahl for Keon Broxton.
- Signed as an International free agent on March 22, 2018 out of the Dominican Republic

#### 2023

- Appeared in 80 games... Split time between second, third and DH.
- Tallied second-career multi-home run game on August 18, 2023 at Mississippi... Became 20th visiting player to tally a multi-home run game at Trustmark Park (o. 2005).
- Entered the season as the 18th-best prospect in the Brewers system by Baseball America, 19th-best by MLB Pipeline.

#### 2022

- Appeared in 113 games with the Shuckers.
- Ninth in the Southern League with 30 stolen bases. \_
- Set career-high with eight RBI on June 10, 2022 against Tennessee, most in any game by a 2022 Shucker.
- Went 11-12 on stolen bases in May.
- Reached base in 14 straight games to start the year
- Hit two-run game winning home run on Opening Day in the 11th inning of a 13-11 win at Pensacola.
- Named the 12th-best prospect in the Brewers system prior to the 2022 season by MLB Pipeline.

#### HOMETOWN Bonao, Dominican Republic ACQUIRED Trade with New York (NL), 1/5/19

#### AWARDS/HONORS/RANKINGS

WEIGHT 170

2021 MiLB.com Brewers Organizational All-Star 2021 Low-A East Post-Season All-Star June, 2021 Low-A East Player of the Month August 15, 2021 Low-A East Player of the Week June 13, 2021 Low-A East Player of the Week 2018 DSL Post-Season All-Star

#### 2021

- Split the season between Single-A Carolina and High-A Wisconsin... Appeared in 114 games.
- Named a MiLB.com Brewers Organizational All-Star.
- Named a 2021 Low-A East Post-Season All-Star.
- Led the Low-A East in on-base percentage (.430), second in average (.314), third in OPS (.899) and doubles (24), fifth in slugging (.469).
- Promoted to High-A Wisconsin on August 17, 2021.
- Hit .340 (18-53) with seven stolen bases over his final 13 games with Carolina.
- Reached base in 26 straight games between June 4 and July 3, 2021.
- Named the June, 2021 Low-A East Player of the Month after slashing .379/.491/.598 with a 1.089 OPS and nine stolen bases.
- Hit .318 (21-66) during May, 2021 over 19 games. Named the Low-A East Player of the Week on August
  - 15, 2021 and June 13, 2021.

#### 2019

- Appeared in 41 games with the AZL Brewers Gold.
- Had the 10th-lowest strikeout rate out of all qualified hitters in the Arizona League (12%).
- Season-high .406 on-base percentage during July, 2019.
- Made Brewers debut on June 17, 2019 at the AZL Indians Red... Smashed a double for his first hit.

#### 2018

- Named a 2018 Dominican Summer League Post-Season All-Star.
- Played in 67 gamed between the DSL Mets and DSL Mets 2
- Was fifth in hits (85) among all batters in the Dominican Summer League, tallied the fourthlowest strikeout rate (7%).

CAREE	R BATTING

GAN	CEN DAI HINU																	
YEAR	TEAM (LEVEL)	G	PA	AB	R	Н	2B	3B	HR	RBI	SB	CS	BB	SO	AVG	OBP	SLG	OPS
2018	DSL Mets 2 (Rk)	41	181	158	25	43	9	0	2	12	9	2	20	12	.272	.365	.367	.732
	DSL Mets 1 (Rk)	26	122	105	29	41	8	2	1	10	7	4	14	9	.391	.475	.533	1.009
2019	AZL Brewers Gold (Rk)	41	178	157	16	48	13	0	0	18	16	5	17	21	.306	.376	.389	.765
2021	Wisconsin (A+)	29	134	118	19	27	13	0	5	16	4	1	15	22	.229	.321	.466	.787
	Carolina (A)	85	377	309	71	97	24	3	6	63	27	8	54	49	.314	.430	.469	.899
2022	Biloxi (AA)	113	480	417	60	95	14	2	12	51	30	9	48	80	.228	.313	.357	.670
2023	Biloxi (AA)	80	290	264	41	59	10	2	6	31	7	5	19	54	.224	.286	.345	.631
TOTAL	S (5 yrs.)	415	1762	1528	261	410	91	9	32	201	100	34	187	247	.268	.357	.403	.760



Pg. 74 / 2024 BILOXI SHUCKERS MEDIA GUIDE 2024 SHUCKERS

2023

**DPPONENT** 

SHUCKERS HISTORY

**ILOXI PRC** BASEBALI



#### **RIGHT-HANDED PITCHER**

## CAM **WAGONER**

BATS RIGHT

THROWS **RIGHT** 

HEIGHT 6'5"

weight **210** 

ACOUIRED 11th Round (342nd Overall), 2022 Draft

August, 2023 Midwest League Pitcher of the Month

FASTBALL / CURVEBALL / SLIDER / SINKER / CHANGEUP

HIGH SCHOOL Tecumseh (MI)

AWARDS/HONORS/RANKINGS

HOMETOWN Tecumseh, MI

OPENING DAY AGE 22 BORN 6/21/2001 in Ypsilanti, MI COLLEGE Eastern Michigan (NCAA DI, MAC)

#### **CAREER HIGHS**

IP (START)	IP (RELIEF)
<b>7.0, 7/14/23 at PEO</b>	5.0, 9/2/23 at BEL
PITCHES	STRIKEOUTS
98, 9/9/23 vs. CR	8, 3x, Last - 7/21/23 at DAY
10+ K GAMES	WALKS
None	<b>5, 2x, Last - 9/9/23 vs. CR</b>
RUNS ALLOWED	HITS ALLOWED
5, 2x, Last - 8/18/23 at CR	9, 2x, Last - 8/11/23 vs. DAY

SHUCK FACTS

- Made 10 starts with the Brisbane Bandits (Australia) during the 2022/23 off-season.
- First Tecumseh High School alumni to be selected in the MLB Draft.

#### TRANSACTIONS

- Selected in the 11th round by the Brewers in the 2022 Draft out of Eastern Michigan.
- Selected in the 22nd round by the Rangers in the 2019 Draft out of Tecumseh (MI)... Elected to attend Eastern Michigan.

#### 2023

- Started 22 games with High-A Wisconsin in first full professional season.
- Allowed five earned runs over his final six starts, a 1.47 ERA... Limited opponents to a .168 average.
- Named the Midwest League Pitcher of the Month for August... Was among the league leaders in ERA (1st, 1.37), WHIP (2nd, 0.95) and average (T-2nd, 174).
- Set career-high with 6.2 innings and 92 pitches on August 30, 2023 at Beloit.
- Struck out eight over five innings on July 19, 2023 at Dayton.

#### 2022

PITCH MIX

- Made seven appearances, three starts between the Rookie-level ACL Brewers and Single-A Carolina.
- Struck out seven over three shutout innings in Single-A debut on August 28, 2023 at Kannapolis.
- Made professional debut on August 5, 2022 against the ACL Athletics... Struck out one in perfect relief inning.

#### COLLEGE/AMATEUR

- Split the 2022 summer between the Wareham Gatemen (3g) and the Cotuit Kettleers (7g) prior to being drafted.
- Missed the 2022 regular season at Eastern Michigan.
  Used primarily as a reliver during 2020 and 2021
- seasons. - Named the fourth-best player, second-best high school right-handed pitcher in Michigan by *Perfect Game*.
- Named to the 2019 Perfect Game Preseason All-Central Region First Team
- Set Tecumseh High School-record with 271 strikeouts.

Pg. 75 / 2024 BILOXI SHUCKERS MEDIA GUIDE

CAR	CAREER PITCHING																	
YEAR	TEAM (LEVEL)	W	L	ERA	G	GS	GF	CG	SHO	SV	IP	Н	R	ER	HR	BB	SO	HBP
2022	Carolina (A)	2	0	0.77	3	1	0	0	0	0	11.2	12	1	1	1	1	16	0
	Brewers Gold (Rk)	1	0	3.38	4	2	0	0	0	0	8.0	4	3	3	0	1	8	0
2023	Wisconsin (A+)	6	11	5.67	24	22	0	0	0	0	100.0	112	71	63	7	38	87	13
CAREER TOTALS (2 yrs.)		9	11	5.04	31	25	0	0	0	0	119.2	128	75	67	8	40	111	13

2024 SHUCKERS

MILWAUKE

2023 In Review

OPPONENTS

SHUCKERS HISTORY

BILOXI PRO BASEBALL

## ZAVIER WARREN

BATS SWITCH

THROWS **RIGHT** 

HEIGHT 5'10"

OPENING DAY AGE 25 BORN 1/8/1999 in Southfield, MI COLLEGE Central Michigan (NCAA DI, MAC)

#### CAREER HIGHS

HITS 4, 3x, Last - 8/3/22 at QC	RUNS 3, 4x, Last - 9/7/23 at BIR
HOME RUNS	MULTI-HR GAMES
2, 8/3/22 at QC	1, Last - 8/3/22 at QC
RBI	STOLEN BASES
5, 3x, Last - 8/26/22 vs. CHA	2, 2x, Last - 9/14/22 at PNS
HIT STREAK 11, 2x, Last - 7/28-8/10/22	ON-BASE STREAK 20, 2x, Last - 7/1-8/3/23

#### SHUCK FACTS

- Spent 23 games in the Arizona Fall League with Glendale Desert Dogs in the 2022/23 offseason... Slashed /278/.443/.361 with more walks (22) than strikeouts (18)... Named to the National League Fall Stars team.
- One of two Central Michigan players selected in the top four rounds since 2000... Highest Chippewa selected since 1977.
- Originally drafted as a catcher... Converted to a fulltime infielder in 2022.
- Teammates with Alec Burleson (STL), Henry Davis (PIT) and Alika Williams (PIT) with the Bourne Braves in the 2019 Cape Cod League season.

#### TRANSACTIONS

- Selected by the Brewers in the third round of the 2020 Draft out of Central Michigan University.

#### 2023

- Set career-highs in home runs (15) and RBI (63).
- Made 57 appearances at first, a new career-high... Made 47 appearances at third-base.
- Named the September Southern League Player of the Month after leading the league in average (.386), total bases (35), slugging percentage (.795) and OPS (1.224).
- Tallied three extra-base hits, seven RBI to take home the Southern League Player of the Week honors on September 11, 2023.
- Slashed .309/.379/.506 with an .885 OPS and seven home runs in 44 games after the All-Star Break... Ranked among the Southern League leaders in AVG (7<sup>th</sup>) and SLG (9<sup>th</sup>) over that span.
- Tied career-high with a 20-game on-base streak from July 1 to August 3, 2023.
- On May 10, 2023, combined with Tyler Black and Wes Clarke to tie the franchise record with three firstinning home runs for Biloxi against Rocket City in a 6-2 win... Hit four home runs in six-game series.
- Made seven appearances with the Brewers in Spring Training.

#### 2022

- Combined to play in 151 games between Biloxi, Wisconsin and the Arizona Fall League.

WEIGHT 215

HIGH SCHOOL Birmingham Groves(MI)

AWARDS/HONORS/RANKINGS

2022 AFL Rising Stars Selection

ACOUIRED 3rd Round (92nd Overall), 2023 Draft

September, 2023 Southern League Player of the Month September 10, 2023 Southern League Player of the Week

August 7, 2022 Midwest League Player of the Week 2021 MiLB.com Organizational All-Star

HOMETOWN Southfield, MI

- Finished the season fifth in the Midwest League with 26 doubles.
- Tallied two different 11-game hit streaks with the Timber Rattlers, a career-high.
- Smashed first Double-A home-run in a five RBI performance at MGM Park in game two of a doubleheader against Chattanooga.
- Promoted to Biloxi on August 16, 2022.
- Slashed .284/.352/.600 during his final month with the Timber Rattlers.
- Named the Midwest League Player of the Week on August 7, 2022 after going 12-25 with 10 extra-base hits against Quad Cities.
- Collected first multi-home run game on August 3, 2022 at Quad Cities.
- Entered the season as the 17th-best prospect in the organization by *Baseball America*.

#### 2021

- Named a 2021 MiLB.com Brewers Organization All-Star.
- Appeared in 89 games between High-A Wisconsin and Single-A Carolina.
- Promoted to High-A Wisconsin on August 9, 2021.
- Named the Brewers Co-Minor League Player of the Month in June after hitting .318 with seven home runs, 17 RBI in 19 games.
- Placed in the 60-day Injured List on May 24, 2021... Activated on June 8, 2021.

#### 2020

 Spent the season with the Eastside Diamond Hoppers of the United Shores Professional League, a four-team independent league out of Jimmy John's Field in Utica, Michigan.



FRONT OFFICE

> MEDIA Formation

2024 SHUCKERS

*A*ILWAUKEE Brewers

2023 V REVIEM

\_

SHUCKERS HISTORY

**BILOXI PRO** 

**DPPONENT** 

#### COLLEGE/AMATEUR

- Played catcher, first, second, short and third-base in with the Chippewas.
- Spent the 2019 summer with the Bourne Braves in the Cape Cod Baseball League... Finished sixth in the CCBL with a .315 average.
- In 2019, helped lead Central Michigan to their first NCAA tournament appearance since 1995.
- Named a 2019 ABCA/Rawlings Third Team All-American... First Chippewa named since 2017, 22nd player in program history.
- Set the Central Michigan program record with 22 doubles in 2019.
- Led the MAC in 2019 in on-base percentage (.502), runs (73), doubles (23) and walks (54).
- Rated the 19th-best prospect in Michigan by *Prep* Baseball Report.

CAR	EER BATTING																	
YEAR	TEAM (LEVEL)	G	PA	AB	R	Н	2B	3B	HR	RBI	SB	CS	BB	SO	AVG	OBP	SLG	OPS
2020	Eastside (INDY - USP	BL) 22	72	58	9	11	1	0	1	4	1	1	11	9	.190	.347	.259	.606
2021	Wisconsin (A+)	36	157	135	21	36	7	1	3	18	5	0	18	32	.267	.357	.400	.757
Carolina (A)		53	230	191	34	48	8	2	10	30	1	0	33	49	.251	.374	.471	.845
2022	Biloxi (AA)	28	106	92	9	23	3	0	2	11	3	0	12	27	.250	.340	.348	.687
	Wisconsin (A+)	100	419	373	48	82	26	2	10	46	6	1	37	81	.220	.298	.381	.679
2023	Biloxi (AA)	105	429	377	57	89	15	2	15	63	6	3	45	86	.236	.319	.406	.725
TOTALS (4 yrs.)		344	1413	1226	178	289	60	7	41	172	22	5	156	284	.236	.329	.396	.725
MILB TOTALS (3 yrs.)		322	1341	1168	169	278	59	7	40	168	21	4	145	275	.238	.328	.403	.731
INDY T	INDY TOTALS (1 yr.)		72	58	9	11	1	0	1	4	1	1	11	9	.190	.347	.259	.606



2024 Shuckers



## BROCK WILKEN

BATS **RIGHT** 

THROWS RIGHT

HEIGHT 6'4"

OPENING DAY AGE **21** BORN **6/17/2002 in Albuquerque, NM** COLLEGE **Wake Forest (NCAA DI, ACC)** 

#### CAREER HIGHS

HITS 4, 9/3/23 at BEL HOME RUNS 1, 5x, Last - 9/13/23 vs. MTG RBI 5, 9/12/23 vs. MTG HIT STREAK 13, 8/25-9/8/23

RUNS 3, 9/3/23 at BEL MULT-HR GAMES None STOLEN BASES 1, 4x, Last - 9/8/23 vs. CR ON-BASE STREAK

13, 8/25-9/8/23

HIGH SCHOOL **Bloomingdale (FL)** HOMETOWN **Valrico, FL** ACQUIRED **1st Round (18th Overall), 2023 Draft** 

#### AWARDS/HONORS/RANKINGS

WEIGHT 225

*MLB Pipeline* No. 7 Brewers Prospect *Baseball America* No. 10 Brewers Prospect *Baseball America* Brewers System Best Infield Arm

#### SHUCK FACTS

- Named the7th-ranked prospect in the Brewers system by *MLB Pipeline*, 10th by *Baseball America*.
- Named by *Baseball America* as the Brewers prospect with the Best Infield Arm.
- One of eight Brewers prospects to receive an nonroster invite to 2024 Spring Training.
- One of 17 first-round picks since 2001 to reach Double-A in their draft year... One of five 2023 first round picks to reach Double-A in their draft year.
   Became the first 2023 Brewers draft pick to reach
- Double-A. - Set the Wake Forest career home run record (71),
- Set the Wake Forest career home run record (71), tied the ACC career home run mark.
- Set single-season records at Wake Forest in 2023 in home runs (31), runs (90) and walks (69).

#### TRANSACTIONS

- Drafted by the Brewers 18th overall in the first round of the 2023 Draft out of Wake Forest.

#### 2023

- Hit a grand slam in his second Double-A plate appearance on September 12, 2023 against Montgomery for his first Double-A home run, hit and RBI... Drove in eight runs over his first six games with Biloxi.
- Promoted to Biloxi on September 12, 2023 after 41 professional games.
- Tallied a hit in 13 of his final 15 games at High-A Wisconsin.
- Set career-high with four hits on September 3, 2023 at Beloit.

- Hit first career home run on August 9, 2023 against Dayton with Wisconsin.
- Promoted to High-A Wisconsin on August 3, 2023.
- Made professional debut on July 24, 2023 with the ACL Brewers... Tallied an RBI single for first career hit.

#### COLLEGE/AMATEUR

- Set Wake Forest single-season record, led ACC with 31 home runs in 2023.
- Helped lead Wake Forest to 2023 Men's College World Series, their first appearance since 1955.
- Named a 2023 ABCA First Team All-American, Collegiate Baseball Third Team All-American, Baseball America Second Team All-American, NCBWA Second Team All-American.
- Led ACC in 2023 in home runs (31), slugging percentage (.807), OPS (1.313), runs scored (90), and walks (69).
- Named the 2022 Cape Cod Baseball League Most Valuable Player with the Harwich Mariners.
- Invited to the 2022 USA Baseball Collegiate National Team Camp.
- Rated by *Perfect Game* as the No. 82 recruit in the country, including No. 18 in Florida and the No. 9 third baseman nationally.

PREVIOUS BREWERS FIRST	KUUND PIGKS
2023 (No. 18)	INF Brock Wilken
2023 (No. 33)	RHP Josh Knorth
2022 (No. 27)	INF Eric Brown Jr.
2021 (No. 15)	OF Sal Frelick
2021 (No. 33)	3B Tyler Black
2020 (No. 20)	OF Garrett Mitchell

CAR	EER BATTING																	
YEAR	TEAM (LEVEL)	G	PA	AB	R	Н	2B	3B	HR	RBI	SB	CS	BB	SO	AVG	OBP	SLG	OPS
2023	Biloxi (AA)	6	25	23	3	5	2	0	2	8	0	0	2	9	.217	.280	.565	.845
	Wisconsin (A+)	34	150	121	21	35	6	3	2	15	3	0	27	32	.289	.427	.438	.865
	ACL Brewers (Rk)	7	28	21	3	7	0	1	1	6	1	0	4	6	.333	.464	.571	1.036
TOTAL	S (1 yr.)	47	203	165	27	47	8	4	5	29	4	0	33	47	.285	.414	.473	.887



FFICE

MEDIA NFORMATIOI

2024 SHUCKERS

\_

ILWAUKEE

ZUZ3 IN REVIE

OPPONENTS

SHUCKERS HISTORY

BILOXI PRO BASEBALL



#### **RIGHT-HANDED PITCHER**

## TYLER WOESSNER (ways-ner)

BATS RIGHT

THROWS RIGHT

HEIGHT 6'4"

WEIGHT 230

HIGH SCHOOL Pinnacle (AZ)

ACOUIRED 6th Round (192nd Overall), 2022 Draft

FASTBALL / SINKER / SLIDER / CHANGEUP / CURVEBALL

HOMETOWN Phoenix, AZ

PITCH MIX

OPENING DAY AGE 23 BORN 10/26/1999 in Phoenix, AZ COLLEGE Central Arizona Coll. (NJCAA)

#### CAREER HIGHS

IP (START)	IP (RELIEF)
<b>7.0, 7/14/23 at PEO</b>	5.0, 9/2/23 at BEL
PITCHES	STRIKEOUTS
98, 9/9/23 vs. CR	8, 3x, Last - 7/21/23 at DAY
10+ K GAMES	WALKS
None	5, 2x, Last - 9/9/23 vs. CR
RUNS ALLOWED	HITS ALLOWED
5, 2x, Last - 8/18/23 at CR	9, 2x, Last - 8/11/23 vs. DAY

#### SHUCK FACTS

- Played at the same college as 2023 Shuckers' Bullpen Coach Josh Spence.
- Faced off against Brewers' farmhand Jacob Misiorowski in the first round of the 2022 NJCAA DI Baseball World Series... Both earned a no-decision.

#### TRANSACTIONS

- Selected in the sixth round by the Brewers in the 2022 Draft out of Central Arizona College.

#### 2023

- Started 22 games with High-A Wisconsin in first full professional season.
- Led the Midwest League in innings (121.0) and strikeouts (112).
- 112 strikeouts ranked sixth in the Brewers' organization.
- Held a 2.87 ERA in 62.2 innings at Neuroscience Group Field at Fox Cities Stadium, home of the Timber Rattlers.
- Allowed one run over a career-high seven innings on July 14, 2023 at Peoria.
- Set career-high with eight strikeouts over five innings in second High-A start on April 16, 2023 against Peoria.
- Named the Timber Rattlers Opening Day starter against Peoria.

#### 2022

- Made four appearances, three starts between Rookie-level ACL Brewers and Single-A Carolina.
- Promoted to Single-A Carolina after three appearances with the ACL Brewers.
- Made professional debut on August 9, 2022 against the ACL Reds.

#### COLLEGE/AMATEUR

- Won the 2022 NJCAA DI Baseball World Series with Central Arizona College.
- Named to the 2022 NJCAA World Series All-Tournament Team... ACCAC All-Conference selection.
- Reached three straight NJCAA DI Baseball World Series with Central Arizona College.
- Ranked eight among 2022 NJCAA DI pitchers with 122 strikeouts.
- 2021 ACCAC All-Conference selection.

#### 2023 BREWERS MILB STRIKEOUT LEADERS

175	Tobias Myers (AA, AAA)
166	Robert Gasser (AAA)
158	Carlos F. Rodriguez (AA, AAA)
123	Christian Mejias (AA)
116	Edwin Jimenez (A, A+)
112	

CAR	EER PITCHING																	
YEAR	TEAM (LEVEL)	W	L	ERA	G	GS	GF	CG	SHO	SV	IP	Н	R	ER	HR	BB	SO	HBP
2022	Carolina (A)	0	0	5.40	1	1	0	0	0	0	1.2	2	1	1	0	2	2	0
	ACL Brewers Gold (Rk)	0	0	0.00	3	2	0	0	0	0	6.0	2	0	0	0	1	11	0
2023	Wisconsin (A+)	6	7	4.02	24	22	0	0	0	0	121.0	115	63	54	7	54	112	1
CAREE	R TOTALS (2 yrs.)	6	7	3.85	28	25	0	0	0	0	128.2	119	64	55	7	57	125	1

HISTORY

2024 SHUCKERS

MEDIA INFORMATION

BREWERS

2023 In Review

OPPONENTS

BILOXI PRO Baseball





## CATCHER

## MATT WOOD

#### BATS LEFT

THROWS RIGHT

HEIGHT 5'10"

OPENING DAY AGE 23 BORN 3/2/2001 in Naperville, IL COLLEGE Penn State (NCAA DI. Big 10) HIGH SCHOOL Pine Richland (PA) HOMETOWN Gibsonia, PA ACOUIRED 4th Round (132nd Overall), 2022 Draft

When Wood was selected in the fourth round of the 2022 Draft,

he became the first Nittany Lion selected in the top-five rounds

since catcher Ben Heath was selected in the fifth round by the

WEIGHT 190

NITTANY LIONS AND THE DRAFT

Houston Astros in 2010.

#### CAREER HIGHS

HITS	RUNS
<b>3, 7x, Last - 9/2/23 at BEL</b>	<b>2, 3x, Last - 8/31/23 at BEL</b>
HOME RUNS	MULTI-HR GAMES
1, 4x, Last - 7/20/23 at DAY	None
<sup>RBI</sup>	STOLEN BASES
3, 5x, Last - 9/7/23 vs. CR	1, 3x, Last - 8/31/23 at BEL
HIT STREAK	ON-BASE STREAK
11, 6/2-6/15/23	20, 4/9-5/9/23

#### SHUCK FACTS

- Highest draft position player in Penn State program history... One of six Penn State players drafted inside the Top 10 rounds since 2010.
- Owns the fifth-best career slugging percentage (.552) in Penn State program history.
- Attended same high school as former Pirates infielder and 11th overall pick, Neil Walker.

#### TRANSACTIONS

 Selected by the Brewers in the fourth round of the 2022 Draft out of Penn State.

#### 2023

- Appeared in 108 games between Single-A Carolina and High-A Wisconsin in first full season ... Surpassed previous season-high of 71 games between Penn State and the Newport Gulls (NECBL) in 2021.
- 14.7% strikeout rate was the eighth-lowest strikeout rate in the Midwest League (min. 350 PA).
- Promoted to High-A Wisconsin on May 15, 2023 after 27 professional games... One of nine members of the Brewers' 2022 draft class to reach Wisocnsin in 2023.
- Drove in 20 runs in 25 games, threw out 33% of base-stealers with Carolina prior to promotion.
- Set career-high with three hits on May 4, 2023 at Delmarva... Tied six more times throughout the rest of the season.
- Hit first professional home run on April 20, 2023 at Down East.
- After going hitless on Opening Day, reached base in 20 consecutive games, the longest on-base streak of his career.

#### 2022

- Appeared in two games in the Arizona Complex League after signing.
- Made professional debut on August 2 against the ACL Athletics.

#### COLLEGE/AMATEUR

- Hit .379 during final year at Penn State, became the second Penn State player to win the Big Ten regular season batting title and the first since 2000.
- In 2022, collected hits in 26 straight games from March 25 to May 9, the second-longest in program history.
- Spent the 2021 summer with the Newport Gulls of the New England Collegiate Baseball League.
- Named to the Second Team All-Big Ten in 2021.

#### 2023 MIDWEST LEAGUE BB/K LEADERS

1.53	Javier Vaz (OC)
1.06	Jakob Marsee (FW)
1.00	Eliezer Alfonzo (WM)
0.92	James Triantos (SB)
0.89	Matt Wood (WIS)

CAR	EER BATTING																	
YEAR	TEAM (LEVEL)	G	PA	AB	R	Н	2B	ЗB	HR	RBI	SB	CS	BB	SO	AVG	OBP	SLG	OPS
2022	ACL Brewers Blue (Rk)	2	5	5	0	1	0	0	0	1	0	0	0	0	.200	.200	.200	.400
2023	Wisconsin (A+)	83	361	306	28	74	8	1	1	43	2	1	47	53	.242	.349	.284	.633
	Carolina (A)	25	109	82	13	24	7	0	3	20	1	0	26	15	.293	.468	.488	.956
TOTAL	S (2 yrs.)	110	475	393	41	99	15	1	4	64	3	1	73	68	.252	.375	.326	.700



2024 SHUCKERS

FORMATION

ILWAUKEE

**DPPONENT** 

2023 Reviev

SHUCKERS

BILOXI PRO BASEBALL



in the 2023 Arizona Fall League... Earned the save in the AFL Championship Game against Peoria.

#### TRANSACTIONS

- Acquired by the Brewers on December 12, 2022 along with William Contreras and Joel Payamps in a three-team deal involving Oakland and Atlanta.
- Selected in the 33rd round by Atlanta in the 2019 Draft out of Southern Illinois.

#### 2023

- Limited to three appearances, 2.1 innings due to injury.
- Placed on 7-Day Injured List on May 13, 2023... Transferred to 60-Day Injured List on July 14.
- Placed on 7-Day Injured List on April 12, 2023... Activated on May 7.
- Made Brewers organizational debut on April 7, 2023 at Mississippi.
- Made five appearances this spring with the Brewers in Spring Training... Struck out seven in 4.2 innings.

#### 2022

- Named a 2022 MiLB.com Braves Organizational All-Star
- Made 49 appearances between High-A Rome and Double-A Mississippi.
- Struck out 37.2% of batters faced between Rome and Mississippi... Struck out 54 batters in 40.1 innings with the M-Braves.

- Promoted to Mississippi on May 17, 2022 after 27 strikeouts in 12 innings with a 0.75 ERA.
- Allowed two earned runs over his first 16 appearances.

#### 2021

- Made 30 appearances between Single-A Augusta and High-A Rome.
- Promoted to Rome on July 13, 2021.
- Recorded all five outs via strikeout on June 10, 2021 against Myrtle Beach.

#### 2019

- Made 15 relief appearances after being selected by Atlanta in the 2019 Draft.
- Set career-high with five strikeouts in second career appearance on June 30, 2019 at Pulaski.
- Made professional debut with two scoreless innings on June 25, 2019 at the GCL Orioles.

#### COLLEGE/AMATEUR

- Exclusively a bullpen arm at Southern Illinois... Made 45 career appearances, all out of the bullpen.
- Allowed multiple runs four times over 45 appearances with the Salukis.

CAR	EER PITCHING																	
YEAR	TEAM (LEVEL)	W	L	ERA	G	GS	GF	CG	SHO	SV	IP	Н	R	ER	HR	BB	SO	HBP
2019	Danville (Rk)	2	2	4.24	14	0	9	0	0	2	23.1	23	12	11	3	14	34	1
	GCL Braves (Rk)	0	0	0.00	1	0	0	0	0	0	2.0	1	0	0	0	1	3	0
2021	Rome (A+)	2	3	2.50	13	0	12	0	0	3	18.0	12	7	5	1	10	25	1
	Augusta (A)	5	0	3.27	17	0	13	0	0	2	22.0	16	8	8	2	9	35	1
2022	Mississippi (AA)	1	0	3.79	38	0	19	0	0	6	40.1	26	21	17	5	23	54	0
	Rome (A+)	0	0	0.75	11	0	8	0	0	3	12.0	3	3	1	1	9	27	1
2023	Biloxi (AA)	0	0	0.00	3	0	0	0	0	0	2.1	1	0	0	0	3	2	0
CARE	R TOTALS (4 yrs.)	10	5	3.15	97	0	61	0	0	16	120.0	82	51	42	12	69	180	4



2023 IN REVIEW

**OPPONENT** 

HISTORY

BILOXI PRI BASEBALI



OPENING DAY AGE 25 BORN 7/05/1998 in North York, ON, Canada HIGH SCHOOL York Mills (ON)

HOMETOWN Toronto, ON ACQUIRED Signed as a Free Agent, 2/2/24

#### AWARDS/HONORS/RANKINGS

2023 American Association Champion 2019 Northwest League Champion 2018 Northwest League Post-Season All-Star 2018 Northwest League Mid-Season All-Star

## 22,7/20-8/23/17 SHUCK FACTS

9, 7/6/23 at RCT

CAREER HIGHS

4. 5x. Last - 7/6/23 at RCT

2, 4x, Last - 7/6/23 at RCT

HITS

RRI

HOME BUINS

HIT STREAK

Highest player selected out of York Mills Collegiate Institute... One of five alumnus drafted in program history

RUNS

4. 7/6/23 at RCT

2, 7/24/21 at EUG

22,7/20-8/23/17

ON-BASE STREAK

4, Last - 7/6/23 at RCT

MULTI-HR GAMES

STOLEN BASES

- Is the Hillsboro Hops franchise leader in games played (187), RBI (107), home runs (28) and is tied for the franchise record for hits (169).
- Originally committed to Notre Dame prior to signing with the Diamondbacks.

#### TRANSACTIONS

- Signed with the Brewers as a Free Agent on February 2, 2024.
- Signed with the Kansas City Monarchs of the American Association on August 23, 2023.
- Released by Cincinnati on August 15, 2023.
- Signed with Cincinnati as a Free Agent on March 8, 2023.
- Drafted by Arizona in the second round of the 2016 Draft out of York Mills Collegiate Institute in Toronto, Ontario.

#### 2023

- Appeared in 29 games between Double-A Chattanooga, Triple-A Louisville and independent Kansas City.
- Helped Kansas City to their third Miles Wolff Cup title in franchise history.
- Released by Cincinnati on August 15, 2023.
- Transferred to the Development List on July 25, 2023... Activated on August 4.
- Set career high with nine RBI, smashed two home runs on July 6, 2023 at Rocket City in Chattanooga's 29-3 win... Struck out two in a scoreless inning of work.
- Transferred to Double-A Chattanooga on June 1, 2023.
- Sent time on the Development List from March 31-April 27, April 30-May 20 and May 30 to June 1, 2023 with Triple-A Louisville.
- Made Cincinnati organizational debut on April 29, 2023 at lowa.

#### 2022

Appeared in 86 games with Double-A Amarillo.

- Split time between catcher (36g) and first base (48g).
- Set season-high with four RBI on June 7, 2022 against Frisco.

#### 2021

- Set career-high with 21 home runs, 61 RBI in 94 games between Single-A Visalia, High-A Hillsboro and Double-A Amarillo.
- Promoted to Double-A Amarillo on August 24, 2021.
- Smashed two home runs on August 19, 2021 against Spokane as part of a stretch with homers in three straight games.
- Promoted to High-A Hillsboro on May 20, 2021.

#### 2019

- Appeared in a career-high 96 games between Low-A Hillsboro and Single-A Kane County... Set career-high with 70 appearances at first base.
- Helped Hillsboro win their first Northwest League title since going back-to-back in 2014 and 2015.
- Finished the season amongst the Northwest League leaders in RBI (6th, 34), walks (6th, 37) and games (8th, 63).
- Promoted to Low-A Hillsboro on June 10, 2019.
- Transferred to Extended Spring Training on May 17, 2019.
- Tallied first Single-A hit on April 4, 2019 in debut against Clinton.
- Entered the season as the Diamondbacks 13thranked prospect by Baseball America.

#### 2018

- Appeared in 63 games for Low-A Hillsboro.
- Named a Northwest League Mid-Season and Post-Season All-Star.
- Finished the year amongst the Northwest League leaders in hits (7th, 71), walks (8th, 28) and RBI (9th, 34).
- Slashed .346/.432/.543 against right-handed pitchers.
- Tallied two home runs on August 19, 2018 at Salem-Keizer
- Entered the season as the Diamondbacks 16thranked prospect by Baseball America.



Pg. 82 / 2024 BILOXI SHUCKERS MEDIA GUIDE 2024 SHUCKERS

ILWAUKEE BREWERS

**VFORMATIOI** 

2023

**DPPONENTS** 

SHUCKERS HISTORY

**ILOXI PRO** BASEBALI

- Appeared in 54 games with Rookie-level Missoula in first full professional season.
- Finished sixth in the Pioneer League with 13 home runs.
- Recorded a hit in 22 consecutive games between July 20 and August 23, 2017.
- Tallied multi-home run games on July 20 at Idaho Falls and September 7, 2017 against Great Falls. \_
- Entered the season as the Diamondbacks 14thranked prospect by Baseball America.

#### 2016

- Split 45 games between Rookie-level Missoula and the AZL Diamondbacks.
- Made professional debut on July 6, 2016 at Great -Falls, tallied three hits.
- Transferred to Missoula on August 29, 2016.
- Transferred to the AZL Diamondbacks on July 26, 2016.

#### AMATEUR

- Named a Canada/Puerto Rico All-Region 1st Team Preseason All-American by Perfect Game in 2016.
- Named the Co-Champion of the MLB Junior Home Run Derby alongside Ron Washington Jr. at the 2015 MLB All-Star Game in Cincinnati, ÖH.
- Took part in the 2015 Under Armour All-American Game at Wrigley Field.
- Invited to the 2015 Perfect Game National Showcase.

	S (8 yrs.) TOTALS (7 yrs.)	467 455	1945 <i>1899</i>	1678 1643	218 213	393 383	77 75	2	66 65	251 247	10 10	3	226 215	460 455	.234	.334	.401	.73
	Kansas City (INDY - AA)	12	46	35	5	10	2	0	1	4	0	0	11	5	.286	.457	.429	.88
	Chattanooga (AA)	12	49	39	8	9	2	0	2	9	1	0	9	8	.231	.388	.436	.82
2023	Louisville (AAA)	5	13	12	3	3	1	0	2	5	0	0	1	4	.250	.308	.833	1.14
2022	Amarillo (AA)	86	346	291	45	64	15	1	12	38	1	0	50	85	.220	.338	.402	.74
	Visalia (A)	12	55	41	6	9	3	0	2	9	2	0	9	10	.220	.418	.439	.85
	Hillsboro (A+)	61	246	205	29	47	9	0	14	39	5	0	31	68	.229	.350	.478	.82
2021	Amarillo (AA)	21	86	72	11	14	1	0	5	13	0	1	13	30	.194	.326	.417	.74
	Hillsboro (A-)	63	272	232	30	51	11	0	6	34	1	1	37	61	.220	.331	.345	.67
2019	Kane County (A)	33	136	125	8	13	5	0	0	5	0	0	9	39	.104	.177	.144	.32
2018	Hillsboro (A-)	63	275	239	30	71	11	1	8	34	0	0	28	67	.297	.382	.452	.83
2017	Missoula (Rk)	54	249	225	36	67	12	0	13	45	0	0	24	45	.298	.366	.524	.89
	Missoula (Rk)	18	62	60	2	15	2	0	0	1	0	1	0	16	.250	.274	.283	.55
2016	AZL Diamondbacks (Rk	]27	110	102	5	20	3	0	1	15	0	0	4	22	.196	.220	.255	.47
YEAR	TEAM (LEVEL)	G	PA	AB	R	Н	2B	3B	HR	RBI	SB	CS	BB	SO	AVG	OBP	SLG	OP





BILOXI PRO BASEBALL

## CHAVEZ YOUNG [sha-vez]

#### BATS SWITCH

THROWS RIGHT

HEIGHT 5'10"

OPENING DAY AGE 26 BORN 7/08/1997 in Freeport, Bahamas HIGH SCHOOL Faith Baptist (GA) HOMETOWN Freeport, Bahamas ACQUIRED Signed as a Free Agent, 1/22/24

WEIGHT 200

#### CAREER HIGHS

HITS 4, 2x, Last - 7/16/18 at CLI HOME RUINS 1, 36x, 8/20/23 at BOW RBI 4, 4x, 8/17/21 at HFD HIT STREAK 16, 8/1-8/17/19 RUNS 3, 10x, Last - 5/20/22 at DBT MULTI-HR GAMES None STOLEN BASES 3, 3x, Last - 6/25/22 vs. STP ON-BASE STREAK 20, 6/23-7/17/17

#### AWARDS/HONORS/RANKINGS August 22, 2021 Double-A Northeas

August 22, 2021 Double-A Northeast Player of the Week 2018 Midwest League Mid-Season All-Star

- SHUCK FACTS
  - Leads Minor League Baseball with 73 outfield assists since his professional debut in 2016.
  - Recorded at least 20 stolen bases in each of his last five seasons, including 30 or more twice.
  - Represented Team Great Britain in the 2023 World Baseball Classic, the country's first appearance... Became one of two players in WBC history with at least five stolen bases in a single WBC (Tsuyoshi Nishioka, Japan, 2006).
  - Has spent the last three winters (2021/22-2023/24) with the Indios de Mayagüez in the Liga de Béisbol Profesional Roberto Clemente (LBPRC).
  - Appeared with the Canberra Cavalry during the 2020/21 Australian Baseball League season.
     Appeared in four games with Team Great Britain
  - Appeared in four games with learn oreat Britain during the 2016 World Baseball Classic Qualifiers.
     Was committed to Polk State prior to signing with
  - was committed to Poik State prior to signing with the Blue Jays.
    Is the only alumnus of Faith Baptist High School to
  - Is the only alumnus of Faith Baptist High School to play professional baseball, a Christian school with a program for international students.

#### TRANSACTIONS

- Signed with the Brewers on January 22, 2024 as a Free Agent.
- Traded to Pittsburgh on January 10, 2023 from Toronto in exchange for Zach Thompson.
- Selected by Toronto in the 39th round of the 2016 Draft out of Faith Baptist High School in Ludowici, Georgia.

#### 2023

- Appeared in 102 games between Double-A Altoona and Triple-A Indianapolis... Played in over 100 games for the first time since 2019.
- Tallied 15 outfield assists, tied for the third-most in Minor League Baseball.
- Finished the year with 31 stolen bases, one of four Pirates farmhands to tally at least 30.
- Transferred to Double-A Altoona on June 7, 2023.

- Made Pirates organizational debut on March 31, 2023 against Omaha.
- Appeared in 13 games with the Pirates during Spring Training.

#### 2022

- Appeared in 70 games between Triple-A Buffalo and Single-A Dunedin.
- Placed on the 7-Day Injured List on August 23, 2022... Missed the remainder of the season.
- Made Triple-A debut on May 24, 2022 at Columbus...
   Went 1-3 with a single.
- Sent on a rehab assignment to Single-A Dunedin on May 14, 2022... Appeared in five games before being activated by Buffalo on May 24.
- Earned a non-roster invite to Blue Jays Spring Training.

#### 2021

- Appeared in 78 games with Double-A New Hampshire.
- Named the Double-A Northeast Player of the Week on August 22, 2021 after going 10-21 with three doubles, three home runs and 9 RBI in a series against the Hartford Yard Goats.
- Placed on the 7-Day Injured List on May 23, 2021... Activated on June 12.
- Went 2-4 with three RBI in Double-A debut on May 4, 2021 at Portland.

#### 2019

- Spent full season with High-A Dunedin... Appeared in 111 games... Played in 100+ for the second time in his career.
- Finished the season fourth in the Florida State League with 24 stolen bases.
- Placed on the temporarily inactive list on April 29, 2019... Activated on May 11, 2019.
- Named the Best Outfield Arm in the Blue Jays system by *Baseball America*.



FRONT DFFICE

> MEDIA IFORMATIOI

2024 SHUCKERS

iilwaukee Brewers

> 2U23 IN REVIEW

**DPPONENTS** 

ILOXI PRO Baseball

SHUCKERS HISTORY

- Appeared in a career-high 125 games with Single-A Lansing... Set career-highs in hits (134), doubles (33), triples (9), home runs (8), RBI (57) and stolen bases (44).
- Named a 2018 Midwest League Mid-Season All-Star alongside fellow Bahamian Jazz Chisholm.
- Finished among the Midwest League leaders in runs (1st), hits (2nd), doubles (2nd), triples (2nd), extrabase hits (2nd) and stolen bases (3rd).
- Set career-high with three stolen bases on August 31, 2018 against Great Lakes.
- Set season-high with four hits on July 16, 2018 at Clinton.

#### 2017

- Appeared in 67 games between Short Season-A Vancouver and Rookie-level Bluefield in first full minor league season.
- Led the Appalachian League with seven triples, finished second with 62 games played.
- Transferred to Rookie-level Bluefield on June 23, 2017.
- Hit first career home run on July 24, 2017 at Bristol.


#### 2016

- Appeared in 21 games with the Rookie-level GCL Blue Jays.
- Recorded first professional hit on July 30, 2016 against the GCL Phillies.
- Made professional debut on July 27, 2016 against the GCL Tigers West.

#### COLLEGE/AMATEUR

- Ranked nationally as the 14th-best outfielder by *Perfect Game*.
- 2016 Perfect Game Preseason Florida-All Region 2nd Team selection.
- Attended Faith Baptist Christian Academy in Brandon, Florida, for two years before transferring to Faith Baptist in Ludowici, Georgia.
- Moved to the United States at the age of 15 to pursue baseball.

CAR	EER BATTING																	
YEAR	TEAM (LEVEL)	G	PA	AB	R	Н	2B	3B	HR	RBI	SB	CS	BB	SO	AVG	OBP	SLG	OPS
2016	GCL Blue Jays (Rk)	21	81	73	9	20	8	2	0	6	6	1	6	26	.274	.346	.438	.784
2017	Vancouver (A-)	5	15	13	3	4	1	1	0	5	0	0	0	5	.308	.400	.539	.939
	Bluefield (Rk)	62	281	252	52	71	14	7	4	25	4	5	13	58	.282	.332	.441	.773
2018	Lansing (A)	125	534	470	88	134	33	9	8	57	44	13	58	100	.285	.363	.445	.808
2019	Dunedin (A+)	111	447	401	53	99	17	4	6	43	24	11	35	102	.247	.315	.354	.669
2021	New Hampshire (AA)	79	323	279	41	74	15	2	7	52	20	3	35	81	.265	.350	.409	.758
2022	Buffalo (AAA)	65	248	214	37	50	6	2	5	21	20	1	30	58	.234	.331	.351	.681
	Dunedin (A)	5	20	18	4	5	0	0	1	1	1	0	1	5	.278	.350	.444	.794
2023	Indianapolis (AAA)	42	147	118	20	23	6	2	3	22	13	2	23	31	.195	.336	.356	.692
	Altoona (AA)	60	218	184	15	38	7	0	2	12	19	7	25	46	.207	.319	.277	.597
TOTAL	S (7 yrs.)	575	2314	2022	322	518	107	29	36	244	151	43	226	512	.256	.338	.391	.730





## FFICE

2024 SHUCKERS

## INFIELDER

## FREDDY ZAMORA

BATS RIGHT

THROWS RIGHT

HEIGHT 5'10'

OPENING DAY AGE 25 BORN 11/1/1998 in Managua, Nicaragua COLLEGE Miami (NCAA DI. ACC)

HIGH SCHOOL Miami Killian (FL) HOMETOWN Miami, FL ACOUIRED 2nd Round (53rd Overall), 2020 Draft

#### AWARDS/HONORS/RANKINGS

WEIGHT 190

2021 MiLB.com Brewers Organization All-Star 2021 Low-A East Best Defensive Shortstop August, 2021 Brewers Co-Minor League Player of the Month

#### **CAREER HIGHS**

HITS	RUNS
4, 8/14/21 at DE	<b>3, 2x, Last - 7/30/23 vs. BIR</b>
HOME RUNS	MULTI-HR GAMES
2, 2x, Last - 4/28/23 vs. MIS	2, Last - 4/28/23 vs. MIS
<sup>RBI</sup>	STOLEN BASES
5, 8/13/23 vs. TNS	<b>2, 5x, Last - 6/28/23 vs. MIS</b>
HIT STREAK	ON-BASE STREAK
13, 6/23-7/8/23	18, 2x, Last - 7/31-8/22/21

#### SHUCK FACTS

- Born in Nicaragua, moved to Miami when he was five.
- Teammates with fellow 2021 second round pick Adrian Del Castillo at Miami.
- Father, Freddy Sr., played professionally in Nicaragua

#### TRANSACTIONS

Selected by the Brewers in the second round of the 2020 Draft out of the University of Miami.

#### 2023

- Appeared in a career-high 108 games with Biloxi... Set career-highs in home runs (7), RBI (51), extrabase hits (25) and stolen bases (17).
- Hit six of seven home runs at home in Biloxi.
- Set career-high with five RBI and a first-inning grand slam on August 13, 2023 against Tennessee.
- Smashed walk-off single on July 26, 2023 with the bases loaded and two outs in a 5-4 win over Birmingham.
- Tallied four home runs, 18 RBI over first 17 games in April.
- Smashed second career multi-home run game on April 29, 2023 against Mississippi

#### 2022

- Limited to 24 games with Biloxi.
- Had season-ending surgery on his left (nonthrowing) shoulder... Did not play after May 11 2022.... Placed on the Injured List on May 14, 2022.
- Tallied three RBI in a 13-11 Opening Day win at Pensacola.
- Entered the season as the 11th-best prospect in the Brewers' system by MLB Pipeline.

#### 2021

YFAR

2021

2022

2023

Appeared in 92 games between Single-A Carolina and High-A Wisconsin.

> G PΔ ΔR R н 2R 3B HR RRI SB

70 321 268

24 100 91 10 19 4 0 1 5 4 0 5 22 .209 .270 .286 556

108

224 950 815 144 219 43 2 14 105 31 8 115 187 .269 .366 .378 .744

92 79 12

437

- Named a 2021 MiLB.com Brewers Organizational All-Star
- Voted the Low-A East Best Defensive Shortstop by the league's managers.
- Finished the season ninth in the Carolina League with a .396 on-base percentage.
- Slashed .324/.424/.481 over his final 64 games.
- Named the Brewers Co-Minor League Player of the Month for August.
- Promoted to Wisconsin on August 24, 2021.
- Slashed .409/.506/.576 with a 1.082 OPS over his final 18 games at Carolina.
- Entered the season as the sixth-best prospect in the Brewers system by Baseball America.

#### COLLEGE/AMATEUR

- Missed the 2020 season after suffering an ACL injury during February practice.
- Helped lead Miami to the 2019 NCAA Starkville Regional Final against sixth-ranked Mississippi State.
- Only Hurricanes player to appear in all 54 games during the 2018 season.
- Ended the 2018 season second in the ACC with four triples, tallied the second-lowest strikeout rate at seven percent, seventh with 20 stolen bases.
- Selected to the ACC All-Freshman Team... Named a 2018 Freshman All-American by Collegiate Baseball Newspaper.
- Named a Top-50 incoming freshman by Perfect Game.
- Named the eighth-best high school shortstop in Florida, 20th in the country by Perfect Game.
- Named to the 2017 Perfect Game Preseason Florida All-Region First Team.
- Named a 2016 First-Team Preseason Underclass All-American... Second-Team Preseason Underclass All-American in 2015 by Perfect Game.

RB SD ΔVG ORF SLG

5 45 57 287 396

q

17 3 **NPS** 

795

399

.361 .713

.255

.352

89

SHUCKERS HISTORY



CAREER BATTING TEAM (LEVEL)

Wisconsin (A+)

Carolina (A)

Biloxi (AA)

Biloxi (AA)

Pg. 86 / 2024 BILOXI SHUCKERS MEDIA GUIDE 2024 SHUCKERS

377

58 77 13

64 96 17

9

1 9 1 Λ 12 19 342 435 494 929

5 **4**0

1

1 7

**DPPONENT** 

REVIEV 2023

ILWAUKEE BREWERS

**VFORMATIOI** 

1

# MEDIA INFORMATION

### SEASON CREDENTIALS

Biloxi Shuckers season credentials are issued only to legitimate newsgathering outlets that will cover the team regularly.

All working media members must adhere to all Biloxi Shuckers Media Regulations while attending a Shuckers game. To obtain a 2024 season credential, please follow these directions:

Submit a season credential request to the Biloxi Shuckers Media Relations Department. The form can be found on the Biloxi Shuckers virtual press box at www.milb.com/biloxi/team/media.

List the first and last names of all members of your outlet who will require a season credential, including photographers.

#### **IMPORTANT NUMBERS**

SHUCKERS FR	ONT OFFICE
Phone	
Emailir	nfo@biloxishuckers.com

#### WHO TO CONTACT

	Javik Blake
Media Rel	ations Mgr. and Broadcaster
Phone	
Email	jblake@biloxishuckers.com

Read and sign the 2024 Media Credential Application, including the Biloxi Shuckers and MiLB Media Regulations and the 2024 MiLB Season Release of Liability Waiver. Send a completed copy to jblake@biloxishuckers.com prior to the first game you're covering. The completed form may be emailed or faxed. For outlets with multiple credentialed members, please have each member sign and print their name on the back of the sheet.

A member of the media relations staff will contact you when your season credential is ready to be picked up.



MEDIA

## SINGLE-GAME CREDENTIALS

Biloxi Shuckers single-game credentials will be issued to legitimate news-gathering outlets that plan to cover the team on a limited basis, as well as area outlets making last-minute changes in coverage. All working media members must adhere to the listed Biloxi Shuckers Media Regulations while covering a Shuckers game. To obtain a single-game credential in 2024, please follow these directions:

Submit a single-game credential request to a member of the media relations department (information below). You must submit your request at least 24 hours before the game you're covering.

List the first and last names of all members of your outlet who will require a single-game credential, including photographers.

Read and sign the 2024 Media Credential Application, including the Biloxi Shuckers and MiLB Media Regulations. Send the completed copy to a member of the media relations department before the game you're covering. The completed form may be emailed or faxed. For outlets with multiple credentialed members, please have each member sign and print their name on the back of the sheet.

Pick up your single-game credential at the Shuckers Box Office using a valid photo ID.

If your outlet is interested in covering a 2024 Shuckers' game at another Southern League stadium, please submit your request to a member of the Biloxi Shuckers media relations department. Arrangements will be made with other Southern League teams on a first-come, first-served basis.

All credentials are non-transferable and should be worn visibly at all times. If you have any questions, please contact a member of the Biloxi Shuckers media relations staff.

SHUCKERS HISTORY

**DPPONENTS** 



FFICE

2024 Shuckers

MEDIA INFORMATION

BREWERS

2023 In Review

OPPONENTS

HISTORY

BILOXI PRO Baseball

Pg. 89 / 2024 BILOXI SHUCKERS MEDIA GUIDE Media information

#### CREDENTIAL REQUESTS

Single-game credentials must be requested through the Biloxi Shuckers media relations department at least 24 hours prior to the date your outlet is planning to attend. Only legitimate news-gathering outlets, at the discretion of the Biloxi Shuckers, will receive credentials. All credentials are non-transferable and should be visible at all times. Credentials will not be issued to anyone under 18 years of age. The Biloxi Shuckers reserve the right to revoke credentials at any time. Anyone seeking autographs, player memorabilia, personal photos, etc. will have their credentials revoked immediately.

#### ACCESS TO SHUCKERS BALLPARK

MEDIA REGULATIONS

Location of the media entrance to the ballpark will be on the north side of the stadium off Howard Avenue. Media members must have their credential in order to enter the ballpark. There is very limited parking available in the lot north of the stadium off of Howard Avenue.

#### CREDENTIAL PICKUP

All media credentials will be available for pickup at ticket window at the Shuckers Box Office, located on the northeast side of the stadium near the corner of Caillavet and Howard Avenue.

#### CLUBHOUSE ACCESS

Both the home and visiting clubhouse are considered CLOSED at all times unless permission is obtained through the Shuckers' Media Relations Department. Any entrance to the either the home or visiting clubhouse must be accompanied by a member of the Biloxi Shuckers' Media Relations Department.

#### REQUESTING INTERVIEWS

All requests for interviews with Biloxi Shuckers players, coaches or front office members should be booked through the media relations department. All requests are encouraged to be made at least 24 hours prior to the interview. No interviews are to be conducted while a game is in progress. No interviews may be conducted during a team workout, unless otherwise authorized. Interviews on gamedays are best conducted after the team takes batting practice. Video cameras are not permitted in the areas where players park or player entrances/loading dock areas. Interviews may be shot on the field or in the dugout if weather and player/coach availability permits. **STARTING PITCHERS WILL NOT BE AVAILABLE FOR PREGAME INTERVIEWS ON DAYS THEY ARE STARTING**.

#### MILWAUKEE BREWERS REHAB ASSIGNMENTS

Players on minor league injury rehab assignments for the Milwaukee Brewers will be made available to the media when possible with their schedule. All interview requests with rehabbing players must be authorized by a member of the Biloxi Shuckers media relations staff. In accordance with Major League Clubhouse policy, no starting pitcher will be made available for pregame interviews on the day they are starting.

#### VISITING PLAYER INTERVIEW REQUESTS

All requests for visiting players should be organized in conjunction with that teams' media relations department. The Biloxi Shuckers media relations staff can help facilitate requests through other teams media relations departments.

#### FIELD/DUGOUTS

Media members holding credentials that grant field access may be present in the foul territory/dugout areas up to one hour prior to the scheduled game. At no time are media members allowed to cross the foul lines into the field of play. Foul territory and dugout areas must be clear of ALL media exactly one hour prior to the start of the game unless a special request has been made to the Biloxi Shuckers Media Relations staff or college media relations staff.

#### PHOTOGRAPHERS/VIDEOGRAPHERS

Photographers and videographers may utilize the on-field camera well next to the dugout on the first base and third base side of the ballpark. Space is limited, and all photographers/videographers must accommodate the space needs of the television camera operators and Biloxi Shuckers staff in this area. No photography is permitted on the field of play while the game is in progress. Special photo requests must be authorized by a member of the Biloxi Shuckers media relations staff.

#### PRESS BOX

Limited space in the ballpark press box (3rd floor) is available for **WORKING MEDIA ONLY**. Photographers and videographers may utilize the second and third rows of press row for editing. Game information, rosters, lineups and complimentary wired or wireless internet connection will be provided to you. There will be no cheering or rooting for either team at any point during the game. Individuals who violate press box rules will be removed and credentials revoked upon the discretion of the Biloxi Shuckers media relations department.



#### SHUCKERS RADIO NETWORK

During the 2024 season, Shuckers fans will be able to catch all home and road games on the Biloxi Shuckers Radio Network. Coast Radio and WGCM-AM 1240 (FM 100.9) serve as the flagship radio station for the network. Fans can hear all 138+ games, including exhibition and postseason games **FOR FREE**.

All broadcasts include a 20-minute pregame show with the Pregame Interview of the Day. Fans can also continue listening after the game with the Biloxi Shuckers Postgame Show.

WGCM AM-1240 was the first radio station on the Mississippi Gulf Coast and is the second oldest in the state.

Fans will also be able to listen to all games, home and road, for free on the Shuckers' website and by using the MiLB First Pitch app on their mobile, tablet or home devices. Additionally, all games will be available in HD on MiLB.TV and MLB.tv, a subscription-based service provided by Major League Baseball.

#### JAVIK BLAKE | MEDIA RELATIONS MANAGER AND BROADCASTER

Javik enters his second season with the Shuckers as the Media Relations Manager and Broadcaster. Blake will serve as the "Voice of the Shuckers" for all 138 games during the 2024 season. He also will direct all media relations efforts, including game notes, press releases, stat packs, credentials, the 2024 Shuckers media guide and programs.

Prior to joining the Shuckers, Blake served as the Broadcaster and Director of Media Relations for the Fond du Lac Dock Spiders in the Northwoods League where he spearheaded all game notes, press releases, the creation of the first-ever Dock Spiders media guide and

the first virtual press box in the league. Blake's previous stops have included two years with the High Point Rockers in the independent Atlantic League and two years with the Wareham Gatemen in the Cape Cod Baseball League.

The Norton, Massachusetts native graduated from Elon University in North Carolina in January of 2023 with a degree in journalism. During his time at Elon, Blake was a part of the broadcast teams for Elon Phoenix baseball, men's and women's basketball and men's and women's soccer on Learfield, Elon Sports Vision and WSOE 89.3FM.

Outside the ballpark, Blake enjoys cooking, listening to music and watching any baseball he can.

BILOXI PRO Baseball





**WGCM**\*1240



FRONT

**MILWAUKEE** BREWERS

SHUCKERS HISTORY

#### MEDIA OUTLETS

#### LOCAL TELEVISION

WLOX-TV (ABC, CBS)

www.wlox.com (228) 896-1313 208 DuBuys Road, Biloxi, MS 39531 Blake Brannon - Sports Director (@blake\_brannontv) Matt DeGregorio - Sports Anchor (@Matt\_DeGregorio)

#### WXXV-TV (FOX, NBC, The CW)

www.wxxv25.com (228) 832-2525 14351 Highway 49 North, Gulfport, MS 39503 Jevan McCoskey - Sports Director (@JevanWXXV) Ansley Brent - Morning Anchor (@AnsleyBrentTV)

#### LOCAL RADIO

#### Cruisin' WGCM-AM 1240 (Shuckers Flagship)

www.coast102.com (228) 896-5500 10250 Lorraine Road, Gulfport, MS 39503 superdave@coast102.com Dave Johnson - Morning Host, Main Contact

#### WZKX-FM Kicker 108 (Coast Radio Group)

www.kicker108.com (228) 896-5500 10250 Lorraine Road, Gulfport, MS 39503 superdave@coast102.com Bryan Rhodes - Morning Host, Main Contact

#### WGCM-FM Coast 102 (Coast Radio Group)

www.coast102.com (228) 896-5500 10250 Lorraine Road, Gulfport, MS 39503 superdave@coast102.com Dave Johnson - Morning Host, Main Contact

#### BREWERS COVERAGE

#### Milwaukee Brewers

Brewers.com Adam McCalvy - Brewers Beat Writer (@AdamMcCalvy)

#### Milwaukee Journal Sentinel

www.jsonline.com/sports/brewers Todd Rosiak - Brewers Beat Writer (@Todd\_Rosiak) Curt Hogg - Brewers Beat Writer (@CyrtHogg)

#### Brewer Fanatic

www.brewerfanatic.com Seth Stohs - Site Administrator (@SethTweets) Jim Goulart - Link Reporter (@Mass\_Haas)

#### Reviewing the Brew (Fansided)

www.reviewingthebrew.com Matt Carroll - Site Expert (@MKEMatt13) David Gasper - Site Expert (@dgadsper24)

#### MINOR LEAGUE BASEBALL COVERAGE

Baseball America www.baseballamerica.com J.J. Cooper - Editor-In-Cheif (@jjcoop36) Josh Norris - Senior Editor (@jnorris427)

#### **MLB** Pipeline

www.mlb.com/pipeline Sam Dykstra - Reporter (@SamDykstraMiLB)



HISTORY

OPPONENTS

BILOXI PRO BASEBALL





FRONT

2024 Shuckers

MEDIA INFORMATION

BREWERS

2023 IN REVIEW

<b>– </b>			
FRONT OFFICE	SOCIAL MEDIA		
	Twitter		@BiloxiShuckers
	Facebook		facebook.com/BiloxiShuckers
	Instagram Snanobat		@OfficialBiloxiShuckers @BiloxiShuckers
	Snapchat TikTok		@BiloxiShuckers
	TIKTUK		WBIIUXISIIUCKEIS
2024 Shuckers	SHUCKERS FRONT OFFICE		
02 ICK	Hunter Reed	General Manager	@DHunterReed
SHU 2	Trevor Matifes	Assistant General Manager	@TMatifes
		-	
	SHUCKERS MEDIA	Madia Delations Manager and Dreaderator	@iauklaka0
	Javik Blake	Media Relations Manager and Broadcaster	@javblake8
z			
MEDIA Information	BREWERS ORGANIZATION/I	MEDIA	
	Milwaukee Brewers		@Brewers
	Nashville Sounds	Triple-A Affiliate	@NashvilleSounds
≤	Wisconsin Timber Rattlers	High-A Affiliate	@TimberRattlers
	Carolina Mudcats	Single-A Affiliate	@CarolinaMudcats
	Brewers PD	Player Development	@BrewersPD
	Adam McCalvy	Brewers.com	@AdamMcCalvy
	Todd Rosiak	Milwaukee Journal Sentinel	@Todd_Rosiak
MILWAUKEE Brewers	Curt Hogg	Milwaukee Journal Sentinel	@CyrtHogg
NEF	Jeff Levering	Brewers Television/Radio	@JLevering4
LW.	Lane Grindle	Brewers Radio	@lanegrindle
BB	Josh Mauer	Brewers Radio	@JoshMaurerPxP
	The Brewer Nation	MLB.com/blogs ReviewingTheBrew.com	@BrewerNation
	Reviewing the Brew Brewer Fanatic	Brewerfanatic.com	@ReviewingTheBrew @ brewer fanatic
	Diewei Fallatic	Dieweiranatic.com	
N	MINOR LEAGUES		
2023 Review	MiLB.com		@MiLB
20 RE	MLB Pipeline		@MLBPipeline
Z	MiLB Promos		@MiLBPromos
	Ben Hill		@bensbiz
	Sam Dylstra		@SamDykstraMiLB
	SOUTHERN LEAGUE		
ITS	Birmingham Barons		@BhamBarons
NEN	Chattanooga Lookouts		@ChattLookouts
OPPONENTS	Mississippi Braves		@MBraves
Р	Montgomery Biscuits		@BiscuitBaseball
	Pensacola Blue Wahoos		@BlueWahoosBBall
	Rocket City Trash Pandas		@trashpandas
	Tennessee Smokies		@SmokiesBaseball
s,	BILOXI/GULFPORT MEDIA		
ICKERS TORY	WLOX		@WLOX
STIC	WXXV 25		@WXXV25
SHU	Ansley Brent	WXXV	@AnsleyBrentTV
	Blake Brannon	WLOX	@blake_brannontv
	Matt DeGregorio	WLOX	@Matt_DeGregorio
	Jevan McCoskey	WXXV	@JevanWXXV
BILOXI PRO BASEBALL			
DXI SEB.			
BILC BAS			



BILOXI SHUCKERS PREI	GAME SCHEDULE		OFFICE
HOME GAME TIMES	SINGLE GAME	DOUBLEHEADER	
Monday-Friday	6:35 p.m.	5:35 p.m.	
Select Wednesday Games	11:05 a.m.	N/A	
Saturday & Select Tuesday Games	6:05 p.m.	5:05 p.m.	
Sunday	1:05 p.m. and 5:05 p.m.	12:05 p.m. and 4:05 p.m.	(0)
MONDAY - FRIDAY PREGAME SCHEDULE	6:35 P.M.		2024
Shuckers BP and Infield	Until 4:35 p.m.		
Visitors BP and Infield	4:35 p.m 5:35 p.m.		S
Grounds Crew Prep	5:35 p.m 6:05 p.m.		
On-Field Presentations	6:05 p.m 6:25 p.m.		
Plate Meeting	6:25 p.m 6:30 p.m.		
Anthem	6:30 p.m 6:34 p.m.		_
SATURDAY & SELECT TUESDAY PREGAME SC	CHEDULE 6:05 P.M.		INFORMATION
Shuckers BP and Infield	Until 4:05 p.m.		
Visitors BP and Infield	4:05 p.m 5:05 p.m.		
Grounds Crew Prep	5:05 p.m 5:35 p.m.		N N
On-Field Presentations	5:35 p.m 5:55 p.m.		
Plate Meeting	5:55 p.m 6:00 p.m.		
Anthem	6:00 p.m 6:04 p.m.		
SUNDAY PREGAME SCHEDULE	1:05 P.M.	5:05 P.M.	BR
Shuckers BP and Infield	Until 11:05 a.m.	Until 3:05 p.m.	BREWERS
Visitors BP and Infield	11:05 a.m 12:05 p.m.	3:05 p.m 4:05 p.m.	ERS
Grounds Crew Prep	12:05 p.m 12:35 p.m.	4:05 p.m 4:35 p.m.	0, H
On-Field Presentations	12:35 p.m 12:55 p.m.	4:35 p.m 4:55 p.m.	
Plate Meeting	12:55 p.m 1:00 p.m.	4:55 p.m 5:00 p.m.	
Anthem	1:00 p.m 1:04 p.m.	5:00 p.m 5:04 p.m.	
EDUCATION DAY SCHEDULE	11:05 A.M.		
Shuckers BP and Infield	Until 9:05 a.m.		IN REVIEW
Visitors BP and Infield	9:05 a.m 10:05 a.m.		REV
Grounds Crew Prep	10:05 a.m 10:35 a.m.		IEV
On-Field Presentations	10:35 a.m 10:55 a.m.		<
Plate Meeting	10:55 a.m 11:00 a.m.		
Anthem	11:00 a.m 11:04 a.m.		

#### SPECIAL GAME TIMES

hnCK(

• On Tuesday, May 7, the game against the Montgomery Biscuits will begin at 6:05 p.m.

• On Wednesday, May 8, the game against the Montgomery Biscuits will begin at 11:05 a.m.

DOUBLEHEADERS: All BP/Infield times will begin one hour earlier than the regularly scheduled game.



OPPONENTS

SHUCKERS HISTORY

BILOXI PRO Baseball



#### **UUCK** SHUCKERS BALLPARK GROUND RULES

#### HOME RUNS

- · Batted ball flies over the first (lower) 8' outfield fence.
- · Batted ball strikes the scoreboard, scoreboard netting, batter's eye or outfield light pole.
- · Batted ball strikes foul pole above outfield fence level.

#### DEAD BALLS

- Any ball going into the dugout is dead.
- Any ball lodged in, on or behind the backstop netting is dead.
- · Any ball lodged in, on or around the bullpen benches is dead.
- · Any ball lodged under, on top of, behind or inside the tarp is dead.

#### LIVE BALLS

- · Any ball bouncing off the tarp.
- · Any loose ball in the bullpen.
- · Any thrown ball hitting the dugout rails or dugout netting and rebounding onto the field.
- · Any ball that lands in the space between the foul pole and the outfield wall.

#### FLY BALLS

- · If a player catches a fly ball in the dugout one foot must remain on the dugout's top step/field level.
- · Players may lean across the tarp to catch a fly ball, however players must not sit upon, step on or use the tarp as an aid in catching the fly ball.



SHUCKERS HISTORY

BILOXI PRO BASEBALL



MEDIA INFORMATION

**AILWAUKEE** Brewers

2023 IN REVIEW

**DPPONENTS** 

2024 SHUCKERS

#### **BASEBALL TERMS OF INTEREST**

ASSISTS: An assist shall be credited to each fielder who throws or deflects a batted or thrown ball in such a way that a putout results, or would have resulted except for a subsequent error by any fielder. Only one assist and no more shall be credited to each fielder who throws or deflects the ball in a run-down play which results in a putout, or would have resulted in a putout, except for a subsequent error.

BATTING AVERAGE: Divide the numbers of hits by the number of official at-bats.

**BATTING TITLE QUALIFICATIONS**: To qualify for the Double-A South batting or slugging title, a player must have a minimum of 372 plate appearances (the equivalent of 2.7 plate appearances for each of the 138 scheduled games). However, a player with fewer than the required number of plate appearances whose average would be the highest if he were charged with the required number of official at-bats shall be awarded the batting championship.

**CONSECUTIVE-GAME HITTING STREAK**: A consecutive-game hitting streak shall not be terminated if all of a player's plate appearances result in a walk, hit batsman, defensive interference or a sacrifice bunt. The streak shall terminate if the player has a sacrifice fly and no hit.

**CONSECUTIVE-GAME PLAYING STREAK**: A consecutive-game playing streak shall extend if the player plays one halfinning on defense, or if he completes a time at bat by reaching base or being put out. A pinch-running appearance shall not extend the streak. If a player is ejected from a game by an umpire before he complies with the requirements of this rule, his streak shall continue.

**DAY OR NIGHT GAME**: Any game scheduled to start after 5:00 p.m. is considered a night game. A game scheduled to begin before 5:00 p.m., which is delayed by rain or any other reason, is still considered a day game. However, both games of a two-night doubleheader will be considered night games.

DESIGNATED FOR ASSIGNMENT: When a player is taken off a Major League roster and is designated for assignment, such player must be released, traded, or his contract assigned within 10 days of the notice given.

DESIGNATED HITTER RULE: Since 2022, the Southern League has used a universal designated hitter regardless of affiliation.

EARNED RUN AVERAGE: Multiply the number of earned runs by nine; take the resulting number and divide it by the number of innings-pitched.

EARNED RUN AVERAGE TITLE QUALIFICATIONS: To qualify for the Southern League ERA crown, a pitcher must have the lowest earned run average after at least 111 innings-pitched (the equivalent of 0.8 multiplied by the number of scheduled games -138).

FIELDING PERCENTAGE: Divide the total putouts and assists by total putouts, assists and errors.

FREE AGENCY: If a player has six years of Major League service, he is eligible for free agency. A player has 15 days from the first day following the World Series to file for free agency. A player is also eligible for free agency if he has played seven seasons or more in the Major or Minor Leagues and is not on a Major League team's 40-man roster as of October 15.

**INJURED LIST**: In the Minor Leagues, players placed on the injured list must remain there a minimum of seven consecutive days. There is no limit to how many players can be on the injured list at one time and those on the injured list do not count toward the team's roster limit.

MAGIC NUMBER: Determine the number of games yet to be played, add one, then subtract the number of games ahead in the lost column of the standings from the closest opponent.

MAJOR LEAGUE REHABILITATION: A Major League player may be assigned to a minor league affiliate for the purpose of injury rehabilitation for a maximum of 20 days for non-pitchers, and 30 days for pitchers. The player continues to receive his Major League salary. Any service with the minor league club shall be deemed Major League service. Rehabilitation assignments do not count as optional assignments. Players on rehabilitation assignment do not count against a team's roster limit. MEDIA

2024 Shuckers



**ON-BASE PERCENTAGE**: Take the total number of hits, walks, and hit-by-pitches and divide by the total number of atbats, walks, hit-by-pitches, and sacrifice flies. Times awarded first base on interference or obstruction are not figured into on base percentage.

**OPTIONS:** An optional assignment of a player contract shall be permitted for not more than three seasons between Major League and Minor League clubs. Players optioned for less than a total of 20 days in one season shall not be charged with an optional transfer. Players who, prior to the start of the season, have been credited with less than five seasons in professional baseball, shall be eligible for a fourth optional assignment, without waivers, during that season. Since 2022, players can be optioned five times in a season. A player optioned six or more times must be placed on waivers after each ensuing option.

PLAYER LIMITS: In Double-A in 2024, rosters will have 28 active players for the duration of the entire season. Players on the injured list or on rehabilitation assignment do not count against the 28-man active roster. In the Major Leagues, rosters are 40 until Opening Day, at which time they decrease to 26 players. Teams are limited to carrying 13 pitchers during this time. On September 1 through the end of the regular season, Major League rosters increase to 28 active players with a limit of 14 pitchers.

**RECALLED**: When a player is on a Major League team's 40-man roster and added to the team's 26-man active roster during the season from the Minor Leagues, he has been recalled. If a player is not on the Major League 40-man roster, the Major League club must purchase his contract from the Minor League team and add him to its 40-man roster.

ROOKIE QUALIFICATIONS: A player shall be considered a rookie unless; he has exceeded 130 at-bats or 50 inningspitched in the Major Leagues or accumulated more than 45 days on the 26-man active roster of a Major League club or clubs. Time in military service and time on the injured list is excluded.

**RULE 5 DRAFT**: A player not on a Major League 40-man roster as of November 20 is eligible for the Rule 5 Draft if the player was 18 years of age or younger when he first signed a professional contract and this is the fourth Rule 5 Draft held since he signed. Or if the player was 19 years of age or older when he first signed a professional contract and this is the third Rule 5 Draft held since he signed.

SAVE RULE: Credit a pitcher with a save when he meets all three of the following conditions:

- · He is the finishing pitcher in a game won by his club; and
- · He is not the winning pitcher; and
- He qualifies under one of the following conditions:
- 1. He enters the game with a lead of no more than three runs and pitches for at least one inning; or
- He enters the game, regardless of the count, with the potential tying run either already on base, at bat, or on deck, or
- 3. He pitches effectively for at least three innings.

No more than one save may be credited in each game.

SLUGGING PERCENTAGE: Divide the total bases of all safe hits by the total number of at-bats.

SUSPENDED GAME: In the Southern League, any regular season game that is called before it is completed or is called at any point with the score tied shall become a suspended game. In accordance with Official Rule 4.12 (c), a suspended game must be resumed and completed from the exact point of suspension and must be played the number of innings it was originally scheduled to include. If the suspended game is called before becoming a regulation game (before the fifth inning), the regular game following the suspended game shall be a seven-inning game. If the suspended game is called after becoming a regulation game (from the fifth on), the regular game following the suspended game shall be a nine-inning game. Attendance reporting from suspended game shall reflect the number of fans present when the contest started, not when it was completed and does not qualify as a lost opening.

WAIVERS: If a player placed on Major League waivers is not claimed by another team after two (2) business days after waivers have been requested, the player has "cleared waivers" and the team has secured waivers for the remainder of the waiver period. The team then can send him to the Minor Leagues, trade him to another team prior to the Trade Deadline, or do nothing at all. After the trade deadline, players may still be placed and claimed on outright waivers, but trades are no longer permitted after that date (July 31). If a player does not clear waivers - he is claimed by another team or teams- the club requesting waivers may withdraw the waiver request. If the club does not withdraw the waiver request, the player's contract is assigned as follows: If only one claim is entered, the player's contract is assigned to the claiming club; if more than one club in the same league makes a claim, the club currently lower in the standings gets the player; if clubs in both leagues claim the player, preference shall always go the club in the same league as the club requesting waivers.



FRONT

**DPPONENTS** 

SHUCKERS HISTORY

BILOXI PRO BASEBALL

FRONT

WINNING PITCHER: The starting pitcher will be credited with the win only if he has pitched at least five complete innings and his team not only is in the lead when he is replaced, but remains in the lead the remainder of the game. When the starting pitcher does not meet the preceding criteria and more than one relief pitcher is used, the victory shall be awarded on the following basis:

- When, during the tenure of the starting pitcher, the winning team assumes the lead and maintains it to the finish of the game, credit the victory to the relief pitcher judged by the scorer to have been the most effective.
- Whenever the score is tied, the game becomes a new contest insofar as the winning and losing pitcher is concerned.
- Once the opposing team assumes the lead, all pitchers who have pitched up to that point are excluded from being credited with the victory except the current pitcher.
- The winning relief pitcher shall be the one who is the pitcher of record when his team assumes the lead and
  maintains it to the finish of the game.



PITCH TIMER: To encourage a crisp pace of play, Pitch Timers will be used at all full-season PDL levels. The Pace of Game Procedures that will be used in 2023 are very similar to the regulations that were used at the PDL levels during the 2022 season.

a. *Time by Level*: The amount of time on the Pitch Timer in Double-A is 0:14 with no runners on and 0:18 with a runner on base.

b. Obligations of the Hitter: Batters will be required to be in the batter's box and alert to the pitcher with 8 or more seconds remaining on the Timer, which is a change from the 9-second threshold used at all PDL levels in 2022. This change was made to align with the Major League version of the Pitch Timer and to respond to feedback from hitters who felt they could use additional time between pitches, particularly with the bases empty.

c. Disengagement Rule: If the pitcher makes a pickoff attempt at any base, feints a pickoff, or otherwise steps off the rubber with runners on base he shall be charged with a Disengagement. To ensure that pitchers do not circumvent the Pitch Timer regulations by stepping off the rubber, pitchers at all PDL levels shall be limited to a total of two Disengagements per plate appearance with runners on base. Consistent with the Disengagement Rule in use during the 2022 PDL season, the Disengagement count will not reset until the following plate appearance, even if a runner advances or is retired during a plate appearance. Please note that this is in contrast to the Major League level, where a pitcher's Disengagement count will reset if a runner advances during a plate appearance.

d. Pitching Changes During an Inning Break: The Between Inning Timer will not reset if a new pitcher enters the game during an inning break. Previously, the Between Inning Timer would reset to 2:15 when a new pitcher left the bullpen area. In 2024, the Between Inning Timer will start upon the final out of the previous half inning and will not reset unless signaled by the umpire. New pitchers entering the game should be prepared to leave the bullpen immediately and take their final warm-up pitches on the game mound prior to the start of the inning.

e. Enforcement: The Pitch Timer will be strictly enforced starting on Opening Day.

g. *Rehabilitation Assignments*: Major League Players on rehabilitation assignments will be subject to all the Pace of Game Procedures applicable to the level of play to which they are assigned. The only exception is that during the appearance of a Major League pitcher, the time between pitches will be 15 seconds with the bases empty and 20 seconds with runners on base (i.e., the settings used at the Major League level).

**BIGGER BASES**: Eighteen-inch bases will be used at all full-season levels of play and in the domestic Complex League throughout the 2024 season. Fifteen-inch bases will continue to be used in the Dominican Summer League. Bases will be positioned in the traditional configuration (i.e., consistent with what is used in the Major Leagues).

**RESTRICTIONS ON INFIELD POSITIONING:** At all PDL levels, the domestic Complex League, and in the Dominican Summer League, a minimum of four infielders (not including the pitcher and the catcher) will be required to be positioned within the outer boundary of the infield with two infielders entirely on each side of second base. Additionally, infielders may not switch sides during an inning unless there is a substitution for a defensive player other than the pitcher.



1st member of the 2023 Shuckers to make MLB debut

4

100.7 MPH Average Fastball Velocity (3<sup>rd</sup> fastest in MLB)

# MILWAUKEE



#### MILWAUKEE BREWERS STAFF DIRECTORY

CHAIRMAN & PRINCIPAL OWNER Mark Attanasio

ADVISORY BOARD Robert Beyer, Eric Siegel, John Canning, Jr., David Lubar Marc Stern, Jean-Marc Chapus, Richard Ressler, Harris Turer, David Uihlein

CLUB EXECUTIVES

President - Business Operations	Rick Schlesinger
General Manager	Matt Arnold
Chief Operating Officer	Marti Wronski
Executive VP - Chief Commercial Officer	Jason Hartlund
Senior VP - Communications and Affiliate Operations	Tyler Barnes
Senior VP - Stadium Operations	Steve Ethier
Chief Financial Officer	Daniel Fumai
Executive Assistant - Ownership Group	Samantha Ernest
Executive Assistant to the General Manager	Nichole Kinateder
Executive Assistant - Paralegal	
Executive Assistant - Revenue	Lisa Brzeski
Executive Assistant	Adela Reeve
Executive Assistant	Kate Stempski

BASEBALL OPERATIONS Assistant General Manager	Karl Muelle
Assistant General Manager	
Assistant General Manager	
Special Assistant to the General Manager	
Executive Advisor to the General Manager	
VP - Baseball Projects	
VP - Player Ops. and Baseball Administration	
VP - Domestic Scouting	
VP- Baseball Strategy and Innovation	
Special Assistant to the GM/Baseball Ops./Player Dev	Corlos Villonuov
Special Assistant to the own baseban ops./ Player bev Special Assignment Scout	
Special Assignment Scout. Special Assistant - Baseball Research and Development	
Director - Technology Operations	
Director - Technology operations Director - Baseball Operations	
Director - Baseball Operations	
Director - Baseball Systems Director - Baseball Research and Development	
Director - Baseball Research and Development	Andrew Fo
Director - International Scouting	
Director - Baseball Data Engineering	
Lead Analyst - Player Personnel	Ethan Bei
Manager - Baseball Data Engineering	
Product Manager - Baseball Systems	
Manager - Scouting Operations	
Senior Analyst - Baseball Research and Development	
Senior Analyst - Baseball Research and Development	
Senior Software Engineer	
Senior Software Engineer	
Senior Data Engineer	
Senior Coordinator - Player Personnel	
Senior Coordinator - Player Information	
Senior Coordinator - Major League Video and Technology	
Analyst - Baseball Research and Development	Everett Johnso
Analyst - Baseball Research and Development	
Analyst - Baseball Research and Development	Austin Leonar
Analyst - Scouting	Lucas Smielewsk
Software Engineer	Daniel O
Coordinator - Data and Technology Operations	Kevin Ottse
Coordinator - Technology Ops	
Coordinator - Technology Ops Player Dev. and High Performance	Daniel Sarn
Coordinator - Technology Ops	
Coordinator - Player Information	
Coordinator - Baseball Operations	
Coordinator - International Scouting	
Coordinator - Domestic and International Scouting	
Maior League Technology Operations	
Major League recrinology operations	
Data Engineer	
uata Eligilicol	sam Murra

#### MEDICAL STAFE

	MEDIGAL STAFF
Dr. William Raasch	Head Team Physician
Dr. Mark Niedfeldt	Team Physician
Dr. Craig Young	Team Physician
Blair Bundy	Vice President - Player Health and Performance
Tyler Bradstreet	Director - Performance Psychology
Nick Jensen	Director - Player Health
Frank Neville	Assistant Director - Player Health
Alex Raske	Coordinator - Psychological Services
Rose Diaz Vazquez	Mental Health and Performance Clinician
Pedro Alavarez	Special Assistant Performance Psychology
Dr. Evan Lederman	Consulting Orthopedic Physician - Phoenix
Dr. Carlton Richie	Consulting Team Physician - Phoenix

#### PLAYER DEVELOPMENT

PLAYER DEVELOPMENT	
Vice President - Player Development	Cameron Castro
Manager - Education	Adela Marquez
Director - Latin America Operations	Manuel Vargas
Coordinator - Latin America Operations	Juan De Leon
Director - Player Information	
Special Assistant - Mental Performance	Pedro Álvarez
Director - Player Development	Spencer Allen
Assistant Field Coordinator	
Dominican Bepublic Field Coordinator	Victor Rev

Nick Childs	
DevelopmentBryan Leslie	
natorJuan Sandoval	Assistant Pitching Coordinator
Brenton Del Chiaro	Hitting Coordinator
torEric Theisen	Assistant Hitting Coordinator
	Catching Coordinator
	Infield Coordinator
	Roving Infield Instructor
mentJosh Lindblom	

#### HIGH PERFORMANCE

Director - Player Performance	Isaac Salazar
Director - Performance Science	Daniel Greenwood
Major League Strength and Conditioning Specialist	Jason Meredith
Assistant Director - Performance Science/Athlete Availability	Ryan Tibbets
Assistant Director - Movement Solutions	Megan Stewart
Senior Coordinator - Strength and Conditioning	Jason Morriss
Coordinator - Performance Nutrition	Lisette Cornejo
Rehabilitation Strength and Conditioning Specialist	Tim Gifford
Biomechanist - Movement Solutions	Richard Beltran
Major League Assistant Strength and Conditioning Specialist	Daniel Vega
Assistant Performance Nutrition	Rose Donnelly

#### SCOLITING

Special Asst Scouting	Bryan Gale
Special Asst Scouting	Mike Berger
Special Asst Scouting and International Player Dev	Taylor Green

#### PROFESSIONAL SCOUTS

National/Regional Scout Bryan Bullington

#### AMATEUR SCOUTS

AMATEON 300013	
National/Regional Scout	
Supervisor - Scout Teams/West Coast Special Assignment Scout	
Regional Supervisor	
Regional Supervisor - Scouting	
Regional Supervisor	
Regional Supervisor - Scouting	Wynn Pelzer
Area Scout	Pete Orr
Area Scout	James Fisher
Area Scout	Taylor Frederick
Area Scout	Joe Graham
Area Scout	Scott Nichols
Area Scout	Jeff Simpson
Area Scout	Craig Smajstrla
Area Scout	Riley Bandelow
Area Scout	Steve Smith
Area Scout	Shawn Whalen
Area Scout	Adam Hayes
Area Scout	Ginger Poulson
Area Scout	Steve Ditrolio
Area Scout	Daniel Cho
Area Scout	Kevin O'Sullivan
Area Scout	Ketchum Marsh
Area Scout	Joseph Rivera
Development Scout	Hashim Cole
Development Scout	Jake Vollen
Development Scout	Christian Cabrera

#### INTERNATIONAL SCOUTS

INTERNATIONAL SCOUTS	
Director - International Player Evaluation	Luis Pérez
Asst. Dir Latin America Scouting and Intl. Player Dev	Fernando Veracierto
Assistant Director - Latin America Scouting	Gary Peralta
Supervisor - Venezuela	
Crosschecker - Dominican Republic	Esteban Castillo
Crosschecker - Dominican Republic	Rodolfo Rosario
Crosschecker - Venezuela	Javier Castillo
Coordinator - Intl. Scouting Admin. and Technology	Diego Flores
Coordinator - Dominican Republic Scouting	Pedro Robles
Coordinator - Central America and Colombia Scouting	Teofilo Gutierrez
Coordinator - Venezuela Scouting	Kenji Galavis
Assistant - Dominican Republic Scouting	Jean Carlos Reynoso
Scout - Latin America	Trino Aguilar Navarro
Scout - Latin America	Jose Barraza
Scout - Latin America	Julio De La Cruz
Scout - Latin America	Jose Morales
Scout - Latin America	Jonas Lantigua
Scout - Latin America	
Scout - Latin America	Mario Mendoza
Scout - Latin America	Fabian Mendez
Scout - Latin America	
Scout - Latin America	Miguel Vasquez
Scout	
Scout - Latin America	
Scout - Latin America	
Latin America Video Scout	
Latin America Video Scout	Luis Eduardo Rosario
MEDIA RELATIONS & PUBLICATIONS	

#### MEDIA RELATIONS & PUBLICATIONS Senior Director - Media Relations ...... Senior Director - Strategic Communications .. ...Mike Vassallo Leslie Stachowiak Manager - Media Relations .... Andrew Gruman Senior Coordinator - Business Communications. Intern - Media Relations..... Jenna Meyer ..Luke Henne

MILWAUKEE BREWERS

Pg. 99 / 2024 BILOXI SHUCKERS MEDIA GUIDE

2024 Shuckers

SHUCKERS HISTORY

BILOXI PRO Baseball


## FRONT OFFICE

# MILWAUKEE BREWERS AFFILIATE HISTORY

_	BS
024	ICKE
~	SHU

YEAR	TRIPLE-A	DOUBLE-A	HIGH-A*	SINGLE-A	SHORT-SEASON A^	ROOKIE	FOREIGN ROOKIE
2023	Nashville	Biloxi	Wisconsin	Carolina		ACL BREWERS	DSL Brewers 1 & 2
2022	Nashville	Biloxi	Wisconsin	Carolina		ACL Blue, ACL Gold	DSL Brewers 1 & 2
2021	Nashville	Biloxi	Wisconsin	Carolina		ACL Blue, ACL Gold	DSL Brewers 1 & 2
2020					B SEASON - COVID-19		
2019	San Antonio	Biloxi	Carolina	Wisconsin		AZL Gold, AZL Blue, Rocky Mountain	
2018	Colorado Springs	Biloxi	Carolina	Wisconsin		Helena, AZL Brewers	DSL CLE/MIL, DSL Brewers
2017	Colorado Springs	Biloxi	Carolina	Wisconsin		Helena, AZL Brewers	DSL CLE/MIL, DSL Brewers
2016	Colorado Springs	Biloxi	Brevard County	Wisconsin		Helena, AZL Brewers	DSL Brewers
2015	Colorado Springs	Biloxi	Brevard County	Wisconsin		Helena, AZL Brewers	DSL Brewers
2014	Nashville	Huntsville	Brevard County	Wisconsin		Helena, AZL Brewers	DSL Brewers
2013	Nashville	Huntsville	Brevard County	Wisconsin		Helena, AZL Brewers	DSL Brewers
2012	Nashville	Huntsville	Brevard County	WISCONSIN		Helena, AZL Brewers	DSL Brewers
2011	Nashville	Huntsville	Brevard County	Wisconsin		Helena, AZL Brewers	DSL Brewers
2010	Nashville	Huntsville	Brevard County	Wisconsin		HELENA, AZL BREWERS	DSL Brewers
2009	Nashville	Huntsville	Brevard County	Wisconsin		Helena, AZL Brewers	DSL Orioles/Brewers
2008	Nashville	Huntsville	Brevard County	West Virginia		Helena, AZL Brewers	
2007	Nashville	Huntsville	Brevard County	West Virginia		Helena, AZL Brewers	
2006	Nashville	Huntsville	Brevard County	West Virginia		Helena, AZL Brewers	
2005	NASHVILLE	Huntsville	Brevard County	West Virginia		Helena, AZL Brewers	
2004	Indianapolis	Huntsville	High Desert	Beloit		Helena, AZL Brewers	
2003	Indianapolis	Huntsville	High Desert	Beloit		Helena, AZL Brewers	Cagua, DSL Brewers
2002	Indianapolis	Huntsville	High Desert	Beloit		Oaden, AZL Brewers	Ciudad Alianza, DSL Brewers
2001	Indianapolis	HUNTSVILLE	High Desert	Beloit		Ogden, AZL Brewers	DSL BREWERS
2000	INDIANAPOLIS	Huntsville	Mudville	Beloit		Helena, Ogden	DSL Brewers
1999	Louisville	Huntsville	Stockton	Beloit		Helena, Ogden	DSL Brewers
1998	Louisville	El Paso	Stockton	Beloit		Helena, Ogden	DSL Brewers
1997	Tucson	El Paso	Stockton	Beloit		Helena, Ogden	DSL Brewers
1996	New Orleans	El Paso	Stockton	Beloit		HELENA. Oaden	DSL Brewers/White Sox
1995	New Orleans	El Paso	Stockton	BELOIT		HELENA, Brewers	DSL Astros/Brewers
1994	New Orleans	EL PASO	Stockton	Beloit		Helena, Brewers	DSL Astros/Brewers
1993	New Orleans	El Paso	Stockton	Beloit		Helena, Brewers	DSL Brewers
1992	Denver	El Paso	STOCKTON	Beloit		Brewers, Helena	DSL Brewers
1991	DENVER	El Paso	Stockton	Beloit		Helena, Brewers	
1990	Denver	El Paso	STOCKTON	Beloit		Brewers, Helena	
1989	Denver	El Paso	Stockton, B			Helena, Brewers	
1988	Denver	El Paso	Stockton, B			Helena, Brewers	
1987	Denver	El Paso	Stockton, B			Helena	
1986	Vancouver	EL PASO	STOCKTON, E			Helena	
1985	VANCOUVER	El Paso	Stockton, B			Helena	
1984	Vancouver	El Paso	Stockton, B			Paintsville	
1983	Vancouver	El Paso	Stockton, B			PAINTSVILLE	
1982	Vancouver	El Paso	Stockton, B			Pikeville	
1981	Vancouver	El Paso	Stockton, Burl			BUTTE	
1980	Vancouver	Holyoke	STOCKTON, Bur			Butte	
1980	Vancouver	Holyoke	Stockton, Burl			Butte	
1979	Spokane	Holyoke	Burlingto		 Newark		
1978	Spokane	Holyoke	BURLINGT		Newark		
1976	Spokane	Berkshire	Burlingto		Newark		
1975		Thetford Mines	Burlingta		NEWARK		
	Sacramento Sacramento				Newark		
1974		Shreveport	DANVILL				
1973	Evansville	Shreveport	Danville		Newark		
1972	EVANSVILLE	San Antonio	DANVILL		Newark		
1971	Evansville		Danville		Newark		
1970	Portland	Jacksonville	Clinton		Newark		

**ALL CAPS & BOLD** - League Champions \* High-A classification was created in 1990, teams were previously in Single-A. ^ Short-Season A was not included as a classification in the 2020 MiLB reorganization.





# 2023 BREWERS ORGANIZATION LEADERS (BATTING)

AVERAGE		GAMES		AT-BAT	S
.351	Juan Baez (Rk, A)	128	Jackson Chourio (AA, AAA)	531	Jackson Chourio (AA, AAA)
.349	Dylan O'Rae (Rk, A)	123	Robert Moore (A+)	490	Robert Moore (A+)
.342	Demetrio Nadal (Rk)		Tyler Black (AA, AAA)	450	Tyler Black (AA, AAA)
.311	Pedro Ibarquen (Rk)	118	Wes Clarke (AA)	439	Joe Gray Jr. (A+)
.304	Jadher Areinamo (A)	115	Carlos Rodriguez (AA)	410	Gregory Barrios(A)
RUNS		HITS		DOUBL	ES
105	Tyler Black (AA, AAA)	150	Jackson Chourio (AA, AAA)	36	Abraham Toro (AAA)
88	Jackson Chourio (AA, AAA)	128	Tyler Black (AA, AAA)	33	Robert Moore (A+)
74	Luke Adams (A)	121	Jadher Areinamo(A)	27	Cam Devanney (AAA)
68	Robert Moore (A+)	114	Robert Moore (A+)	26	Jackson Chourio (AA, AAA)
	Wes Clarke (AA)		Carlos Rodriguez (AA)	20	Jadher Areinamo(A)
TRIPLES		HOME F	DINC	RBI	
12	Tyler Black (AA, AAA)	26	Wes Clarke (AA)	91	Jackson Chourio (AA, AAA)
5	Eduardo Garcia (A+)	23	Keston Hiura (Rk, AAA)	80	Wes Clarke (AA)
0	Demetrio Nadal (Rk)	22	Jackson Chourio (AA, AAA)	79	Keston Hiura (Rk. AAA)
4	4 Tied	21	Patrick Dorian (AAA)	73	Tyler Black (AA, AAA)
7	4 1164	18	Tyler Black (AA, AAA)	65	Patrick Dorrian (AAA)
		10	I JIOI DIGOR (AA, AAA)	00	Tathok bornan (AAA

WALKS		STOLE	N BASES	ON-BASE PERCENTAGE			
89	Wes Clarke (AA)	55	Tyler Black (AA, AAA)	.491	Dylan O'Rae (Rk)		
88	Tyler Black (AA, AAA)	44	Dylan O'Rae (Rk, A)	.478	Demetrio Nadal (Rk)		
77	Isaac Collins (AA, AAA)		Jackson Chourio (AA, AAA)	.437	Pedro Ibarquen (Rk)		
76	Luke Adams (A)	39	Eric Brown Jr. (A+, AA)	.419	Isaac Collins (AA, AAA)		
73	Matt Wood (A, A+)	33	Demetrio Nadal (Rk)	.417	Tyler Black (AA, AAA)		

ON-BASE + SI	LUGGING (OPS)
1.003	Demetrio Nadal (Rk)
.930	Tyler Black (AA, AAA)
.904	Juan Baez (Rk, A)
.889	Wes Clarke (AA)
.885	Dylan O'Rae (Rk)



Minor League Baseball.



Pg. 101 / 2024 BILOXI SHUCKERS MEDIA GUIDE MILWAUKEE BREWERS



2024 Shuckers

MEDIA INFORMATION

MILWAUKEE BREWERS

2023 IN REVIEW

OPPONENTS

SHUCKERS HISTORY

BILOXI PRO Baseball



2024 Shuckers

MEDIA INFORMATION

MILWAUKEE Brewers

## 2023 BREWERS ORGANIZATION LEADERS (PITCHING)

STARTS	6	APPE/	ARANCES	INNING	S PITCHED
26	Caleb Boushley (AAA)	51	Alex Claudio (AAA)	140.2	Tobias Myers (AA, AAA)
	Tobias Myers (AA, AAA)	49	Cam Robinson (AA, AAA)	140.0	Janson Junk (AAA)
	Carlos Rodriguez (AA, AAA)	48	Clayton Andrews (AAA)	135.2	Caleb Boushley (AAA)
25	Robert Gasser (AAA)		Darrell Thompson (AA, AAA)	135.1	Robert Gasser (AAA)
	Janson Junk (AAA)	42	Ryan Middendorf (AA, AAA)	128.1	Carlos Rodriguez (AA, AAA)
WINS		SAVES	3	ERA	
10	Tobias Myers (AA, AAA)	15	Cam Robinson (AA, AAA)	1.58	Enniel Cortez (Rk)
9	5 Tied	11	Yerlin Rodriguez (A)	2.88	Carlos Rodriguez (AA, AAA)
		10	Shane Smith (A, A+, AA)	3.57	Bryan Rivera (Rk)
			Tanner Shears (A, A+)	3.79	Robert Gasser (AAA)
		8	Thyago Vieira (AAA)	3.88	Yorman Galindez (Rk, A)
STRIKE	פדוות		NENTS AVG	SHUTOL	זיז
175	Tobias Myers (AA, AAA)	.187	Carlos F. Rodriguez (AA, AAA)	1	Tobias Myers (AA, AAA)
166	Robert Gasser (AAA)	.191	Bryan Rivera (Rk)		Jesael Cabrera (Rk)
158	Carlos Rodriguez (AA, AAA)	.208	Enniel Cortez (Rk)		
123	Christian Mejias (AA)	.236	Robert Gasser (AAA)		
	Edwin Jimenez (A, A+)	.240	Tobias Myers (AA, AAA)		

#### COMPLETE GAMES 1

5

6 Tied



OPPONENTS

BILOXI PRO Baseball



### 2023 BREWERS ORGANIZATION TEAM STATS

BATTING R/0	G G	PA	AB	R	Н	2B	3B	HR	RBI	SB	CS	BB	SO	AVG	OBP	SLG	OPS
Nashville Sounds (AAA) 5.3	8 148	5715	4901	796	1273	264	25	183	751	129	46	672	1298	.260	.355	.436	.791
Biloxi Shuckers (AA) 5.5	2 137	5300	4517	756	1150	212	30	152	695	214	65	671	1137	.255	.358	.416	.774
Wis. Timber Rattlers (A+) 4.6	3 130	4959	4352	602	1038	212	24	87	546	162	50	501	1154	.239	.325	.358	.683
Carolina Mudcats (A) 4.9	8 127	4847	4157	632	1039	220	20	70	548	220	71	559	1075	.250	.348	.363	.711
ACL Brewers (Rk) 6.3	8 56	2193	1859	357	521	91	22	30	292	122	21	266	539	.280	.375	.401	.776
DSL Brewers 1 (Rk) 4.5	5 53	1958	1618	241	354	84	11	15	188	81	44	277	426	.219	.344	.312	.657
DSL Brewers 2 (Rk) 5.0	8 53	1929	1540	269	361	66	15	18	208	104	47	316	426	.234	.381	.332	.712
PITCHING				•	GS	GF	CG	0110	SV	IP	н	B	ER	HR	BB	SO	HBP
PITCHING	W	L	ERA	G	65	GF	են	SHO	21	IF		n	En	пn	BB	50	HBP
Nashville Sounds (AAA)	83	65	4.49	148	148	144	1	0	32			734	640	143	536	1305	76
		65 63		-			1				1273						
Nashville Sounds (AAA)	83		4.49	148	148	144	1 1 0		32	1282.0 1190.0	1273	734	640	143	536	1305	76
Nashville Sounds (AAA) Biloxi Shuckers (AA)	83 74	63	4.49 4.58	148 137	148 137	144 133	1	0 1	32 32	1282.0 1190.0	1273 1136 1035	734 683	640 606	143 161	536 492	1305 1361	76 99
Nashville Sounds (AAA) Biloxi Shuckers (AA) Wis. Timber Rattlers (A+)	83 74 62	63 68	4.49 4.58 4.24	148 137 130	148 137 130	144 133 128	1 1 0	0 1 0	32 32 36	1282.0 1190.0 1147.0	1273 1136 1035	734 683 605	640 606 540	143 161 103	536 492 526	1305 1361 1177	76 99 80
Nashville Sounds (AAA) Biloxi Shuckers (AA) Wis. Timber Rattlers (A+) Carolina Mudcats (A)	83 74 62 72	63 68 55	4.49 4.58 4.24 4.00	148 137 130 127	148 137 130 127	144 133 128 125	1 1 0 0	0 1 0 0	32 32 36 31	1282.0 1190.0 1147.0 1105.2	1273 1136 1035 919	734 683 605 544	640 606 540 492	143 161 103 78	536 492 526 535	1305 1361 1177 1201	76 99 80 100

FIELDING	G	PO	Α	Е	DP	Fld%	PB	SB	CS	CS%
Nashville Sounds (AAA)	148	3846	1272	120	324	.977	13	127	56	31%
Biloxi Shuckers (AA)	137	3570	1073	123	202	.974	16	122	44	27%
Wis. Timber Rattlers (A+)	130	3441	1087	105	265	.977	11	175	39	18%
Carolina Mudcats (A)	127	3317	1119	87	298	.981	12	194	78	29%
ACL Brewers (Rk)	56	1410	487	82	147	.959	17	98	22	18%
DSL Brewers 1 (Rk)	53	1326	447	82	114	.956	8	85	33	28%
DSL Brewers 2 (Rk)	53	1265	466	84	95	.954	10	84	41	33%

NASHVILLE SOUNDS (TRIPLE-A)

International League | West Division | Nashville, TN | Est. 1978 | Affiliate Since 2021 | 2023 Record: 83-65, Missed Playoffs

First Horizon Park (o. 2015) 10,000 capacity

19 Junior Gilliam Way Nashville, TN 37219 (615) 690-4487 nashvillesounds.com @nashvillesounds

General Manager Adam English Media Contact Collin Perry CollinP@nashvillesounds.com Manager Rick Sweet Bench Coach David Tufo Pitching Coach Jeremy Accardo Hitting Coach Al LeBouf, Eric Theisen Coach Ned Yost IV Bullpen Coach Patrick McGuff Athletic Trainer Jeff Paxson Athletic Trainer Benny Arroyo Strength & Conditioning Andrew Emmick LEAGUE TITLES (3) 1979, 1982, 2005

DIVISION TITLES (11) 1979, 1981, 1982, 1990, 1993, 2003, 2005, 2006, 2007, 2016, 2022

BATTING	G	PA	AB	R	Н	2B	3B	HR	RBI	SB	CS	BB	SO	AVG	OBP	SLG	OPS
Greg Allen	8	37	32	4	7	1	0	0	1	3	1	3	7	.219	.297	.250	.547
Eddy Alvarez	63	257	205	42	58	14	2	7	31	16	2	36	58	.283	.397	.473	.870
Brian Anderson	2	10	8	0	2	0	0	0	0	0	0	2	2	.250	.400	.250	.650
Tyler Black	39	173	142	35	44	9	4	4	25	8	3	27	23	.310	.428	.514	.942
Skye Bolt	64	248	210	36	54	10	2	3	23	3	1	33	60	.257	.359	.367	.726
Mike Brosseau	20	78	73	8	12	0	0	4	10	0	1	3	21	.164	.205	.329	.534
Noah Campbell	32	90	83	7	18	1	0	2	12	0	1	6	22	.217	.278	.301	.579
Jackson Chourio	6	24	21	4	7	3	0	0	2	1	0	2	1	.333	.375	.476	.851
Isaac Collins	3	9	7	0	0	0	0	0	0	0	0	2	1	.000	.222	.000	.222
Cam Devanney	103	390	336	57	91	27	2	11	47	6	5	46	71	.271	.363	.461	.824
Brent Diaz	6	16	14	3	5	0	0	2	2	0	0	2	3	.357	.438	.786	1.223
Josh Donaldson	5	22	17	5	3	0	0	2	3	0	0	5	4	.177	.364	.529	.893
Patrick Dorrian	100	407	365	55	87	18	1	21	65	4	3	34	127	.238	.312	.466	.778
Sal Frelick	40	183	158	25	39	7	1	2	18	8	4	19	18	.247	.333	.342	.675
Monte Harrison	88	296	269	45	56	12	1	5	23	18	6	22	123	.208	.277	.316	.593
Payton Henry	65	255	238	32	70	11	0	9	35	0	1	12	59	.294	.341	.454	.795
Keston Hiura	85	367	315	55	97	12	0	23	77	0	2	31	90	.308	.395	.565	.960
Alex Jackson	45	189	168	31	48	7	1	12	35	0	0	16	48	.286	.360	.554	.913
Jahmai Jones	41	182	142	31	33	8	0	3	14	10	1	37	42	.232	.392	.352	.744
Owen Miller	29	116	106	12	30	8	0	4	17	1	0	6	18	.283	.336	.472	.808
Garrett Mitchell	8	35	32	3	6	0	1	0	0	3	0	2	6	.188	.257	.250	.507
Andruw Monasterio	42	178	140	26	38	6	0	4	19	11	2	32	29	.271	.410	.400	.810
Tyler Naguin	40	160	148	21	42	4	0	6	21	3	0	9	45	.284	.333	.432	.766
Brian Navarreto	78	301	266	33	62	14	2	7	42	0	0	27	64	.233	.305	.380	.685
Blake Perkins	40	182	156	28	48	14	2	4	17	5	2	24	39	.308	.396	.500	.896
Roman Ouinn	10	41	33	5	4	1	0	0	3	5	0	6	11	.121	.275	.152	.427
Michael Reed	29	107	92	10	19	5	0	2	11	4	1	14	36	.207	.311	.326	.637
Chris Roller	16	69	55	9	20	3	1	3	20	6	2	13	15	.364	.493	.618	1.111
Darin Ruf	7	31	25	1	3	1	0	1	5	0	0	5	10	.120	.258	.280	.538
Jon Singleton	49	216	178	23	46	8	1	10	29	0	1	37	41	.258	.384	.483	.867
Tvrone Tavlor	12	56	49	11	12	2	1	4	12	2	0	4	12	.245	.339	.571	.911
Rowdy Tellez	8	34	31	4	7	2	Ó	1	5	0	Ō	3	7	.226	.294	.387	.681
Abraham Toro	96	414	357	53	104	36	2	8	58	8	2	49	73	.291	.374	.471	.845
Brice Turang	15	63	57	10	17	6	0	3	15	2	0	6	10	.298	.365	.561	.927
Luis Urías	29	139	116	20	27	5	0	4	16	1	1	19	34	.233	.345	.379	.725
Josh VanMeter	46	190	141	31	28	3	1	6	20	1	1	46	43	.199	.400	.362	.762
Luke Voit	8	36	27	5	7	3	0 0	1	8	0	0 0	8	9	.259	.444	.482	.926
Joev Wiemer	5	21	19	3	2	Ő	Õ	1	3	Ő	Ő	1	3	.105	.143	.263	.406
Jesse Winker	23	93	70	13	20	3	Õ	4	7	Õ	3	23	13	.286	.462	.500	.962
TOTALS	148	5715	4901	796	1273	264	25	183	751	129	46	672	1298	.260	.355	.436	.791



FRONT

2024 Shuckers

MEDIA INFORMATION

MILWAUKEE BREWERS

2023 IN REVIEW

OPPONENTS

SHUCKERS HISTORY

BILOXI PRO BASEBALL

FRONT OFFICE	PITCHING	W	L	ERA	G	GS	GF	CG	SHO	SV	IP	H	R	ER	HR	BB	SO	HBP
	Fernando Abad	0	1	7.88	9	0	4	0	0	2	8.0	15	8	7	2	4	8	0
H 0	Jason Alexander	2	4	5.86	16	8	3	0	0	1	55.1	73	43	36	5	19	35	3
	Clayton Andrews	6	0	2.53	48	1	17	0	0	5	57.0	39	18	16	4	31	74	1
	Aaron Ashby	0	1	27.00	2	2	0	0	0	0	1.2	1	6	5	0	7	1	0
	Nick Bennett	1	0	27.00	1	0	1	0	0	0	1.0	4	4	3	0	0	1	1
	Caleb Boushley	9	8	5.11	29	26	0	0	0	0	135.2	136	82	77	18	51	110	5
	J.B. Bukauskas	5	2	2.92	32	0	12	0	0	6	37.0	35	19	12	2	10	42	1
	Matt Bush	0	0	0.00	6	0	1	0	0	0	5.0	1	1	0	0	4	6	0
S	Alex Claudio	2	2	4.19	51	1	19	0	0	3	43.0	54	26	20	1	13	26	1
2024 Shuckers	Luis Contreras	4	2	4.76	26	0	8	0	0	1	45.1	42	28	24	5	20	61	3
	Jake Cousins	1	2	7.30	13	0	1	0	0	0	12.1	17	10	10	1	4	22	1
SHL 2	Patrick Dorrian	0	0	13.50	1	0	1	0	0	0	2.0	3	3	3	2	3	0	0
0,	Lucas Erceg	3	1	6.46	13	0	4	0	0	0	15.1	14	15	11	3	10	16	0
	Pedro Fernandez	3	3	4.05	21	10	0	0	0	0	66.2	69	33	30	14	28	57	2
	Robert Gasser	9	1	3.79	26	25	0	1	0	0	135.1	123	64	57	12	50	166	15
	Payton Henry	0	0	13.50	1	0	0	0	0	0	2.0	2	3	3	1	2	0	1
	Tyler Herb	1	0	1.93	3	0	0	0	0	0	4.2	5	1	1	1	0	5	0
-	Adrian Houser	0	1	3.07	4	4	0	0	0	0	14.2	17	5	5	2	5	12	0
10	Justin Jarvis	0	2	10.80	3	3	0	0	0	0	11.2	17	16	14	2	12	11	0
IAT	Janson Junk	7	10	4.18	27	25	1	0	0	0	140.0	145	77	65	14	44	94	5
RN RE	Eric Lauer	3	4	5.15	12	9	1	0	0	0	43.2	54	33	25	6	23	64	2
MEDIA Information	Evan McKendry	4	3	4.93	8	8	0	0	0	0	45.2	40	25	25	8	18	35	0
	James Meeker	0	0	9.00	2	0	0	0	0	0	4.0	7	4	4	0	3	1	1
	Trevor Megill	1	0	4.09	11	0	6	0	0	1	11.0	7	5	5	0	3	18	2
	J.C. Mejía	2	1	3.86	23	0	3	0	0	0	30.1	25	18	13	2	13	32	3
	Ryan Middendorf	1	0 0	7.71	10	0	2	0	0	0	11.2	14	11	10	1	6	14	3 1
	Tyson Miller	1	-	3.86	15	0	0	0	0	0	25.2	27	13	11	1	10	27	
	Tobias Myers	0	0	0.00	2	0	1	0	0	0	3.0	1	0	0	0	1	7	0
E S	Thomas Pannone	3	1	2.70	11	9	0	0	0	0	53.1	45	18	16	5	13	50	2
MILWAUKEE Brewers	Elvis Peguero	2 0	0 0	2.45	4	0	3	0 0	0	0	7.1	7	2	2	1 1	2	10	0
E V B	Colin Rea	-	U 1	2.50	4	4	0	0	0 0	0	18.0	16	7	5		1	21	1 0
BB	Cam Robinson	0		6.75	8	0	2	-	-	-	8.0	11	7	6	0	7	11	
~	Carlos Rodriguez	0	0 0	5.79	1	1 1	0 0	0 0	0	0	4.2	5 7	3	3	0	4	6	1
	Adam Seminaris	0 2	4	15.00	1 38	2	U 9	-	0	0 3	3.0 51.0	7 40	5 20	5 18	1 5	2 24	1 61	0 1
	Ethan Small	2		3.18				0						9	5 2	24 7		1
	Bennett Sousa	2	2 3	4.76 8.22	16	0	6 3	0	0	1 0	17.0 23.0	15 29	10 22	9 21	2	18	23	5
	Robert Stock Peter Strzelecki	0	3 0	8.22 7.04	11 7	4 0		0 0	0 0	1	23.U 7.2	29 7	22	21	6 0	18	19 11	
	Peter Strzelecki Julio Teheran	U 2	U 0	7.04 4.40	4	U 4	2 0	0	U O	1	7.2 14.1	7 13	8	6 7	U 1	4 6	11	1 3
N		2	U 3	4.40 5.12	4 39	4	0 10	0	0	0	14.1 45.2	13 44	8 27	26	8	ь 25	13 57	3 4
2023 Review	Darrell Thompson Abner Uribe	4	3 0	5.12 2.25	39 7	0	0	0	0	0	45.2 8.0	44 3	2/	26	8	25 7	57 13	4
20 RE	Abher Uribe Gus Varland	0	U 1	2.25 9.82	3	0	1	0	0	0	8.0	3	2	2	2	4	13 3	1
Z		2	2	9.82 3.35	33	0	23	0	0	8	3.2 37.2	3 31	4 17	4 14	2	4 15	3 51	3
	Thyago Vieira Justin Wilson	2	2	3.35 1.42	33 7	0	23	0	0	8 0	37.2 6.1	31 7	1	14	3 1	15	51	3
	Justin Wilson Brandon Woodruff	0	0	1.42 5.79	1	U 1	0	0	0	0	6.1 4.2	3	3	3	0	2	ь 4	U 1
	TOTALS	83	65	5./9 4.49	148	148	144	1	0	32	1282.0		734	<u> </u>	143	536	4 1305	76
	TOTALO	03	00	4.43	140	140	144		0	32	1202.0	12/3	/34	040	140	000	1303	70

OPPONENTS

SHUCKERS HISTORY

BILOXI PRO Baseball





#### WISCONSIN TIMBER RATTLERS (HIGH-A)

Midwest League | West Division | Appleton, WI | Est. 1958 | Affiliate Since 2009 | 2023 Record: 62-68, Missed Playoffs

Neuroscience Group Field (o. 1995) 5,900 capacity

2400 N Casaloma Drive PO Box 7464 Appleton, WI 54913 (920) 733-4152 timberrattlers.com @TimberRattlers

#### President Rob Zerjav Media Contact Chris Mehring (cmehring@timberrattlers.com)

Manager Victor Estevez Pitching Coach Josh Spence Hitting Coach Ken Joyce Development Coach Andre Roche Development Coach Eric Bunnell Athletic Trainer Paul Gonzales Strength & Conditioning Jim Buckley LEAGUE TITLES (10) 1960, 1964, 1966, 1967, 1969, 1978, 1982, 1983, 1984, 2012

**DIVISION TITLES (11)** 1971, 1972, 1974, 1978, 1983, 1984, 1985, 1996, 1999, 2005 2012

BATTING	G	PA		R	Н	2B	3B	HR	RBI	SB	CS	BB	SO	AVG	OBP	SLG	OPS
Jose Acosta	50	178		25	36	10	3	5	19	5	5	10	45	.225	.282	.419	.700
Willy Adames	2	9	6	3	2	1	0	1	1	1	0	3	1	.333	.556	1.000	1.556
Micah Bello	14	46	43	3	8	3	0	0	1	0	0	3	15	.186	.239	.256	.495
Mike Boeve	19	84	72	11	18	3	0	1	18	1	0	10	19	.250	.333	.333	.667
Eric Brown	63	28	7 245	48	65	8	0	4	25	37	5	32	48	.265	.362	.347	.709
Jesus Chirinos	19	71	62	7	11	4	0	2	5	1	0	9	24	.177	.282	.339	.620
Terence Doston	63	21	1 191	28	48	6	1	1	21	16	3	16	35	.251	.319	.309	.628
Eduargui Fernandez	50	183	3 165	23	38	8	1	3	19	9	2	16	71	.230	.306	.346	.652
Eduardo Garcia	80	329	9 298	36	62	13	5	4	29	10	2	26	106	.208	.280	.326	.605
Joe Gray	101	44	0 402	50	100	17	1	11	57	16	8	27	104	.249	.305	.378	.683
Alex Hall	78	322	2 277	41	63	15	0	11	40	0	0	39	72	.227	.328	.401	.729
Luis Lara	17	79	69	13	20	2	2	0	8	8	1	5	15	.290	.351	.377	.727
Ernesto Martinez	67	27		33	65	11	1	10	30	13	4	23	57	.268	.341	.444	.785
Hendry Mendez	62	25		29	55	8	2	3	25	0	1	23	40	.236	.307	.326	.634
Ben Metzinger	94	37		43	72	15	Ō	5	45	1	0 0	55	119	.226	.344	.321	.665
Darrien Miller	89	37		45	72	20	1	7	47	4	1	43	76	.228	.336	.364	.700
Robert Moore	123	56		4J 68	114	33	3	8	62	4 26	13	43 55	108	.223	.321	.361	.682
Jheremy Vargas	123	64		7	14	2	0	0	4	20	13	6	108	.233	.313	.276	.002
Je'Von Ward	78	29		38	61	2 18	0	8	4 30	8	3	о 24	94	.241	.313	.276	.588
	78 34	29 150		38 21	35	6	3	2	30 15	3	0	24 27	94 32	.231	.297	.390	.865
Brock Wilken					35 5				2	3	0	2/	32 2		.427		.865
Jesse Winker	4	15		2		1	0	0		-	-			.385		.462	
Matt Wood	83 130	36	1 306	28 602	74 1038	8	24	1 87	43 546	2	1	47 501	53 1154	.242	.349	.284	.633
TOTALS	130	495	9 4352	602	1038	212	24	8/	546	162	50	501	1154	.239	.325	.358	.683
PITCHING	W	L	ERA	G	GS	GF	CG	SHO	SV	IP	Н	R	ER	HR	BB	SO	HBP
Luis Amaya	2	2	2.41	17	0	5	0	0	2	37.1	27	10	10	4	9	31	2
Aaron Ashby	0	1	4.91	3	3	0	0	0	0	3.2	3	3	2	1	5	5	0
Bradley Blalock	0	0	5.27	4	4	0	0	0	0	13.2	13	8	8	3	7	17	0
Kaleb Bowman	0	1	2.77	13	0	13	0	0	6	13.0	9	5	4	0	3	15	1
Ryan Brady	3	3	2.76	19	0	5	0	0	1	49.0	39	19	15	2	9	46	4
Alexander Cornielle	1	3	4.55	20	18	0	0	0	0	89.0	77	47	45	6	34	92	7
Stiven Cruz	7	6	6.90	24	19	1	0	0	1	90.0	102	75	69	16	54	74	7
Taylor Floyd	1	2	3.04	15	0	9	0	0	0	23.2	16	10	8	2	7	32	0
Sam Gardner	3	1	2.22	21	0	5	0	0	3	44.2	34	14	11	3	25	59	0
Miquel Guerrero	2	1	6.11	14	0	2	0	Ō	1	28.0	31	20	19	4	10	24	2
Alex Hall	0	0	18.00	1	0	1	0	0	0	1.0	3	2	2	0	0	0	0
Joseph Hernandez	2	3	4.02	12	10	0 0	Ő	Ő	Ő	47.0	34	24	21	4	30	34	7
Edwin Jimenez	7	5	4.50	21	15	1	0	0	0	102.0	96	52	51	14	31	93	4
Brannon Jordan	3	0	3.21	26	0	12	0	0	2	33.2	31	14	12	3	13	39	0
Justin King	1	2	2.93	28	0	15	0	0	1	30.2	23	14	10	1	25	54	1
Max Lazar	1	3	2.91	16	0	4	0	0	2	43.1	41	16	14	2	9	43	1
Joev Matulovich	0	0	8.44	5	0	0	0	0	0	43.1 5.1	7	5	5	0	9 4	43	0
Nick Merkel	3	3	0.44 3.88	19	0	5	0	0	2	48.2	41	24	21	5	4 13	4 53	1
		3 0		6	6	5 0	0	0	2	48.2 23.2	41 15		21 5	о 0	13	53 28	5
Jacob Misiorowski	1	-	1.90			-		-				7					
Karlos Morales	4	6	4.91	33	0	10	0	0	2	47.2	39	29	26	3	40	54	4
Nate Peterson	2	3	4.94	7	7	0	0	0	0	31.0	32	18	17	6	13	23	0
Tanner Shears	3	1	1.52	26	0	21	0	0	7	29.2	14	6	5	2	25	44	9
Russell Smith	1	2	4.15	8	1	0	0	0	0	17.1	21	10	8	2	11	27	1
Shane Smith	3	1	1.37	17	0	13	0	0	6	26.1	12	5	4	2	10	34	1
Julio Teheran	0	0	3.00	1	1	0	0	0	0	3.0	3	1	1	1	0	4	1
Gus Varland	0	1	13.50	2	0	0	0	0	0	2.0	4	3	3	0	1	0	0
Michele Vassalotti	0	0	6.75	24	0	6	0	0	0	34.2	35	29	26	3	32	42	8
Cameron Wagoner	6	11	5.67	24	22	0	0	0	0	100.0	112	71	63	7	38	87	13
Tyler Woessner	6	7	4.02	24	22	0	0	0	0	121.0	115	63	54	7	54	112	1
Brandon Woodruff	0	0	1.29	2	2	0	0	0	0	7.0	6	1	1	0	0	7	0
TOTALS	62	68	4.24	130	130	128	0	0	36	1147.0	1035	605	540	103	526	1177	80



FRONT

2024 Shuckers

MEDIA INFORMATION

MILWAUKEE BREWERS

2023 IN REVIEW

OPPONENTS

SHUCKERS HISTORY

BILOXI PRO Baseball

₽	ප
ē	E
÷	ъ

2024 Shuckers

MEDIA INFORMATION

MILWAUKEE Brewers

2023 IN REVIEW

OPPONENTS

SHUCKERS HISTORY

BILOXI PRO Baseball

#### CAROLINA MUDCATS (SINGLE-A)

Carolina League | North Division | Zebulon, NC | Est. 1991 | Affiliate Since 2017 | 2023 Record: 72-55, Lost in Division Series to Down East (TEX)

Five County Stadium (o. 1991)
6,000 capacity

1501 NC 39 Highway P0 Drawer 1218 Zebulon, NC 27597 (920) 733-4152 carolinamudcats.com @CarolinaMudcats Manager Nick Stanley Pitching Coach Michael O'Neal Hitting Coach Austin Turner Coach Liu Rodriguez Coach Marcelo Alfonsin Athletic Trainer Stevie Blackburn-Lazalde Strength & Conditioning Jonah Mergen LEAGUE TITLES (2) 1995, 2003

DIVISION TITLES (4) 1994, 1995, 2003, 2008

General Manager Eric Gardner
Media Contact
mudcatsradio@carolinamudcats.com

#### BATTING

BATTING	G	PA	AB	R	н	2B	3B	HR	RBI	SB	CS	BB	SO	AVG	OBP	SLG	OPS
Luke Adams	99	44(	) 339	74	79	18	3	11	54	30	10	76	99	.233	.400	.401	.801
Jadher Areinamo	103	420	396	52	121	26	1	4	52	16	5	17	52	.306	.333	.407	.740
Jace Avina	99	399	326	57	76	22	2	14	50	10	3	56	118	.233	.373	.442	.815
Juan Baez	9	34	30	7	7	3	0	0	6	2	0	2	4	.233	.265	.333	.598
Gregory Barrios	106	445	5 410	52	95	20	3	1	37	32	8	24	60	.232	.283	.302	.586
Jhonnys Cabrera	12	33	29	0	2	1	0	0	0	0	0	3	19	.069	.182	.103	.285
Luis Castillo	40	166	146	14	33	5	0	3	21	1	1	16	46	.226	.307	.322	.629
Jesus Chirinos	67	278	213	37	62	13	1	7	34	2	1	55	78	.291	.438	.460	.899
Blayberg Diaz	52	195	185	17	46	4	1	0	15	1	1	7	42	.249	.277	.281	.558
Eduarqui Fernandez	17	65	52	11	12	3	0	1	1	2	2	12	22	.231	.385	.346	.731
Daniel Guilarte	58	265	223	35	60	6	2	0	31	26	8	35	66	.269	.377	.314	.691
Tayden Hall	49	217	173	27	46	8	0	0	20	3	3	40	41	.266	.406	.312	.718
Luis Lara	70	318	274	55	78	11	1	2	21	22	9	39	46	.285	.379	.354	.733
Quinton Low	22	34	29	4	6	1	0	1	3	0	0	5	11	.207	.324	.345	.668
Reidy Mercado	25	71	68	9	11	4	0	0	5	8	2	3	22	.162	.197	.221	.418
Kay-Lan Nicasia	90	342	287	53	62	13	4	6	37	27	7	47	105	.216	.328	.352	.679
Dylan O'Rae	23	107	88	14	29	4	0	0	8	16	4	17	14	.330	.439	.375	.814
Jesus Parra	45	164	153	17	36	12	1	2	31	1	1	7	56	.235	.281	.366	.647
Alexander Perez	21	59	53	2	8	2	0	0	5	1	0	4	17	.151	.220	.189	.409
Hedbert Perez	63	257	232	27	50	10	1	6	29	9	3	22	68	.216	.288	.345	.633
Jose Sibrian	61	244	212	28	59	16	0	9	51	0	0	18	41	.278	.358	.481	.839
Jheremy Vargas	49	187	157	27	37	11	0	0	17	10	3	28	33	.236	.358	.306	.664
Matt Wood	25	109		13	24	7	0	3	20	1	0	26	15	.293	.468	.488	.956
TOTALS	127	484	7 4157	632	1039	220	20	70	548	220	71	559	1075	.250	.348	.363	.711
PITCHING	W	L	ERA	G	GS	GF	CG	SHO	SV	IP	Н	R	ER	HR	BB	SO	HBP
Patricio Aquino	5	3	2.75	21	19	0	0	0	0	88.1	80	29	27	6	31	86	9
Jakob Brustoski	0	0	9.00	3	0	1	0	0	0	3.0	2	3	3	0	4	4	1
Jhonnys Cabrera	0	0	0.00	1	0	1	0	0	0	0.1	0	0	0	0	0	0	0
Gerson Calzadilla	0	0	9.00	2	0	0	0	0	0	6.0	10	6	6	2	3	2	1
Jose Chavez	3	0	6.51	17	0	5	0	0	0	27.2	28	21	20	1	17	32	2
Will Childers	2	4	5.95	14	8	0	0	0	0	59.0	64	41	39	7	27	42	2
Chase Costello	9	4	3.76	28	0	8	0	0	1	64.2	52	29	27	3	20	53	5
Jeferson Figueroa	2	1	2.80	27	1	12	0	0	1	45.0	31	14	14	5	29	51	3
Brian Fitzpatrick	0	1	4.15	6	4	0	0	0	0	21.2	20	10	10	0	10	18	1
Yorman Galindez	2	0	1.50	4	2	0	0	0	0	18.0	10	3	3	1	7	20	2
Miguel Guerrero	1	2	2.76	18	0	4	0	0	1	29.1	19	9	9	2	11	33	1
Logan Henderson	4	3	2.75	18	18	0	0	0	0	78.2	50	25	24	8	26	106	2
Yujanyer Herrera	5	4	4.08	22	11	5	0	0	1	79.1	70	40	36	3	47	65	9
Edwin Jimenez	2	0	2.00	4	1	0	0	0	0	18.0	13	4	4	0	5	23	0
Quinton Low	1	3	4.68	14	7	0	0	0	0	32.2	20	18	17	3	29	47	5
Aidan Maldonado	1	6	6.18	15	8	1	0	0	0	39.1	52	33	27	1	25	43	4
Nick Merkel	1	0	3.62	15	0	5	0	0	2	27.1	22	12	11	4	6	41	1
Jacob Misiorowski	1	1	3.04	9	9	0	0	0	0	26.2	10	9	9	0	12	46	2
Fernando Olguin	0		22.50	2	0	1	0	0	0	2.0	3	5	5	2	3	1	0
Jeison Pena	5	2	7.96	36	0	15	0	0	1	46.1	43	45	41	4	41	51	10
Nate Peterson	4	1	2.91	12	5	3	0	0	0	43.1	32	16	14	1	18	55	3
Jesus Rivero	2	1	3.00	11	4	5	0	0	4	39.0	23	16	13	1	27	49	7
Yerlin Rodriguez	1	0	4.00	28	0	20	0	0	11	36.0	32	20	16	2	21	40	7
Bayden Root	1	0	0.00	4	0	3	0	0	0	4.0	2	1	0	0	0	4	0
Will Rudy	5	3	3.46	18	18	0	0	0	0	80.2	78	38	31	9	26	69	6
Tanner Shears	1	1	1.35	15	0	9	0	0	3	20.0	12	4	3	1	17	33	2
Shane Smith	4	3	2.59	19	0	15	0	0	4	31.1	23	10	9	3	10	50	6
Alexander Vallecillo	2	4	6.17	17	11	0	0	0	0	54.0	42	38	37	4	32	58	3
Tyler Wehrle	8	7	4.11	28	1	11	0	0	2	81.0	76	45	37	5	31	74	6
Blake Whiting	0	0	0.00	2	0	1	0	0	0	3.0	0	0	0	0	0	5	0
TOTALS	72	55	4.00	127	127	125	0	0	31	1105.2	919	544	492	78	535	1201	100





#### **ARIZONA COMPLEX LEAGUE BREWERS (ROOKIE)**

Arizona Complex League | Central Division | Phoenix, AZ | 2023 Record: 31-25, ACL Champions

American Family Fields of Phoenix (o. 1998) 10,000 capacity

3805 North 53rd Avenue Phoenix, AZ 85031 (623) 245-5555 brewers.com @brewers Manager Rafael Neda Pitching Coach Blake Nation Pitching Coach Jesús Hernández Hitting Coach Luisa Gauci Hitting Coach Evan Berliner Development Coach Ricky Carvajal Athletic Trainer B.J. Downie Strength & Conditioning Tyron Carrasquillo

BATTING	G	PA	AB	R	н	2B	3B	HR	RBI	SB	CS	BB	SO	AVG	OBP	SLG	OPS
Josh Adamczewski	3	8	7	0	0	0	0	0	0	0	0	1	3	.000	.125	.000	.125
Juan Baez	48	205	192	39	71	16	4	4	42	17	2	8	23	.370	.395	.557	.952
Johan Barrios	40	145	123	8	28	3	0	1	12	4	1	20	50	.228	.338	.276	.614
Eric Bitonti	12	48	39	8	7	1	1	2	9	0	0	9	15	.180	.333	.410	.744
Mike Boeve	9	36	30	8	15	3	0	4	12	0	0	4	6	.500	.556	1.000	1.556
Miguel Briceno	30 4	89	83 11	21	26	4	0	0	10	3	2	5	12	.313 .182	.348	.361	.710
Eric Brown Jose Caballero	4	15 37	30	5 5	2 3	0 1	0 0	2 0	2 0	2	0 1	3 7	3 10	.182	.400 .270	.727 .133	1.127 .404
Luis Castillo	6	26	17	6	8	3	Ö	Ő	9	Ó	ó	6	4	.471	.539	.647	1.186
Eduargui Fernandez	4	15	12	1	3	1	Ő	Ő	2	2	Ö	2	3	.250	.333	.333	.667
Sal Frelick	3	12	9	4	3	2	ŏ	ŏ	1	ō	ŏ	3	3 2	.333	.500	.556	1.056
Duncan Garcia	19	74	62	11	15	3	2	1	15	7	2	7	28	.242	.338	.403	.741
Jesus Garcia	14	22	18	4	5	1	ō	Ó	1	Ó	ō	3	8 2	.278	.409	.333	.742
Daniel Guilarte	5	22	20	9	9	0	0	0	2	5	0	1		.450	.500	.450	.950
Jonatan Guzman	24	63	60	12	14	2	0	1	9	3	0	1	12	.233	.254	.317	.571
Tayden Hall	10	36	24	9	8	1	0	0	5	3	0	9	4	.333	.500	.375	.875
Keston Hiura	3	11	10	1	4	1	0	0	2	0	0	1	1	.400	.455	.500	.955
Luis Medina	36	97	94	12	22	5	1	1	17	2	0	1	17	.234	.247	.340	.588
Hendry Mendez	4 19	15 65	15 58	5 14	9 20	3 1	0 2	0	5 8	0 6	1 1	0 6	0 12	.600 .345	.600 .400	.800	1.400 .831
Reidy Mercado Satchell Norman	30	113	91	17	20	6	ő	3	20	8	3	19	26	.308	.400	.431	.831
Dylan O'Bae	30	178	130	44	20 47	4	1	0	15	28	2	40	20	.300	.420	.473	.897
Jason Ollarve	7	1/8	18	3	7	1	Ó	0	10	20	ő	40	3	.302	.368	.400	.813
Edgardo Ordonez	26	99	79	15	20	8	Ő	1	7	2	2	18	31	.253	.384	.392	.776
Beyker Pastran	5	8	7	Ö	2	1	ŏ	ò	1	Ō	ō	1	0	.286	.375	.429	.804
Angel Pereira	36	142	110	17	17	2	4	1	15	7	1	28	65	.155	.331	.273	.604
Alexander Perez	12	30	27	3	6	1	0	1	6	1	1	2	4	.222	.300	.370	.670
Yeison Perez	39	140	124	18	31	5	2	1	19	3	2	12	50	.250	.329	.347	.675
Cooper Pratt	12	54	45	9	16	2	1	0	8	4	0	5	11	.356	.426	.444	.870
Alejandro Rodriguez	9	28	23	2	5	1	0	0	1	0	0	4	4	.217	.357	.261	.618
Ney Serrano	30	72	60	7	10	2	0	0	8	2	0	10	30	.167	.292	.200	.492
Jhonny Severino	12	52	48	12	12	2	1	4	10	5	0	1	10	.250	.289	.583	.872
Felipe Valderrama Josh VanMeter	19 5	36 20	33 17	6 3	10 5	1 0	0 0	0 0	2	2	0 0	2 3	11 3	.303 .294	.361 .400	.333 .294	.694 .694
Reece Walling	35	133	112	16	26	4	2	2	8	3	0	20	47	.294	.400	.294	.703
Brock Wilken	7	28	21	3	7	ñ	1	1	6	1	n	4	6	.333	.464	.571	1.036
TOTALS	56	2193	1859	357	521	91	22	30	292	122	21	266	539	.280	.375	.401	.776
											21						.776
PITCHING	W	LE	ERA	G	GS	GF	CG	SHO	SV	IP	н	R	ER	HR	BB	SO	HBP
PITCHING Jason Alexander	W 0	L E 0 3	ERA 3.86	<b>G</b> 2	<u>GS</u> 2	GF	 CG 0	SHO	<u>SV</u>	1P 4.2	<u>н</u> 6	<u>R</u> 2	<b>ER</b> 2	HR	<b>BB</b> 1	<b>SO</b> 8	HBP 0
<u>PITCHING</u> Jason Alexander Morris Austin	W 0 0	L E 0 3 0 7	ERA 3.86 7.36	G 2 4	<b>GS</b> 2 0	<b>GF</b> 0 0	<b>CG</b> 0 0	<u>SH0</u> 0 0	SV 0 0	1P 4.2 3.2	H 6 2	<b>R</b> 2 3	<b>ER</b> 2 3	HR 0 0	<b>BB</b> 1 4	<b>SO</b> 8 5	HBP 0 0
PITCHING Jason Alexander Morris Austin Miguel Briceno	W 0 0 0	L E 0 3 0 7 1 9	ERA 3.86 7.36 9.00	<b>G</b> 2 4 2	<b>GS</b> 2 0 0	<b>GF</b> 0 0 1	<b>CG</b> 0 0 0	<b>SHO</b> 0 0 0	SV 0 0 0	IP 4.2 3.2 3.0	H 6 2 5	<b>R</b> 2 3 4	ER 2 3 3	HR 0 0 0	BB 1 4 1	<b>SO</b> 8 5 0	HBP 0 0 0
PITCHING Jason Alexander Morris Austin Miguel Briceno Gerson Calzadilla	W 0 0 0 4	L E 0 3 0 7 1 9 0 0	ERA 3.86 7.36 9.00 0.98	<b>G</b> 2 4 2 16	<b>GS</b> 2 0 0 0	<b>GF</b> 0 0 1 10	<b>CG</b> 0 0 0 0	<b>SHO</b> 0 0 0	SV 0 0 0 4	IP 4.2 3.2 3.0 36.2	H 6 2 5 25	<b>R</b> 2 3 4 8	<b>ER</b> 2 3 3 4	HR 0 0 0 1	BB 1 4 1 10	<b>SO</b> 8 5 0 36	HBP 0 0 0 3
PITCHING Jason Alexander Morris Austin Miguel Briceno Gerson Calzadilla Cristofher Carrasco	W 0 0 0 4 2	L E 0 3 0 7 1 9 0 0 2 5	ERA 3.86 7.36 9.00 0.98 5.32	<b>G</b> 2 4 2 16 14	<b>GS</b> 2 0 0 0 1	<b>GF</b> 0 1 10 7	<b>CG</b> 0 0 0 0 0	<b>SHO</b> 0 0 0 0 0	SV 0 0 0 4 1	1P 4.2 3.2 3.0 36.2 23.2	H 6 2 5 25 25 22	<b>R</b> 2 3 4 8 16	ER 2 3 3 4 14	HR 0 0 1 3	BB 1 4 1 10 22	<b>SO</b> 8 5 0 36 25	HBP 0 0 0 3 1
PITCHING Jason Alexander Morris Austin Miguel Briceno Gerson Calzadilla Cristofher Carrasco Jose Chavez	W 0 0 4 2 0	L E 0 3 0 7 1 9 0 0 2 5 1 2	ERA 3.86 7.36 9.00 0.98 5.32 2.08	<b>G</b> 2 4 2 16 14 4	<b>GS</b> 2 0 0 0 1 0	<b>GF</b> 0 1 10 7 3	CG 0 0 0 0 0	<b>SHO</b> 0 0 0 0 0 0	SV 0 0 4 1 2	IP 4.2 3.2 3.0 36.2 23.2 4.1	H 6 2 5 25 22 6	<b>R</b> 2 3 4 8 16 2	ER 2 3 3 4 14 14	HR 0 0 1 3 0	BB 1 4 1 10 22 0	<b>SO</b> 8 5 0 36 25 10	HBP 0 0 3 1 0
PITCHING Jason Alexander Morris Austin Miguel Briceno Gerson Calzadilla Cristofher Carrasco	W 0 0 0 4 2	L E 0 3 0 7 1 9 0 0 2 5 1 2 1 5	ERA 3.86 7.36 9.00 0.98 5.32	<b>G</b> 2 4 2 16 14	<b>GS</b> 2 0 0 0 1	<b>GF</b> 0 1 10 7	<b>CG</b> 0 0 0 0 0	<b>SHO</b> 0 0 0 0 0	SV 0 0 0 4 1	1P 4.2 3.2 3.0 36.2 23.2	H 6 2 5 25 25 22	<b>R</b> 2 3 4 8 16	ER 2 3 3 4 14	HR 0 0 1 3	BB 1 4 1 10 22	<b>SO</b> 8 5 0 36 25	HBP 0 0 0 3 1
PITCHING Jason Alexander Morris Austin Miguel Briceno Gerson Calzadilla Cristofher Carrasco Jose Chavez Daniel Corniel	W 0 0 4 2 0 1	L E 0 3 0 7 1 9 0 0 2 5 1 2 1 5 0 0	ERA 3.86 7.36 9.00 9.98 5.32 2.08 5.70	<b>G</b> 2 4 2 16 14 4 11 1 1 4	<b>GS</b> 2 0 0 1 0 8 0 0	GF 0 1 10 7 3 1 0 2	CG 0 0 0 0 0 0 0	<b>SHO</b> 0 0 0 0 0 0 0	SV 0 0 4 1 2 0	IP 4.2 3.2 3.0 36.2 23.2 4.1 36.1 1.0 2.2	H 6 2 5 25 22 6 35 0 2	<b>R</b> 2 3 4 8 16 2 24 1 6	ER 2 3 4 14 1 23 0 6	HR 0 0 1 3 0 3 0 0	BB 1 4 1 10 22 0 22 2 10	<b>SO</b> 8 5 0 36 25 10 48 3 5	HBP 0 0 3 1 0 3 0 1
PTCHING Jason Alexander Morris Austin Miguel Briceno Gerson Calzadilla Cristofher Carrasco Jose Chavez Daniel Corniel Jake Cousins Samuel Dario Felipe De Los Santos	W 0 0 4 2 0 1 1 1 0 1	L E 0 33 0 77 1 99 0 00 2 55 1 22 1 55 0 00 0 20 1 77	ERA 3.86 7.36 0.00 0.98 5.32 2.08 5.70 0.00 0.25 7.71	<b>G</b> 2 4 2 16 14 4 11 1 4 10	<b>GS</b> 2 0 0 1 0 8 0 0 3	<b>GF</b> 0 1 10 7 3 1 0 2 2	CG 0 0 0 0 0 0 0 0 0 0	<b>SHO</b> 0 0 0 0 0 0 0 0 0 0 0 0 0	SV 0 0 0 4 1 2 0 0 0 0	IP 4.2 3.2 3.0 36.2 23.2 4.1 36.1 1.0 2.2 25.2	H 6 2 5 25 22 6 35 0 2 28	<b>R</b> 2 3 4 8 16 2 24 1 6 31	ER 2 3 4 14 1 23 0 6 22	HR 0 0 1 3 0 3 0 0 3	BB 1 4 1 10 22 0 22 2 10 25	<b>S0</b> 8 5 0 36 25 10 48 3 5 31	HBP 0 0 3 1 0 3 0 1 4
PITCHING Jason Alexander Morris Austin Miguel Briceno Gerson Calzadilla Cristofher Carrasco Jose Chavez Daniel Corniel Jake Cousins Samuel Dario Felipe De Los Santos Brian Fitzpatrick	W 0 0 4 2 0 1 1 1 0 1 1	L E 0 33 0 7 1 9 0 0 2 5 1 2 1 5 0 0 0 2 1 5 0 0 0 2 1 7 1 12	ERA 3.86 7.36 3.00 0.98 5.32 2.08 5.70 0.00 0.25 7.71 2.00	<b>G</b> 2 4 2 16 14 4 11 1 4 10 5	<b>GS</b> 2 0 0 1 0 8 0 0 3 3 3	<b>GF</b> 0 1 10 7 3 1 0 2 2 1	CG 0 0 0 0 0 0 0 0 0 0 0 0 0 0 0	<b>SHO</b> 0 0 0 0 0 0 0 0 0 0 0 0 0 0	SV 0 0 0 4 1 2 0 0 0 0 1 0	IP           4.2           3.2           36.2           23.2           4.1           36.1           1.0           2.2           25.2           9.0	H 6 2 5 25 22 6 35 0 2 28 11	<b>R</b> 2 3 4 8 16 2 24 1 6 31 13	ER 2 3 4 14 1 23 0 6 22 12	HR 0 0 1 3 0 3 0 0 3 2	BB 1 4 10 22 0 22 2 10 25 8	<b>SO</b> 8 5 0 36 25 10 48 3 5 31 15	HBP 0 0 3 1 0 3 0 1 4 1
PTCHING Jason Alexander Morris Austin Miguel Briceno Gerson Calzadilla Cristofher Carrasco Jose Chavez Daniel Corniel Jake Cousins Samuel Dario Felipe De Los Santos Brian Fitzpatrick Yorman Galindez	W 0 0 4 2 0 1 1 0 1 1 1 1	L E 0 3 0 7 1 9 0 0 2 5 1 2 1 5 0 0 2 7 1 5 0 0 2 7 1 12 7 1 12 7 1 12 7 5 5 0 0 5 5 5 5 5 5 5 5 5 5 5 5 5 5 5 5	ERA 3.86 7.36 3.00 0.98 5.32 2.08 5.70 0.00 0.25 7.71 2.00 5.02	<b>G</b> 2 4 2 16 14 4 11 1 4 10 5 10	<b>GS</b> 2 0 0 1 0 8 0 3 3 7	<b>GF</b> 0 1 10 7 3 1 0 2 2 1 0	CG 0 0 0 0 0 0 0 0 0 0 0 0 0 0 0 0 0 0 0	<b>SHO</b> 0 0 0 0 0 0 0 0 0 0 0 0 0 0 0 0 0 0 0	SV 0 0 4 1 2 0 0 0 1 0 0	IP           4.2           3.2           3.0           36.2           23.2           4.1           36.1           1.0           2.2           25.2           9.0           37.2	H 6 2 5 25 22 6 35 0 2 8 11 39	<b>R</b> 2 3 4 8 16 2 24 1 6 31 13 29	ER 2 3 4 14 1 23 0 6 22 12 21	HR 0 0 1 3 0 3 0 0 3 2 0	BB 1 4 1 10 22 0 22 2 10 25 8 25	<b>SO</b> 8 5 0 36 25 10 48 3 5 31 15	HBP 0 0 3 1 0 3 0 1 4 1 4
PITCHING Jason Alexander Morris Austin Miguel Briceno Gerson Catzadila Cristofher Carrasco Jose Chavez Daniel Corniel Jake Cousins Samuel Dario Felipe De Los Santos Brian Fitzpatrick Yorman Galindez Joseph Hernandez	W 0 0 4 2 0 1 1 0 1 1 1 1 1	L E 0 3 0 7 1 9 0 0 2 5 1 2 1 5 0 0 2 1 5 0 0 2 1 12 0 2 1 12 0 2 0 2 1 12 0 2 0 2 1 5 0 2 0 2 0 2 1 5 0 2 0 2 1 5 0 2 0 2 0 2 1 5 0 2 0 2 0 2 1 5 0 2 0 2 1 12 1 12 0 0 0 2 1 12 1 12 0 0 0 2 1 12 1 12 0 0 0 2 1 12 1 12 0 0 0 2 0 2 1 12 0 0 0 2 1 12 0 0 0 2 1 12 0 0 0 2 0 2 1 12 0 0 0 2 1 12 0 0 0 2 0 2 1 12 0 0 0 2 1 12 0 0 0 2 1 12 0 0 0 2 0 0 0 2 1 1 1 2 0 0 0 2 0 0 0 2 0 0 0 2 0 0 0 0	ERA 3.86 7.36 9.00 9.98 5.32 2.08 5.70 0.00 0.25 7.71 2.00 5.02 4.91	<b>G</b> 2 4 2 16 14 4 11 1 4 10 5 10 3	<b>GS</b> 2 0 0 1 0 8 0 3 3 7 1	<b>GF</b> 0 1 10 7 3 1 0 2 2 1 0 0	CG 0 0 0 0 0 0 0 0 0 0 0 0 0 0 0 0 0 0 0	SHO           0	<b>SV</b> 0 0 4 1 2 0 0 0 1 0 0 0	IP           4.2           3.2           3.0           36.2           23.2           4.1           36.1           1.0           2.2           25.2           9.0           37.2           7.1	H 6 2 5 25 22 6 35 0 2 8 11 39 6	<b>R</b> 2 3 4 8 16 2 4 1 6 31 13 29 4	ER 2 3 4 14 1 23 0 6 22 12 21 4	HR 0 0 1 3 0 3 0 0 3 2 0 1	BB 1 4 1 10 22 0 22 2 10 25 8 25 5	<b>S0</b> 8 5 0 36 25 10 48 3 5 31 15 45 7	HBP 0 0 3 1 0 3 0 1 4 1 4 0
PTCHING Jason Alexander Morris Austin Miguel Briceno Gerson Calzadilla Cristofher Carrasco Jose Chavez Daniel Corniel Jake Cousins Samuel Dario Felipe De Los Santos Brian Fitzpatrick Yorman Galindez Joseph Hernandez K.C. Hunt	W 0 0 4 2 0 1 1 1 0 1 1 1 1 0	L E 0 3 0 7 1 9 0 0 2 5 1 2 1 5 0 0 0 2 1 5 0 0 0 2 1 1 2 1 1 2 0 5 0 0 0 0 2 1 2 1 5 0 0 0 0 2 1 2 2 1 5 0 0 0 2 1 5 0 0 0 0 0 0 0 0 0 0 0 0 0 0 0 0 0 0 0	ERA 3.86 7.36 9.00 1.98 5.32 2.08 5.70 0.25 7.71 2.00 5.02 4.91 4.15	<b>G</b> 2 4 2 16 14 4 11 1 4 10 5 10 3 4	<b>GS</b> 2 0 0 1 0 8 0 3 3 7 1 0	<b>GF</b> 0 1 10 7 3 1 0 2 2 1 0 0 0	CG 0 0 0 0 0 0 0 0 0 0 0 0 0 0 0 0 0 0 0	SHO           0	<b>SV</b> 0 0 4 1 2 0 0 0 1 0 0 0 0 0	IP           4.2           3.2           3.0           36.2           23.2           4.1           36.1           1.0           2.2           9.0           37.2           7.1           4.1	H 6 2 5 25 22 6 35 22 6 35 0 2 28 11 39 6 4	<b>R</b> 2 3 4 8 16 2 24 1 6 31 13 29 4 2	ER 2 3 4 14 1 23 0 6 22 12 21 4 2	HR 0 0 1 3 0 3 0 0 3 2 0 1 0	BB 1 4 1 10 22 2 10 25 8 25 5 2	<b>S0</b> 8 5 0 36 25 10 48 3 5 31 15 45 7 5	HBP 0 0 3 1 0 3 0 1 4 1 4 0 0
PITCHING Jason Alexander Morris Austin Miguel Briceno Gerson Catzadila Cristofher Carrasco Jose Chavez Daniel Corniel Jake Cousins Samuel Dario Felipe De Los Santos Brian Fitzpatrick Yorman Galindez Joseph Hernandez K.C. Hunt Isaiah Jackson	W 0 0 4 2 0 1 1 1 1 1 1 1 0 0 0	L E 0 3 0 7 1 9 0 0 2 5 1 2 5 0 0 0 2 1 5 0 0 0 2 1 1 2 1 1 2 0 5 0 0 0 0 2 1 2 5 0 0 0 0 0 0 2 1 5 5 0 0 0 0 0 0 2 1 5 5 0 0 0 0 0 0 0 0 0 0 0 0 0 0 0 0 0 0	ERA 3.86 7.36 3.00 0.98 5.32 2.08 5.70 0.00 0.25 7.71 2.00 5.02 4.91 4.91 4.15 5.75	<b>G</b> 2 4 2 16 14 4 11 1 4 10 5 10 3 4 2	<b>GS</b> 2 0 0 1 0 8 0 0 3 3 7 1 0 0	GF 0 1 10 7 3 1 0 2 2 1 0 0 0 0	CG 0 0 0 0 0 0 0 0 0 0 0 0 0 0 0 0 0 0 0	<b>SHO</b> 0 0 0 0 0 0 0 0 0 0 0 0 0 0 0 0 0 0 0	<b>SV</b> 0 0 4 1 2 0 0 0 0 1 0 0 0 0 0 0 0	IP           4.2           3.2           3.0           36.2           23.2           4.1           36.1           1.0           2.2           9.0           37.2           7.1           4.1	H 6 2 5 25 22 6 35 0 2 8 11 39 6 4 2	<b>R</b> 2 3 4 8 16 2 24 1 6 31 13 29 4 2 1	ER 2 3 4 14 1 23 0 6 22 12 21 4 2 1	HR 0 0 1 3 0 3 0 0 3 2 0 1 0 0	BB 1 4 1 10 22 0 22 2 10 25 8 25 5 2 3	<b>S0</b> 8 5 0 36 25 10 48 3 5 31 15 45 7 5 2	HBP 0 0 3 1 0 3 0 1 4 1 4 0 0 0
PITCHING Jason Alexander Morris Austin Miguel Briceno Gerson Calzadilla Cristofher Carrasco Jose Chavez Daniel Corniel Jake Cousins Samuel Dario Felipe De Los Santos Brian Fitzapatrick Yorman Galindez Joseph Hernandez K.C. Hunt Isaiah Jackson Tate Kuehner	W 0 0 4 2 0 1 1 1 0 1 1 1 0 0 0 0 0	L E 0 3 0 7 1 99 0 2 5 1 2 2 5 1 2 2 5 1 2 2 5 1 5 0 0 2 7 1 1 2 5 2 1 5 0 0 2 7 1 5 0 0 2 7 1 5 0 0 2 7 1 99 0 2 5 1 5 0 0 2 7 1 99 0 2 5 1 99 0 0 2 5 1 99 0 0 2 5 1 1 99 0 0 2 5 1 1 99 0 0 2 5 1 1 99 0 0 0 2 5 1 1 99 0 0 0 2 5 1 1 5 0 0 0 2 7 1 0 90 0 0 0 2 5 1 1 5 0 0 0 0 0 0 0 0 0 0 0 0 0 0 0 0 0 0 0	ERA 3.86 7.36 3.00 1.98 5.32 2.08 5.70 0.00 0.25 7.71 2.00 0.25 7.71 2.00 5.02 4.91 4.15 5.75 0.00	<b>G</b> 2 4 2 16 14 4 11 1 4 10 5 10 3 4 2 2	<b>GS</b> 2 0 0 1 0 8 0 3 3 7 1 0	<b>GF</b> 0 1 10 7 3 1 0 2 2 1 0 0 0 0 0 0	CG 0 0 0 0 0 0 0 0 0 0 0 0 0 0 0 0 0 0 0	<b>SHO</b> 0 0 0 0 0 0 0 0 0 0 0 0 0 0 0 0 0 0 0	SV 0 0 4 1 2 0 0 0 0 1 0 0 0 0 0 0 0 0 0 0 0	IP           4.2           3.2           36.2           23.2           4.1           36.1           1.0           2.2           25.2           9.0           37.2           7.1           4.1           3.0	H 6 2 5 25 22 6 35 0 2 8 11 39 6 4 2 2	<b>R</b> 2 3 4 8 16 2 24 1 6 31 13 29 4 2 1 0	ER 2 3 4 14 1 23 0 6 22 12 12 21 4 2 1 0	HR 0 0 1 3 0 3 0 0 3 2 0 0 3 2 0 1 0 0 0 0 0 0 0 0 0 0 0 0 0 0 0 0 0	BB 1 4 1 10 22 2 10 25 8 25 5 2 3 1	<b>SO</b> 8 5 0 366 255 10 48 3 5 311 15 45 7 5 2 2	HBP 0 0 3 1 0 3 0 1 4 1 4 0 0 0 0
PTCHING Jason Alexander Morris Austin Miguel Briceno Gerson Calzadilla Cristofher Carrasco Jose Chavez Daniel Corniel Jake Cousins Samuel Dario Felipe De Los Santos Brian Fitzpatrick Yorman Galindez Joseph Hernandez K.C. Hunt Isaiah Jackson Tate Kuehner Eric Lauer	W 0 0 4 2 0 1 1 1 0 1 1 1 0 0 0 0 0	L E 0 3 0 7 1 9 0 2 1 2 1 2 1 2 1 2 1 2 1 2 1 2 1 2 0 2 1 2 1 2 0 4 0 4 0 4 0 6 0 0 0 0 0 0 0 0 0 0 0 1 2 1 2 1 2 1 2 1 2 1 2 1 2 1 2 1 2 1 2	ERA 3.86 7.36 3.00 0.98 5.32 2.08 5.70 0.00 0.25 7.71 2.00 5.02 4.91 4.91 4.15 5.75	<b>G</b> 2 4 2 16 14 4 11 1 4 10 5 10 3 4 2 2 1	<b>GS</b> 2 0 0 1 0 8 0 3 3 7 1 0 0 1 1	GF 0 1 10 7 3 1 0 2 2 1 0 0 0 0	CG 0 0 0 0 0 0 0 0 0 0 0 0 0 0 0 0 0 0 0	<b>SHO</b> 0 0 0 0 0 0 0 0 0 0 0 0 0 0 0 0 0 0 0	<b>SV</b> 0 0 4 1 2 0 0 0 0 1 0 0 0 0 0 0 0	IP           4.2           3.0           36.2           23.2           4.1           36.1           1.0           2.2           25.2           9.0           37.2           7.1           4.1           3.0           37.2           7.1           4.1           3.0           3.0           1.0	H 6 2 5 25 22 6 35 0 2 28 11 39 6 4 2 2 0	<b>R</b> 2 3 4 8 16 2 4 1 6 31 13 29 4 2 1 0 0	ER 2 3 4 14 1 23 0 6 22 12 21 4 21 4 2 1 0 0	HR 0 0 1 3 0 3 0 3 0 0 3 2 0 1 0 0 0 0 0 0 0 0 0 0 0	BB 1 4 1 10 22 0 22 10 25 8 25 5 2 3 1 1	<b>SO</b> 8 5 0 36 25 10 48 3 5 31 15 45 7 5 2 2 2 2	HBP 0 0 3 1 0 3 0 1 4 1 4 0 0 0 0 0 0 0
PITCHING Jason Alexander Morris Austin Miguel Briceno Gerson Calzadilla Cristofher Carrasco Jose Chavez Daniel Corniel Jake Cousins Samuel Dario Felipe De Los Santos Brian Fitzapatrick Yorman Galindez Joseph Hernandez K.C. Hunt Isaiah Jackson Tate Kuehner	W 0 0 4 2 0 1 1 1 0 1 1 1 0 0 0 0 0	L E 0 3 0 7 1 9 0 2 1 2 1 2 1 2 1 2 1 2 1 2 1 2 1 2 0 2 1 2 1 2 0 4 0 4 0 4 0 6 0 0 0 0 0 0 0 0 0 0 0 1 2 1 2 1 2 1 2 1 2 1 2 1 2 1 2 1 2 1 2	ERA 3.86 7.36 0.00 0.98 5.32 2.08 5.70 0.25 7.71 2.00 5.02 4.91 4.15 5.75 0.00 0.00 0.00	<b>G</b> 2 4 2 16 14 4 11 1 4 10 5 10 3 4 2 2	<b>GS</b> 2 0 0 1 0 8 0 0 3 3 7 1 0 0 1	GF 0 1 10 7 3 1 0 2 2 1 0 0 0 0 0 0 0 0 0		SH0 0 0 0 0 0 0 0 0 0 0 0 0 0 0 0 0 0 0	SV 0 0 4 1 2 0 0 0 0 1 0 0 0 0 0 0 0 0 0 0 0 0	IP           4.2           3.2           3.6           23.2           4.1           36.1           1.0           2.2           25.2           9.0           37.2           7.1           4.1           3.0	H 6 2 5 25 22 6 35 0 2 8 11 39 6 4 2 2	<b>R</b> 2 3 4 8 16 2 24 1 6 31 13 29 4 2 1 0	ER 2 3 4 14 1 23 0 6 22 12 12 21 4 2 1 0	HR 0 0 1 3 0 3 0 0 3 2 0 0 3 2 0 1 0 0 0 0 0 0 0 0 0 0 0 0 0 0 0 0 0	BB 1 4 1 10 22 2 10 25 8 25 5 2 3 1	<b>SO</b> 8 5 0 366 255 10 48 3 5 311 15 45 7 5 2 2	HBP 0 0 3 1 0 3 0 1 4 1 4 0 0 0 0
PITCHING Jason Alexander Morris Austin Miguel Briceno Gerson Calzadilla Cristofher Carrasco Jose Chavez Daniel Corniel Jake Cousins Samuel Dario Felipe De Los Santos Brian Fitzpatrick Yorman Galindez Joseph Hernandez K.C. Hunt Isaiah Jackson Tate Kuehner Eric Lauer Osbriel Mogollon	W 0 0 4 2 0 1 1 0 1 1 1 0 0 0 2 0 2 0 2	L E 0 3 0 7 1 9 0 2 2 2 1 2 2 1 2 2 1 2 2 1 2 2 0 0 2 1 2 2 0 2 2 1 2 2 1 2 2 0 2 2 1 2 2 2 2	ERA 3.86 7.36 3.00 0.98 5.32 2.08 5.70 0.25 7.71 2.00 5.02 4.91 4.15 5.75 0.00 0.00 3.72	<b>G</b> 2 4 2 16 14 4 11 1 4 10 5 10 3 4 2 2 1 11	<b>GS</b> 2 0 0 1 0 8 0 3 3 7 1 0 0 1 1 5	GF 0 1 10 7 3 1 0 2 2 1 0 0 0 0 0 0 0 1		SHO         O           0         0         0           0         0         0           0         0         0           0         0         0           0         0         0           0         0         0           0         0         0           0         0         0           0         0         0           0         0         0           0         0         0           0         0         0	SV 0 0 4 1 2 0 0 0 0 0 0 0 0 0 0 0 0 0 0 0 0 0 0	IP           4.2           3.0           36.2           23.2           4.1           36.1           20.2           4.1           36.2           25.2           9.0           37.2           7.1           4.1           1.0           3.0           37.2           7.1           4.1           1.0           38.2	H 6 2 5 25 22 6 35 0 2 8 11 39 6 4 2 2 0 35	<b>R</b> 2 3 4 8 16 2 24 1 6 31 13 29 4 2 1 0 0 20	ER 2 3 4 14 1 23 0 6 22 12 21 4 2 1 21 4 2 1 0 0 16	HR 0 0 1 3 0 3 0 0 3 2 0 0 1 0 0 0 1 1 2	BB 1 4 1 10 22 0 22 2 10 25 8 25 5 2 3 1 1 24	<b>SO</b> 8 5 0 36 25 10 48 3 5 31 5 2 2 2 2 43	HBP 0 0 3 1 0 3 0 1 4 1 4 0 0 0 0 0 0 0 0
PTCHING Jason Alexander Morris Austin Miguel Briceno Gerson Calzadilla Cristofher Carrasco Jose Chavez Daniel Corniel Jake Cousins Samuel Dario Felipe De Los Santos Brian Fitzpatrick Yorman Galindez Joseph Hernandez K.C. Hunt Isaiah Jackson Tate Kuehner Eric Lauer Osbriel Mogollon Ryne Moore	W 0 0 4 2 0 1 1 1 0 1 1 1 0 0 0 2 0 2 0 2 0	L E 0 37 1 99 0 25 1 55 0 27 1 55 0 27 1 55 0 0 27 1 55 0 0 0 0 0 0 0 0 0 0 0 0 0 0 0 0 1 1 2 0 0 0 0 1 1 1 2 0 0 0 0 1 1 1 2 0 0 0 0 1 1 1 2 0 0 0 0 0 0 0 0 1 1 1 2 0 0 0 0 0 0 0 0 0 0 0 0 0 0 0 0 1 1 1 2 0 0 0 0 0 0 0 0 0 0 0 0 1 1 1 2 0 0 0 0 0 0 0 0	ERA 3.86 7.36 3.00 0.98 5.32 2.08 5.70 0.00 0.25 7.71 2.00 5.02 4.91 4.15 5.75 1.00 0.00 3.72 4.50	<b>6</b> 2 4 2 16 14 4 11 4 10 5 10 3 4 2 2 1 11 9 13 13	<b>GS</b> 2 0 0 1 0 8 0 0 3 3 7 1 0 0 1 1 5 6 0 1	GF 0 1 10 7 3 1 0 2 2 1 0 0 0 0 0 0 0 0 1 0 3 5		SHO         O           0         0         0           0         0         0           0         0         0           0         0         0           0         0         0           0         0         0           0         0         0           0         0         0           0         0         0           0         0         0           0         0         0           0         0         0	SV 0 0 4 1 2 0 0 0 0 0 0 0 0 0 0 0 0 0 0 0 0 0 0	IP           4.2           3.2           3.0           36.2           23.2           4.1           36.1           1.0           2.2           9.0           37.2           7.1           4.1           1.0           38.2           18.0           22.2           11.2	H 6 2 5 25 22 6 3 0 2 28 1 39 6 4 2 2 0 35 9 3 13	<b>R</b> 2 3 4 8 16 2 4 1 6 31 3 29 4 2 1 0 20 14 29 24	ER 2 3 4 14 14 1 23 0 6 22 12 12 21 4 2 1 0 0 16 9	HR 0 0 1 3 0 3 0 0 3 2 0 0 1 0 0 0 1 1 2 2	BB 1 4 1 10 22 2 10 25 2 3 1 24 6 36 14	<b>SO</b> 8 5 0 36 25 10 48 3 5 31 15 45 7 5 2 2 2 43 6	HBP 0 0 3 1 0 3 0 1 4 1 4 0 0 0 0 0 0 0 0 0 0 0 0 0 0 0
PITCHING Jason Alexander Morris Austin Miguel Briceno Gerson Galzadilla Cristofher Carrasco Jose Chavez Daniel Corniel Jake Gousins Samuel Dario Felipe De Los Santos Brian Fitzpatrick Yorman Galindez Joseph Hernandez K.C. Hunt Isaiah Jackson Tate Kuehner Eric Lauer Osbriel Mogollon Ryne Moore Henrison Mota Anfernny Reyes	W 0 0 4 2 0 1 1 1 0 1 1 1 0 0 0 2 0 2 0 2 0 3	L EG 0 1 0 2 2 2 2 2 2 2 2 2 2 2 2 2 2 2 2 2	ERA 3.86 7.36 9.00 1.98 5.32 2.08 5.70 1.00 0.25 7.71 2.00 5.02 4.91 4.15 5.75 1.00 3.72 4.91 4.15 5.75 1.00 3.72 4.91 4.15 5.75 1.00 3.72 4.91 4.15 5.75 1.00 3.72 4.91 4.15 5.75 1.00 3.72 4.91 4.15 5.75 1.00 3.72 4.91 4.15 5.75 1.00 3.72 4.91 4.15 5.75 1.00 3.72 4.91 4.15 5.75 1.00 3.72 4.91 4.15 5.75 1.00 3.72 4.91 4.15 5.75 1.00 3.89 1.85 1.85 1.85 1.85 1.85 1.00 1.95 1.00 1	<b>G</b> 2 4 2 16 14 4 11 1 4 10 5 10 3 4 2 2 1 11 9 13 13 15	<b>GS</b> 2 0 0 1 0 8 0 3 3 7 1 0 0 1 1 5 6 0 1 0	GF 0 1 10 7 3 1 0 2 2 1 0 0 0 0 0 0 1 0 3 5 7	CG 0 0 0 0 0 0 0 0 0 0 0 0 0 0 0 0 0 0 0	SHO         O           0         0         0           0         0         0           0         0         0           0         0         0           0         0         0           0         0         0           0         0         0           0         0         0           0         0         0           0         0         0           0         0         0           0         0         0           0         0         0	<b>SV</b> 0 0 4 1 2 0 0 0 0 1 0 0 0 0 0 0 0 0 0 0 0 0 0	IP           4.2           3.2           3.0           36.2           23.2           4.1           36.1           1.0           2.2           2.9.0           37.2           7.1           4.1           3.0           3.2           9.0           37.2           7.1           4.1           3.0           1.0           3.8.2           18.0           22.2           29.2	H 6 2 5 25 22 6 35 0 2 28 11 39 6 4 2 2 0 35 29 23 13 23	<b>R</b> 2 3 4 8 16 2 24 1 6 31 13 29 4 2 1 0 0 20 14 29 24 20	ER 2 3 4 14 23 0 6 22 12 21 4 2 1 0 0 16 9 28 18 16	HR 0 0 1 3 0 3 0 0 3 2 0 1 0 0 0 1 1 2 2 3	<b>BB</b> 1 4 1 10 22 2 10 25 8 25 5 2 3 1 1 24 6 66 14 15	<b>SO</b> 8 5 0 36 5 10 48 3 5 31 15 45 7 5 2 2 2 43 6 35 6 41	HBP 0 0 3 1 0 3 0 1 4 1 4 0 0 0 0 0 0 0 0 0 0 0 0 0 0 0
PTCHING Jason Alexander Morris Austin Miguel Briceno Gerson Calzadilla Cristofher Carrasco Jose Chavez Daniel Corniel Jake Cousins Samuel Dario Felipe De Los Santos Brian Fitzpatrick Yorman Galindez Joseph Hernandez K.C. Hunt Isaiah Jackson Tate Kuehner Eric Lauer Osbriel Mogollon Ryme Moore Henrison Mota Anthony Perez Anfernny Reyes Jesus Rivero	W 0 0 4 2 0 1 1 1 1 1 0 0 0 2 0 2 0 2 0 2 0 2 0	L E 0 7799 1 0 2 5 2 2 1 1 0 0 2 1 1 1 5 0 0 0 0 0 0 0 0 0 0 0 0 0 0 0 0 0	ERA 3.86 7.36 9.00 1.98 5.32 2.08 5.70 0.025 7.71 2.00 5.75 1.00 1.00 3.75 1.00 1.00 3.75 1.00 1.93 3.85 3.18	<b>c</b> 2 4 2 16 14 4 11 1 4 10 3 4 2 2 1 11 9 13 13 15 3	<b>GS</b> 2 0 0 0 1 0 8 0 0 3 3 7 1 0 0 1 1 5 6 0 1 0 1 0	<b>GF</b> 0 1 10 7 3 1 0 2 2 1 0 0 0 0 0 0 0 0 0 0 0 0 0 0 0	CG 0 0 0 0 0 0 0 0 0 0 0 0 0 0 0 0 0 0 0	SHO         O           0         0         0           0         0         0           0         0         0           0         0         0           0         0         0           0         0         0           0         0         0           0         0         0           0         0         0           0         0         0           0         0         0           0         0         0	SV 0 0 4 1 2 0 0 0 0 0 0 0 0 0 0 0 0 0 0 0 0 0 0	IP           4.2           3.2           3.0           36.2           23.2           4.1           36.1           1.0           25.2           9.0           37.2           7.1           4.1           3.0           3.2           9.0           37.2           7.1           4.1           3.0           1.0           3.0           1.0           3.0           2.2           1.1           3.0           1.0           3.8.0           22.2           11.2           1.2           1.2           1.2           1.2           1.2           1.1	H 6 2 5 25 25 22 6 35 0 2 28 11 39 6 4 2 2 0 5 29 23 13 23 10	<b>R</b> 2 3 4 8 16 2 24 1 6 31 13 29 4 2 1 0 0 20 14 29 24 20 5	ER 2 3 4 4 1 2 3 4 4 1 2 2 3 4 4 1 2 3 4 4 1 2 3 4 4 1 2 3 4 4 1 2 3 4 4 1 2 3 4 4 1 2 3 0 6 6 2 2 1 2 1 2 3 4 4 1 1 2 3 0 6 6 2 2 1 2 1 2 1 2 3 1 2 3 4 4 1 1 2 3 0 6 6 2 2 1 1 1 1 1 1 1 1 1 1 1 1 1	HR 0 0 1 3 0 3 0 0 3 2 0 1 0 0 0 1 2 2 0 1 1 2 2 3 1	BB           1           4           1           022           20           22           105           25           5           23           1           24           6           36           145           1	<b>SO</b> 8 5 0 36 25 0 36 25 10 48 3 5 5 11 45 7 5 2 2 43 6 35 16 41 19	HBP 0 3 1 0 3 0 1 4 1 4 0 0 0 0 0 0 0 0 0 0 0 0 0 0 0
PITCHING Jason Alexander Morris Austin Miguel Briceno Gerson Galzadilla Cristofher Carrasco Jose Chavez Daniel Corniel Jake Gousins Samuel Dario Felipe De Los Santos Brian Fitzpatrick Yorman Galindez Joseph Hernandez K.C. Hunt Isaiah Jackson Tate Kuehner Eric Lauer Osbriel Mogollon Ryne Moore Henrison Mota Antfernny Reyes Jesus Rivero Edrian Robinson	W 0 0 0 4 2 0 1 1 0 1 1 1 0 0 0 2 0 2 0 2 0 2 0 3 2 0	L E 0 37 1 0 99 2 1 22 1 1 5 0 0 2 1 1 5 0 0 2 1 1 5 0 0 2 1 1 5 0 0 0 0 0 0 0 0 0 0 0 0 0 0 0 1 1 1 1 5 0 0 0 2 1 1 5 5 0 0 0 1 7 1 0 0 5 2 1 1 1 0 5 0 0 0 1 1 1 1 1 1 1 1 1 1 1 1 1 1 1 1 1	ERA 8.86 7.36 9.00 9.98 2.08 5.70 0.00 0.025 7.71 2.00 0.025 7.71 4.15 5.75 1.00 0.00 1.12 1.12 1.94 1.12 1.94 1.12 1.94 1.12 1.94 1.12 1.94 1.12 1.94 1.12 1.94 1.12 1.94 1.12	<b>G</b> 2 4 2 16 14 4 11 1 4 10 5 10 3 4 2 2 1 11 9 13 13 15 3 17	65 2 0 0 0 1 0 8 0 0 3 3 7 1 0 0 1 1 5 6 0 1 0 1 2	<b>GF</b> 0 1 10 7 3 1 0 2 2 1 0 0 0 0 0 0 0 0 0 0 0 0 5 7 0 5 5	CG 0 0 0 0 0 0 0 0 0 0 0 0 0 0 0 0 0 0 0	<b>SHO</b> 0 0 0 0 0 0 0 0 0 0 0 0 0 0 0 0 0 0 0	SV 0 0 4 1 2 0 0 0 0 0 0 0 0 0 0 0 0 0 0 0 0 0 0	IP           4.2           3.0           36.2           23.2           4.1           36.1           1.0           2.2           9.0           37.2           7.1           4.1           3.0           37.2           7.1           1.0           3.0           38.2           18.0           28.2           11.2           29.2           11.1           7.0	H 6 2 5 5 25 22 6 35 0 2 8 5 0 2 8 11 39 6 4 2 2 0 35 29 23 13 23 10 15	<b>R</b> 2 3 4 8 16 2 24 1 6 31 13 29 4 2 1 0 0 20 4 2 20 14 20 5 15	<b>ER</b> 2 3 3 4 4 14 1 23 0 6 22 21 21 4 2 1 0 6 9 28 18 16 4 15	HR 0 0 1 3 0 3 0 0 3 2 0 0 0 1 1 2 2 3 1 1	BB           1         4           1         10           22         2           21         22           22         2           10         22           2         10           25         8           25         2           3         1           24         6           36         14           15         1           23         3	<b>SO</b> 8 5 0 36 5 0 36 25 10 48 3 5 31 15 5 7 5 2 2 43 6 35 16 41 9 18	HBP 0 0 3 1 0 3 0 1 4 1 4 0 0 0 0 0 0 0 0 0 0 0 0 0 0 0
PTCHING Jason Alexander Morris Austin Miguel Briceno Gerson Calzadila Cristofher Carrasco Jose Chavez Daniel Corniel Jake Cousins Samuel Dario Felipe De Los Santos Brian Fitzpatrick Yorman Galindez Joseph Hernandez K.C. Hunt Isaiah Jackson Tate Kuehner Eric Lauer Osbriel Mogollon Ryne Moore Henrison Mota Anthony Perez Anfernny Reyes Jesus Rivero Edrian Robinson Brailin Rodriguez	W 0 0 0 0 4 2 0 1 1 0 0 1 1 1 0 0 0 2 0 2 0 2 0 2 0	L E 0 779021122002000032123002	ERA 8.86 8.86 1.00 1.98 1.32 2.08 1.32 2.08 1.32 2.00 0.25 7.71 1.00 0.25 7.71 1.00 1.02 1.00 1.02 1.375 1.00 1.00 1.02 1.375 1.00 1.00 1.02 1.375 1.00 1.00 1.02 1.12 1.02 1.12 1.38 1.36	<b>c</b> 2 4 2 4 2 16 14 4 11 1 4 10 5 10 3 4 2 2 1 11 9 13 15 3 17 11	65 2 0 0 1 0 8 0 0 3 3 7 1 0 0 1 1 5 6 0 1 0 1 2 3 3 7 7 1 0 0 1 2 3 3 7 7 1 0 0 1 1 5 6 0 0 0 0 0 1 0 0 0 0 0 0 0 0 0 0 0 0 0	<b>GF</b> 0 1 10 7 3 1 0 2 2 1 0 0 0 0 0 0 0 0 0 0 0 0 5 5 7 0 5 3	CG 0 0 0 0 0 0 0 0 0 0 0 0 0 0 0 0 0 0 0	SHO         O           0         0         0           0         0         0         0           0         0         0         0         0           0         0         0         0         0         0           0	<b>SV</b> 0 0 4 1 2 0 0 0 0 0 0 0 0 0 0 0 0 0 0 0 0 0 0	IP           4.2           3.0           36.2           23.2           4.1           36.1           1.0           2.2           9.0           37.2           7.1           4.1           1.0           3.0           37.2           7.1           4.1           1.0           3.0           3.0           3.0           3.0           3.0           3.0           2.2           7.1           4.1           3.0           3.0           3.0           3.0           3.0           3.0           3.0           3.0           3.0           3.0           3.0           2.2           11.1           2.2           11.1           2.2           11.1           2.2           11.1           2.2           2.2           1.1           2.2 </td <td>H 6 2 5 5 25 22 6 35 0 2 28 11 39 6 4 2 2 0 35 29 3 13 23 10 5 42</td> <td><b>R</b> 2 3 4 8 16 2 24 1 6 31 3 29 4 2 1 0 0 20 14 29 24 20 5 15 33</td> <td><b>ER</b> 2 3 3 4 4 1 1 2 3 3 4 1 4 1 2 3 6 6 22 2 2 1 2 1 0 0 16 9 28 18 16 4 15 26</td> <td>HR 0 0 1 3 0 3 0 0 3 2 0 1 0 0 0 1 2 2 3 1 1 2 2 3 1 1 4</td> <td>BB           1           4           10           22           0           22           10           25           5           3           1           24           6           364           15           1           23           17</td> <td><b>S0</b> 8 5 0 36 25 10 48 3 5 31 5 5 31 5 2 2 2 43 6 35 6 35 16 41 19 8 34</td> <td>HBP 0 0 3 1 0 3 0 1 4 1 4 0 0 0 0 0 0 2 6 6 5 1 2 4</td>	H 6 2 5 5 25 22 6 35 0 2 28 11 39 6 4 2 2 0 35 29 3 13 23 10 5 42	<b>R</b> 2 3 4 8 16 2 24 1 6 31 3 29 4 2 1 0 0 20 14 29 24 20 5 15 33	<b>ER</b> 2 3 3 4 4 1 1 2 3 3 4 1 4 1 2 3 6 6 22 2 2 1 2 1 0 0 16 9 28 18 16 4 15 26	HR 0 0 1 3 0 3 0 0 3 2 0 1 0 0 0 1 2 2 3 1 1 2 2 3 1 1 4	BB           1           4           10           22           0           22           10           25           5           3           1           24           6           364           15           1           23           17	<b>S0</b> 8 5 0 36 25 10 48 3 5 31 5 5 31 5 2 2 2 43 6 35 6 35 16 41 19 8 34	HBP 0 0 3 1 0 3 0 1 4 1 4 0 0 0 0 0 0 2 6 6 5 1 2 4
PITCHING Jason Alexander Morris Austin Miguel Briceno Gerson Calzadilla Cristofher Carrasco Dristofher Carrasco Jose Chavez Daniel Corniel Jake Cousins Samuel Dario Felipe De Los Santos Brian Fitzpatrick Yorman Galindez Joseph Hernandez K.C. Hunt Isaiah Jackson Tate Kuehner Eric Lauer Osbriel Mogollon Ryne Moor's Henrison Mota Anfernny Reyes Jesus Rivero Edrian Robinson Brailin Rodriguez	W 0 0 0 0 4 2 0 1 1 0 1 1 1 0 0 0 2 0 2 0 2 0 2 0 3 4	L E 0 37990212525000277 1 0 0 2 1 2 5 0 0 0 2 7 1 1 0 0 0 0 0 0 3 2 1 1 3 4 3 0 0 2 2 1 2 3 0 0 2 2 2 1 2 3 0 0 2 2 2 1 2 3 0 0 2 2 2 2 1 2 3 0 0 2 2 2 2 2 2 2 2 2 2 2 2 2 2 2 2	ERA 8.86 7.36 1.00 1.02 1.08 1.02 1	<b>6</b> 2 4 2 16 14 4 11 1 4 10 5 10 3 4 2 2 1 11 9 13 13 15 3 17 11 10	65 2 0 0 1 0 8 0 0 3 3 7 1 0 0 1 1 5 6 0 1 2 3 5	<b>GF</b> 0 1 10 7 3 1 0 2 2 1 0 0 0 0 0 0 0 0 0 0 0 0 0 0 0	CG 0 0 0 0 0 0 0 0 0 0 0 0 0 0 0 0 0 0 0	SHO           0	SV 0 0 4 1 2 0 0 0 0 0 0 0 0 0 0 0 0 0 0 0 0 0 0	IP           4.2           3.0           36.2           23.2           4.1           36.1           1.0           22.2           9.0           37.2           7.1           1.1           3.0           3.2           3.2           3.2           3.2           3.2           3.1           1.0           2.2           2.9.0           37.2           7.1           1.1           3.0           3.0           3.2           3.3           3.4 <td>H 6 2 5 5 2 5 2 2 6 3 5 0 2 2 8 11 3 9 6 4 2 2 0 5 2 9 2 3 13 3 10 15 2 2 15 2 2 10 10 10 10 10 10 10 10 10 10 10 10 10</td> <td><b>R</b> 2 3 4 8 16 2 24 6 31 13 29 4 2 24 0 0 20 14 29 24 20 5 5 15 33 21</td> <td>ER 2 3 3 4 14 1 23 6 22 12 14 2 1 0 0 16 9 28 18 16 4 15 20 0 16 22 22 21 4 2 1 2 1 2 1 2 2 2 3 4 14 1 2 2 2 2 2 2 2 2 2 2 2 2 2</td> <td>HR 0 0 0 1 3 0 0 3 0 0 3 2 0 1 0 0 0 1 1 2 2 3 1 1 4 8</td> <td>BB           1           4           1           022           10           22           10           25           8           25           3           1           24           10           25           3           1           24           10</td> <td><b>S0</b> 8 5 0 36 25 10 48 3 5 31 5 22 2 43 6 35 16 41 19 18 43 34</td> <td>HBP 0 0 3 1 0 3 0 1 4 1 4 0 0 0 0 0 0 2 6 6 5 1 2 4 1</td>	H 6 2 5 5 2 5 2 2 6 3 5 0 2 2 8 11 3 9 6 4 2 2 0 5 2 9 2 3 13 3 10 15 2 2 15 2 2 10 10 10 10 10 10 10 10 10 10 10 10 10	<b>R</b> 2 3 4 8 16 2 24 6 31 13 29 4 2 24 0 0 20 14 29 24 20 5 5 15 33 21	ER 2 3 3 4 14 1 23 6 22 12 14 2 1 0 0 16 9 28 18 16 4 15 20 0 16 22 22 21 4 2 1 2 1 2 1 2 2 2 3 4 14 1 2 2 2 2 2 2 2 2 2 2 2 2 2	HR 0 0 0 1 3 0 0 3 0 0 3 2 0 1 0 0 0 1 1 2 2 3 1 1 4 8	BB           1           4           1           022           10           22           10           25           8           25           3           1           24           10           25           3           1           24           10	<b>S0</b> 8 5 0 36 25 10 48 3 5 31 5 22 2 43 6 35 16 41 19 18 43 34	HBP 0 0 3 1 0 3 0 1 4 1 4 0 0 0 0 0 0 2 6 6 5 1 2 4 1
PTCHING Jason Alexander Morris Austin Miguel Briceno Gerson Calzadilla Cristofher Carrasco Jose Chavez Daniel Corniel Jake Cousins Samuel Dario Felipe De Los Santos Brian Fitzapatrick Yorman Galindez Joseph Hernandez K.C. Hunt Isaiah Jackson Tate Kuehner Eric Lauer Osbriel Mogollon Ryne Moore Henrison Mota Anfernny Reyes Jesus Rivero Edrian Robinson Brailin Rodriguez Manuel Rodriguez	W 0 0 0 4 2 0 1 1 0 1 1 1 0 0 0 2 0 2 0 3 2 0 3 4 0	L E 0 0 7 7 9 1 0 9 2 5 2 5 2 5 2 5 2 5 2 5 2 5 2 5 2 5 2 5	ERA 8.86 7.36 1.00 1.98 1.32 2.08 1.32 2.08 1.00 0.25 1.00 0.25 1.00 0.25 1.000 1.00	<b>6</b> 2 4 2 16 14 4 11 1 4 10 5 10 3 4 2 2 1 11 9 13 13 15 3 17 11 10 3	65 2 0 0 0 1 0 8 0 0 3 3 7 1 0 0 1 1 5 6 0 1 2 3 5 0	<b>GF</b> 0 1 10 7 3 1 0 2 2 1 0 0 0 0 0 0 0 0 0 0 0 0 0 0 0	CG 0 0 0 0 0 0 0 0 0 0 0 0 0 0 0 0 0 0 0	<b>SHO</b> 0 0 0 0 0 0 0 0 0 0 0 0 0 0 0 0 0 0 0	<b>SV</b> 0 0 4 1 2 0 0 0 0 0 0 0 0 0 0 0 0 0 0 0 0 0 0	IP           4.2           3.2           3.62           23.2           4.1           36.1           10           2.2           9.0           37.2           7.1           4.1           1.0           3.0	H 6 2 5 5 2 2 2 6 3 5 0 2 2 8 11 9 6 4 2 2 0 3 5 9 2 3 10 2 3 10 2 3 10 2 3 10 2 3 5 10 2 3 5 10 2 5 5 2 2 2 2 6 3 5 0 2 2 5 10 2 5 5 2 5 2 2 2 2 6 3 5 0 2 5 5 2 5 2 2 2 2 6 3 5 0 2 2 5 5 5 2 2 2 2 6 3 5 0 2 2 5 10 2 2 5 5 5 2 2 2 2 6 6 3 5 0 2 2 2 2 8 10 9 10 9 10 10 10 10 10 10 10 10 10 10 10 10 10	<b>R</b> 2 3 4 8 16 2 4 4 1 6 31 13 29 4 2 1 0 0 20 14 9 24 20 5 15 33 21 1	<b>ER</b> 2 3 3 4 4 1 1 2 3 3 4 1 1 2 3 3 4 14 1 2 3 0 6 22 2 1 2 1 4 2 1 0 0 16 9 2 8 18 16 4 15 2 0 16 2 2 1 2 3 4 14 15 10 6 2 2 1 2 3 4 14 11 2 3 1 2 4 14 11 2 3 1 2 1 1 2 1 2 1 2 1 1 2 1 1 2 1 1 2 1 1 2 1 1 2 1 1 2 1 1 2 1	HR 0 0 0 1 3 0 3 0 0 0 0 0 0 0 0 0 0 0 0 0	BB           1           4           1           022           10           22           10           25           8           25           3           1           24           10           25           3           1           24           10	<b>S0</b> 8 5 0 6 25 10 8 3 5 115 455 7 5 2 2 2 43 6 5 16 41 9 18 34 4 3 3	HBP 0 0 3 1 0 3 0 1 4 1 4 0 0 0 0 0 0 0 0 0 0 0 0 0 0 0
PITCHING Jason Alexander Morris Austin Miguel Briceno Gerson Calzadilla Cristofher Carrasco Dristofher Carrasco Jose Chavez Daniel Corniel Jake Cousins Samuel Dario Felipe De Los Santos Brian Fitzpatrick Yorman Galindez Joseph Hernandez K.C. Hunt Isaiah Jackson Tate Kuehner Eric Lauer Osbriel Mogollon Ryne Moore Henrison Mota Anfernny Reyes Jesus Rivero Edrian Robinson Brailin Rodriguez Bayden Root Adam Seminaris	W 0 0 0 0 4 2 0 1 1 0 1 1 1 1 0 0 0 2 0 2 0 2 0 2 0	$ \begin{array}{c} \mathbf{L} & \mathbf{E} \\ \mathbf{E} \\ \mathbf{C} \\ \mathbf$	ERA 8.86 7.36 1.00 1.00 1.00 1.02 1.00 1.02 1	<b>6</b> 2 4 2 6 14 4 11 1 4 10 5 10 3 4 2 2 1 11 9 13 13 15 3 17 11 10 3 3	65 2 0 0 0 1 0 8 0 0 1 1 5 6 0 1 2 3 3 7 1 0 0 1 1 5 0 3 3 7 1 0 0 0 1 2 3 3 7 1 0 0 0 0 0 1 0 0 0 0 0 0 0 0 0 0 0 0	<b>GF</b> 0 110 7 3 1 0 2 2 1 0 0 0 0 0 0 0 0 0 0 0 0 0 0 0	CG 0 0 0 0 0 0 0 0 0 0 0 0 0 0 0 0 0 0 0	SHO           0	SV           0	IP           4.2         3.2           3.6.2         23.2           2.3.2         3.6.2           2.3.2         3.6.2           2.3.2         23.2           3.6.1         1.0           2.2         26.2           9.0         37.2           7.1         1.1           3.0         38.2           1.0         38.2           2.2         22.1           1.1         3.0           3.8.2         11.1           7.0         38.2           1.1         2.2           2.1         1.2           2.9.2         11.1           7.0         38.2           1.1         3.0           3.8.2         1.1           1.0         38.2           1.1         2.0           2.1         1.1           2.2         2.2           2.1         1.2           2.2         3.1	H 6 2 5 5 5 2 2 2 6 5 5 0 2 2 8 11 39 6 4 2 2 0 5 5 9 2 3 5 9 2 3 5 10 5 5 2 2 2 6 5 5 0 2 2 8 10 9 6 4 2 5 5 5 5 5 5 5 5 5 5 5 5 5 5 5 5 5 5	<b>R</b> 2 3 4 8 16 2 24 1 6 31 13 29 4 2 1 0 0 20 4 2 1 0 0 20 4 2 2 1 2 2 4 2 1 2 2 4 2 1 2 2 4 2 1 3 3 4 8 16 2 2 4 2 4 2 1 3 2 4 8 16 2 2 4 2 4 2 4 5 16 9 2 4 2 4 10 9 2 4 2 4 2 4 2 4 2 4 2 4 10 9 2 4 2 4 2 4 2 4 2 4 2 4 2 4 2 4 2 4 2	ER           2           3           4           1           23           3           4           14           12           212           212           212           212           214           2           10           0           6           22           12           214           2           10           0           18           18           18           18           12           20           220           2           1           200           12	HR 0 0 0 1 3 0 3 2 0 1 0 0 0 1 1 2 2 3 1 1 4 8 0 0	BB         1         4         1         10         22         0         22         2         10         22         2         10         2         2         3         1         1         4         6         36         14         1 <th1< th="">         1         1         1</th1<>	<b>SO</b> 8 5 0 36 25 10 8 3 5 115 45 7 5 2 2 2 35 16 35 16 35 16 35 16 35 16 35 16 35 36 35 16 35 36 35 16 35 36 36 36 36 36 36 36 36 36 36 36 36 36	HBP 0 0 3 1 0 3 0 1 4 1 4 0 0 0 0 0 0 0 0 0 0 0 0 0 0 0
PTCHING Jason Alexander Morris Austin Miguel Briceno Gerson Calzadilla Cristofher Carrasco Jose Chavez Daniel Corniel Jake Cousins Samuel Dario Felipe De Los Santos Brian Fitzpatrick Yorman Galindez Joseph Hernandez K.C. Hunt Isaiah Jackson Tate Kuehner Eric Lauer Osbriel Mogollon Ryne Moore Henrison Mota Anferny Perez Anferny Peyes Jesus Rivero Edrian Robinson Brailin Robinson Brailin Robinson Brailin Robinson Brailin Robinson Brailin Robinson Bayden Root Adam Seminaris Bayden Root Adans	W 0 0 0 4 2 0 1 1 0 1 1 1 0 0 0 2 0 2 0 3 2 0 3 4 0 0 3 3	$\begin{array}{c} \mathbf{L} & \mathbf{G} \\ $	ERA 8.86 7.36 1.00 1.98 3.32 2.08 3.70 1.00 0.025 7.71 4.15 3.75 1.00 1.00 1.00 1.37 3.89 4.85 3.38 3.38 3.38 9.96	<b>6</b> 2 4 2 16 14 4 11 4 10 5 10 3 4 2 2 1 11 9 13 13 15 3 77 11 10 3 3 10	65 2 0 0 0 1 0 8 0 0 3 3 7 1 0 0 1 1 5 6 0 1 0 1 2 3 5 0 3 2 2 3 2	<b>GF</b> 0 1 10 7 3 1 0 2 2 1 0 0 0 0 0 0 1 0 3 5 7 0 0 0 0 0 0 0 0 0 0 0 0 0 0 0 0 1 0 0 0 1 0 0 1 0 0 1 0 0 0 1 0 0 1 0 0 0 1 0 0 0 1 0 0 1 0 0 0 1 0 0 0 1 0 0 0 1 0 0 0 0 1 0 0 0 0 0 1 0	CG 0 0 0 0 0 0 0 0 0 0 0 0 0 0 0 0 0 0 0	SHO           0	SV           0	IP           4.2         3.2           3.0         3.6.2           23.2         3.6.2           23.2         3.6.2           23.2         23.2           3.6.1         1.0           3.6.2         3.7.2           7.1         1.1           3.0         1.0           3.8.2         11.2           2.9.2         21.1           17.0         28.2           11.1         2.2           2.1.2         2.2           2.1.2         2.2           2.1.1         1.70           2.8.2         5.1           5.1         2.6.0	H 6 2 5 5 2 2 2 6 5 5 0 2 2 8 11 39 6 4 2 2 0 35 9 23 13 23 10 15 4 2 3 9 23 13 23 10 15 25 5 5 5 5 5 5 5 5 5 5 5 5 5 5 5 5 5	<b>R</b> 2 3 4 8 16 2 24 4 8 16 2 24 1 6 31 13 29 4 2 1 0 0 20 14 20 29 24 2 5 15 3 32 1 1 2 29	<b>ER</b> 2 3 3 4 14 1 23 0 6 22 12 21 4 2 1 0 0 16 9 28 18 16 4 15 6 20 1 2 23	HR         0           0         0           1         3           0         3           0         3           0         3           0         1           1         2           1         1           4         8           0         1	BB           1           4           10           22           0           22           10           22           10           22           10           22           10           22           10           22           11           23           11           23           12           23           11           23           12           29	<b>SO</b> 8 5 0 36 25 10 8 3 5 115 45 7 5 2 2 2 43 6 35 161 19 18 4 3 4 3 6 19	HBP 0 0 3 1 0 3 0 1 4 1 4 0 0 0 0 0 0 0 0 0 0 0 0 0 0 0
PITCHING Jason Alexander Morris Austin Miguel Briceno Gerson Calzadilla Cristofher Carrasco Distofher Carrasco Jose Chavez Daniel Corniel Jake Cousins Samuel Dario Felipe De Los Santos Brian Fitzpatrick Yorman Galindez Joseph Hernandez K.C. Hunt Isaiah Jackson Tate Kuehner Eric Lauer Osbriel Mogollon Ryne Moore Henrison Mota Anthony Perez Anfernny Reyes Jesus Rivero Edrian Robinson Brailin Rodriguez Bayden Root Adam Seminaris Darling Solano Bennett Sousa	W 0 0 0 4 2 0 1 1 0 1 1 1 1 0 0 0 2 0 2 0 2 0 3 2 0 3 4 0 0 3 2 0 3 4 0 0 0 0 0 0 0 0 0 0 0 0 0 0 0 0 0	$ \begin{array}{c} \mathbf{L} & \mathbf{E} \\ \mathbf{E} & \mathbf$	ERA 8.86 7.36 1.00 1.98 5.32 2.08 5.70 1.00 0.25 7.71 2.00 5.02 1.50 5.02 1.50 1.00 1	<b>6</b> 2 4 2 16 14 4 11 1 4 10 5 10 3 4 2 2 1 11 9 13 13 15 3 17 11 10 3 3 10 1	<b>6S</b> 2 0 0 0 1 0 8 0 0 3 3 7 1 0 0 1 1 5 6 0 1 0 1 2 3 5 0 3 2 0 0 0 0 0 0 0 1 0 8 0 0 0 0 1 0 0 0 0 0	<b>GF</b> 0 110 7 3 1 0 2 2 1 0 0 0 0 0 0 0 0 0 0 0 0 0 0 0	CG 0 0 0 0 0 0 0 0 0 0 0 0 0 0 0 0 0 0 0	SHO           0	SV           0           0           0           0           0           1           2           0	IP           4.2         3.2           3.6.2         23.2           3.6.2         23.2           2.3.2         23.2           2.3.2         25.2           9.0         0.2           2.5.2         9.0           3.72         7.1           1.0         38.2           2.2.2         7.1           1.0         38.2           2.2.2         11.1           1.0         28.2           41.1         1.0           7.2         5.1           1.0         1.0	H 6 2 5 5 5 2 2 2 6 5 5 0 2 2 8 5 0 2 2 8 5 0 2 2 8 5 5 5 2 2 2 6 5 5 0 2 2 8 5 0 2 2 8 5 5 0 2 2 8 5 5 5 5 2 2 2 6 5 5 5 5 5 5 5 5 5 5 5 5	<b>R</b> 2 3 4 8 16 2 24 1 6 31 13 29 4 2 1 0 0 20 14 29 4 20 5 15 33 21 1 2 9 0	ER 2 3 3 4 14 1 23 0 6 22 12 1 4 2 1 0 0 16 9 28 18 16 4 15 26 20 1 2 23 0	HR 0 0 0 1 3 0 0 3 2 0 0 0 0 1 1 2 2 3 1 1 4 8 0 0 0 1 2 0 0 0 1 3 2 0 0 0 1 3 0 0 0 0 1 3 0 0 0 0 1 3 0 0 0 0	BB           1         4           10         22           22         2           10         22           22         2           10         25           8         25           2         3           1         1           24         6           36         36           14         15           1         2           29         1	<b>SO</b> 8 5 0 36 25 10 48 3 5 31 15 5 7 5 2 2 2 43 6 35 16 41 19 18 34 4 3 6 19 1	HBP 0 0 3 1 0 3 0 1 4 1 4 0 0 0 0 0 0 0 0 0 0 0 0 0 0 0
PITCHING Jason Alexander Morris Austin Miguel Briceno Gerson Calzadilla Cristofher Carrasco Jose Chavez Daniel Corniel Jake Cousins Samuel Dario Felipe De Los Santos Brian Fitzpatrick Yorman Galindez Joseph Hernandez K.C. Hunt Isaiah Jackson Tate Kuehner Eric Lauer Gsbriel Mogollon Ryne Moore Henrison Mota Anfernny Reyes Jesus Rivero Edrian Robinson Brailin Rodriguez Manuel Rodriguez Bayden Rot Adams Seminaris Darling Solano Bennett Sousa Josh Timmerman	W 0 0 0 4 2 0 1 1 1 0 0 0 0 2 0 2 0 3 2 0 3 4 0 0 3 0 0 0 0 0 0 0 0 0 0 0 0 0 0	$ \begin{array}{c} \mathbf{L} & \mathbf{G} \\ \mathbf$	ERA 8.86 7.36 1.00 1.98 1.32 2.08 1.00 0.025 7.71 1.00 0.25 7.71 1.00 0.25 7.71 1.00 0.25 7.71 1.00 1.00 3.72 1.00 3.75 1.00 3.75 1.00 3.75 1.00 3.75 1.00 3.75 1.00 3.75 1.00 3.75 1.00 3.75 1.00 3.75 1.00 3.75 1.00 1.00 3.75 1.00	<b>6</b> 2 4 2 16 14 4 11 1 4 10 5 10 3 4 2 2 1 11 9 13 13 15 3 7 11 10 3 3 10 1 2	65           2           0           0           1           0           3           7           1           5           0           1           5           0           2           0           1           5           0           2           2           2           2           2           3           2           1           5           0           2           2           0           1           1           2           3           2           0           3           2           0           3           2           0           3           2           3           3           3           3           3           3           3           3	<b>GF</b> 0 1 10 7 3 1 0 2 2 2 1 0 0 0 0 0 0 0 0 0 0 0 0 0 0	CG 0 0 0 0 0 0 0 0 0 0 0 0 0 0 0 0 0 0 0	SH0           0	SV           0	IP           4.2           32.2           36.2           23.2           36.1           36.2           23.2           23.2           23.2           23.2           23.2           36.1           36.2           23.2           24.1           36.1           30.0           37.2           4.1           1.1           3.0           3.0           3.0	H 6 2 5 2 5 2 2 2 6 5 5 0 2 2 8 11 39 6 4 2 2 0 5 2 9 2 3 13 2 9 2 5 1 3 9 6 4 2 0 3 5 9 2 3 13 2 9 6 4 2 5 5 5 5 5 5 5 5 5 5 5 5 5 5 5 5 5 5	<b>R</b> 2 3 4 8 16 2 24 1 6 31 13 29 4 2 1 0 0 204 29 24 2 5 15 33 21 1 2 29 0 2	<b>ER</b> 2 3 3 4 4 14 2 23 0 6 22 12 12 4 2 1 0 0 16 9 28 18 16 4 15 2 6 2 2 1 2 23 0 2	HR 0 0 1 3 0 0 3 0 0 0 0 0 0 0 0 0 0 0 0 0	$\begin{array}{c} \textbf{BB} \\ 1 \\ 4 \\ 1 \\ 10 \\ 22 \\ 2 \\ 2 \\ 2 \\ 10 \\ 25 \\ 8 \\ 25 \\ 5 \\ 2 \\ 3 \\ 1 \\ 1 \\ 24 \\ 6 \\ 36 \\ 14 \\ 15 \\ 1 \\ 23 \\ 17 \\ 10 \\ 2 \\ 29 \\ 1 \\ 0 \end{array}$	<b>SO</b> 8 5 0 36 25 0 48 3 5 31 15 5 2 2 2 43 6 5 16 1 19 18 4 3 3 6 19 1 2	HBP 0 0 3 1 0 3 0 1 4 1 4 0 0 0 0 0 2 6 6 5 1 2 4 1 0 0 0 0 2 6 6 5 1 2 4 1 0 0 0 0 0 3 0 1 0 0 3 0 1 0 0 0 0 3 0 0 0 0
PITCHING Jason Alexander Morris Austin Miguel Briceno Gerson Calzadilla Cristofher Carrasco Jose Chavez Daniel Corniel Jake Cousins Samuel Dario Felipe De Los Santos Brian Fitzpatrick Yorman Galindez Joseph Hernandez K.C. Hunt Isaiah Jackson Tate Kuehner Eric Lauer Osbriel Mogollon Ryne Moore Henrison Mota Anthony Perez Antferny Reyes Jesus Rivero Edrian Robinson Brailin Rodriguez Bayden Root Adam Seminaris Darling Solano Bennett Sousa Josh Timmerman Blake Whiting	W 0 0 0 4 2 0 1 1 0 0 0 2 0 3 2 0 3 4 0 0 0 2 0 3 4 0 0 0 0 0 0 0 0 0 0 0 0 0 0 0 0 0	L E 3 C 0 C 1 C 2 C 2 C 2 C 1 C 2 C 2 C 2 C 1 C 2 C 2	ERA 3.86 3.36 3.36 3.32 3.32 3.00 3.02 3.32 3.08 3.32 3.08 3.32 3.08 3.32 3.00 0.025 7.71 3.00 0.025 7.71 3.05 3.75 3.00 3.02 3.75	<b>6</b> 2 4 2 16 14 4 11 1 4 10 5 10 3 4 2 2 1 11 9 13 13 15 3 17 11 10 3 3 3 10 1 2 3	6S           2           0           0           1           0           3           7           0           1           5           6           1           5           6           1           2           3           7           1           5           0           3           2           1           1           5           0           1           1           2           3           2           1           1           1           2           3           2           1           0           2           2           2           1           1           1           1           1           1           1           1           1           1	<b>GF</b> 0 1107731022210000000000000000000000000000	CG 0 0 0 0 0 0 0 0 0 0 0 0 0 0 0 0 0 0 0	SHO           0	SV           0           0           0           0           0           1           2           0	IP           4.2         3.2           3.6.2         23.2           23.2         23.2           23.4         36.1           1.0         2.2           25.2         9.72           7.1         1.1           1.0         38.2           21.2         29.2           11.1         2.9           11.2         2.2           5.1         1.0           3.0         2.2           5.1         1.0           3.0         2.2           5.1         1.0           3.0         3.0           3.0         3.0	H 6 2 5 25 22 6 35 0 2 28 11 9 6 4 2 2 0 35 9 23 12 30 0 2 28 11 9 6 4 2 2 0 35 9 23 12 33 0 2 2 5 2 5 2 5 2 5 2 5 2 5 2 5 2 5 2 5	<b>R</b> 2 3 4 8 16 2 24 1 6 31 13 9 4 2 1 0 0 20 14 29 4 20 5 15 33 21 1 2 9 0	ER 2 3 3 4 14 1 23 0 6 22 12 1 4 2 1 0 0 16 9 28 18 16 4 15 26 20 1 2 23 0	HR 0 0 0 1 3 0 0 3 2 0 0 0 0 1 1 2 2 3 1 1 4 8 0 0 0 1 2 0 0 0 1 3 2 0 0 0 1 3 0 0 0 0 1 3 0 0 0 0 1 3 0 0 0 0	BB           1         4           10         22           22         2           25         8           25         2           3         1           24         6           314         15           22         2           22         3           1         24           6         36           317         10           2         29           1         0	<b>SO</b> 8 5 0 36 25 0 48 3 5 31 15 5 7 5 2 2 2 43 6 5 16 41 9 18 34 4 3 6 19 1 2 4	HBP 0 0 3 1 0 3 0 1 4 4 0 0 0 0 0 2 6 6 5 1 2 4 1 0 0 0 0 2 6 6 5 1 2 4 1 0 0 0 0 0 3 0 1 0 0 0 3 1 0 0 0 0 0 0
PITCHING Jason Alexander Morris Austin Miguel Briceno Gerson Calzadilla Cristofher Carrasco Jose Chavez Daniel Corniel Jake Cousins Samuel Dario Felipe De Los Santos Brian Fitzpatrick Yorman Galindez Joseph Hernandez K.C. Hunt Isaiah Jackson Tate Kuehner Eric Lauer Osbriel Mogollon Ryne Moore Henrison Mota Antferny Reyes Jesus Rivero Edrian Robinson Brailin Rodríguez Bayden Root Adam Seminaris Darting Solano Bennett Sousa Josh Timmerman Blake Whiting Justin Wilson	W 0 0 0 4 2 0 1 1 1 0 0 0 0 2 0 2 0 3 2 0 3 4 0 0 3 0 0 0 0 0 0 0 0 0 0 0 0 0 0	$\begin{array}{c} \mathbf{L} & 5 \\ \mathbf{C} & 5 \\ \mathbf{C} & \mathbf{C} \\ \mathbf{C} \\ \mathbf{C} & \mathbf{C} \\ \mathbf{C} & \mathbf{C} \\ \mathbf{C} \\ \mathbf{C} \\ \mathbf{C} & \mathbf{C} \\ $	ERA 8.86 7.36 1.00 1.98 1.32 2.08 1.00 0.025 7.71 1.00 0.25 7.71 1.00 0.25 7.71 1.00 0.25 7.71 1.00 1.02 1.00	<b>6</b> 2 4 2 16 14 4 11 1 4 10 5 10 3 4 2 2 1 11 9 13 13 15 3 7 11 10 3 3 10 1 2	65           2           0           0           1           0           3           7           1           5           0           1           5           0           2           0           1           5           0           2           2           2           2           2           3           2           1           5           0           2           2           0           1           1           2           3           2           0           3           2           0           3           2           0           3           2           3           3           3           3           3           3           3           3	<b>GF</b> 0 1 10 7 3 1 0 2 2 2 1 0 0 0 0 0 0 0 0 0 0 0 0 0 0	CG 0 0 0 0 0 0 0 0 0 0 0 0 0 0 0 0 0 0 0	SH0           0	SV           0	IP           4.2           32.2           36.2           23.2           36.1           36.2           23.2           23.2           23.2           23.2           23.2           36.1           36.2           23.2           24.1           36.1           30.0           37.2           4.1           1.1           3.0           3.0           3.0	H 6 2 5 2 5 2 2 2 6 5 5 0 2 2 8 11 39 6 4 2 2 0 5 2 9 2 3 13 2 9 2 5 1 3 9 6 4 2 0 3 5 9 2 3 13 2 9 6 4 2 5 5 5 5 5 5 5 5 5 5 5 5 5 5 5 5 5 5	<b>R</b> 2 3 4 8 16 2 24 1 6 31 13 29 4 2 1 0 0 20 14 9 24 20 5 15 33 21 1 2 29 0 2 0	<b>ER</b> 2 3 3 4 14 1 23 0 6 222 12 1 4 2 1 0 0 16 9 8 18 16 4 15 26 0 1 2 23 0 2 0	HR           0           1           2           3           1           4           0           0           0           0           0           0           0           0           0           0           0           0           0	$\begin{array}{c} \textbf{BB} \\ 1 \\ 4 \\ 1 \\ 10 \\ 22 \\ 2 \\ 2 \\ 2 \\ 10 \\ 25 \\ 8 \\ 25 \\ 5 \\ 2 \\ 3 \\ 1 \\ 1 \\ 24 \\ 6 \\ 36 \\ 14 \\ 15 \\ 1 \\ 23 \\ 17 \\ 10 \\ 2 \\ 29 \\ 1 \\ 0 \end{array}$	<b>SO</b> 8 5 0 36 25 0 48 3 5 31 15 5 2 2 2 43 6 5 16 1 19 18 4 3 3 6 19 1 2	HBP 0 0 3 1 0 3 0 1 4 1 4 0 0 0 0 0 2 6 6 5 1 2 4 1 0 0 0 0 2 6 6 5 1 2 4 1 0 0 0 0 0 3 0 1 0 0 3 0 1 0 0 0 0 3 0 0 0 0
PITCHING Jason Alexander Morris Austin Miguel Briceno Gerson Calzadilla Cristofher Carrasco Jose Chavez Daniel Corniel Jake Cousins Samuel Dario Felipe De Los Santos Brian Fitzpatrick Yorman Galindez Joseph Hernandez K.C. Hunt Isaiah Jackson Tate Kuehner Eric Lauer Osbriel Mogollon Ryne Moore Henrison Mota Anthony Perez Antferny Reyes Jesus Rivero Edrian Robinson Brailin Rodriguez Bayden Root Adam Seminaris Darling Solano Bennett Sousa Josh Timmerman Blake Whiting	W 0 0 4 2 0 1 1 1 0 0 0 2 0 2 0 3 2 0 3 4 0 0 0 0 2 0 3 4 0 0 0 0 0 0 0 0 0 0 0 0 0 0 0 0 0	L E 3 7 9 9 9 9 9 9 9 9 9 9 9 9 9 9 9 9 9 9	ERA 3.866 7.366 9.988 3.000 9.088 5.700 1.000 0.025 7.71 2.000 1.000 3.722 1.000 1.112 3.889 1.455 3.316 1.355 3.388 3.390 3.0000 3.0000 3.0000 3.0000 3.0000 3.0000 3.0000 3.0000 3.0000 3.00000 3.00000 3.000000 3.0000000 3.0000000000	<b>6</b> 2 4 2 16 14 4 11 1 4 10 5 10 3 4 2 2 1 11 9 13 13 15 3 17 11 10 3 3 3 10 1 2 3	GS           2           0           1           0           3           7           1           5           0           1           5           0           1           5           0           1           5           0           1           0           1           0           1           0           1           0           1           0           1           0           1           0           0           1           0           0           0	<b>GF</b> 0 1 10 7 3 1 0 2 2 2 1 0 0 0 0 0 0 0 0 0 0 0 0 0 0	CG 0 0 0 0 0 0 0 0 0 0 0 0 0 0 0 0 0 0 0	SH0           0	<b>SV</b> 0 0 0 0 4 1 2 0 0 0 0 0 0 0 0 0 0 0 0 0 0 0 0 0 0	IP           4.2           3.2           3.0           36.2           23.2           3.1           36.1           1.0           2.2           2.5.2           3.0           3.0           3.0           3.0           3.0           3.0           3.0           2.1           1.2           2.9.2           3.0           3.0           2.1           2.1           2.1           2.1           2.1           2.1           2.1           3.0           3.0	H 6 2 5 25 22 6 35 0 2 28 11 36 4 2 2 0 35 29 23 13 23 10 15 44 2 2 0 35 29 21 14 0 2 5 14 0 2 5 14 14 2 5 5 5 5 5 5 5 5 5 5 5 5 5 5 5 5 5 5	<b>R</b> 2 3 4 8 16 2 24 1 6 31 3 29 4 2 1 0 0 20 4 2 2 4 2 1 2 9 0 2 0 1	<b>ER</b> 2 3 3 4 4 14 1 23 0 6 22 2 12 14 2 1 0 0 16 9 28 18 16 4 15 26 0 1 2 20 1 2 20 1	HR 0 0 1 3 0 3 0 0 1 0 0 0 1 1 0 0 0 1 1 2 2 3 1 1 4 8 0 0 1 0 0 1 2 0 0 1 1 2 0 0 0 1 3 0 0 0 0 1 3 0 0 0 0 0 0 0 0 0	$\begin{array}{c} \textbf{BB} \\ 1 \\ 4 \\ 1 \\ 10 \\ 22 \\ 2 \\ 2 \\ 10 \\ 25 \\ 8 \\ 25 \\ 5 \\ 2 \\ 3 \\ 1 \\ 1 \\ 24 \\ 6 \\ 36 \\ 14 \\ 1 \\ 1 \\ 23 \\ 17 \\ 10 \\ 2 \\ 29 \\ 1 \\ 0 \\ 0 \\ 0 \\ \end{array}$	<b>SO</b> 8 5 0 36 25 0 48 3 5 31 5 45 7 5 2 2 2 43 6 35 164 19 18 34 3 6 19 1 2 4 6	$\begin{array}{c} \textbf{HBP} \\ 0 \\ 0 \\ 0 \\ 0 \\ 3 \\ 1 \\ 0 \\ 0 \\ 0 \\ 1 \\ 4 \\ 1 \\ 4 \\ 0 \\ 0 \\ 0 \\ 0 \\ 0 \\ 0 \\ 0 \\ 0 \\ 0$



OPPONENTS

SHUCKERS HISTORY



 $( \mathbf{H} )$ 

#### **DOMINICAN SUMMER LEAGUE BREWERS 1 (ROOKIE)**

Dominican Summer League | North Division | San Pedro de Macoris, DR | 2023 Record: 25-27, Missed Playoffs

#### Dominican Republic Academy

Carretera San Pedro — Ramon Santana #24 Seccion Monte Cristi, San Pedro de Macoris, DR Manager Victor Rey Pitching Coach Jorge Ortega Hitting Coach Joan Abreu Coach Robinzon Diaz Development Coach Artiz García Goni Athletic Trainer Mikayla Moore Strength & Conditioning Teresita Gonzalez

BATTING	G	PA		R	Н	2B	3B	HR	RBI	SB	CS	BB	SO	AVG	OBP	SLG	OPS
Luiyin Alastre	42	163		22	39	7	1	1	17	8	5	22	18	.287	.387	.375	.762
Argenis Aparicio	31	84		8	14	3	0	0	5	3	3	8	15	.187	.274	.227	.50
Jhon Bencosme	30	86	75	7	11	4	0	0	5	1	0	7	17	.147	.244	.200	.44
Eduardo Charles	6	19	16	0	3	0	0	0	0	1	1	3	7	.188	.316	.188	.503
Kevin Ereu	41	168	3 136	17	22	8	0	1	11	6	3	25	42	.162	.310	.243	.55
Luis Garcia	24	89	74	9	11	3	0	0	4	0	0	11	27	.149	.292	.189	.48
Joan Gutierrez	38	156	6 126	24	20	6	2	0	11	7	3	27	44	.159	.316	.238	.55
Gery Holguin	42	177	7 149	20	35	11	1	3	24	5	6	24	36	.235	.350	.383	.73
Irving Igualas	23	66	59	8	10	3	0	0	3	0	0	6	22	.170	.258	.220	.47
Brayan Oropeza	22	59	54	7	15	3	0	0	6	0	0	3	10	.278	.339	.333	.67
Tyler Rodriguez	32	97	70	19	14	1	0	2	8	9	4	19	14	.200	.412	.300	.71
Yophery Rodriguez	52	224	1 178	34	45	13	2	6	36	12	7	41	40	.253	.393	.449	.84
Brian Sanchez	33	128	3 101	20	30	7	4	0	19	8	4	20	23	.297	.414	.446	.86
Idalberto Santiesteban	27	10	88 ا	11	24	2	0	0	6	12	4	11	23	.273	.366	.296	.66
Ludwin Tejada	20	53	47	5	8	2	0	1	7	0	0	4	10	.170	.245	.277	.52
Pedro Tovar	36	156	6 132	18	29	7	1	0	14	9	3	20	41	.220	.333	.288	.62
Yannic Walther	32	132	2 102	12	24	4	0	1	12	0	1	26	37	.235	.394	.304	.69
TOTALS	53	195	8 1618	241	354	84	11	15	188	81	44	277	426	.219	.344	.312	.65
PITCHING	w	L	ERA	G	GS	GF	CG	SHO	SV	IP	н	R	ER	HR	BB	SO	НВ
Argenis Aparicio	0	1	6.75	9	0	1	0	0	0	8.0	11	7	6	1	1	7	0
Jesael Cabrera	4	1	4.23	12	3	2	1	1	1	38.1	34	19	18	1	13	23	1
Oliver Camilo	1	0	11.51	12	3	2	0	0	0	20.1	21	27	26	3	27	20	7
Gabriel Colmenarez	3	2	3.11	10	7	1	0	0	0	37.2	26	19	13	0	15	26	6
Wilfredo Cordero	0	1	5.06	6	0	0	0	0	0	5.1	1	5	3	0	11	5	1
Enniel Cortez	4	1	1.58	11	8	2	1	0	0	45.2	35	12	8	1	5	49	3
Anthony Flores*	1	3	3.22	11	11	0	1	0	0	44.2	33	19	16	1	16	57	3
Yonawil Florimon	1	3	4.50	16	0	10	0	0	3	22.0	21	13	11	0	20	28	2
Nestor Mena	0	1	4.55	12	n	2	n	0	0	27.2	32	21	14	2	14	27	4
Jose Meneses	2	2	3.63	11	5	1	Ő	Ő	1	34.2	29	18	14	0	26	34	5
	0	n	27.00	1	ñ	1	ñ	Ő	n	1.0	3	3	3	2	1	n.	Ő
Bravan Oroneza							-	Ő	6	22.1	25	26	16	0	22	27	7
Brayan Oropeza Roman Perez	-	4	6 4 5	21	Ω	15	0										
Roman Perez	2	4	6.45 1.54	21 11	0 7	15 N	0 0	-	-							37	1
Roman Perez Eric Prado	-	4 1	1.54	11	7	0	0	0	0	41.0	24	8	7	2	14	37 23	
Roman Perez Eric Prado Saul Sanchez	2 2 1	4 1 4	1.54 9.89	11 14	7 0	0 5	0	0	0 1	41.0 23.2	24 32	8 28	7 26	2 1	14 19	23	2
Roman Perez Eric Prado Saul Sanchez Esmir Suarez	2 2 1 3	4 1 4 1	1.54 9.89 2.80	11 14 10	7 0 8	0 5 0	0 0 0	0 0 0	0 1 0	41.0 23.2 35.1	24 32 31	8 28 14	7 26 11	2 1 1	14 19 12	23 31	2
Roman Perez Eric Prado Saul Sanchez Esmir Suarez Yeferson Tales	2 2 1 3 1	4 1 4 1 2	1.54 9.89 2.80 6.66	11 14 10 11	7 0 8 1	0 5 0 4	0 0 0 0	0 0 0 0	0 1 0 1	41.0 23.2 35.1 25.2	24 32 31 30	8 28 14 28	7 26 11 19	2 1 1 3	14 19 12 11	23 31 27	2 2 6
Roman Perez Eric Prado Saul Sanchez Esmir Suarez	2 2 1 3	4 1 4 1	1.54 9.89 2.80	11 14 10	7 0 8	0 5 0	0 0 0	0 0 0	0 1 0	41.0 23.2 35.1	24 32 31	8 28 14	7 26 11	2 1 1	14 19 12	23 31	1 2 6 0

2024 Shuckers





#### **DOMINICAN SUMMER LEAGUE BREWERS 2 (ROOKIE)**

Dominican Summer League | North Division | San Pedro de Macoris, DR | 2023 Record: 22-31, Missed Playoffs

#### Dominican Republic Academy

Carretera San Pedro — Ramon Santana #24 Seccion Monte Cristi, San Pedro de Macoris, DR Manager Natanel Mejia Pitching Coach Carlos Pimentel Hitting Coach José García Coach José Peña Athletic Trainer Darrien Costello-Justus Strength & Conditioning Luis Fermin

BATTING	G	PA	AB	R	Н	2B	3B	HR	RBI	SB	CS	BB	SO	AVG	OBP	SLG	OPS
Filippo Di Turi	52	222	181	35	51	9	2	0	27	12	8	38	32	.282	.414	.354	.768
Smarlin Espinal	28	94	82	8	14	2	1	0	10	3	1	8	25	.171	.277	.220	.496
Roderick Flores	49	212	171	32	37	10	0	0	14	10	2	37	62	.216	.368	.275	.643
Antony Gomez	38	141	109	17	21	0	2	0	13	8	5	31	34	.193	.376	.229	.605
Pedro Ibarguen	43	167	132	27	41	7	1	3	26	7	7	25	32	.311	.437	.447	.884
Roman La Torre	15	55	49	3	9	1	0	0	3	1	0	5	10	.184	.255	.204	.459
Luis Lameda	35	141	101	17	24	2	1	0	15	4	4	35	20	.238	.440	.277	.717
Estefano Lozano	14	46	36	4	7	1	0	1	3	1	0	7	9	.194	.370	.306	.675
Eric Martinez	41	157	130	23	27	7	0	5	18	0	0	21	38	.208	.331	.377	.708
Ramon Moreno	39	158	122	25	26	6	2	2	20	14	3	32	55	.213	.386	.344	.730
Demetrio Nadal	40	157	120	28	41	6	5	2	20	33	10	24	19	.342	.478	.525	1.003
Danny Puerta	31	96	81	12	22	6	0	0	8	3	1	13	19	.272	.385	.346	.731
Donis Rodriguez	15	50	40	6	3	0	0	0	4	5	2	3	13	.075	.200	.075	.275
Freider Rojas	20	68	57	6	11	1	1	0	2	1	1	11	9	.193	.324	.246	.569
Fabricio Valera	19	73	55	12	12	1	0	0	6	2	2	15	13	.218	.397	.236	.634
Christopher Vasquez	26	92	74	14	15	7	0	5	19	0	1	11	36	.203	.359	.500	.859
TOTALS	53	1929	1540	269	361	66	15	18	208	104	47	316	426	.234	.381	.332	.712
PITCHING	W	L	ERA	G	GS	GF	CG	SHO	SV	IP	Н	R	ER	HR	BB	SO	HBP
Jesus Broca*	0	0	3.00	2	2	0	0	0	0	3.0	3	1	1	0	0	2	0
Justin Caceres	1	4	3.81	15	0	10	0	0	1	28.1	32	22	12	0	19	26	6
David Dominguez*	3	1	4.50	13	0	7	0	0	0	24.0	16	16	12	0	24	30	4
Jesus Flores	0	4	3.80	6	6	0	0	0	0	21.1	15	11	9	1	8	16	1
Dencer Geraldo	0		3.38	2	0	1	0	0	0	2.2	3	1	1	0	1	2	0
Elias Gonzalez	1		5.28	8	0	3	0	0	0	15.1	8	12	9	3	12	9	4
Luis Guevara	5	2	5.56	12	5	2	1	0	0	34.0	38	25	21	2	11	26	2
Melvin Hernandez	2	2	2.06	10	7	0	0	0	0	35.0	32	13	8	1	9	30	2
Linbel Jimenez	1		6.57	10	5	0	0	0	0	24.2	23	19	18	0	25	25	4
Carlos Maurera	2		3.68	6	1	1	0	0	0	14.2	8	6	6	0	8	14	1
Lenin Mendez	2	3	4.73	12	0	6	0	0	2	26.2	23	17	14	0	17	26	4
Pedro Quintana*	0	0	3.86	12	0	7	0	0	1	11.2	8	7	5	1	11	11	3
Bryan Rivera	2	-	3.57	12	12	0	0	0	0	53.0	35	21	21	5	24	63	5
Aneuris Rodriguez	1	-	3.48	11	4	3	0	0	1	41.1	33	20	16	1	15	47	1
Dikember Sanchez	0	-	6.49	15	0	10	0	0	3	26.1	30	22	19	1	16	33	1
Ranwell Smith	2	4	4.34	11	4	0	0	0	0	37.1	40	24	18	1	22	41	7
Ismael Yanez	0	0	4.12	7	7	0	0	0	0	19.2	11	12	9	0	19	26	5
Johan Zapata	0		6.75	2	0	0	0	0	0	2.2	1	2	2	0	4	1	1
TOTALS	22	31	4.29	53	53	50	1	0	8	421.2	359	251	201	16	245	428	51

FRONT

SHUCKERS HISTORY





#### 2023 ROBIN YOUNT AWARD HONOREES



#### Mathematical Stream Str

Chourio hit .282/.338/.467 with 26 doubles, 3 triples, 22 HR, 91 RBI, 88 runs and 44 stolen bases over 128 games between Biloxi and Nashville. The 19-year-old spent most of 2023 in Biloxi where he batted .280/.338/.467 with 23 doubles, 3 triples, 22 HR, 98 RBI, 84 runs and 43 stolen bases in 122 games. He was promoted to Nashville on Sept. 18 and hit .333/.375/.476 with 3 doubles, 2 RBI, 4 runs and a stolen base over 6 games. Ranked as Milwaukee's top prospect and the No. 2 overall prospect in baseball by MLB Pipeline, Chourio led the organization in RBI (91), hits (150) and total bases (248). He ranked among leaders in runs (2nd, 88), extra-base hits (2nd, 51), stolen bases (T-2nd, 44), HR (3rd, 22), doubles (T-4th, 26) and slugging percentage (6th, .467).



#### TYLER BLACK - BREWERS CO-MINOR LEAGUE PLAYER OF THE YEAR

Black began 2023 at Double-A Biloxi where he hit .273/.411/.513 with 16 doubles, 8 triples, 14 HR, 48 RBI, 70 runs and 47 stolen bases in 84 games. He was promoted to Triple-A Nashville in early August and batted .310/.428/.514 with 9 doubles, 4 triples, 4 HR, 25 RBI, 35 runs and 8 stolen bases in 39 games. Black led all of Minor League Baseball in triples (12). He paced Milwaukee's organization in runs (105), stolen bases (55) and extra-base hits (55) and ranked among leaders in OPS (2nd, .930), hits (2nd, .28), walks (2nd, 88), total bases (2nd, 231), slugging percentage (3rd, .513), RBI (4th, 73), HR (5th, 18), on-base percentage (5th, .417) and doubles (6th, 25).



#### CARLOS F. RODRIGUEZ - BREWERS CO-MINOR LEAGUE PITCHER OF THE YEAR

Rodriguez went 9-6 with a 2.88 ERA and 158 strikeouts in 128.1 innings over 26 starts in 2023. He made his first 25 starts with Bloxi, posting a 2.77 ERA with 152 strikeouts in 123.2 innings. He concluded his season with a start for Nashville on September 20, 2023, striking out 6 over 4.2 innings (5h, 3er, 4bb). Selected in the sixth round of the 2021 First-Year Player Draft, the native of Nicaragua led the organization in opponent batting average (1.87) and ranked among leaders in starts (T-1st, 26), ERA (2nd, 2.88), wins (T-2nd, 9), strikeouts (3rd, 158), WHIP (3rd, 1.12) and innings (5th, 128.1).



#### ROBERT GASSER - BREWERS CO-MINOR LEAGUE PITCHER OF THE YEAR

Gasser went 9-1 with a 3.79 ERA and 166 strikeouts in 135.1 innings over 26 appearances and 25 starts for Nashville in 2023. Acquired from San Diego in the Josh Hader trade in August of 2022, Gasser led all of Triple-A in strikeouts (166). He ranked among organizational leaders in strikeouts (2nd), wins (T-2nd, 9), innings pitched (4th, 135.1), ERA (4th, 3.79), opponent batting average (4th, .236), starts (T-4th, 25) and WHIP (6th, 1.28).

#### ALL-TIME ROBIN YOUNT AWARD HONOREES

YEAR	PLAYER	PITCHER
2023	Jackson Chourio	Carlos F. Rodriguez
	Tyler Black	Robert Gasser
2022	Jackson Chourio	Carlos F. Rodriguez
2021	Joey Wiemer	Ethan Small
2019	Trent Grisham	Aaron Ashby
2018	Corey Ray	Zack Brown
2017	Lewis Brinson	Corbin Burnes
2016	Isan Diaz	Brandon Woodruff
2015	Orlando Arcia	Jorge López
2014	Clint Coulter	Jimmy Nelson
2013	Jason Rogers	Johnny Hellweg
2012	Hunter Morris	Hiram Burgos
2011	Taylor Green	Mike Fiers
2010	Erik Komatsu	Jake Odorizzi
2009	Logan Schafer	Amaury Rivas
2008	Alcides Escobar	Jeremy Jeffress
	Mat Gamel	
2007	Taylor Green	Manny Parra
2006	Ryan Braun	Yovani Gallardo
2005	Nelson Cruz	Tim Dillard
2004	Vinny Rottino	Ben Hendrickson
2003*	Prince Fielder	Luis Martínez
2002	Brad Nelson	Ben Hendrickson
2001	Bill Hall	Nick Neugebauer
2000	Ben Sheets	Ben Sheets
1999	Kevin Barker	Allen Levrault

\* Renamed the Robin Yount Performance Award in 2003

#### 2023 MONTHLY ORGANIZATION AWARDS

MONTH	PLAYER	PITCHER
August	Jace Avina	Robert Gasser
July	Jackson Chourio Luke Adams	Carlos F. Rodriguez
June	Wes Clarke	Robert Gasser
Mav	Yophery Rodríguez Eric Brown Jr.	Jesús Rivero Jacob Misiorowski
April	Tyler Black	Justin Jarvis

SHUCKERS HISTORY

BILOXI PRO BASEBALL

#### **2023 INDIVIDUAL LEAGUE AWARDS**

#### PLAYER & PITCHER OF THE MONTH

Zavier Warren	September (Southern League)
Cameron Wagoner	August (Midwest League)
Carlos F. Rodriguez	July (Southern League)
Jesus Chrinos	July (Carolina League)

#### PLAYER & PITCHER OF THE WEEK

Zavier Warren	
Evan McKendry	August 21-27 (International League)
Jacob Misiorowski	August 14-20 (Southern League)
Wes Clarke	July 31-August 6 (Southern League)
Mike Boeve	July 31-August 6 (Arizona Complex League)
Edwin Jimenez	July 24-20 (Midwest League)
Luke Adams	July 17-23 (Carolina League)
Abraham Toro	June 26-July 2 (International League)
Jacob Misiorowski	May 22-28 (Carolina League)
Tobias Myers	May 8-14 (Southern League)
Aidan Maldonado	April 10-16 (Carolina League)

#### POST-SEASON ALL-STAR SELECTIONS

Robert Gasser	International League
Jackson Chourio	Southern League
Tyler Black	Southern League
Carlos Rodriguez	Southern League
Jeferson Quero	Southern League
Jadher Areinamo	Carolina League
Luke Adams	
Juan Baez	Arizona Complex League
Gerson Calzadilla	Arizona Complex League
Demetrio Nadal	
Enniel Cortez	Dominican Summer League

#### POST-SEASON AWARDS

Robert Gasser	International League Pitcher of the Year
Carlos Rodriguez	Southern League Pitcher of the Year
Victor Estevez	
Gerson Calzadilla	Arizona Complex League Pitcher of the Year



FRONT

2024 Shuckers

OPPONENTS

SHUCKERS HISTORY

_	ш
2	5
5	E
r	LL.
	0

#### 2023 BREWERS DRAFT PICKS

NFORMATION MEDIA

MILWAUKEE Brewers

2023 IN REVIEW

**DPPONENTS** 

RD.	PICK	NAME	POS.	SCHOOL
1	18	Brock Wilken	3B	Wake Forest University (Winston-Salem, NC)
1	33	Josh Knoth	Р	Patchogue-Medford HS (Medford, NY)
2	54	Mike Boeve	3B	University of Nebraska Omaha (Omaha, NE)
3	87	Eric Bitonti	SS	Aquinas HS (San Bernardino, CA)
4	119	Jason Woodward	Р	Florida Gulf Coast University (Fort Myers, FL)
5	155	Ryan Birchard	Р	Niagara County Community College (Sanborn, NY)
6	182	Cooper Pratt	SS	Magnolia Heights HS (Senatobia, MS)
7	212	Tate Kuehner	Р	University of Louisville (Louisville, KY)
8	242	Craig Yoho	Р	Indiana University Bloomington (Bloomington, IN)
9	272	Mark Manfredi	Р	University of Dayton (Dayton, OH)
10	302	Morris Austin	Р	Houston Christian University (Houston, TX)
11	332	Bishop Letson	Р	Floyd Central HS (Floyds Knobs, IN)
12	362	Bjorn Johnson	Р	Lincoln HS (Seattle, WA)
13	392	Brett Wichrowski	Р	Bryant University (Smithfield, RI)
14	422	Hayden Robinson	Р	Berwick HS (Berwick, LA)
15	452	Josh Adamczewski	SS	Lake Central HS (St. John, IN)
16	482	Josh Timmerman	Р	The Ohio State University (Columbus, OH)
17	512	Jacob Gholston	Р	Flower Mound HS (Flower Mound, TX)
18	542	Dylan Watts	Р	Tacoma Community College (Tacoma, WA)
19	572	Isaac Morton	Р	Spring Lake Park HS (Spring Lake Park, MN)
20	602	Justin Chambers	Р	Basha HS (Chandler, AZ)

#### **BASEBALL AMERICA BREWERS TOP 30**

RANK	NAME	POS.	
1	Jackson Chourio	OF	
2	Jacob Misiorowski	RHP	
3	Jeferson Quero	С	
4	Tyler Black	3B	
5	DL Hall	LHP	
6	Robert Gasser	LHP	
7	Joey Ortiz	SS	
8	Garrett Mitchell	OF	
9	Luis Lara	OF	
10	Brock Wilken	3B	
11	Carlos Rodriguez	RHP	
12	Josh Knoth	RHP	
13	Yophery Rodriguez	OF	
14	Eric Bitonti	3B	
15	Jorge Quintana	SS	
16	Luke Adams	3B	
17	Cooper Pratt	SS	
18	Mike Boeve	2B	
19	Wes Clarke	1B	
20	Bradley Blalock	RHP	
21	Logan Henderson	RHP	
22	Oliver Dunn	2B	
23	Dylan O'Rae	2B	
24	Jadher Areinamo	2B	
25	Daniel Guilarte	SS	
26	Juan Baez	SS	
27	Eric Brown Jr.	SS	
28	Pedro Ibarguen	2B	
29	Ryan Birchard	RHP	
30	Bishop Letson	RHP	

#### **MLB PIPELINE BREWERS TOP 30**

RANK	NAME	POS.
1	Jackson Chourio	OF
2	Jacob Misiorowski	RHP
3	Jeferson Quero	С
4	Tyler Black	3B
5	Joey Ortiz	SS
6	Robert Gasser	LHP
7	Brock Wilken	3B
8	Carlos Rodriguez	RHP
9	Luis Lara	OF
10	Cooper Pratt	SS
11	Yophery Rodriguez	OF
12	Eric Brown Jr.	SS
13	Josh Knoth	RHP
14	Eric Bitonti	3B
15	Mike Boeve	2B
16	Luke Adams	3B
17	Logan Henderson	RHP
18	Bradley Blalock	RHP
19	Jorge Quintana	SS
20	Daniel Guilarte	SS
21	Dylan O'Rae	2B
22	Oliver Dunn	2B
23	Jadher Areinamo	2B
24	Juan Baez	SS
25	Wes Clarke	1B
26	Coleman Crow	RHP
27	Bishop Letson	RHP
28	Pedro Ibarguen	2B
29	Patricio Aquino	RHP
30	Filippo Di Turi	SS/2B



SHUCKERS HISTORY






#### BREWERS ALL-TIME MINOR LEAGUE RECORDS (BATTING)

CATEGORY	RECORD	PLAYER - TEAM (LEVEL)	YEAR	
Batting Average	.395	LaVell Freeman - El Paso (AA)	1987	
Hits	208	LaVell Freeman - El Paso (AA)	1987	
Doubles	47	Darrell Nicholas - El Paso (AA)	1997	
Triples	19	David Green - Holyoke (AA)	1979	
Home Runs	51	Gorman Thomas - Sacramento (AAA)	1974	
Runs	121	John Jaha - El Paso (AA)	1991	
RBI	134	John Jaha - El Paso (AA)	1991	
Stolen Bases	92	Mike Felder - Stockton (A)	1982	

#### BREWERS ALL-TIME MINOR LEAGUE RECORDS (PITCHING)

CATEGORY	RECORD	PLAYER - TEAM (LEVEL)	YEAR
Wins	22	Mark Bomback - Vancouver (AAA)	1979
ERA (Starter)	1.30	Bill Wegman - Stockton (A)	1983
Innings Pitched	246.0	Mark Bomback - Vancouver (AAA)	1979
Games	62	Michael Ignasiak - Denver (AAA)	1992
		Jamie Cangemi - Stockton (A+)	1990
Complete Games	16	Mark Bomback - Vancouver (AAA)	1979
Shutouts	5	Mark Bomback - Vancouver (AAA)	1979
Strikeouts	188	Yovani Gallardo - Brevard County (A+)/Huntsville (AA)	2006
Saves	38	Sean Maloney - El Paso (AA)	1996



FRONT

2024 Shuckers

MEDIA INFORMATION

MILWAUKEE BREWERS

### 2023 Co-Brewers Minor League Player of the Year

P

47 Stolen Bases 2nd-Most Shuckers History

8 Triples Franchise Record

## 2023 IN REVIEW

#### 2024 Shuckers

MEDIA INFORMATION

BREWERS

2023 In Review

OPPONENTS

SHUCKERS

BILOXI PRO BASEBALL

\_\_\_\_

<u>HEY NOW, YOU'RE AN ALL-STAR</u>: **3B Tyler Black**, **OF Jackson Chourio**, **C Jeferson Quero** and **RHP Carlos Rodriguez** were all named to the 2023 Southern League All-Star team, the most Shuckers selected in any season in franchise history... Rodriguez was also named the Southern League Pitcher of the Year, becoming the fourth player in franchise history to win the award.

2023 YEAR IN REVIEW

LEADING THE ORGANIZATION: 3B Tyler Black, OF Jackson Chourio and RHP Carlos Rodriguez were all selected for the Brewers' 2023 Robin Yount Performance Awards... Black and Chourio were named the Co-Minor League Players of the Year... Rodriguez was named the Co-Minor League Pitcher of the Year.

- Chourio was the first player in Brewers' history to earn Minor League Player of the Year twice after being named the 2022 Brewers' Minor League Player of the Year.
- Rodriguez joined RHP Ben Hendrickson ('02, '04) as the only two pitchers in Brewers' history to be named the Minor League Pitcher of the Year twice.

<u>BEST IN THE SYSTEM (AGAIN)</u>: OF Jackson Chourio was named the *Baseball America* Brewers' Minor League Player of the Year for the second consecutive season... Chourio, the Brewers' top prospect, became the first Double-A player since at least 2005 to tally a 20/40 season and became the first teenager since OF Delmon Young in 2005 to record a 20/20 season at the level.

BEST IN CLASS: Baseball America released their Double-A Best Tools and Prospects Awards on Tuesday, September 5, as voted on by league managers... The Shuckers took home several Southern League honors, including; OF Jackson Chourio - Best Batting Prospect and Most Exciting Player, INF Tyler Black - Best Strike-Zone Judgment and RHP Jacob Misiorowski - Best Fastball.

<u>THE FUTURE IS NOW. FRIENDS</u>: C Jeferson Quero and OF Jackson Chourio represented the Milwaukee Brewers during the SiriusXM All-Star Futures Game at T-Mobile Field in Seattle, Washington on July 8... Both were in the starting lineup for the National League, and Quero tallied an RBI single in a 5-0 win... The pair were the ninth and 10th Shuckers' players selected for the event... RHP Jacob Misiorowski also appeared at the event, and was promoted to Biloxi on July 22.

<u>ANOTHER NEW FRANCHISE RECORD</u>: INF Tyler Black reached base in 35 straight games for Biloxi between April 29 and June 16, the longest in franchise history (since 2015) and the second-longest streak in the Southern League in 2023... Over the 35-game streak, Black had a .421 on-base percentage, drew 38 walks, collected 31 hits, 11 extra-base hits and tallied 30 stolen bases... Black reached base in 79 of 84 games with Biloxi prior to his promotion to Triple-A Nashville.

<u>CROSSING THE 40 MARK</u>: INF Tyler Black became the second player in Shuckers' franchise history (since 2015) to tally 40 stolen bases in a season, reaching the mark on Sunday, June 25 against the Chattanooga Lookouts... Black ended his time with Biloxi with 47 stolen bases, the second-most in franchise history... **OF Jackson Chourio** would cross the 40-mark in September, making 2023 season the first in franchise history with multiple players tallying at least 40 stolen bases.

The two were the first pair of Southern League teammates since at least 2005 to each tally 40+ stolen bases in a season.

<u>HE JUST GETS ON BASE</u>: C/1B Wes Clarke reached base in 30 consecutive games from August 10 to September 15, 2023, the second-longest in franchise history (since 2015) and the third-longest in the Southern League during the 2023 season... During the streak, Clarke had a .304/.482/.608 slash line, and walked in 23% of plate appearances... Clarke also drew a walk in 22 of the 30 games during the streak.

IN A LEAGUE OF HIS OWN: INF Tyler Black had a breakout year with Biloxiin 2023... Prior to his promotion to Triple-A Nashville, Black had a. 240 isolated power, a 15.8% walk rate and a 20.0% strikeout rate... Black ended the year as the only qualified hitter in Double-A with an isolated power of .230+, a walk rate of at least 15% and a strikeout rate of 20% or lower... The only other players to record that season at the Double-A level since 2006 are C Adley Rutschman ('21, BAL), C Luke Montz ('11, FLA), 1B Carlos Santana ('09, CLE) and 1B Jeff Larish ('07, DET).

WELCOME TO THE SHOW, ABNERI: RHP Abner Uribe made his MLB debut on Saturday, July 8, tossing a perfect eighth inning and working the ninth against the Cincinnati Reds at American Family Field in Milwaukee... Uribe became the first member of the 2023 Shuckers to make their big league debut... With Biloxi, Uribe struck out 28 in 15 innings with a 1.80 ERA... In his big league debut, Uribe touched 100 MPH multiple times, and tallied two strikeouts.

<u>THE NEED FOR SPEED</u>: INF Tyler Black (47), OF Jackson Chourio (43) and INF/OF Isaac Collins (29) became the first trio in franchise history (since 2015) to all tally at least 25 stolen bases in a season... Both Chourio and Black reached 40-plus in 2023, the second and third times a player had reached the mark in franchise history.

- As a team, the Shuckers tallied 214 stolen bases in 2023, the fourth-most out of any team in Double-A and the most out of any team in the Southern League.
- 🌫 Chourio, Collins and Black combined for 119 stolen bases in 2023, more than three entire Double-A teams.



Pg. 115 / 2024 BILOXI SHUCKERS MEDIA GUIDE 2023 IN REVIEW <u>ONE OF A KIND</u>: OF Carlos Rodriguez became the first Shuckers' player to record multiple hits in six straight games, doing so between August 9-15... Rodriguez broke the previous record, set at five by OF Jackson Chourio, OF Sal Frelick, OF Brice Turang and OF Garrett Cooper... Rodriguez's six-game multi-hit streak was tied for the longest in the Southern League in 2023.

During Rodriguez's six-game multi-hit streak, he was 12-26 (.462) with three doubles and eight RBI... Over that span, he raised his average from .268 to .285, a 17-point increase.

HOMER HAPPY SHUCKERS: The Shuckers homered in 14 of their final 16 games, including at least one homer in each of their final nine games... The Shuckers ended the season with 152 home runs, two shy of tying the single-season franchise record of 154, set in 2022.

<u>CROWING A NEW STRIKEOUT KING</u>: RHP Tobias Myers set the Shuckers' new single-season strikeout record with a fourthinning strikeout of C Edgar Quero on Saturday, September 9, giving him 158 strikeouts on the year... He broke the previous record of 157, set by RHP Alec Bettinger in 2019... Myers finished the Shuckers' season with 168 strikeouts, more than any pitcher in Double-A.

LEADING THE LEVEL: INF/OF Isaac Collins set a new single-season franchise record with a .424 on-base percentage in 2023, the highest out of any player in Double-A... Collins became the first Southern League player to lead Double-A in onbase percentage since OF Jonathan Rodriguez with the Chattanooga Lookouts (MIN) in 2017... Collins drew 75 walks and struck out 55 times in 376 plate appearances.

<u>SPEEDING INTO HISTORY</u>: The Shuckers stole their 200th base of 2023 on Saturday, September 2 against the Tennessee Smokies, becoming the ninth Southern League team since 1980 to reach 200 in a season... Since 1980, the eight other teams to reach 200 are the Montgomery Biscuits in 2022 (203) and 2019 (213), the Birmingham Barons in 2002 (220) and 1989 (264), the 2000 Carolina Mudcats (209), the 1994 Knoxville Smokies (203), the 1983 Savannah Braves (203) and the 1981 Nashville Sounds (205)... The Shuckers finished the year with 214 stolen bases, the most in franchise history.

<u>POST ALL-STAR BREAK POWER</u>: C/1B Wes Clarke ended the year with 26 home runs, the most by any Shuckers player since OF Corey Ray set the franchise record with 27 in 2018... His 26 home runs were the second-most by a player in franchise history and tied for the second-most out of all Double-A hitters.

- Clarke ended the year as the Southern League home run leader... It was the first time a Shucker had finished the year as the league's home run leader since 2018, when OF Corey Ray finished atop the leader board with 27.
- After the All-Star Break (July 14), Clarke hit 17 home runs, the most in Double-A and tied for the third-most in Minor League Baseball.

THE ERA KING: RHP Carlos Rodriguez finished the Double-A regular season with 25 starts, 123.2 innings, 152 strikeouts and a 2.77 ERA... Rodriguez ended the season in the top-five in franchise history (since 2015) in ERA (5th, 2.77) and strikeouts (3rd, 152)... He finished the year as the Double-A leader in ERA by 0.20 over RHP Patrick Monteverde (PNS) and opponents' average by 35-points over the next-best qualified pitcher.

THE OLD RECORD BOOKS? THEY'RE USELESS: During the Shuckers' 18-1 win over the Birmingham Barons on Thursday, September 7, the Shuckers set new single-game franchise records with 18 runs and 22 hits.

- The 18 runs broke the previous franchise record of 16, set on May 29, 2022 against the Montgomery Biscuits... The 18 runs are tied with the Birmingham Barons on June 28, 2023 and the Chattanooga Lookouts on August 18, 2023 for the second-most runs scored in a game in Regions Field history (since 2013).
- Their 22 hits broke the previous record of 20, set on May 13, 2015 at the Jackson Generals and tied on August 2, 2017 against the Jacksonville Jumbo Shrimp and on July 21, 2021 against the Mississippi Braves.
- The win was also Biloxi's 70th of the year, marking the sixth time in franchise history the Shuckers have reached the mark... It was the first year Biloxi's won at least 70 games since they won 80+ in back-to-back years in 2018 and 2019.

THE YOUNG AND RESTLESS: The Shuckers lineup ranked as the youngest in Double-A in 2023... Per Baseball-Reference, which uses playing time to weight and measure the average age, the average Shuckers hitter was 22.6 years old, a year younger than the average Southern League batter... For comparison, the oldest lineup in Double-A was the San Antonio Missions (SDP) with an average of 25.3 years old... The Shuckers noster had nine players who ended the year at 22 years old or younger with **OF Jackson Chourio** being the youngest player at 19 years old.

<u>FINISHING OUT THE ROAD SLATE</u>: With a win on Sunday, September 10, the Shuckers tied the franchise record with their 40th road win of the year... Between August 7 and the end of the year, the Shuckers won 16 of their final 18 road games, including a sweep of the Tennessee Smokies.

In the final 18 road games, the Shuckers averaged 6.4 runs per game, a .273/.346/.434 slash line and a 2.64 ERA..
Over the first 41 road games, Biloxi averaged 5.8 runs per game, a .254/.363/.424 slash line and a 5.42 ERA.

BILOXI PRO BASEBALL

**DPPONENTS** 



FRONT

2024 Shuckers

MEDIA INFORMATION

BREWERS

<u>THE NEW KID MAKING AN IMPACT</u>: Brewers' 2023 first-round draft pick, **INF Brock Wilken**, made his Double-A debut on Tuesday, September 12 after 41 games between High-A Wisconsin and the Rookie-level ACL Brewers... In his first three games, Wilken hit two home runs, including a 100 MPH, 393-foot solo home run in his second game in Double-A... Wilken, who set the Wake Forest single-season record with 31 home runs in 2023, smashed a grand slam to left for his first Double-A hit in his second at-bat at the level.

THE FIRST FOR MYERS: Shuckers' RHP Tobias Myers tallied his first career complete-game shutout on Tuesday, August 29 against the Tennessee Smokies... Myers tallied seven strikeouts over six shutout innings in a 9-0 Shuckers win.

Source Myers' shutout was the ninth in Biloxi Shuckers franchise history (since 2015), and the first since RHP Trey Supak threw a one-hit, seven-inning complete game shutout on July 16, 2019 against the Chattanooga Lookouts.

<u>HOMERING INTO HISTORY</u>: C/1B Wes Clarke became the fourth player in franchise history (since 2015) to hit at least 20 home runs in a season and was later joined by OF Jackson Chourio as the fifth... The pair joined OF Corey Ray (27, 2018), C/ OF Jakson Reetz (22, 2022) and INF Cam Devanney (20, 2022)... Clarke finished the season with 26 home runs, the most in the Southern League and the second-most in Double-A... Chourio finished with 23, tied for the fourth-most.

<u>BEST IN THE SYSTEM</u>: OF Jackson Chourio was named the Brewers' Minor League Co-Player of the Month for July... RHP Carlos Rodriguez was named the Brewers' Minor League Pitcher of the Month for July after being named the Southern League Pitcher of the Month.

- Over four starts in July, Rodriguez allowed two earned runs over 18.1 innings, a 0.98 ERA... He held opponents to a .152 (10-66) average and allowed one run or less in all four starts... Entering today, Rodriguez leads all Double-A pitchers in opponent's average, limiting them to a .183 clip on the year... He's also among the Double-A leaders in ERA (2nd, 2.79), strikeouts (T-5th, 118) and WHIP (7th, 1.14).
- In July, Chourio was among the Double-A leaders in average (3rd, .388), extra-base hits (T-3rd, 14), home runs (T-4th, 6) and OPS (5th, 1.165).... Chourio tallied a hit in 16 of 19 games, including multiple hits in 12 games.... He tallied five straight multi-hit games from July 6-18, tying the Shuckers' franchise record.

TURNING UP THE OFFENSE: The Shuckers tore through July, averaging over seven runs per game and going 15-9 in the month, the most wins in any month this season... The Shuckers also outscored opponents 170-136 (+34) and scored five or more runs in 19 of 24 games in the month.

- stress The Shuckers 170 runs were the second-most scored in any month in franchise history (since 2015).
- Biloxi's 40 home runs marked the second-time in franchise history that the Shuckers had hit at least 40 in a month (43, July 2018).
- Biloxi's .386 on-base percentage, .510 slugging percentage and .896 OPS were the best in any month in franchise history, clearing the previous OPS record (.861 OPS, June 2022), by 35 points.

<u>ARRIVING IN STYLE</u>: RHP Jacob Misiorwoski tied the Shuckers single-game record with 12 strikeouts in a shutout win over the Mississippi Braves on Tuesday, August 15... The Brewers' top pitching prospect set new career-highs in strikeouts (12), innings (6.0) and pitches (96)... Misiorowski became the sixth player in Shuckers' franchise history (since 2015) to strike out 12 in a game and the first since LHP Ethan Small on June 12, 2021 against the Mississippi Braves... Over five starts in Double-A, Misiorwoski struck out 36 batters in 21.0 innings, a 34% rate.



Wes Clarke became one of five players in franchise history to hit at least 20 home runs in a <u>season.</u>



2023 <b>Day-by-day</b>

G#	DATE		SCORE	RECORD	POS. / +-	WIN / LOSS / SAVE	TIME	A
1	4/7	@ MIS	3-0 (W)	1-0	1st, +1.0	Myers (1-0) / Muñoz (0-1) / Uribe (1)	2:14	2,2
2	4/8	@ MIS	11-6 (L)	1-1	T-1st,	Gordon (1-0) / Knarr (0-1)	3:15	2,6
3	4/9	@ MIS	4-0 (W)	2-1	T-1st, +1.0	Bennett (1-0) / Martinez (0-1)	2:25	1,9
	OFF D/				1 100, 1 110		2.20	.,.
4	4/11	vs. PNS	7-6 (W/10)	3-1	T-1st, +1.0	Shook (1-0) / Charle (0-1)	2:32	3,2
	4/12	vs. PNS	PPD - Rain				Reschedule	ed to 4
5	4/13	vs. PNS	6-4 (W)	4-1		Thompson (1-0) / Fulton (0-2) / Uribe (2)	1:46	
6	.,	vs. PNS	6-2 (L)	4-2	T-1st, +1.0	Mendez (1-0) / Seminaris (0-1) / Roberts (1)	2:11	2,3
7	4/14	vs. PNS	7-1(W)	5-2	1st, +1.0	Mejias (1-0) / Pérez (0-1)	2:10	3,2
8	4/15	vs. PNS	7-1(L)	5-3	1st, +0.5	Monteverde (1-0) / Rodriguez (0-1)	2:23	2,
9	4/16 0FF D/	vs. PNS Ay	4-2 (L)	5-4	2nd, 1.0	Méndez (2-0) / Jarvis (0-1)	2:30	1,9
10		@ RCT	9-2 (L)	5-5	2nd, 2.0	Marceaux (1-0) / Seminaris (0-2)	2:28	4.
11	4/19	@ RCT	7-1 (W)	6-5	2nd, 2.0	Myers (2-0) / Kerry (0-1)	2:58	3,
12		@ RCT	5-3 (L)	6-6	2nd, 3.0	Crow (2-0) / Bennett (1-1) / Joyce (2)	2:28	4,
12	4/21	@ RCT	PPD - Rain	00	2110, 0.0		Reschedule	
10				7.0		Delver (1.0) (Deelverer (0.1)		suito
13	4/22	@ RCT	12-4 (W)	7-6		Baker (1-0) / Bachman (2-1)	2:30	_
14		@ RCT	8-0 (W)	8-6	2nd, 2.0	Jarvis (1-1) / Mederos (0-1)	2:08	5,9
15	4/23 0FF D/	@ RCT	7-3 (W)	9-6	2nd, 1.0	Seminaris (1-2) / Erla (1-1) / Thompson (1)	2:19	5,
16		vs. MIS	4-3 (W)	10-6	2nd, 1.0	Uribe (1-0) / Vodnik (0-1)	2:22	1,9
17		vs. MIS	4-2 (L)	10-7	2nd, 1.0	Gordon (2-2) / Mejias (1-1) / Barger (1)	2:15	1,4
				10 /				
18		vs. MIS	2-1(L)	10-8	2nd, 1.0	Riley (1-1) / Meeker (0-1) / Barger (2)	2:28	1,9
19		vs. MIS	8-3 (W)	11-8	T-1st, +2.0	Jarvis (2-1) / De Avila (0-2)	2:22	4,
20	4/29	vs. MIS	7-6 (L)	11-9	2nd, 0.5	Robles (2-1) / Seminaris (1-3) / McSteen (1)	2:42	3,5
21	4/30	vs. MIS	10-5 (W)	12-9	1st, +1.0	Bennett (2-1) / Rangel (0-2)	2:38	2,5
APR	IL (12-9)	)	BATTING	:.225/.342/	.343, 108 RF (5.1	1/GM) PITCHING: 3.77 ERA, 85 RA (4.1/GM)		
	OFF D/							
22	5/2	@ MTG	5-2 (W)	13-9	1st, +1.0	Mejias (2-1) / Sterner (0-1) / Robinson (1)	2:25	1,
23	5/3	@ MTG	4-3 (L/11)	13-10	T-1st, +1.0	Garcia (3-0) / Meeker (0-2)	3:07	4,
24	5/4	@ MTG	7-5 (W)	14-10	T-1st, +2.0	Jarvis (3-1) / Wilcox (0-2) / Robinson (2)	2:20	3,3
25	5/5	@ MTG	5-4 (L)	14-11	T-1st, +1.0	Munoz (1-2) / Thompson (1-1)	2:55	2,3
26	5/6	@ MTG	5-4 (L/10)	14-12	T-2nd, 1.0		2:49	4,1
						Sterner (1-1) / Vennaro (0-1)		
27	5/7 0FF D/	@ MTG AY	15-8 (W)	15-12	2nd, 1.0	Meeker (1-2) / Doxakis (1-1)	3:14	1,
	5/9		PPD - Wet Grou	nds			Reschedul	led to
28	5/10	vs. RCT	6-2 (W)	16-12	2nd, 1.5	Rodriguez (1-1) / Mederos (1-2)	2:15	2,
29	5/11	vs. RCT	2-0 (W)	17-12		Jarvis (4-1) / Erla (1-3) / Vennaro (1)	1:29	
30	0/11	vs. RCT	9-1(W)	18-12	2nd, 0.5	Seminaris (2-3) / Soriano (0-2)	2:05	1,8
	E /10							
31	5/12	vs. RCT	7-0 (W)	19-12	2nd, 1.0	Myers (3-0) / Marceaux (2-3)	2:26	3,2
32	5/13	vs. RCT	2-1(L)	19-13	2nd, 2.0	Kerry (1-2) / Knarr (0-2) / Yovan (2)	2:13	3,
33		vs. RCT	6-4 (L)	19-14	2nd, 3.0	Kochanowicz (1-0) / Mejias (2-2) / Yovan (3)	2:31	1,
24	OFF D/		10.0(1)	10.15	0	Criere (2.1) (Dedrivuer (1.0)	0.47	
34	5/16	@ CHA	12-6 (L)	19-15	2nd, 4.0	Spiers (3-1) / Rodriguez (1-2)	2:47	3,
35	5/17	@ CHA	2-0 (L)	19-16	2nd, 5.0	Boyle (2-3) / Seminaris (2-4) / Fisher (1)	2:31	6,
36	5/18	@ CHA	2-0 (L)	19-17	2nd, 5.0	Roa (1-3) / Jarvis (4-2) / Kravetz (1)	2:06	4,
37	5/19	@ CHA	6-4 (L)	19-18	2nd, 5.0	Byrne (2-0) / Myers (3-1) / Branche (1)	2:31	4,1
38		@ CHA	12-2 (L)	19-19	3rd, 5.0	Phillips (1-2) / Mejias (2-3)	2:46	3,
39				20-19				
ວອ	5/21 OFF D/	@ CHA Ay	9-7 (W/10)	20-19	T-2nd, 5.0	Baker (2-0) / Benoit (0-1) / Meeker (1)	3:22	2,
40		vs. MTG	4-0 (W)	21-19	2nd, 5.0	Meeker (2-2) / Munoz (3-3)	2:00	1,0
41	5/24	vs. MTG	7-3 (L)	21-20	T-2nd, 5.0	Wicklander (1-0) / Robinson (0-1)	2:36	1,
42		vs. MTG	14-4 (L)	21-21	3rd, 6.0	Molina (2-2) / Myers (3-2)	2:23	2,
42		vs. MTG	6-4 (W/10)	22-21	T-2nd, 6.0	Vennaro (1-1) / Mejia (0-2)	2:23	3,
43 44				22-21			2:39	
		vs. MTG	10-4 (W)		2nd, 5.0	Rodriguez (2-2) / Wilcox (0-4)		3
45	5/28 OFF D/	vs. MTG AY	11-3 (L)	23-22	T-2nd, 5.0	Mejia (1-2) / Shook (1-1)	2:46	2
46		vs. PNS	3-2 (W)	24-22	2nd, 4.0	Jarvis (5-2) / Bermudez (0-2) / Uribe (3)	2:22	1,
47	5/31	vs. PNS	4-3 (L)	24-23	2nd, 5.0	Palacios (3-1) / Baker (2-1) / Reynolds (8)	2:22	1,
	(12-14)				.393, 124 RF (4.	8/GM) PITCHING: 4.34 ERA, 127 RA (4.9/GM)		
MAY	6/1	vs. PNS	8-6 (L)	24-24	T-2nd, 6.0	Charle (2-1) / Vennaro (1-2) / Leban (1)	2:59	2
<b>MAY</b> 48		vs. PNS	10-7 (W)	25-24	2nd, 5.0	Shook (2-1) / Stewart (2-1) / Uribe (4)	2:44	3,
<b>MAY</b> 48	6/2		11-2 (L)	25-25	T-2nd, 6.0	Monteverde (6-1) / Bennett (2-2)	3:01	3.
MAY 48 49	6/2	VS. PNS			T-2nd, 5.0	Jarvis (6-2) / Roberts (2-1) / Uribe (5)	2:26	1,1
MAY 48 49 50	6/2 6/3	vs. PNS	6-5 (W)	26-25			2.20	1,
MAY 48 49 50	6/2	vs. PNS	6-5 (W)	26-25	1 End, 0.0			
MAY 48 49 50 51	6/2 6/3 6/4	vs. PNS	6-5 (W) 9-8 (L)	26-25 26-26	T-2nd, 6.0	Huntley III (3-0) / Smith (0-1) / Wilcox (1)	2:06	1,8
MAY 48 49 50 51 52	6/2 6/3 6/4 OFF D/	vs. PNS AY				Huntley III (3-0) / Smith (0-1) / Wilcox (1) Mejias (3-3) / Rangel (1-6) / Uribe (6)	2:06 2:29	
MAY 48 49 50 51 52 53	6/2 6/3 6/4 0FF D/ 6/6 6/7	vs. PNS Ay @ MIS @ MIS	9-8 (L) 4-3 (W)	26-26 27-26	T-2nd, 6.0 T-2nd, 5.0	Mejias (3-3) / Rangel (1-6) / Uribe (6)	2:29	1,8 2, 2,4
MAY 48 49 50 51 51	6/2 6/3 6/4 0FF D/ 6/6	vs. PNS Ay @ MIS	9-8 (L)	26-26	T-2nd, 6.0			



FRONT OFFICE

2024 Shuckers

MEDIA Information

MILWAUKEE Brewers

2023 In review

OPPONENTS

SHUCKERS HISTORY

0#	ПАТЕ	000	SCORE	PECOPD	BOC / 1	WIN / LOSS / SAVE	TIME	ATT	0 7
<b>G#</b> 56	<b>DATE</b> 6/10	@ MIS	4-3 (L)	28-28	POS. / +- 2nd, 7.0	WIN / LOSS / SAVE Hernández (1-0) / Contreras (0-1)	2:33	6,126	FRONT
57	6/11	@ MIS	4-3 (L) 5-4 (W)	29-28	2nd, 7.0 2nd, 6.0	Miley (1-0) / Robles (4-4) / Uribe (7)	2:33	1,756	
57	OFF D		J-4 (W)	23-20	211u, 0.0	Miley (1-0) / Hobles (4-4) / Of be (7)	2.20	1,700	
58		@ MTG	10-8 (W)	30-28	2nd, 6.0	Mejias (4-3) / Wicklander (1-1) / Vennaro (2)	3:17	1,733	
00	6/14	@ MTG	PPD- Rain	00 20	2110, 0.0		Reschedule		
59	6/15	@ MTG	6-0 (W)	31-28	2nd, 6.0	Meeker (3-2) / Wilcox (0-6)	2:37	3,169	
60	6/16	@ MTG	11-4 (L)	31-29		Munoz (5-3) / Jarvis (6-3)	2:06		
61		@ MTG	7-0 (L/5)	31-30	2nd, 6.0	Montgomery (1-2) / Smith (0-2)	1:35	2,014	
62	6/17	@ MTG	6-4 (L)	31-31	T-2nd, 6.0	Mejia (2-2) / Shook (2-3)	2:40	3,217	ş
63	6/18	@ MTG	6-5 (L)	31-32	4th, 6.0	Doxakis (3-2) / Mejias (4-4) / Alvarez (1)	2:38	2,083	2024 Shuckers
	OFF D	AY							XE 22
64	6/20	vs. CHA	8-7 (W)	32-32	3rd, 5.5	Vennaro (2-2) / Mesinger (3-1)	3:08	1,615	BR -
65	6/21	vs. CHA	2-1(W)	33-32	T-2nd, 5.5	Rodriguez (4-2) / Boyle (3-5) / Robinson (3)	2:18	1,708	•••
	6/22	vs. CHA	PPD - Rain				Reschedule	ed to 6/23	
66	6/23	vs. CHA	4-2 (L)	33-33		Roa (4-5) / Jarvis (6-4) / Meisinger (7)	1:38		
67		vs. CHA	4-3 (L/8)	33-34	4th, 7.5	Kravetz (3-0) / Vennaro (2-3) / Garcia (4)	2:16	3,530	
68		vs. CHA	11-8 (W)	34-34	3rd, 7.0	Myers (4-2) / Benoit (0-2) / Vennaro (3)	3:18	3,030	
69		vs. CHA	10-6 (L)	34-35	3rd, 7.5	Cachutt (1-0) / Mejias (4-5)	2:51	1,625	=
				END OF FIRST HA					÷,
70		vs. MIS	9-3 (W)	35-35 (1-0)	T-1st, +1.0	Smith (1-2) / Rangel (1-8)	2:37	1,856	IRN
71		vs. MIS	7-6 (W)	36-35 (2-0)	1st, +1.0	Vennaro (3-3) / Tice (0-1) / Middendorf (1)	3:02	3,449	
72		vs. MIS	4-1(L)	36-36 (2-1)	T-1st, +1.0	De Avila (5-4) / Meeker (3-3) / Hernández (2)	2:21	2,450	MEDIA INFORMATION
	E (12-13)			NG: .253/.372/.3			0.40	0.041	~
73	7/1	vs. MIS	11-5 (L)	36-37 (2-2)	T-1st,	Harris (1-0) / Myers (4-3)	2:46	2,841	
74	7/2	vs. MIS	9-2 (L)	36-38 (2-3)	T-3rd, 1.0	Gordon (4-3) / Mejias (4-6)	2:34	1,780	
75	7/3	vs. MIS	6-2 (L)	36-39 (2-4)	4th, 2.0	Riley (2-1) / Smith (1-3)	2:29	6,098	
76	7/4	@ PNS	8-5 (W)	37-39 (3-4)	T-2nd, 1.0	Meeker (4-3) / Fitterer (4-3)	2:28	5,038	
77 78	7/5	@ PNS @ PNS	3-1(L)	37-40 (3-5)	4th, 2.0	Eder (1-1) / Rodriguez (4-3) / Yan (8)	2:34	4,567	в₹
78 79	7/6 7/7	-	10-4 (W)	38-40 (4-5) 38-41 (4-6)	T-3rd, 1.5	Amaya (1-0) / Pushard (1-1) / Robinson (4)	2:35	4,321	REI
80	7/8	@ PNS @ PNS	10-3 (L) 10-9 (W)	39-41 (4-6)	4th, 1.5 T-3rd, 0.5	Palacios (5-3) / Mejias (4-7) Bowman (1-0) / Yan (1-1) / Robinson (5)	2:37 3:29	4,763 5,038	MILWAUKEE BREWERS
81	7/9	@ PNS	10-3 (W) 10-8 (L)	39-42 (5-7)	4th, 1.5	Fitterer (5-3) / Baker (2-2) / Pushard (1)	2:36	4,111	RS KE
01						AME HELD AT T-MOBILE PARK, SEATTLE, WA	2.00	4,111	
82	7/14	vs. RCT	8-7 (L)	39-43 (5-8)	4th, 2.0	Kerry (4-3) / Mejias (4-8) / Yovan (9)	2:24	5,002	
83	7/15	vs. RCT	1-0 (W)	40-43 (6-8)	4th, 1.5	Rodriguez (5-3) / Mederos (3-6) / Robinson (6)	2:00	2,953	
84		vs. RCT	7-3 (W)	41-43 (7-8)	T3rd, 0.5	Shook (3-3) / Kochanowicz (4-5)	2:21	1,800	
	OFF D				,			,	
85	7/18	@ MTG	13-6 (W)	42-43 (8-8)	T-1st, +0.5	Myers (5-3) / Hunley (2-2)	3:00	1,807	
86	7/19	@ MTG	9-8 (L)	42-44 (8-9)	3rd, 1.0	Mejia (3-2) / Bennett (2-3)	2:47	1,717	z
87	7/20	@ MTG	9-8 (W)	43-44 (9-9)	2nd, 1.0	Robinson (1-1) / Alvarez (4-2)	2:55	2,724	2023 IN REVIEW
88	7/21	@ MTG	6-1(W)	44-44 (10-9)	T-1st, +1.5	Shook (4-3) / Montgomery (2-3)	2:17	2,416	VE23
89	7/22	@ MTG	12-7 (W)	45-44 (11-9)	T-1st, +2.5	Vennaro (4-3) / Mejia (3-3)	3:02	2,838	×
90	7/23	@ MTG	8-7 (L)	45-45 (11-10)	2nd, 1.0	Belge (3-1) / Brady (0-1)	2:44	1,518	
	OFF D								
91		vs. BIR	7-4 (W)	46-45 (12-10)	2nd, 1.0	Meeker (5-3) / Sommer (2-3) / Robinson (7)	2:21	1,820	
92		vs. BIR	5-4 (W)	47-45 (13-10)	2nd, 1.0	Robinson (2-1) / Ellard (0-1)	3:03	1,460	
93		vs. BIR	7-1(W)	48-45 (14-10)	2nd, 1.0	Rodriguez (6-3) / Cannon (0-1)	2:27	2,029	
94		vs. BIR	9-5 (W)	49-45 (15-10)	T-1st, +2.5	Baker (3-2) / Thompson (4-11) / Shook (1)	2:43	3,002	0
95		vs. BIR	9-4 (W)	50-45 (16-10)	T-1st, +3.5	Myers (6-3) / Bush (1-4)	2:32	2,620	PP
96		vs. BIR	14-1(W)	51-45 (17-10)	1st, +1.0	Meeker (6-3) / Sommer (2-4)	3:24	2,606	N
	OFF D. (15-9)	AT	DATTI	NG: .294/.386/.	510 170 PE (7	7.1/GM) PITCHING: 5.27 ERA, 136 RA (5.7/GM)			OPPONENTS
97	8/1	@ PNS	9-6 (W/10)	52-45 (18-10)	1st. +2.0	Robinson (3-1) / Yan (2-2)	3:10	3.857	S.
98	8/2	@ PNS	12-9 (L)	52-46 (18-10)	1st, +2.0 1st, +1.0	Roberts (4-1) / Lazar (0-1)	3:02	3,657	
99	8/3	@ PNS	7-4 (W)	53-46 (19-11)	1st, +1.0 1st, +2.0	Misiorowski (1-0) / Palacios (7-4) / Robinson (8)		3,837	
100	8/4	@ PNS	8-1(L)	53-47 (19-12)	1st, +1.0	Bermúdez (3-3) / Rodriguez (6-4)	2:30	5,038	
101	8/5	@ PNS	4-3 (L)	53-48 (19-13)	T-1st, +3.0	Arias (1-0) / Middendorf (0-1)	2:21	5,038	
102	8/6	@ PNS	11-6 (L)	53-49 (19-14)	2nd, 1.0	Lowe (1-0) / Meeker (6-4)	2:47	3,741	
	OFF D				,			-,	HISTO
103	8/8	vs. TNS	14-1(L)	53-50 (19-15)	2nd, 1.0	Marquez (1-1) / Mejias (4-9)	2:26	1,492	HIST
104		vs. TNS	4-2 (L)	53-51 (19-16)	2nd, 1.5	Franklin (4-7) / Misiorowski (1-1) / Whitney (2)	2:50	1,128	ORY
105	8/10	vs. TNS	8-4 (W)	54-51 (20-16)	T-1st, +3.0	Rodriguez (7-4) / Horton (0-1)	2:40	1,696	~ 32
106	8/11	vs. TNS	5-2 (L)	54-52 (20-17)	T-1st, +2.5	Birdsell (1-0) / Myers (6-4) / Whitney (3)	2:39	2,568	
107	8/12	vs. TNS	4-2 (L)	54-53 (20-18)	T-1st, +1.0	Powell (9-5) / Shook (4-4)	2:31	2,515	
108	8/13		14-7 (W)	55-53 (21-18)	1st, +1.0	Middendorf (1-1) / Nahas (0-1)	3:16	1,427	
	OFF D								
109	8/15	@ MIS	3-0 (W)	56-53 (22-18)	1st, +1.0	Misiorowski (2-1) / Rangel (2-13) / Robinson (9)	2:30	1,715	
110	8/16	@ MIS	5-1(W)	57-53 (23-18)	1st, +1.0	Bennett (3-3) / Margevicius (0-1)	2:51	1,795	<u>m</u> <u>m</u>
111	8/17	@ MIS	6-3 (W)	58-53 (24-18)	1st, +1.0	Myers (7-4) / Kingham (2-1) / Robinson (10)	2:36	2,051	AS
112	8/18	@ MIS	12-3 (W)	59-53 (25-18)	1st, +2.0	Shook (5-4) / De Avila (6-8)	3:06	2,210	EB/XI
113	8/19	@ MIS	3-1(L)	59-54 (25-19)	1st, +1.0	Robles (7-7) / Mejias (4-10) / Tice (3)	2:38	3,141	BILOXI PRO Baseball
114	8/20	@ MIS	2-1(W)	60-54 (26-19)	1st, +2.0	Middendorf (2-1) / Rangel (2-14) / Robinson (11)	2:23	1,100	



G#	DATE	OPP.	SCORE	RECORD	POS. / +-	WIN / LOSS / SAVE	TIME	ATT.
	OFF D/	λY						
115	8/22	vs. PNS	10-3 (L)	60-55 (26-20)	1st, +1.0	Palacios (8-6) / Rodriguez (7-5)	2:48	1,227
116	8/23	vs. PNS	11-2 (L)	60-56 (26-21)	1st, +1.0	Johnson (2-6) / Myers (7-5)	2:39	1,216
117	8/24	vs. PNS	4-3 (L)	60-57 (26-22)	T-1st, +1.0	Arias (2-1) / Lazar (0-2) / Yan (13)	2:39	1,545
118	8/25	vs. PNS	6-4 (L)	60-58 (26-23)	T-2nd, 1.0	Méndez (6-1) / Semianris (2-5) / Bice (1)	2:17	2,221
119	8/26	vs. PNS	6-2 (W)	61-58 (27-23)	2nd, 1.0	Mejias (5-10) / Bermúdez (3-5)	2:46	2,206
	8/27	vs. PNS	Canceled				Game not res	scheduled
	OFF D/	λY						
120	8/29	@ TNS	9-0 (W/6)	62-58 (28-23)	2nd, 1.5	Myers (8-5) / Nahas (0-3)	1:43	1,767
121	8/30	@ TNS	7-4 (W)	63-58 (29-23)	2nd, 0.5	Middendorf (3-1) / Leigh (3-1) / Robinson (12)	2:51	2,411
122	8/31	@ TNS	3-2 (W)	64-58 (30-23)	2nd, 0.5	Meeker (7-4) / Birdsell (1-3) / Robinson (13)	2:43	3,201
AUGU	JST (13-	13)	BATTI	NG: .259/.353/.3	94, 130 RF (8	5.0/GM) PITCHING: 4.32 ERA, 133 RA (5.1/GM)		
123	9/1	@ TNS	4-3 (W)	65-58 (31-23)	T-1st, +3.0	Rodriguez (8-5) / Powell (11-6) / Lazar (1)	2:40	4,517
124	9/2	@ TNS	7-5 (W)	66-58 (32-23)	2nd, 0.5	Mejias (6-10) / Fraklin (4-10) / Vennaro (4)	3:00	5,824
125	9/3	@ TNS	7-3 (W)	67-58 (33-23)	2nd, 0.5	Myers (9-5) / Kachmar (2-2)	2:33	3,382
	OFF DA	λY						
126	9/5	@ BIR	9-2 (W)	68-58 (34-23)	2nd, 0.5	Shook (6-4) / Thompson (5-14)	2:21	2,058
127	9/6	@ BIR	6-4 (W)	69-58 (35-23)	2nd, 0.5	Meeker (8-4) / Scolaro (3-2) / Robinson (14)	2:41	2,012
128	9/7	@ BIR	18-1 (W)	70-58 (36-23)	2nd, 0.5	Rodriguez (9-5) / Cousin (0-1)	3:11	3,226
129	9/8	@ BIR	8-4 (L)	70-59 (36-24)	2nd, 1.5	Schoenle (4-7) / Mejias (6-11)	2:44	3,806
130	9/9	@ BIR	4-3 (W)	71-59 (37-24)	2nd, 1.5	Bowman (2-0) / Silven (3-4) / Robinson (15)	2:39	3,130
131	9/10	@ BIR	8-3 (W)	72-59 (38-24)	2nd, 1.5	Shook (7-4) / Thompson (5-15)	2:52	2,773
	OFF D/	ΑY						
132	9/12	vs. MTG	11-7 (W)	73-59 (39-24)	2nd, 0.5	Brady (1-1) / Stinson (3-6) / Middendorf (2)	3:09	1,801
133	9/13	vs. MTG	4-2 (L)	73-60 (39-25)	2nd, 1.5	Wicklander (5-2) / Rodriguez (9-6) / Mejia (7)	2:09	1,552
134	9/14	vs. MTG	6-2 (L)	73-61 (39-26)	2nd, 2.5	Jimenez (3-0) / Mejias (6-12)	2:17	2,069
135	9/15	vs. MTG	9-2 (W)	74-61 (40-26)	2nd, 1.5	Myers (10-5) / Hunley (5-5)	2:22	4,178
136	9/16	vs. MTG	2-1(L)	74-62 (40-27)	2nd, 2.5	Wilcox (6-8) / Shook (7-5) / Gau (5)	2:23	3,449
137	9/17	vs. MTG	7-2 (L)	74-63 (40-28)	2nd, 3.5	Jimenez (4-0) / Ashby (0-1)	2:47	2,523
SEPT	. (10-5)		BATTI	NG: .263/.347/.4	63, 94 RF (6.	3/GM) PITCHING: 3.69 ERA, 60 RA (4.0/GM)		



2023 IN REVIEW

**DPPONENTS** 

FRONT

2024 Shuckers

MEDIA INFORMATION

#### 2023 SOUTHERN LEAGUE STANDINGS

#### NORTH DIVISION (1st HALF)

Chattanooga Lookouts (CIN)	
Tennessee Smokies (CHC)	
Rocket City Trash Pandas (LAA)	
Birmingham Barons (CHW)	

#### SOUTH DIVISION (1st HALF)

Pensacola Blue Wahoos (MIA)	
Montgomery Biscuits (TB)	
Biloxi Shuckers (MIL)	
Mississippi Braves (ATL)	33-35, 8 GB

#### NORTH DIVISION (2nd HALF)

Tennessee Smokies (CHC)	
Chattanooga Lookouts (CIN)	
Rocket City Trash Pandas (LAA)	27-42, 12 GB
Birmingham Barons (CHW)	

#### SOUTH DIVISION (2nd HALF)

Montgomery Biscuits (TB)	44-25, - GB
Biloxi Shuckers (MIL)	40-28, 3.5 GB
Pensacola Blue Wahoos (MIA)	38-30, 5.5 GB
Mississippi Braves (ATL)	

#### NORTH DIVISION (OVERALL)

Tennessee Smokies (CHC)	
Chattanooga Lookouts (CIN)	
Rocket City Trash Pandas (LAA)	
Birmingham Barons (CHW)	51-87, 24.5 GB

#### SOUTH DIVISION (OVERALL)

Pensacola Blue Wahoos (MIA)	
Montgomery Biscuits (TB)	
Biloxi Shuckers (MIL)	
Mississippi Braves (ATL)	62-75. 17.5 GB

#### SOUTHERN LEAGUE DIVISION SERIES

Tennessee Smokies (CHC).....TNS Wins Series 2-0 Chattanooga Lookouts (CIN)

Pensacola Blue Wahoos (MIA) ...... PNS Wins Series 2-0 Montgomery Biscuits (TB)

#### SOUTHERN LEAGUE CHAMPIONSHIP SERIES

Tennessee Smokies (CHC)	TNS Wins Series 2-0
Pensacola Blue Wahoos (MIA)	

SHUCKERS HISTORY



#### 2023 BY THE NUMBERS

**UUCK** 

	74.00
Overall 1st Half   2nd Half	
Home   Road	
Day   Night	
vs. LH   RH Starter	
April   May   June	
July   August   September	
vs. Southern League North   South	
Series Record	
Series Record Home   Road	
Sweeps   Swept	
Series Opener   Finale	
White   Blue   Gray Jersey	19-13   19-29   4-1
Biloxi Dodgers   Military   Specialty	
Ahead After 6   7   8	
Behind After 6   7   8	
Tied After 6   7   8	
1-Run   2-Run Games	
Extra Innings	4-3
Shuckers   Opp Score First	
Comeback Wins   Blown Leads	
Shutout Wins   Losses	
Shuckers   Opp Walk-Off Wins	
Shuckers Hit HR   Don't Hit HR	
Shuckers SP 6.0 IP+   Under 6.0 IP	
Shuckers Errorless   Commit Error	

RUN	RUNS BY INNING										
	1	2	3	4	5	6	7	8	9	EX	TOTAL (AVG)
Opp.	89	69	79	83	80	95	58	56	45	5	683 (5.0)
BLX	93	92	84	85	98	72	91	53	68	9	756 (5.6)

MUL	MULTI-RUN INNINGS										
	2	3	4	5	6	7	8	9	10	11+	TOTAL
Opp.	82	53	17	9	4		1				161
BLX	89	51	19	12	5	4	1		2		176

MAR	GIN O	F VIC	TORY	,									
	1	2	3	4	5	6	7	8	9	10	11	12	13+
Орр.	17	17	3	7	3	3	7	1	2	2			1
BLX	17	8	11	11	6	8	6	3	2				2

#### SHUCKERS RECORD WHEN SCORING/ALLOWING...

	0	1	2	3	4	5	6	7	8	9	10	11	12+
Opp.	10-0	10-0	8-5	14-2	12-15	6-6	4-7	5-4	4-5	1-4	0-4	0-7	0-5
BLX	0-4	1-9	3-16	4-11	6-9	4-1	9-6	14-2	9-3	9-1	6-0	2-0	8-0

2024 Shuckers

MEDIA INFORMATION

MILWAUKEE BREWERS

2023 IN REVIEW

OPPONENTS

SHUCKERS HISTORY



## FRONT

### 2023 LEADERS

#### HITTING

GP	Jackson Chourio, 122
AVG	Carlos Rodriguez, .291
0BP	<u>Isaac Collins, .424</u>
SLG	<u>Tyler Black, .513</u>
OPS	<u>Tyler Black, .924</u>
HR	Wes Clarke, 26
RBI	Jackson Chourio, 89
SB	Tyler Black, 47
Н	Jackson Chourio, 143
2B	Wes Clarke, 24
3B	<u>Tyler Black, 8</u>
Extra-Base Hits	Wes Clarke, 50
BB	

#### PITCHING

Appearances	Cam Robinson, 41
Starts	Tobias Myers, 26
ERA	Carlos Rodriguez, 2.77
К	<u>Tobias Myers, 168</u>
IP	Tobias Myers, 137.2
SV	Cam Robinson, 15
Opponent AVG	
WHIP	Carlos Rodriguez, 1.09

KEY BOLD - Southern League Leader Italics - Double-A Leader Underlined - Franchise Record

## MEDIA INFORMATION

MILWAUKEE Brewers

2023 IN REVIEW

**DPPONENTS** 

## 2023 HIGHS & LOWS

#### **TEAM HIGHS - BATTING**

Most At-Bats	
Most Runs (Game)	
Most Runs (Inning)	10, 2x, Last - 7/30 vs. BIR (6th)
Most Hits (Game)	
Most Hits (Inning)	
Most Doubles	6, 9/7 @ BIR
Most Triples	
Most Home Runs	
Most XBH	
Most Stolen Bases	
Most Walks	
Most Strikeouts	

#### INDIVIDUAL HIGHS - BATTING

Most At-Bats 6, 15	5x, Last - I. Collins/E. Martinez/C. Rodriguez, L. Sparks, 9/7 @ BIF				
Most Hits . 4, 4x, Last - C. Rodriguez/E. Murray, 9/7 @ BIR					
Most RBI	6, Wes Clarke, 8/2 @ PNS				
Most Doubles	2, 10x, Last - Carlos Rodriguez, 9/7 @ BIF				
	2, 10x, Last - Carlos Rodriguez, 9/7 @ BIF 2, Tyler Black, 6/29 vs. MIS				
Most Triples					

Most Stolen Bases ......4, Isaac Collins, 4/30 vs. MIS Most Walks ......4, Noah Campbell, 5/17 @ CHA Most Strikeouts. 4, 3x, Last - Noah Campbell, 5/19 @ CHA

#### **TEAM HIGHS - PITCHING**

Runs Allowed (Game)	. 14, 2x, Last - 8/8 vs. TNS
Runs Allowed (Inning)	
Hits Allowed (Game)	
Hits Allowed (Inning)	10, 8/2 @ PNS (2nd)
	10 5 /05 1150
Most XBH	
Most Home Runs	5, 3x, Last - 7/9 @ PNS
Strikeouts	
Walks	
Hit-By-Pitch	4, 7/28 vs. BIR
	DITCUINC

#### **INDIVIDUAL HIGHS - PITCHING**

Innings 7.0, 4x, Last - Tobias Myers, 9/3 @ TNS
Hits Allowed 9, 4x, Last - Tobias Myers, 8/23 vs. PNS
Runs Allowed
Most XBH5, 4x, Last - Tobias Myers, 7/1 vs. MIS
Most Home Runs 4, Tobias Myers, 7/1 vs. MIS
Strikeouts
Walks
Hit-By-Pitch 4, Jacob Misiorowski, 7/28 vs. BIR
Pitches
TEAM HIGHS - FIELDING
Errors4, 5x, Last - 8/22 vs. PNS
Double Plays
SB Allowed:

Double Plays	3, 3x, Last	- 9/5 @ BIT
SB Allowed:	8,	7/1 vs. MIS

#### **TEAM HIGHS - MISCELLANEOUS**

Longest Game (Inn.)	11, 5/3 @ MTG
Longest Game (Time)	3:29, 7/8 @ PNS
Shortest Game (Time)	. 1:29, 5/11 vs. RCT (G1)

SHUCKERS HISTORY



2024 SHUCKERS

244	2023 STARTS BY BATTING ORDER
<b>79</b> ]	LOLO OTATIO DI DATTINO ONDEN

PLAYER	GS	1	2	3	4	5	6	7	8	9
Tyler Black	83	29	14	39	1	1	-	-	-	-
Eric Brown Jr.	2	2	-	-	-	-	-	-	-	-
Noah Campbell	52	20	1	13	8	4	3	1	1	-
Jackson Chourio	122	10	108	4	-	-	-	-	-	-
Wes Clarke	116	-	-	17	61	15	8	6	9	-
Isaac Collins	82	45	1	21	-	2	1	2	3	7
Brent Diaz	7	-	-	-	-	-	-	-	4	3
Joe Gray Jr.	10	-	-	-	-	1	3	2	2	2
Nick Kahle	18	-	-	-	-	-	-	-	-	18
Jason Lopez	5	-	-	-	-	-	-	-	-	5
Tristen Lutz	46	-	-	-	4	8	11	10	13	-
Ernesto Martinez	25	-	-	-	7	7	3	4	4	-
Ethan Murray	102	1	1	1	-	8	12	21	28	30
Jeferson Quero	91	-	2	26	22	15	20	-	4	-
Carlos Rodriguez	106	8	4	-	-	5	9	57	17	6
Lamar Sparks	82	22	-	3	-	5	8	5	7	28
Felix Valerio	74	-	3	-	1	2	5	11	18	34
Zavier Warren	100	-	-	1	28	22	21	8	20	-
Brock Wilken	6	-	-	6	-	-	-	-	-	-
Freddy Zamora	105	-	3	6	-	42	33	10	7	4

## 2023 STARTS BY POSITION

PLAYER	GS	C	1B	2B	SS	3B	LF	CF	RF	DH	
Tyler Black	83	-	7	-	-	69	-	-	-	8	
Eric Brown Jr.	2	-	-	-	2	-	-	-	-	-	
Noah Campbell	52	-	6	1	-	-	17	-	11	15	
Jackson Chourio	122	-	-	-	-	-	-	109	4	10	
Wes Clarke	116	33	42	-	-	-	-	-	-	40	
Isaac Collins	82	-	-	21	-	3	56	1	-	1	
Brent Diaz	7	7	-	-	-	-	-	-	-	-	
Joe Gray Jr.	10	-	-	-	-	-	-	2	8	-	
Nick Kahle	18	18	-	-	-	-	-	-	-	-	
Jason Lopez	5	5	-	-	-	-	-	-	-	-	
Tristen Lutz	46	-	-	-	-	-	19	-	3	24	
Ernesto Martinez	25	-	27	-	-	-	-	-	-	3	
Ethan Murray	102	-	-	39	48	15	-	-	-	-	
Jeferson Quero	91	74	-	-	-	-	-	-	-	17	
Carlos Rodriguez	106	-	-	-	-	-	38	8	64	-	
Lamar Sparks	82	-	-	-	-	-	7	18	47	2	
Felix Valerio	74	-	-	56	-	3	-	-	-	12	
Zavier Warren	100	-	54	1	-	42	-	-	-	4	
Brock Wilken	6	-	-	-	-	5	-	-	-	1	
Freddy Zamora	105	-	-	19	87	-	-	-	-	-	

MEDIA INFORMATION

Front

2024 Shuckers

MILWAUKEE BREWERS

SHUCKERS HISTORY



2024 Shuckers

MEDIA INFORMATION

MILWAUKEE Brewers

2023 In review

## 2023 MULTI-HIT/MULTI-RBI GAMES

		М	ULTI-HI	T GAM	ES		M	ULTI-RE	BI GAM	ES		
BATTER	2	3	4	5	6+	TOTAL	2	3	4	5	6+	TOTAL
Tyler Black	15	2	2	-	-	19	13	2	-	-	-	15
Eric Brown Jr.	-	-	-	-	-	-	-	-	-	-	-	-
Noah Campbell	9	2	-	-	-	11	3	3	-	-	-	6
Jackson Chourio	28	11	1	-	-	40	14	6	2	-	-	22
Wes Clarke	22	3	-	-	-	25	12	6	1	-	1	20
Isaac Collins	18	5	-	-	-	24	10	3	1	-	-	15
Brent Diaz	2	-	-	-	-	2	2	-	-	-	-	2
Joe Gray Jr.	-	-	-	-	-	-	1	-	-	-	-	1
Nick Kahle	1	1	-	-	-	2	1	2	1	-	-	4
Tristen Lutz	8	-	-	-	-	8	4	-	1	-	-	5
Jason Lopez	1	-	-	-	-	1	1	-	-	-	-	1
Ernesto Martinez	4	1	-	-	-	5	1	-	1	-	-	2
Ethan Murray	19	2	1	-	-	22	8	2	1	-	-	11
Jeferson Quero	18	3	-	-	-	21	10	1	-	2	-	13
Carlos Rodriguez	27	5	1	-	-	33	8	2	-	-	-	10
Lamar Sparks	19	-	-	-	-	19	7	1	1	-	-	9
Felix Valerio	10	3	-	-	-	13	6	-	1	-	-	7
Zavier Warren	17	3	-	-	-	20	12	3	1	-	-	16
Brock Wilken	1	-	-	-	-	1	1	-	-	1	-	2
Freddy Zamora	24	2	-	-	-	26	5	4	1	1	-	11

## 2023 BULLPEN BREAKDOWN

	5	SITUATIO	N				I	NNIN	G			
PITCHER	LEAD	TIED	TRAIL	≤2	3	4	5	6	7	8	9	EX
Luis Amaya	9	1	9	-	-	-	2	4	5	4	4	-
Robbie Baker	14	3	16	1	2	1	4	5	6	10	2	-
Nick Bennett	16	1	11	1	-	4	4	8	6	5	1	-
Kaleb Bowman	7	-	9	-	-	-	1	6	3	2	4	-
Ryan Brady	9	2	6	-	-	1	1	5	5	4	2	-
Harold Chirino	5	-	6	-	-	-	1	1	1	1	7	-
uis Contreras	8	-	4	-	1	-	1	1	4	4	2	-
Max Lazar	7	-	7	-	-	2	1	3	1	6	1	-
James Meeker	9	2	14	-	-	5	5	4	5	4	-	2
Ryan Middendorf	23	2	7	-	1	3	1	10	10	5	3	-
Cam Robinson	31	3	6	-	-	-	-	1	3	10	26	-
Russell Smith	9	1	10	-	-	3	2	5	5	3	2	-
Shane Smith	-	-	1	-	-	-	-	-	1	-	-	-
T.J. Shook	2	1	9	-	2	4	1	2	2	1	-	-
Darrell Thompson	4	1	4	-	-	-	1	2	3	2	1	-
Abner Uribe	11	2	2	-	-	-	-	-	2	2	11	-
Zach Vennaro	18	5	18	1	1	2	2	4	11	10	8	1
Justin Yeager	2	-	-	-	-	-	-	1	1	-	-	-

### SHUCKERS HISTORY

OPPONENTS





#### 2023 MISCELLANEOUS STATS

	ST	OLEN B	ASES/P	ICKOFFS		
RUNNER	2B	3B	HP	PICKOFFS	SB	%
Tyler Black	32	15	-	3	47/56	84%
Eric Brown Jr.	1	-	-	-	1/1	100%
Noah Campbell	6	-	-	-	6/9	67%
Jackson Chourio	39	4	-	1	43/52	83%
Wes Clarke	6	-	-	-	6/7	86%
Isaac Collins	19	9	1	5	29/39	76%
Brent Diaz	-	-	-	-	-/-	-
Joe Gray Jr.	1	-	-	-	1/1	100%
Nick Kahle	-	-	-	-	-/-	-
Jason Lopez	-	-	-	-	-/-	-
Tristen Lutz	-	-	-	2	-/1	0%
Ernesto Martinez	3	-	-	-	3/4	75%
Ethan Murray	8	2	-	-	10/14	71%
Jeferson Quero	5	-	-	-	5/5	100%
Carlos Rodriguez	13	1	-	-	14/22	64%
Lamar Sparks	16	3	-	2	19/24	83%
Felix Valerio	7	-	-	-	7/11	64%
Zavier Warren	6	-	-	-	6/9	66%
Brock Wilken	-	-	-	-	-/-	-
Freddy Zamora	9	5	-	-	14/16	88%
TOTAL	173	40	1	13	214/277	77%

CATCHING BREAKDOWN										
CATCHER	FIEL F/T	DING PB	STOLEN E Cs/att	BASES %	PICKOFFS 1B/2B/3B	GS/INN.	REC			
Wes Clarke	-/2	4	4/37	11%	-/-/-	33/249.0	16-15			
Brent Diaz	-/-	-	1/9	11%	-/-/-	7/67.2	5-2			
Nick Kahle	2/2	2	11/33	33%	-/-/-	18/168.0	9-11			
Jason Lopez	1/-	-	1/5	20%	1/-/-	4/43.0	1-2			
Jeferson Quero	1/9	10	27/79	34%	-/-/-	74/631.0	42-32			
TOTALS	4/12	16	44/165	27%	1/-/-	137/1181.2	74-63			

	l	OUTFIE	LD ASSI	ISTS		
OUTFIELDER	1B	2B	3B	HP	TOTAL	E (F/T)
Noah Campbell	-	1	-	2	3	- [-/-]
Jackson Chourio	-	2	1	2	5	4 (1/3)
Isaac Collins	1	-	-	2	3	- [-/-]
Joe Gray Jr.	-	2	-	-	2	- [-/-]
Tristen Lutz	-	-	-	-	-	- [-/-]
Carlos Rodriguez	1	3	2	2	8	4 (2/2)
Lamar Sparks	-	1	2	3	6	3 (1/2)
TOTAL	2	9	5	11	27	11 (4/7)





CONSECUTIVE GAN	IE PLAYED		PINCH HITTING	
PLAYER	HIGH	PLAYER	LAST APP.	H-AE
Tyler Black	19	Noah Campbell	4/15 vs. PNS	0-2
Eric Brown Jr.	3	Wes Clarke	7/26 vs. BIR	1-3
Noah Campbell	10	Isaac Collins	6/9 @ MIS	0-1
Jackson Chourio	26	Brent Diaz	8/10 vs. TNS	2-3
Wes Clarke	29	Nick Kahle	9/16 vs. MTG	0-7
Isaac Collins	25	Jason Lopez	9/7 @ BIR	1-4
Brent Diaz	2	Ethan Murray	7/20 @ MTG	1-2
Joe Gray Jr.	4	Carlos Rodriguez	9/13 vs. MTG	1-4
Nick Kahle	6	Lamar Sparks	8/10 vs. TNS	2-5
Jason Lopez	2	Felix Valerio	9/7 @ BIR	1-8
Tristen Lutz	6	Zavier Warren	9/13 vs. MTG	1-5
Ernesto Martinez	18	Freddy Zamora	5/17 @ CHA	0-1
Ethan Murray	10	-		
Jeferson Quero	9			
Carlos Rodriguez	18			
Lamar Sparks	15			
Felix Valerio	9			
Zavier Warren	10			
Brock Wilken	5			
Freddy Zamora	14			

WALK-OFF WINS (5)						
NAME	DATE	FINAL SCORE	NOTES			
Freddy Zamora	7/26 vs. BIR	5-4	Walk-off single with bases loaded, two outs			
Tristen Lutz	6/20 vs. CHA	8-7	Walk-off single caps off five-run comeback			
Jackson Chourio	5/26 vs. MTG	6-4, F/10	Walk-off three-run home run			
Lamar Sparks	4/25 vs. MIS	4-3	Walk-off wild pitch			
Jackson Chourio	4/11 vs. PNS	7-6, F/10	Walk-off two-run home run			

	W	EATHER DELAYS (9)	
DATE	OPPONENT (REASON)	TIME (DELAY)	RESULT
9/13	vs. MTG (Rain)	1:13	L, 4-2
8/5	@ PNS (Rain)	2:11	L, 4-3
7/21	@ MTG (Rain)	1:51	W, 6-1
7/16	vs. RCT (Rain)	2:17	W, 7-3
6/20	vs. CHA (Rain)	0:30	W, 8-7
6/10	@ MIS (Rain)	1:59	L, 4-3
6/4	vs. PNS (Rain)	1:16	W, 6-5
5/20	@ CHA (Rain)	0:40	L, 12-2
4/30	vs. MIS (Rain)	1:59	L, 7-6

Coldest // Warmest 1st Pitch Temperature: 58° F, 2x, Last - 4/9 @ MIS // 103° F, 8/19 @ MIS

SHUCKERS EJECTIONS				
EJECTION	DATE	OPP.	REASON	UMPIRE
Mike Guerrero	9/16	vs. MTG	Arguing	Macon Hammond
Jeferson Quero	9/16	vs. MTG		Macon Hammond
Jeferson Quero	9/2	@ TNS	Arguing Fair/Foul Call	Ray Valero-Bolivar
Freddy Zamora	6/20	vs. CHA	Arguing Play at the Plate	Dylan Bradley
Will Schierholz	6/17	@ MTG	Arguing Balls & Strikes	Tom O'Neil
Abner Uribe	6/4	vs. PNS	Arguing	Joe McCarthy



FRONT OFFICE

2024 Shuckers

MEDIA Information

MILWAUKEE Brewers

2023 IN REVIEW

OPPONENTS

SHUCKERS HISTORY

#### **UICK** 2023 TRANSACTIONS

		LOEO MAI	TOAOTIONO				照비
#	DATE	ADD/DELETE	PLAYER	POSITION	то	FROM	
1	4/7	DELETE (-)	Jason Lopez	C	Development List		
2	4/7	DELETE (-)	Robbie Baker	RHP	Development List		
3	4/7	DELETE (-)	James Meeker	RHP	Development List		
4	4/12	ADD (+)	James Meeker	RHP	Active Roster	Development List	
5	4/12	ADD (+)	Robbie Baker	RHP	Active Roster	Development List	Ŧ
6	4/12	DELETE (-)	Justin Yeager	RHP	7-Day IL	Active Roster	2024 Shuckers
7	4/12	DELETE (-)	Zach Vennaro	RHP	7-Day IL	Active Roster	<u>۾</u> 2
8	4/21	DELETE (-)	Tristen Lutz	OF	7-Day IL	Active Roster	ŝ
9	4/27	ADD (+)	Zach Vennaro	RHP	Active Roster	7-Day IL	
10	5/2	DELETE (-)	Lamar Sparks	OF	7-Day IL	Active Roster	
11	5/2	DELETE (-)	Ryan Middendorf	RHP	Nashville (AAA)	Biloxi (AA)	
12	5/2	DELETE (-)	Isaac Collins	OF/INF	Nashville (AAA)	Biloxi (AA)	
13	5/2	ADD (+)	Cam Robinson	RHP	Biloxi (AA)	Nashville (AAA)	Z
14	5/2	ADD (+)	Joe Gray Jr.	OF	Biloxi (AA)	Wisconsin (A+)	PF≤
15	5/2	ADD (+)	Jason Lopez	С	Active Roster	Development List	MEDIA INFORMATION
16	5/3	DELETE (-)	Harold Chirino	RHP	7-Day IL	Active Roster	E A
17	5/7	ADD (+)	Justin Yeager	RHP	Active Roster	7-Day IL	ž
18	5/8	DELETE (-)	Darrell Thompson	LHP	Nashville (AAA)	Biloxi (AA)	
19	5/9	ADD (+)	Luis Contreras	RHP	Biloxi (AA)	Nashville (AAA)	
20	5/10	DELETE (-)	Abner Uribe	RHP	7-Day IL	Active Roster	
21	5/11	ADD (+)	Harold Chirino	RHP	Active Roster	7-Day IL	2
22	5/14	DELETE (-)	Justin Yeager	RHP	7-Day IL	Active Roster	MILWAUKEE BREWERS
23	5/15	DELETE (-)	Joe Gray Jr.	OF	Wisconsin (A+)	Biloxi (AA)	EWE
24	5/16	ADD (+)	Lamar Sparks	OF	Active Roster	7-Day IL	BR
25	5/16	ADD (+)	Tristen Lutz	OF	Active Roster	7-Day IL	т п
26	5/23	DELETE (-)	Adam Seminaris	LHP	7-Day IL	Active Roster	
27	5/23	DELETE (-)	Brandon Knarr	LHP	7-Day IL	Active Roster	
28	5/23	ADD (+)	Russell Smith	LHP	Biloxi (AA)	Wisconsin (A+)	
29	5/24	DELETE (-)	Harold Chirino	RHP	7-Day IL	Active Roster	
30	5/24	ADD (+)	Kaleb Bowman	RHP	Biloxi (AA)	Wisconsin (A+)	_
31	5/26	ADD (+)	Isaac Collins	INF	Biloxi (AA)	Nashville (AAA)	⊿ R №
32	5/27	ADD (+)	Abner Uribe	RHP	Active Roster	7-Day IL	2023 IN REVIEW
33	5/27	DELETE (-)	Jason Lopez	С	Development List	Active Roster	×
34	5/30	DELETE (-)	Noah Campbell	INF	Nashville (AAA)	Biloxi (AA)	
35	6/11	ADD (+)	Wade Miley	LHP	Rehab Assignment	Milwaukee (MLB)	
36	6/12	DELETE (-)	Abner Uribe	RHP	Nashville (AAA)	Biloxi (AA)	
37	6/12	ADD (+)	Noah Campbell	INF	Biloxi (AA)	Nashville (AAA)	
38	6/14	DELETE (-)	Cam Robinson	RHP	Designated for Assignment		_
39	6/14	ADD (+)	Ryan Middendorf	RHP	Biloxi (AA)	Nashville (AAA)	OPPONENTS
40	6/17	ADD (+)	Cam Robinson	RHP	Outright Assignment to Biloxi		N
41	6/17	DELETE (-)	Lamar Sparks	OF	7-Day IL	Active Roster	ENT
	6/20	ADD (+)	Jason Alexander	RHP	Rehab Assignment	Milwaukee (MLB)	Ś
43	- / -	DELETE (-)	Jason Alexander	RHP	Nashville (AAA)	Biloxi (AA)	
44	., .	ADD (+)	Lamar Sparks	OF	Active Roster	7-Day IL	
45	6/28	ADD (+)	Luis Amaya	LHP	Biloxi (AA)	Wisconsin (A+)	
	6/28	DELETE (-)	Nick Kahle	С	Development List	Active Roster	
47	6/30	ADD (+)	Max Lazar	RHP	Biloxi (AA)	Wisconsin (A+)	포 운
	6/30	DELETE (-)	Justin Jarvis	RHP	Nashville (AAA)	Biloxi (AA)	
	7/1	DELETE (-)	Luis Contreras	RHP	Nashville (AAA)	Biloxi (AA)	SHUCKERS
	7/3	ADD (+)	Ryan Brady	RHP	Biloxi (AA)	Wisconsin (A+)	~ 23
51	7/5	DELETE (-)	Nick Bennett	LHP	Nashville (AAA)	Biloxi (AA)	
	7/7	ADD (+)	Nick Kahle	RHP	Active Roster	Development List	
	7/15	ADD (+)	Nick Bennett	LHP	Biloxi (AA)	Nashville (AAA)	
	7/15	DELETE (-)	Kaleb Bowman	RHP	7-Day IL	Active Roster	
	7/22	ADD (+)	Jacob Misiorowski	RHP	Biloxi (AA)	Wisconsin (A+)	B/
	7/22	DELETE (-)	Noah Campbell	OF/INF	Nashville (AAA)	Biloxi (AA)	BILOXI PRO Baseball
	7/25	ADD (+)	Jason Lopez	C C	Active Roster	Development List	(I PI
	7/25 7/27	DELETE (-) ADD (+)	Jeferson Quero Brent Diaz	C	7-Day IL Pilovi (AA)	Active Roster	L B
79	1/21	ן+ן טטא		U	Biloxi (AA)	Nashville (AAA)	



FRONT

FRONT OFFICE	# DATE	ADD/DELET	E PLAYER	POSITION	то	FROM
FRONT OFFICE	60 7/27	DELETE (-)	Nick Kahle	С	7-Day IL	Active Roster
± 0	61 7/30	ADD (+)	Russell Smith	LHP	Active Roster	7-Day IL
	62 8/6	DELETE (-)	Tyler Black	INF	Nashville (AAA)	Biloxi (AA)
	63 8/7	ADD (+)	Ernesto Martinez	1B	Biloxi (AA)	Wisconsin (A+)
	64 8/9	DELETE (-)	Tristen Lutz	OF	Released	
	65 8/9	ADD (+)	Jeferson Quero	С	Active Roster	7-Day IL
	66 8/15	DELETE (-)	Brent Diaz	С	Nashville (AAA)	Biloxi (AA)
BS	67 8/22	ADD (+)	Adam Seminaris	LHP	Active Roster	60-Day IL
2024 UCKE	68 8/26	DELETE (-)	Jacob Misiorowski	RHP	7-Day IL	Active Roster
2024 Shuckers	69 8/26	ADD (+)	Kaleb Bowman	RHP	Active Roster	60-Day IL
s	70 9/12	ADD (+)	Brock Wilken	INF	Biloxi (AA)	Wisconsin (A+)
	71 9/12	ADD (+)	Eric Brown Jr.	INF	Biloxi (AA)	Wisconsin (A+)
	72 9/12	ADD (+)	Shane Smith	RHP	Biloxi (AA)	Wisconsin (A+)
	73 9/12	ADD (+)	Nick Kahle	С	Active Roster	7-Day IL
	74 9/12	DELETE (-)	Robbie Baker	RHP	Development List	Active Roster
NO	75 9/12	DELETE (-)	Kaleb Bowman	RHP	Development List	Active Roster
ATI	76 9/12	DELETE (-)	Jason Lopez	С	Development List	Active Roster
MEDIA ORMAT	77 9/12	DELETE (-)	Felix Valerio	С	Development List	Active Roster
MEDIA INFORMATION	78 9/14	ADD (+)	Aaron Ashby	LHP	Rehab Assignment	Milwaukee (MLB)







SHUCKERS HISTORY

OPPONENTS







#### BIRMINGHAM BARONS (CHICAGO WHITE SOX)

North Division | Birmingham, AL | Est. 1885 | Affiliate since 1986 | 2023 Record: 51-87, 4th North, Missed Playoffs

2024 SHUCKERS

MEDIA

**MILWAUKEE** BREWERS 1401 1st Avenue South Birmingham, Alabama 205-988-3200

205-988-3200 barons.com @BhamBarons

Regions Field (o. 2013)

LF - 325 | CF - 400 | RF - 325

8.500 capacity

#### FIELD STAFF



Manager **Sergio Santos** 1st Season, BIR 1st Season, Double-A

Pitching Coach John Ely Hitting Coach Nicky Delmonico Bench Coach Ángel Rosario Performance Coach Carson Wooten Athletic Trainer Carson Wooten

#### CHICAGO WHITE SOX MINOR LEAGUE SYSTEM

Triple-A Charlotte Knights (International League) Double-A Birmingham Barons (Southern League) High-A Winston-Salem Dash (South Atlantic League) Single-A Kannapolis Cannonballers (Carolina League) Rookie ACL White Sox (Arizona Complex League) Rookie DSL White Sox (Dominican Summer League)

#### Owner Diamond Baseball Holdings President Johnathan Nelson

Media Contact Curt Bloom cbgonzo@barons.com

Broadcaster Curt Bloom

LEAGUE TITLES (12) 1928, 1936, 1948, 1951, 1958, 1967, 1983, 1987, 1989, 1993, 2002, 2013

**DIVISION TITLES (8)** 1983, 1987, 1989, 1991, 1993, 2002, 2013, 2021

#### TOP 10 PROSPECTS (BASEBALL AMERICA)

RANK	NAME	POS.
1	Colson Montgomery	SS
2	Noah Schultz	LHP
3	Nick Nastrini	RHP
4	Bryan Ramos	2B
5	Edgar Quero	С
6	Jacob Gonzalez	SS
7	Jake Eder	LHP
8	Cristian Mena	RHP
9	Jonathan Cannon	RHP
10	Peyton Pallette	RHP

#### IN BASEBALL AMERICA'S TOP 100

RANK	NAME	POS.
15	Colson Montgomery	SS
40	Noah Schultz	LHP

#### 2023 HEAD-TO-HEAD RESULTS (SHUCKERS WON SERIES, 11-1)

Site W/L	Score
BIR W	18-1
BIR L	8-4
BIR W	4-3
BIR W	8-3
	BIR W BIR L BIR W

SERIES FACTS

YEAR-B	Y-YEAR RE	SULTS	
Year	Home	Road	Total
2023	6-0	5-1	11-1
2022	4-2	1-5	5-7
2021	3-3	1-5	4-8
2019	3-2	2-3	5-5
2018	3-2	2-3	5-5
2017	2-3	4-2	6-5
2016	6-4	3-2	9-6
2015	3-2	3-2	6-4

**DPPONENTS** 



## Record 51-41 Dates At Biroxi .22-22 8/20-8/2 At Huntsville .3-2 5/21-5/2 At Birmingham .26-17 Margin of Victory

Sweeps......7/25-7/30/23 (6g) Swept.....None

\* - Biloxi hosted the Barons at Joe Davis Stadium in Huntsville during the 2015 season.

2024 SCHEDULE (12 GAMES)

Dates	Site
8/20-8/25	Birmingham
5/21-5/26	Biloxi

#### CHATTANOOGA LOOKOUTS (CINCINNATI REDS)

North Division | Chattanooga, TN | Est. 1885 | Affiliate since 2019 | 2023 Record: 70-67, 2nd North, Lost to TNS in Division Series (2-0)

Owner Hardball Capital Group

President Rich Mozingo

Media Contact Dan Kopf

Broadcaster Larry Ward

dkopf@lookouts.com

AT&T Field (o. 2000) 6,382 capacity LF - 330 | CF - 400 | RF - 325

201 Power Alley Chattanooga, TN 205-988-3200 lookouts.com @ChattLookouts

#### FIELD STAFF

Manager Jose Moreno 3rd Season, CHA // 131-142 [.480] 3rd Season, Double-A // Same

Pitching Coach Todd Naskedov Hitting Coach Daryle Ward Coach Dick Schofield Strength & Conditioning Coach Dan Donohue Athletic Trainer Josh Hobson Performance Coach Francisco Rodriguez

#### CINCINNATI REDS MINOR LEAGUE SYSTEM

Triple-A Louisvilla Bats (International League) Double-A Chattanooga Lookouts (Southern League) High-A Dayton Dragons (Midwest League) Single-A Daytona Tortugas (Florida State League) Rookie ACL Reds (Arizona Complex League) Rookie DSL Reds (Dominican Summer League)

#### 2023 HEAD-TO-HEAD RESULTS (SHUCKERS LOST SERIES 4-8)

Date	Site	W/L	Score	Date	Site	W/L	Score	Date	Site	W/L	Score
5/16	CHA	L	12-6	5/20	CHA	L	12-2	6/23 (G1)	BLX	L/7	4-2
5/17	CHA	L	2-0	5/21	CHA	W/10	9-7	6/23 (G2)	BLX	L/8	4-3
5/18	CHA	L	2-0	6/20	BLX	W	8-7	6/24	BLX	W	11-8
5/19	CHA	L	6-4	6/21	BLX	W	2-1	6/25	BLX	L	10-6

YEAR-B	Y-YEAR RE	SULTS	
Year	Home	Road	Total
2023	3-3	1-5	4-8
2022	1-4	4-2	5-6
2021			
2019	9-1	1-4	10-5
2018	3-2	4-2	7-4
2017	4-1	2-3	6-4
2016	4-1	2-3	6-4
2015	1-3	3-1	4-4

#### SERIES FACTS

Record         42-35           At Biloxi         25-15           At Chattanooga         17-20
Margin of Victory
Most Runs Scored15, 6/18/22 Most Runs Allowed12, 3x, Last - 5/20/23
Sweeps7/12-7/16/19 (5g)

Swept.....None

1	Noelvi Marte	3B
2	Rhett Lowder	RHP
3	Connor Phillips	RHP
4	Edwin Arroyo	SS
5	Chase Petty	RHP
6	Carlos Jorge	2B
7	Sal Stewart	3B
8	Leonardo Balcazar	SS
9	Alfredo Duno	C
10	Cam Collier	3B

LEAGUE TITLES (3)

1988, 2015, 2017

TOP 10 PROSPECTS (BASEBALL AMERICA)

POS.

IN BASEBALL AMERICA'S TOP 100						
RANK	NAME	POS.				
23	Noelvi Marte	3B				
60	Rhett Lowder	RHP				
78	Connor Phillips	RHP				

2024 Schedule	(12 GAMES)
Dates	Site
7/9-7/14	Chattanooga
4/16-4/21	Biloxi

SHUCKERS HISTORY

BILOXI PRO BASEBALL



#### DIVISION TITLES (7) 1988, 1992, 1995, 1996, 2014, 2015, 2017

RANK NAME

2024 Shuckers

BREWERS

2023 IN REVIEW

OPPONENTS



#### MISSISSIPPI BRAVES (ATLANTA BRAVES)

South Division | Pearl, MS | Est. 2005 | Affiliate since 2005 | 2023 Record: 62-75, 4th South, Missed Playoffs

2024 Shuckers

MEDIA

**AILWAUKEE** BREWERS

2023 N REVIEW

OPPONENTS

#### 8,480 capacity LF - 335 | CF - 402 | RF - 332 1 Braves Way

Trustmark Park (o. 2005)

Pearl, MS 205-988-3200 mississippibraves.com @mbraves

#### FIELD STAFF



Manager **Angel Flores** 1st Season, MIS 1st Season, Double-A

Pitching Coach Wes McGuire Hitting Coach Garrett Wilkinson Coach Franceisco Diaz Coach Luis Ugueto Athletic Trainer Jesús Aviles Athletic Trainer Toni Lee Performance Coach Kyle Hegedus

#### ATLANTA BRAVES MINOR LEAGUE SYSTEM

Triple-A Gwinnett Stripers (International League) Double-A Mississippi Braves (Southern League) High-A Rome Braves (South Atlantic League) Single-A Augusta GreenJackets (Carolina League) Rookie FCL Braves (Florida Complex League) Rookie DSL Braves (Dominican Summer League)

#### Owner **Diamond Baseball Holdings** General Manager **Pete Laven**

Media Contact Chris Harris Chris.Harris@msbraves.com

Broadcaster Chris Harris

LEAGUE TITLES (2) 2008, 2021

DIVISION TITLES (3) 2008, 2016, 2021

#### TOP 10 PROSPECTS (BASEBALL AMERICA)

RANK	NAME	POS.
1	AJ Smith-Shawver	RHP
2	Hurston Waldrep	RHP
3	JR Ritchie	RHP
4	Owen Murphy	RHP
5	Spencer Schwellenbach	RHP
6	Jose Perdomo	SS
7	David McCabe	3B
8	Drake Baldwin	С
9	Ignacio Alvarez	3B
10	Drue Hackenberg	RHP

#### IN BASEBALL AMERICA'S TOP 100

RANK	NAME	POS.
42	AJ Smith-Shawver	RHP
49	Hurston Waldrep	RHP

#### 2023 HEAD-TO-HEAD RESULTS (SHUCKERS WON SERIES 15-12)

Date	Site	W/L	Score	Date	Site	W/L	Score	Date	Site	W/L	Score
4/7	MIS	W	3-0	6/6	MIS	L	9-8	7/1	BLX	L	11-5
4/8	MIS	L	11-6	6/7	MIS	W	4-3	7/2	BLX	L	9-2
4/9	MIS	W	4-0	6/8	MIS	W	8-2	7/3	BLX	L	6-2
4/25	BLX	W	4-3	6/9	MIS	L	4-0	8/15	MIS	W	3-0
4/26	BLX	L	4-2	6/10	MIS	L	4-3	8/16	MIS	W	5-1
4/27	BLX	L	2-1	6/11	MIS	W	5-4	8/17	MIS	W	6-3
4/28	BLX	W	8-3	6/28	BLX	W	9-3	8/18	MIS	W	12-3
4/29	BLX	L	7-6	6/29	BLX	W	7-6	8/19	MIS	L	3-1
4/30	BLX	W	10-5	6/30	BLX	L	4-1	8/20	MIS	W	2-1

YEAR-B	Y-YEAR RE	SULTS	
Year	Home	Road	Total
2023	5-7	10-5	15-12
2022	11-7	7-5	18-12
2021	6-10	7-5	13-15
2019	5-5	8-3	13-8
2018	10-5	3-6	13-11
2017	4-6	5-8	9-14
2016	6-3	5-5	11-9
2015	6-7	6-4	12-11

#### SERIES FACTS

Record         101-90           At Biloxi         48-46           At Mississippi*         53-44	
Margin of Victory12, 7/24/21 Margin of Defeat10, 2x, Last - 5/29/18	
Most Runs Scored14, 3x, Last - 7/21/21 Most Runs Allowed18, 7/2/22	
Sweeps7/20-7/25/21(6g) SweptNone	

\* - Biloxi went 3-2 in Pearl as the home team in 2015.

#### 2024 SCHEDULE (30 GAMES)

Dates	Site
9/10-9/15	Biloxi
8/13-8/18	Biloxi
7/4-7/6	Mississippi
7/1-7/3	Biloxi
5/14-5/19	Mississippi
4/9-4/14	Mississippi

BILOXI PRO Baseball

SHUCKERS HISTORY





#### MONTGOMERY BISCUITS (TAMPA BAY RAYS)

Owner Lou DiBella General Manager Michael Murphy

Media Contact Jack Sadighian

Broadcaster Jack Sadighian

jsadighian@biscuitsbaseball.com

South Division | Montgomery, AL | Est. 2004 | Affiliate since 2004 | 2023 Record: 80-58, T-1st South, Lost to PNS in Division Series (2-0)

Riverwalk Stadium (o. 2004) 7.000 capacity LF - 314 | CF - 401 | RF - 333

200 Coosa St. Montgomery, AL 334-323-2255 biscuitsbaseball.com @BiscuitBaseball

#### FIELD STAFF



Manager Kevin Boles 1st Season, MTG 5th Season, Double-A // 262-302 (.465)

Pitching Coach Steve Merriman Hitting Coach Paul Rozzelle Bench Coach German Melendez Strength & Conditioning Coach Austin Teets Athletic Trainer James Ramsdell

#### TAMPA BAY RAYS MINOR LEAGUE SYSTEM

Triple-A Durham Bulls (International League) Double-A Montgomery Biscuits (Southern League) High-A Bowling Green Hot Rods (South Atlantic League) Single-A Charleston RiverDogs (Carolina League) Rookie FCL Rays (Florida Complex League) Rookie DSL Rays (Dominican Summer League) Rookie DSL Tampa Bay (Dominican Summer League)

#### 2023 HEAD-TO-HEAD RESULTS (SHUCKERS LOST SERIES 16-14)

Site	W/L	Score	Date	Site	W/L	Score	Date	Site	W/L	Score
MTG	W	5-2	5/27	BLX	W	10-4	7/20	MTG	W	9-8
MTG	L/11	4-3	5/28	BLX	L	11-3	7/21	MTG	W	6-1
MTG	W	7-5	6/13	MTG	W	10-8	7/22	MTG	W	12-7
MTG	L	5-4	6/15	MTG	W	6-0	7/23	MTG	L	8-7
MTG	L/10	5-4	6/16 (G1)	MTG	L/7	11-4	9/12	BLX	W	11-7
MTG	W	15-8	6/16 (G2)	MTG	L/5	7-0	9/13	BLX	L	4-2
BLX	W	4-0	6/17	MTG	L	6-4	9/14	BLX	L	6-2
BLX	L	7-3	6/18	MTG	L	6-5	9/15	BLX	W	9-2
BLX	L	14-4	7/18	MTG	W	13-6	9/16	BLX	L	2-1
BLX	W/10	6-4	7/19	MTG	L	9-8	9/17	BLX	L	7-2
	MTG MTG MTG MTG MTG BLX BLX BLX BLX	MTG         W           MTG         L/11           MTG         L           MTG         L           MTG         W           BLX         L           BLX         L	MTG         W         5-2           MTG         L/11         4-3           MTG         W         7-5           MTG         L         5-4           MTG         W         15-8           BLX         W         4-0           BLX         L         7-3           BLX         L         14-4	MTG         W         5-2         5/27           MTG         L/11         4-3         5/28           MTG         W         7-5         6/13           MTG         L         5-4         6/15           MTG         L/10         5-4         6/16 (G1)           MTG         W         15-8         6/16 (G2)           BLX         W         4-0         6/17           BLX         L         7-3         6/18           BLX         L         14-4         7/18	MTG         W         5-2         5/27         BLX           MTG         L/11         4-3         5/28         BLX           MTG         W         7-5         6/13         MTG           MTG         L         5-4         6/15         MTG           MTG         L/10         5-4         6/16 (G1)         MTG           MTG         W         15-8         6/16 (G2)         MTG           BLX         W         4-0         6/17         MTG           BLX         L         7-3         6/18         MTG           BLX         L         14-4         7/18         MTG	MTG         W         5-2         5/27         BLX         W           MTG         L/11         4-3         5/28         BLX         L           MTG         W         7-5         6/13         MTG         W           MTG         L         5-4         6/15         MTG         W           MTG         L/10         5-4         6/16         MTG         L/7           MTG         W         15-8         6/16         G11         MTG         L/5           BLX         W         4-0         6/17         MTG         L         5           BLX         L         17-3         6/18         MTG         L         5           BLX         L         14-4         7/18         MTG         W	MTG         W         5-2         5/27         BLX         W         10-4           MTG         L/11         4-3         5/28         BLX         L         11-3           MTG         W         7-5         6/13         MTG         W         10-8           MTG         L         5-4         6/15         MTG         W         6-0           MTG         L/10         5-4         6/16 (G1)         MTG         L/7         11-4           MTG         W         15-8         6/16 (G2)         MTG         L/5         7-0           BLX         W         4-0         6/17         MTG         L         6-4           BLX         L         17-3         6/18         MTG         L         6-5           BLX         L         14-4         7/18         MTG         W         13-6	MTG         W         5-2         5/27         BLX         W         10-4         7/20           MTG         L/11         4-3         5/28         BLX         L         11-3         7/21           MTG         W         7-5         6/13         MTG         W         10-8         7/22           MTG         L         5-4         6/15         MTG         W         6-0         7/23           MTG         L/10         5-4         6/16 (G1)         MTG         L/7         11-4         9/12           MTG         W         15-8         6/16 (G2)         MTG         L/5         7-0         9/13           BLX         W         4-0         6/17         MTG         L         6-4         9/14           BLX         L         7-3         6/18         MTG         L         6-5         9/15           BLX         L         14-4         7/18         MTG         W         13-6         9/16	MTG         W         5-2         5/27         BLX         W         10-4         7/20         MTG           MTG         L/11         4-3         5/28         BLX         L         11-3         7/21         MTG           MTG         W         7-5         6/13         MTG         W         10-8         7/21         MTG           MTG         W         7-5         6/13         MTG         W         10-8         7/21         MTG           MTG         L         5-4         6/15         MTG         W         6-0         7/23         MTG           MTG         L/10         5-4         6/16 (G1)         MTG         L/7         11-4         9/12         BLX           MTG         W         15-8         6/16 (G2)         MTG         L/5         7-0         9/13         BLX           BLX         W         4-0         6/17         MTG         L         6-4         9/14         BLX           BLX         L         14-4         7/18         MTG         W         13-6         9/16         BLX	MTG         W         5-2         5/27         BLX         W         10-4         7/20         MTG         W           MTG         L/11         4-3         5/28         BLX         L         11-3         7/21         MTG         W           MTG         W         7-5         6/13         MTG         W         10-8         7/22         MTG         W           MTG         L         5-4         6/15         MTG         W         60-0         7/23         MTG         L           MTG         L/10         5-4         6/16 (G1)         MTG         L/7         11-4         9/12         BLX         W           MTG         W         15-8         6/16 (G2)         MTG         L/5         7-0         9/13         BLX         L           BLX         W         4-0         6/17         MTG         L         6-4         9/14         BLX         L           BLX         L         14-4         7/18         MTG         W         13-6         9/16         BLX         L

#### YEAR-BY-YEAR RESULTS

Year	Home	Road	Total
2023	5-7	9-9	14-16
2022	8-2	4-14	12-16
2021	4-8	2-10	6-18
2019	3-2	3-7	6-9
2018	3-2	7-3	10-5
2017	3-2	3-2	6-4
2016	1-4	3-2	4-6
2015	3-1	1-4	4-5

#### SERIES FACTS

At Biloxi	
	8, 4/8/18 15, 6/9/16
	15, 5/7/23 17, 6/9/16
•	E (00 E (00 (00 ( A )

Sweeps ...... 5/26-5/29/22 (4g) Swept.....3x, Last - 5/3-5/8/22 (6g)

#### 2024 SCHEDULE (30 GAMES)

Dates	Site
8/27-9/1	Biloxi
8/6-8/11	Montgomery
7/19-8/21	Biloxi
6/4-6/9	Montgomery
5/7-5/12	Biloxi
4/5-4/7	Biloxi

SHUCKERS HISTORY

BILOXI PRO BASEBALL

5	3		
1	5		
5	3	1.3	
-			

2006, 2007
DIVISION TITLES (2) 2006, 2007

NAME

Junior Caminero

Carson Williams

Curtis Mead

Xavier Isaac

Brayden Taylor

Osleivis Basabe

Adrian Santana

Yoniel Curet

NAME

Dominic Keegan

IN BASEBALL AMERICA'S TOP 100

Junior Caminero

Carson Williams

Curtis Mead

Xavier Isaac

Brayden Taylor

Shane Baz

Shane Baz

RANK

1

2

3

4

5

6

7

8

9

10

RANK

3

37

65

66

69

95

LEAGUE TITLES (2)

TOP 10 PROSPECTS (BASEBALL AMERICA)

POS

3B

SS

3B

RHP

1R

3B

SS

SS

С

RHP

POS

3B

SS

3B

RHP

1B

3B

FRONT

2023 IN REVIEW



#### PENSACOLA BLUE WAHOOS (MIAMI MARLINS)

South Division | Pensacola, FL | Est. 2012 | Affiliate since 2021 | 2023 Record: 79-57, T-1# South, Lost to TNS in Championship Series (2-0)

Blue Wahoos Stadium (o. 2012) 5.038 capacity LF - 342 | CF - 400 | RF - 335

351 West Cedar Street Pensacola, FL 850-934-8444 bluewahoos.com @BlueWahoosBBall

#### FIELD STAFF

staff, please visit bluewahoos.com.

Owners Quint Studer, Rishy Studer President Jonathan Griffith

Media Contact Erik Bremer ebremer@bluewahoos.com

Broadcasters Erik Bremer, Carter Bainbridge

LEAGUE TITLES (2) 2017. 2022

**DIVISION TITLES (3)** 2017, 2022, 2023

**TOP 10 PROSPECTS (BASEBALL AMERICA)** 

Coaching staff not announced at time of printing. For an updated

RANK	NAME	POS.
1	Noble Meyer	RHP
2	Max Meyer	RHP
3	Thomas White	LHP
4	Luis Cova	OF
5	Xavier Edwards	2B
6	Victor Mesa	OF
7	Yiddi Cappe	2B
8	Karson Milbrandt	RHP
9	Dax Fulton	LHP
10	Jacob Berry	3B
IU	Jacob Berry	38

IN BASEBALL AMERICA'S TOP 100			
RANK	NAME	POS.	
48	Noble Meyer	RHP	
89	Max Meyer	RHP	

#### MIAMI MARLINS MINOR LEAGUE SYSTEM

Triple-A Jacksonville Jumbo Shrimp (International League) Double-A Pensacola Blue Wahoos (Southern League) High-A Beloit Sky Carp (Midwest League) Single-A Jupiter Hammerheads (Florida State League) Rookie FCL Marlins (Florida Complex League) Rookie DSL Marlins (Dominican Summer League) Rookie DSL Miami (Dominican Summer League)

#### 2023 HEAD-TO-HEAD RESULTS (SHUCKERS LOST SERIES 17-12)

Date	Site	W/L	Score	Date	Site	W/L	Score	Date	Site	W/L	Score
4/11	BLX	W/10	7-6	6/3	BLX	L	11-2	8/3	PNS	W	7-4
4/13 (G1)	BLX	W/7	6-4	6/4	BLX	W	6-5	8/4	PNS	L	8-1
4/13 (G2)	BLX	L/7	6-2	7/4	PNS	W	8-5	8/5	PNS	L	4-3
4/14	BLX	W	7-1	7/5	PNS	L	3-1	8/6	PNS	L	11-6
4/15	BLX	L	7-1	7/6	PNS	W	10-4	8/22	BLX	L	10-3
4/16	BLX	L	4-2	7/7	PNS	L	10-3	8/23	BLX	L	11-2
5/30	BLX	W	3-2	7/8	PNS	W	10-9	8/24	BLX	L	4-3
5/31	BLX	L	4-3	7/9	PNS	L	10-8	8/25	BLX	L	6-4
6/1	BLX	L	8-6	8/1	PNS	W/10	9-6	8/26	BLX	W	6-2
6/2	BLX	W	10-7	8/2	PNS	L	12-9				

#### YEAR-BY-YEAR RESULTS

Year	Home	Road	Total
2023	7-10	5-7	12-17
2022	9-6	9-6	18-12
2021	5-7	7-11	12-18
2019	7-3	4-6	11-9
2018	7-3	4-6	11-9
2017	3-7	6-4	9-11
2016	7-3	5-10	12-13
2015	3-2	11-4	14-6

#### SERIES FACTS

Record9	9-95
At Biloxi	48-41
At Pensacola	51-54

Margin of Victory..... 8, 2x, Last - 8/5/21 Margin of Defeat.....9. 4x. Last - 8/23/23

Most Runs Scored...... 13, 4/8/22 Most Runs Allowed..11, 3x, Last - 8/23/23

Swept.....None

#### 2024 SCHEDULE (24 GAMES)

Dates	Site
7/23-7/28	Pensacola
6/25-6/30	Biloxi
5/28-6/2	Biloxi
4/23-4/28	Pensacola





## 2024 SHUCKERS

VFORMATION MEDIA

**MILWAUKEE** BREWERS

2023 Review

**DPPONENTS** 

SHUCKERS HISTORY



#### **ROCKET CITY TRASH PANDAS (LOS ANGELES ANGELS)**

Owner BallCorps, LLC

Broadcaster Josh Caray

North Division | Madison, AL | Est. 2020 | Affiliate since 2020 | 2023 Record: 58-80, Missed Playoffs

General Manager Garrett Fahrmann

Media Contact Logan Bourandas

media@trashpandasbaseball.com

Toyota Field (o. 2020) 7,000 capacity LF - 326 | CF - 400 | RF - 326

500 Trash Panda Way Madison, AL 256-325-1403 trashpandasbaseball.com @trashpandas

#### FIELD STAFF



Manager Andy Schatzley 3rd Season, RCT // 139-137. .504 3rd Season, Double-A // Same

Pitching Coach Michael Wuertz Asst. Pitching Coach Doug Henry Hitting Coach Joel Chimelis Coach Dann Bilardello Strength & Conditioning Coach David Robertson Athletic Trainer Dylan Culwell

#### LOS ANGELES ANGELS MINOR LEAGUE SYSTEM

Triple-A Salt Lake Bees (Pacific Coast League) Double-A Rocket City Trash Pandas (Southern League) High-A Tri-City Dust Devils (Northwest League) Single-A Inland Empire 66ers (California League) Rookie ACL Angels (Arizona Complex League) Rookie DSL Angels (Dominican Summer League)

TOP 10 PROSPECTS (BASEBALL AMERICA)			
RANK	NAME	POS.	
1	Nolan Schanuel	1B	
2	Nelson Rada	OF	
3	Caden Dana	RHP	
4	Kyren Paris	SS	
5	Sam Bachman	RHP	
6	Ben Joyce	RHP	
7	Barrett Kent	RHP	
8	Joswa Lugo	SS	
9	Jack Kochanowicz	RHP	
10	Denzar Guzman	SS	

LEAGUE TITLES (0)

**DIVISION TITLES (0)** 

None

None

IN BASEBALL AMERICA'S TOP 100				
RANK	NAME	POS.		
86	Nolan Schanuel	1B		

#### 2023 HEAD-TO-HEAD RESULTS (SHUCKERS WON SERIES 10-5)

Site	W/L	Score	Date	Site	W/L	Score	Date	Site	W/L	Score
RCT	L	9-2	4/23	RCT	W	7-3	5/13	BLX	L	2-1
RCT	W	7-1	5/10	BLX	W	6-2	5/14	BLX	L	6-4
RCT	L	5-3	5/11 (G1)	BLX	W/7	2-0	7/14	BLX	L	8-7
RCT	W/7	12-4	5/11 (G2)	BLX	W/7	9-1	7/15	BLX	W	1-0
RCT	W/7	8-0	5/12	BLX	W	7-0	7/16	BLX	W	7-3
	RCT RCT RCT	RCT L RCT W RCT L RCT W/7	RCT         L         9-2           RCT         W         7-1           RCT         L         5-3           RCT         W/7         12-4	RCT         L         9-2         4/23           RCT         W         7-1         5/10           RCT         L         5-3         5/11 (G1)           RCT         W/7         12-4         5/11 (G2)	RCT         L         9-2         4/23         RCT           RCT         W         7-1         5/10         BLX           RCT         L         5-3         5/11 (G1)         BLX           RCT         W/7         12-4         5/11 (G2)         BLX	RCT         L         9-2         4/23         RCT         W           RCT         W         7-1         5/10         BLX         W           RCT         L         5-3         5/11(61)         BLX         W/7           RCT         W/7         12-4         5/11(62)         BLX         W/7	RCT         L         9-2         4/23         RCT         W         7-3           RCT         W         7-1         5/10         BLX         W         6-2           RCT         L         5-3         5/11(61)         BLX         W/7         2-0           RCT         W/7         12-4         5/11(62)         BLX         W/7         9-1	RCT         L         9-2         4/23         RCT         W         7-3         5/13           RCT         W         7-1         5/10         BLX         W         6-2         5/14           RCT         L         5-3         5/11(61)         BLX         W/7         2-0         7/14           RCT         W/7         12-4         5/11(62)         BLX         W/7         9-1         7/14	RCT         L         9-2         4/23         RCT         W         7-3         5/13         BLX           RCT         W         7-1         5/10         BLX         W         6-2         5/14         BLX           RCT         L         5-3         5/11(61)         BLX         W/7         2-0         7/14         BLX           RCT         W/7         12-4         5/11(61)         BLX         W/7         9-1         7/15         BLX	RCT         L         9-2         4/23         RCT         W         7-3         5/13         BLX         L           RCT         W         7-1         5/10         BLX         W         6-2         5/14         BLX         L           RCT         L         5-3         5/11(61)         BLX         W/7         2-0         7/14         BLX         L           RCT         W/7         12-4         5/11(62)         BLX         W/7         9-1         7/15         BLX         W

YEAR-BY-YEAR RESULTS				
Year	Home	Road	Total	
2023	6-3	4-2	10-5	
2022	3-3	1-5	4-8	
2021	2-2	2-4	4-6	

SERIES FACTS
Record
Margin of Victory 12, 6/18/21 Margin of Defeat7, 4/18/23
Most Runs Scored
SweepsNone SweptNone

2024 SCHEDULE (18 GAMES)			
Dates	Site		
9/3-9/8	Rocket City		
7/30-8/4 Bilo			
6/18-6/23	Rocket City		

Site
Rocket City
Biloxi
Rocket City

SHUCKERS HISTORY

OPPONENTS

BILOXI PRO BASEBALL



FRONT

2024 Shuckers

MEDIA INFORMATION

BREWERS

2023 IN REVIEW



#### **TENNESSEE SMOKIES (CHICAGO CUBS)**

North Division | Kodak, TN | Est. 1921 | Affiliate since 2007 | 2023 Record: 75-62, 1st North, Southern League Champions

Broadcasters Mick Gillispie, Richie Juliano

smokiesonradio@yahoo.com

Smokies Stadium (o. 2000) 6,412 capacity LF - 330 | CF - 400 | RF - 320

3540 Line Drive Kodak, TN 865-286-2300 smokiesbaseball.com @smokiesbaseball

#### FIELD STAFF



Manager Lance Rymel 1st Season, TNS 1st Season, Double-A

Pitching Coach Jamie Vermilyea Asst. Pitching Coach Haney Haack Hitting Coach Rachel Folden Development Coach Derron Davis Strength & Conditioning Coach Jeses De La Sancha Athletic Trainer Aaron Clapp

#### **CINCINNATI REDS MINOR LEAGUE SYSTEM**

Triple-A Louisvilla Bats (International League) Double-A Chattanooga Lookouts (Southern League) High-A Dayton Dragons (Midwest League) Single-A Daytona Tortugas (Florida State League) Rookie ACL Reds (Arizona Complex League) Rookie DSL Reds (Dominican Summer League)

#### 2023 HEAD-TO-HEAD RESULTS (SHUCKERS WON SERIES 8-4)

Date	Site	W/L	Score	Date	Site	W/L	Score	Date	Site	W/L	Score
8/8	BLX	L	14-1	8/12	BLX	L	4-2	8/31	TNS	W	3-2
8/9	BLX	L	4-2	8/13	BLX	W	14-7	9/1	TNS	W	4-3
8/10	BLX	W	8-4	8/29	TNS	W/6	9-0	9/2	TNS	W	7-5
8/11	BLX	L	5-2	8/30	TNS	W	7-4	9/3	TNS	W	7-3

YEAR-BY-YEAR RESULTS					
Year	Home	Road	Total		
2023	2-4	6-0	8-4		
2022	3-3	2-4	5-7		
2021	3-1	3-3	6-4		
2019	3-2	5-0	8-2		
2018	5-0	2-3	7-3		
2017	3-2	1-4	4-6		
2016	3-2	2-3	5-5		
2015	2-3	3-2	5-5		

SERIES FACTS	
Record	

At Biloxi	
Margin of Victory	
Most Runs Scored14, 2x, Last - 8/13 Most Runs Allowed14, 8/8	, .

Sweeps ...... 3x. Last - 8/29-9/3/23 (6g) Swept.....None LEAGUE TITLES (4) 1974, 1978, 2004, 2023

**DIVISION TITLES (10)** 1974, 1978, 1984, 1993, 2004, 2009, 2010, 2011, 2022, 2023

#### TOP 10 PROSPECTS (BASEBALL AMERICA)

RANK	NAME	POS.
1	Pete Crow-Armstrong	OF
2	Cade Horton	RHP
3	Matt Shaw	SS
4	Michael Busch	3B
5	Owen Caissie	OF
6	Moises Ballesteros	С
7	Jordan Wicks	LHP
8	Kevin Alcantara	OF
9	Ben Brown	RHP
10	Jefferson Rojas	SS

#### IN BASEBALL AMERICA'S TOP 100

RANK	NAME	POS.
18	Pete Crow-Armstrong	0F
24	Cade Horton	RHP
31	Matt Shaw	SS
43	Michael Busch	3B
47	Owen Caissie	OF

2	GAMES)			
9/	3 1	INS	W	7-3
9/	2 1	INS	W	7-5
9/	1 1	INS	W	4-3

Dates	Site
6/11-6/16	Biloxi
4/30-5/5	Tennessee

SHUCKERS HISTORY



Owner Boyd Sports General Manager Tim Volk Media Contact Mick Gillispie

2024 SHUCKERS

NFORMATION MEDIA

**AILWAUKEE** BREWERS

2023 N REVIEW

OPPONENTS

# SHUCKERS HISTORY

## SHUCKERS ALL-TIME ROSTER (ALPHABETICAL)

FRONT OFFICE	<b>WCKU</b> SHUCK	ERS ALL-TIME I	ROSTER (ALPHA	BETICAL)		
чo					INF	2021-22
	Aguilar, Ryan	<u>A (9)</u> 0F/1B	2019-21	Coca, Yeison Collins, Isaac	INF/OF	2021-22
	#Albers, Matt	RHP	2013 21	Contreras, Luis	RHP	2019, 2021-23
	Andrews, Clayton	LHP/OF	2019, 2022	Cooper, Garrett	INF	2015-16
	Amaya, Luis	RHP	2023	Coulter, Clint	OF	2016-18
2024 Shuckers	Ames, Jeff	RHP	2018	Cousins, Jake	RHP	2021
024 ICKE	#Alexander, Jason		2023	Crawford, Leo	LHP	2021
SHU 2	Allemand, Blake	INF	2017-19			
	Alvarez, Alexander		2019		D (11)	0010
	Archer, Tristan	RHP	2016, 2018 <b>2015</b>	#Davies, Zach	RHP OF	2018 <b>2016-17</b>
	Arcia, Orlando #Ashby, Aaron	INF LHP	2015	<b>Davis, Johnny</b> DeMuth, Dustin	INF	2016-17
	Aviles Jr., Luis	SS	2023	Derby, Bubba	RHP	2010-17
NOL	Aviico Jii, Edio	00	2010 10	Devanney, Cam	INF	2021-22
MEDIA Information		B (22)		Diaz, Brent	С	2021-23
FOR	Baker, Robbie	RHP	2022-23	Dillard, Thomas	C/INF	2021-22
Z	Barnes, Jacob	RHP	2015-16	Diplan, Marcos	RHP	2018-19
	Barreda, Manny	RHP	2015	Diplan, Nattino	RHP	2018-19
	Barker, Luke	RHP	2019	Doston, Terence	OF	2022
	Barrios, Yhonathan		<b>2015</b> 2021	Dubon, Mauricio	INF	2017
Шs	Beckman, Cody Belisario, Johan	LHP RHP	2021		E (3)	
MILWAUKEE Brewers	Belza, Tom	INF	2016	Eitel, Derek	RHP	2015
ILW 3RE/	Bender, Anthony	RHP	2019	Erceg, Lucas	3B/RHP	2018, 2021-22
Σ	Bennett, Nick	LHP	2021-23	Ewing, Skyler	C	2019
	Benoit, Rodrigo	RHP	2019		F (10)	
	Berberet, Parker	С	2015-16	Fellhauer, Josh	OF	2015
	Berry, Quintin	OF	2018	Feliciano, Mario	C	2019
~	Betancourt, Javier		2016-17	*Fields, Daniel	OF	2015
2023 In review	<b>Bettinger, Alec</b> Black, Tyler	RHP 3B	<b>2019</b> 2023	File, Dylan Floyd, Taylor	RHP RHP	2019 2021-22
A RE	Bortnick, Tyler	INF	2023	Francis, Bowden	RHP	2019, 2021
=	Bowman, Kaleb	RHP	2023	Franklin, Nick	INF/OF/C	2018
	Bradley, Jed	LHP	2015-16	Frelick, Sal	OF	2022
	Brady, Ryan	RHP	2023	Friis, Tyler	INF	2021
	Brown, Daniel	LHP	2019	Fry, David	INF/C	2019*, 2021
S	Brown, Zack	RHP	2018, 2021		0 (10)	
IEN	Brown Jr., Eric	INF	2023	0	<u>G (12)</u>	0015 10
OPPONENTS	Bullock, Justin Burgos, Hiram	RHP RHP	2021-22 2015, 2017	<b>Gagnon, Drew</b> Gainey, Preston	rhp Rhp	<b>2015-16</b> 2016-17
O	Burnes, Corbin	RHP	2013, 2017 2017	Garcia, Gabriel	INF	2010-17
	Burnoo, oorbin		2017	Garcia, Rene	C	2016-17
		C (20)		Garcia, Omar	OF	2016
	Cabrera, Jhonnys	С	2021	Gasser, Robert	LHP	2022
ŝ	Caldwell, Bruce	INF	2019	Gatewood, Jake	INF	2017-19
ICKERS	Campbell, Noah	INF/OF	2022-23	Ghelfi, Mitch	C	2018
SHUCH	Cantrelle, Hayden	INF	2021	Gray Jr., Joe	OF	2023
~ ~	Castañeda, Victor Castillo, Daniel	INF	2022 2021	Green, Taylor Griep, Nate	inf Rhp	2015 2018-19
	Castillo, Jesus	RHP	2021	Grisham, Trent	OF	2018-19 2018-19
	Castro, Luis	INF	2021	Guerra, Junior	RHP	2017
	Chapman, Jaye	RHP	2015-16	o donna, sannor		2017
	Charles, Art	INF	2017		H (24)	
BILOXI PRO Baseball	Chirino, Harold	RHP	2022-23	Hader, Josh	LHP	2015-16
SEB	Choice, Michael	OF	2017	Hager, Jake	INF	2018
BIL BA	Chourio, Jackson	OF	2022-23	Hairston, Devin	INF	2019
	Clarke, Wes	INF/C	2022-23	Hall, Brooks	RHP	2015-16, 2021



Pg. 138 / 2024 BILOXI SHUCKERS MEDIA GUIDE SHUCKERS HISTORY

Hamilton, David Harber, Conor Hardy, Matt Hasler, Kent Heineman, Tyler Hellweg, Johnny Henderson, Jim Henry, Payton	INF RHP RHP C C RHP RHP C	2021 2018 2021-22 2022 2018 2015 2015 2015 2021
Herb, Tyler Hernandez, Arnalde Hintzen, J.T. Hissong, Travis Hitt, Robbie Hiura, Keston Holt, Gabe Horst, Jeremy Houle, Dustin Houser, Adrian Howell, Korry Hummel, Cooper	RHP PHP RHP RHP 2B INF LHP C RHP INF/OF OF OF	2022 2021-22 2017-22 2017 2021-22 2018 2021-22 2015 2016-18 2015-16, 2018 2021 2021 2021
	01	2013
	<u>  (1)</u>	0.017
lskenderian, George	INF	2017
	J (4)	
Jankins, Thomas Jarvis, Justin Johnson, Hobbs Jungmann, Taylor	RHP RHP LHP RHP	2018-19 2022-23 2015-16 2016-17
	K (7)	
Kahle, Nick Kirby, Nathan Knarr, Brandon #Knebel, Corey Kohlscheen, Stepher Kurcz, Aaron Kuntz, Brad	C LHP LHP RHP	2022-23 2021 2022-23 2018 2016 2019 2018
	1.640	
Lomboon Mitch	<u>L (11)</u>	2016
Lambson, Mitch LaTorre, Tyler Lazar, Max Lee, Brett Leonard, Patrick #Logan, Boone Longo, Mitch Lopez, Jason Lopez, Jorge Lujano, Jesus Luna, Carlos Lutz, Tristen	LHP C RHP LHP 18 LHP OF C <b>RHP</b> OF RHP OF	2016 2015 2023 2016 2019 2018 2021 2022-23 <b>2015-17</b> 2021 2021-22 2021-23
2002, 110001	0.	2021 20
Macias, Brandon Magnifico, Damien Martinez, Ernesto Marzec, Eric McDowell, Max	M (19) INF RHP C	2015-16 <b>2015</b> 2023 2015 2018-19

McFarland, Chris	INF	2016	FRONT
McGee, Ashton	INF	2022	
Medeiros, Kodi	LHP	2018	
Meeker, James	RHP	2022-23	
#Mejía, J.C.	RHP	2022	
Mejia, Natanael	С	2017	
Mejias, Christian	RHP	2023	
Middendorf, Ryan	RHP	2022-23	HS
Middlebrooks, Will	INF	2016	202 UC¥
+Miley, Wade	LHP	2018, 2023	2024 Shuckers
Misiorowski, Jacob		2023	05
Mitchell, Garrett	OF	2021-22	
Mojica, Johan	C INF	2018	
Monasterio, Andruw		2022 2018	
Moore, Dylan	INF/OF		₹
Murray, A.J.		2017	IF OF M
Murray, Ethan	INF	2022-23 2023	RM
Myers, Tobias	RHP	2023	MEDIA IFORMATIO
	N (2)		Z
Noriega, Gabriel	INF	2016-18	
Nottingham, Jacob	C	2016-17	
	0 (8)		B
Obispo, Wirfin	RHP	2015	MILWAUKEE BREWERS
Olczak, Jon	RHP	2018-19	/ER
O'Neill, Michael	OF	2019	sн
Orf, Nathan	INF	2015-16	
Ortega, Angel	INF	2016-17	
Ortega, Jorge	RHP	2015-16	
Ortiz, Luis	RHP	2016-18	
Otero, Andy	LHP	2021-22	Ξ
-	5 (0)		2023 N REVIEW
	P (9)	0001	IEW
Palma, Alexander	OF/DH	2021	
+Peralta, Freddy	RHP	2017	
#Peralta, Wily	RHP	2015	
Perdomo, Angel		2019	
Perrin, Jon	RHP	2016-18	0
Peterson, Stephen	lhp Of	2016 <b>2015-16</b>	PPC
Phillips, Brett		2013-18	)PPONENT
Ponce, Cody Poppe, Tanner	rhp Rhp	2017-18	NTS
горре, таппет	nnr	2013	
	Q (1)		
Quero, Jeferson	С	2023	
	R (16)		포 운
Ramirez, Nick	INF/LHP	2015-18	HISTO
Ramsey, Matt	RHP	2017	ORY
Rasmussen, Drew	RHP	2019	S
Ray, Corey	OF	2018-19, 2022	
Reed, Michael	OF	2015, 2017	
Reetz, Jakson	C/OF	2022	
Reynolds, Danny	RHP	2018	
Rijo, Wendell	INF	2017-18	BILOXI PR Basebal
Rincon, Junior	RHP	2016	EB/
Rios, Kekai	С	2021	L SO
Rivera, Yadiel	INF	2015	

FRONT OFFICE	Roache, Victor	OF	2015-17
FRI	Robinson, Cam	RHP	2021-23
	Rodriguez, Carlos D.	OF	2023
	Rodriguez, Carlos F.		2023
	Rodriguez, Wuilder	RHP	2017-18
	Roegner, Cameron	LHP	2018-19
	Rojas, Robie	С	2019
RS	Ross, Austin	RHP	2015
2024 Shuckers			
20 HUI	<u></u>	<u>S (21)</u>	0010 17
05	Salas, Javier	RHP	2016-17
	Sanchez, Miguel	RHP	2018
	#Santana, Domingo		2016
	Scott, Tayler	RHP	2016-17
z	Seferina, Darren	INF	2018
MEDIA Information	Segovia, Joantgel	OF	2019
EDI	Seidenberger, Trevor		2015
E OF	Seminaris, Adam	LHP C (1D	2023
Z	#Severino, Pedro	C/1B	2022
	Shaffer, Richie	INF/OF	2018
	Shaw, Nick	INF	2015-16
	Shook, T.J.	RHP	2022-23
ш	Small, Ethan	LHP	2021
IKEI	Smith, Gage	RHP	2016
MAL	Smith, Russell	LHP	2023
BBI	Smith, Shane	RHP	2023
-	#Smith, Will	LHP	2016
	Snow, Forrest	RHP	2017 2021
	Spanberger, Chad	OF/INF	
	Sparks, Lamar	OF RHP	2023
_	Spurlin, Tyler	OF	2016-17, 2019 <b>2017-18</b>
3 IEM	Stokes Jr., Troy Strzelecki, Peter	RHP	2017-18
202 REV	Strong, Mike	LHP	2015
Z	Supak, Trey	RHP	2018-19
	+Suter, Brent	LHP	2015, 2019
	· Sutci, Diciti	L.I.I.	2010, 2013
		T (6)	
	Taylor, Tyrone	OF	2015-17
TS	Thomas, Dillon	OF	2018-19
OPPONENTS	Thompson, Darrell	RHP	2023
Dd	Tillman, Daniel	RHP	2016
9	+Topa, Justin	RHP	2019, 2021
	Torres-Costa, Quintin	LHP	2017-18
	Turang, Brice	INF	2021
ŝ	Ilbon Joch	<u>U (3)</u> RHP	2010-10
BRY ER	Uhen, Josh		2016-18
STC	#Urías, Luis	INF	2022
동포	Uribe, Abner	RHP	2022
		V (5)	
	Valerio, Felix	INF/OF	2022-23
	Vennaro, Zach	RHP	2021-23
	Ventura, Angel	RHP	2016-18
гг 8	Viramontes, Martin		2015-16
XI P EBA			
ILO:			

#Vogt, Stephen	C W (15)	2018
Weener Tuler	RHP	2015
Wagner, Tyler		
#Wahl, Bobby	RHP	2021
Walters, Nash	RHP	2022
Wang, Wei-Chung	LHP	2016
Warren, Zavier	INF	2022-23
Webb, Braden	RHP	2018-19, 2021
Weisenburger, Adam	С	2015
Whitley, Garrett	OF	2022
Wiemer, Joey	OF	2022
Wilken, Brock	INF	2023
Wilkerson, Aaron	RHP	2017
Williams, Devin	RHP	2019
Williams, Taylor	RHP	2017
Wilson, Weston	INF	2018-19
Woodruff, Brandon		2010-19
,		
Wren, Kyle	OF	2015-16
	Y (1)	
Yeager, Justin	RHP	2023
-		
	Z (2)	
Zamora, Freddy	INF	2022-23
Zavolas, Noah	RHP	2021-22

#### KEY

BOLD - Played in Major Leagues \* - Only appeared in postseason # - Rehab Assignment + - Played for Shuckers as Minor League player and appeared on Rehab Assignment



2023 | 3B | TYLER BLACK

SHUCKE	RS ALL-TIME	ROSTER (NUMERICA	L)		
1(7)		7 (8)		Urias, Luis	2022
Shaw, Nick	2015	Fellhauer, Josh	2015	Zavolas, Noah	2022
Garcia, Omar	2016	Shaw, Nick	2016	Middendorf, Ryan	2022
Ray, Corey	2018, '22	Jungmann, Taylor	2016	Chourio, Jackson	2023
Caldwell, Bruce	2019	Betancourt, Javier	2017		
Erceg, Lucas	2021	Allemand, Blake	2018-19	12 (11)	
Holt, Gabe	2022	Gatewood, Jake	2019	Ross, Austin	2015
Frelick, Sal	2022	Crawford, Leo	2021	Houser, Adrian	2015, '18
Murray, Ethan	2023	Kahle, Nick	2022	DeMuth, Dustin	2010, 10
marray, Ethan	2020	Stanley, Nick (BC)	2022	Coulter, Clint	2010
2(7)		Statliey, Nick (DO)	2020	Diplan, Marcos	2017
Arcia, Orlando	2015	8 (7)		Kurcz, Aaron	2010
Ortega, Angel	2015	Weisenburger, Adam	2015	Ray, Corey	2013
Hager, Jake	2010-17	Phillips, Brett	2015	Aguilar, Ryan	2013
	2018	Stokes Jr., Troy	2010	Childs, Nick (PC)	2013
Aviles Jr., Luis	2018	Heineman, Tyler	2017	Walters, Nash	2021
Wilson, Weston				,	
Turang, Brice	2021	Rojas, Robie	2019	Chourio, Jackson	2022
Holt, Gabe	2022	Westbrook, Jamie	2021	Valerio, Felix	2023
Zamora, Freddy	2023	Diaz, Brent	2021-22	10 (0)	
וד) ר		Quero, Jeferson	2023	<u> </u>	0015
<u>3 (7)</u>	0015	0 (0)		Barreda, Manny	2015
Subero, Carlos (MGR)	2015	<u>9(9)</u>	0015	Guerrero, Mike (MGR)	2010-23
McFarland, Chris	2016	Phillips, Brett	2015	14 (14)	
Allemand, Blake	2017	Betancourt, Javier	2016	14 (14)	0045
Gatewood, Jake	2018	Iskenderian, George	2017	Ramirez, Nick	2015
Hinojosa, C.J.	2019	Rijo, Wendell	2017	Woodruff, Brandon	2016
Zavolas, Noah	2021	Houle, Dustin	2018	Jungmann, Taylor	2017
Mitchell, Garrett	2022	Hummel, Cooper	2019	Bortnick, Tyler	2017
Collins, Isaac	2023	Lutz, Tristen	2021	Gatewood, Jake	2017
4.00		McGee, Ashton	2022	Torres-Costa, Quintin	2018
4 (8)		Lopez, Jason	2022	Wilson, Weston	2018
Orf, Nate	2015-16	Sparks, Lamar	2023	Williams, Devin	2019
Garcia, Rene	2016			Olczak, Jon	2019
Smith, Gage	2016	10 (11)		Cousins, Jake	2021
Franklin, Nick	2018	Strong, Mike	2015	Coca, Yeison	2021
Ghelfi, Mitch	2018	Rivera, Yadiel	2015-16	Hamilton, David	2021
McDowell, Max	2018-19	Garcia, Rene	2016-17	Erceg, Lucas	2022
Castro, Luis	2021	Belza, Tom	2016	Baker, Robbie	2022
Devanney, Cam	2022	Dubon, Mauricio	2017	Campbell, Noah	2023
Kahle, Nick	2023	LeBouef, Al	2018 (HC)		
		O'Neill, Michael	2019	15 (6)	
5 (4)		Segovia, Joantgel	2019	Taylor, Tyrone	2015-17
Green, Taylor	2015	Fry, David	2021	Stokes Jr., Troy	2018
Wren, Kyle	2016	Zamora, Freddy	2022	Alvarez, Alexander	2019
Noriega, Gabriel	2016	Doston, Terence	2022	Henry, Payton	2021
Chuckie Caufield (HC)	2017-23	Rodriguez, Carlos D.	2023	Dillard, Thomas	2021
		÷ · ·		Valerio, Felix	2022
6 (8)		11 (12)		Jarvis, Justin	2023
Roache, Victor	2015, 2017	Wren, Kyle	2015	Brady, Ryan	2023
Noriega, Gabriel	2017	Johnson, Hobbs	2016		
Grisham, Trent	2018-19	Scott, Tayler	2016		
Benoit, Rodrigo	2019	DeMuth, Dustin	2017		
O'Neill, Michael	2019	Rijo, Wendell	2018		
Aguilar, Ryan	2013	Noriega, Gabriel	2018		
Campbell, Noah	2021	Aviles Jr., Luis	2019		
Murray, Ethan	2022	Castillo. Daneil	2019		
mailay, Ethall	2022	Otero, Andy	2021		
		otero, Anuy	2021		



Front

2024 Shuckers

MEDIA INFORMATION

MILWAUKEE BREWERS

2023 In Review

OPPONENTS

Shuckers History

CE NI	16 (8)		Wang, Wei-Chung	2016	Wiemer, Joey	2022
FRONT OFFICE	Guerrero, Sandy (HC)	2015-17	Houle, Dustin	2017	Warren, Zavier	2022
-0	Medeiros, Kodi	2018	Miley, Wade	2018	Schierholz, Will (PC)	2023
	Barker, Luke	2019	Mojica, Johan	2018		
	Hairston, Devin	2019	Francis, Bowden	2019	27 (8)	
	Hardy, Matt	2021	Hintzen, J.T.	2021	Macias, Brandon	2015
	Contreras, Luis	2022	Lutz, Tristen	2022	Roache, Victor	2016
ŝ	Robinson, Cam	2022	Rodriguez, Carlos F.	2023	Nottingham, Jacob	2016-17
24 KEF	Andrews, Clayton	2022			File, Dylan	2019
2024 Shuckers	Ashby, Aaron	2023	22 (9)		Francis, Bowden	2021
S	Misiorowski, Jacob	2023	LaTorre, Tyler	2015	Howell, Korry	2021
	Seminaris, Adam	2023	Perrin, Jon	2016	Reetz, Jakson	2022
			Middlebrooks, Will	2016	Jarvis, Justin	2022
	17 (8)		Ortiz, Luis	2018	Shook, TJ	2023
~	Reed, Michael	2015	Davies, Zach	2018		
MEDIA Information	Hader, Josh	2015-16	Santin, Danny (HC)	2019	28 (7)	
EDI	Davis, Johnny	2016-17	Garcia, Gabriel	2021	Lopez, Jorge	2015-17
FOR	Erceg, Lucas	2018	Herb, Tyler	2022	Roache, Victor	2016
Z	Belisario, Johan	2019	Contreras, Luis	2022	Shaffer, Richie	2018
	Contreras, Luis	2021	Meeker, James	2023	Lujano, Jesus	2021
	Cantrelle, Hayden	2021	00 (7)		Floyd, Taylor	2022
	Hitt, Robbie	2022	<u>23 (7)</u>	0015	Ray, Corey	2022
ш	Warren, Zavier	2023	Barnes, Jacob	2015	Gasser, Robert	2022
ERS	18 (7)		Wang Wei-Chung	2016	Lopez, Jason	2023
WAI		2015-16	Choice, Michael	2017 2018	29 (7)	
MILWAUKEE Brewers	Viramontes, Martin Barnes, Jacob	2010-18	Brown, Zack Spurlin, Tyler	2018	Johnson, Hobbs	2015
	Moore, Dylan	2010	Hitt, Robbie	2019	Orf, Nate	2015-16
	Hiura, Keston	2018	Reimer, JJ (DC)	2021	Gagnon, Drew	2013-10
	Diplan, Marcos	2019	Myers, Tobias	2023	Roegner, Cam	2018
	Strzelecki. Peter	2021	Myers, robids	LOLO	Brown. Daniel	2019
3	Bennett, Nick	2022-23	24(7)		Robinson, Cam	2021
2023 Review	, -		Suter, Brent	2015	Chirino, Harold	2022-23
20 IN RE	19 (10)		Reed, Michael	2015	Brown Jr., Eric	2023
=	Eitel, Derek	2015	Ramirez, Nick	2016		
	Peterson, Stephen	2016	Williams, Taylor	2017		
	Burgos, Hiram	2017	Griep, Nate	2018-19		
	Derby, Bubba	2017	Vennaro, Zach	2021	Poppe, Tanner	2015
	Miley, Wade	2018	Childs, Nick (PC)	2022	Cooper, Garrett	2016
NTS	Seferina, Darren	2018	Baker, Robbie	2023	Gainey, Preston	2016
OPPONENTS	Harber, Conor	2018	05 (0)		Burnes, Corbin	2017
Idd	Kirby, Nathan	2021	25 (9)		Gainey, Preston	2017
0	Mitchell, Garrett	2021	Marzec, Eric	2015	Webb, Braden	2018-21
	Hernandez, Arnaldo		Seidenberger, Trevor		Uribe, Abner	2022
		2022	0	2015	0 V-!	0000
	Thompson, Darrell	2023	Barrios, Yhonathan	2015	Coca, Yeison	2022
			Barrios, Yhonathan Reed, Michael	2015 2017	Amaya, Luis	2023
s,	Thompson, Darrell Robinson, Cam	2023	Barrios, Yhonathan Reed, Michael Reynolds, Danny	2015 2017 2018	,	
KERS ORY	Thompson, Darrell Robinson, Cam 20 (6)	2023 2023	Barrios, Yhonathan Reed, Michael Reynolds, Danny Thomas, Dillon	2015 2017 2018 2019	Amaya, Luis Uribe, Abner	2023
IUCKERS IISTORY	Thompson, Darrell Robinson, Cam <u>20 (6)</u> Hall, Brooks	2023 2023 2015	Barrios, Yhonathan Reed, Michael Reynolds, Danny Thomas, Dillon Small, Ethan	2015 2017 2018 2019 2021	Amaya, Luis Uribe, Abner 31 (9)	2023 2023
SHUCKERS HISTORY	Thompson, Darrell Robinson, Cam <u>20 (6)</u> Hall, Brooks Olczak, Jon	2023 2023 2015 2015 2018	Barrios, Yhonathan Reed, Michael Reynolds, Danny Thomas, Dillon Small, Ethan Brown, Zack	2015 2017 2018 2019 2021 2021	Amaya, Luis Uribe, Abner <u>31 (9)</u> Gagnon, Drew	2023 2023 2015
SHUCKERS HISTORY	Thompson, Darrell Robinson, Cam <u>20 (6)</u> Hall, Brooks Olczak, Jon Leonard, Patrick	2023 2023 2015 2018 2019	Barrios, Yhonathan Reed, Michael Reynolds, Danny Thomas, Dillon Small, Ethan Brown, Zack Luna, Carlos	2015 2017 2018 2019 2021 2021 2022	Amaya, Luis Uribe, Abner <u>31 (9)</u> Gagnon, Drew Kohlscheen, Stephen	2023 2023 2015 2015 2016
SHUCKERS HISTORY	Thompson, Darrell Robinson, Cam <u>20 (6)</u> Hall, Brooks Olczak, Jon Leonard, Patrick Friis, Tyler	2023 2023 2015 2018 2019 2021	Barrios, Yhonathan Reed, Michael Reynolds, Danny Thomas, Dillon Small, Ethan Brown, Zack Luna, Carlos Yeager, Justin	2015 2017 2018 2019 2021 2021 2022 2022 2023	Amaya, Luis Uribe, Abner <u>31 (9)</u> Gagnon, Drew Kohlscheen, Stephen Scott, Tayler	2023 2023 2015 2016 2017
SHUCKERS HISTORY	Thompson, Darrell Robinson, Cam <u>20 (6)</u> Hall, Brooks Olczak, Jon Leonard, Patrick Friis, Tyler Holt, Gabe	2023 2023 2015 2018 2019 2021 2021	Barrios, Yhonathan Reed, Michael Reynolds, Danny Thomas, Dillon Small, Ethan Brown, Zack Luna, Carlos	2015 2017 2018 2019 2021 2021 2022	Amaya, Luis Uribe, Abner <u>31 (9)</u> Gagnon, Drew Kohlscheen, Stephen Scott, Tayler Uhen, Josh	2023 2023 2015 2016 2017 2018
	Thompson, Darrell Robinson, Cam <u>20 (6)</u> Hall, Brooks Olczak, Jon Leonard, Patrick Friis, Tyler	2023 2023 2015 2018 2019 2021 2021 2021 2022	Barrios, Yhonathan Reed, Michael Reynolds, Danny Thomas, Dillon Small, Ethan Brown, Zack Luna, Carlos Yeager, Justin	2015 2017 2018 2019 2021 2021 2022 2022 2023	Amaya, Luis Uribe, Abner <u>31 (9)</u> Gagnon, Drew Kohlscheen, Stephen Scott, Tayler Uhen, Josh Bettinger, Alec	2023 2023 2015 2016 2017 2018 2019
	Thompson, Darrell Robinson, Cam <u>20 (6)</u> Hall, Brooks Olczak, Jon Leonard, Patrick Friis, Tyler Holt, Gabe Vennaro, Zach	2023 2023 2015 2018 2019 2021 2021	Barrios, Yhonathan Reed, Michael Reynolds, Danny Thomas, Dillon Small, Ethan Brown, Zack Luna, Carlos Yeager, Justin Bowman, Kaleb	2015 2017 2018 2019 2021 2021 2022 2022 2023	Amaya, Luis Uribe, Abner <u>31 (9)</u> Gagnon, Drew Kohlscheen, Stephen Scott, Tayler Uhen, Josh	2023 2023 2015 2016 2017 2018
	Thompson, Darrell Robinson, Cam <u>20 (6)</u> Hall, Brooks Olczak, Jon Leonard, Patrick Friis, Tyler Holt, Gabe Vennaro, Zach Lutz, Tristen	2023 2023 2015 2018 2019 2021 2021 2021 2022 2023	Barrios, Yhonathan Reed, Michael Reynolds, Danny Thomas, Dillon Small, Ethan Brown, Zack Luna, Carlos Yeager, Justin Bowman, Kaleb	2015 2017 2018 2019 2021 2021 2022 2023 2023	Amaya, Luis Uribe, Abner <u>31 (9)</u> Gagnon, Drew Kohlscheen, Stephen Scott, Tayler Uhen, Josh Bettinger, Alec Diaz, Brent	2023 2023 2015 2016 2017 2018 2019 2021
	Thompson, Darrell Robinson, Cam <u>20 (6)</u> Hall, Brooks Olczak, Jon Leonard, Patrick Friis, Tyler Holt, Gabe Vennaro, Zach Lutz, Tristen Seminaris, Adam <u>21 (8)</u>	2023 2023 2015 2018 2019 2021 2021 2022 2023 2023 2023	Barrios, Yhonathan Reed, Michael Reynolds, Danny Thomas, Dillon Small, Ethan Brown, Zack Luna, Carlos Yeager, Justin Bowman, Kaleb <u>26 (6)</u> Burgos, Hiram Lee, Brett Kuntz, Brad	2015 2017 2018 2019 2021 2021 2022 2023 2023 2023 2023	Amaya, Luis Uribe, Abner Gagnon, Drew Kohlscheen, Stephen Scott, Tayler Uhen, Josh Bettinger, Alec Diaz, Brent Derby, Bubba Hintzen, J.T. Whitley, Garrett	2023 2023 2015 2016 2017 2018 2019 2021 2021 2022 2022
BILOXI PRO SHUCKERS BASEBALL HISTORY	Thompson, Darrell Robinson, Cam 20 (6) Hall, Brooks Olczak, Jon Leonard, Patrick Friis, Tyler Holt, Gabe Vennaro, Zach Lutz, Tristen Seminaris, Adam	2023 2023 2015 2018 2019 2021 2021 2021 2022 2023	Barrios, Yhonathan Reed, Michael Reynolds, Danny Thomas, Dillon Small, Ethan Brown, Zack Luna, Carlos Yeager, Justin Bowman, Kaleb <u>26 (6)</u> Burgos, Hiram Lee, Brett	2015 2017 2018 2019 2021 2021 2022 2023 2023 2023 2023	Amaya, Luis Uribe, Abner Gagnon, Drew Kohlscheen, Stephen Scott, Tayler Uhen, Josh Bettinger, Alec Diaz, Brent Derby, Bubba Hintzen, J.T.	2023 2023 2015 2016 2017 2018 2019 2021 2021 2021 2022



37 (5)	
Hook, Chris (PC) Sanchez, Miguel Roegner, Cameron	2015-17 2018 2019
Rios, Kekai Hardy, Matt 38 (6)	2021 2022
Peralta, Wily Hall, Brooks Wilkerson, Aaron	2015 2016 2017
Ventura, Angel Bullock, Justin Meeker, James Martinez, Ernesto	2018 2021 2022 2023
39 (6)	
Ortega, Jorge Uhen, Josh Rodriguez, Wuilder Bender, Anthony Ortega, Jorge (Coach) Shook, T.J.	2015-16 2017 2018 2019 2021 2022
40 (10)	
Fields, Daniel Lambson, Mitch Guerra, Junior Torres-Costa, Quintin Ventura, Angel Coulter, Clint Perdomo, Angel Feliciano, Mario Castillo, Jesus Hasler, Kent	2015 2016 2017 2017 2017 2018 2019 2019 2021 2022
Wilken, Brock	2023
41(5)	
Spurlin, Tyler Hissong, Travis Rodriguez, Wuilder Ponce, Cody Knarr, Brandon Smith, Russell	2016-17 2017 2017 2019 2022 2023
42 (RETIRED) Robinson, Jackie	]
43 (3) Bradley, Jed Westbrook, Jamie Severino, Pedro	2015 2021 2022
44 [7] Henderson, Jim Salas, Javier Coulter, Clint Ponce, Cody Wahl, Bobby Floyd, Taylor	2015 2016-17 2016 2017-18 2021 2021

Castañeda, Victor Spence, Josh (BC) Moeller, Paul (BC)	2022 2023 2023
45 (4)	
Santana, Domingo	2016
Peralta, Freddy Spanberger, Chad	2017 2021
Mejia, J.C.	2022
- <b>,</b> -,	
46 (4)	
Obispo, Wirfin Perrin, Jon	2015 2017-18
Knebel, Corey	2017-18
Dillard, Thomas	2022
47 (2)	0015
Horst, Jeremy Charles, Art	2015 2017
Undries, Art	2017
48 (3)	
Rincon, Junior	2016
Snow, Forrest	2017
Luna, Carlos	2021
Severino, Pedro	2022
49 (1)	
Topa, Justin	2021
Middendorf, Ryan	2023
50 (2)	
Chavarria, Dave (PC)	2018
Diaz, Brent	2023
52 (2)	
Milacki, Bob (PC)	2019
Clarke, Wes	2022
53 (1)	
Albers, Matt	2018
E 4 (4)	
54 (1)	0010
Contreras, Luis	2019
55 (1)	
Fry, David	2019
01 (1)	
<u>81 (1)</u> Smith. Will	2016
Sittiuti, Will	2010

Shuckers History



Front

2024 Shuckers

MEDIA INFORMATION

MILWAUKEE BREWERS

2023 In Review

FRONT OFFICE	SHUCKERS ALL-TIME COA	CHING STAF	-
뜬땅	CHOCKENC ALL TIME OCA		
	MANAGER (2)		HITTING COACH (4)
	Subero, Carlos	2015	Guerrero, Sandy
	Guerrero, Mike	2016-23	LeBoeuf, Al
			Santin, Danny
	PITCHING COACH (5)		Caufield, Chuckie
RS	Hook, Chris	2015-17	
2024 JCKE	Chavarria, Dave	2018	DEVELOPMENT COACH (2)
2024 Shuckers	Milacki, Bob	2019	Reimer, J.J.
s	Childs, Nick	2021-22	Correa, Christian
	Schierholz, Will	2023	
			TRAINER (6)
	BULLPEN COACH (4)		Patera, Steve
~	Ortega, Jorge	2021	Creighton, Kevan
	O'Neal, Michael	2022	Bodenhamer, Jeff
MEDIA ORMATI	Spence, Josh	2023	Paxon, Jeff
MEDIA NFORMATION	Moeller, Paul	2023	Deal, Matt
Z			Staehling, Andrew
	STRENGTH COACH (3)		
	Dine, Nate	2015-19	

2015-17 2018 2019 2021-23

2022 2023



2021

2022-23

OPPONENTS



Morriss, Jason Kastelan, Grant

hack
(00)

# SINGLE-SEASON FRANCHISE HIGHS & LOWS

					m -
BATTING	HIGH	YEAR(S)	LOW	YEAR(S)	
Average	.255	2023	.230	2021	
Runs	756	2023	471	2016	
Hits	1,150	2023	852	2021	
Doubles	234	2022	166	2021	\$
Triples	35	2015	13	2022	2024 Shuckers
Home Runs	154	2022	56	2015	CKE
RBI	695	2023	437	2016	RS
Walks	671	2023	387	2021	
Strikeouts	1,250	2019	878	2015	
Stolen Bases	214	2023	84	2021	
Caught Stealing	65	2023	33	2018	
At-Bats	5,300	2023	3,698	2021	Z
	- ,				FORM
PITCHING	HIGH	YEAR(S)	LOW	YEAR(S)	MEDIA INFORMATION
ERA	4.67	2022	3.19	2017	
Complete Games	5	2017	0	2021	~
Shutouts	16	2019	5	2022	
Saves	48	2018	22	2021	
Innings Pitched	1,214.1	2016	972.0	2021	
Hits Allowed	1,176	2022	899	2021	B ≦
Runs Allowed	687	2022	490	2015	LW/
Earned Runs Allowed	609	2022	428	2017	MILWAUKEE BREWERS
Home Runs Allowed	161	2023	74	2016	E S
Hit Batsmen	93	2022	51	2017	
Walks Allowed	539	2022	388	2021	
Strikeouts	1,361	2023	1,075	2015	
Wild Pitches	102	2017	68	2021	
Average Against	.259	2022	.219	2019	_
					N R N
GENERAL	HIGH	YEAR(S)	LOW	YEAR(S)	2023 IN REVIEW
Wins	82	2019	45	2021	E
Losses	69	2021	57	2019	
Winning Percentage	.590	2019	.395	2021	
Home Wins	47	2018	23	2021	
Home Losses	35	2017	23	2018	
Road Wins	40	2015, 2023	22	2021	
Road Losses	40	2013, 2023	29	2015, 2023	JPP
Extra-Inning Games	24	2022	29	2013, 2023	OPPONENTS
Extra-Inning Wins	13	2017	1	2021	IN
Extra-Inning Wins Extra-Inning Losses	13	2017	2	2021	s
8	50	2017	33		
One-Run Games	50 28		33 11	2019 2021	
One-Run Wins		2015, 2018			1
One-Run Losses	25	2017, 2022	14	2019	
Walk-Off Wins	12	2022	4	2016, 2021	표 운
Errors	132	2018	90	2021	SHUCK HISTO

Front

SHUCKERS HISTORY





FRONT OFFICE

2024 Shuckers

MEDIA INFORMATION

MILWAUKEE Brewers

2023 In review

OPPONENTS

SHUCKERS HISTORY

BILOXI PRO Baseball

# SINGLE-SEASON FRANCHISE RECORDS (BATTING)

301         Patrick Leonard, 2019         134         Tyrone Taylor, 2016         512         Orlando Arci           .291         Carlos D. Rodriguez, 2023         133         Johnny Davis, 2017         510         Jackson Chouri           .280         Jackson Chourio, 2023         131         Nick Ramirez, 2015         505         Johnny Dav           .280         Jackson Chourio, 2023         131         Nick Ramirez, 2015         505         Johnny Dav           .291         C.J. Hinojosa, 2019         Dillon Thomas, 2019         471         Angel Orteg           .280         Jackson Chourio, 2023         143         Jackson Chourio, 2023         32         Corey Ra           .34         Jackson Chourio, 2023         143         Jackson Chourio, 2023         32         Corey Ra           .74         Orlando Arcia, 2015         133         Johnny Davis, 2017         29         Thomas Dillari           .70         Weston Wilson, 2019         119         Dillon Thomas, 2019         26         Nathan Dr           .70         Tyler Black, 2023         27         Corey Ray, 2018         28         Cam Devanne           .71         Corey Ray, 2018         26         Wes Clarke, 2023         80         Wes Clark           .71	AVERAGE		GAMES		AT-BATS	
L291         Carlos D. Rodriguez, 2023         133         Johnny Davis, 2017         510         Jackson Chouri           .280         Jackson Chourio, 2023         131         Nick Ramirez, 2015         505         Johnny Davis, 2017           .280         Jackson Chourio, 2023         131         Nick Ramirez, 2015         505         Johnny Davis, 2019           RUNS         HITS         DOUBLES         37         Orlando Arcia, 2015         32         Corey Ray, 2018           84         Jackson Chourio, 2023         143         Jackson Chourio, 2023         32         Corey Ra           74         Orlando Arcia, 2015         133         Johnny Davis, 2017         29         Thomas Dillar           70         Weston Wilson, 2019         119         Dillon Thomas, 2019         26         Nathan Or           71         Corey Ray, 2018         27         Corey Ray, 2018         28         Cam Devanne           70         Weston Wilson, 2019         119         Dillon Thomas, 2019         26         Nathan Or           71         Corey Ray, 2018         27         Corey Ray, 2018         89         Jackson Chouri           7         Corey Ray, 2018         22         Jackson Chourio, 2023         74         Corey Ray <t< th=""><th>.307</th><th>Orlando Arcia, 2015</th><th>135</th><th>Corey Ray, 2018</th><th>532</th><th>Corey Ray, 2018</th></t<>	.307	Orlando Arcia, 2015	135	Corey Ray, 2018	532	Corey Ray, 2018
280         Jackson Chourio, 2023 C.J. Hinojosa, 2019         131         Nick Ramirez, 2015 Dillon Thomas, 2019         505         Johnny Dav           RUNS         HITS         DOUBLES           86         Corey Ray, 2018         157         Orlando Arcia, 2015         37         Orlando Arcia, 2015           84         Jackson Chourio, 2023         143         Jackson Chourio, 2023         32         Corey Ray, 2018           74         Orlando Arcia, 2015         133         Johnny Davis, 2017         29         Thomas Dillard           70         Weston Wilson, 2019         119         Dillon Thomas, 2019         26         Nathan Di           70         Weston Wilson, 2019         119         Dillon Thomas, 2019         26         Nathan Di           71         Corey Ray, 2018         27         Corey Ray, 2018         89         Jackson Chourio, 2023           7         Corey Ray, 2015         22         Jackson Chourio, 2023         74         Corey Ray, 2018           8         Tyler Black, 2023         26         Wes Clarke, 2023         80         Wes Clarke, 2023           7         Corey Ray, 2018         22         Jackson Chourio, 2023         74         Corey Ray, 2018           6         Troy Stokes Jr., 2018	.301	Patrick Leonard, 2019	134	Tyrone Taylor, 2016	512	Orlando Arcia, 2015
C.J. Hinojosa, 2019Dillon Thomas, 2019471Angel OrtegRUNS86Corey Ray, 2018157Orlando Arcia, 201537Orlando Arcia84Jackson Chourio, 2023143Jackson Chourio, 202332Corey Ra74Orlando Arcia, 2015133Johnny Davis, 201729Thomas Dillar70Weston Wilson, 2019119Dillon Thomas, 201926Nathan Or70Weston Wilson, 2019119Dillon Thomas, 201926Nathan Or70Tyler Black, 202326Wes Clarke, 202380Wes Clark7Corey Ray, 201822Jackson Chourio, 202374Corey Ra8Tyler Black, 202326Wes Clarke, 202380Wes Clark7Corey Ray, 201822Jackson Chourio, 202374Corey Ra6Troy Stokes Jr., 2018Jakson Reetz, 202271Dillon Thomas, 201906Troy Stokes Jr., 201820Carm Devanney, 202269Orlando Arci0Dillon Thomas, 201920Carm Devanney, 202269Orlando Arci	.291	Carlos D. Rodriguez, 2023	133	Johnny Davis, 2017	510	Jackson Chourio, 2023
RUNS         HITS         DOUBLES           86         Corey Ray, 2018         157         Orlando Arcia, 2015         37         Orlando Arcia           84         Jackson Chourio, 2023         143         Jackson Chourio, 2023         32         Corey Ray           74         Orlando Arcia, 2015         133         Johnny Davis, 2017         29         Thomas Dillari           70         Weston Wilson, 2019         119         Dillon Thomas, 2019         26         Nathan Or           70         Weston Wilson, 2023         27         Corey Ray, 2018         28         Cam Devanne           70         Weston Wilson, 2019         119         Dillon Thomas, 2019         26         Nathan Or           70         Tyler Black, 2023         26         Wes Clarke, 2023         80         Wes Clarke           7         Corey Ray, 2018         26         Wes Clarke, 2023         80         Wes Clarke           7         Corey Ray, 2018         22         Jackson Chourio, 2023         74         Corey Ray           6         Troy Stokes Jr., 2018         Jakson Reetz, 2022         71         Dillon Thomas         Orlando Arci           Johnny Davis, 2017         20         Cam Devanney, 2022         69         Orlando Arci	.280	Jackson Chourio, 2023	131	Nick Ramirez, 2015	505	Johnny Davis, 2017
B6         Corey Ray, 2018         157         Orlando Arcia, 2015         37         Orlando Arcia           84         Jackson Chourio, 2023         143         Jackson Chourio, 2023         32         Corey Ray           74         Orlando Arcia, 2015         133         Johnny Davis, 2017         29         Thomas Dillard           70         Weston Wilson, 2019         119         Dillon Thomas, 2019         26         Nathan Or           70         Weston Wilson, 2019         119         Dillon Thomas, 2019         26         Nathan Or           70         Weston Wilson, 2019         127         Corey Ray, 2018         28         Cam Devanne           70         Weston Wilson, 2019         119         Dillon Thomas, 2019         26         Nathan Or           71         Corey Ray, 2018         26         Wes Clarke, 2023         80         Wes Clarke           7         Corey Ray, 2015         22         Jackson Chourio, 2023         74         Corey Ray           6         Troy Stokes Jr., 2018         Jakson Reetz, 2022         71         Dillon Thomas           Johnny Davis, 2017         20         Cam Devanney, 2022         69         Orlando Arci           Dillon Thomas, 2019         20         Cam Devanney, 202		C.J. Hinojosa, 2019		Dillon Thomas, 2019	471	Angel Ortega, 2017
B4         Jackson Chourio, 2023         143         Jackson Chourio, 2023         32         Corey Ra           74         Orlando Arcia, 2015         133         Johnny Davis, 2017         29         Thomas Dillard           70         Weston Wilson, 2019         119         Dillon Thomas, 2019         26         Nathan Or           70         Weston Wilson, 2019         119         Dillon Thomas, 2019         26         Nathan Or           70         Tyler Black, 2023         26         Weston Chourio, 2023         89         Jackson Chourio           70         Corey Ray, 2018         27         Corey Ray, 2018         89         Jackson Chourio           7         Corey Ray, 2018         26         Wes Clarke, 2023         80         Wes Clarke           7         Corey Ray, 2018         22         Jackson Chourio, 2023         74         Corey Ray           6         Troy Stokes Jr., 2018         Jakson Reetz, 2022         71         Dillon Thomas           Johnny Davis, 2017         20         Cam Devanney, 2022         69         Orlando Arci           Dillon Thomas, 2019         20         Cam Devanney, 2022         69         Orlando Arci	RUNS		HITS		DOUBLES	
Triples         HOME RUNS         RBI           8         Tyler Black, 2023         26         West Clarke, 2023         80         Wes Clarke, 2023         74         Corey Ray, 2018         20         Claru Devanney, 2022	86	Corey Ray, 2018	157	Orlando Arcia, 2015	37	Orlando Arcia, 2015
Troy Stokes Jr., 2018         127         Corey Ray, 2018         28         Cam Devanne           70         Weston Wilson, 2019         119         Dillon Thomas, 2019         26         Nathan Or           70         Tyler Black, 2023         119         Dillon Thomas, 2019         26         Nathan Or           8         Tyler Black, 2023         27         Corey Ray, 2018         89         Jackson Chouri           7         Corey Ray, 2018         26         Wes Clarke, 2023         80         Wes Clarke           6         Troy Stokes Jr., 2018         Jackson Chourio, 2023         74         Corey Ray           6         Troy Stokes Jr., 2018         Jakson Reetz, 2022         71         Dillon Thomas           Johnny Davis, 2017         20         Cam Devanney, 2022         69         Orlando Arci	84	Jackson Chourio, 2023	143	Jackson Chourio, 2023	32	Corey Ray, 2018
TRIPLES     HOME RUNS     RBI       8     Tyler Black, 2023     26     Nathan Origonal       7     Corey Ray, 2018     27     Corey Ray, 2018     89     Jackson Chourin       7     Corey Ray, 2018     26     Wes Clarke, 2023     80     Wes Clarke, 2023       6     Troy Stokes Jr., 2018     Jackson Chourin, 2023     74     Corey Ray, 2018       Johnny Davis, 2017     20     Cam Devanney, 2022     69     Orlando Arci	74	Orlando Arcia, 2015	133	Johnny Davis, 2017	29	Thomas Dillard, 2022
Tyler Black, 2023       TRIPLES     RBI       8     Tyler Black, 2023     27     Corey Ray, 2018     89     Jackson Chouri       7     Corey Ray, 2018     26     Wes Clarke, 2023     80     Wes Clark       0rlando Arcia, 2015     22     Jackson Chourio, 2023     74     Corey Ray, 2018       6     Troy Stokes Jr., 2018     Jakson Reetz, 2022     71     Dillon Thoma       Johnny Davis, 2017     20     Cam Devanney, 2022     69     Orlando Arc		Troy Stokes Jr., 2018	127	Corey Ray, 2018	28	Cam Devanney, 2022
TRIPLESHOME RUNSRBI8Tyler Black, 202327Corey Ray, 201889Jackson Chouri7Corey Ray, 201826Wes Clarke, 202380Wes Clark0rlando Arcia, 201522Jackson Chourio, 202374Corey Ray6Troy Stokes Jr., 2018Jakson Reetz, 202271Dillon ThomaJohnny Davis, 201720Cam Devanney, 202269Orlando ArciDillon Thomas, 201934Corey Ray34Corey Ray	70	Weston Wilson, 2019	119	Dillon Thomas, 2019	26	Nathan Orf, 2015
8Tyler Black, 202327Corey Ray, 201889Jackson Chouri7Corey Ray, 201826Wes Clarke, 202380Wes Clark0rlando Arcia, 201522Jackson Chourio, 202374Corey Ray6Troy Stokes Jr., 2018Jakson Reetz, 202271Dillon ThomasJohnny Davis, 201720Cam Devanney, 202269Orlando ArciDillon Thomas, 2019Orlando ArciOrlando ArciOrlando Arci		Tyler Black, 2023				
7Corey Ray, 201826Wes Clarke, 202380Wes Clark0rlando Arcia, 201522Jackson Chourio, 202374Corey Ra6Troy Stokes Jr., 2018Jakson Reetz, 202271Dillon ThomaJohnny Davis, 201720Cam Devanney, 202269Orlando ArcDillon Thomas, 2019019010101	TRIPLES		HOME RUN	S	RBI	
Orlando Arcia, 2015 22 Jackson Chourio, 2023 74 Corey Ra 6 Troy Stokes Jr., 2018 Jakson Reetz, 2022 71 Dillon Thoma Johnny Davis, 2017 20 Cam Devanney, 2022 69 Orlando Arc Dillon Thomas, 2019	8	Tyler Black, 2023	27	Corey Ray, 2018	89	Jackson Chourio, 2023
6 Troy Stokes Jr., 2018 Jakson Reetz, 2022 71 Dillon Thoma Johnny Davis, 2017 20 Cam Devanney, 2022 69 Orlando Arc Dillon Thomas, 2019	7	Corey Ray, 2018	26	Wes Clarke, 2023	80	Wes Clarke, 2023
Johnny Davis, 2017 20 Cam Devanney, 2022 69 Orlando Arc Dillon Thomas, 2019		Orlando Arcia, 2015	22	Jackson Chourio, 2023	74	Corey Ray, 2018
Dillon Thomas, 2019	6	Troy Stokes Jr., 2018		Jakson Reetz, 2022	71	Dillon Thomas, 2019
			20	Cam Devanney, 2022	69	Orlando Arcia, 2015
Brett Phillips, 2016						
		Brett Phillips, 2016				

WALKS	
89	Wes Clarke, 2023
81	Thomas Dillard, 2022
75	Isaac Collins, 2023
67	Brett Phillips, 2016
65	Troy Stokes Jr., 2018

ON-BASE + SLUGGING (OPS)			
.924	Tyler Black, 2023		
.889	Wes Clarke, 2023		
.855	Isaac Collins, 2023		
.834	Cooper Hummel, 2019		
	Patrick Leonard, 2019		

KEY BOLD - Led League

STOLEN	BASES
52	Johnny Davis, 2017
47	Tyler Black, 2023
43	Jackson Chourio, 2023
37	Corey Ray, 2018
31	Mauricio Dubon, 2017

ON-BASE PERCENTAGE			
.424	Isaac Collins, 2023		
.411	Tyler Black, 2023		
.392	Wes Clarke, 2023		
.384	Cooper Hummel, 2019		
.378	Nathan Orf, 2015		



Isaac Collins set the Shuckers' single-season record with a Double-A-leading .424 OBP in 2023.



# SINGLE-SEASON FRANCHISE RECORDS (PITCHING)

.211

STARTS		APPEAR	ANCES		S PITCHED
26	Tobias Myers, 2023	52	Stephen Peterson, 2016	152.1	Tyler Wagner, 2015
	Alec Bettinger, 2019	51	Nate Griep, 2018	146.1	Alec Bettinger, 2019
25	Hobbs Johnson, 2015	50	Stephen Kohlscheen, 2016	143.1	Jorge López, 2015
	Carlos Rodriguez, 2023	49	Tristan Archer, 2016	142.1	Aaron Wilkerson, 2017
	Tyler Wagner, 2015	48	Matt Ramsey, 2017	137.2	Tobias Myers, 2023
	. j.c. mag.c., 2010	10	Nick Ramierez, 2017	10712	105100 11. j 01.0, 2020
WINS		SAVES		ERA	
12	Jorge Lopez, 2015	34	Nate Griep, 2018	2.20	Trey Supak, 2019
11	Trey Supak, 2019	27	Matt Ramsey, 2017	2.25	Tyler Wagner, 2015
	Tyler Wagner, 2015	23	Stephen Kohlscheen, 2016	2.26	Jorge López, 2015
	Aaron Wilkerson, 2017	22	Nate Griep, 2019	2.44	Zack Brown, 2018
10	4 Tied	20	Damien Magnifico, 2015	2.77	Carlos F. Rodriguez, 2023
OTRUCOUT		00000		01111701	170
STRIKEOUTS		-	INTS AVG	SHUTOU	
168	Tobias Myers, 2023	.183	Carlos F. Rodriguez, 2023	2	Aaron Wilkerson, 2017
157	Alec Bettinger , 2019	.192	Trey Supak, 2019	1	7 Tied
152	Carlos Rodriguez, 2023	.205	Jorge López, 2015		
145	Bowden Francis, 2019	.207	Zack Brown, 2018		

Brandon Woodruff, 2016

#### COMPLETE GAMES

143

COMIT LETT	JOINI LETE OAMEO		
2	Aaron Wilkerson, 2017		
	Tyler Wagner, 2015		
1	11 Tied		

Aaron Wilkerson, 2017

KEY BOLD - Led League



Carlos F. Rodriguez led the Double-A level in ERA and Opponents AVG in 2023 and was named the Southern League Pitcher of the Year.

Shuckers History

OPPONENTS

2024 Shuckers

MEDIA INFORMATION

MILWAUKEE BREWERS

2023 IN REVIEW FRONT OFFICE

2024 Shuckers

MEDIA INFORMATION

MILWAUKEE Brewers

2023 IN REVIEW

OPPONENTS

SHUCKERS HISTORY

BILOXI PRO Baseball

1

2

1

### AUCK CAREER FRANCHISE RECORDS (BATTING)

GAMES		AT-BATS		HITS	
318	Nick Ramirez	1,004	Tyrone Taylor	247	Tyrone Taylor
287	Tyrone Taylor	797	Jake Gatewood	179	Clint Coulter
222	Clint Coulter	751	Nick Ramirez	176	Blake Allemand
221	Blake Allemand	740	Jacob Nottingham	175	Angel Ortega
217	Javier Betancourt	724	Corey Ray	174	Jake Gatewood
HOME RUNS		RUNS		RBI	
36	Jake Gatewood	114	Tyrone Taylor	116	Nick Ramirez
35	Corey Ray	112	Corey Ray	113	Henry Gatewood
31	Nick Ramirez	103	Henry Gatewood		Tristen Lutz
	Wes Clarke	102	Nick Ramierez	96	Clint Coulter
27	Clint Coulter	101	Felix Valerio	95	Corey Ray
DOUBLES		TRIPLES		STOLEN BASES	
43	Corey Ray	10	Johnny Davis	68	Johnny Davis
41	Tyrone Taylor	9	Brett Phillips	47	Tyler Black
38	Cam Devanney	8	Tyler Black	45	Jackson Chourio
37	Orlando Arcia	7	Orlando Arcia	43	Corey Ray
36	Blake Allemand Clint Coulter		Corey Ray	41	Luis Aviles Jr.



# **CAREER FRANCHISE RECORDS (PITCHING)**

STARTS		APPEARANCES		INNINGS PITCHED	
45	Jorge López	124	Zach Vennaro	292.1	Jorge Lopez
37	Luis Ortiz	94	Nate Griep	234.1	Nick Bennet
36	Trey Supak	78	Robbie Hitt	209.1	Trey Supak
33	Noah Zavolas	72	Josh Uhen	185.2	Luis Ortiz
33	Nick Bennett	71	Jorge López	184.2	Brooks Hal

WINS		SAVES		STRIKEOUTS	
22	Jorge López	56	Nate Griep	289	Jorge Lopez
17	Trey Supak	27	Matt Ramsey	231	Nick Bennett
15	Nick Ramirez	23	Stephen Kohlscheen	182	TJ Shook
13	Brooks Hall	21	Cam Robinson	177	Noah Zavolas
11	5 Tied	20	Damien Magnifico	171	Bowden Francis





# SINGLE-GAME FRANCHISE RECORDS

#### INDIVIDUAL HITTING

Hits, Game	
RBI, Game	
Runs Scored, Game	
Doubles, Game	
Triples, Game	
Home Runs, Game	
At Bats, Game	
Total Bases, Game	
Walks, Game	
Stolen Bases	
Most Consecutive At-Bats With a Hit	
Most Consecutive Games With a Home Run	

#### INDIVIDUAL PITCHING

Longest Outing	
Most Strikeouts. Game	12. 6x. Last - Jacob Misiorowski, 8/15/23 at Mississippi
Most Walks. Game	

#### TEAM HITTING

Runs, Game	18.9/7/23 at Birmingham
Runs, Inning	
Batters, Inning	
Hits, Game	
Doubles, Game	
Triples, Game	
Home Runs, Game	
Extra-Base Hits, Game	
Stolen Bases, Game	8, 4/30/23 vs. Mississippi
Strikeouts, Game	
Fewest Strikeouts, Game	0, 5/25/15 vs. Birmingham
Most Walks, Game	
Most Walks, Inning	
Most Runners Left on Base, Game	

#### TEAM PITCHING

Most Runs Allowed, Game	
Most Runs Allowed, Inning	10, 3x, Last - 7/12/22 at Tennessee
Most Hits, Allowed, Game	
Fewest Hits Allowed, Game	0, 2x, Last - 5/15/21 vs. Mississippi
Most Home Runs Allowed, Game	
Most Home Runs, Inning	
Most Strikeouts, Game	
Most Walks Issued, Game	

#### TEAM MISCELLANEOUS

Longest Winning Streak	
Longest Winning Streak, Home Longest Winning Streak, Road	
Longest Winning Streak, Road	
Longest Losing Streak Longest Losing Streak, Home	
Longest Losing Streak, Home	
Longest Losing Streak, Road	
Longest Game, Innings	
Longest Game, Time (9 innings)	
Shortest Game, Time (9 innings)	1:55, 6/15/18 vs. Mississippi
Longest Game, Time (Extra Innings)	
Largest Margin, Victory	
Largest Margin, Defeat	
Largest Comeback	
Largest Comeback Most Players Used, Game	
Most Errors, Game	



FRONT

2024 Shuckers



Pg. 149 / 2024 BILOXI SHUCKERS MEDIA GUIDE SHUCKERS HISTORY

# LAST TIME IT HAPPENED...

SCORED 19+ BUINS	
Scored 10+ Runs	
Scored 5+ Runs In An Inning	
Had 20+ Hits	
Had 3+ Home Runs	
Hit Back-To-Back Home Runs	Brock Wilken & Wes Clarke, 9/12/23 vs. Montgomery (2nd)
Had 3+ Triples	
Had 5+ Doubles	
Had 10+ Walks	
Stole 5+ Bases	
Had Fewer Than 2 Strikeouts	
Was Shut Out	
Was Shut Out In Back-To-Back Games	
Was No Hit	
Hit into a Triple Play	

#### THE LAST TIME A SHUCKERS PITCHING STAFF...

Pitched a Combined No-Hitter	
Held Opponent To 1 Hit	
Struck Out 20+ Batters	Never
Struck Out 15+ Batters	
Did Not Issue A Walk	
Shut Out An Opponent	
Recorded Back-To-Back Shutouts	4/27/22 vs. Pensacola (2-0) & 4/28/22 vs. Pensacola (3-0)

#### THE LAST TIME A SHUCKERS DEFENSE ...

Turned A Triple Play	
Had 3+ Errors	4, 8/22/23 vs. Pensacola
Surrendered an Inside-The-Park Home Run	Byron Buxton, 5/27/15 @ Chattanooga

#### THE LAST TIME A SHUCKER BATTER HAD...

The Cycle	
5+ At-Bats	6, 9/7/23 at Birmingham, 4 Tied
5+ Hits	Chad Spanberger, 7/21/21 at Mississippi
2+ Hits In An Inning	Zavier Warren, 9/5/23 at Birmingham (7th)
3+ Runs	
3+ Doubles	Dillon Thomas, 3, 4/8/19 vs. Birmingham
2+ Triples	
A Grand Slam	
3+ Home Runs	
2+ Home Runs	Lamar Sparks, 9/2/23 at Tennessee
Inside-The-Park Home Run	
Pinch-Hit Home Run	Jason Lopez, 7/3/22 vs. Mississippi (9th)
5+ RBIs	
10+ Total Bases	
3+ Walks	
3+ Stolen Bases	
A Steal Of Home	Yeison Coca, 8/26/22 vs. Chattanooga (G2) (2nd)
	Isaac Collins, 9/16/23 vs. Montgomery
Walk-Off Home Run	Jackson Chourio, 5/27/23 vs. Montgomery
Walk-Off Hit	Freddy Zamora, 7/26/23 at Birmingham

#### THE LAST TIME A SHUCKER PITCHER HAD...

A Perfect Game	Never
A No-Hitter	Never
A 9-Inning Complete Game	Zack Brown, 6/15/2018 vs Mississippi
A Complete-Game Shutout	
	Never
10+ Strikeouts	

2024 SHUCKERS

SHUCKERS HISTORY

# FRONT

2024 Shuckers

MEDIA INFORMATION

MILWAUKEE BREWERS

2023 In Review

OPPONENTS

SHUCKERS HISTORY

BILOXI PRO Baseball

#### Pg. 151 / 2024 BILOXI SHUCKERS MEDIA GUIDE Shuckers history

# YEAR-BY-YEAR ATTENDANCE & RANKS

YEAR-BY-YEAR **results** 

PARENT CLUB

Milwaukee Brewers

YEAR

2015

2016

2017

2018

2019

2021

2022

2023

TOTAL

MCK

\* Southern League South Champions

TEAK	ATTENDANCE (SL KANK)	UPENINGS	AVERAGE (SL KANKJ	SEASON HIGH (DATE)	_
2015*	136,272 (8th)	41	3,324 (3rd)	6,231 (7/3)	_
2016	180,384 (8th)	67	2,692 (3rd)	6,098 (4/20)	
2017	167,151 (8th)	65	2,572 (8th)	6,098 (7/4)	
2018	160,364 (7th)	66	2,430 (7th)	5,779 (7/3)	
2019	146,845 (8th)	63	2,331(8th)	5,498 (7/3)	
2021	114,276 (8th)	51	2,241 (T-7th)	4,106 (9/18)	
2022	148,865 (8th)	64	2,326 (8th)	6,098 (7/3)	
2023	158,568 (8th)	65	2,440 (8th)	6,098 (7/3)	
TOTAL	1,212,725	504	2,461		

\*Biloxi played 22 'home' openings in opposing ballparks in 2015. The numbers above represent the attendance for games at MGM Park.

W-L

78-59

72-67

71-66

81-59

82-57

45-69

67-68

74-63

570-508

HOME

38-30 [23-20]^

41-28

35-35

47-23

44-25

23-31

39-27

34-34

301-233

^The Shuckers went 23-20 at Shuckers Ballpark during the 2015 season, but played several games as the 'home' team as they waited for the ballpark to be completed.

ROAD

40-29

31-39

36-31

34-36

38-32

22-38

28-41

40-29

269-275

PCT.

.569

.518

.518

.579

.590

.395

.496

.540

.529

DIV. FINISH

1st\*

3rd

2nd

1st\*

1st\*

4th

3rd

3rd

MANAGER

Carlos Subero

Mike Guerrero

## BILOXI SHUCKERS TOP-10 LARGEST CROWDS

RANK	DATE	ATTENDANCE	OPPONENT	RESULT
1.	7/3/15	6,231	Mississippi	L 4-3
2.	4/20/16	6,098	Pensacola	W 5-2
	7/4/17	6,098	Pensacola	L 4-0
	7/3/22	6,098	Mississippi	L, 8-5
	7/3/23	6,098	Mississippi	L, 6-2
6.	7/4/16	5,821	Jacksonville	W 5-1
7.	7/3/18	5,779	Mobile	W, 2-0 F/(7)
8.	7/3/19	5,498	Mobile	L, 2-0
9.	5/13/17	5,227	Mississippi	L 6-4
10.	7/2/15	5,216	Mississippi	W 4-1

# SHUCKERS BALLPARK TOP-10 LARGEST CROWDS



	RANK	DATE	ATTENDANCE	OPPONENT/GAME	RESULT
	1.	7/3/15	6,231	Mississippi	L 4-3
	2.	4/20/16	6,098	Pensacola	W 5-2
1.00		7/4/17	6,098	Pensacola	L 4-0
		7/3/22	6,098	Mississippi	L, 8-5
0115		7/3/23	6,098	Mississippi	L, 6-2
7 HE	6.	3/11/20	6,029	MS State vs. Texas Tech	MSU W, 3-2
1	7.	7/4/16	5,821	Jacksonville	W 5-1
1	8.	3/15/23	5,816	MS State vs. Louisiana	MSU W, 4-2
1 3	9.	3/8/22	5,799	MS State vs. Texas Tech	MSU W, 11-5
1	10.	7/3/18	5,779	Mobile	W, 2-0 (F/7)



U W, 11-5 2-0 (F/7)

### YEAR-BY-YEAR LEADERS (BATTING)

FRONT AVERAGE GAMES AT-BATS YEAR RUNS 2015 Orlando Arcia, 74 Orlando Arcia, .307 Nick Ramirez, 129 Orlando Arcia, 512 Jacob Nottingham, .234 Tryone Taylor, 465 2016 Tyrone Taylor, 134 Brett Phillips, 60 2017 Johnny Davis, .263 Johnny Davis, 133 Johnny Davs, 505 Johnny Davis, 63 2018 Lucas Erceg, .248 Corey Ray, 135 Corey Ray, 532 Corey Ray, 86 2019 Patrick Leonard, .301 Dillon Thomas, 131 Dillon Thomas, 449 Weston Wilson, 70 2021 Alexander Palma, .250 Cam Devanney, 87 Alexander Palma, 320 Mitch Longo, 47 2022 Cam Devanney, .259 Thomas Dillard, 121 Thomas Dillard, 425 Thomas Dillard, 67 2023 Carlos D. Rodriguez, .291 Jackson Chourio, 122 Jackson Chourio, 510 Jackson Chourio 84 YEAR HITS DOUBLES TRIPLES HOME RUNS 2015 Orlando Arcia, 157 Orlando Arcia, 37 Orlando Arcia, 7 Nick Ramirez, 14 2016 Tyrone Taylor, 108 Garrett Cooper, 22 Brett Phillips, 6 Brett Phillips, 16 2017 Johnny Davis, 133 Coulter/Nottingham/Allemand, 21 Johnny Davis, 6 Clint Coulter, 14 2018 Corey Ray, 127 Corey Ray, 32 Corey Ray, 7 Corey Ray, 27 2019 Dillon Thomas, 119 Dillon Thomas, 25 Dillon Thomas, 6 Weston Wilson, 19 Alexander Palma, 14 2021 Mitch Longo, 81 Fry/Longo/Spanberger, 15 Hamilton/Longo, 4 2022 Cam Devanney, 104 Thomas Dillard, 29 Sal Frelick, 3 Jakson Reetz, 22 2023 Jackson Chourio, 143 Wes Clarke, 24 Tyler Black, 8 Wes Clarke, 26 RUNS BATTED IN WALKS OBP STOLEN BASES YEAR 2015 Orlando Arcia, 69 Nick Ramirez, 64 Nate Orf, .378 Arcia/Reed, 25 2016 Brett Phillips, 67 Brett Phillips, .332 Johnny Davis, 16 Brett Phillips, 62 2017 Angel Ortega, 50 Dustin DeMuth, 42 Dustin DeMuth, .339 Johnny Davis, 52 2018 Corey Ray, 74 Troy Stokes Jr., 65 Trent Grisham, .356 Corey Ray, 37 Dillon Thomas, 71 2019 Cooper Hummel, 62 Cooper Hummel, .384 Luis Aviles Jr., 27 2021 Alexander Palma, 55 Ryan Aguilar, 37 Cory Spanberger .289 Mitch Longo, 18 2022 Thomas Dillard, 67 Thomas Dillard 81 Thomas Dillard .364 Felix Valerio, 30 2023 Jackson Chourio 89 Wes Clarke, 89 Isaac Collins, .429 Tyler Black, 47

YEAR	WINS	ERA	APPEARANCES	STARTS
2015	Jorge Lopez, 12	Tyler Wagner, 2.25	Damien Magnifico, 42	Hobbs Johnson/Tyler Wagner, 2
2016	Brandon Woodruff, 10	Brandon Woodruff, 3.01	Stephen Peterson, 52	Brandon Woodruff, 2
2017	Aaron Wilkerson, 11	Aaron Wilkerson, 3.16	Nick Ramirez, 48	Aaron Wilkerson 2
2018	Thomas Jankins/Jon Olczak, 10	Zack Brown, 2.44	Nate Griep, 51	Thomas Jankin/Zack Brown, 2
2019	Trey Supak, 11	Trey Supak, 2.20	Nate Griep, 43	Alec Bettinger, 2
2021	Castillo/Hintzen/Otero, 5	Noah Zavolas, 4.40	Braden Webb, 41	Noah Zavolas 2
2022	Nick Bennett, 7	Nick Bennett, 4.79	Zach Vennaro, 46	Nick Bennett, 2
2023	Tobias Myers, 10	Carlos F. Rodriguez, 2.77	Cam Robinson/Zach Vennaro, 41	Tobias Myers, 2
YEAR	SAVES	INNINGS PITCHED	STRIKEOUTS	OPPONENTS AV
2015	Damien Magnifico, 20	Tyler Wagner, 152.1	Jorge López, 13	Jorge López .20
2016	Stephen Kohlscheen, 23	Brandon Woodruff, 113.2	Brandon Woodruff, 124	Brandon Woodruff .2
2017	Matt Ramsey, 27	Aaron Wilkerson, 142.1	Aaron Wilkerson, 143	Aaron Wilkerson, .22
2018	Nate Griep, 34	Thomas Jankins, 130.1	Zack Brown, 116	Zack Brown, .20
2019	Nate Griep, 22	Alec Bettinger, 146.1	Alec Bettinger, 157	Trey Supak .19
2021	Matt Hardy, 6	Noah Zavolas, 120.2	Noah Zavolas, 121	Noah Zavolas .24
2022	Zach Vennaro, 11	Nick Bennett, 124.0	Nick Bennett, 125	Nick Bennett .25
2023	Cam Robinson, 15	Tobias Myers, 137.2	Tobias Myers, 168	Carlos F. Rodriguez, .18
YEAR	COMPLETE GAMES	SHUTOUTS		
2015	Tyler Wagner, 2	Tyler Wagner, 1		
2016	Brandon Woodruff, 1			Se Se
2017	Aaron Wilkerson, 2	Aaron Wilkerson, 2	MAN TON	
2018	Zack Brown, 1	Zack Brown, 1		
2019	Bettinger/Supak/Jankins, 1	Trey Supak, 1		1
2021				1 1 1 1
2022	Victor Castañeda, 1			- 1 - C
2023	Tobias Myers, 1	Tobias Myers, 1		





huck.

MEDIA INFORMATION

MILWAUKEE Brewers

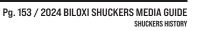
me 7

2023 IN REVIEW

**DPPONENTS** 

SHUCKERS HISTORY

hucke	AVE	074	TO (7	4.0	o ord	001	<b>T</b> 1 1 7											FRONT
2023 PL	AYE	{ STA	15(/	/4-6	3, 3 <sup>nu</sup>	SUU	IHL	JIVIS	IUNJ									ICE
BATTING	G	PA	AB	R	Н	2B	3B	HR	RBI	SB	CS	BB	SO	AVG	OBP	SLG	OPS	
Tyler Black	84	385	308	70	84	16	8	14	48	47	9	61	77	.273	.412	.513	.925	
Eric Brown	5	8	7	1	0	0	0	0	0	1	0	1	3	.000	.125	.000	.125	
Noah Campbell	55	232	188	38	48	9	3	6	28	6	3	40	55	.255	.394	.431	.825	
Jackson Chourio	122	559	510	84	143	23	3	22	89	43	9	41	103	.280	.336	.467	.803	
Wes Clarke	118	503	398	68	96	24	0	26	80	6	1	89	147	.241	.392	.498	.889	
Isaac Collins	93	376	290	67	78	13	2	10	44	29	9	75	55	.269	.424	.431	.855	SH
Brent Diaz	9	32	26	6	8	3	0	0	5	0	0	5	2	.308	.438	.423	.861	UC 20
Joe Gray	10	39	37	3	2	1	0	0	3	1	0	1	17	.054	.103	.081	.184	2024 Shuckers
Nick Kahle	27	74	59	7	10	2	0	3	17	0	0	13	15	.170	.329	.356	.685	S
Jason Lopez	12	26	22	3	6	1	0	1	3	0	0	3	7	.273	.385	.455	.839	
Tristen Lutz	48	187	154	20	34	6	0	6	24	0	1	27	65	.221	.348	.377	.724	
Ernesto Martinez	31	125	106	17	26	5	0	2	14	3	2	17	22	.245	.355	.349	.704	
Ethan Murray	104	413	351	52	90	16	3	6	48	10	5	53	93	.256	.359	.370	.729	
Jeferson Quero	90	381	336	47	88	12	0	16	49	5	0	38	68	.262	.339	.441	.779	
Carlos Rodriguez	115	436	392	51	114	21	3	1	43	14	8	40	50	.291	.359	.367	.726	Z
Lamar Sparks	90	343	292	57	74	16	3	9	47	19	7	48	120	.253	.364	.421	.786	5 -
Felix Valerio	80	290	264	41	59	10	2	6	31	7	5	19	54	.224	.286	.345	.631	RNE
Zavier Warren	105	429	377	57	89	15	2	15	63	6	3	45	86	.236	.319	.406	.725	media Ormat
Brock Wilken	6	25	23	3	5	2	0	2	8	0	0	2	9	.217	.280	.565	.845	MEDIA INFORMATION
Freddy Zamora	108	437	377	64	96	17	1	7	51	17	3	53	89	.255	.352	.361	.713	~
TOTALS	137	5300	4517	756	1150	212	30	152	695	214	65	671	1137	.255	.358	.416	.774	
PITCHING	w	L	ERA	G	GS	GF	CG	SHO	sv	IP	н	R	ER	HR	BB	SO	HBP	
Jason Alexander	0		5.00	1	1	0	0	0	0	3.0	8	5	5	0	1	1	0	-
Luis Amaya	1		5.79	20	0	4	Ő	Ő	Ő	23.1	24	16	15	2	14	31	4	-
Aaron Ashby	0		27.00	2	1	0 0	Õ	Ő	Õ	1.2	3	5	5	0	2	1	1	MILWAUKEE BREWERS
Robbie Baker	3		5.96	31	0	9	Ō	0	0	54.1	66	36	36	16	20	57	1	Ē
Nick Bennett	3		4.08	32	3	6	Ō	0	Ō	64.0	61	34	29	9	25	63	5	<b>NILWAUKE</b> BREWERS
Kaleb Bowman	2		7.97	16	0	6	0	0	0	20.1	26	19	18	4	8	26	3	S H
Ryan Brady	1		2.57	18	0	4	0	0	0	28.0	29	13	8	0	10	26	1	
Harold Chirino	0		0.00	11	0	9	Ō	0	Ō	14.0	7	0	Ō	Ō	3	22	Ó	
Luis Contreras	0	1 4	4.00	13	0	4	0	0	0	18.0	16	8	8	2	8	29	4	
Justin Jarvis	6	4 3	3.33	14	14	0	0	0	0	75.2	69	31	28	10	26	91	2	
Nick Kahle	0	0 (	0.00	1	0	1	0	0	0	0.2	1	0	0	0	0	0	0	
Brandon Knarr	0	2 8	8.25	5	3	0	0	0	0	12.0	17	12	11	2	9	19	0	
Max Lazar	0	2 3	3.86	17	1	6	0	0	1	25.2	26	15	11	3	10	30	0	Z
Jason Lopez	0	0 (	0.00	1	0	1	0	0	0	1.0	1	0	0	0	0	1	0	R 22
James Meeker	8		3.13	34	8	8	0	0	1	89.0	90	39	31	12	12	80	5	2023 IN REVIEW
Christian Mejias	6	12 6	6.90	27	24	0	0	0	0	121.1	127	99	93	21	58	123	11	E C
Ryan Middendorf	3	1 3	3.74	32	0	5	0	0	2	45.2	54	24	19	4	12	43	6	
Wade Miley	1	0 (	0.00	1	1	0	0	0	0	5.0	4	0	0	0	1	5	0	
Jacob Misiorowski	2	1 (	5.57	5	5	0	0	0	0	21.0	17	13	13	2	16	36	11	
Tobias Myers	10	5 8	5.03	27	26	0	1	1	0	137.2	129	85	77	30	45	168	5	
Cam Robinson	3	1 8	5.06	41	0	28	0	0	15	42.2	47	26	24	6	32	47	3	
Carlos Rodriguez	9	6 2	2.77	25	25	0	0	0	0	123.2	82	46	38	10	53	152	9	_
Adam Seminaris	2		5.70	12	12	Ō	Ō	Ō	0	53.2	60	35	34	5	21	57	2	P
TJ Shook	7		4.62	25	12	4	0	0	1	97.1	83	59	50	13	36	107	9	POI
Russell Smith	1	3	5.11	21	1	6	0	0	0	37.0	37	22	21	8	18	47	5	NE
Shane Smith	0		0.00	2	0	Ō	Ō	Ō	0	2.0	1	0	0	0	1	2	Ō	OPPONENTS
Darrell Thompson	1	1 (	0.68	9	0	4	0	0	1	13.1	5	2	1	0	4	20	0	0
Abner Uribe	1		1.80	15	Ő	13	Ō	0	7	15.0	7	4	3	1	9	28	1	
Abner Uribe Zach Vennaro		0				13 15						4 35	3 28	1 1	9 35	28 47	1 11	
	1	0 · 3 6	1.80	15	0		0	0	7	15.0	7				-			





	-			-													
BATTING	G	PA	AB	R	H	2B	3B	HR	RBI	SB	CS	BB	SO	AVG	OBP	SLG	0
Noah Campbell	60	229		30	51	15	1	2	22	6	3	31	58	.262	.364	.380	.7
Jackson Chourio	6	26	23	0	2	1	0	0	4	2	1	2	11	.087	.154	.130	.2
Wes Clarke	16	67	59	9	15	2	0	5	9	0	0	7	21	.254	.328	.542	
Yeison Coca	72	268	232	28	49	12	1	1	16	10	3	30	76	.211	.301	.285	
Cam Devanney	115	459	402	59	104	28	1	20	57	6	2	43	96	.259	.340	.483	.8
Brent Diaz	55	202	2 180	20	47	8	0	7	28	4	1	15	48	.261	.342	.422	
Thomas Dillard	121	516	425	67	99	29	1	12	67	14	2	81	157	.233	.364	.391	
Terence Doston	47	130		17	32	2	Ó	2	13	5	2	11	35	.276	.349	.345	.6
Sal Frelick	52	250		40	71	12	3	5	25	9	2	20	33	.317	.380	.464	
Gabe Holt	81	312		31	59	11	Ő	Õ	17	10	3	20	25	.205	.257	.243	
Nick Kahle	22	82	72	11	17	4	Ő	4	15	0	Ő	7	23	.236	.309	.458	
	33			10	20	4 5	0	2	13		0	12			.286		
Jason Lopez		112	99				-			0	-		28	.202		.313	
Tristen Lutz	71	295		30	66	11	0	12	58	1	1	34	88	.259	.353	.443	
Ashton McGee	20	68	52	6	7	2	0	1	4	0	0	15	32	.135	.324	.231	.5
Garrett Mitchell	44	187	166	29	46	9	2	4	25	7	1	16	52	.277	.353	.428	
Andruw Monasterio	42	188		35	50	7	0	8	27	9	2	25	26	.317	.420	.513	.9
Ethan Murray	10	42	35	8	9	3	0	1	2	2	0	7	9	.257	.381	.429	
Andy Otero	7	1	1	0	0	0	0	0	0	0	0	0	1	.000	.000	.000	.(
Corey Ray	38	170	152	21	36	8	0	8	21	3	3	14	51	.237	.300	.447	
Jakson Reetz	64	273	231	48	65	16	0	22	58	1	1	26	72	.281	.392	.636	1.
Pedro Severino	6	27	23	4	10	0	0	1	4	1	0	4	4	.435	.519	.565	1.
Luis Urías	7	31	27	4	4	1	Ō	Ó	2	Ó	Ō	3	7	.148	.258	.185	.4
Felix Valerio	113	480		60	95	14	2	12	51	30	9	48	80	.228	.313	.357	
Zavier Warren	28	106		9	23	3	0	2	11	3	0	12	27	.250	.340	.348	
Garrett Whitley	40	166		21	35	8	1	7	22	10	3	22	49	.245	.349	.462	3
	84	374		57	81	19	1	, 15	47	25	1	34	43 113	.243	.343	.402	
Joey Wiemer							-										
Freddy Zamora TOTALS	24 137	100 516		10 664	19 1112	4 234	0 13	1 154	5 623	4	0 40	5 544	22 1244	.209 .248	.270 .337	.286	
1011120		0.0															
PITCHING	W	L	ERA	G	GS	GF	CG	SHO	SV	IP	H	R	ER	HR	BB	SO	Н
Clayton Andrews	0	2	9.72	7	0	0	0	0	0	8.1	7	9	9	0	7	16	
Robbie Baker	1	0	3.52	6	0	2	0	0	1	7.2	7	3	3	1	1	8	
Nick Bennett	7	11	4.79	25	24	0	0	0	0	124.0	122	72	66	20	44	125	
Justin Bullock	0	2	6.35	9	9	0	0	0	0	28.1	40	21	20	7	16	16	
Victor Castaneda	4	6	3.97	23	22	0	1	0	0	106.2	97	53	47	16	47	110	
Harold Chirino	3	3	3.29	44	0	15	0	0	3	52.0	44	24	19	4	25	50	
Luis Contreras	3	2	3.00	26	0	7	0	0	1	42.0	30	14	14	2	21	59	
Lucas Erceg	1	3	6.55	16	2	7	0	0	1	22.0	30	23	16	3	14	27	
Taylor Floyd	0	1	7.83	21	0	5	0	0	0	23.0	29	24	20	2	21	25	
						Ő	Õ	Õ	Ő	20.1	14	7	5	2	8	26	
		1	2 21	4	4					20.1			-	-	-	9	
Robert Gasser	1	1 0	2.21	4	4	-	-	-	n	8.0	a	2	2	1	1		
Robert Gasser Matt Hardy	1	0	2.25	6	0	2	0	0	0	8.0	9	2	2	1	1	-	
Robert Gasser Matt Hardy Kent Hasler	1 1 1	0 3	2.25 4.91	6 29	0	2 5	0	0	0	36.2	33	28	20	7	17	44	
Robert Gasser Matt Hardy Kent Hasler Tyler Herb	1 1 1 3	0 3 1	2.25 4.91 1.31	6 29 7	0 0 6	2 5 1	0 0 0	0 0 0	0	36.2 34.1	33 29	28 7	20 5	7 2	17 9	44 35	
Robert Gasser Matt Hardy Kent Hasler Tyler Herb Arnaldo Hernandez	1 1 3 5	0 3 1 2	2.25 4.91 1.31 7.03	6 29 7 39	0 0 6 0	2 5 1 13	0 0 0	0 0 0 0	0 0 1	36.2 34.1 48.2	33 29 63	28 7 40	20 5 38	7 2 8	17 9 30	44 35 66	
Robert Gasser Matt Hardy Kent Hasler Tyler Herb Arnaldo Hernandez J.T. Hintzen	1 1 3 5 4	0 3 1 2 3	2.25 4.91 1.31 7.03 5.31	6 29 7 39 27	0 0 6 0 0	2 5 1 13 7	0 0 0 0 0	0 0 0 0 0	0 0 1 0	36.2 34.1 48.2 39.0	33 29 63 36	28 7 40 29	20 5 38 23	7 2 8 6	17 9 30 20	44 35 66 32	
Robert Gasser Matt Hardy Kent Hasler Tyler Herb Arnaldo Hernandez J.T. Hintzen Robbie Hitt	1 1 3 5 4 4	0 3 1 2 3 3	2.25 4.91 1.31 7.03 5.31 4.80	6 29 7 39 27 42	0 0 6 0 0	2 5 1 13 7 12			0 0 1 0 1	36.2 34.1 48.2 39.0 50.2	33 29 63 36 50	28 7 40 29 32	20 5 38 23 27	7 2 8 6 3	17 9 30 20 26	44 35 66 32 54	
Robert Gasser Matt Hardy Kent Hasler Tyler Herb Arnaldo Hernandez J.T. Hintzen Robbie Hitt Justin Jarvis	1 1 3 5 4 4 2	0 3 1 2 3 3 1	2.25 4.91 1.31 7.03 5.31 4.80 2.70	6 29 7 39 27 42 4	0 0 6 0 0 4	2 5 1 13 7 12 0			0 0 1 0 1 0	36.2 34.1 48.2 39.0 50.2 20.0	33 29 63 36 50 15	28 7 40 29 32 6	20 5 38 23 27 6	7 2 8 6 3 1	17 9 30 20 26 15	44 35 66 32 54 16	
Robert Gasser Matt Hardy Kent Hasler Tyler Herb Arnaldo Hernandez J.T. Hintzen Robbie Hitt	1 1 3 5 4 4	0 3 1 2 3 3	2.25 4.91 1.31 7.03 5.31 4.80	6 29 7 39 27 42	0 0 6 0 0	2 5 1 13 7 12			0 0 1 0 1	36.2 34.1 48.2 39.0 50.2	33 29 63 36 50	28 7 40 29 32	20 5 38 23 27	7 2 8 6 3	17 9 30 20 26	44 35 66 32 54	
Robert Gasser Matt Hardy Kent Hasler Tyler Herb Arnaldo Hernandez J.T. Hintzen Robbie Hitt Justin Jarvis	1 1 3 5 4 4 2	0 3 1 2 3 3 1	2.25 4.91 1.31 7.03 5.31 4.80 2.70	6 29 7 39 27 42 4	0 0 6 0 0 4	2 5 1 13 7 12 0			0 0 1 0 1 0	36.2 34.1 48.2 39.0 50.2 20.0	33 29 63 36 50 15	28 7 40 29 32 6	20 5 38 23 27 6	7 2 8 6 3 1	17 9 30 20 26 15	44 35 66 32 54 16	
Robert Gasser Matt Hardy Kent Hasler Tyler Herb Arnaldo Hernandez J.T. Hintzen Robbie Hitt Justin Jarvis Brandon Knarr	1 1 3 5 4 4 2 4	0 3 1 2 3 3 1 6	2.25 4.91 1.31 7.03 5.31 4.80 2.70 3.64	6 29 7 39 27 42 4 16	0 0 6 0 0 4 16	2 5 1 13 7 12 0 0			0 0 1 0 1 0 0	36.2 34.1 48.2 39.0 50.2 20.0 89.0	33 29 63 36 50 15 88	28 7 40 29 32 6 45	20 5 38 23 27 6 36	7 2 6 3 1 10	17 9 30 20 26 15 34	44 35 66 32 54 16 87	
Robert Gasser Matt Hardy Kent Hasler Tyler Herb Arnaldo Hernandez J.T. Hintzen Robbie Hitt Justin Jarvis Brandon Knarr Carlos Luna James Meeker	1 1 3 5 4 4 2 4 5 0	0 3 1 2 3 1 6 6 0	2.25 4.91 1.31 7.03 5.31 4.80 2.70 3.64 5.35 0.00	6 29 7 39 27 42 4 16 28 28 2	0 0 6 0 0 4 16 14 0	2 5 1 13 7 12 0 4 0			0 1 0 1 0 1 0 1 0	36.2 34.1 48.2 39.0 50.2 20.0 89.0 109.1 2.0	33 29 63 36 50 15 88 122 0	28 7 40 29 32 6 45 68 0	20 5 38 23 27 6 36 65 0	7 2 6 3 1 10 17 0	17 9 30 20 26 15 34 38 0	44 35 66 32 54 16 87 111 0	
Robert Gasser Matt Hardy Kent Hasler Tyler Herb Arnaldo Hernandez J.T. Hintzen Robbie Hitt Justin Jarvis Brandon Knarr Carlos Luna James Meeker J.C. Mejja	1 1 3 5 4 4 2 4 5 0 0	0 3 1 2 3 1 6 6 0 0	2.25 4.91 1.31 7.03 5.31 4.80 2.70 3.64 5.35 0.00 0.00	6 29 7 39 27 42 4 16 28 2 2	0 0 6 0 0 4 16 14 0 0	2 5 1 13 7 12 0 0 4 0 0			0 0 1 0 1 0 0 1 0 0	36.2 34.1 48.2 39.0 50.2 20.0 89.0 109.1 2.0 1.2	33 29 63 36 50 15 88 122 0 0	28 7 40 29 32 6 45 68 0 0	20 5 38 23 27 6 36 65 0 0	7 2 8 6 3 1 10 17 0 0	17 9 30 20 26 15 34 38 0 0	44 35 66 32 54 16 87 111 0 3	
Robert Gasser Matt Hardy Kent Hasler Tyler Herb Arnaldo Hernandez J.T. Hintzen Robbie Hitt Justin Jarvis Brandon Knarr Carlos Luna James Meeker J.C. Mejja Ryan Middendorf	1 1 3 5 4 4 2 4 5 0 0 0	0 3 1 2 3 3 1 6 0 0 2	2.25 4.91 1.31 7.03 5.31 4.80 2.70 3.64 5.35 0.00 0.00 5.59	6 29 7 39 27 42 4 16 28 2 2 6	0 0 6 0 0 4 16 14 0 0	2 5 1 13 7 12 0 0 4 0 2			0 0 1 0 1 0 1 0 1 0 1	36.2 34.1 48.2 39.0 50.2 20.0 89.0 109.1 2.0 1.2 9.2	33 29 63 36 50 15 88 122 0 0 11	28 7 40 29 32 6 45 68 0 0 6	20 5 38 23 27 6 36 65 0 0 65	7 2 8 6 3 1 10 17 0 1	17 9 30 20 26 15 34 38 0 0 9	44 35 66 32 54 16 87 111 0 3 12	
Robert Gasser Matt Hardy Kent Hasler Tyler Herb Arnaldo Hernandez J.T. Hintzen Robbie Hitt Justin Jarvis Brandon Knarr Carlos Luna James Meeker J.C. Mejia Ryan Middendorf Andy Otero	1 1 3 5 4 4 2 4 5 0 0 0 1	0 3 1 2 3 3 1 6 0 0 2 1	2.25 4.91 1.31 7.03 5.31 4.80 2.70 3.64 5.35 0.00 0.00 5.59 3.44	6 29 7 39 27 42 4 16 28 2 2 6 7	0 0 6 0 0 4 16 14 0 0 6	2 5 1 13 7 12 0 4 0 4 0 2 0			0 0 1 0 1 0 1 0 0 1 0	36.2 34.1 48.2 39.0 50.2 20.0 89.0 109.1 2.0 1.2 9.2 34.0	33 29 63 36 50 15 88 122 0 0 11 39	28 7 40 29 32 6 45 68 0 0 6 16	20 5 38 23 27 6 36 65 0 0 6 13	7 2 8 6 3 1 10 17 0 1 4	17 9 30 20 26 15 34 38 0 9 11	44 35 66 32 54 16 87 111 0 3 12 34	
Robert Gasser Matt Hardy Kent Hasler Tyler Herb Arnaldo Hernandez J.T. Hintzen Robbie Hitt Justin Jarvis Brandon Knarr Carlos Luna James Meeker J.C. Mejía Ryan Middendorf Andy Otero Cam Robinson	1 1 3 5 4 4 2 4 5 0 0 0 1 0	0 3 1 2 3 3 1 6 0 0 2 1 0	2.25 4.91 1.31 7.03 5.31 4.80 2.70 3.64 5.35 0.00 0.00 5.59 3.44 1.23	6 29 7 39 27 42 4 16 28 2 6 7 13	0 0 6 0 0 4 16 14 0 0 6 0	2 5 1 13 7 12 0 4 0 2 0 10			0 0 1 0 1 0 1 0 1 0 0	36.2 34.1 48.2 39.0 50.2 20.0 89.0 109.1 2.0 1.2 9.2 34.0 14.2	33 29 63 36 50 15 88 122 0 0 11 39 8	28 7 40 29 32 6 45 68 0 0 6 16 2	20 5 38 23 27 6 36 65 0 6 13 2	7 2 8 6 3 1 10 17 0 1 4 0	17 9 30 20 26 15 34 38 0 9 11 5	44 35 66 32 54 16 87 111 0 3 12 34 16	
Robert Gasser Matt Hardy Kent Hasler Tyler Herb Arnaldo Hernandez J.T. Hintzen Robbie Hitt Justin Jarvis Brandon Knarr Carlos Luna James Meeker J.C. Mejja Ryan Middendorf Andy Otero Cam Robinson TJ Shook	1 1 3 5 4 4 2 4 5 0 0 0 1 0 4	0 3 1 2 3 3 1 6 6 0 2 1 0 2	2.25 4.91 1.31 7.03 5.31 4.80 2.70 3.64 5.35 0.00 0.00 5.59 3.44 1.23 5.71	6 29 7 39 27 42 4 16 28 2 6 7 13 18	0 6 0 0 4 16 14 0 6 0 77	2 5 1 13 7 12 0 4 0 2 0 10 1			0 0 1 0 1 0 1 0 1 0 0 1 0 6 0	36.2 34.1 48.2 39.0 50.2 20.0 89.0 109.1 2.0 1.2 9.2 34.0 14.2 80.1	33 29 63 36 50 15 88 122 0 0 11 39 8 88	28 7 40 29 32 6 45 68 0 6 16 2 53	20 5 38 23 27 6 36 65 0 6 13 2 51	7 2 8 6 3 1 10 17 0 1 4 0 18	17 9 30 20 26 15 34 38 0 9 11 5 46	44 35 66 32 54 16 87 111 0 3 12 34 16 75	
Robert Gasser Matt Hardy Kent Hasler Tyler Herb Arnaldo Hernandez J.T. Hintzen Robbie Hitt Justin Jarvis Brandon Knarr Carlos Luna James Meeker J.C. Mejia Pyan Middendorf Andy Otero Cam Robinson T Shook Abner Uribe	1 1 3 5 4 4 2 4 5 0 0 1 0 1 0 4 0	0 3 1 2 3 3 1 6 6 0 0 2 1 0 2 0	2.25 4.91 1.31 7.03 5.31 4.80 2.70 3.64 5.35 0.00 0.00 5.59 3.44 1.23 5.71 0.00	6 29 7 39 27 42 4 16 28 2 6 7 13 18 2	0 6 0 0 4 16 14 0 0 6 0 17 0	2 5 1 13 7 12 0 4 0 2 0 10 1 0			0 0 1 0 1 0 1 0 1 0 0 1 0 0 0	36.2 34.1 48.2 39.0 50.2 20.0 89.0 109.1 2.0 1.2 9.2 34.0 14.2 80.1 3.0	33 29 63 36 50 15 88 122 0 11 39 8 88 88 2	28 7 40 29 32 6 45 68 0 6 16 2 53 0	20 5 38 23 27 6 36 65 0 6 13 2 51 0	7 2 8 6 3 1 10 17 0 1 4 0 18 0	17 9 30 20 26 15 34 38 0 9 11 5 46 4	44 35 66 32 54 16 87 111 0 3 12 34 16 75 4	
Robert Gasser Matt Hardy Kent Hasler Tyler Herb Arnaldo Hernandez J.T. Hintzen Robbie Hitt Justin Jarvis Brandon Knarr Carlos Luna James Meeker J.C. Mejja Ryan Middendorf Andy Otero Cam Robinson TJ Shook	1 1 3 5 4 4 2 4 5 0 0 1 0 1 0 4 0 5	0 3 1 2 3 3 1 6 6 0 0 2 1 0 2 0 2	2.25 4.91 1.31 7.03 5.31 4.80 2.70 3.64 5.35 0.00 0.00 5.59 3.44 1.23 5.71	6 29 7 39 27 42 4 16 28 2 6 7 13 18	0 6 0 0 4 16 14 0 6 0 17 0 0	2 5 1 13 7 12 0 4 0 2 0 10 1			0 0 1 0 1 0 1 0 1 0 0 1 0 6 0	36.2 34.1 48.2 39.0 50.2 20.0 89.0 109.1 2.0 1.2 9.2 34.0 14.2 80.1	33 29 63 36 50 15 88 122 0 0 11 39 8 88	28 7 40 29 32 6 45 68 0 6 16 2 53 0 29	20 5 38 23 27 6 36 65 0 6 13 2 51 0 27	7 2 8 6 3 1 10 17 0 1 4 0 18 0 3	17 9 30 20 26 15 34 38 0 9 11 5 46	44 35 66 32 54 16 87 111 0 3 12 34 16 75	
Robert Gasser Matt Hardy Kent Hasler Tyler Herb Arnaldo Hernandez J.T. Hintzen Robbie Hitt Justin Jarvis Brandon Knarr Carlos Luna James Meeker J.C. Mejia Pyan Middendorf Andy Otero Cam Robinson T Shook Abner Uribe	1 1 3 5 4 4 2 4 5 0 0 1 0 4 0 5 6	031233166002102023	2.25 4.91 1.31 7.03 5.31 4.80 2.70 3.64 5.35 0.00 0.00 5.59 3.44 1.23 5.71 0.00	6 29 7 39 27 42 4 16 28 2 6 7 13 18 2	0 6 0 0 4 16 14 0 0 6 0 17 0	2 5 1 13 7 12 0 4 0 2 0 10 1 0 25 14			0 1 0 1 0 1 0 1 0 1 0 1 1 1	36.2 34.1 48.2 39.0 50.2 20.0 89.0 109.1 2.0 1.2 9.2 34.0 14.2 80.1 3.0	33 29 63 36 50 15 88 122 0 11 39 8 88 88 2	28 7 40 29 32 6 45 68 0 6 16 2 53 0	20 5 38 23 27 6 36 65 0 6 13 2 51 0 27 24	7 2 8 6 3 1 10 17 0 1 4 0 18 0 3 3	17 9 30 20 26 15 34 38 0 9 11 5 46 4	44 35 66 32 54 16 87 111 0 3 12 34 16 75 4	
Robert Gasser Matt Hardy Kent Hasler Tyler Herb Arnaldo Hernandez J.T. Hintzen Robbie Hitt Justin Jarvis Brandon Knarr Carlos Luna James Meeker J.C. Mejia Ryan Middendorf Andy Otero Cam Robinson TJ Shook Abner Uribe Zach Vennaro	1 1 3 5 4 4 2 4 5 0 0 1 0 1 0 4 0 5	0 3 1 2 3 3 1 6 6 0 0 2 1 0 2 0 2	2.25 4.91 1.31 7.03 5.31 4.80 2.70 3.64 5.35 0.00 0.00 5.59 3.44 1.23 5.71 0.00 4.93	6 29 7 39 27 42 4 16 28 2 6 7 13 18 2 46	0 6 0 0 4 16 14 0 6 0 17 0 0	2 5 1 13 7 12 0 4 0 2 0 10 1 0 25			0 1 0 1 0 1 0 1 0 1 0 1 0 1	36.2 34.1 48.2 39.0 50.2 20.0 89.0 109.1 2.0 1.2 9.2 34.0 14.2 80.1 3.0 49.1	33 29 63 36 50 15 88 122 0 11 39 8 88 2 48	28 7 40 29 32 6 45 68 0 6 16 2 53 0 29	20 5 38 23 27 6 36 65 0 6 13 2 51 0 27	7 2 8 6 3 1 10 17 0 1 4 0 18 0 3	17 9 20 26 15 34 38 0 9 11 5 46 4 31	44 35 66 32 54 16 87 111 0 3 12 34 16 75 4 53	

SHUCKERS HISTORY



2024 Shuckers

MEDIA Information

MILWAUKEE Brewers

2023 IN REVIEW

MIBK .																	
2021 PL	AYEF	R ST/	ATS (4	5-69	9, 4 <sup>th</sup>	SOU	TH	DIVIS	ION)								
BATTING	G	PA	AB	R	н	2B	3B	HR	RBI	SB	CS	BB	SO	AVG	OBP	SLG	OPS
Ryan Aguilar	74	258		41	31	4	0	6	21	9	1	37	90	.146	.286	.249	.535
Jhonnys Cabrera	1	1	1	0	0	0	Ő	Ő	0	Ő	0 0	0	1	.000	.000	.000	.000
Hayden Cantrelle	13	43	35	9	5	0	2	Ō	2	1	1	5	12	.143	.302	.257	.559
Daniel Castillo	4	8	7	0	1	0	0	Ō	0	0	Ó	1	3	.143	.250	.143	.393
Luis Castro	63	262		30	49	11	1	8	25	3	0	24	89	.212	.305	.372	.678
Yeison Coca	5	20	19	4	4	3	Ó	0	0	0	0	1	5	.211	.250	.368	.618
Cam Devanney	87	334		23	51	10	Ō	5	30	1	2	31	94	.175	.270	.261	.531
Brent Diaz	58	208	5 178	21	37	7	0	5	24	2	2	15	68	.208	.307	.332	.639
Thomas Dillard	27	109	90	9	23	3	0	2	8	1	0	18	34	.256	.385	.356	.741
Lucas Erceg	50	112	103	11	23	7	0	3	12	3	0	7	22	.223	.270	.379	.649
Tvler Friis	34	119	105	15	28	4	2	0	8	8	3	11	20	.267	.331	.343	.673
David Fry	75	299		39	65	15	2	11	41	1	1	31	71	.248	.341	.447	.788
Gabriel Garcia	32	126		13	25	8	0	4	12	Ó	2	9	44	.217	.286	.391	.677
David Hamilton	33	150		16	33	5	4	3	12	11	3	15	32	.248	.322	.414	.736
Payton Henry	30	125		11	35	5	1	1	10	0	Ő	12	32	.315	.392	.405	.797
Gabe Holt	15	45	38	3	12	2	0	0 0	4	Ő	0	6	5	.316	.409	.368	.778
Korry Howell	28	111	98	18	23	5	1	4	15	4	3	12	44	.235	.318	.429	.747
Mitch Longo	75	293		47	81	15	4	11	36	18	2	23	56	.308	.370	.521	.891
lesus Lujano	17	48		2	14	4	Ō	0	3	0	1	2	11	.304	.333	.391	.725
Fristen Lutz	64	268		25	52	12	1	7	31	2	5	20	86	.217	.291	.363	.654
Garrett Mitchell	35	148		16	24	1	0 0	3	10	5	1	18	41	.186	.291	.264	.554
Alexander Palma	85	346		33	80	14	Ő	13	55	Ő	2	19	61	.250	.289	.416	.705
Kekai Rios	6	21	19	0	2	1	Õ	0	0	1	0	2	6	.105	.191	.158	.348
Chad Spanberger	86	332		38	60	15	1	12	41	2	Õ	31	111	.204	.289	.384	.674
Brice Turang	73	320		40	76	14	3	5	39	11	7	28	48	.264	.329	.385	.715
lamie Westbrook	19	82	69	12	18	1	1	1	7	1	0	9	12	.261	.354	.348	.702
	114	418		476	852	166	23	104	446	84	36	387	1098	.230	.312	.372	.684
TOTALS	114	418	6 3698	476	852				446	84	36	387	1098	.230	.312	.372	.684
TOTALS Pitching	114 W	418 L	6 3698 ERA	476 G	852 GS	GF	CG	SHO	446 SV	84 IP	36 H	387 R	1098 ER	.230 HR	.312 BB	.372 S0	.684 HBP
FOTALS PITCHING Cody Beckman	114 W 0	418 L 3	6 3698 ERA 6.36	<b>476</b> <b>G</b> 30	852 GS 2	<b>GF</b> 10	CG O	SHO O	446 SV 0	84 IP 46.2	36 H 50	387 R 36	1098 ER 33	.230 HR 6	.312 BB 30	.372 <u>\$0</u> 53	.684 HBP 4
FOTALS PITCHING Cody Beckman Nick Bennett	114 W 0 1	418 L 3 4	6 3698 ERA 6.36 4.66	<b>476</b> <b>G</b> 30 10	852 GS 2 6	<b>GF</b> 10 0	<b>CG</b> 0 0	<b>SHO</b> 0 0	<b>446</b> <b>SV</b> 0 0	84 IP 46.2 46.1	36 H 50 37	387 R 36 29	1098 ER 33 24	.230 HR 6 10	.312 BB 30 24	.372 \$0 53 43	.684 HBP 4 7
TOTALS PITCHING Cody Beckman Vick Bennett Zack Brown	114 W 0 1 0	418 L 3 4 0	ERA 6.36 4.66 4.50	<b>6</b> 30 10 14	852 GS 2 6 1	<b>GF</b> 10 0 4	<b>CG</b> 0 0 0	<b>SHO</b> 0 0 0	<b>446</b> SV 0 0 0	<b>B4</b> <b>IP</b> 46.2 46.1 20.0	36 H 50 37 20	387 R 36 29 13	1098 ER 33 24 10	.230 HR 6 10 4	.312 BB 30 24 14	.372 S0 53 43 23	.684 HBP 4 7 2
TOTALS PITCHING Dody Beckman Nick Bennett Zack Brown ustin Bullock	114 W 0 1 0 2	418 3 4 0 5	ERA 6.36 4.66 4.50 6.55	<b>6</b> 30 10 14 8	852 GS 2 6 1 8	<b>GF</b> 10 0 4 0	<b>CG</b> 0 0 0 0	<b>SHO</b> 0 0 0 0	<b>446</b> SV 0 0 0 0	84 IP 46.2 46.1 20.0 34.1	36 H 50 37 20 41	387 R 36 29 13 30	1098 ER 33 24 10 25	.230 HR 6 10 4 8	.312 BB 30 24 14 12	.372 53 43 23 30	.684 HBP 4 7 2 3
TOTALS TCHING Jody Beckman Jick Bennett Jick Bennett	114 W 0 1 0 2 5	418 L 3 4 0 5 9	ERA 6.36 4.66 4.50 6.55 4.74	<b>6</b> 30 10 14 8 19	<b>852</b> <b>GS</b> 2 6 1 8 18	<b>GF</b> 10 0 4 0 0	<b>CG</b> 0 0 0 0	<b>SHO</b> 0 0 0 0 0	<b>446</b> SV 0 0 0 0 0	<b>B4</b> <b>IP</b> 46.2 46.1 20.0 34.1 95.0	<b>36</b> <b>H</b> 50 37 20 41 113	<b>887</b> <b>R</b> 36 29 13 30 55	1098 ER 33 24 10 25 50	.230 HR 6 10 4 8 18	.312 BB 30 24 14 12 13	.372 53 43 23 30 60	.684 HBP 4 7 2 3 6
TOTALS PITCHING Jody Beckman Vick Bennett Jack Brown ustin Bullock Jusic Sontreras	114 W 0 1 0 2 5 0	<b>418</b> <b>L</b> 3 4 0 5 9 1	ERA 6.36 4.66 4.50 6.55 4.74 5.19	<b>6</b> 30 10 14 8 19 3	852 GS 2 6 1 8 18 3	<b>GF</b> 10 0 4 0 0 0	<b>CG</b> 0 0 0 0 0	<b>SHO</b> 0 0 0 0 0 0	446 SV 0 0 0 0 0 0	84 IP 46.2 46.1 20.0 34.1 95.0 8.2	<b>H</b> 50 37 20 41 113 9	<b>R</b> 36 29 13 30 55 7	1098 ER 33 24 10 25 50 50 5	.230 HR 6 10 4 8 18 2	.312 BB 30 24 14 12 13 3	.372 53 43 23 30 60 19	.684 HBP 4 7 2 3 6 1
TOTALS PITCHING Cody Beckman Vick Bennett Zack Brown Justin Bullock Lesús Castillo .uis Contreras Jake Cousins	114 W 0 1 0 2 5 0 0 0	<b>418</b> 3 4 0 5 9 1 1	ERA 6.36 4.66 4.50 6.55 4.74 5.19 3.00	<b>476</b> <b>G</b> 30 10 14 8 19 3 8	852 GS 2 6 1 8 18 3 0	<b>GF</b> 10 0 4 0 0 0 5	<b>CG</b> 0 0 0 0 0 0	<b>SHO</b> 0 0 0 0 0 0	446 SV 0 0 0 0 0 0 0 0 3	<b>B4</b> <b>IP</b> 46.2 46.1 20.0 34.1 95.0 8.2 9.0	<b>36</b> <b>H</b> 50 37 20 41 113 9 6	<b>R</b> 36 29 13 30 55 7 3	1098 ER 33 24 10 25 50 5 5 3	.230 HR 6 10 4 8 18 2 1	.312 BB 30 24 14 12 13 3 3 3	.372 53 43 23 30 60 19 14	.684 HBP 4 7 2 3 6 1 2
TOTALS PITCHING Cody Beckman Vick Bennett Zack Brown ustin Bullock lesús Castillo Luis Contreras Jake Cousins Lee Orawford	114 W 0 1 0 2 5 0 0 0 2	<b>418</b> 3 4 0 5 9 1 1 5	ERA           6.36           4.66           4.50           6.55           4.74           5.19           3.00           4.92	<b>476</b> <b>G</b> 30 10 14 8 19 3 8 25	852 GS 2 6 1 8 18 3 0 9	<b>GF</b> 10 0 4 0 0 0 5 4	CG 0 0 0 0 0 0 0 0	<b>SHO</b> 0 0 0 0 0 0 0 0	446 SV 0 0 0 0 0 0 0 3 1	<b>B4</b> <b>IP</b> 46.2 46.1 20.0 34.1 95.0 8.2 9.0 64.0	<b>36</b> <b>H</b> 50 37 20 41 113 9 6 60	<b>887</b> <b>8</b> 36 29 13 30 55 7 3 37	1098 ER 33 24 10 25 50 50 5 3 35	.230 HR 6 10 4 8 18 2 1 10	.312 BB 30 24 14 12 13 3 3 26	.372 53 43 23 30 60 19 14 66	.684 HBP 4 7 2 3 6 1 2 5
TOTALS PITCHING Jody Beckman Vick Bennett Lack Brown Lustin Bullock esús Castillo Luis Contreras Iake Cousins Lee Otrawford Bubba Derby	114 W 0 1 0 2 5 0 0 2 1	418 3 4 0 5 9 1 1 5 2	ERA           6.36           4.66           4.50           6.55           4.74           5.19           3.00           4.92           9.72	476 30 10 14 8 19 3 8 25 12	852 GS 2 6 1 8 18 3 0 9 3	<b>GF</b> 10 0 4 0 0 0 5 4 2	CG 0 0 0 0 0 0 0 0 0 0	<b>SHO</b> 0 0 0 0 0 0 0 0 0	446 SV 0 0 0 0 0 0 0 3 1 0	<b>B4</b> <b>IP</b> 46.2 46.1 20.0 34.1 95.0 8.2 9.0 64.0 25.0	<b>H</b> 50 37 20 41 113 9 6 60 34	<b>R</b> 36 29 13 30 55 7 3 37 27	1098 ER 33 24 10 25 50 50 5 3 35 35 27	.230 HR 6 10 4 8 18 2 1 10 6	.312 BB 30 24 14 12 13 3 3 26 11	.372 53 43 23 30 60 19 14 66 25	.684 HBP 4 7 2 3 6 1 2 5 5 6
TOTALS PITCHING Dody Beckman Vick Bennett Cack Brown ustin Bullock Lesús Castillo Luis Contreras Ake Cousins Leo Crawford Subba Derby Lucas Erceg	114 W 0 1 0 2 5 0 0 2 1 2 1 2	<b>418</b> 3 4 0 5 9 1 1 5 2 6	ERA           6.36           4.66           4.50           6.55           4.74           5.19           3.00           4.92           9.72           5.29	476 G 30 10 14 8 19 3 8 25 12 22	852 GS 2 6 1 8 18 3 0 9 3 13	GF 10 0 4 0 0 5 4 2 5	CG 0 0 0 0 0 0 0 0 0 0 0	<b>SHO</b> 0 0 0 0 0 0 0 0 0 0	446 SV 0 0 0 0 0 0 0 0 0 3 1 0 0	<b>B4</b> <b>IP</b> 46.2 46.1 20.0 34.1 95.0 8.2 9.0 64.0 25.0 47.2	36 H 50 37 20 41 113 9 6 60 34 38	<b>8</b> 7 <b>8</b> 36 29 13 30 55 7 3 37 27 35	1098 ER 33 24 10 25 50 5 5 3 35 27 28	.230 HR 6 10 4 8 18 2 1 10 6 5	.312 BB 30 24 14 12 13 3 3 26 11 35	.372 53 43 23 30 60 19 14 66 25 45	.684 HBP 4 7 2 3 6 1 2 5 6 4
TOTALS  PITCHING  Cody Beckman  Vick Bennett Zack Brown  Lustin Bullock Lesús Castillo  Luis Contreras Lake Cousins Leo Crawford  Jubba Derby Lucas Erceg Laylor Floyd	114 W 0 1 0 2 5 0 0 2 1 2 1 2 1	418 3 4 0 5 9 1 1 5 2 6 0	6         3698           ERA         6.36           4.66         4.50           6.55         4.74           5.19         3.00           4.92         9.72           5.29         0.00	<b>6</b> 30 10 14 8 19 3 8 25 12 22 7	852 GS 2 6 1 8 18 3 0 9 3 13 0	<b>GF</b> 10 4 0 0 5 4 2 5 4	CG 0 0 0 0 0 0 0 0 0 0 0 0	<b>SHO</b> 0 0 0 0 0 0 0 0 0 0 0	446 SV 0 0 0 0 0 0 0 0 0 3 1 0 0 2	<b>84</b> <b>IP</b> 46.2 46.1 20.0 34.1 95.0 8.2 9.0 64.0 25.0 47.2 7.1	36 H 50 37 20 41 113 9 6 60 34 38 4	<b>R</b> 36 29 13 30 55 7 3 37 27 35 0	1098 ER 33 24 10 25 50 5 5 3 35 27 28 0	.230 HR 6 10 4 8 18 2 1 10 6 5 0	.312 BB 30 24 14 12 13 3 3 26 11 35 2	.372 53 43 23 30 60 19 14 66 25 45 12	.684 HBP 4 7 2 3 6 1 2 5 5 6 4 0
TOTALS  PITCHING  Cody Beckman Vick Bennett Zack Brown Uustin Bullock Lesús Castillo .uis Contreras Lake Cousins .ee Orawford Bubba Derby .ucas Erceg Iaylor Floyd Bowden Francis	114 W 0 1 0 2 5 0 0 2 1 2 1 2 1 3	418 3 4 0 5 9 1 5 2 6 0 1	6         3698           ERA         6.36           4.66         4.50           6.55         4.74           5.19         3.00           4.92         9.72           5.29         0.00           3.86         100	476 6 30 10 14 8 19 3 8 25 12 22 7 4	852 2 6 1 8 18 3 0 9 3 13 0 4	<b>GF</b> 10 4 0 0 5 4 2 5 4 2 5 4 0	CG 0 0 0 0 0 0 0 0 0 0 0 0 0 0	<b>SHO</b> 0 0 0 0 0 0 0 0 0 0 0 0 0	446 SV 0 0 0 0 0 0 0 0 3 1 0 0 2 0	<b>84</b> <b>IP</b> 46.2 46.1 20.0 34.1 95.0 8.2 9.0 64.0 25.0 47.2 7.1 21.0	36 H 50 37 20 41 113 9 6 60 34 38 4 18	<b>R</b> 36 29 13 30 55 7 3 37 27 35 0 9	1098 ER 33 24 10 25 50 5 3 35 27 28 0 9	.230 HR 6 10 4 8 18 2 1 10 6 5 0 5 5	.312 BB 30 24 14 12 13 3 26 11 35 2 5	.372 53 43 23 30 60 19 14 66 25 45 12 26	.684 HBP 4 7 2 3 6 1 2 5 6 4 0 1
TOTALS  PITCHING  Cody Beckman  Vick Bennett  Cack Brown  Lustin Bullock  Lustin Bullock  Lusis Contreras  Lake Cousins  Lee Orawford  Bubba Derby  Lucas Erceg  Ifaylor Floyd  Sowden Francis  Brooks Hall	114 W 0 1 0 2 5 0 0 2 1 2 1 2 1 3 0	418 L 3 4 0 5 9 1 5 2 6 0 1 0	ERA           6.36           4.66           4.50           6.55           4.74           5.19           3.00           4.92           9.72           5.29           0.00           3.86           9.82	476 30 10 14 8 19 3 8 25 12 22 7 4 2 2 7 4 2	852 GS 2 6 1 8 8 18 3 0 9 3 13 0 4 2	GF 10 4 0 0 5 4 2 5 4 2 5 4 0 0	CG 0 0 0 0 0 0 0 0 0 0 0 0 0 0 0 0 0	<b>SHO</b> 0 0 0 0 0 0 0 0 0 0 0 0 0 0 0 0 0 0 0	446 SV 0 0 0 0 0 0 0 0 3 1 0 0 2 0 0	84 IP 46.2 46.1 20.0 34.1 95.0 8.2 9.0 64.0 25.0 47.2 7.1 21.0 3.2	36 H 50 37 20 41 113 9 6 60 34 38 4 18 5	<b>8</b> <b>7</b> <b>7</b> <b>3</b> <b>3</b> <b>7</b> <b>3</b> <b>3</b> <b>7</b> <b>3</b> <b>3</b> <b>7</b> <b>3</b> <b>3</b> <b>7</b> <b>3</b> <b>3</b> <b>7</b> <b>3</b> <b>3</b> <b>7</b> <b>3</b> <b>3</b> <b>7</b> <b>3</b> <b>3</b> <b>7</b> <b>3</b> <b>3</b> <b>7</b> <b>3</b> <b>3</b> <b>7</b> <b>3</b> <b>3</b> <b>7</b> <b>3</b> <b>3</b> <b>7</b> <b>13</b> <b>3</b> <b>13</b> <b>13</b> <b>13</b> <b>13</b> <b>13</b> <b>13</b>	1098 ER 33 24 10 25 50 5 3 35 27 28 0 9 4	.230 HR 6 10 4 8 18 2 1 10 6 5 0 5 1	.312 BB 30 24 14 12 13 3 26 11 35 2 5 2 5 2	.372 53 43 23 30 60 19 14 66 25 45 12 26 6	.684 HBP 4 7 2 3 6 1 2 5 6 4 0 1 0 1 0
TOTALS  PITCHING  Cody Beckman  Vick Bennett Zack Brown  Lustin Bullock Lesús Castillo  Luis Contreras Lake Cousins Leo Crawford Bubba Derby Lucas Erceg [raylor Floyd Bowden Francis Brooks Hall Matt Hardy	114 W 0 1 0 2 5 0 0 2 1 2 1 3 0 1 1 3 0 1	418 3 4 0 5 9 1 1 5 2 6 0 1 0 3	ERA           6.36           4.66           4.50           6.55           4.74           5.19           3.00           4.92           9.72           5.29           0.00           3.86           9.82           3.83	476 30 10 14 8 19 3 8 25 12 22 7 4 2 27 27	852 GS 2 6 1 8 8 18 3 0 9 3 3 13 0 4 2 1	<b>GF</b> 10 0 4 0 0 5 4 2 5 4 0 0 10	CG 0 0 0 0 0 0 0 0 0 0 0 0 0 0 0 0 0 0 0	<b>SHO</b> 0 0 0 0 0 0 0 0 0 0 0 0 0 0 0 0 0 0 0	446 SV 0 0 0 0 0 0 0 0 0 0 0 0 0 0 0 0 2 0	84 IP 46.2 46.1 20.0 34.1 95.0 8.2 9.0 64.0 25.0 47.2 7.1 21.0 3.2 42.1	<b>36</b> <b>H</b> 50 37 20 41 113 9 6 60 34 38 4 18 5 35	<b>B</b> <b>B</b> <b>C</b> <b>C</b> <b>C</b> <b>C</b> <b>C</b> <b>C</b> <b>C</b> <b>C</b>	1098 ER 33 24 10 25 50 5 3 35 27 28 0 9 4 18	.230 HR 6 10 4 8 18 2 1 10 6 5 0 5 1 8	.312 BB 30 24 14 12 13 3 3 26 11 35 2 5 2 19	.372 53 43 23 30 60 19 14 66 25 45 12 26 6 52	.684 HBP 4 7 2 3 6 1 2 5 6 4 0 1 0 1 0 1
TOTALS  PITCHING  Cody Beckman  Vick Bennett Zack Brown  Lustin Bullock lesús Castillo  Luis Contreras lake Cousins Lee Orawford Bubba Derby Lucas Erceg Iaylor Floyd Bowden Francis Brooks Hall Matt Hardy LT. Hintzen	114 W 0 1 0 2 5 0 0 2 1 2 1 3 0 1 5 5 0 0 2 1 5 0 0 2 1 5 0 0 2 1 5 0 0 2 5 0 0 2 5 0 0 2 5 0 0 2 5 0 0 2 1 5 0 0 2 5 0 0 1 5 0 0 2 5 0 0 1 5 0 0 1 5 0 0 1 5 0 0 1 5 0 0 1 5 0 0 1 5 0 0 1 5 0 0 1 5 0 0 1 5 0 1 5 0 1 5 0 1 5 0 1 5 0 1 5 0 1 5 0 1 5 1 5 1 5 1 5 1 5 1 5 1 5 1 5 1 5 1 5 1 1 1 5 1 1 1 5 1 5 1 5 1 1 1 1 1 1 1 1 1 1 1 1 1	418 L 3 4 0 5 9 1 1 5 2 6 0 1 0 3 3 3	6         3698           ERA         6.36           4.66         4.50           6.55         4.74           5.19         3.00           4.92         9.72           5.29         0.00           3.86         9.82           3.83         3.88	<b>476</b> <b>3</b> 0 10 14 8 19 3 8 25 12 222 7 4 2 27 36	852 2 6 1 8 18 3 0 9 3 13 0 4 2 1 1 1	<b>GF</b> 10 0 4 0 0 5 4 2 5 4 0 0 10 8	CG 0 0 0 0 0 0 0 0 0 0 0 0 0 0 0 0 0 0 0	<b>SHO</b> 0 0 0 0 0 0 0 0 0 0 0 0 0 0 0 0 0 0 0	446 SV 0 0 0 0 0 0 0 0 0 0 0 0 0 0 0 0 0 0	84           IP           46.2           46.1           20.0           34.1           95.0           8.2           9.0           64.0           25.0           47.2           7.1           21.0           3.2           42.1           58.0	36           H           50           37           20           41           113           9           60           34           38           4           18           5           35           50	387           R           36           29           13           300           555           7           37           27           35           0           9           4           21           31	1098 ER 33 24 10 25 50 5 3 35 27 28 0 9 4 18 25	.230 HR 6 10 4 8 18 2 1 10 6 5 0 5 1 8 11	.312 BB 30 24 14 12 13 3 3 26 11 35 2 5 2 19 18	.372 53 43 23 30 60 19 14 66 25 45 12 26 6 52 79	.684 4 7 2 3 6 1 2 5 6 4 0 1 0 1 1 1
TOTALS TO	114 W 0 1 0 2 5 0 0 2 1 2 1 3 0 1 5 4	418 3 4 0 5 9 1 1 5 2 6 0 1 0 3 3 1	6         3698           ERA         6.36           4.66         4.50           6.55         4.74           5.19         3.00           4.92         9.72           5.29         0.00           3.86         9.82           3.83         3.88           2.98         2.98	<b>476</b> <b>6</b> 30 10 14 8 19 3 8 25 12 22 7 4 22 7 4 2 27 36 36	852           GS           2           6           1           8           18           3           0           9           3           13           0           4           2           1           0	<b>GF</b> 10 0 4 0 0 5 4 2 5 4 0 0 10 8 16	CG 0 0 0 0 0 0 0 0 0 0 0 0 0 0 0 0 0 0 0	<b>SHO</b> 0 0 0 0 0 0 0 0 0 0 0 0 0 0 0 0 0 0 0	446 SV 0 0 0 0 0 0 0 0 0 0 0 0 0 0 0 0 0 0	84 IP 46.2 46.1 20.0 34.1 95.0 8.2 9.0 64.0 25.0 47.2 7.1 21.0 3.2 42.1 58.0 42.1	36           H           50           37           20           41           113           9           6           60           34           38           4           18           5           355           50           33	387           R         36         29           13         30         55           55         7         3           377         277         35           0         9         4           211         311         18	1098 ER 33 24 10 25 50 5 3 35 27 28 0 9 4 18 25 14	.230 HR 6 10 4 8 18 2 1 10 6 5 5 0 5 1 8 11 4	.312 BB 30 24 14 12 13 3 3 26 11 35 2 5 2 19 18 20	.372 53 43 23 30 60 19 14 66 25 45 12 26 6 52 79 47	.684 HBP 4 7 2 3 6 6 1 2 5 6 6 4 0 1 0 1 1 5 5
TOTALS  PITCHING  Cody Beckman  Vick Bennett  Cack Brown  Lack Brown  Lack Brown  Luis Contreras  Lake Cousins  Leo Grawford  Bubba Derby  Lucas Erceg  Taylor Floyd  Sowden Francis  Brooks Hall  Matt Hardy  LT. Hintzen  Sobbie Hitt  Vathan Kirby	114 W 0 1 0 2 5 0 0 2 1 2 1 3 0 1 5 4 0	418 3 4 0 5 9 1 1 5 2 6 0 1 0 3 3 1 1 1	6         3698           ERA         6.36           4.66         4.50           6.55         4.74           5.19         3.00           4.92         9.72           5.29         0.00           3.86         9.82           3.88         2.98           1.93         .93	<b>4776</b> <b>6</b> 300 100 14 8 93 3 8 55 12 22 22 7 4 2 227 7 4 2 27 36 366 17	852           GS           2           6           1           8           18           3           0           9           3           13           0           4           2           1           0           0	<b>GF</b> 10 0 4 0 0 5 4 2 5 4 0 0 10 8 16 2	CG 0 0 0 0 0 0 0 0 0 0 0 0 0 0 0 0 0 0 0	<b>SHO</b> 0 0 0 0 0 0 0 0 0 0 0 0 0 0 0 0 0 0 0	446 SV 0 0 0 0 0 0 0 0 0 0 0 0 0 0 0 0 0 0	84           IP           46.2           46.1           20.0           34.1           95.0           64.0           25.0           47.2           7.1           21.0           3.2           42.1           58.0           42.1           18.2	36           H           50           37           20           41           113           9           6           60           34           38           4           18           5           355           50           33           12	387           R         36         29           13         30         55           7         3         377           355         0         9         4           21         31         18         8	1098           ER           33           24           10           25           50           5           335           27           28           0           9           4           18           255           14           4	.230 HR 6 10 4 8 18 2 1 10 6 5 5 1 8 11 4 1 1	.312 BB 30 24 14 12 13 3 26 11 35 2 5 2 19 18 20 13	.372 53 43 23 30 60 19 14 66 52 79 47 19	.684 HBP 4 7 2 3 6 6 1 2 5 6 4 0 1 2 5 6 4 0 1 1 5 2
TOTALS  PITCHING  Cody Beckman  Vick Bennett  Cack Brown  ustin Bullock  lesús Castillo  .uis Contreras  Ake Cousins  .eo Crawford  Subba Derby .ucas Erceg  Gaylor Floyd  Sowden Francis  Brooks Hall  Matt Hardy  .I. Hintzen Nobbie Hitt  Vathan Kirby  Sarlos Luna	114 W 0 1 0 2 5 0 0 2 1 2 1 3 0 1 5 4 0 1 5 4 0 1 5 4 0 1 5 4 0 1 5 1 1 1 5 1 5 1 5 1 5 1 1 5 1 5 1 5 1 1 1 1 5 1 1 1 1 1 1 1 1 1 1 1 1 1	418 L 3 4 0 5 9 1 1 5 2 6 0 1 0 3 3 1 1 3	ERA           6.36           4.66           4.50           6.55           4.74           5.19           3.00           4.92           9.72           5.29           0.00           3.86           9.82           3.83           3.88           2.98           1.93           3.07	<b>4776</b> <b>3</b> 0 10 14 8 19 3 8 25 12 22 22 7 4 2 27 36 36 17 6	852           GS         2           6         1           18         3           0         9           3         13           0         4           2         1           1         0           0         6	<b>GF</b> 10 0 4 0 0 5 4 2 5 4 0 0 10 8 16 2 0	CG 0 0 0 0 0 0 0 0 0 0 0 0 0 0 0 0 0 0 0	<b>SHO</b> 0 0 0 0 0 0 0 0 0 0 0 0 0 0 0 0 0 0 0	446 SV 0 0 0 0 0 0 0 0 0 0 0 0 0	84           IP           46.2           46.1           20.0           34.1           95.0           8.2           9.0           64.0           25.0           47.2           7.1           21.0           3.2           42.1           58.0           42.1           18.2           29.1	36           H           50           37           20           41           113           9           6           60           34           18           5           35           50           33           12           27	387           R           36           29           13           30           55           7           3           77           35           0           9           4           21           31           18           8           10	1098           BR           33           24           10           25           50           5           335           27           28           0           9           4           18           255           14           4           10	.230 HR 6 10 4 8 18 2 1 10 6 5 5 1 8 11 4 1 4 1 4	.312 BB 30 24 14 12 13 3 26 11 35 2 5 2 19 18 20 13 4	.372 53 43 23 30 60 19 14 66 25 45 12 26 6 52 79 47 19 26	.684 HBP 4 7 2 3 6 6 1 2 5 6 4 0 1 2 5 6 4 0 1 1 5 2 0 0
TOTALS TOTAL TO	114 W 0 1 0 2 5 0 0 2 1 2 1 3 0 1 5 4 0 1 5 4 0 1 5 5 0 0 1 5 5 0 0 1 5 5 0 0 1 5 5 0 0 1 5 5 0 0 1 5 5 0 0 1 5 5 0 0 1 5 5 0 0 1 5 5 0 0 1 5 5 0 0 1 5 5 0 0 1 5 5 0 0 1 5 5 0 0 1 5 5 5 0 0 1 5 5 5 5 5 5 5 5 5 5 5 5 5	418 L 3 4 0 5 9 1 1 5 2 6 0 1 0 3 3 1 1 3 0	ERA           6.36           4.66           4.50           6.55           4.74           5.19           0.00           4.92           9.72           5.29           0.00           3.86           9.82           3.83           1.93           3.07           2.10	<b>4776</b> <b>3</b> 0 10 14 8 9 3 8 25 12 22 7 4 2 27 36 36 36 17 6 16	852           2           6           1           8           18           3           0           3           13           0           4           2           1           0           6           7	<b>GF</b> 10 0 4 0 0 5 5 4 2 5 4 0 0 10 8 8 16 2 0 1	CG 0 0 0 0 0 0 0 0 0 0 0 0 0 0 0 0 0 0 0	SH0 0 0 0 0 0 0 0 0 0 0 0 0 0 0 0 0 0 0	446 SV 0 0 0 0 0 0 0 0 0 0 0 0 0	84           IP           46.2           46.1           20.0           34.1           95.0           8.2           9.0           64.0           25.0           47.2           7.1           21.0           3.2           42.1           58.0           42.1           58.0           42.1           58.1	36           H           50           37           20           41           113           9           6           60           34           38           4           18           5           33           12           27           33	387           R           36           29           13           305           55           7           337           277           35           0           9           4           131           18           8           10           13	1098           BR           33           24           10           25           50           5           335           27           28           0           9           4           18           255           14           4           10           12	.230 HR 6 10 4 8 8 18 2 1 10 6 5 0 5 1 8 11 4 1 4 5	.312 BB 30 24 14 12 13 3 26 11 35 2 5 2 19 18 20 13 4 8	.372           53           43           23           300           60           19           14           66           25           45           12           26           62           79           47           19           26           65	.684 HBP 4 7 2 3 6 1 2 5 6 4 0 1 2 5 6 4 0 1 1 5 5 6 4 0 1 1 5 2 0 2 2
TOTALS  PTCHING  Cody Beckman  Vick Bennett  Cack Brown  Uustin Bullock  Luis Contreras  Ake Cousins  Leo Grawford  Bubba Derby  Lucas Erceg  Caylor Floyd  Sowden Francis  Arooks Hall  Matt Hardy  LT. Hintzen  Nobbie Hitt  Vathan Kirby  Carlos Luna  Ndy Otero  Cam Robinson	114 W 0 1 0 2 5 0 0 2 1 2 1 3 0 1 5 4 0 1 5 0 0 0 2 1 2 1 3 0 0 0 0 0 0 0 0 0 0 0 0 0	418 3 4 0 5 9 1 1 5 2 6 0 1 0 3 3 1 1 3 0 0 0	ERA           6.36           4.66           4.50           6.53           4.74           5.19           3.00           4.92           9.72           5.29           0.00           3.86           9.83           3.88           2.98           1.93           3.07           2.10           0.00	<b>4776</b> <b>3</b> 00 100 144 8 9 3 8 255 12 222 7 4 2 27 4 2 27 366 366 17 6 16 16	B52           2           6           1           8           18           3           0           3           13           0           4           2           1           0           6           7           0	GF           10           0           4           0           5           4           2           5           4           0           10           10           8           16           2           1           0	CG 0 0 0 0 0 0 0 0 0 0 0 0 0 0 0 0 0 0 0	SH0 0 0 0 0 0 0 0 0 0 0 0 0 0 0 0 0 0 0	446 SV 0 0 0 0 0 0 0 0 0 0 0 0 0	84           IP           46.2           46.1           20.0           34.1           95.0           8.2           9.0           64.0           25.0           47.2           7.1           21.0           3.2           42.1           58.0           42.1           58.1           51.1           1.0	36           H           50           37           20           41           113           9           6           60           34           38           4           18           5           333           12           27           33           1	387           R           36           29           13           30           55           7           37           27           35           0           9           4           11           18           8           10           13           0	1098           ER           33           24           10           25           50           5           33           27           28           0           9           4           18           255           14           10           12           0	.230 HR 6 10 4 8 8 18 2 1 10 6 5 0 5 1 8 11 4 1 4 5 0 0 5	.312           BB           30           24           14           12           13           3           26           11           35           2           5           2           19           18           20           13           4           8           0	.372           53           43           23           30           60           19           14           66           25           26           6           52           79           47           926           65           2           65           2	.684 HBP 4 7 2 3 6 1 2 5 6 4 0 1 2 5 6 4 0 1 1 5 5 6 4 0 1 5 5 6 4 0 1 5 5 6 2 0 2 0 0
TOTALS PITCHING Cody Beckman Vick Bennett Cack Brown Uastin Bullock Lesús Castillo Luis Contreras Lesús Castillo Lis Contre Lesús Castillo Lis C	114 W 0 1 0 2 5 0 0 2 1 2 1 3 0 1 5 4 0 1 5 4 0 1 5 2 2 1 2 1 2 1 5 0 0 2 1 5 0 0 2 1 2 1 5 0 0 2 1 2 2 1 2 2 1 2 2 1 2 2 1 2 2 2 1 2 2 2 2 2 1 2 2 2 1 2 2 2 2 2 1 2 2 2 2 2 2 2 2 2 2 2 2 2	418 3 4 0 5 9 1 1 5 2 6 0 1 0 3 3 1 1 3 0 0 2	ERA           6.36           4.66           4.50           6.55           4.74           5.19           3.00           9.72           5.29           0.00           3.83           3.883           3.883           3.883           3.982           3.007           2.10           0.000           1.96	476           G           30           10           4           8           25           12           227           36           36           176           16           1           8	B52           2           6           1           8           3           0           9           3           13           0           4           2           1           0           6           7           0           8	OF           10           0           4           0           5           4           2           5           4           0           10           8           16           2           0           1           0           0	CG 0 0 0 0 0 0 0 0 0 0 0 0 0 0 0 0 0 0 0	SHO         O           0         0         0           0         0         0         0           0         0         0         0         0           0	446 SV 0 0 0 0 0 0 0 0 0 0 0 0 0	84           IP           46.2           46.3           20.0           34.1           95.0           8.2           9.0           64.0           25.0           47.2           7.1           21.0           3.2           42.1           58.0           42.1           58.0           42.1           18.2           29.1           1.1           1.0           41.1	36           H           50           37           20           41           113           9           6           60           34           38           4           18           5           355           500           333           12           733           1           26	B           36           29           13           30           55           7           3           37           27           30           9           4           21           31           18           8           10	1098           ER           33           24           10           25           50           5           335           27           28           0           9           4           18           255           14           4           102           0           9	.230 HR 6 10 4 8 18 2 1 10 6 5 0 5 1 8 11 4 1 4 5 0 1 8 11 4 0 1 1	.312           BB           30           24           14           12           13           3           26           11           35           2           19           18           20           13           4           0           21	.372           S0           53           43           23           30           60           19           46           25           45           12           26           52           79           47           19           265           2           67	.684 HBP 4 7 2 3 6 1 2 5 6 4 0 1 2 5 6 4 0 1 1 5 2 0 2 0 2 0 2
TOTALS  TOTAL  TOTALS  TOTAL  TOT	114           W         0           1         0           2         5           0         2           1         2           5         0           2         1           3         0           1         5           4         0           1         5           0         2           0         1           5         0           2         0	418 3 4 0 5 9 1 1 5 2 6 0 1 0 3 3 1 1 3 0 0 2 2 2	ERA 6.366 4.66 4.50 6.55 4.74 5.19 3.00 4.92 9.72 5.29 0.00 3.86 9.82 3.83 3.88 2.98 3.88 2.98 3.83 3.88 2.98 3.07 2.10 0.00 0.00 3.45	476           G           30           10           14           8           21           22           7           4           2           77           36           36           17           6           16           1           8           36	852           2           6           1           8           18           3           0           9           3           13           0           4           2           1           0           6           7           0           6           7           0           6           7           0           0           6           7           8           0	OF           10           0           4           0           5           4           2           5           4           0           10           8           16           2           0           1           0           12	CG 0 0 0 0 0 0 0 0 0 0 0 0 0 0 0 0 0 0 0	SHO         O           0         0         0           0         0         0         0           0         0         0         0         0           0	446 SV 0 0 0 0 0 0 0 0 0 0 0 0 0	84           IP           46.2           46.1           20.0           34.1           95.0           8.2           9.0           64.0           25.0           47.2           7.1           21.0           3.2           42.1           58.0           42.1           18.2           29.1           51.1           1.0           41.1           47.0	36           H           50           37           20           41           13           9           6           60           34           38           4           18           5           35           50           333           12           27           33           12           26           42	387           R           36           29           13           30           55           7           337           27           35           0           9           4           21           31           18           8           10           19	1098           ER           33           24           10           25           50           5           335           27           28           0           9           4           18           25           14           4           10           12           9           18	.230 HR 6 10 4 8 8 8 2 1 10 6 5 1 8 11 4 1 5 0 5 1 8 11 4 5 0 1 5 5	.312           BB           30           24           12           13           3           26           11           35           2           5           2           19           18           20           13           4           8           0           21           17	.372           S0           53           43           30           60           19           14           66           25           45           12           26           6           52           79           26           652           79           26           652           67           65	.684 HBP 4 7 2 3 6 1 2 5 6 4 0 1 2 5 6 4 0 1 0 1 5 2 0 2 0 2 4
TOTALS  PITCHING  Cody Beckman Vick Bennett Zack Brown Justin Bullock Lesús Castillouis Contreras Jake Cousinseo Grawford Bubba Derbyucas Erceg Faylor Floyd Bowden Francis Brooks Hall Matt Hardy LT. Hintzen Sobbie Hitt Vathan Kirby Zarlos Luna Andy Otero Cam Robinson Ethan Small Peter Strzelecki Lustin Topa	114           W         0           0         1           0         2           5         0           0         2           1         3           0         1           5         0           2         1           3         0           1         5           0         2           0         1           5         0           2         0           0         0	418 3 4 0 5 9 1 1 5 2 6 0 1 0 3 3 1 1 3 0 0 2 2 0	ERA 6.36 4.66 6.55 4.74 5.19 9.72 5.29 9.72 5.29 9.72 3.88 9.82 3.88 2.98 1.93 3.07 2.10 0.00 1.96 2.10 0.00 1.96 2.10 0.01 1.96 2.10 0.01 1.96 2.10 0.01 1.96 2.10 0.01 1.96 1.97 2.10 0.01 1.98 1.93 1.94 1.93 1.94 1.93 1.94 1	476           G           30           10           114           8           19           3           8           25           12           27           36           17           6           16           1           8           36           4	852           2           6           1           8           18           3           0           9           3           13           0           4           2           1           0           6           7           0	<b>GF</b> 10 0 4 0 0 5 4 2 5 4 0 0 10 8 8 16 2 0 1 0 0 12 0 0	CG 0 0 0 0 0 0 0 0 0 0 0 0 0 0 0 0 0 0 0	SHO         O           0         0         0           0         0         0         0           0         0         0         0         0           0         0         0         0         0         0           0	446 SV 0 0 0 0 0 0 0 0 0 0 0 0 0	84           IP           46.2           20.0           34.1           95.0           8.2           9.0           64.0           25.0           47.2           71           21.0           3.2           42.1           58.0           42.1           51.1           1.0           41.1           4.0	36           H           50           37           20           41           113           9           6           60           34           38           4           18           5           500           333           12           27           33           12           27           33           12           26           42           2	B         B           36         29           13         30           555         7           3         37           27         35           0         9           4         21           31         18           8         10           13         0           10         19           1         1	1098           ER           33           24           10           25           50           5           335           27           28           0           9           4           18           254           4           10           12           0           9           18           18           18           18           18           18           18           18           18           18           18	.230 HR 6 10 4 8 18 2 1 4 1 4 5 0 5 1 8 11 4 5 0 1 5 1 8 11 4 5 0 5 1 6 5 1 6 5 1 6 1 6 1 7 1 1 1 1 1 1 1 1 1 1 1 1 1	.312           BB           30           24           12           13           3           26           11           35           2           5           2           18           20           13           4           8           0           21           17           2	.372           S0           53           43           23           30           60           91           14           66           25           45           26           67           65           2           67           65           2	.684 HBP 4 7 2 3 6 1 2 5 6 4 0 1 2 5 6 4 0 1 1 5 2 0 2 2 0 2 4 0 2 4 0
TOTALS PTTCHING Cody Beckman Vick Bennett Zack Brown Uustin Bullock Jesús Castillo Luis Contreras Jake Cousins Leo Crawford Bubba Derby Lucas Erceg Taylor Floyd Bowden Francis Brooks Hall Matt Hardy J.T. Hintzen Robbie Hitt Vathan Kirby Carlos Luna Andy Otero Cam Robinson Ethan Small Peter Strzelecki Justin Topa Zach Vennaro	114           W           0           1           0           2           5           0           2           1           3           0           1           5           0           2           1           5           0           1           5           0           1           5           0           1	418 3 4 0 5 9 1 1 5 2 6 0 1 0 3 3 1 1 3 0 0 2 2 0 3	ERA 6.36644.66 4.6644.50 6.5544.74 5.19 9.72 9.72 9.72 9.72 9.72 9.72 9.72 9.7	476           G           300           10           14           8           19           3           25           12           22           7           4           2           27           366           366           16           1           8           36           4           37	852           2           6           1           8           18           3           0           9           3           13           0           4           2           1           0           6           7           0           6           7           0 <td>GF           10           0           0           0           5           4           0           5           4           0           10           8           16           2           0           1           0           12           0           9</td> <td>CG 0 0 0 0 0 0 0 0 0 0 0 0 0 0 0 0 0 0 0</td> <td>SHO         O           0         0         0           0         0         0         0           0         0         0         0         0           0         0         0         0         0         0           0</td> <td>446 SV 0 0 0 0 0 0 0 0 0 0 0 0 0 0 0 0 0 0</td> <td>84           IP           46.2           46.1           20.0           34.1           95.0           64.0           25.0           64.0           25.0           71           21.0           3.2           71           21.0           3.2           9.1           18.2           29.1           18.2           29.1           1.0           41.1           4.0           36.2</td> <td>36           H           50           37           20           41           113           9           6           60           34           38           4           18           5           50           33           12           27           33           1           26           42           2           47</td> <td>B         B           36         29           13         30           55         7           3         37           7         3           37         27           35         0           9         4           211         18           8         10           13         0           10         19           1         35</td> <td>1098           ER           33           24           10           25           50           5           335           27           28           0           9           4           18           255           14           10           12           0           9           18           25           14           10           12           0           9           18           25           14           10           12           0           9           18           25           14           10           12           0           9           1           31</td> <td>.230 HR 6 10 4 8 18 2 1 10 6 5 0 5 1 8 11 4 5 0 5 1 8 11 4 5 0 15 0 8 8</td> <td>.312           BB           30           24           14           12           13           2           13           2           11           35           2           19           18           20           13           4           8           0           213           4           8           0           213           2           23</td> <td>.372           S0           53           43           23           300           60           19           14           66           25           45           12           6           52           79           47           9           47           9           65           2           675           2           675           2           675           2           50</td> <td>.684 HBP 4 7 2 3 6 1 2 5 6 4 0 1 2 5 6 4 0 1 0 1 1 5 2 0 2 2 0 2 2 0 2 2 0 5 5 5 5 5 5 5 5</td>	GF           10           0           0           0           5           4           0           5           4           0           10           8           16           2           0           1           0           12           0           9	CG 0 0 0 0 0 0 0 0 0 0 0 0 0 0 0 0 0 0 0	SHO         O           0         0         0           0         0         0         0           0         0         0         0         0           0         0         0         0         0         0           0	446 SV 0 0 0 0 0 0 0 0 0 0 0 0 0 0 0 0 0 0	84           IP           46.2           46.1           20.0           34.1           95.0           64.0           25.0           64.0           25.0           71           21.0           3.2           71           21.0           3.2           9.1           18.2           29.1           18.2           29.1           1.0           41.1           4.0           36.2	36           H           50           37           20           41           113           9           6           60           34           38           4           18           5           50           33           12           27           33           1           26           42           2           47	B         B           36         29           13         30           55         7           3         37           7         3           37         27           35         0           9         4           211         18           8         10           13         0           10         19           1         35	1098           ER           33           24           10           25           50           5           335           27           28           0           9           4           18           255           14           10           12           0           9           18           25           14           10           12           0           9           18           25           14           10           12           0           9           18           25           14           10           12           0           9           1           31	.230 HR 6 10 4 8 18 2 1 10 6 5 0 5 1 8 11 4 5 0 5 1 8 11 4 5 0 15 0 8 8	.312           BB           30           24           14           12           13           2           13           2           11           35           2           19           18           20           13           4           8           0           213           4           8           0           213           2           23	.372           S0           53           43           23           300           60           19           14           66           25           45           12           6           52           79           47           9           47           9           65           2           675           2           675           2           675           2           50	.684 HBP 4 7 2 3 6 1 2 5 6 4 0 1 2 5 6 4 0 1 0 1 1 5 2 0 2 2 0 2 2 0 2 2 0 5 5 5 5 5 5 5 5
TOTALS PTTCHING Cody Beckman Vick Bennett Zack Brown Justin Bullock Jesús Castillo Luis Contreras Jake Cousins Leo Crawford Bubba Derby Lucas Erceg Taylor Floyd Bowden Francis Brooks Hall Watt Hardy J.T. Hintzen Robbie Hitt Nathan Kirby Carlos Luna Andy Otero Cam Robinson Ethan Small Peter Strzelecki Justin Topa Zach Vennaro Bobby Wahl	114           W           0           1           0           2           5           0           2           1           3           0           2           1           5           0           2           0           1           5           0           2           0           1           5           0           1           5           0           1           0           1           5           0           1           5           0           1           0           0	<b>418</b> 3 4 0 5 9 1 1 5 2 6 0 1 0 3 3 1 1 3 0 0 2 2 0 3 0	Big         Big           6.36         4.66           4.50         6.55           4.74         5.19           5.29         9.72           9.72         9.82           3.83         3.88           2.98         2.98           1.93         3.07           2.10         0.00           3.45         2.25	476           G           300           10           14           8           19           3           25           12           22           7           4           2           36           366           17           6           18           366           17           8           366           377           2	852           2           6           1           8           18           3           0           9           3           13           0           4           2           1           0           6           7           0	<b>GF</b> 10 0 4 0 0 5 4 2 5 4 2 5 4 0 0 10 8 16 2 0 1 0 0 12 0 9 0	CG 0 0 0 0 0 0 0 0 0 0 0 0 0 0 0 0 0 0 0	SHO         O           0         0         0           0         0         0         0           0         0         0         0         0           0         0         0         0         0         0           0	446 SV 0 0 0 0 0 0 0 0 0 0 0 0 0 0 0 0 0 0	84           IP           46.2           46.1           20.0           34.1           29.0           64.0           25.0           47.2           7.1           21.0           58.0           42.1           58.0           42.1           58.0           42.1           51.1           1.2	36           H           50           37           20           41           113           9           60           34           38           4           18           5           303           127           333           1           26           42           2           47           3	387           R         36           29         13         30           555         7         3         377           27         355         0         9         4           21         311         18         8         10           131         18         0         10         19           135         0         10         19         1           355         4         4         10         10	1098           ER           33           24           10           25           50           5           335           27           9           4           102           14           4           102           9           18           1           1           31           4	.230 HR 6 10 4 8 18 2 1 10 6 5 0 5 1 8 11 4 1 5 0 5 1 8 11 4 5 0 1 5 0 8 11 5 0 8 11 5 0 8 11 6 5 0 5 1 8 8 11 6 8 8 8 11 8 9 10 8 9 10 8 9 10 8 9 10 8 10 8	.312           BB           30           24           14           12           33           26           11           35           26           11           35           2           19           18           20           13           4           8           0           21           17           23           2	.372           53           43           23           30           60           19           14           66           25           45           12           26           6           52           79           26           65           2           67           65           2           67           65           2           50           4	.684 HBP 4 7 2 3 6 1 2 5 6 4 0 1 2 5 6 4 0 1 0 1 1 5 2 0 2 2 0 2 4 0 5 5 0 2 0 2 4 0 5 5 0 2 0 2 5 0 0 1 1 1 1 1 1 1 1 1 1 1 1 1 1 1 1 1
TOTALS PTTCHING Cody Beckman Nick Bennett Zack Brown Justin Bullock Jesús Castillo Luis Contreras Jake Cousins Leo Crawford Bubba Derby Lucas Erceg Taylor Floyd Bowden Francis Brooks Hall Matt Hardy J.T. Hintzen Robbie Hitt Nathan Kirby Carlos Luna Andy Otero Cam Robinson Ethan Small Peter Strzelecki Justin Topa Zach Vennaro Bobby Wahl Braden Webb Noah Zavolas	114           W           0           1           0           2           5           0           2           1           3           0           1           5           0           2           1           5           0           1           5           0           1           5           0           1	418 3 4 0 5 9 1 1 5 2 6 0 1 0 3 3 1 1 3 0 0 2 2 0 3	ERA 6.36644.66 4.6644.50 6.5544.74 5.19 9.72 9.72 9.72 9.72 9.72 9.72 9.72 9.7	476           G           300           10           14           8           19           3           25           12           22           7           4           2           27           366           366           16           1           8           36           4           37	852           2           6           1           8           18           3           0           9           3           13           0           4           2           1           0           6           7           0           6           7           0 <td>GF           10           0           0           0           5           4           0           5           4           0           10           8           16           2           0           1           0           12           0           9</td> <td>CG 0 0 0 0 0 0 0 0 0 0 0 0 0 0 0 0 0 0 0</td> <td>SHO         O           0         0         0           0         0         0         0           0         0         0         0         0           0         0         0         0         0         0           0</td> <td>446 SV 0 0 0 0 0 0 0 0 0 0 0 0 0 0 0 0 0 0</td> <td>84           IP           46.2           46.1           20.0           34.1           95.0           64.0           25.0           64.0           25.0           71           21.0           3.2           71           21.0           3.2           9.1           18.2           29.1           18.2           29.1           1.0           41.1           4.0           36.2</td> <td>36           H           50           37           20           41           113           9           6           60           34           38           4           18           5           50           33           12           27           33           1           26           42           2           47</td> <td>B         B           36         29           13         30           55         7           3         37           7         3           37         7           36         29           4         21           31         18           8         10           13         0           10         19           1         35</td> <td>1098           ER           33           24           10           25           50           5           335           27           28           0           9           4           18           255           14           10           12           0           9           18           25           14           10           12           0           9           18           25           14           10           12           0           9           18           25           14           10           12           0           9           1           31</td> <td>.230 HR 6 10 4 8 18 2 1 10 6 5 0 5 1 8 11 4 5 0 5 1 8 11 4 5 0 15 0 8 8</td> <td>.312           BB           30           24           14           12           13           2           13           2           11           35           2           19           18           20           13           4           8           0           213           4           8           0           213           2           23</td> <td>.372           S0           53           43           23           300           60           19           14           66           25           45           12           6           52           79           47           9           47           9           65           2           675           2           675           2           675           2           50</td> <td>.684 HBP 4 7 2 3 6 1 2 5 5 6 4 0 1 2 5 6 4 0 1 0 1 1 5 2 0 2 2 0 2 2 0 2 2 0 5 5 5 5 5 5 5 5</td>	GF           10           0           0           0           5           4           0           5           4           0           10           8           16           2           0           1           0           12           0           9	CG 0 0 0 0 0 0 0 0 0 0 0 0 0 0 0 0 0 0 0	SHO         O           0         0         0           0         0         0         0           0         0         0         0         0           0         0         0         0         0         0           0	446 SV 0 0 0 0 0 0 0 0 0 0 0 0 0 0 0 0 0 0	84           IP           46.2           46.1           20.0           34.1           95.0           64.0           25.0           64.0           25.0           71           21.0           3.2           71           21.0           3.2           9.1           18.2           29.1           18.2           29.1           1.0           41.1           4.0           36.2	36           H           50           37           20           41           113           9           6           60           34           38           4           18           5           50           33           12           27           33           1           26           42           2           47	B         B           36         29           13         30           55         7           3         37           7         3           37         7           36         29           4         21           31         18           8         10           13         0           10         19           1         35	1098           ER           33           24           10           25           50           5           335           27           28           0           9           4           18           255           14           10           12           0           9           18           25           14           10           12           0           9           18           25           14           10           12           0           9           18           25           14           10           12           0           9           1           31	.230 HR 6 10 4 8 18 2 1 10 6 5 0 5 1 8 11 4 5 0 5 1 8 11 4 5 0 15 0 8 8	.312           BB           30           24           14           12           13           2           13           2           11           35           2           19           18           20           13           4           8           0           213           4           8           0           213           2           23	.372           S0           53           43           23           300           60           19           14           66           25           45           12           6           52           79           47           9           47           9           65           2           675           2           675           2           675           2           50	.684 HBP 4 7 2 3 6 1 2 5 5 6 4 0 1 2 5 6 4 0 1 0 1 1 5 2 0 2 2 0 2 2 0 2 2 0 5 5 5 5 5 5 5 5



Shuckers History

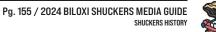
FRONT

2024 Shuckers

MEDIA INFORMATION

MILWAUKEE BREWERS

2023 In Review





	PLAYE	1 3 1	413 (0	2-0/	/, 1	300	שווו	10101	UNJ								
BATTING	G	PA	AB	R	Н	2B	3B	HR	RBI	SB	CS	BB	SO	AVG	OBP	SLG	_
Ryan Aguilar	24	81	72	12	17	2	0	3	8	2	2	8	24	.236	.313	.389	
Blake Allemand	18	53	47	4	11	3	0	2	6	0	0	2	15	.234	.321	.426	
Alex Alvarez	45	157		13	34	8	0	1	14	0	0	15	46	.245	.321	.324	
Clavton Andrews	24	36	32	5	9	1	1	Ó	2	0	0	4	40	.243	.361	.375	
	84	34		47	76	16	Ó	2	31	27	7	32	89	.253	.323	.327	
Luis Aviles																	
Johan Belisario	23	17	15	0	2	0	0	0	2	0	0	1	6	.133	.188	.133	
Alec Bettinger	26	29	25	2	3	1	0	0	1	0	0	1	11	.120	.154	.160	
Daniel Brown	36	3	3	0	0	0	0	0	0	0	0	0	1	.000	.000	.000	
Bruce Caldwell	100	354	1 313	34	68	15	0	9	49	2	2	35	93	.217	.292	.351	
Marcos Diplán	30	5	5	0	1	0	0	0	0	0	0	0	4	.200	.200	.200	
Nattino Diplan	21	1	0	0	0	0	0	0	0	0	0	0	0				
Skyler Ewing	10	24	23	Ō	3	2	0	0	3	0	Ō	1	9	.130	.167	.217	
Mario Feliciano	3	14	12	2	2	Ō	1	Ő	Ő	Ő	Ő	0 0	4	.167	.286	.333	
		14	14						1		0	0					
Dylan File	14			0	0	0	0	0		0			6	.000	.000	.000	
Bowden Francis	25	29	26	0	0	0	0	0	0	0	0	0	20	.000	.000	.000	
Henry Gatewood	94	38		49	66	10	1	13	45	3	0	26	140	.187	.244	.331	
Nate Griep	43	3	2	0	0	0	0	0	0	0	0	1	2	.000	.333	.000	
Trent Grisham	63	283	3 236	34	60	14	3	13	41	6	4	44	50	.254	.371	.504	
Devin Hairston	6	14	11	1	1	1	Ō	0	3	Ō	0	2	3	.091	.231	.182	
C.J. Hinojosa	120	46		51	116	24	1	8	45	3	5	39	61	.280	.338	.400	
Cooper Hummel	120	40		62	85	8	5	17	40 56	4	7	62	100	.249	.384	.400	
Patrick Leonard	99	40		54	107	22	2	10	45	9	1	42	109	.301	.375	.459	
Max McDowell	87	315		31	55	14	0	4	22	2	0	35	58	.213	.333	.314	
Michael O'Neill	57	224		27	59	5	1	4	19	15	3	16	62	.286	.344	.379	
Jon Olczak	11	1	1	0	1	0	0	0	0	0	0	0	0	1.000	1.000		
Freddy Peralta	1	2	2	0	0	0	0	0	0	0	0	0	0	.000	.000	.000	
Angel Perdomo	7	1	0	0	0	0	0	0	0	0	0	1	0		1.000		
Cody Ponce	, 27	3	3	Ő	Ő	Ő	Ő	Ő	Ő	Ő	Ő	0 0	Ő	.000	.000	.000	
Drew Rasmussen	22	11	8	0	3	0	0	0	1	0	0	0	3	.375	.375	.375	
		46	8 40	5	10		0	0	0		2						
Corey Ray	11					3	-	-	-	3		6	14	.250	.348	.325	
Cam Roegner	17	16	13	0	0	0	0	0	1	0	0	1	8	.000	.071	.000	
Robie Rojas	12	31	27	5	8	2	1	0	2	1	0	4	10	.296	.387	.444	
Joantgel Segovia	74	275	5 255	24	63	15	0	2	24	6	6	15	38	.247	.295	.329	
Tyler Spurlin	22	1	1	0	0	0	0	0	0	0	0	0	0	.000	.000	.000	
Trey Supak	20	28	28	2	8	1	0	0	1	0	0	0	13	.286	.286	.321	
Brent Suter	2	1	1	0	Ő	0	Ő	Ő	0 0	Ő	Õ	Õ	1	.000	.000	.000	
Dillon Thomas	131	504		62	119	25	6	13	71	22	11	41	132	.265	.339	.434	
Braden Webb	6	2	2	02	0	0	0	0	0	0	0	0	102	.000	.000	.000	
Devin Williams	31	7	5	1	3	1	0	0	2	0	0	2	2	.600	.714	.800	
Weston Wilson	127	510		70	103	19	3	19	58	12	3	58	111	.232	.324	.416	
Jamie Westbrook TOTALS	19 139	82 510	69 5 4484	12 597	18 1093	212	1 25	1	7 553	1	0 53	9 <b>494</b>	12 1250	.261 .244	.354 .325	.348 .383	_
PITCHING	W	L	ERA	<u>G</u>	GS	GF	CG	SHO	SV	IP 011	H 10	R	ER	HR	BB	SO	
Clayton Andrews	3	0	2.59	17	0	5	0	0	0	31.1	19	9	9	3	15	33	
Luke Barker	0	1	1.48	23	0	16	0	0	8	30.1	11	7	5	1	8	34	
Johan Belisario	9	2	3.95	23	11	0	0	0	0	84.1	75	38	37	10	22	69	
Anthony Bender	0	1	1.59	4	0	2	0	0	0	5.2	8	3	1	1	1	4	
Rodrigo Benoit	1	1	5.19	7	Ő	3	Ő	Õ	Ő	8.2	8	6	5	1	3	11	
Alec Bettinger	5	7	3.44	26	26	0	1	0	0	146.1	121	62	56	13	35	157	
	3	0				-	0	-							31		
Daniel Brown			3.19	35	1	6		0	1	48.0	33	19	17	3		46	
Luis Contreras	0	0	0.00	1	0	1	0	0	1	3.0	3	0	0	0	2	2	
Marcos Diplán	3	4	4.99	30	5	7	0	0	3	57.2	47	34	32	6	37	63	
Nattino Diplan	1	1	4.44	21	0	5	0	0	0	26.1	33	21	13	2	20	23	
Dylan File	9	2	2.79	14	14	0	0	0	0	80.2	74	27	25	5	15	73	
Bowden Francis	7	8	3.99	25	24	Õ	Õ	Õ	Õ	128.2	111	61	57	14	49	145	
	, 6	1	1.98	43	0	37	0	0	22	54.2	31	15	12	1	26	55	
Nate Grien																	
Nate Griep	1	0	2.25	2	2	0	1	0	0	12.0	8	4	3	0	2	11	
Thomas Jankins		1	2.08	26	0	10	0	0	1	30.1	23	10	7	4	6	33	
Thomas Jankins Aaron Kurcz	2	0	1.54	11	0	6	0	0	2	11.2	14	4	2	0	6	13	
Thomas Jankins	2 0	0	5.79	1	1	0	0	0	0	4.2	4	3	3	1	1	7	
Thomas Jankins Aaron Kurcz		1	0.79	7	0 0	Õ	Õ	õ	Õ	15.1	6	2	2	Ó	8	21	
Thomas Jankins Aaron Kurcz Jon Olczak Freddy Peralta	0 0				-	9	Ő	Ő	1	38.1	33	17	14	1	12	44	
Thomas Jankins Aaron Kurcz Jon Olczak Freddy Peralta Angel Perdomo	0 0 2	1 0	1.17		n												
Thomas Jankins Aaron Kurcz Jon Olczak Freddy Peralta Angel Perdomo Cody Ponce	0 0 2 1	1 0 3	1.17 3.29	27	0			0									
Thomas Jankins Aaron Kurcz Jon Olczak Freddy Peralta Angel Perdomo Cody Ponce Drew Rasmussen	0 0 2 1 1	1 0 3 3	1.17 3.29 3.54	27 22	18	0	0	0	0	61.0	49	26	24	4	29	77	
Thomas Jankins Aaron Kurcz Jon Olczak Freddy Peralta Angel Perdomo Cody Ponce Drew Rasmussen Cam Roegner	0 2 1 5	1 0 3 3 6	1.17 3.29 3.54 4.50	27 22 17	18 11	0 1	0	0	0	76.0	77	44	38	5	33	73	
Thomas Jankins Aaron Kurcz Jon Olczak Freddy Peralta Angel Perdomo Cody Ponce Drew Rasmussen Cam Roegner Tyler Spurlin	0 0 2 1 1	1 0 3 6 2	1.17 3.29 3.54 4.50 1.82	27 22 17 22	18 11 1	0	0			76.0 29.2	77 18	44 9	38 6		33 11	73 31	
Thomas Jankins Aaron Kurcz Jon Olczak Freddy Peralta Angel Perdomo Cody Ponce Drew Rasmussen Cam Roegner	0 2 1 5	1 0 3 3 6	1.17 3.29 3.54 4.50	27 22 17	18 11	0 1	0	0	0	76.0	77	44	38	5	33	73	
Thomas Jankins Aaron Kurcz Jon Olczak Freddy Peralta Angel Perdomo Cody Ponce Drew Rasmussen Cam Roegner Tyler Spurlin Trey Supak	0 0 1 1 5 4	1 0 3 6 2	1.17 3.29 3.54 4.50 1.82 2.20	27 22 17 22 20	18 11 1	0 1 11	0 0 0	0 0	0	76.0 29.2 122.2	77 18	44 9	38 6	5 1 6	33 11	73 31 91	
Thomas Jankins Aaron Kurcz Jon Olczak Freddy Peralta Angel Perdomo Cody Ponce Drew Rasmussen Cam Roegner Tyler Spurlin Trey Supak Brent Suter	0 2 1 5 4 11 0	1 3 3 6 2 4 0	1.17 3.29 3.54 4.50 1.82 2.20 0.00	27 22 17 22 20 2	18 11 1 20 0	0 1 11 0 0	0 0 0 1 0	0 0 1 0	0 0 0	76.0 29.2 122.2 3.0	77 18 84 0	44 9 33 0	38 6 30 0	5 1 6 0	33 11 23 1	73 31 91 3	
Thomas Jankins Aaron Kurcz Jon Olczak Freddy Peralta Angel Perdomo Cody Ponce Drew Rasmussen Cam Roegner Tyler Spurlin Trey Supak Brent Suter Justin Topa	0 2 1 5 4 11 0 0	1 3 3 6 2 4 0 3	1.17 3.29 3.54 4.50 1.82 2.20 0.00 2.63	27 22 17 22 20 2 18	18 11 1 20 0 0	0 1 11 0 0 3	0 0 1 0	0 0 1 0 0	0 0 0 0	76.0 29.2 122.2 3.0 24.0	77 18 84 0 22	44 9 33 0 9	38 6 30 0 7	5 1 6 0 0	33 11 23 1 8	73 31 91 3 22	
Thomas Jankins Aaron Kurcz Jon Olczak Freddy Peralta Angel Perdomo Cody Ponce Drew Rasmussen Cam Roegner Tyler Spurlin Trey Supak Brent Suter	0 2 1 5 4 11 0	1 3 3 6 2 4 0	1.17 3.29 3.54 4.50 1.82 2.20 0.00	27 22 17 22 20 2	18 11 1 20 0	0 1 11 0 0	0 0 0 1 0	0 0 1 0	0 0 0	76.0 29.2 122.2 3.0	77 18 84 0	44 9 33 0	38 6 30 0	5 1 6 0	33 11 23 1	73 31 91 3	



Shuckers

MEDIA Information

MILWAUKEE Brewers

In review

OPPONENTS

SHUCKERS HISTORY

hmc 7	
luble	2018 PLAYER STATS (81-59, 1 <sup>st</sup> south division)

					, .				,								
BATTING	G	PA	AB	R	Н	2B	3B	HR	RBI	SB	CS	BB	SO	AVG	OBP	SLG	OPS
Blake Allemand Jeff Ames	106 10	344 3	305 3	36 0	79 0	12 0	1	6 0	19 0	2 0	2 0	30 0	62 3	.259 .000	.334 .000	.364 .000	.698 .000
Luis Aviles	10 64	3 233	3 207	0 24	0 52	U 14	0	4	23	U 14	3	23	3 52	.000	.000	.000	.000
Quintin Berry	1	5	4	2	1	0	Ö	Ō	0	0	ŏ	1	1	.250	.400	.250	.650
Zack Brown	22	28	26	1	1	ŏ	0	ŏ	1	Ő	0	Ó	17	.039	.039	.039	.077
Clint Coulter	78	248	223	36	57	11	3	11	35	2	2	17	70	.256	.319	.480	.798
Zach Davies	2	4	3	0	0	0	0	0	0	0	0	0	2	.000	.000	.000	.000
Marcos Diplán	12 8	13 1	11 1	0 0	1 0	1 0	0	0 0	2 0	0 0	0 0	0 0	6 0	.091 .000	.091 .000	.182 .000	.273 .000
Nattino Diplan Lucas Erceg	123	508	463	52	115	21	1	13	51	3	1	37	82	.000	.000	.000	.000
Nick Franklin	20	71	59	10	17	3	Ó	2	8	4	1	11	7	.240	.394	.441	.835
Henry Gatewood	94	388	352	45	86	19	ĭ	19	59	2	ò	28	114	.244	.302	.466	.767
Mitch Ghelfi	14	55	50	1	11	1	Ó	0	1	1	0	3	6	.220	.291	.240	.531
Nate Griep	51	1	1	0	0	0	0	0	0	0	0	0	1	.000	.000	.000	.000
Trent Grisham	107	405	335	45	78	10	2	7	31	11	3	63	87	.233	.356	.337	.693
Jake Hager	64	257	219	28	64	18	1	10	40	6	0	28	44 2	.292	.371	.521	.892
Conor Harber Tyler Heineman	4 72	5 273	5 224	0 29	0 57	0 11	0 0	0 4	0 23	0 3	0 1	0 36	32	.000 .255	.000 .361	.000 .357	.000 .718
Keston Hiura	73	307	279	36	76	18	2	6	20	11	5	22	56	.272	.339	.416	.755
Dustin Houle	24	72	61	6	12	2	ō	ŏ	11	0	õ	10	15	.197	.306	.230	.535
Adrian Houser	8	5	5	2	3	1	Õ	0	0	0	0	0	2	.600	.600	.800	1.400
Thomas Jankins	23	33	26	2	2	0	0	0	0	0	0	2	6	.077	.143	.077	.220
Brad Kuntz	36	3	3	0	0	0	0	0	0	0	0	0	0	.000	.000	.000	.000.
Max McDowell Kodi Medeiros	37	125	102 22	13 1	23	4 0	0	1	13 4	3 0	0 0	15 0	18 7	.226 .091	.344 .091	.294 .227	.638 .318
Kodi Medeiros Wade Miley	20 7	23 2	22	0	2 1	0	U O	0	4 0	U O	0	0	0	.091	.091 1.000		
Johan Moiica	3	2	2	Ö	ó	Ö	Ö	Ö	Ö	Ő	Ö	Ő	2	.000	.000	.000	.000
Dylan Moore	24	91	83	12	31	7	3	3	18	6	1	7	16	.374	.429	.639	1.067
Gabriel Noriega	44	127	117	7	25	1	Õ	1	16	1	1	6	30	.214	.244	.248	.492
Jon Olczak	42	1	1	0	0	0	0	0	0	0	0	0	0	.000	.000	.000	.000
Luis Ortiz	16	15	15	1	3	0	0	0	0	0	0	0	6	.200	.200	.200	.400
Jon Perrin	10	5	5	0	0	0	0	0	0	0	0	0	2 7	.000	.000	.000	.000
Cody Ponce Nick Ramirez	29 23	17 14	13 10	2 2	1	1 0	0 0	0 1	0 3	0 0	0 0	2 4	5	.077 .200	.200 .429	.154 .500	.354 .929
Nick Ramirez Corey Ray	135	600	10 532	2 86	127	32	7	27	3 74	0 37	7	4 60	5 176	.200	.429 .323	.500	.929 .801
Dan Revnolds	21	5	5	0	0	0	ó	0	0	0	ó	0	4	.000	.000	.000	.000
Wendell Rijo	32	93	80	14	16	2	Ö	4	14	1	3	12	20	.200	.304	.375	.679
Cam Roegner	5	3	3	0	0	0	Ō	Ó	0	Ó	0	0	2	.000	.000	.000	.000
Miguel Sánchez	23	1	1	0	0	0	Ó	0	0	0	0	0	1	.000	.000	.000	.000
Darren Seferina	14	28	27	3	3	0	0	0	0	2	0	0	9	.111	.143	.111	.254
Richie Shaffer	15	59	55	5	12	3	1	4	7	0	0	3	23	.218	.271	.527	.799
Troy Stokes Jr. Trey Supak	129 16	551 25	467 22	74 0	109 3	23 0	6 0	19 0	58 0	19 0	2 0	65 0	147 9	.233 .136	.343 .136	.430 .136	.773 .273
Quintin Torres-Costa	16 21	25	22	0	3	0	U	0	0	0	0	0	9	.000	.000	.000	.273
Josh Uhen	24	2	2	Ö	Ö	Ö	Ö	Ö	Ö	Ő	Ö	Ö	2	.000	.000	.000	.000.
Angel Ventura	8	2	2	ŏ	ŏ	ŏ	ŏ	ŏ	ŏ	ŏ	ŏ	ŏ	1	.000	.000	.000	.000
Stephen Vogt	3	9	7	1	2	0	Ō	1	1	Ō	0	2	Ó	.286	.444	.714	1.159
Braden Webb	4	3	3	0	0	0	0	0	0	0	0	0	2	.000	.000	.000	.000
Weston Wilson	12	49	46	5	11	1	0	1	3	1	1	3	7	.239	.286	.326	.612
Jamie Westbrook TOTALS	19 140	82 5115	69 <b>4489</b>	12 581	18 1083	216	28	145	535	129	0	9 490	12 1164	.261	.354	.348 .399	.702 .721
	140	3113	4405	301	1003	210	20	140	000	12.5	33	430	1104	.241	.322	.555	./21
PITCHING	W		ERA	G	GS	GF	CG	SHO	SV	IP 10	H	R	ER	HR	BB	SO	HBP
Matt Albers Jeff Ames	1 2		).00 ).66	3 10	0 0	0 1	0 0	0 0	0 1	4.0 13.2	2 8	0 1	0 1	0 1	0 7	6 14	0 1
Tristan Archer	Ő		).00	2	0	1	0	0	Ó	3.0	8	0	Ó	0	ó	14	0
Zack Brown	9		2.44	22	21	1	1	1	Ö	125.2	95	44	34	8	36	116	5
Zach Davies	1		1.09	2	2	Ó	ò	Ó	ŏ	11.0	7	5	5	1	4	12	1
Marcos Diplán	2	6 4	1.58	12	11	0	Ō	0	0	57.0	58	35	29	6	36	57	Ó
Nattino Diplan	0		3.95	8	0	4	0	0	0	13.2	10	6	6	1	9	13	3
Nate Griep	2		3.34	51	0	46	0	0	34	56.2	48	22	21	4	35	53	0
Conor Harber	1		3.98	4	4	0	0	0	0	20.1	21	9 16	9	2	6	18	1
Adrian Houser Thomas Jankins	0 10		1.73 1.42	8	8 21	0 2	0 0	0 0	0 0	26.2 130.1	30 130	16 69	14 64	3 13	7 36	30 95	1 7
Corey Knebel	0		1.42 ).00	23 3	0	Ő	0	0	0	2.2	130	0	04	0	30	95 4	0
Brad Kuntz*	4	2 3	3.52	36	2	11	Ö	Ö	Ö	53.2	56	26	21	5	26	61	1
Boone Logan*	Õ		9.00	5	Ō	Ö	Ö	Ő	Ö	3.0	3	3	3	Ő	4	3	Ó
	7		3.14	20	15	1	Ō	0	0	103.1	90	45	36	9	45	107	12
Kodi Medeiros*			3.55	7	7	0	0	0	0	25.1	27	12	10	3	4	28	2
Wade Miley*	1	2 3		42	0	18	0	0	4	56.1	36	17	9	1	18	60	3
Wade Miley* Jon Olczak	1 10	3 1	.44				0	0	2	68.0	63	31	28	7	18	65	4
Wade Miley* Jon Olczak Luis Ortiz	1 10 3	2 3 1 4 3	3.71	16	11	3					00			2			
Wade Miley* Jon Olczak Luis Ortiz Jon Perrin	1 10 3 0	4 3 2 5	3.71 5.09	16 10	1	4	0	0	1	23.0	23	13	13	2	8	26	2
Wade Miley* Jon Olczak Luis Ortiz Jon Perrin Cody Ponce	1 10 3 0 7	4 3	3.71 5.09 1.36	16 10 29	1 11	4 6	0	0	1 0	23.0 95.0	88	13 54	13 46	2 10	8 34	26 88	2 11
Wade Miley* Jon Olczak Luis Ortiz Jon Perrin Cody Ponce Nick Ramirez*	1 10 3 0 7 8	4 3 2 5 6 4 0 1	3.71 5.09 4.36 1.76	16 10 29 19	1 11 0	4 6 4	0 0 0	0 0 0	1 0 1	23.0 95.0 30.2	88 17	13 54 9	13 46 6	2 10 2	8 34 13	26 88 33	2 11 1
Wade Miley* Jon Olczak Luis Ortiz Jon Perrin Cody Ponce Nick Ramirez* Dan Reynolds	1 10 3 0 7 8 2	4 3 2 5 6 4 0 1 1 3	3.71 5.09 1.36	16 10 29	1 11	4 6	0	0 0 0 0	1 0 1 2	23.0 95.0	88	13 54	13 46	2 10	8 34 13 13	26 88	2 11 1 1
Wade Miley* Jon Olczak Luis Ortiz Jon Perrin Cody Ponce Nick Ramirez* Dan Reynolds Wuilder Rodriguez	1 10 3 0 7 8 2 2	4 3 2 5 6 4 0 1 1 3 1 4	3.71 5.09 4.36 1.76 3.56 4.19	16 10 29 19 21 11	1 11 0 0 1	4 6 4 5	0 0 0 0 0	0 0 0 0	1 0 1 2 0	23.0 95.0 30.2 30.1 19.1	88 17 28 22	13 54 9 14 10	13 46 6 12 9	2 10 2 3 1	8 34 13 13 8	26 88 33 24 14	2 11 1 1 2
Wade Miley* Jon Olczak Luis Ortiz Jon Perrin Cody Ponce Nick Ramirez* Dan Reynolds	1 10 3 0 7 8 2	4 3 2 5 6 4 0 1 1 3 1 4 1 5	3.71 5.09 4.36 1.76 3.56	16 10 29 19 21	1 11 0 0	4 6 4 8	0 0 0 0	0 0 0 0	1 0 1 2	23.0 95.0 30.2 30.1	88 17 28	13 54 9 14	13 46 6 12	2 10 2 3	8 34 13 13 8 6 14	26 88 33 24	2 11 1 1
Wade Miley* Jon Olczak Luis Ortiz Jon Perrin Cody Ponce Nick Ramirez* Dan Reynolds Wuilder Rodriguez Cam Roegner* Miguel Sánchez Trey Supak	1 10 3 0 7 8 2 2 0 1 6	4 3 6 4 0 1 1 3 1 4 1 5 6 2	3.71 5.09 4.36 1.76 3.56 4.19 5.74 2.63 2.91	16 10 29 19 21 11 5 23 16	1 11 0 1 5 0 16	4 6 4 5 0 9 0			1 0 1 2 0 1 0	23.0 95.0 30.2 30.1 19.1 15.2 41.0 86.2	88 17 28 22 21 32 74	13 54 9 14 10 10 13 36	13 46 6 12 9 10 12 28	2 10 2 3 1 5 3 4	8 34 13 13 8 6 14 28	26 88 33 24 14 11 62 75	2 11 1 2 1 1 2
Wade Miley* Jon Olczak Luis Ortiz Jon Perrin Cody Ponce Nick Ramirez* Dan Reynolds Wuilder Rodriguez Cam Roegner* Miguel Sánchez Trey Supak Quintin Torres-Costa*	1 10 3 0 7 8 2 2 0 1 6 1	4 3 6 4 0 1 1 3 1 4 1 5 6 2	3.71 5.09 4.36 1.76 3.56 4.19 5.74 2.63 2.91 1.16	16 10 29 19 21 11 5 23 16 21	1 11 0 1 5 0 16 0	4 6 4 5 0 9 0 5			1 0 1 2 0 1 0 2	23.0 95.0 30.2 30.1 19.1 15.2 41.0 86.2 31.0	88 17 28 22 21 32 74 17	13 54 9 14 10 10 13 36 5	13 46 6 12 9 10 12 28 4	2 10 2 3 1 5 3 4 0	8 34 13 13 8 6 14 28 13	26 88 33 24 14 11 62 75 44	2 11 1 2 1 1 2
Wade Miley* Jon Olczak Luis Ortiz Jon Perrin Cody Ponce Nick Ramirez* Dan Reynolds Wuilder Rodriguez Cam Roegner* Miguel Sänchez Trey Supak Quintin Torres-Costa* Josh Uhen	1 10 3 0 7 8 2 2 0 1 6 1 0	4 3 5 4 4 2 5 4 4 4 2 5 4 4 4 4 4 4 4 4 4 4	3.71 5.09 4.36 1.76 3.56 4.19 5.74 2.63 2.91 1.16 5.85	16 10 29 19 21 11 5 23 16 21 24	1 0 1 5 0 16 0 0	4 6 4 8 5 0 9 0 5 8			1 0 1 2 0 1 0 2 0	23.0 95.0 30.2 30.1 19.1 15.2 41.0 86.2 31.0 23.2	88 17 28 22 21 32 74 17 16	13 54 9 14 10 10 13 36 5 20	13 46 6 12 9 10 12 28 4 18	2 10 2 3 1 5 3 4 0 2	8 34 13 13 8 6 14 28 13 30	26 88 33 24 14 11 62 75 44 22	2 11 1 2 1 2 5 7
Wade Miley* Jon Olczak Luis Ortiz Jon Perrin Cody Ponce Nick Ramirez* Dan Reynolds Wuilder Rodriguez Cam Roegner* Miguel Sănchez Trey Supak Quintin Torres-Costa* Josh Uhen Angel Ventura	1 10 3 0 7 8 2 2 0 1 6 1 0 0	4 3 5 4 1 2 6 0 1 3 4 5 4 6 0 1 1 2 4 5 4 6 0 1 1 1 6 2 2 6 6	3.71 5.09 4.36 1.76 3.56 4.19 5.74 2.63 2.91 1.16 5.85 6.17	16 10 29 19 21 5 23 16 21 24 8	1 0 1 5 0 16 0 1	4 6 4 8 5 0 9 0 5 8 1			1 0 1 0 1 0 2 0	23.0 95.0 30.2 30.1 19.1 15.2 41.0 86.2 31.0 23.2 23.1	88 17 28 22 21 32 74 17 16 29	13 54 9 14 10 13 36 5 20 20	13 46 6 12 9 10 12 28 4 18 16	2 10 2 3 1 5 3 4 0 2 5	8 34 13 8 6 14 28 13 30 13	26 88 33 24 14 11 62 75 44 22 28	2 11 1 2 1 2 5 7 1
Wade Miley* Jon Diczak Luis Ortiz Jon Perrin Cody Ponce Nick Ramirez* Dan Reynolds Wuilder Rodriguez Cam Roegner* Miguel Sänchez Trey Supak Quintin Torres-Costa* Josh Uhen	1 10 3 0 7 8 2 2 0 1 6 1 0	4 2 5 4 1 2 6 0 1 3 4 1 1 6 2 2 1 6 0 1 1 1 6 2 2 1 6 0 1 1 0 1 1 1 1 1 0 1 1 1 1 1 1 1 1 1 1 1 1 1 1 1 1 1 1 1	3.71 5.09 4.36 1.76 3.56 4.19 5.74 2.63 2.91 1.16 5.85	16 10 29 19 21 11 5 23 16 21 24	1 0 1 5 0 16 0 0	4 6 4 8 5 0 9 0 5 8			1 0 1 2 0 1 0 2 0	23.0 95.0 30.2 30.1 19.1 15.2 41.0 86.2 31.0 23.2	88 17 28 22 21 32 74 17 16	13 54 9 14 10 10 13 36 5 20	13 46 6 12 9 10 12 28 4 18	2 10 2 3 1 5 3 4 0 2	8 34 13 13 8 6 14 28 13 30	26 88 33 24 14 11 62 75 44 22	2 11 1 2 1 2 5 7



Pg. 157 / 2024 BILOXI SHUCKERS MEDIA GUIDE SHUCKERS HISTORY

Front

2024 Shuckers

MEDIA INFORMATION

MILWAUKEE BREWERS

2023 In Review

OPPONENTS

Shuckers History

BATTING	G	DA	AD	n		0.0	20	un	DDI	0.0	CS	BB	SO	AVG	OBP	CI 0	
Blake Allemand	97	PA 370	AB 336	R 42	<u>н</u> 86	2B 21	3B 2	HR 6	<b>RBI</b> 41	2 2	2	26	64	.256	.311	.384	-
Javier Betancourt	107	361	338	40	82	18	3	6	22	3	2	21	50	.243	.286	.367	
Tyler Bortnick	5	17	15	0	2	0	0	0	0	0	0	1	5	.133	.235	.133	
Hiram Burgos	5	7	7	0	0	0	0	0	0	0	0	0	7	.000	.000	.000	
Corbin Burnes	16	20	18	0	2	1	0	0	1	0	0	1	4	.111	.150	.167	
Art Charles	43	122	108	8	19	6	0	2	17	0	0	11	42	.176	.248	.287	
Michael Choice	48	195	173	26	47	13	0	9	29	0	1	18	49	.272	.349	.503	
Clint Coulter	116	437	385	46	90	21	1	14	49	2	3	35	94	.234	.318	.403	
Johnny Davis	133	553	505	63	133	12	6	5	30	52	12	36	119	.263	.316	.341	
Dustin DeMuth	116	433	377	40	92	20	2	9	40	6	4	42	115	.244	.340	.379	
Bubba Derby	18	7	7	1	3	1	0	0	4	0	0	0	1	.429	.429	.571	
Mauricio Dubón	71	301	268	34	74	14	0	2	24	31	9	25	42	.276	.338	.351	
René Garcia	14	52	45	2	14	2	0	1	5	1	1	4	8	.311	.385	.422	
Henry Gatewood	23	100	92	9	22	4	2	4	9	3	Ó	8	29	.239	.300	.457	
Junior Guerra	1	2	1	ŏ	1	0	Ō	Ō	ŏ	Ő	õ	õ	0	1.000	1.000		i i
Travis Hissong	16	5	5	Ő	0 0	Ő	Ő	Ő	Ő	Ő	Ő	Ő	2	.000	.000	.000	
	46			11	32	9	0		18		1	17			.000		
Dustin Houle		163	142					1		0			34	.225		.310	
George Iskenderian	14	38	35	1	3	0	0	0	1	0	0	2	16	.086	.158	.086	
Taylor Jungmann	9	6	5	0	0	0	0	0	0	0	0	0	3	.000	.000	.000	
Jorge López	39	13	12	0	2	1	0	0	1	0	0	0	4	.167	.154	.250	
Natanael Mejia	1	1	1	0	0	0	0	0	0	0	0	0	1	.000	.000	.000	
Gabriel Noriega	47	140	137	11	32	5	0	2	15	0	0	2	27	.234	.243	.314	
Jacob Nottingham	101	385	325	37	68	21	2	9	48	7	3	37	87	.209	.326	.369	
Angel Ortega	129	503	471	48	117	15	1	9	50	14	9	23	88	.248	.287	.342	
Luis Ortiz	22	17	16	0	0	0	0	0	0	0	0	0	10	.000	.000	.000	
Freddy Peralta	13	15	14	1	2	0	0	0	1	0	0	0	4	.143	.143	.143	
Jon Perrin	23	26	22	0	1	0	0	0	0	0	0	2	10	.046	.125	.046	
Cody Ponce	3	2	2	0	0	0	0	0	0	0	0	0	1	.000	.000	.000	
Nick Ramirez	51	32	27	3	6	1	0	2	6	0	0	5	12	.222	.344	.482	
Michael Reed	54	205	168	25	35	3	0	7	17	5	4	35	59	.208	.346	.351	
Wendell Rijo	41	91	81	16	15	3	0	0	5	2	1	7	22	.185	.275	.222	
Victor Roache	22	80	74	6	13	4	Ō	Ō	8	2	Ó	4	26	.176	.238	.230	
Wuilder Rodriguez	3	1	1	Õ	0	0 0	õ	õ	Õ	Ō	õ	0 0	0	.000	.000	.000	
Javi Salas	7	1	1	Õ	Ő	Õ	Õ	Õ	Ő	Ő	Õ	Õ	1	.000	.000	.000	
Tayler Scott	42	5	5	Ő	1	1	Ő	Ő	1	Ő	Ő	Ő	2	.200	.200	.400	
Forrest Snow	26	7	7	0	1	Ó	Ö	Ö	Ó	0	Ö	Ö	2	.143	.143	.400	
Troy Stokes Jr.	35	153	, 135	19	34	9	0	6	18	9	3	16	34	.252	.333	.452	
	25	95	85	15	21	6	1	1		2	1	8	18	.232	.316	.432	
Tyrone Taylor	25 44	95 4		0	1	0	0	0	6 0	0	0	8	0		.500		
Josh Uhen			3											.333		.333	
Angel Ventura	11	13	10	1	0	0	0	0	0	0	0	2	8	.000	.167	.000	
Aaron Wilkerson	25	32	26	2	5	0	0	1	4	1	0	2	9	.192	.250	.308	
Taylor Williams	22 137	6 5016	5 4490	0 507	0 1056	0 211	0 20	0 96	0 470	0 142	0 56	0 391	1 1110	.000	.000	.000	_
TOTALS	137	0010	4490	007	1056	211	20	90	4/0	142	00	391	1110	.235	.305	.355	
PITCHING	<u>W</u>		ERA	G	GS	GF	CG	SHO	SV	IP 70	H	R	ER	HR	BB	SO	_
Tristan Archer	0		2.57	5	0	2	0	0	0	7.0	5	2	2	1	2	8	
Hiram Burgos	2		2.29	5	3	0	0	0	0	19.2	13	6	5	0	7	24	
Corbin Burnes	3		2.10	16	16	0	1	1	0	85.2	66	21	20	2	20	84	
Bubba Derby	2		2.88	18	2	7	0	0	0	50.0	40	16	16	1	20	46	
Preston Gainey	0		0.00	5	0	2	0	0	1	6.1	2	0	0	0	6	10	
Junior Guerra	0		3.60	1	1	0	0	0	0	5.0	6	5	2	2	3	4	
Travis Hissong	0		4.11	16	1	3	0	0	0	35.0	26	17	16	3	17	34	
Taylor Jungmann	1	2	4.36	9	6	1	0	0	0	33.0	35	18	16	5	17	31	
Jorge López	8		4.25	39	13	14	1	1	7	103.2	92	53	49	7	38	105	
Luis Ortiz	4		4.01	22	20	1	1	1	Ó	94.1	79	42	42	12	37	79	
Freddy Peralta	2		2.26	13	11	1	0 0	Ó	1	63.2	38	18	16	2	31	91	
Jon Perrin	5		2.91	23	12	1	0	0	1	105.1	103	42	34	9	21	91	
Cody Ponce	2		1.53	23	3	0	0	0	0	17.2	103	42	34	9	5	9	
								0									
Nick Ramirez	7		1.37	48	0	12	0	-	3	79.0	56	19	12	4	24	56	
Matt Ramsey	3		3.65	48	0	42	0	0	27	44.1	42	21	18	4	18	58	
Wuilder Rodriguez	0		12.91	3	0	1	0	0	0	7.2	17	11	11	1	4	7	
Javi Salas	1		5.06	7	0	4	0	0	0	10.2	9	8	6	1	12	6	
Tayler Scott	4		2.34	42	0	15	0	0	2	61.2	57	21	16	3	35	63	
Forrest Snow	6		3.38	26	2	5	0	0	0	58.2	56	23	22	4	20	78	
Quintin Torres-Costa	3	2	5.23	18	0	8	0	0	0	20.2	21	13	12	1	17	25	
Josh Uhen	4		3.68	44	0	12	0	0	1	58.2	63	28	24	1	26	53	
JUGHUUUUU			3.48	11	9	1	Õ	Õ	0 0	51.2	41	32	20	7	25	36	
	3																
Angel Ventura	3 11																
	3 11 0	4	3.48 3.16 3.09	24 22	24 14	0 0	2 0	2 0	0	142.1 46.2	117 42	54 22	50 16	12 2	36 21	143 57	



2024 Shuckers

MEDIA Information

MILWAUKEE Brewers

2023 In review

OPPONENTS

SHUCKERS HISTORY

1171	2016 PLAYER STATS (72-67, 3rd SOUTH DIVISION)
	2010 FLATER 31A131/2-07. 3" 30018 DIVISION

BATTING	G	PA	AB	R	Н	2B	3B	HR	RBI	SB	CS	BB	SO	AVG	OBP	SLG	OPS
Tristan Archer	49	6	6	0	2	0	0	0	2	0	0	0	4	.333	.333	.333	.667
Tom Belza	31	95	86	8	20	4	1	1	10	1	1	7	24	.233	.295	.337	.632
Parker Berberet	12	32	27	2	3	2	0	1	2	0	0	3	10	.111	.200	.296	.496
Javier Betancourt	110	383	343	23	77	12	3	5	43	3	1	29	63	.225	.285	.321	.606
Jed Bradley	17	1	1	0	0	0	0	0	0	0	0	0	0	.000	.000	.000	.000
Garrett Cooper	92	329	301	27	90	22	1	4	49	3	3	20	55	.299	.350	.419	.768
Clint Coulter	28	102	95	16	32	4	0	2	12	1	0	4	16	.337	.382	.442	.825
Johnny Davis	69	238	218	32	57	4	4	1	6	16	5	14	63	.262	.312	.330	.642
Dustin DeMuth	34	128	115	14	31	4	2	0	8	0	0	7	32	.270	.336	.339	.675
Drew Gagnon	5	1	1	0	0	Ó	ō	õ	õ	õ	ō	Ó	0	.000	.000	.000	.000
Preston Gainey	9	1	1	õ	õ	õ	õ	õ	õ	õ	ō	ō	ō	.000	.000	.000	.000
Omar Garcia	19	37	27	8	5	õ	ň	õ	2	5	1	ğ	10	.185	.389	.185	.574
René Garcia	38	128	120	9	27	3	õ	ŏ	7	1	ż	7	14	.225	.268	.250	.518
Josh Hader	11	14	11	õ	í	ŏ	õ	ŏ	Ó	ó	ō	ó	6	.091	.091	.091	.182
Brooks Hall	20	8	8	1	i	1	Ő	Ő	Ő	ő	Ő	Ő	5	.125	.125	.250	.375
Dustin Houle	2	6	6	Ó	i	ò	Ő	Ő	1	ñ	Ő	Ő	1	.167	.167	.167	.333
Adrian Houser	13	17	15	1	3	Ő	1	0	1	Ő	0	Ő	4	.200	.200	.333	.533
Tavlor Jungmann	13	20	16	Ó	4	Ő	Ó	0	Ó	Ő	0	1	3	.250	.294	.250	.544
Jorge López	8	12	11	Ő	1	Ő	Ő	0	Ő	Ő	0	1	5	.091	.2.94	.091	.258
	39	121	106	12	21	7	0	2	9	0	1	10	21	.198	.298	.321	.200
Brandon Macias	39 80	246	227	12	42	6	0	2	22	4		9	21 56		.298	.238	.460
Christopher McFarland											2			.185			
Will Middlebrooks	1	4	4	0	2	0	0	0	1	0	0	0	1	.500	.500	.500	1.000
Gabriel Noriega	71	255	236	22	63	9	0	3	14	3	1	9	30	.267	.301	.343	.644
Jacob Nottingham	112	456	415	46	97	14	0	11	37	9	2	29	138	.234	.295	.347	.642
Nate Orf	38	156	128	18	27	4	0	0	5	3	2	18	16	.211	.336	.242	.578
Angel Ortega	66	254	247	15	58	10	0	3	21	4	3	3	41	.235	.252	.312	.564
Jorge Ortega	18	17	15	0	2	0	0	0	2	0	0	1	6	.133	.188	.133	.321
Luis Ortiz	6	4	4	0	0	0	0	0	0	0	0	0	3	.000	.000	.000	.000
Jon Perrin	1	1	1	0	0	0	0	0	0	0	0	0	1	.000	.000	.000	.000
Stephen Peterson	52	1	1	0	0	0	0	0	0	0	0	0	1	.000	.000	.000	.000
Brett Phillips	124	517	441	60	101	14	6	16	62	12	7	67	154	.229	.332	.397	.729
Nick Ramirez	113	329	282	34	58	12	1	14	44	0	0	46	83	.206	.316	.404	.720
Junior Rincon	21	1	1	0	0	0	0	0	0	0	0	0	0	.000	.000	.000	.000
Victor Roache	51	169	148	19	36	11	1	4	15	2	0	21	41	.243	.337	.412	.750
Javi Salas	13	16	13	0	1	0	0	0	0	0	0	0	7	.077	.077	.077	.154
Domingo Santana	3	10	6	2	2	0	0	1	1	1	0	4	1	.333	.600	.833	1.433
Tavler Scott	24	2	2	0	0	0	0	0	0	0	Ó	0	0	.000	.000	.000	.000
Nick Shaw	39	132	116	9	29	4	1	Ó	14	2	Ó	11	28	.250	.315	.302	.617
Gage Smith	11	1	1	õ	0	Ó	Ó	õ	0	ō	ō	Ö	0	.000	.000	.000	.000
Tvrone Tavlor	134	519	465	51	108	15	1	9	34	ğ	5	38	73	.232	.303	.327	.630
Daniel Tillman	14	1	1	0	0	0	ó	õ	0	õ	õ	0	0	.000	.000	.000	.000
Angel Ventura	11	15	14	ŏ	ŏ	ŏ	õ	ŏ	ŏ	ŏ	ŏ	ŏ	11	.000	.000	.000	.000
Wei-Chung Wang	19	24	21	1	3	Ő	Ő	Ő	Ő	ő	Ő	Ő	5	.143	.143	.143	.286
Brandon Woodruff	20	27	24	2	7	1	Ő	1	3	ő	Ő	1	11	.292	.320	.458	.778
Kvle Wren	50	151	127	21	36	4	2	1	10	9	8	21	20	.284	.383	.430	.753
TOTALS	139	4987	4454	471	1048	167	24	81	437	88	44	390	1063	.235	.303	.338	.642
IVIALU	105	4007	4404		1040	107	24	01	407	00	44	000	1003	.200	.004	.000	.042
PITCHING	W		ERA	G	GS	GF	CG	SHO	SV	IP	Н	R	ER	HR	BB	SO	HBP
Tristan Archer	4	4 :	3.42	49	1	10	0	0	1	81.2	83	36	31	4	9	82	5

PITCHING	W	L	ERA	G	GS	GF	CG	SHO	SV	IP	Н	R	ER	HR	BB	SO	HBP
Tristan Archer	4	4	3.42	49	1	10	0	0	1	81.2	83	36	31	4	9	82	5
Jacob Barnes	0	0	0.00	3	0	0	0	0	0	2.2	2	0	0	0	0	4	0
Jed Bradley	3	2	6.20	17	0	3	0	0	0	24.2	33	18	17	2	6	20	4
Jaye Chapman	1	0	0.00	12	0	12	0	0	10	11.1	2	0	0	0	0	15	0
Drew Gagnon	1	0	0.00	5	1	1	0	0	1	13.1	4	0	0	0	4	15	0
Preston Gainey	0	0	0.87	9	0	2	0	0	0	10.1	6	2	1	0	7	14	0
René Garcia	0	0	0.00	1	0	1	0	0	0	1.0	0	0	0	0	0	0	0
Josh Hader	2	1	0.95	11	11	0	0	0	0	57.0	38	7	6	1	19	73	3
Brooks Hall	5	2	3.48	20	7	2	0	0	1	75.0	64	29	29	6	18	59	2
Adrian Houser	3	7	5.25	13	13	0	0	0	0	70.1	76	42	41	5	22	56	2
Hobbs Johnson	1	0	6.04	16	0	7	0	0	0	25.1	30	19	17	2	20	19	2
Taylor Jungmann	3	4	2.51	13	13	0	0	0	0	75.1	53	24	21	2	35	81	2
Stephen Kohlscheen	2	3	2.54	50	0	42	0	0	23	49.2	41	15	14	3	17	67	1
Mitchell Lambson	0	0	4.26	8	0	2	0	0	0	6.1	7	3	3	1	2	5	0
Brett Lee	2	1	7.20	18	0	5	0	0	0	20.0	29	16	16	3	13	8	1
Jorge López	2	4	3.97	8	8	0	0	0	0	45.1	45	21	20	5	16	47	1
Jorge Ortega	1	9	4.99	18	18	0	0	0	0	97.1	112	62	54	10	15	54	6
Luis Ortiz	2	2	1.93	6	6	0	0	0	0	23.1	26	7	5	2	10	16	0
Jon Perrin	0	1	24.30	1	1	0	0	0	0	3.1	8	10	9	1	3	2	0
Stephen Peterson	8	4	2.77	52	0	10	0	0	0	55.1	47	20	17	0	24	49	0
Junior Rincon	1	1	3.80	21	0	9	0	0	0	23.2	17	11	10	0	12	29	2
Javi Salas	3	2	5.13	13	12	0	0	0	0	47.1	34	30	27	1	38	35	10
Tayler Scott	3	2	4.39	24	0	3	0	0	1	26.2	21	15	13	3	14	21	0
Gage Smith	2	1	2.87	11	0	2	0	0	0	15.2	17	5	5	1	2	5	1
Will Smith	0	0	0.00	1	0	0	0	0	0	1.0	0	0	0	0	0	1	0
Tyler Spurlin	1	0	3.48	41	0	14	0	0	0	41.1	36	20	16	0	24	36	4
Daniel Tillman	3	0	0.46	14	0	10	0	0	6	19.2	17	1	1	1	6	25	0
Josh Uhen	1	0	0.00	4	0	2	0	0	0	7.2	8	0	0	0	2	4	0
Angel Ventura	2	4	4.09	11	9	1	0	0	1	55.0	50	30	25	9	25	52	3
Martin Viramontes	0	0	8.10	4	0	0	0	0	0	6.2	4	6	6	1	8	2	1
Wei-Chung Wang	6	5	3.52	19	19	0	0	0	0	107.1	102	45	42	7	33	91	1
Brandon Woodruff	10	8	3.01	20	20	0	1	0	0	113.2	88	39	38	4	30	124	4
TOTALS	72	67	3.59	139	139	138	1	14	44	1214.1	1100	533	484	74	434	1111	55



Front

2024 Shuckers

MEDIA INFORMATION

MILWAUKEE BREWERS

2023 In Review

OPPONENTS

Shuckers History

BILOXI PRO Baseball

Pg. 159 / 2024 BILOXI SHUCKERS MEDIA GUIDE SHUCKERS HISTORY

	PLAYER	1914	13(/	0-03	J, I <sup>⊷</sup>	300	עחו	10191	UNJ								
BATTING	G	PA	AB	R	H	2B	3B	HR	RBI	SB	CS	BB	<u>S0</u>	AVG	OBP	SLG	OF
Orlando Arcia	129	552		74	157	37	7	8	69	25	8	30	73	.307	.347	.453	.8
Jacob Barnes	39	10	9	0	1	0	0	0	0	0	0	0	3	.111	.111	.111	.2
Manny Barreda	32	3	3	0	0	0	0	0	0	0	0	0	2	.000	.000	.000	.0
Parker Berberet	53	183		12	38	6	1	2	20	2	1	15	35	.232	.293	.317	.6
Jed Bradley	23	3	3	0	0	0	0	0	0	0	0	0	1	.000	.000	.000	.0
Hiram Burgos	5	4 36	4 29	0 3	0	0 2	0	0	0 5	0	0 0	0 7	2 2	.000	.000	.000	.0
Garrett Cooper Derek Eitel	9 7	30	29	0	16 0	2	1 0	0 0	5 ()	0 0	0	1	2	.552	.639 1.000	.690	1.3
Josh Fellhauer	73	235		20	48	U 8	0	2	25	8	2	28	43	.240	.342	.310	.6
Drew Gagnon	6	230	200	20	40	0 1	0	0	20	0	0	20	43	.240	.342	.286	.0
Taylor Green	104	359		28	72	15	0	5	42	1	3	28	4 45	.143	.143	.200	.4
Josh Hader	7	11	10	0	0	0	0	0	42	Ó	0	0	43	.000	.000	.000	.0 .0
Brooks Hall	25	24	21	2	1	0	0	1	2	0	0	0	11	.000	.000	.191	.2
Johnny Hellweg	5	24	2	0	0	0	0	0	0	0	0	0	2	.040	.040	.000.	.0
Adrian Houser	7	12	10	3	2	1	0	0	0	0	0	1	2	.200	.273	.300	.0
Hobbs Johnson	25	31	24	2	1	0	0	0	0	0	0	2	12	.042	.273	.042	.0
Tyler LaTorre	14	21	15	1	2	1	0	0	0	0	0	6	4	.042	.381	.200	.1
Jorge López	24	37	32	Ó	8	2	Ö	0	4	0	Ö	1	14	.250	.273	.313	.5
Brandon Macias	47	113	102	14	25	5	1	2	4 17	2	3	9	15	.245	.273	.373	.6
Damien Magnifico	47	1	102	0	0	0	0	0	0	Ó	0	0	1	.000	.000	.000	.0 .0
Nate Orf	127	511	424	65	116	26	4	2	43	5	3	63	70	.274	.378	.368	.7
Wily Peralta	2	2	2	0	0	0	Ō	0	0	Ő	Ő	0	1	.000	.000	.000	.0
Brett Phillips	23	98	80	14	20	7	3	Ő	6	2	1	14	30	.250	.361	.413	.0
Nick Ramirez	131	501		63	105	22	Õ	14	63	2	Ó	64	115	.243	.339	.391	.7
Michael Reed	93	377	313	43	87	20	5	5	49	25	7	53	80	.278	.379	.422	.8
Yadiel Rivera	52	208		23	51	9	3	1	16	8	7	17	30	.277	.345	.375	.7
Victor Roache	67	249		23	55	11	3	8	35	2	1	23	64	.247	.321	.431	.7
Austin Ross	26	1	1	0	0	0	Ő	Ő	0	0	0 0	0	0	.000	.000	.000	.0
Nick Shaw	98	308		32	49	3	3	Ő	23	6	2	45	55	.195	.318	.231	.5
Michael Strong	38	6	6	0	1	Ő	Õ	Ő	0	Ő	Ō	0	2	.167	.167	.167	.3
Brent Suter	22	14	12	1	4	0	Ō	0	Ō	0	Ō	1	2	.333	.385	.333	.7
Tvrone Tavlor	128	504		48	118	20	3	3	43	10	6	31	55	.260	.312	.337	.6
Martin Viramontes	37	3	3	0	0	0	Ō	Ō	0	0	Ō	0	1	.000	.000	.000	.0
Tyler Wagner	25	41	34	3	6	3	0	1	5	0	0	0	17	.177	.177	.353	.5
Adam Weisenburger	90	334	273	41	63	14	1	2	24	2	2	43	52	.231	.356	.311	.6
Kyle Wren	60	258		26	68	6	0	0	13	20	9	24	29	.300	.370	.326	.6
TOTALS	137	506	1 4387	541	1115	219	35	56	504	120	55	506	878	.254	.335	.358	.6
PITCHING	w	L	ERA	G	GS	GF	CG	SHO	SV	IP	Н	R	ER	HR	BB	SO	н
Jacob Barnes	4	5	3.36	39	6	8	0	0	0	75.0	74	32	28	2	30	84	:
Manny Barreda	1	1	3.38	32	0	11	0	0	0	45.1	38	18	17	6	26	51	
Yhonathan Barrios	3	2	3.15	16	0	8	0	0	6	20.0	22	7	7	1	5	16	
Jed Bradley	1	1	3.31	23	0	9	0	0	0	32.2	29	16	12	1	10	31	
Hiram Burgos	3	0	3.68	5	5	0	0	0	0	29.1	23	13	12	1	12	36	
Jaye Chapman	4	2	0.82	21	0	10	0	0	2	22.0	13	3	2	2	9	21	- (
Derek Eitel	1	0	3.86	7	0	1	0	0	0	9.1	10	4	4	0	2	10	
Drew Gagnon	1	1	5.57	6	1	1	0	0	0	21.0	19	15	13	2	10	18	:
Josh Hader	1	4	2.79	7	7	0	0	0	0	38.2	27	13	12	3	11	50	;
Brooks Hall	8	8	4.42	25	19	1	0	0	0	106.0	106	56	52	10	28	79	
Johnny Hellweg	0	4	9.60	5	5	0	0	0	0	15.0	20	26	16	4	22	11	;
Jim Henderson	0	0	0.00	4	0	1	0	0	1	4.0	2	0	0	0	2	5	- (
Jeremy Horst	0	0	0.00	1	0	1	0	0	0	1.0	0	0	0	0	0	2	- (
Adrian Houser	4	1	2.92	7	7	0	0	0	0	37.0	33	16	12	4	6	32	
Hobbs Johnson	7	8	3.84	25	25	0	1	0	0	117.1	90	56	50	5	77	94	1
Jorge López	12	5	2.26	24	24	0	0	0	0	143.1	105	37	36	9	52	137	3
Damien Magnifico	4	1	1.17	42	0	33	0	0	20	53.2	41	10	7	3	22	38	
Eric Marzec	0	1	4.70	5	Ō	3	Ō	0	0	7.2	6	4	4	3	2	7	(
Wirfin Obispo	0	3	8.83	17	0	11	0	0	5	17.1	17	19	17	2	11	16	4
Wily Peralta	0	0	1.04	2	2	0	0	0	0	8.2	5	1	1	1	2	8	
Tanner Poppe	Ō	0	6.75	5	Ō	1	Ō	0	0	5.1	7	4	4	1	3	6	- (
	3	2	2.61	26	0	4	0	0	1	38.0	35	12	11	2	9	47	(
Austin Ross	4	0	6.75	8	Ō	2	Ō	0	0	13.1	11	10	10	3	5	11	(
Austin Ross Trevor Seidenberger	1				0	9	Ō	Ō	5	49.2	26	15	14	3	20	49	2
	4	1	2.54	38	0	9	U	U	J	49.2	20	10	14	3	20	45	
Trevor Seidenberger		1 3	2.54 1.95	38 20	U 11	9	0	0	0	49.2 83.0	71	20	18	2	33	43 64	
Trevor Seidenberger Michael Strong	4																Ę
Trevor Seidenberger Michael Strong Brent Suter	4 5	3	1.95	20	11	0	0	0	0	83.0	71	20	18	2	33	64	2

BILOXI PRO Baseball

Shuckers History



2024 Shuckers

MEDIA INFORMATION

MILWAUKEE Brewers

2023 IN REVIEW



# ALL-TIME OPENING DAY LINEUPS

2015	4/9 at PNS (W, 4-0)
Kyle Wren	LF
Orlando Arcia	SS
Nathan Orf	3B
Nick Ramirez	1B
Michael Reed	RF
Tyrone Taylor	CF
Yadiel Rivera	2B
Adam Weisenbu	rger C
Brooks Hall	Р

2018	4/5 @ MTG (L, 2-3)
Trent Grisham	RF
Troy Stokes Jr.	LF
Lucas Erceg	3B
Tyler Heineman	C
Jake Gatewood	1B
Corey Ray	CF
Blake Allemand	2B
Wendell Rijo	DH
Jake Hager	SS
Luis Ortiz	SP

2022	4/8 @ PNS (W	, 13-11, F/11)					
Gabe Holt		DH					
Garrett M	itchell	CF					
Joey Wien	ner	RF					
Ashton Mo	cGee	3B					
Freddy Zamora S							
Felix Vale	rio	2B					
Tristen Lu	itz	LF					
Thomas D	illard	1B					
Jakson Reetz							
Justin Bullock SP							

DATE

8/2/2017

5/15/2018

5/16/2018

5/17/2018

6/7/2018 7/11/2018

7/22/2018

7/24/2018

8/8/2018

8/21/2018

5/16/2019

8/2/2019

8/27/2019

7/14/2021

8/5/2021

8/14/2022

9/9/2022

7/8/2023

9/2/2023

9/10/2023

9/16/2023

7/14/2023

PLAYER

Johnny Davis

Corey Ray

Michael O'Neill

Joantgel Segovia

Garrett Mitchell

**David Hamilton** 

Corey Ray

Corey Ray

Isaac Collins

Tyler Black

Lamar Sparks

Isaac Collins

Isaac Collins

Ryan Aguilar

2016	4/7 vs. CHA (W, 4	-0)
Kyle Wren		LF
Nathan Orf		2B
Brett Phillips		CF
Jacob Nottingha	am	С
Tyrone Taylor		RF
Garrett Cooper		1B
Victor Roache		DH
Brandon Macias	6	3B
Javier Betancou	ırt	SS
Josh Hader		SP

2019	4/5 vs. BIR	. G1 (W, 5-3)
Trent Grisha	am	CF
C.J. Hinojosa	а	2B
Weston Wils	son	3B
Patrick Leo	nard	1B
Dillon Thom	as	RF
Michael O'N	eill	LF
Blake Allem	and	DH
Luis Aviles	lr.	SS
Max McDow	rell	С
Marcos Dipl	an	SP

2023	4/7 @ MIS (W, 3-0)
Jackson Chourio	CF
Tyler Black	3B
Lamar Sparks	RF
Zavier Warren	DH
Jeferson Quero	С
Wes Clarke	1B
Carlos D. Rodrigu	iez LF
Freddy Zamora	SS
Ethan Murray	2B
Tobias Myers	SP

SHUCKERS ALL-TIME LEAD-OFF HOME RUNS (22)

OPPONENT

vs. Jacksonville

vs. Chattanooga

@ Pensacola

@ Pesnacola

@ Pensacola

vs. Jackson

@ Jackson

@ Tennessee

vs. Pensacola

vs. Chattanooga

vs. Jacksonville

vs. Mississippi

@ Montgomery

vs. Pensacola

vs. Rocket City

vs. Mississippi

vs. Rocket City

at Birmingham

vs. Montgomery

at Tennessee

P

at Pensacola

vs. Tennessee

2017	4/6 @ MTG (W, 6-2)
Mauricio Dubon	SS
Johnny Davis	CF
Michael Reed	LF
Victor Roache	DH
Dustin DeMuth	1B
Jacob Nottingha	am C
Clint Coulter	RF
Angel Ortega	3B
Javier Betancou	irt 2B
Aaron Wilkersor	n SP

2021	5/5 @ BIR, G1 (L, 6-1)
Brice Turang	SS
Tristen Lutz	CF
Lucas Erceg	DH
Alexander Paln	na RF
David Fry	3B
Ryan Aguilar	1B
Peyton Henry	С
Cam Devanney	2B
Jesus Lujano	LF
Leo Crawford	SP

MILWAUKEE BREWERS

н	托
STORY	ICKERS

BILOXI PRO Baseball

g.	161/	2024	BILOXI	SHUCKERS	S MEDIA GUIDE
					SHUCKERS HISTORY

AGAINST

Joe Gunkel Vladamir Gutierrez

Wyatt Strahan

Lewis Thorpe

Wyatt Strahan

Ryan Atkinson

Thomas Hatch

Tony Santillan

Scott Moss

Pablo Lopez

Nolan Kingham

Faustino Carrera

Zach McCambley

Jonathan Bermudez

Matthew Thompson

Chase Silseth Alan Rangel

Brett Kerry

Cole Wilcox

Kohl Franklin

Justin Donatella Matt Swarmer



FRONT

2024 Shuckers

MEDIA INFORMATION

_	ш
-	5
5	<b>.</b>
~	11 C
	=

2024 Shuckers

MEDIA INFORMATION

MILWAUKEE Brewers

2023 In review

# **WCK** ALL-TIME HOME OPENER LINEUPS

2015	4/21 vs. JAX (W, 6-0)*
Kyle Wren	LF
Yadiel Rivera	2B
Orlando Arcia	SS
Nick Ramirez	1B
Michael Reed	RF
Nathan Orf	3B
Tyrone Taylor	CF
Adam Weisen	burger C
Brooks Hall	Р

2015	6/6 vs. MOB	(W, 5-4)**
Kyle Wren		CF
Tyrone Tayl	or	LF
Orlando Arc	sia	SS
Nick Ramire	ez	1B
Michael Ree	ed	RF
Nathan Orf		2B
Taylor Gree	n	3B
Adam Weise	enburger	С
Tyler Wagne	er	Р

2016	4/7 vs. CHA (W, 4-0)
Kyle Wren	LF
Nathan Orf	2B
Brett Phillips	CF
Jacob Nottingh	am C
Tyrone Taylor	RF
Garrett Cooper	1B
Victor Roache	DH
Brandon Macia	s 3B
Javier Betanco	urt SS
Josh Hader	SP

2019 4/5 vs. BIR, G1 (W, 5-3) Trent Grisham CF 2B C.J. Hinojosa Weston Wilson 3B Patrick Leonard 1B **Dillon Thomas** RF Michael O'Neill LF Blake Allemand DH Luis Aviles Jr. SS Max McDowell С SP Marcos Diplan

2023	4/11 vs. PNS (\	N, 7-6, F/10)
Isaac C	ollins	LF
Jacksor	n Chourio	CF
Tyler Bl	ack	3B
Zavier \	Varren	1B
Tristen	Lutz	DH
Jeferso	n Quero	С
Freddy	Zamora	SS
Ethan N	lurray	2B
Carlos I	). Rodriguez	RF
Justin J	arvis	SP

\*Game played in Jacksonville, Fla.

2017	4/12 vs. PNS (L, 3-0)
Mauricio Dubo	n SS
Johnny Davis	CF
Michael Reed	RF
Victor Roache	LF
Jacob Nottingh	iam C
Art Charles Jr.	1B
Angel Ortega	3B
Javier Betanco	urt 2B
Aaron Wilkerso	in P

2021	5/12 vs. MIS (L, 6-3)
Tristen Lutz	DH
Brice Turang	SS
Mitch Longo	LF
Luis Castro	1B
Chad Spanberge	er RF
Peyton Henry	C
Ryan Aguilar	CF
David Fry	3B
Cam Devanney	2B
Noah Zavolas	SP

2022	4/12 vs. MIS (W, 6-4)
Gabe Holt	DH
Garrett Mitche	II CF
Joey Wiemer	RF
Thomas Dillard	1B
Felix Valerio	2B
Freddy Zamora	a SS
Tristen Lutz	LF
Cam Devanney	3B
Brent Diaz	C
Nick Bennett	SP

OPPONENTS





layiul uleell	30
Adam Weisenb	urger C
Tyler Wagner	Р
**Game played at	MGM Park
0010	
2018	4/11 vs. MIS (W, 2-0)
Corey Ray	CF

Troy Stokes J	r. LF
Lucas Erceg	3B
Jake Gatewoo	od 1B
Trent Grishan	n RF
Blake Allema	nd 2B
Tyler Heinem	an C
Jake Hager	SS
Luis Ortiz	Р
2022	4/12 vs MIS (W 6-4)

Front

# MONTH-BY-MONTH BREAKDOWN

**WCK** 

2015         APRIL         MAY         JUNE         JULY         AUGUST         SEPTEMBER           Record         14-7         16-12         19-8         13-15         16-14         3-3           AVG         266         278         248         242         237         273           Home Runs         9         12         14         11         9         1           ERA         2.35         3.83         3.42         2.43         4.32         4.32           2016         APRIL         MAY         JUNE         JULY         AUGUST         SEPTEMBER           Record         16-6         14-15         11-14         11-18         18-11         2-3           AVG         2.37         2.51         2.03         2.06         2.56         2.15           Home Runs         8         2.1         17         15         19         1         1           Record         11-13         16-12         12-17         16-11         3-1         3         1         3         1         3         1         3         1         3         1         3         1         3         1         3         1         3								m -1
AVG         266         278         248         242         237         273           Home Runs         9         12         14         11         9         1           ERA         2.35         3.83         3.42         3.38         2.82         4.32           2016         APRIL         MAY         JUNE         JULY         AUGUST         SEPTEMBER           Record         16-6         14-15         11-14         11-18         16-11         2-3           AVG         2.37         251         2.03         2.06         2.56         2.15           Home Runs         8         2.1         17         15         19         1         2.00           2017         APRIL         MAY         JUNE         JULY         AUGUST         SEPTEMBER           Record         11-13         15-12         14-12         12-17         16-11         3-1           AVG         2.05         2.64         2.50         2.28         2.35         184           Home Runs         9         18         16         2.58         2.33         3.02         3.67           2018         APRIL         MAY         JUNE								
Home Runs         9         12         14         11         9         1           ERA         2.35         3.83         3.42         3.38         2.82         4.32           2016         APRIL         MAY         JUNE         JULY         AUGUST         SEPTEMBER           Record         16-6         14-15         11-14         11-18         18-11         2.3         AUGUST         SEPTEMBER           Record         3.08         4.13         4.36         3.17         3.02         4.50         201           2017         APRIL         MAY         JULY         AUGUST         SEPTEMBER         Record         11-14           AV6         2.05         2.64         2.50         2.28         2.35         184         4.50           2018         APRIL         MAY         JUNE         JULY         AUGUST         SEPTEMBER           Record         15-10         17-11         13-13         18-11         17-12         1-2         1/2           AV6         2.56         2.32         2.41         2.46         2.28         2.58         2.68         3.01           Becord         15-10         17-11         13-13								
ERA         2.35         3.83         3.42         3.38         2.82         4.32           2016         APRIL         MAY         JUNE         JULY         AUGUST         SEPTEMBER           Record         16-6         14-15         11-14         11-18         18-11         2-3         AUGUST         SEPTEMBER           AVG         2.37         2.51         2.03         2.06         2.56         2.15         Becord         1-1         AUGUST         SEPTEMBER         AUGUST			.278		.242			
2016         APRIL         MAY         JUNE         JULY         AUGUST         SEPTEMBER         SPUCCES           Record         16-6         14-15         11-14         11-18         18-11         2-3         206         2.25         2.15         1         17         15         19         1			12					
ERA       3.08       4.13       4.36       3.17       3.02       4.50         2017       APRIL       MAY       JUNE       JULY       AUGUST       SEPTEMBER         Record       11-13       15-12       14-12       12-17       16-11       3-11       3-14         AV6       205       264       250       228       235       184       364       364       364         Home Runs       9       18       16       25       2.4       4       45       44       45       44       45       45       44       44       44       46       46       47	ERA	2.35	3.83	3.42	3.38	2.82	4.32	
ERA       3.08       4.13       4.36       3.17       3.02       4.50         2017       APRIL       MAY       JUNE       JULY       AUGUST       SEPTEMBER         Record       11-13       15-12       14-12       12-17       16-11       3-11       3-14         AV6       205       264       250       228       235       184       364       364       364         Home Runs       9       18       16       25       2.4       4       45       44       45       44       45       45       44       44       44       46       46       47								£
ERA       3.08       4.13       4.36       3.17       3.02       4.50         2017       APRIL       MAY       JUNE       JULY       AUGUST       SEPTEMBER         Record       11-13       15-12       14-12       12-17       16-11       3-11       3-14         AV6       205       264       250       228       235       184       364       364       364         Home Runs       9       18       16       25       2.4       4       45       44       45       44       45       45       44       44       44       46       46       47								
ERA       3.08       4.13       4.36       3.17       3.02       4.50         2017       APRIL       MAY       JUNE       JULY       AUGUST       SEPTEMBER         Record       11-13       15-12       14-12       12-17       16-11       3-11       3-14         AV6       205       264       250       228       235       184       364       364       364         Home Runs       9       18       16       25       2.4       4       45       44       45       44       45       45       44       44       44       46       46       47								Ê ¥
2017         APRIL         MAY         JUNE         JULY         AUGUST         SEPTEMBER           Record         11-13         15-12         14-12         12-17         16-11         3-1           AVG         205         264         250         228         235         184           Home Runs         9         18         16         25         24         4           ERA         2.86         3.87         3.41         3.25         2.73         2.08           2018         APRIL         MAY         JUNE         JULY         AUGUST         SEPTEMBER           Record         15-10         17-11         13-13         18-11         17-12         1-2           AVG         2.58         2.32         2.41         2.46         2.28         2.58           Home Runs         17         3.3         2.8         4.3         2.3         1           ERA         3.45         3.94         3.68         3.23         3.02         3.67           2019         APRIL         MAY         JUNE         JULY         AUGUST         SEPTEMBER           Record         12-13         19-10         14-13         20-8					15	19		ŝ
Record         11-13         15-12         14-12         12-17         16-11         3-1           AVG         205         264         250         228         235         184           Home Runs         9         18         16         25         24         4           ERA         2.86         3.87         3.41         3.25         2.73         2.08           2018         APRIL         MAY         JUNE         JULY         AUGUST         SEPTEMBER           Record         15-10         17-11         13-13         18-11         17-12         1-2           AVG         258         232         241         246         228         258           Home Runs         17         33         28         43         23         1           ERA         3.45         3.94         3.68         3.23         3.02         3.67           2019         APRIL         MAY         JUNE         JULY         AUGUST         SEPTEMBER           Record         12-13         19-10         14-13         20-8         16-12         1-1           AV6         .235         2.43         3.01         3.32         2.12	ERA	3.08	4.13	4.36	3.17	3.02	4.50	
AVG         205         .264         .250         .228         .235         .184           Home Runs         9         18         16         25         .24         4           ERA         2.86         3.87         3.41         3.25         2.73         2.08           2018         APRIL         MAY         JUNE         JULY         AUGUST         SEPTEMBER           Record         15-10         17-11         13-13         18-11         17-12         1-2           AVG         .258         .232         .241         .246         .228         .258           Home Runs         17         33         28         43         23         1           ERA         3.45         3.94         3.68         3.23         3.02         3.67           2019         APRIL         MAY         JUNE         JULY         AUGUST         SEPTEMBER           Record         12-13         19-10         14-13         20-8         16-12         1-1           AVG         .235         .243         .252         .233         .249         .301           Breaord         10-14         5-20         14-14         8-15         8-								
Home Runs       9       18       16       25       24       4         ERA       2.86       3.87       3.41       3.25       2.73       2.08       Image: Constraint of the constrain								
ERA         2.86         3.87         3.41         3.25         2.73         2.08         PTENDER           2018         APRIL         MAY         JUNE         JULY         AUGUST         SEPTEMBER           Record         15-10         17-11         13-13         18-11         17-12         1-2           AVG         .258         .232         .241         .246         .228         .258           Home Runs         17         33         28         43         23         1           ERA         3.45         3.94         3.68         3.23         3.02         3.67           2019         APRIL         MAY         JUNE         JULY         AUGUST         SEPTEMBER           Record         12-13         19-10         14-13         20-8         16-12         1-1           AVG         .235         .243         .252         .233         .249         .01         3.01         3.32         2.12         2.12         2.12         2.12         2.12         2.12         2.12         2.12         2.12         2.12         2.12         2.12         2.12         2.12         2.12         2.12         2.12         2.12         2.12 <td></td> <td></td> <td></td> <td></td> <td></td> <td></td> <td></td> <td></td>								
NVO         12.00         12.02         12.41         12.40         12.20         12.00         10.00         10.00         10.00         10.00         10.00         10.00         10.00         10.00         10.00         10.00         10.00         10.00         10.00         12.00         12.00         12.00         12.00         12.00         10.00         1								Ξ
NVO         12.00         12.02         12.41         12.40         12.20         12.00         10.00         10.00         10.00         10.00         10.00         10.00         10.00         10.00         10.00         10.00         10.00         10.00         10.00         12.00         12.00         12.00         12.00         12.00         10.00         1	ERA	2.86	3.87	3.41	3.25	2.73	2.08	FOFM
NVO         12.00         12.02         12.41         12.40         12.20         12.00         10.00         10.00         10.00         10.00         10.00         10.00         10.00         10.00         10.00         10.00         10.00         10.00         10.00         12.00         12.00         12.00         12.00         12.00         10.00         1								
NVO         12.00         12.02         12.41         12.40         12.20         12.00         10.00         10.00         10.00         10.00         10.00         10.00         10.00         10.00         10.00         10.00         10.00         10.00         10.00         12.00         12.00         12.00         12.00         12.00         10.00         1								5
ERA         3.45         3.94         3.68         3.23         3.02         3.67           2019         APRIL         MAY         JUNE         JULY         AUGUST         SEPTEMBER           Record         12-13         19-10         14-13         20-8         16-12         1-1           AVG         .235         .243         .252         .233         .249         .301           Home Runs         19         23         19         25         .29         0         .212           ERA         .4.35         2.57         .3.24         .0.11         .3.32         2.12								z
2019         APRIL         MAY         JUNE         JULY         AUGUST         SEPTEMBER           Record         12-13         19-10         14-13         20-8         16-12         1-1           AVG         .235         .243         .252         .233         .249         .301           Home Runs         19         23         19         25         29         0         0           ERA         4.35         2.57         3.24         3.01         3.32         2.12         202           2021         MAY         JUNE         JULY         AUGUST         SEPTEMBER         AVG         .200         .232         .246         .205         .254           Home Runs         20         .202         .246         .205         .254         .205         .254         .205         .254         .205         .254         .206         .201         .236         .233         .236         .234         .236         .234         .236         .234         .202         .245         .200         .240         .236         .234         .206         .240         .236         .234         .206         .234         .206         .240         .236         .234								
Record         12-13         19-10         14-13         20-8         16-12         1-1           AVG         .235         .243         .252         .233         .249         .301           Home Runs         19         23         19         25         29         0           ERA         4.35         2.57         3.24         3.01         3.32         2.12           2021         MAY         JUNE         JULY         AUGUST         SEPTEMBER           Record         10-14         5-20         14-14         8-15         8-6           AVG         .220         .232         .246         .205         .254           Home Runs         20         20         32         17         15           ERA         5.00         5.23         4.36         3.64         3.83           2022         APRIL         MAY         JUNE         JULY         AuGuST         SEPTEMBER           Record         12-8         10-14         11-14         10-6         AVG         .225         .245         .290         .240         .236         .234         DEFEMBER           Record         12-8         10-14         11-14	ERA	3.45	3.94	3.68	3.23	3.02	3.67	
AVG       .235       .243       .252       .233       .249       .301       Definition         Home Runs       19       23       19       25       29       0       0         ERA       4.35       2.57       3.24       3.01       3.32       2.12       Definition         2021       MAY       JUNE       JULY       AUGUST       SEPTEMBER       September         Record       10-14       5-20       14-14       8-15       8-6       AVG       AVG       .220       .232       .246       .205       .254         Home Runs       20       20       32       17       15       September       September       AVG       .200       .232       .240       .236       .234       .236       .234       .236       .234       .236       .234       .240       .236       .234       .236       .234       .240       .236       .234       .240       .236       .234       .240       .236       .234       .240       .236       .234       .240       .236       .234       .240       .236       .234       .240       .236       .234       .240       .236       .234       .240       .236       .234<								
2021         MAY         JUNE         JULY         AUGUST         SEPTEMBER           Record         10-14         5-20         14-14         8-15         8-6         AVG         220         232         246         .205         .254           Home Runs         20         20         32         17         15         ERA         5.00         5.23         4.36         3.64         3.83           2022         APRIL         MAY         JUNE         JULY         AUGUST         SEPTEMBER         September <td></td> <td></td> <td></td> <td></td> <td></td> <td></td> <td></td> <td>_ 3</td>								_ 3
2021         MAY         JUNE         JULY         AUGUST         SEPTEMBER           Record         10-14         5-20         14-14         8-15         8-6         AVG         220         232         246         .205         .254           Home Runs         20         20         32         17         15         ERA         5.00         5.23         4.36         3.64         3.83           2022         APRIL         MAY         JUNE         JULY         AUGUST         SEPTEMBER         September <td></td> <td></td> <td>.243</td> <td></td> <td></td> <td></td> <td></td> <td>BR ⊑</td>			.243					BR ⊑
2021         MAY         JUNE         JULY         AUGUST         SEPTEMBER           Record         10-14         5-20         14-14         8-15         8-6         AVG         220         232         246         .205         .254           Home Runs         20         20         32         17         15         ERA         5.00         5.23         4.36         3.64         3.83           2022         APRIL         MAY         JUNE         JULY         AUGUST         SEPTEMBER         September <td></td> <td></td> <td></td> <td></td> <td></td> <td></td> <td></td> <td>WA</td>								WA
2021         MAY         JUNE         JULY         AUGUST         SEPTEMBER           Record         10-14         5-20         14-14         8-15         8-6         AVG         220         232         246         .205         .254           Home Runs         20         20         32         17         15         ERA         5.00         5.23         4.36         3.64         3.83           2022         APRIL         MAY         JUNE         JULY         AUGUST         SEPTEMBER         September <td>ERA</td> <td>4.35</td> <td>2.57</td> <td>3.24</td> <td>3.01</td> <td>3.32</td> <td>2.12</td> <td>ERS</td>	ERA	4.35	2.57	3.24	3.01	3.32	2.12	ERS
AVG       .220       .232       .246       .205       .254         Home Runs       20       20       32       17       15         ERA       5.00       5.23       4.36       3.64       3.83         2022       APRIL       MAY       JUNE       JULY       AUGUST       SEPTEMBER         Record       12-8       10-14       14-12       10-14       11-14       10-6       May         AVG       .225       .245       .290       .240       .236       .234       Defended       Defended       Defended       May       Defended       May	2021							
Home Runs     20     20     32     17     15       ERA     5.00     5.23     4.36     3.64     3.83       2022     APRIL     MAY     JUNE     JULY     AUGUST     SEPTEMBER       Record     12-8     10-14     14-12     10-14     11-14     10-6       AVG     225     245     290     240     236     234       Home Runs     18     33     32     30     21     20       ERA     3.12     5.07     5.18     4.80     5.09     4.34       2023     APRIL     MAY     JUNE     JULY     AUGUST     SEPTEMBER       Record     12-9     12-14     12-13     15-9     13-13     10-5       AVG     225     229     253     294     259     263       Home Runs     16     29     21     40     24     22								
ERA         5.00         5.23         4.36         3.64         3.83           2022         APRIL         MAY         JUNE         JULY         AUGUST         SEPTEMBER           Record         12-8         10-14         14-12         10-14         11-14         10-6           AVG         .225         .245         .290         .240         .236         .234           Home Runs         18         33         32         30         21         20           ERA         3.12         5.07         5.18         4.80         5.09         4.34           2023         APRIL         MAY         JUNE         JULY         AUGUST         SEPTEMBER           Record         12-9         12-14         12-13         15-9         13-13         10-5           AVG         .225         .229         .253         .294         .259         .263           Home Runs         16         .29         .21         40         .24         .22			.232					
2022         APRIL         MAY         JUNE         JULY         AUGUST         SEPTEMBER           Record         12-8         10-14         14-12         10-14         11-14         10-6           AVG         .225         .245         .290         .240         .236         .234           Home Runs         18         33         32         30         21         20           ERA         3.12         5.07         5.18         4.80         5.09         4.34           2023         APRIL         MAY         JUNE         JULY         AUGUST         SEPTEMBER           Record         12-9         12-14         12-13         15-9         13-13         10-5           AVG         .225         .229         .253         .294         .259         .263           Home Runs         16         .29         .21         .40         .24         .22			20			15		
Record         12-8         10-14         14-12         10-14         11-14         10-6         No           AVG         .225         .245         .290         .240         .236         .234         Image: Constraint of the state of	ERA	5.00	5.23	4.36	3.64	3.83		
2023         APRIL         MAY         JUNE         JULY         AUGUST         SEPTEMBER           Record         12-9         12-14         12-13         15-9         13-13         10-5           AVG         .225         .229         .253         .294         .259         .263           Home Runs         16         .29         .21         40         .24         .22	2022					AUGUST		=
2023         APRIL         MAY         JUNE         JULY         AUGUST         SEPTEMBER           Record         12-9         12-14         12-13         15-9         13-13         10-5           AVG         .225         .229         .253         .294         .259         .263           Home Runs         16         .29         .21         40         .24         .22								— ⊿ R
2023         APRIL         MAY         JUNE         JULY         AUGUST         SEPTEMBER           Record         12-9         12-14         12-13         15-9         13-13         10-5           AVG         .225         .229         .253         .294         .259         .263           Home Runs         16         .29         .21         40         .24         .22			.245			.236		E 02
2023         APRIL         MAY         JUNE         JULY         AUGUST         SEPTEMBER           Record         12-9         12-14         12-13         15-9         13-13         10-5           AVG         .225         .229         .253         .294         .259         .263           Home Runs         16         .29         .21         40         .24         .22						21		IEV 3
Record         12-9         12-14         12-13         15-9         13-13         10-5           AVG         .225         .229         .253         .294         .259         .263           Home Runs         16         29         21         40         24         22	ERA	3.12	5.07	5.18	4.80	5.09	4.34	<
AVG .225 .229 .253 <b>.294</b> .259 .263 Home Runs 16 29 21 40 24 22	2023						SEPTEMBER	
Home Runs 16 29 21 40 24 22								
ERA 3.77 4.34 5.53 5.27 4.32 3.69 👝								
	ERA	3.77	4.34	5.53	5.27	4.32	3.69	무

BOLD - Monthly Best



# **UTCK**

OPPONENT

vs. Jacksonville

vs. Jacksonville

vs. Jacksonville

at Pensacola

vs. Jackson

at Jackson

at Mobile

vs. Tennessee

vs. Tennessee

at Tennessee

at Jacksonville

at Jacksonville

vs. Montgomery

vs. Mississippi

vs. Jackson

at Mobile

DATE

4/16/2015

4/21/2015

4/26/2015

5/17/2015

5/18/2015

7/31/2015

8/20/2015

9/7/2015

4/16/2016

5/2/2016

5/22/2016

6/19/2016

8/3/2016

5/4/2017

6/1/2017

6/17/2017

6/18/2017

6/23/2017

7/2/2017

8/14/2017

8/30/2017

4/15/2018

8/29/2016

### ALL-TIME DOUBLEHEADERS (18-10-18 | HOME: 14-5-11 | ROAD: 4-5-7)

L, 2-0

L, 5-2

L, 2-1

W, 2-1

W, 5-1

W, 5-3

L. 4-0

W, 3-2

W. 4-2

L, 4-1

W, 6-5

W, 2-1

W. 3-1

W, 6-1

W, 7-6

W, 2-1

L, 6-3

W, 1-0

W, 11-9

L, 10-4

W, 1-0

L. 4-1

L, 0-3

OPPONENT

vs. Mobile

vs. Mobile

vs. Tennessee

vs. Birmingham

vs. Montgomery

vs. Chattanooga

at Jacksonville

at Birmingham

vs. Mississippi

at Rocket City

at Montgomery

vs. Montgomery

vs. Tennessee

at Mississippi

vs. Pensacola

at Rocket City

vs. Rocket City

at Montgomerv

vs. Chattanooga

vs. Chattanooga

vs. Chattanooga

vs. Mobile

vs. Pensacola

DATE

7/19/2018

8/14/2018

8/18/2018

4/5/2019

4/19/2019

5/10/2019

7/15/2019

7/25/2019

8/15/2019

5/5/2021

5/14/2021

6/20/2021

7/18/2021

7/30/2021

9/18/2021

8/3/2022

8/26/2022

8/28/2022

4/13/2023

4/22/2023

5/11/2023

6/16/2023

6/23/2023

SCORES

W, 4-1

L, 4-1

W, 6-0

W, 5-0

W, 4-3

L, 4-0

W. 4-1

L, 3-1

W. 7-3

L, 1-2

L. 0-2

L, 1-6

L, 5-6

W, 3-1

W, 1-0

W, 2-0

W, 11-5

L, 0-6

L, 6-2

W, 8-0

W, 9-1

L. 7-0

L, 4-3

W, 2-1

L, 7-1

W, 5-3

L, 9-1

L, 2-0

W. 8-0

W, 6-1

W. 3-2

L, 1-6

W. 3-2

L, 2-3

L, 1-2

W, 4-1

W, 4-2

W, 3-2

L, 2-4

L, 3-7

W, 6-4

W, 12-4

W, 2-0

L, 11-4

L, 4-2

W, 4-3 (8)

SCORES

L, 4-3

W, 6-0

W, 2-1

L, 8-7

W, 4-0

W, 5-0

W. 5-1

L, 2-0

W. 2-0

W, 3-2

W. 5-0

L, 2-1

L, 7-2

W, 5-2

W. 8-4

W, 5-1

L, 2-1

W, 9-8

W, 2-0

W, 3-1

L, 4-1

1 1-0

W, 7-4

FRONT

MEDIA	INFORMATIO	

NFORMATIO	vs. Mobile
MA	at Mobile
8	at Mobile
Ē	vs. Mississippi
≤	at Birmingham
	vs. Tennessee
	vs. Jacksonville

# **MILWAUKEE** BREWERS

2023 Review

**DPPONENTS** 

DATE	OPPONENT	PITCHER	IP	н	R	ER	BB	K	SCORE
4/10/2015	at Pensacola	Tyler Wagner	6.0	5	1	0	0	4	W, 7-1
5/15/2015	vs. Birmingham	Hobbs Johnson	5.0	2	2	2	1	4	W, 7-2
7/31/2015	vs. Jackson	Tyler Wagner	7.0	1	0	0	3	5	W, 5-0
9/11/2015	vs. Pensacola	Adrian Houser	9.0	3	0	0	0	10	W, 6-0
8/29/2016	vs. Jackson	Brandon Woodruff	7.0	2	1	1	3	10	W, 6-1
4/17/2017	vs. Pensacola	Aaron Wilkerson	5.0	4	0	0	0	5	W, 5-0
5/20/2017	vs. Chattanooga	Jorge Lopez	5.0	3	0	0	2	6	W, 2-0
6/2/2017	vs. Mobile	Luis Ortiz	6.0	5	0	0	1	6	W, 7-0
6/23/2017	vs. Mississippi (G1)	Corbin Burnes	7.0	4	0	0	1	7	W, 2-0
7/23/2017	at Mississippi	Aaron Wilkerson	9.0	2	0	0	1	7	W, 7-0
6/15/2018	vs. Mississippi	Zack Brown	9.0	1	0	0	0	8	W, 5-0
4/7/2019	vs. Birmingham	Thomas Jankins	7.0	2	1	0	0	6	W, 3-1
7/16/2019	vs. Chattanooga (G1)	Trey Supak	7.0	1	0	0	1	9	W, 8-0
7/25/2019	at Jacksonville (G1)	Alec Bettinger	7.0	3	1	1	2	9	W, 6-1
4/16/2022	vs. Mississippi	Victor Castañeda	5.1	4	4	2	1	3	L, 0-4
8/29/2023	at Tennessee	Tobias Myers	6.0	4	0	0	0	7	W, 9-0

#### Italics - Playoff Game **78**7

001	SHUCKERS A
ATE	OPPONENT
/19/2015	vs. Montgo
/30/2016	at Birming

### LL-TIME GRAND SLAMS (19)

DATE	OPPONENT	PLAYER	INNING	AGAINST
6/19/2015	vs. Montgomery	Nick Ramirez	8th	Colton Reavis
6/30/2016	at Birmingham	Nick Ramirez	3rd	Brandon Brennan
5/4/2017	vs. Montgomery	Johnny Davis	3rd	Greg Harris
6/13/2017	vs. Jacksonville	Nick Ramirez	6th	Junichi Tazawa
7/23/2017	at Mississippi	Jacob Nottingham	3rd	Kolby Allard
4/30/2018	at Birmingham	Wendell Rijo	1st	lan Clarkin
6/11/2018	at Jacksonville	Kodi Medeiros	5th	Kolton Mahoney
6/29/2018	vs. Mobile	Gabriel Noriega	6th	Jesus Castillo
7/27/2018	at Jackson	Corey Ray	9th	Jose Queliz
8/24/2019	vs. Mississippi	Ryan Aguilar	8th	Jason Hursh
5/21/2021	at Tennessee	David Fry	3rd	Luis Lugo
5/23/2021	at Tennessee	Brent Diaz	7th	Wyatt Short
4/15/2022	vs. Mississippi	Brent Diaz	3rd	Darius Vines
7/31/2022	vs. Montgomery	Andruw Monasterio	11th	Justin Sterner
4/22/2023	at Rocket City	Ethan Murray	2nd	Sam Bachman
8/2/2023	at Pensacola	Wes Clarke	5th	Evan Fitterer
8/13/2023	vs. Tennessee	Freddy Zamora	1st	Joe Nahas
9/3/2023	at Tennessee	Ernesto Martinez	1st	Chris Kachmar
9/12/2023	vs. Montgomery	Brock Wilken	2nd	Graeme Stinson



Pg. 164 / 2024 BILOXI SHUCKERS MEDIA GUIDE SHUCKERS HISTORY

## SHUCKERS ALL-TIME MULTI-HOME RUN GAMES (40)

huck

PLAYER	OPPONENT	DATE	PLAYER	OPPONENT	DATE
Jakson Reetz (2)	vs. Mississippi	4/17/2022	Nick Ramirez (2)	vs. Mobile	5/3/2015
Joey Wiemer (2)	vs. Birmingham	5/15/2022	Orlando Arcia (2)	vs. Mobile	8/23/2015
Cam Devanney (2)	vs. Birmingham	5/15/2022	Brett Phillips (3)	at Pensacola	5/7/2016
Jakson Reetz (2)	at Pensacola	6/1/2022	Garrett Cooper (2)	vs. Birmingham	6/12/2016
Felix Valerio (2)	vs. Tennessee	6/10/2022	Nick Ramirez (2)	vs. Montgomery	6/24/2016
Jakson Reetz (2)	vs. Mississippi	7/3/2022	Clint Coulter (2)	vs. Jacksonville	6/9/2017
Jakson Reetz (2)	at Montgomery	7/8/2022	Michael Choice (3)	at Jacksonville	7/10/2017
Cam Devanney (2)	at Tennessee	7/17/2022	Jacob Nottingham (2)	vs. Jacksonville	8/27/2017
Corey Ray (2	at Rocket City	9/2/2022	Wendell Rijo (2)	vs. Jacksonville	5/4/2018
Terence Doston (2)	vs. Mississippi	9/8/2022	Corey Ray (2)	vs. Pensacola	5/15/2018
Wes Clarke (3)	vs. Mississippi	9/10/2022	Jake Gatewood (2)	at Mobile	5/27/2018
Jackson Chourio (2)	vs. Pensacola	4/11/2023	Jake Hager (2)	vs. Mississippi	5/31/2018
Freddy Zamora (2)	vs. Mississippi	4/28/2023	Jake Hager (2)	at Jacksonville	6/9/2018
Jeferson Quero (3)	at Chattanooga	5/16/2023	Corey Ray (3)	vs. Jackson	7/11/2018
Jeferson Quero (2)	at Chattanooga	5/21/2023	Troy Stokes Jr. (2)	at Pensacola	7/28/2018
Isaac Collins (2)	at Pensacola	7/2/2023	Weston Wilson (2)	vs. Jacksonville	4/20/2019
Tristen Lutz (2)	vs. Birmingham	7/29/2023	Weston Wilson (2)	at Jacksonville	5/12/2019
Wes Clarke (2)	at Pensacola	8/2/2023	Trent Grisham (2)	vs. Pensacola	6/10/2019
Felix Valerio (2)	at Mississippi	8/18/2023	*Cooper Hummel (2)	vs. Jacksonville	8/2/2019
Lamar Sparks (2)	at Tennessee	9/2/2023	Chad Spanberger (3)	at Mississippi	7/21/2021

\*Homered from both sides of the plate

# SHUCKERS ALL-TIME MULTI-HOME RUN GAMES (24)

DATE	OPPONENT	HOME RUN #1	HOME RUN #2	HOME RUN #3	INNING
6/9/2015	vs. Mobile	Taylor Green	Tyrone Taylor		4th
8/27/2017	@ Jacksonville	Angel Ortega	Javier Betancourt	Jacob Nottingham	7th
5/6/2018	vs. Jacksonville	Nick Franklin	Dylan Moore		5th
6/10/2018	@ Jacksonville	Lucas Erceg	Blake Allemand		9th
7/13/2018	@ Jacksonville	Jake Gatewood	Lucas Erceg		6th
4/20/2019	vs. Jacksonville	Dillon Thomas	Weston Wilson		6th
4/20/2019	vs. Jacksonville	Weston Wilson	Patrick Leonard		8th
5/12/2019	@ Jacksonville	Jake Gatewood	Weston Wilson		1st
6/3/2019	@ Mississippi	Trent Grisham	Jake Gatewood		3rd
8/9/2019	@ Tennessee	Cooper Hummel	Weston Wilson		9th
8/16/2019	vs. Mobile	Bruce Caldwell	C.J. Hinojosa		3rd
5/14/2022	vs. Birmingham	Felix Valerio	Thomas Dillard	Jakson Reetz	7th
5/15/2022	vs. Birmingham	Joey Wiemer	Felix Valerio		5th
5/19/2022	@ Mississippi	Jakson Reetz	Tristen Lutz		5th
6/2/2022	@ Pensacola	Thomas Dillard	Tristen Lutz		8th
7/28/2022	vs. Montgomery	Tristen Lutz	Thomas Dillard		8th
7/30/2022	vs. Montgomery	Cam Devanney	Tristen Lutz		2nd
8/26/2022	vs. Chattanooga (G2)	Corey Ray	Cam Devanney		6th
9/17/2022	at Pensacola	Zavier Warren	Tristen Lutz		2nd
5/10/2023	at Rocket City	Tyler Black	Wes Clarke		1st
7/18/2023	vs. Montgomery	Tyler Black	Jackson Chourio		5th
7/25/2023	vs. Birmingham	Isaac Collins	Wes Clarke		5th
8/3/2023	at Pensacola	Jackson Chourio	Wes Clarke		3rd
9/12/2023	vs. Montgomery	Brock Wilken	Wes Clarke		2nd

Shuckers History

OPPONENTS

FRONT

2024 Shuckers

MEDIA INFORMATION

MILWAUKEE BREWERS

2023 In Review

BILOXI PRO Baseball



# FRONT

NFORMATION MEDIA

MILWAUKEE Brewers

DATE

6/9/2017

4/20/2018 6/11/2018

6/28/2018

7/19/2018

7/20/2018

6/3/2023

GAMES

19

15

15

14

13

PLAYER

Cam Devanney

Patrick Leonard

Jackson Chourio

C.J. Hinojosa

Luis Aviles Jr.

Brice Turang

Orlando Arcia

Noah Campbell

Garrett Cooper

Freddy Zamora

# SHUCKERS HISTORY

BILOXI PRO BASEBALL



### SHUCKERS ALL-TIME LEAD-OFF HOME RUNS (22)

Love	ONCONENC ALL
DATE	PLAYER
8/2/2017	Johnny Davis
5/15/2018	B Corey Ray
5/16/2018	B Corey Ray
5/17/2018	8 Corey Ray
6/7/2018	Corey Ray
7/11/2018	Corey Ray
7/22/2018	B Corey Ray
7/24/2018	B Corey Ray
8/8/2018	Corey Ray
8/21/2018	B Corey Ray
5/16/2019	Michael O'Neill
8/2/2019	Ryan Aguilar
8/27/2019	9 Joantgel Segovia
7/14/202	1 Garrett Mitchell
8/5/2021	David Hamilton
8/14/202	2 Corey Ray
9/9/2022	Corey Ray
7/8/2023	Isaac Collins
7/14/2023	3 Tyler Black
9/2/2023	Lamar Sparks
9/10/202	3 Isaac Collins
9/16/202	3 Isaac Collins

PLAYER

Blake Allemand

Jake Gatewood

Jake Hager

Corey Ray

Corey Ray

Luis Aviles Jr.

Tristen Lutz

LONGEST HIT STREAKS

**INSIDE THE PARK HOME RUNS (7)** 

OPPONENT

Mobile

Mobile

Jacksonville

Jacksonville

Tennessee

Pensacola

START-END

6/5-6/26/22

7/2-7/23/19

5/30-6/13/19

6/7-6/27/19 5/26-6/11/21

8/17-9/5/23

8/16-8/30/15

6/7-6/25/22

6/9-7/4/16

6/23-7/8/23

Tennessee (G2)

OPPONENT
vs. Jacksonville
@ Pensacola
@ Pesnacola
vs. Chattanooga
@ Pensacola
vs. Jackson
vs. Tennessee
@ Jackson
@ Tennessee
vs. Pensacola
vs. Chattanooga
vs. Jacksonville
vs. Mississippi
@ Montgomery
vs. Pensacola
vs. Rocket City
vs. Mississippi
at Pensacola
vs. Rocket City
at Tennessee
at Birmingham
vs. Montgomery

#### AGAINST Joe Gunkel Vladamir Gutierrez Wyatt Strahan Lewis Thorpe Wyatt Strahan Ryan Atkinson Thomas Hatch Justin Donatella Matt Swarmer Tony Santillan Scott Moss Pablo Lopez Nolan Kingham Faustino Carrera Zach McCambley Chase Silseth Alan Rangel Jonathan Bermudez Brett Kerry Kohl Franklin Matthew Thompson Cole Wilcox

STEALS OF HOME (7)							
DATE	PLAYER	OPPONENT	INN.				
4/17/2018	Corey Ray	Mobile	1st				
7/16/2018	Luis Aviles Jr.	Jacksonville	2nd				
9/3/2018	Trent Grisham	Birmingham	5th				
6/18/2021	Ryan Aguilar	Rocket City	2nd				
9/8/2021	David Hamilton	Pensacola	1st				
4/26/2022	Joey Wiemer	Pensacola	1st				
8/26/2022	Yeison Coca	Chattanooga	2nd				

# LONGEST ON-BASE STREAKS

PLAYER	START-END	OBP
Tyler Black	4/29-6/16/23	.421
Wes Clarke	8/10-9/15/23	.482
Cooper Hummel	8/5-9/5/19	.479
Garrett Cooper	6/5-7/4/16	.416
Cam Devanney	5/29-6/26/22	.459
Jackson Chourio	7/6-8/8/23	.392
Orlando Arcia	4/29-5/21/15	.378
Kyle Wren	4/30-5/22/15	.413
Tristen Lutz	6/8-8/3/22	.417
Isaac Collins	8/16-9/17/23	.392
Wes Clarke	7/7-8/8/23	.394
	Tyler Black Wes Clarke Cooper Hummel Garrett Cooper Cam Devanney Jackson Chourio Orlando Arcia Kyle Wren Tristen Lutz Isaac Collins	Tyler Black         4/29-6/16/23           Wes Clarke         8/10-9/15/23           Cooper Hummel         8/5-9/5/19           Garrett Cooper         6/5-7/4/16           Cam Devanney         5/29-6/26/22           Jackson Chourio         7/6-8/8/23           Orlando Arcia         4/29-5/21/15           Kyle Wren         4/30-5/22/15           Tristen Lutz         6/8-8/3/22           Isaac Collins         8/16-9/17/23

# LONGEST SCORELESS STREAKS

INN.

3rd

6th

5th

2nd

2nd

8th

8th

AVG

.377 (26-69)

.400 (20-50)

.448 (26-58) .339 (21-62)

.375 (24-64)

.303 (20-66)

.393 (22-56)

.431 (22-51)

.383 (18-47)

.360 (18-50)

INNINGS	PITCHER	START-END
25.2	Brandon Woodruff	7/8-8/3/16
23.0	Trey Supak	5/18-6/24/19
22.1	Corbin Burnes	6/7-6/27/17
20.1	Dylan File	7/20-8/11/19
20.0	Tyler Wagner	8/10-9/1/15
19.2	Brent Suter	6/10-6/25/15
	Ethan Small	5/26-6/12/21
19.1	Josh Hader	5/11-5/28/16
17.2	Zack Brown	6/10-6/25/18





2018

Corey Ray

Jake Hager

Zack Brown

Jon Olczak

Nate Griep

\*Nick Ramirez

Troy Stokes Jr.

\*Jake Gatewood

Thomas Jankins

**Ouintin Torres-Costa** 

### SHUCKERS SOUTHERN LEAGUE ALL-STAR GAME SELECTIONS

\*\*Held until 2019 // \* - Elected but did not attend game // # - Starting Pitcher for South Division

RHP

LHP

LHP

OF

OF

BILOXI, MS

1B

3B

SS

DH

OF

RHP

RHP RHP

RHP

1B

С

2015	MONTGOMERY, AL	
Orlando Arcia	SS	
*Jaye Chapman	RHP	
Brooks Hall	RHP	
Hobbs Johnson	LHP	
Jorge Lopez	RHP	
Damien Magnifico	RHP	
Nick Ramirez	1B	
Michael Reed	OF	
Austin Ross	RHP	
Tyler Wagner	RHP	
Adam Weisenburge	er C	
*Kyle Wren	OF	
10 selections is the Southern League record		

**BIRMINGHAM, AL** 

0F

OF

1B

SS

RHP

RHP

LHP

RHP

RHP

LHP

2019

Patrick Leonard

Weston Wilson

Luis Aviles Jr.

Trent Grisham

**Dillon Thomas** 

Johan Belisario

Trey Supak#

Luke Barker

Nate Griep

2016 PEARL. MS Tristan Archer Garrett Cooper Josh Hader Jacob Nottingham Stephen Peterson Brett Phillips \*Kyle Wren

2017	PENSACOLA, FL
Mauricio Dubon	SS
Dustin DeMuth	1B
Aaron Wilkerson	RHP
Angel Ventura	RHP
Matt Ramsey	RHP
Nick Ramirez	LHP
	Game Canceled Due to Rain

FRONT



at Shuckers Ballpark, the first baseball All-Star Game in the history of the Mississippi Coast



Pg. 168 / 2024 BILOXI SHUCKERS MEDIA GU	IDE



NFORMATION

MEDIA

FRONT

2015

<b>.</b>		
714	SHUCKERS YEAR-BY-YEAR AWARD WINN	
		<b>FD</b>
	Shugaers tear-dt-tear award winn	Eĥ

SOUTHERN LEAGUE POST-SEASON ALL-STARS

Manager of the Year..... Carlos Subero Most Outstanding Pitcher ..... Jorge Lopez

Shortstop .....Orlando Arcia

SOUTHERN LEAGUE

2018	SOUTHERN LEAGUE
Most Valuable Player	Corey Ray
Most Outstanding Pitcher	Zack Brown
Manager of the Year	Mike Guerrero

#### SOUTHERN LEAGUE POST-SEASON ALL-STARS

Outfield	Corey Ray
Right-Handed Starter	Zack Brown
Relief Pitcher	Nate Griep

#### SOUTHERN LEAGUE MISC. AWARDS

Player of the Week	Jake Gatewood (5/21-27)
Relief Pitcher of the Month	Jon Olczak (May)
Pitcher of the Week	
Player of the Week	Corey Ray (7/16-22)
Pitcher of the Week	Trey Supak (7/23-29)
Player of the Month	Corey Ray (July)

#### **BREWERS ORGANIZATIONAL AWARDS**

Pitcher of the Month	Zack Brown (May)
Pitcher of the Month	Cody Ponce (July)
Pitcher of the Month	Braden Webb (August)

#### MINOR LEAGUE BASEBALL AWARDS

Rawlings Gold Glove ..... ..... Troy Stokes Jr.

#### FUTURES GAME SELECTIONS (WASHINGTON, D.C.)

Keston Hiura Luis Ortiz

SOUTHERN LEAGUE	
	SOUTHERN LEAGUE

Most Outstanding Pitcher		Trey Supak
--------------------------	--	------------

#### SOUTHERN LEAGUE POST-SEASON ALL-STARS

First-Baseman	Patrick Leonard
Right-Handed Starter	Trey Supak
Relief Pitcher	Nate Griep

#### SOUTHERN LEAGUE MISC. AWARDS

Pitcher of the Week	Trey Supak (4/15-21)
Player of the Week	Weston Wilson (4/22-28)
Player of the Month	Weston Wilson (April)
Pitcher of the Week	Alec Bettinger (5/26-6/2)
Player of the Week	Trent Grisham (5/26-6/2)
Relief Pitcher of the Month	Nate Griep (May)
Pitcher of the Week	Bowden Francis (6/10-16)
Pitcher of the Week	Trey Supak (7/15-21)

#### BREWERS ORGANIZATIONAL AWARDS

	ILWEID OHOANIZAHONAL AWANDS
Player of the Month	Trent Grisham (May)
Player of the Month	Trent Grisham (June)
Pitcher of the Month	Alec Bettinger (July)

#### FUTURES GAME SELECTIONS (CLEVELAND, OH)

Devin Williams

2021	DOUBLE-A SOUTH MISC. AWARDS
Pitcher of the Week	Ethan Small (5/31-6/6)
Player of the Week	Luis Castro (6/14-20)
Player of the Week	Chad Spanberger (7/19-25)
Pitcher of the Week	Jesus Castillo (8/16-22)
Player of the Week	Mitch Longo (9/14-19)
Player of the Month	Mitch Longo (September)

#### BREWERS ORGANIZATIONAL AWARDS

Pitcher of the Month	Bowden Francis (May)
Pitcher of the Month	Ethan Small (June)

### FUTURES GAME SELECTIONS (DENVER, CO)

Ethan Small

Right-Handed Pitcher	Jorge Lopez	Outfield
0	• •	Right-Handed Starter
	SOUTHERN LEAGUE MISC. AWARDS	Relief Pitcher
Hitter of the Week	Orlando Arcia (5/25-31)	
Pitcher of the Week	Brooks Hall (6/8-14)	
Hitter of the Week		Player of the Week
Pitcher of the Week	Brent Suter (6/15-21)	Relief Pitcher of the Month
Hitter of the Week	Victor Roache (7/20-26)	Pitcher of the Week

2019

S

#### 

	BREWERS URGANIZATIONAL AWARDS
Pitcher of the Month	Brooks Hall (April)
Player of the Month	Michael Reed (May)
Pitcher of the Month	Jorge Lopez (June)
Pitcher of the Month	Jorge Lopez (July)
Pitcher of the Month	Jorge Lopez (August)

Pitcher of the Week..... Adrian Houser (8/24-30)

#### MINOR LEAGUE BASEBALL AWARDS

Rawlings Gold Glove ..... .....Orlando Arcia

#### FUTURES GAME SELECTIONS (CINCINNATI, OH) Orlando Arcia

2016	SOUTHERN LEAGUE MISC. AWARDS
Hitter of the Week	Brett Phillips (5/3-8)
Pitcher of the Week	Brandon Woodruff (7/11-17)
Pitcher of the Week	Brandon Woodruff (7/18-24)
Player of the Month	Brandon Woodruff (July)
Hitter of the Week	Clint Coulter (8/8-14)
Pitcher of the Week	Taylor Jungmann (8/22-28)

#### BREWERS ORGANIZATIONAL AWARDS

Pitcher of the Month.....Brandon Woodruff (July)

#### MINOR LEAGUE BASEBALL AWARDS

Rawlings Gold Glove .....Orlando Arcia

#### FUTURES GAME SELECTIONS (SAN DIEGO, CA)

losh Hader

2017	SOUTHERN LEAGUE
Hustler of the Year	Johnny Davis

#### SOUTHERN LEAGUE MISC. AWARDS

Pitcher of the Week	Aaron Wilkerson (5/15-21)
Pitcher of the Week	Corbin Burnes (7/3-10)
Pitcher of the Week	Aaron Wilkerson (7/17-23)

#### BREWERS ORGANIZATIONAL AWARDS

Pitcher of the Month	Corbin Burnes (June)
Pitcher of the Month	Aaron Wilkerson (July)
Pitcher of the Month	Freddy Peralta (August)
Player of the Month	Jacob Nottingham (June)
Player of the Month	Troy Stokes Jr (July)

#### FUTURES GAME SELECTIONS (MIAMI, FL)

Mauricio Dubon

0	-
_	в
_	0
5	z
	_

	~
Е	
łY	

2023	SOUTHERN LEAGUE
Pitcher of the Year	Carlos F. Rodriguez

#### SOUTHERN LEAGUE POST-SEASON ALL-STARS

Tyler Black
Jackson Chourio
Jeferson Quero
Carlos Rodriguez

#### SOUTHERN LEAGUE MISC. AWARDS

Pitcher of the Week	
Player of the Week	
Pitcher of the Month	Carlos Rodriguez (July)
Pitcher of the Week	Jacob Misiorowski (8/14-20)
Player of the Week	
Player of the Month	Zavier Warren (Sentember)

#### BREWERS ORGANIZATIONAL AWARDS

BILL	TENO ONOANEANONAE ANANDO
Co-Minor League Player of the Year	Tyler Black
Co-Minor League Player of the Year	Jackson Chourio
Co-Minor League Pitcher of the Yea	r Carlos F. Rodriguez
Player of the Month	Tyler Black (April)
Player of the Month	Justin Jarvis (April)
Player of the Month	Wes Clarke (June)
Player of the Month	Jackson Chourio (July)
Pitcher of the Month	Carlos Rodriguez (July)

#### MINOR LEAGUE BASEBALL AWARDS

Rawlings Gold Glove	Jeferson Quero
All-MiLB Second Team	Jackson Chourio

#### FUTURES GAME SELECTIONS (SEATTLE, WA)

Jackson Chourio Jeferson Quero Jacob Misiorowski

2022	SOUTHERN LEAGUE
Most Valuable Player	Jakson Reetz
Trainer of the Year	Matt Deal

#### SOUTHERN LEAGUE POST-SEASON ALL-STARS

Catcher..... Jakson Reetz

#### SOUTHERN LEAGUE MISC. AWARDS

Player of the Week	Joey Wiemer (5/10-15)
Player of the Week	Jakson Reetz (6/21-26)
Player of the Week	Garrett Whitley (8/8-24)

#### BREWERS ORGANIZATIONAL AWARDS

Pitcher of the Month	Nick Bennett (July)
Pitcher of the Month	Robert Gasser (August)

#### MINOR LEAGUE BASEBALL AWARDS

Rawlings Gold Glove ......Jackson Chourio

#### FUTURES GAME SELECTIONS (LOS ANGELES, CA - DODGERS) Joey Wiemer



Jackson Chourio, the youngest player in the Southern League, took home the Brewers' Co-Minor League Player of the Year in 2023.

# SHUCKERS ROBIN YOUNT AWARD HONOREES

### 2015



#### ORLANDO ARCIA - BREWERS MINOR LEAGUE PLAYER OF THE YEAR

In the Shuckers inaugural season, Arcia finished in the Top 5 in the Brewers' organization in batting average (.307), RBI (69) and stolen bases (25). The shortstop was also named a Southern League Mid-Season All-Star, Postseason All-Star and the Southern League Player of the Week for the week of June 1. Additionally, Arcia collected the MiLB Rawlings Gold Glove for shortstop, was named a MiLB Brewers' Organizational All-Star and was named the MiLB.com Staff Choice for Breakout Prospect. Arcia also became the first Shuckers' player to participate in the MLB Future All-Stars Game at Great American Ballpark.



#### JORGE LOPEZ - BREWERS MINOR LEAGUE PITCHER OF THE YEAR

Lopez dominated the Southern League in his first season at Double-A, going 12-5 with a 2.26 ERA in 24 starts for the Shuckers. The righty finished second in the league in ERA, WHIP (1.10) and batting average against (.205), tied for first in wins and third in strikeouts (137) en route to the Southern League Most Outstanding Pitcher Award. Similar to Arcia, Lopez was named a Southern League Mid-Season All-Star and a Postseason All-Star, while collecting honors as an MiLB Organizational All-Star, a Baseball America Duole-A All-Star and a Baseball America Minor League All-Star. In the Brewers' organization, Lopez set the pace in wins and finished second in ERA and strikeouts.

#### 2016



#### BRANDON WOODRUFF - BREWERS MINOR LEAGUE PITCHER OF THE YEAR

Woodruff started his season with High-A Brevard County but made his impact with Biloxi in 2016, making 20 starts with the Shuckers. In the Brewers' organization, Woodruff led all pitchers in ERA (2.68), wins (14) and strikeouts (173). The Tupelo, MS native also led the Southern League in WHIP (1.04) and batting average against (.211) while finishing third in ERA and fourth in strikeouts. Woodruff was named the Southern League Pitcher of the Month for July after twice taking home Pitcher of the Week in the month, and also collected MiLB Organizational All-Star honors and was named a Baseball America Minor League All-Star.

#### 2017



**DPPONENTS** 

SHUCKERS

HISTORY



#### CORBIN BURNES - BREWERS MINOR LEAGUE PITCHER OF THE YEAR

In just his second professional season, Burnes took the Brewers' organization by storm, leading the organization in ERA (1.67) and finishing third in strikeouts (140). After making 10 starts with High-A Carolina, Burnes earned a promotion to Biloxi on May 30 and continued his roll, earning Pitcher of the Week Honors for the week of July 9. Along with being named the Brewers' Minor League Pitcher of the Year, Burnes was named a MiLB Organizational All-Star, a Baseball America Double-A All-Star and a Baseball America Minor League All-Star.

#### 2018



#### COREY RAY - BREWERS MINOR LEAGUE PLAYER OF THE YEAR

The Brewers' Minor League Player of the Year award was just one of the many accolades that Ray earned after his breakout season in 2018. During the year, Ray led the Southern League in home runs (27), stolen bases (37), doubles (32), extra-base hits (66) and total bases (254), while finishing second in slugging percentage (.477) and runs scored (86), third in hits (127) and fourth in RBI (74). Ray became the first player in Southern League history to lead the league in both home runs and stolen bases as part of his Southern League MVP season that also featured a Mid-Season All-Star nod, a Postseason All-Star honor and Southern League Player of the Month honors in July. The former fifth-overall pick also led the Brewers' organization in home runs and stolen bases while finishing second in RBI and was named an MiLB Organizational All-Star.



#### ZACK BROWN - BREWERS MINOR LEAGUE PITCHER OF THE YEAR

Brown pitched his way to the top of the Southern League leader board and the Brewers' organization with a breakout season in 2018. The righty led the Brewers' organization in ERA (2.40) and finished third in strikeouts (119) despite missing almost a month with a high-ankle sprain. He took home the Southern League Most Outstanding Pitcher Award after leading the league in ERA and winning percentage (.900) while finishing second in WHIP (1.04) and batting average against (.207). He was named the Southern League Pitcher of the Week after throwing a complete game shutout on June 15, and also was named a Mid-Season All-Star, a Postseason All-Star, an MiLB Organizational All-Star and a Baseball America Double-A All-Star.



2024 HUCKERS

**FORMATION** 

MEDIA

**MILWAUKEE** BREWERS

#### 2019

#### TRENT GRISHAM - BREWERS MINOR LEAGUE PLAYER OF THE YEAR

Trent Grisham's incredible 2019 started in Biloxi and ended in Milwaukee playing right field for the Brewers. The 2015 first-round pick found his swing in late May, starting with a 4-for-5 performance against the Mobile BayBears on May 26. Grisham set a franchise record with four walks in a game on June 1, and tied a Shuckers' franchise record by homering in four straight games from May 31 to June 3.

Over his final 20 games with the Shuckers, Grisham slashed .342/.479/.822 with seven doubles, two triples, eight home runs and 25 RBI, walking 20 times while striking out just eight. He reached base safely in 19 of those 20 games and hit safely in 15 of them. He was named a Southern League Midseason All-Star and started in center field at MGM Park in the All-Star Game on June 18 before a promotion to Triple-A San Antonio. Grisham continued his hot hitting at San Antonio, slashing .381/.471/.776 in 34 games with eight doubles, three triples, 13 home runs, 30 RBI and 37 runs scored. Grisham was named the Brewers' Minor League Player of the Month in May, June and July before earning a promotion to Milwaukee on August 1. Despite playing with the Big League club for the last month of the season, Grisham led the Brewers' Minor League system in home runs (26), finished second in extra-base hits (54) and total bases (223), third in walks (67), tied for fourth in RBI (71) and fifth in runs scored (71).

#### 2021



#### ETHAN SMALL - BREWERS MINOR LEAGUE PITCHER OF THE YEAR

Ethan Small was assigned to the Shuckers to begin the 2021 season and in his first start at MGM Park he authored the first five innings of Biloxi's first nine-inning no-hitter. After finishing May with a 4.24 ERA, Small kicked it into another gear in the month of June, tossing 10.2 scoreless innings across two starts, allowing just three hits and striking out 19 batters. He then tied the Shuckers' franchise record with 12 strikeouts across 6.2 innings on June 12 against Mississippi. In his final start with the Shuckers, Small hurled seven scoreless innings and allowed just three hits and one walk while registering nine strikeouts. The lefty was promoted to Triple-A Nashville, and despite a finger injury, made nine appearances and pitched to a 2.06 ERA with the Sounds. All told, Small went 4-2 with a 1.98 ERA in 18 starts and was selected to the MLB All-Star Futures Game along with earning Brewers' Minor League Pitcher of the Month honors in June.

#### 2022



#### JACKSON CHOURIO - BREWERS MINOR LEAGUE PLAYER OF THE YEAR

In his first full season, 18-year-old Jackson Chourio played at three levels in the Brewers' system, finishing the year with the Shuckers. Between Low-A Carolina, High-A Wisconsin and Double-A Biloxi, Chourio slashed .288/.342/.538 with 30 doubles, five triples, 20 home runs, 75 RBI and 75 runs. He was second in the Brewers' system in slugging percentage, third in extra-base hits (55), doubles and OPS, tied for third in triples, fourth in RBI and fifth in home runs, total bases, runs scored and batting average. Chourio was named the Carolina League MVP and also earned the MiLB Rawlings Gold Glove Award<sup>®</sup> in the outfield.

#### 2023



#### JACKSON CHOURIO - BREWERS CO-MINOR LEAGUE PLAYER OF THE YEAR

Jackson Chourio became the first player in Double-A since at least 2005 to record at least 20 home runs and 40 stolen bases in a season, tallying 22 homers and 43 stolen bases with the Shuckers in 2023. Chourio also became first player in Brewers' history to earn Minor League Player of the Year twice. His 22 home runs were the most by a teenager in Double-A since at least 2005. Chourio was also among the Southern League leaders in hits (1st, 143), RBI (2nd, 89), home runs (T-4th, 22), stolen bases (5th, 43), extra-base hits (6th, 48), average (6th, 280) and slugging percentage (7th, .467). He also set the new Shuckers' single-season record with 89 RBI.



#### TYLER BLACK - BREWERS CO-MINOR LEAGUE PLAYER OF THE YEAR

With the Shuckers, Tyler Black put on a base-stealing clinic, tallying 47 in just 84 games, the second-most by a player in franchise history. Black also set the franchise record with a 35-game on-base streak between April 29 and June 16, the second-longest by any Southern League player in 2023. Black was one of five qualified players in Double-A since 2006, and the first since Orioles catcher Adley Rutschman in 2021 with the Bowie Baysox, to finish a season with an isolated power of at least .230, a walk rate of at least 15% and a strikeout rate of 20% or less. Black ended the season among the league's best in on-base percentage (2nd, .411), OPS (2nd, .924), slugging (4th, .513), triples (2nd, .8), stolen bases (T-2nd, .47) and average (10th, .273). His eight triples set the Shuckers' single-season franchise record. Black was promoted to Triple-A Nashville on August 6.



#### CARLOS F. RODRIGUEZ - BREWERS CO-MINOR LEAGUE PITCHER OF THE YEAR

The Double-A leader in ERA and opponent's average, Carlos Rodriguez, dominated on his way to his second straight Brewers' Minor League Pitcher of the Year honor. Rodriguez led all qualified Double-A pitchers with a 2.77 ERA, 41 points better than any other pitcher. He also limited opponents to a .183 average, 45 points better than all other qualifiers in Double-A. With Biloxi, Rodriguez limited opponents to two runs or less in 18 of his career-best 25 starts. Rodriguez, along with Chourio, was promoted to Triple-A Nashville following the conclusion of the Shuckers season. 2024 Shuckers



# COCK UEWAND

# 2015 SOUTHERN LEAGUE DIVISIONAL SERIES (WON, 3-0)

OPPONENT	W/L	SCORE
Pensacola (Reds)	Win	4-2
Pensacola	Win	6-0
at Pensacola	Win	7-5
	Pensacola (Reds) Pensacola	Pensacola (Reds) Win Pensacola Win

The Biloxi Shuckers continued their miracle season into the 2015 postseason with a 3-0 sweep over the Pensacola Blue Wahoos, earning the Southern League South championship. Biloxi broke a 1-1 Game One tie as Orlando Arcia drove in his second run of the game in the fifth inning. Shuckers starter Jorge Lopez dominated the Blue Wahoos lineup with seven strikeouts over 6.2 innings of work...Game Two saw Biloxi jump to a quick 1-0 lead after an inning for a second consecutive game, but a four-run fifth blew the game open in a 6-0 shutout...Biloxi finished off the sweep in Pensacola, using a five-run fourth to break the game open to 6-0...The Blue Wahoos added five runs of their own in the seventh, but the Shuckers held on for their first-ever postseason series victory...Biloxi starters Jorge Lopez, Adrian Houser and Tyler Wagner allowed just one unearned run on eight hits, 23 strikeouts and seven walks over 21.2 innings....The Shuckers offense out-hit the Blue Wahoos 33-11 and hit .320 with 15 extra-base hits in the three games.

# 2015 SOUTHERN LEAGUE CHAMPIONSHIP SERIES (LOST, 3-2)

 DATE	OPPONENT	W/L	SCORE
9/16/2015	Chattanooga (Twins)	Win	7-2
9/17/2015	Chattanooga	Loss	6-1
9/19/2015	at Chattanooga	Win	2-0
9/20/2015	at Chattanooga	Loss	4-2
9/21/2015	at Chattanooga	Loss	4-0

Biloxi's inaugural campaign came one win shy of capping off a miracle season as the Shuckers fell in five games to the Chattanooga Lookouts in the 2015 Southern League Championship...Yadiel Rivera (2-for-5) and Michael Reed (2-for-3) paced the top of the lineup in Game One, helping the Shuckers to a 7-2 victory...Southern League Most Outstanding Pitcher Jorge Lopez continued his postseason dominance with six strikeouts over seven innings, while allowing just one run on four hits...Southern League MVP Max Kepler's grand slam in Game Two helped the Lookouts take Game Two by a score of 6-1...Michael Reed's first inning sacrifice fly brought the Shuckers a game away from the championship in a 2-0 Game Three victory...Biloxi let a late lead slip away in Game Four, surrendering four runs in the sixth to see their 2-0 lead turn into a 4-2 defeat...Biloxi fell behind 3-0 after three innings in Game Five, and ultimately dropped the finale by a score of 4-0.





Pg. 172 / 2024 BILOXI SHUCKERS MEDIA GUIDE SHUCKERS HISTORY

2024 SHUCKERS

SHUCKERS HISTORY

# 2018 SOUTHERN LEAGUE DIVISIONAL SERIES (WON, 3-1)

DATE	OPPONENT	W/L	SCORE
9/5/2018	Pensacola (Reds)	Win	4-3 (12)
9/6/2018	Pensacola	Loss	4-1
9/7/2018	at Pensacola	Win	3-2
9/8/2018	Pensacola	Win	9-1

In their first trip back to the postseason since their inaugural campaign, the Shuckers yet again matched up with Pensacola for the South Division crown... In Game One, the Blue Wahoos got on the board in the third thanks to a two-run homer by T.J. Friedl off Zack Brown.... Brown, the Most Outstanding Pitcher in the Southern League, would allow just those two runs in 6.0 innings of work, giving up three hits and walking one while striking out five... The Shuckers plated a run in the fifth on a sac fly by Trent Grisham, but Pensacola widened their lead on a solo homer by Taylor Featherston in the seventh... In the bottom of the frame, Blake Allemand scored on a throwing error by Featherston, and Lucas Erceg tied the game in the 8th with a solo homer... Nate Griep and Cody Ponce each threw 2.0 scoreless frames, and in the bottom of the 12th, Max McDowell came off the bench and delivered the game-winning RBI single... In Game Two, Pensacola starter Victor Gutierrez shut down the Shuckers offense, hurling 7.1 innings and allowing just one run on five hits, while also going 1-for-3 at the plate with a two RBI double.... In the lone game at Blue Wahoos Stadium, Shuckers starter Trey Supak walked six batters in 3.0 frames, but struck out five and allowed just one run in the second... Troy Stokes Jr. tied the game in the third with an RBI double, but the Blue Wahoos went back in front in the seventh on a Shed Long single... As they had done all season, the Shuckers rallied in the eighth inning, tying the game on a sacrifice fly by Trent Grisham before Keston Hiura drove in the winning run with an RBI double... Nate Griep picked up the save in the ninth despite having the tying run on third, putting Biloxi one game from the Championship Series... In Game Four, the Shuckers separated early thanks to a three-run homer by Keston Hiura in the first and a bases-clearing double from Hiura in the second... All told, the Shuckers second baseman went 2-for-5 with six RBI... Marcos Diplan spun 6.0 innings of one hit, one run work, walking just two while striking out 10 to help send the Shuckers to the Southern League Championship Series.



### 2018 SOUTHERN LEAGUE CHAMPIONSHIP SERIES (LOST, 3-1)

DATE	OPPONENT	W/L	SCORE	
9/11/18	at Jackson (Diamondba	cks)	Win	7-0
9/12/18	at Jackson		Loss	7-3
9/14/18	Jackson		Loss	12-7
9/15/18	Jackson		Loss	3-2

Biloxi got off to an exceptional start in Game One at Jackson, scoring two runs in the first inning... RHP Braden Webb didn't allow a hit until the seventh inning, going 6.0+ innings of one-hit ball while walking three and striking out seven... Troy Stokes Jr (2-for-5, 2B, RBI), Lucas Erceg (2-for-5, 2B, 2 RBI) and Trent Grisham (2-for-5, 2B, R) all had two hits for the Shuckers... In Game Two, the Shuckers scored three in the top of the first, but allowed a run in the bottom of the first 6 second and three runs in the bottom of the third, ultimately falling 7-3 while being held to just four hits... Back at MGM Park, Jackson scored five runs in the third off RHP Thomas Jankins and got 6.0 innings out of Justin Donatella as part of a 12-7 win... Needing to win to keep their season alive, Biloxi fell down 2-0 three batters into Game 4 on a two-run homer by Kevin Medrano... RHP Trey Supak recovered and didn't allow another run to score in his 5.1 innings of work... Stokes Jr. hit a solo homer in the fourth to get the Shuckers within a run, and Keston Hiura tied the game in the sixth with an RBI single... In the top of the ninth, Evan Marzilli hit a pinch-hit double off Nate Griep scoring the game-winning run for Jackson.



Pg. 173 / 2024 BILOXI SHUCKERS MEDIA GUIDE SHUCKERS HISTORY



FRONT

2024 Shuckers

SHUCKERS HISTORY

# NICK UEWAH

### 2019 SOUTHERN LEAGUE DIVISIONAL SERIES (WON, 3-2)

DATE	OPPONENT	W/L	SCORE
9/4/2019	Pensacola (Twins)	Win	11-10 (10)
9/5/2019	Pensacola	Win	4-1
9/6/2019	at Pensacola	Loss	3-2
9/7/2019	Pensacola	Loss	10-5
9/8/2019	Pensacola	Win	8-4
	DATE 9/4/2019 9/5/2019 9/6/2019 9/7/2019 9/8/2019	9/4/2019Pensacola (Twins)9/5/2019Pensacola9/6/2019at Pensacola9/7/2019Pensacola	9/4/2019         Pensacola (Twins)         Win           9/5/2019         Pensacola         Win           9/6/2019         at Pensacola         Loss           9/7/2019         Pensacola         Loss

For a second consecutive season, the Shuckers won both the first and second half South Division titles, meaning that they faced the wild card Pensacola Blue Wahoos. In an exciting Game One, Biloxi jumped out to a 2-0 lead after three frames. Pensacola scored three runs in the fourth to go in front, but the Shuckers responded with five in the bottom of the fifth. Carrying a 9-5 lead going into the ninth inning, All-Star closer Nate Griep allowed a grand slam to Alex Kiriloff that tied the game at 9-9 before Royce Lewis hit a go-ahead homer in the next at bat. In the bottom of the ninth, Joantgel Segovia drove in C.J. Hinojosa to tie the game before Dillon Thomas hit a walk-off homer to walk it off in 10 innings. Game Two was highlighted by a career performance by RHP Dylan File, who carried a shutout into the ninth inning before allowing a solo home run to Alex Kiriloff. All told, File tossed 8.1 innings and allowed one run on two hits while walking one and striking out six. Dillon Thomas and Jake Gatewood each homered for a second straight day to give Biloxi a 2-0 series lead... In Pensacola for Game Three, Biloxi fell behind 2-0 after four innings, but tied the game in the top of the fifth with a two-run frame, chasing Jordan Balazovic from his Double-A debut. Travis Blankenhorn drove in the go-ahead run for the Blue Wahoos in the bottom of the fifth inning, and the Shuckers were held to just one hit for the remaider of a 3-2 defeat... Back in Biloxi for Game Four, the Shuckers responded to a two-run top of the first by Pensacola by scoring four runs in the bottom of the first inning, including a third homer of the postseason from Jake Gatewood. Pensacola tied the contest with two runs in the third and went ahead in the seventh on a Mark Contreras home run. C.J. Hinojosa tied the game in the bottom of the eighth on a throwing error, but the Blue Wahoos tagged closer Nate Griep for three runs as part of a five-run top of the ninth to win Game Four 10-5. In a winner-take-all Game Five, the Shuckers and Blue Wahoos went blow for blow through the first seven innings, heading to the eighth tied at 3-3. Pensacola went ahead in the top of the eighth on a Ryan Jeffers solo home run. In the bottom of the eighth, the first two batters reached, bringing up Dillon Thomas. The Shuckers centerfielder squared to bunt but was struck square in the jaw by a fastball. The hit by pitch loaded the bases but also ended the season for Thomas. The next five batters reached, scoring five runs for the Shuckers before Anthony Bender closed out an 8-4 series clinching victory for the Shuckers.

<b>UICK</b>	Ģ

### 2019 SOUTHERN LEAGUE CHAMPIONSHIP SERIES (LOST, 3-2)

DATE	OPPONENT	W/L	SCORE
9/10/2019	Jackson (D-Backs)	Win	9-7
9/11/2019	Jackson	Loss	6-2
9/13/2019	at Jackson	Loss	2-0
9/14/2019	at Jackson	Win	4-2
9/15/2019	at Jackson	Loss	6-2

For a second straight season, the Shuckers and Generals met in the Southern League Championship Series. In Game One at MGM Park, Luis Aviles Jr., playing in centerfield for the first time in his career, led the offense by going 5-for-5 with a home run, an RBI and four runs scored. The Shuckers took a 5-1 lead after three innings before the Generals stormed back and scored four in the top of the fourth to tie the game at 5-5. Biloxi then scored two in the fourth, one in the fifth and one in the sixth to go in front for good... In Game Two, Dylan File was yet again masterful on the mound, tossing 6.0 innings and allowing one uneared run on four hits with no walks and nine strikeouts. For the Generals, Jeff Green countered with seven scoreless innings and the Generals took a 2-0 lead into the bottom of the eighth. Biloxi loaded the bases with one out in the home half of the eighth and Cooper Hummel tied the game with a double to right. In the top of the ninth, a walk, three straight doubles and a single scored four runs to rally and tie the series as it shifted to Jackson... Game Three yet again brought a pitchers duel with Bowden Francis allowing two runs in 5.2 innings while Matt Peacock did not allow a run in 5.2 innings of work before leaving the game with a blister. Biloxi brought the tying run to the plate in the top of the ninth, but a diving, full extension catch by Ben DeLuzio in right field for the last out of the game denied the Shuckers a chance for a game three win... Facing elimination, the Shuckers got a gritty 4.1 innings of work from Cam Roegner, who allowed just two runs, one earned, while working around four walks. On offense, the Shuckers scored a run in the first on a passed ball and added to their lead with an RBI single by Mario Feliciano in the third. Jake Gatewood gave Biloxi some breathing room in the fourth with a solo home run, his fourth of the postseason. Tyler Spurlin, Daniel Brown, Jon Olczak and Nate Griep combined for 4.2 scoreless, hitless innings of relief to force a winner-take-all Game Five... In the last game of the season, Biloxi jumped out to a 1-0 lead on a Weston Wilson single. But in the bottom of the first, Jackson scored five runs against RHP Drew Rasmussen to take a lead they wouldn't relinquish. Alec Bettinger came out of the bullpen and threw 3.2 innings of scoreless relief, but the Shuckers were held without a hit from the third to the seventh and scored their final run of the 2019 season on a Bruce Caldwell single in the ninth.



2024 HUCKERS

SHUCKERS HISTORY



Biloxi earned a trip to the 2019 Southern League Championship Series thanks to their third straight post-season series win over Pensacola.



FRONT

2024 Shuckers

MEDIA INFORMATION

MILWAUKEE BREWERS

2023 In Review

Starters Jorge Lopez, Adrian Houser and Tyler Wagner allowed just one unearned run on eight hits with 23 strikeouts in 21.2 innings to sweep Pensacola in the 2015 SLDS.



Pg. 175 / 2024 BILOXI SHUCKERS MEDIA GUIDE Shuckers history



# SHUCKERS POSTSEASON HISTORY

#### INDIVIDUAL POSTSEASON HITTING

Hits, Game	
RBI, Game	
Runs Scored, Game	
Doubles, Game	
Home Runs, Game	
At Bats, Game	
Total Bases, Game	10, Orlando Arcia, 9/12/15 at Pensacola
Walks, Game	
Strikeouts, Game	
Stolen Bases	2, Luis Aviles Jr., 9/5/19 vs. Pensacola
Most Consecutive At-Bats With a Hit	
Most Consecutive Games With a Home Run	)rlando Arcia, 9/11 & 9/12 vs. Pensacola, 9/16/15 vs. Chattanooga

#### INDIVIDUAL POSTSEASON PITCHING

ola
ola
ola
son
;

#### TEAM HITTING

Runs, Game	
Runs, Inning	
Hits, Game	
Doubles, Game	
Triples, Game	
Home Runs, Game	
Extra-Base Hits, Game	
Strikeouts, Game	
Fewest Strikeouts, Game	
Most Walks, Game	
Most Stolen Bases, Game	
Most Runners Left on Base, Game	

#### **TEAM PITCHING**

Most Runs Allowed, Game	
Most Runs Allowed, Inning	
Most Hits, Allowed, Game	
Fewest Hits Allowed, Game	
Most Home Runs Allowed, Game	
Most Home Runs, Inning	
Most Strikeouts, Game	
Most Walks Issued, Game	9, 9/7/18 at Pensacola

#### TEAM MISCELLANEOUS

Longest Game, Innings	
Longest Game, Time (9 innings)	
Shortest Game, Time (9 innings)	2:14, 9/11/15 vs. Pensacola
Longest Game, Time (Extra Innings)	
Largest Margin, Victory	
Largest Margin, Defeat	
Largest Comeback	
Most Players Used, Game	17, 2x, Last - 9/5/18 vs. Pensacola
Most Errors, Game	

SHUCKERS HISTORY



2024 Shuckers

2023 In review



<u>HITS</u> 14 13 12	Yadiel Rivera, 2015 Luis Aviles Jr., 2019 Orlando Arcia, 2015	3 ( 2	ke Gatewood, 2019 Drlando Arcia, 2015 C.J. Hinojosa, 2019	<b>RBI</b> 10 9	Orlando Arcia, 2015 Keston Hiura, 2018 Jake Gatewood, 2019
12 11	Jake Gatewood, 2019 Keston Hiura, 2018 Troy Stokes Jr., 2018		illon Thomas, 2019 Brett Phillips, 2015	5	C.J. Hinojosa, 2019 4 Tied
RUNS		TRIPLES		DOUBLES	
10	Troy Stokes Jr., 2018	1	Orlando Arcia, 2015	4	C.J. Hinojosa, 2019
9	Luis Aviles Jr., 2019 Cooper Hummel , 2019		Yadiel Rivera, 2015	3	8 Tied
7	Yadiel Rivera, 2015				
6	4 Tied				
	WALKS		STOLEN BASES		
	8	Michael Reed, 2015	2	Luis Aviles Jr., 20	19
	7 Cc	oper Hummel, 2019	1	6 Ti	ed
	6	Tyrone Taylor, 2015			
		Nax McDowell , 2015			
	5	3 Tied			



# SHUCKERS SINGLE-SEASON POSTSEASON LEADERS (PITCHING)

GAMES		INNINGS		ERA (MIN	. 7.0 IP)
5	Clayton Andrews, 2019	16.2	Jorge Lopez, 2015	0.00	Tyler Wagner, 2015
	Anthony Bender, 2019	14.1	Dylan File, 2019	0.63	Dylan File, 2019
	Daniel Brown, 2019	13.2	Adrian Houser, 2015	1.29	Tyler Spurlin, 2019
	Justin Topa, 2019	12.2	Tyler Wagner, 2015	2.16	Jorge Lopez, 2015
4	8 Tied	11.2	Alec Bettinger, 2019	2.89	Cameron Roegner, 2019
STRIKEOUTS	3	WINS		SAVES	
10	Adview Heusey 201E	0	1 001F	0	Note 0.1. 0010

OTHICLOU		11110		UNVLO	
15	Adrian Houser, 2015	2	Jorge Lopez, 2015	2	Nate Griep, 2019
	Jorge Lopez, 2015		Tyler Wagner, 2015		Yhonathan Barrios, 2015
	Dylan File, 2019	1	10 Tied	1	Nate Griep, 2018
14	Tyler Wagner, 2015				Clayton Andrews, 2019
13	Josh Hader, 2015				





FRONT

2024 Shuckers

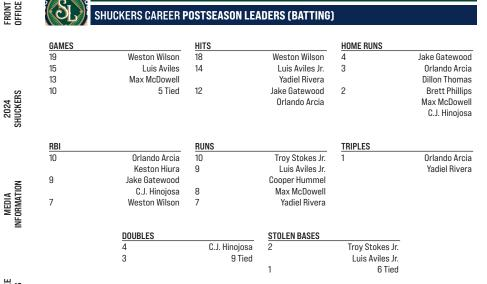
MEDIA INFORMATION

MILWAUKEE BREWERS

OPPONENTS

2023 In Review

### SHUCKERS CAREER POSTSEASON LEADERS (BATTING)





## SHUCKERS SINGLE-SEASON POSTSEASON LEADERS (PITCHING)

GAMES		STARTS		INNINGS	
7	Nate Griep	3	Jorge Lopez	16.2	Jorge Lopez, 2015
	Jon Olczak	2	10 Tied	14.1	Dylan File, 2019
5	4 Tied			13.2	Adrian Houser, 2015
				12.2	Tyler Wagner, 2015
				11.2	Alec Bettinger, 2019
STRIKEOUTS		WINS		SAVES	
	Adrian Houser	<u>WINS</u> 2	Jorge Lopez	SAVES	Nate Griep
	Adrian Houser Jorge Lopez		Jorge Lopez Tyler Wagner		Nate Griep Yhonathan Barrios
-			0 1	3	
<u>STRIKEOUTS</u> 15 14	Jorge Lopez	2	Tyler Wagner	3	Yhonathan Barrios

SHUCKERS HISTORY

**DPPONENTS** 

2023 IN REVIEW

BILOXI PRO Baseball





The Biloxi professional baseball team revealed their identity on November 24, 2014, as the Biloxi Shuckers took center stage during a ceremony inside Biloxi's historic Saenger Theatre.

The team name was selected after nearly 60,000 votes were cast during a month-long "Name the Team" contest yielded six finalists.

A tenacious oyster is the centerpiece of the identity, seen in the club's primary logo and home and alternate caps. The letters "BS" make up the road cap designation. The batting practice cap features the historic Biloxi

Lighthouse resiliently rising above storm waters. Gulf Blue, Sand, Coral and Black make up the club's official colors, paying tribute to the Gulf Coast. The Shuckers are the first professional sports team to use this color combination. The logos and color scheme are seen throughout the home of the Shuckers.

## CREATING THE BRAND

The Shuckers' look was brought to life by Brandiose, an industry leader in team identity creation. The development process began in March 2014 when Brandiose's partners Jason Klein and Casey White met in Biloxi with fans, staff and community members to learn about the stories, history, and personality of Biloxi.

"Biloxi is one of the most resilient cities in America," said Klein. "Our goal is to integrate Biloxi folklore in the Shuckers brand, and to create the most legendary entertainment experience on the Gulf Coast."





MEDIA INFORMATION



FRONT


2024 Shuckers





BILOXI PRO BASEBALL







#### SHUCKERS BALLPARK

Featured by Southern Living and Forbes as one of the top ballparks in the country, Shuckers Ballpark opened its gates for the first time on June 6, 2015. The newest jewel in the Mississippi Gulf Coast's crown combines sports and entertainment perfectly, providing fans with the ultimate hospitality experience. After more than a decade of efforts, the Mississippi Gulf Coast finally had its Minor League Baseball facility. Located just across Highway 90 from the Gulf of Mexico, Shuckers The ballpark's capacity is 6,067 and features a boomerang-shaped grandstand, allowing fans to be closer to the action than at most parks.



The ballpark's suite level contains eight suites on the first base side and four suites on the third base side. Each suite has outdoor seating for 12 guests and an overall capacity of 20. The Renova Roof Party Deck and First Base Party Deck are at each end of the suite level, offering capacity for up to 55 guests. Guests can enjoy the game from patio tables or stadium seating. The Kloud 7 SkyBox is located between suites 10 and 11, featuring an indoor-outdoor experience, fully stocked cash bar and all-you-can eat buffets. The blue waters of the Mississippi Sound, the inlet of the Gulf in Biloxi, can also be glimpsed on the horizon from the third base side of the suite level. The backdrop is the majestic Beau Rivage, which has been the state of Mississippi's tallest building since the casino opened on March 16, 1999. MGM Resorts International, the parent company of Beau Rivage and owner of the land on which the ballpark stands holds the naming rights of the ballpark. The name of the ballpark was officially announced on September 24, 2014.

The exact plot of ground designated for the ballpark has a storied history. Biloxi's original resort hotel, the Buena Vista, was located where the ballpark now stands. It had five stories and 200 rooms and was constructed in 1924. Hurricane Camile in 1969 dealt massive damage to the structure and the grand facility never recovered.

The ballpark is the fourth ballpark to ever host professional baseball games in Biloxi. The first was Point Comfort Park, although it was used for just part of the 1908 season by the Gulfport-Biloxi Sand Crabs of the Cotton State League. Biloxi Stadium, which opened in 1928, was the spring training home of the Washington Senators from 1930-1935 and the Philadelphia Phillies in 1938. In 2003, two games were played at Hollis Field, a high school facility, between the Pensacola Pelicans and Baton Rouge River Bats of the independent Southeastern League. None of the three ballparks that hosted professional baseball in the past in Biloxi still stand.







Founded in the late 17th century by French explorers, Biloxi has a population of 44,578 and is the home of Keesler Air Force Base. With many wonderful beaches, golf courses, fishing charters, museums and the iconic Biloxi Lighthouse, Biloxi is the perfect place for friends and families to get away and take a much-needed vacation.



**MILWAUKEE** BREWERS

2023 N REVIEW

**DPPONENTS** 

SHUCKERS

BILOXI PRO BASEBALL

HISTORY

## 2024 Shuckers

MEDIA INFORMATION

BREWERS



BILOXI PRO Baseball

### SHUCKERS BALLPARK FACTS & FIGURES

	City of Biloxi
	Biloxi Shuckers (25 year lease)
Groundbreaking	
Opened	June 6, 2015
Architect	
Builder	
Square Feet	
Home Plate Above Sea Level	
Capacity (Concerts)	
Dimensions	LF- 325', GAP - 350', CF- 400', GAP- 350', RF- 325
Plate to Backstop	
Surface	Tifway 419 Bermuda Grass (sand-based with subsurface drainage)

#### STADIUM FEATURES

Located off of Highway 90 and Interstate 110, adjacent to Beau Rivage Resort & Casino, Shuckers Ballpark is within walking distance of downtown Biloxi and beaches of the Gulf Coast. There are 2,500 hotel rooms in a two-block radius and MGM Park is located three miles from I-10. MGM Park is home to the Biloxi Shuckers, Double-A affiliate of the Milwaukee Brewers, and hosts concerts, festivals, and other outdoor events.

#### SHUCKERS BALLPARK AMENITIES

Shuckers Ballpark features a tiered Party Patio (The Left Field Terrace) with 4Topps tables and premium seating for up to 100 persons or groups, 12 luxury suites, The Kloud 7 SkyBox with capacity of 75 to 100, two party decks (The Renova Roofing Party Deck and the First Base Party Deck) located on the suite level with capacity of up to 50-75, a grass berm in right center field, one main gate located down the third base line, a center field gate and two entrances on the concourse level. There are two elevators located in MGM Park that are serviceable to all levels.

#### SHUCKERS BALLPARK VIDEO BOARD

The new full color LED right field board was installed in 2021 and is 46' x 32'.

#### BOX OFFICE

The Biloxi Shuckers box office is located on the northeast side of the ballpark off of Caillavet Street. There are five ticket windows available in the main box office (North Entrance) located on ground level on the Caillavet Street side.

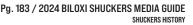
#### SEATING ARRANGEMENT

Section 116 (157 Total Seats), Section 114 (330 Total Seats), Section 112 (330 Total Seats), Section 110 (291 Total Seats), Section 108 (260 Total Seats), Section 106 (224 Total Seats), Section 104 (126 Total Seats), Section 102 (160 Total Seats), Section 100 (148 Total Seats), Section 101 (152 Total Seats), Section 103 (124 Total Seats), Section 105 (225 Total Seats), Section 107 (261 Total Seats), Section 109 (291 Total Seats), Section 113 (330 Total Seats), Section 113 (330 Total Seats), Section 115 (330 Total Seats), Section 117 (330 Total Seats), Section 119 (163 Total Seats).

#### PARKING

There are two parking garages within approximately 500 feet of the stadium (Beau Rivage garage south of US Highway 90 and hospital garage between Thomas and Reynoir Street), along with a third parking garage at the Hard Rock Hotel and Casino. Limited media parking will be available on a first-come, first-served basis on the north side of MGM Park off of Howard Avenue. Media will enter the ballpark on the north entrance.

> SHUCKERS TICKET OUTLETS Shuckers Box Office - Single Game Tickets (228) 233-3465 (groups and ticket packages) www.biloxishuckers.com Single Game Tickets - www.milb.com/biloxi/tickets





## SHUCKERS BALLPARK FIRSTS (SHUCKERS)

EVENT	PLAYER, DATE, OPPOSING PITCHER/CATCHER
First Game	. 6/6/2015 vs. Mobile (7:08 first pitch by Tyler Wagner to Jack Reinheimer, K)
First Pitch	Tyler Wagner, 6/6/2015 vs. Mobile
First Run	
First Hit	Kyle Wren, 6/6/2015 vs Mobile (1st inning, R.J. Hively)
First Double	
First Triple	Nathan Orf, 6/6/2015 vs Mobile (5th inning, R.J. Hively)
First Home Run	Orlando Arcia, 6/8/2015 vs. Mobile (6th, Shipley)
First Grand Slam	Nick Ramirez, 6/19/2015 vs. Montgomery (8th, Colton Reavis)
First RBI	
First Walk	Nathan Orf, 6/6/2015 vs. Mobile (2nd inning, R.J. Hively)
First Strikeout	Nick Ramirez, 6/6/2015 vs. Mobile (2nd inning, R.J. Hively)
First Hit by Pitch	
First Stolen Base	
First Caught Stealing	Tyrone Taylor, 7/1/2015 vs. Mississippi (Mark Lamm/Braeden Schlehuber)
	Orlando Arcia, 6/6/2015 vs. Mobile (6th, Derek Eitel)
First Sacrifice Bunt	
First 2-Hit Game	
First 3-Hit Game	
First 4-Hit Game	
First 5-Hit Game	
First Inside-the-Park Home Run	Blake Allemand, 6/9/2017 vs. Jacksonville
First 2-Home Run Game	
First 3-Home Run Game	
First 2-RBI Game	
First 3-RBI Game	
First 4-RBI Game	Nick Ramirez (6), 6/19/2015 vs. Montgomery
First Win	
First Loss	
First Save	
First Complete Game	
First Nine-Inning Complete Game	Zack Brown, 6/15/18 vs. Mississippi
First Extra-Inning Game	
First Extra-Inning Win	



SHUCKERS HISTORY

the Shuckers first game at MGM Park on June 6, 2015.



2024 Shuckers

OPPONENTS



## SHUCKERS BALLPARK FIRSTS (OPPONENTS)

EVENT	PLAYER, DATE, OPPOSING PITCHER/CATCHER
	Jack Reinheimer (Mobile, 6/6/2015, 1st, Tyler Wagner)
	Jack Reinheimer (Mobile, 6/6/2015, 1st, Tyler Wagner)
	Socrates Brito (Mobile, 6/6/2015, 1st, Tyler Wagner)
Opponent First Triple	Gabriel Guerrero (Mobile, 6/7/2015, 8th, Manny Barreda)
Opponent First Home Run	Sean Jamieson (Mobile, 6/10/21015, 6th, Manny Barreda)
Opponent First Grand Slam	Brennon Lund (Mobile, 6/30/18, 9th, Nate Griep)
Opponent First RBI	Rudy Flores (Mobile, 6/6/2015, 1st, Tyler Wagner)
Opponent First Walk	
Opponent First Strikeout	R.J. Hively (Mobile, 6/6/2015, 2nd, Tyler Wagner)
	Joe Maloney (Chattanooga, 4/7/2015, 1st, Josh Hader)
	Sean Godfrey (Mississippi, 7/2/2015, 1st, Jorge Lopez and Parker Berberet)
Opponent First Caught Stealing	Mitch Haniger (Mobile, 6/7/2015, 6th, Martin Viramontes/Parker Berberet)
	Ronnie Freeman (Mobile, 6/6/2015, 9th, Austin Ross)
Opponent First Sacrifice Bunt	Aaron Blair (Mobile, 6/7/2015, 3rd, Hobbs Johnson)
Opponent First Error	Brandon Drury (Mobile, 6/6/2015, 6th)
Opponent First 2-Hit Game	Brandon Drury (Mobile, 6/6/2015, Tyler Wagner)
Opponent First 3-Hit Game	Gerson Montilla (Mobile, 6/10/2015)
Opponent First 4-Hit Game	Phillip Ervin (Pensacola, 7/17/2016)
Opponent First 5-Hit Game	Brian Miller (Jacksonville, 4/20/19)
Opponent First Inside-the-Park Home Run	
Opponent First 2-Home Run Game	
Opponent First 3-Home Run Game	Greyson Jensita (9/2/2021, Mississippi)
Opponent First Win	Aaron Blair (6/7/2015, Mobile)
Opponent First Loss	Adam Miller (Mobile, 6/6/2015, IP, 2 H, 2 R, ER, K)
Opponent First Save	Jimmy Sherfy (6/7/2015, Mobile)
Opponent First Complete Game	
	ie
Opponent First Shutout Win	
Opponent First No-Hitter	
Opponent First Extra-Inning Win	



EVENT	PLAYER, DATE, OPPOSING PITCHER/CATCHE
First Game	
First Pitch	Brooks Hall, 4/9/15 at Pensacol
First Run	Adam Weisenburger, 4/9/15 at Pensacola (3rd inning, Robert Stephenson
First Hit	Adam Weisenburger, 4/9/15 at Pensacola (3rd inning, Robert Stephenson
First Double	Orlando Arcia, 4/9 /15 at Pensacola (3rd inning, Robert Stephenson
	Orlando Arcia, 4/11/15 at Pensacola (1st, Timothy Adleman
	Nick Ramirez, 4/11/15 at Pensacola (7th, Carlos Gonzalez
	Brooks Hall, 4/21/15 G1 vs. Jacksonville in Jacksonville (2nd, Trevor Williams
First Grand Slam	Nick Ramirez, 6/19/15 vs. Montgomery (8th, Colton Reavis
	Orlando Arcia, 4/9/15 at Pensacola (3rd inning, Robert Stephenson
	Michael Reed, 4/9/15 at Pensacola (2nd inning, Robert Stephenson
	Kyle Wren , 4/9/15 at Pensacola (1st inning, Robert Stephenson
First Hit by Pitch	Nathan Orf, 4/9/15 at Pensacola (7th, Daniel Corcino
First Stolen Base	
	Michael Reed, 4/9/15 at Pensacola (2nd, Kyle Skipworth
First Sacrifice Fly	Nick Shaw, 4/10/15 at Pensacola (3rd, Daniel Wright
First Sacrifice Bunt	Brooks Hall, 4/9/15 at Pensacola (3rd, Robert Stephenson
First Error	Orlando Arcia, 4/10/15 at Pensacola (1st
First Triple Play	
First Cycle	
First 2-Hit Game	Orlando Arcia, 4/9/15 at Pensacola
First 3-Hit Game	Orlando Arcia, 4/9/15 at Pensacol
First 5-Hit Game	Garrett Cooper, 9/1/15 vs. Mississipp
First Inside-the-Park Home Run	Blake Allemand, 6/9/17 vs. Jacksonvill
First 2-Home Run Game	Nick Ramirez, 5/3/15 vs. Mobil
First 3-Home Run Game	Brett Phillips, 5/7/16 at Pensacol
First 2-RBI Game	Orlando Arcia, 4/9/15 at Pensacol
First 3-RBI Game	Orlando Arcia, 4/9/15 at Pensacol
First 4-RBI Game	Nick Ramirez (6), 6/19/15 Montgomer
First Win	Brooks Hall, 4/9/15 at Pensacol
First Loss	Jorge Lopez, 4/12/15 at Pensacol
First Save	
First Complete Game	
	Adrian Houser, 9/11/15 at Pensacola (Game 2 South Division Series
First No-Hitter	Burgos/Snow/Ramirez/Lopez, 8/14/17 (2) vs. Tennessee (7 inn.
First Extra-Inning Game	
First Walk-Off Win	





2024 Shuckers

MEDIA Information

MILWAUKEE Brewers

2023 IN REVIEW

SHUCKERS HISTORY

BILOXI PRO Baseball



#### SHUCKERS' OPPONENTS FIRSTS

EVENT	PLAYER, DATE, OPPOSING PITCHER/CATCHER
	Beau Amaral (Pensacola, 4/10, 1st, Tyler Wagner)
	Seth Mejias-Brean (Pensacola, 4/9, 2nd, Brooks Hall)
••	Sean Buckley (Pensacola, 4/10, 4th, Tyler Wagner)
	Socrates Brito (Mobile, 4/16, 4th, Brooks Hall)
	Kyle Skipworth (Pensacola, 4/11, 8th, Austin Ross)
••	Jabari Blash (Jackson, 5/13, 9th, Eric Marzec)
	Sean Buckley (Pensacola, 4/10, 1st, Tyler Wagner)
	Kyle Skipworth (Pensacola, 4/9, 2nd, Brooks Hall)
Opponent First Strikeout	Jesse Winker (Pensacola, 4/9, 1st, Brooks Hall)
Opponent First Hit by Pitch	Rudy Flores (Pensacola, 4/16, 2nd, Jacob Barnes)
	Socrates Brito (Mobile, 4/16, 2nd off Jacob Barnes and Parker Berberet)
Opponent First Caught Stealing	Mitch Haniger (Mobile, 4/16, 1st, Brooks Hall and Adam Weisenburger)
Opponent First Sacrifice Fly	Brandon Drury (Mobile, 4/16, 4th, Brooks Hall)
Opponent First Sacrifice Bunt	Timothy Adleman (Pensacola, 4/11, 4th, Brent Suter)
Opponent First Error	Chad Rogers (Pensacola, 4/9, 6th)
Opponent First Triple Play	
Opponent First Cycle	
Opponent First 2-Hit Game	Sean Buckley (Pensacola, 4/10, Tyler Wagner)
Opponent First 3-Hit Game	Rudy Flores (Mobile, 5/1)
Opponent First 4-Hit Game	Chris O'Dowd (Mississippi, 5/7)
Opponent First 5-Hit Game	
Opponent First Inside-the-Park Home Run	Byron Buxton (Chattanooga, 5/27)
Opponent First 2-Home Run Game	Jabari Blash (Jackson, 5/13)
Opponent First 3-Home Run Game	Greyson Jenista (Mississippi, 9/2/21)
Opponent First Win	
Opponent First Loss	Robert Stephenson (Pensacola, 4/9 5.2 IP, 4 H, 3 R, 3 ER, 2 BB, 7 K)
Opponent First Save	Chad Rogers (4/12, Pensacola)
Opponent First Complete Game	Austin Pruitt (7/8, Montgomery)
Opponent First Nine-Inning Complete Game	Austin Pruitt (7/8, Montgomery)
Opponent First Shutout Win	
Opponent First No-Hitter	
Opponent First Walk-Off Win	





Pg. 187 / 2024 BILOXI SHUCKERS MEDIA GUIDE SHUCKERS HISTORY 2024 Shuckers

SHUCKERS HISTORY

BILOXI PRO Baseball 2024 SHUCKERS

#### APRIL 9, 2015 - FIRST GAME AT PENSACOLA

The Shuckers rode the arm of right-hander Brooks Hall and a 3-for-4 night from Orlando Arcia, which included a pair of doubles and three RBI in a 4-0 shutout win at Pensacola. A pretty good omen for what was to come in the remaining 137 games. Catcher Adam Weiseburger collected the first hit in franchise history with a single in the top of the second inning. The Shuckers wrapped up the historic win and recorded their first of what would tie for a leaguebest 14 shutouts during the 2015 season.







## APRIL 14, 2015 - BILOXI MEETS ITS TEAM FOR THE FIRST TIME

For the first time ever, the Shuckers met their fans. More than 1,000 crammed into Beau Rivage's Coast Restaurant for an event that exceeded expectations. Players and coaches were introduced and then signed autographs for the large gathering. Shuck Nation was born! Photo courtesy of Beau Rivage.



APRIL 9 - JUNE 5, 2015 - A 54-GAME ROAD TRIP

The most iconic portion of the 2015 season was probably the historic road trip. The Inaugural Biloxi Shuckers endured a seemingly endless 58-day, 54-game, eight-city road trip that spanned 2,800 miles. The historic road trip was chronicled by numerous publications, which included ESPN. The Worldwide Leader in Sports dedicated time on Sports Center, Baseball Tonight and nine pages in an August edition of ESPN The Magazine to the Shuckers.



SHUCKERS HISTORY

**DPPONENTS** 





The Shuckers won over 60% of the games while on the road (33-21). The team traveled from Pensacola to Mobile, back to Pensacola, to Huntsville, Jackson (TN), back to Huntsville, then Chattanooga, Birmingham and finally ending up in Biloxi on June 6. Over the 2,800-mile pilgrimage 32 players suited up for the Shuckers





Pg. 188 / 2024 BILOXI SHUCKERS MEDIA GUIDE SHUCKERS HISTORY

2023 IN REVIEW



#### JUNE 6, 2015 - THE FIRST GAME AT MGM PARK

It was one of the most historic days for Biloxi, and for that matter, Minor League Baseball. The Shuckers came off the road on June 5th - winning an extra-inning game in Birmingham - loading the bus to Biloxi for the first time since the brief visit on April 14. The Shuckers arrived just before 4 am and would have a full day of ceremony, which served as an end to the 54-game road trip, but beginning of what no one could of ever expected.





Shuckers Ballpark opened its gates for the first time on June 6, 2015 as Tyler Wagner threw the first pitch to Mobile's Jack Reinheimer at 7:07 p.m. CT. The Shuckers fell behind by a run in the top of the 14th inning, but Nick Shaw followed a single by Parker Berberet with one of his own, scoring pinch runner and pitcher Brent Suter from second base. Suter took a detour around third base coach and skipper Carlos Subero, but the grinning southpaw eventually scored. Let the celebration begin!

After the season. MiLB.com writers and readers named the Shuckers' homecoming its 2015 "Game of the Year", earning the MiLBy award. Out of over 20,000 games played around Minor League Baseball in 2015 - that was the pinnacle.

The team began their day around 11 a.m. and was part of the GameDay Experience with Biloxi Main Street, including a parade to their new home. The pregame festivities featured Southern League President Lori Webb, Brewers General Manager Doug Melvin, Minor League Baseball President Pat O'Conner, Mississippi Governor Phil Bryant and many more. ESPN concluded their features of the club on this date and the final piece could not have been scripted any better.



An epic 54-game road trip Twenty-eight players, 54 road games, 60 days and a \$36 million stadium: how the Biloxi Shuckers spent their summer vacation. espn.go.com

13 285 9 698

#### FOR MORE INFORMATION


Fans can relive the entire journey of the Inaugural season and journey to Shuckers Ballpark Park with ESPN's Digital Documentary "Home". The feature combines a written story by ESPN's David Fleming, behind the scenes photos from Bill Frakes and Joe Amon, as well as exclusive video and narration from Will Cain. Access the video by visiting BiloxiShuckers. com.



FRONT

2024 Shuckers

OPPONENTS



FRONT



MEDIA INFORMATION

BREWERS

2023 IN REVIEW

OPPONENTS

SHUCKERS

#### BILOXI/GULFPORT BASEBALL HISTORY

The 2015 relocation of the Huntsville Stars to Biloxi marked the arrival of the first professional team in the area in almost 90 years. While minor league records were not as exhaustive then as they are today (and many physical documents were lost during Hurricane Katrina in 2005), local historians have been able to piece together the story of Biloxi baseball through newspaper archives and eyewitness accounts.

The history of baseball in the Biloxi area dates back to at least 1892 when amateur teams were first recorded to have played the sport. The first professional baseball team arrived in 1906 as the Gulfport Crabs, an entrant in the Class D Cotton States League. As the lowest level in the minor league system, Class D teams were limited to 14 players, including a player-manager, and required their pitchers to play other positions. The Crabs likely played on a large plot of land bound by 12th Street, 38th Avenue, 15th Street and 42nd Avenue in Gulfport, just south of the present-day Milner football stadium.

After two years of low attendance in Gulfport, half of the team's stake was sold to a group from Biloxi. As a consequence, the team spent the 1908 season split between Gulfport and Biloxi as the Gulfport-Biloxi Sand Crabs. When in Biloxi, the team played at Point Comfort Park (bound by Oak and Maple Streets on the east and west, and 8th and 9th Streets on the south and north). Though the move helped increase attendance, the Cotton States League folded before the 1909 season and Biloxi was once again left without a team.

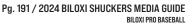
While there was no permanent baseball in Biloxi for many years, several teams visited the area for Spring Training. The Detroit Tigers prepared for the season in Gulfport from 1913 to 1915, and the Atlanta Crackers of the Southern Association trained in nearby Bay St. Louis.

By 1922, the Cotton States League had been revived and in 1926 the Brookhaven (MS) Truckers moved to the Coast area to become the Gulfport Tarpons. The new franchise played on the same grounds in Gulfport, which had by then been built up to a fairground that seated 2,500 spectators. Despite the improved accommodations, Gulfport's population was simply too small to support a team. Ownership once again proposed an agreement with Biloxi to split the team, but Biloxi instead devoted their baseball funds toward the creation of a new facility in the hopes of attracting Spring Training teams. The Tarpons moved to El Dorado, Arkansas to become the Lions before the 1929 season. Economic stress brought about by the Great Depression caused the Cotton States League to fold once again in 1932.

After its final brush with full-time professional baseball, the coast area became a frequent Spring Training site for several Major and Minor league teams in the days before the Cactus and Grapefruit Leagues. The Baltimore Orioles and Albany Senators of the International League called Gulfport their southern home, as did the aforementioned Atlanta Crackers. The new stadium in Biloxi, built on Naval Reserve land populated with oak trees for ship construction, hosted the Casey Stengel-managed Toledo Mud Hens (American Association) for its first two springs. Joe Cronin and the major league Washington Senators (American League) occupied Biloxi Stadium for the next six springs, including their pennant-winning 1933 season (The last pennant for any D.C. baseball team until the 2019 Washington Nationals World Series Title). The Milwaukee Brewers of the American Association, market predecessors of the current Shuckers parent club, trained in Biloxi in 1937 before the Philadelphia Phillies (National League) closed out the Spring Training era in 1938. In 1941, the land surrounding Biloxi Stadium was claimed by the Department of War for the construction of Keesler Air Force Base.

Several semi-pro teams kept baseball alive in Biloxi, Gulfport and D'Iberville in the years that followed, and Biloxi hosted the Southern Negro League's Biloxi Dodgers from the 1940s to the 1980s. After the turn of the 21st century, an effort spearheaded by Biloxi native and former MLB catcher Barry Lyons scheduled regular exhibition games between local teams in order to generate interest in a revival of professional baseball.

Though preliminary efforts to move a Southern League franchise to Biloxi were put on hold after the devastation of Hurricane Katrina, allocation of funds from a BP response grant following an oil spill allowed for the construction of a state-of-the-art stadium in downtown Biloxi. With a home in place, the sale of the Huntsville Stars to food services executive Ken Young on December 18, 2014 brought a team to MGM Park and began a new era of Biloxi baseball. An exciting 2015 season saw the Biloxi Shuckers reach the Southern League championship and 2016 was highlighted by an exhibition game against the Milwaukee Brewers, the first visit by an MLB team since 1937.





YEAR	LEAGUE	CLASS	W-L	FINISH	MANAGER	STADIUM
1906	Gulfport Crabs/Cotton States League	D	58-61	4th	Lincoln Stickney, John Bolin, Earli	e Miller Gulfport Fairgrounds
1907	Gulfport Crabs/Cotton States League	D	68-67	4th	George Leidy, Link Stickney	Gulfport Fairgrounds
1908	Gulfport-Biloxi Sand Crabs/Cotton States Leagu	e D			-	Gulfport Fairgrounds Point Comfort Park
1926	Gulfport Tarpons/Cotton States League	D	1st H: 31-31	5th	Henry "Cotton" Knaupp,	Gulfport Fairgrounds
			2nd H: 26-36	8th	Jack Ryan, Clarence Nemitz	
1927	Gulfport Tarpons/Cotton States League	D	1st H: 31-29	3rd	Joe P. "Doc" Evans	Gulfport Fairgrounds
			2nd H: 26-35	5th		
1928	Gulfport Tarpons/Cotton States League	D	1st H 34-21 2nd H: 16-44	2nd 7th	Henry "Cotton" Knaupp	Gulfport Fairgrounds

#### BILOXI/GULFPORT PLAYERS OF NOTE

#### ORTH "BUCK" COLLINS (OF, P)

1906 Gulfport Crabs 1904 New York Highlanders (now Yankees) 1909 Washington Senators

#### ART GOODWIN (P)

1907 Gulfport Crabs 1905 New York Highlanders (now Yankees)

#### HENRY "JACK" LIVELY (P)

1906 Gulfport Crabs 1907-08 Gulfport-Biloxi Sand Crabs 1911 Detroit Tigers

#### THOMAS "TOM" REILLY (SS)

1906 Gulfport Crabs 1907-08 Gulfport-Biloxi Sand Crabs 1908-09 St. Louis Cardinals 1914 Cleveland Naps (now Indians)

#### JACK RYAN (P)

1906-07 Gulfport Crabs 1908 Cleveland Naps (now Indians) 1909 Boston Red Sox 1911 Brooklyn Dodgers

#### VIRGIL "SPUD" DAVIS (C)

1926 Gulfport Tarpons 1928 St. Louis Cardinals 1928-33 Philidalphia Phillies 1933-36 St. Louis Cardinals 1937 Cincinnati Reds 1938-39 Philadelphia Phillies 1940-41, 1944-45 Pittsburgh Pirates

#### JOE P. (DOC) EVANS (3B, OF)

1915-22 Cleveland Indians 1923 Washington Senators 1924-25 St. Louis Browns (now Baltimore Orioles) 1927 Gulfport Tarpons

#### DON FLINN (OF)

1917 Pittsburgh Pirates 1926 Gulfport Tarpons

#### HENRY "COTTON" KNAUPP (SS)

1910-11 Cleveland Naps (now Guardians) 1911-17, 1919-23 New Orleans Pelicans 1926, 1928 Gulfport Tarpons

Helped the Pelicans to three Southern Association Championships (1911, 1915, 1923)... Holds records for most games played (1,476), most sacrifices (333) and most put-outs for second basemen (3,198) in Pelicans history... Only player in the history of the Southern Association credited with an unassisted triple play.

#### FRED "DIXIE" WALKER (OF, 3B)

1928 Gulfport Tarpons (First minor league team) 1933-36 New York Yankees 1936-37 Chicago White Sox 1938-39 Detroit Tigers 1939-47 Brooklyn Dodgers 1948-49 Pittsburgh Pirates



**DPPONENTS** 









FRONT

2024 SHUCKERS

MEDIA

**AILWAUKEE** BREWERS

2023 Review



#### 1908 GULFPORT-BILOXI SAND CRABS (63-52, 3rd)

BATTING	G	AB	R	Н	SB	BA
Walter Blanchfield	58	204	26	54		.265
Smith Boyd	75	254	33	61	30	.240
Oscar Burkett	30	99	5	17		.172
Tom Carlin	17	73	4	16		.219
Will Evans	74	249	33	55		.221
*Tom Gettinger	53	194	13	43		.222
*#Bob Gilks	98	366	23	84	10	.230
Joe Holland	118	454	55	115	15	.253
Ray Krebs	98	337	31	69		.205
*Jack Lively	68	208	26	62		.298
Red Murch	114	390	49	96		.246
*Tom Reilly	95	365	40	100	17	.274
Henry Shultz	39	118	10	15		.127
TOTALS	115	3726	373	877	141	.235

PITCHING	W	L	G	
Oscar Burkett	14	10	26	
*Jack Lively	20	15	37	
Harry Roberts	7	4	13	
Henry Shultz	18	18	36	
TOTALS	63	52	115	
ANDINGS	W	L	<b>W%</b>	GB
aluana Canadana	00	40	C10	

STA Jackson Senators 68 42 .618 Vicksburg Hill Climbers 66 49 574 45 Gulfport-Biloxi Sand Crabs 63 52 .548 7.5 **Columbus Discoverers** 58 56 .509 12 Meridian Ribboners 46 68 .404 24 75 Monroe Municipals 41 .353

\* - Played in Major League Baseball

1, 7, 12,

# - Player/Manager

Info via Baseball-Reference

#### ROBERT J. GILKS, 78, OLD BASEBALL STAR

BRUNSWICK, Ga., Aug. 21 (P) -Robert J. (Bobby) Gilks, former scout for the New York Yankees and a Southern Association manager, died at his home near here last night at the age of 78.

In 1903, 1904 and 1906 he piloted the Shreveport club of the Southern Association, and in 1914, the Montgomery team in the same league.

For many years Mr. Gilks was Southern section scout for the Yankees, being succeeded in 1923 by Johnny Nee, present scout. George Pipgras, noted Yankee pitcher and now an umpire-in the American League, was one of the outstanding players signed by Mr. Gilks.

Bob Gilks Obituary The New York Times, August 22, 1944

Roberts; 2, Murch; 3, Krebs; 4, Schultz; Lively; 8, Tenney; 9, Gardner, Mascot; 1 Gilks, Mgr.; 13, Gettinger; 14, Groffus. GULFFORT (MISS.) TEAM—COTTON

Mr. Gilks was one of the "Old Orioles," having played with Bal-timore in the National League in 1892 and 1893 when John J. Mc-Graw, Willie Keeler and Joe Kel-ley and Wilbert Robinson were breaking in as youngsters. One of his teammates was Bill Clarke, the veteran baseball coach at Prince-ton.

veteran baseball coach at Prince-ton. Before playing in Baltimore, howvere, Mr. Gilks had become fa-mous as a pitcher and outfielder at Cleveland. He was the first out-fielder to make the play—regard-ed then as most daring—of trap-ping a ball to gain a force play on the bases. He was so skilltul at it that he figured in double plays on many occasions. He was also one of the first outfielders to make an unassisted double play.

of the first outfielders to make an unassisted double play. Mr. Gilks was the first player to make two two-base hits with the bases full in one game, per-forming the feat on Aug. 5, 1890, at Cleveland. It has been equaled only three times in fifty-four years.

2023 IN REVIEW





TEAM—COTTON STATES LEAGUE. Thalmann & Hannie, Photo.

The 1908 Gulfport-Biloxi Sand Crabs

4, Schultz; 5, Halland; 6, Reiley; Mascot; 10, Carlin; 11, McManus;




FRONT

2024 Shuckers

MEDIA INFORMATION

BREWERS

#### 1953 JACKIE ROBINSON BARNSTORMING TOUR



During the 1953 offseason, Jackie Robinson embarked on what would be his final barnstorming tour, and made a stop in Biloxi on November 2, 1953. The tour went through 32 cities across Virginia, North Carolina, Tennessee, Alabama, Mississippi, Louisiana and Florida.

On the tour, Robinson played against a team of Negro League All-Stars. His team featured plenty of Major Leaguers, including 2022 Hall of Fame inductee Gil Hodges, Luke Easter and Al Rosen of the Cleveland Indians, Bobby Young of the Baltimore Orioles and Ralph Branca of the Detroit Tigers.

Robinson and his All-Stars got underway at

eight p.m. on November 2, 1953 at the Lee Street Diamond. It was estimated by the Sun Herald that over 9,000 fans turned out to see the contest. Luke Easter hit a tworun homer in the bottom of the first inning and Jackie Robinson drove in Gil Hodges in the bottom of the eighth inning to give his All-Stars a 6-5 victory.

Already a National League MVP and five-time All-Star by the time he passed through Biloxi, Robinson would help the Dodgers to their first World Series title two years later, defeating the New York Yankees in seven games in the 1955 World Series.

Along with being retired by every team in Major League Baseball, Robinson's number 42 is the only number retired for the Biloxi Shuckers.



Jackie Robinson and Luke Easter in Norfolk, VA during their 1953 tour (Photo: Linwood B. Maddrey)

BILOXI PRO BASEBALL



A postgame autograph session of Jackie Robinson in Norfolk, VA (Photo: Virginian-Pilot File Photo)

## Robinson Stars Edge Negro Nine 6 To 5 At Biloxi

Big Luke Easter of the Cleveland Indians blasted a home run, Gil Hodges of the Brooklyn Dodgers rapped a double off the boards, and Jackie Robinson drove in the winning run with a sharp single through the box Monday night as Jackie Robinson's Ali-Stars edged past the Negro League All-Stars 6-5, at Biloxi.

One of the largest crowds ever to witness any sport activity on the Biloxi High School athletic field turned out to the Lee Street diamond to see the Big Leaguers in action. An announcement informed the fans that over 9,000 were in attendance.

Playing without the services of Al Rosen of the Cleveland Indians who had been listed on the roster, but who had not joined the team because of a back ailment, the Robinson Stars exploded for four runs in the first frame and added single tallies in the sixth and eighth to eke out their 6-5 verdict.

The Negro stars opened the scoring in the top half of the hello frame when they pushed across two runs with the aid of only one hit. A hit batsman, a single, a fielders choice and two walks accounted for the runs.

But in the bottom half of the initial frame the crowd got its moneys worth when Luke Easter uncorked on a two-one pitch to send it sailing over the right field fence for a home run, the only four ply blast of the game.

Bobby Young, Baltimore Oriole (formerly St. Louis Browns) second baseman, had walked just prior to Easter's four master, so when Big Luke uncorked his powerful drive, the score was knotted at 2-2.

The Robinson squad went on to add two more runs in the first frame. Gil Hodges reached first on an error and scored on Mc-Neil's double to right. McNeil later scored on Glenn's sharp single over second. However, the Negro League stars

However, the Negro League stars caught up in the second frame when they pushed across two markers, and later took a brief lead in the sixth inning when they scored one more run.

scored one more run. Robinson's stars knotted the count in their half of the sixth with a single tally and scored the winning run in the eighth.

A fitting climax to the game came in the eighth when Hodges walked to open the inning, stole second, and scored on Robinson's sharp single through the box.

sharp single through the box. Entertainment was provided fans by King Tut, the Clown Prince of Baseball, who works with the Indianapolis Clowns during the regular season, and his sidekick, BeBop, a pocket size dwarf. Their entics provided the crowd with laughs when the game was progressing slowly. Sidney Wasserman, road man-

Sidney Wasserman, road manager for the troup, said that the Stars would probably make Biloxi a regular stop on the winter circuit in the future. He said that he was well pleased with the turnout and that Biloxifs ball diamond was as good as he had seen in the south.



FRONT

**MILWAUKEE** BREWERS

2023 N REVIEW

**DPPONENTS** 

#### **BILOXI DODGERS (SOUTHERN NEGRO LEAGUE)**

The Negro Southern League, sometimes known as the Gulf Coast Negro League, operated as a semi-professional league from 1936 to 1986, with league entrants from Mobile, Alabama to Jackson, Mississippi. The Biloxi Dodgers, Pascagoula Merchants, Moss Point Monarchs and Gulfport Angels represented the Coast area in the league.

The Biloxi Dodgers played their home games at Lee Street Diamond on the land currently occupied by the southern end of the Ray and Joan Kroc Corps and Community Center, generally playing doubleheaders on Sundays between 2 p.m. and 8 p.m.. The Dodgers were owned by Roselle Horne, who ran and owned the Streamline Barber Shop. According to Roselle's daughter, Kay, "My dad ate and slept baseball. The barbershop was a hub to come and talk baseball."




The Shuckers and Jacksonville Suns wore throwback Negro League jerseys on May 12, 2016

Roselle had a color TV in the barber shop partially to bring in business but also so people could watch baseball on TV. Horne was a massive Los Angeles Dodgers fan, hence the reason for choosing the name for the Biloxi franchise. More than owning the team, Horne loved mentoring young men in the community and used the Dodgers to help do that.

Many former Dodgers' players went on to professional success. Lionel Antoine played for the Dodgers before going on to play tight end at Southern Illinois. He was drafted third overall by the Chicago Bears in the 1972 Draft and was converted to offensive tackle. He played for the Bears from 1972 to 1978, appearing in 68 games, including 39 starts. Nathaniel Puryear, a right-handed pitcher, went to Stillman College after playing with the Dodgers and was selected in the second round of the 1976 draft by Cleveland. Puryear would pitch in the Southern League on two occasions, starting 20 games for the Chattanooga Lookouts in 1978 before returning to Chattanooga in 1982. The righty concluded his career in the Brewers' organization, pitching for Class-A Stockton in the California League in 1983.

The Dodgers also featured Johnny Thompson, Randolph 'Kitty Kat' Peyton, Shelby Barnes, Ephron Lee, Stanley Buckley, Gary Dronet and Kevin Burdine and were led for most of their time by manager William Windham.

The Negro Southern League holds the unique distinction of being integrated in reverse. Some white baseball players, like former Braves and Cardinals scout Lefty O'Neal, played on teams that were predominantly black in a transition period after Jackie Robinson broke the color barrier. O'Neal detailed his experience with the Biloxi Dodgers in his book "Dreaming of the Majors – Living in the Bush," in which he said "I will forever be grateful to Mr. Horne the barber, who was willing to break the color barrier and allow us to play for his team. He saw talent and didn't worry about color... A part of me will always be at Main Street and Lee Street, in Biloxi, Mississippi, and the players and fans will always have a special place in my heart."



FRONT



FRONT OFFICE

2024 Shuckers

#### BILOXI SPRING TRAINING (BILOXI STADIUM, ON SITE OF KEESLER AIR FORCE BASE)

YEAR	TEAM	LEAGUE	LEVEL
1928	Toledo Mud Hens	American Association	AA
1929	Toledo Mud Hens	American Association	AA
1930	Washington Senators	American League	MLB
1931	Washington Senators	American League	MLB
1932	Washington Senators	American League	MLB
**1933	Washington Senators	American League	MLB
1934	Washington Senators	American League	MLB
1935	Washington Senators	American League	MLB
1937	Milwaukee Brewers	American Association	AA
1938	Philadelphia Phillies	National League	MLB

\*\* In 1933, Washington won its last American League pennant while training in Biloxi that spring.



This was the ole ball park in OM Biloxi. Its outfield fonces were so far back no bull was ever hit as a far ball out of the park. The photo was taken from the Airport Light Tower and next to this tower was the Biloxi Airport Hangar, a building which still exists at present day Neeker, jast south of present day Headquarters. Photo by Tony Ragusia



**AILWAUKEE** Brewers

2023 IN REVIEW

**DPPONENTS** 


#### **GULFPORT SPRING TRAINING (GULFPORT FAIRGROUNDS BALLPARK)**



<u>YEAR</u> TEAM LEAGUE LEVEL \*1913 **Detroit Tigers** American League MLB 1914 Detroit Tigers MLB American League 1915 **Detroit Tigers** American League MLB 1920 Milwaukee Brewers American Association AA \*\*1920s Memphis Chicks Southern Association А 1931 Baltimore Orioles International League AA 1932 **Baltimore Orioles** International League AA 1935 Atlanta Crackers Southern Association А 1935 Albany (NY) Senators International League AA

\* The Tigers included Hall of Famer Ty Cobb, manager Huey Jennings, Sam Crawford, George Moriarty and many others.

\*\* The Chicks trained in Gulfport sometime between 1921 and 1930 according to Ray M. Thompson's article of April 18, 1958 on the Washington Senators training at Biloxi.



Thousands came from across the region and neighboring Louisiana and Alabama to watch professional baseball at the Gulfport grass diamond created on the county Fair Grounds to lure the national teams. This circa-1915 postcard shows the entrance.

SHUCKERS HISTORY



# 2024 SHUCKERS

## MAY

SUN	MON	TUE	WED	THU	FRI	SAT
			TNS	TNS	TNS BOD PN	TNS
TNS	1	MTG	MTG	MTG	MTG B35 PN	MTG
MTG	11	MIS	MIS	MIS	MIS	MIS
MIS 2.05 PM	ZQ	BIR	BIR	BIR BISPN	BIR 835 PN	BIR 605 PN
BIR 5.957M	21	PNS 82071	PNS 83379	PNS 13371	PNS B357N	

# JULY

SUN	MON	TUE	WED	THU	FRI	SAT
	MIS	MIS <sup>2</sup>	MIS	MIS4 BOSPN	<b>MIS</b> <sup>5</sup> 6:35 PM	MIS
7		CHA 6:15 PW	CHA 6:15 PW	CHA 6:15PN	CHA 6:15 PM	CHA 6:15 PW
CH A 1:15 PW	75	16	17	18	MTG 6:35 PM	MTG
MTG 5-05 PW	22	PN S	PNS 6:05 PN	PNS 6:05 PM	PNS 6:05 AV	PNS 6:05 PN
PNS 405 PN	29	RCT 6:35 PW	RCT 6:35 PM			

# ΔPRII

						_
SUN	MON	TUE	WED	THU	FRI	SAT
	1	2	а	4	MTG	MTG
MTG		MIS	MIS 11:05 AM	MIS 5:35 PM	MIS 835 PN	MIS
MIS	15	CHA	CHA <sup>17</sup>	CHA Kato PM	CHA	
CHA	12	PNS 845 PN	PNS	PNS 6.05 PM	PN 5	PNS
PNS 47071	29					
*ALL TIMES ARE CT						

SUN	MON	TUE	WED	THU	FRI	SAT
						PNS
PNS <sup>2</sup>		MTG	MTG 6:35 PW	MTG E-35 PM	MTG	MTG BIOS PM
MTG 3:33 PN		TNS	<b>TNS</b> 6:35 PW	TNS 6:35 PM	TNS 6:15 PN	TNS 6:05 PM
TNS 5-05 PN	17	RCT 6:35 PW	RCT 6:35 PW	RCT 6:35 PM	RCT BISPN	RCT 6:35 PM
RCT 4:05 PH	24	PNS 6:35 PN	PNS 6:35 PN	PNS 6:35 PN	PNS 8:35 PW	PNS 6:05 PN
PNS 5:05 PN						

# SEPTEMBER



## AUGUST

SUN	MON	TUE	WED	THU	FRI	SAT
				RCT <sup>1</sup>	RCT <sup>2</sup>	RCT <sup>3</sup>
RCT4	5	MTG 6:35 PW	MTG 635 PW	MTG 6:35 PW	MTG 635 PM	MTG 6:05 PM
MTG	12	MIS 635 PM	MIS <sup>14</sup> 635 PM	MIS 6:35 PM	MIS <sup>16</sup> 6:35 PM	MIS <sup>17</sup> 6:05 PM
MIS 5.05 PM	19	20 BIR 7:00 PM	BIR 21 7:00 PM	22 BIR 7:00 PM	23 BIR 7:00 PM	24 BIR 6:30 PM
BIR 4:30 PM	26	MTG <sup>27</sup> 6:35 PW	MTG 635 PN	MTG 6:35 PM	MTG 6:35 PM	MTG 6:05 PW



















